

# 1992

# Census of

# Service Industries


---

SC92-A-7

GEOGRAPHIC AREA SERIES

# Connecticut

---



# 1992 Census of Service Industries

---

SC92-A-7

GEOGRAPHIC AREA SERIES

## Connecticut

---

+



+



**U.S. Department of Commerce**  
**Ronald H. Brown**, Secretary  
**David J. Barram**, Deputy Secretary

**Economics and Statistics Administration**  
**Everett M. Ehrlich**, Under Secretary  
for Economic Affairs

**BUREAU OF THE CENSUS**  
**Martha Farnsworth Riche**, Director

---

## Acknowledgments

Many persons participated in the various activities of the 1992 Census of Service Industries. The overall planning and review of the census operations were performed by the Economic Census Staff of the Economic Planning and Coordination Division.

This report was prepared in the Services Division. **Bobby E. Russell**, Assistant Chief for Census Programs, was responsible for the overall planning, management, and coordination of the census of service industries. Planning and implementation were under the direction of **Jack B. Moody**, Chief, Service Census Branch, with primary staff assistance by **Jack R. Drago**, **Barbara S. Tinari**, **Kirk K. Degler**, **Joseph R. Fuller**, **Susan G. Baker**, **Deborah M. Stempowski**, **Brian D. Gregory**, **Theresa L. Steele**, **Chris E. Blackburn**, **Gary R. Rice**, **M. Craig Schadt**, **Arthur B. Stewart**, **Sandra K. Byrd**, and **Evelyn D. Butler**.

Systems and procedures for mailout, receipt, correspondence, data input, industry classification, other clerical processing, administrative record processing, quality control, and the associated electronic computer programs, were developed in the Economic Planning and Coordination Division.

Mailout preparation and receipt operations, clerical and analytical review activities, data keying, and geocoding review were performed by the staff of the Data Preparation Division, **Judith N. Petty**, Acting Chief.

Geographic coding procedures and associated computer programs were developed by the staff of the Geography Division.

The computer processing systems were developed and coordinated in the Economic Statistical Methods and Programming Division, **Charles P. Pautler, Jr.**, Chief. **H. Ray Dennis**, Assistant Chief for Business Programs, was responsible for design and implementation of the computer systems. The computer programs were prepared under the supervision of **William C. Wester**, Chief, Business Census Branch, and **Steven G. McCraith**, Chief, Utilities and Financial Census Branch, assisted by **Jeffrey S. Rosen**, **Barbara L. Lambert**, **Jacqueline R. Sellers**, and **Tsung C. Chu**. Additional programming assistance was provided by **Robert S. Jewett**.

Computer processing was performed in the Computer Services Division, **Marvin D. Raines**, Chief.

The staff of the Administrative and Publications Services Division, **Walter C. Odom**, Chief, performed planning, design, composition, editorial review, and printing planning and procurement for publications and report forms. **Margaret A. Smith** provided publication coordination and editing.

Special acknowledgment is also due the many businesses whose cooperation has contributed to the publication of these data.

**If you have any questions concerning the statistics in this report, call 301-763-7039.**



**Economics and Statistics  
Administration**

**Everett M. Ehrlich**, Under Secretary  
for Economic Affairs



**BUREAU OF THE CENSUS**

**Martha Farnsworth Riche**, Director  
**Harry A. Scarr**, Deputy Director

**Paula J. Schneider**, Principal Associate  
Director for Programs

**Thomas L. Mesenbourg**, Acting Associate  
Director for Economic Programs

**Thomas L. Mesenbourg**, Assistant Director  
for Economic Programs

**ECONOMIC PLANNING AND COORDINATION  
DIVISION**

**John P. Govoni**, Chief

**SERVICES DIVISION**

**Carole A. Ambler**, Chief

# Introduction to the Economic Census

## PURPOSES AND USES OF THE ECONOMIC CENSUS

The economic census is the major source of facts about the structure and functioning of the Nation's economy. It provides essential information for government, business, industry, and the general public.

The economic census furnishes an important part of the framework for such composite measures as the gross domestic product, input/output measures, production and price indexes, and other statistical series that measure short-term changes in economic conditions.

Policymaking agencies of the Federal Government use the data, especially in monitoring economic activity and providing assistance to business.

State and local governments use the data to assess business activities and tax bases within their jurisdictions and to develop programs to attract business.

Trade associations study trends in their own and competing industries and keep their members informed of market changes.

Individual businesses use the data to locate potential markets and to analyze their own production and sales performance relative to industry or area averages.

## AUTHORITY AND SCOPE

Title 13 of the United States Code (sections 131, 191, and 224) directs the Census Bureau to take the economic census every 5 years, covering years ending in 2 and 7. The 1992 Economic Census consists of the following eight censuses:

- Census of Retail Trade
- Census of Wholesale Trade
- Census of Service Industries
- Census of Financial, Insurance, and Real Estate Industries
- Census of Transportation, Communications, and Utilities
- Census of Manufactures
- Census of Mineral Industries
- Census of Construction Industries

Special programs also cover enterprise statistics and minority-owned and women-owned businesses. (The 1992 Census of Agriculture and 1992 Census of Governments are conducted separately.) The next economic census is scheduled to be taken in 1998 covering the year 1997.

## AVAILABILITY OF THE DATA

The results of the economic census are available in printed reports for sale by the U.S. Government Printing Office and on compact discs for sale by the Census Bureau. Order forms for all types of products are available on request from Customer Services, Bureau of the Census, Washington, DC 20233-8300. A more complete description of publications being issued from this census is on the inside back cover of this document.

Census facts are also widely disseminated by trade associations, business journals, and newspapers. Volumes containing census statistics are available in most major public and college libraries. Finally, State data centers in every State as well as business and industry data centers in many States also supply economic census statistics.

## WHAT'S NEW IN 1992

The 1992 Economic Census covers more of the economy than any previous census. New for 1992 are data on communications, utilities, financial, insurance, and real estate, as well as coverage of more transportation industries. The economic, agriculture, and governments censuses now collectively cover nearly 98 percent of all economic activity.

Among other changes, new 1992 definitions affect the boundaries of about a third of all metropolitan areas. Also, the Survey of Women-Owned Businesses has now been expanded to include all corporations.

## HISTORICAL INFORMATION

The economic census has been taken as an integrated program at 5-year intervals since 1967 and before that for 1963, 1958, and 1954. Prior to that time, the individual subcomponents of the economic census were taken separately at varying intervals.

The economic census traces its beginnings to the 1810 Decennial Census, when questions on manufacturing were included with those for population. Coverage of economic activities was expanded for 1840 and subsequent censuses to include mining and some commercial activities. In 1902, Congress established a permanent Census Bureau and directed that a census of manufactures be taken every 5 years. The 1905 Manufactures Census was the first time a census was taken apart from the regular every-10-year population census.

The first census of business was taken in 1930, covering 1929. Initially it covered retail and wholesale trade and construction industries, but it was broadened in 1933 to include some of the service trades.

The 1954 Economic Census was the first census to be fully integrated—providing comparable census data across economic sectors, using consistent time periods, concepts, definitions, classifications, and reporting units. It was the first census to be taken by mail, using lists of firms provided by the administrative records of other Federal agencies. Since 1963, administrative records also have been used to provide basic statistics for very small firms, reducing or eliminating the need to send them census questionnaires. The Enterprise Statistics Program, which publishes combined data from the economic census, was made possible with the implementation of the integrated census program in 1954.

The range of industries covered in the economic censuses has continued to expand. The census of construction industries began on a regular basis in 1967, and the scope of service industries was broadened in 1967, 1977, and 1987. The census of transportation began in 1963 as a set of surveys covering travel, transportation of commodities, and trucks, but expanded in 1987 to cover business establishments in several transportation industries. For 1992, these statistics are incorporated into a broadened census of transportation, communications, and utilities. Also new for 1992 is the census of financial, insurance, and real estate industries. This is part of a gradual expansion in coverage of industries previously subjected to government regulation.

The Survey of Minority-Owned Business Enterprises was first conducted as a special project in 1969 and was incorporated into the economic census in 1972 along with the Survey of Women-Owned Businesses.

An economic census has also been taken in Puerto Rico since 1909, in the Virgin Islands of the United States and Guam since 1958, and in the Commonwealth of the Northern Mariana Islands since 1982.

Statistical reports from the 1987 and earlier censuses provide historical figures for the study of long-term time series and are available in some large libraries. All of the census data published since 1967 are still available for sale on microfiche from the Census Bureau.

## AVAILABILITY OF MORE FREQUENT ECONOMIC DATA

While the census provides complete enumerations every 5 years, there are many needs for more frequent data as well. The Census Bureau conducts a number of monthly, quarterly, and annual surveys, with the results appearing in publication series such as Current Business Reports (retail and wholesale trade and service industries), the Annual Survey of Manufactures, Current Industrial Reports, and the Quarterly Financial Report. Most of these surveys, while providing more frequent observations, yield less kind-of-business and geographic detail than the census. The County Business Patterns program offers annual statistics on the number of establishments, employment, and payroll classified by industry within each county.

## SOURCES FOR MORE INFORMATION

More information about the scope, coverage, classification system, data items, and publications for each of the economic censuses and related surveys is published in the *Guide to the 1992 Economic Census and Related Statistics*. More information on the methodology, procedures, and history of the census will be published in the *History of the 1992 Economic Census*. Contact Customer Services for information on availability.

# Census of Service Industries

## GENERAL

The 1992 Census of Service Industries, part of the 1992 Economic Census, covered service industries as defined in Division I of the *Standard Industrial Classification Manual: 1987*<sup>1</sup> (SIC), except Elementary and Secondary Schools (SIC 821), Colleges, Universities, Professional Schools, and Junior Colleges (SIC 822), Labor Unions and Similar Labor Organizations (SIC 863), Political Organizations (SIC 865), Religious Organizations (SIC 866), and Private Households (SIC 881). The census also excluded governmental establishments classified in the covered industries, except for government-operated hospitals which were included.

Data are presented for establishments in the following classifications:

SIC code	Title
70	Hotels, rooming houses, camps, and other lodging places
72	Personal services
73	Business services
75	Automotive repair, services, and parking
76	Miscellaneous repair services
78	Motion pictures
79	Amusement and recreation services
80	Health services
81	Legal services
823, 4, 9	Selected educational services
83	Social services
84	Museums, art galleries, and botanical and zoological gardens
861, 2, 4, 9	Selected membership organizations
87	Engineering, accounting, research, management, and related services
89	Services, not elsewhere classified

This series of reports presents data for service establishments of firms subject to Federal income tax and (in separate tables) of firms which are exempt from Federal income tax under provisions of the Internal Revenue Code. Only establishments with some payroll during the year are included. For a more detailed explanation, see appendix A.

<sup>1</sup>*Standard Industrial Classification Manual: 1987*. For sale by Superintendent of Documents, U.S. Government Printing Office, Washington, DC 20402. Stock No. 041-001-00314-2.

Many of the "kinds of business or operation" included in this report are not thought of as commercial businesses, and the terms (such as "business," "establishment," and "firm") used to describe them may not be descriptive of such services, particularly for not-for-profit and professional services. However, these terms are applied to all "kinds of business or operation" in order to maintain conformity in the measures of the production and delivery of goods and services and in the presentation of data.

The basic tabulations in this report do not include data for establishments which are auxiliary (primary function is providing a service, such as warehousing or bookkeeping) to service establishments within the same organization. Data for auxiliaries are presented in a subsequent report issued as part of the 1992 Enterprise Statistics reports.

For the 1992 Census of Service Industries, large- and medium-size firms, plus all firms known to operate more than one establishment, were sent questionnaires to be completed and returned to the Census Bureau by mail. For most very small firms, including those with no paid employees, data from existing administrative records of other Federal agencies were used instead. These records provided basic information on location, kind of business, receipts, payroll, number of employees, and legal form of organization. In addition, more detailed information for selected kinds of business was obtained on the various questionnaires.

Appendix A gives a more detailed explanation of census coverage and methodology.

## CENSUS DISCLOSURE RULES

In accordance with Federal law governing census reports, no data are published that would disclose the operations of an individual establishment or business. However, the number of establishments in a kind-of-business classification is not considered a disclosure, so this information may be released even though other information is withheld.

## GEOGRAPHIC AREAS COVERED

This report series presents data for the following areas:

1. The United States as a whole.
2. Each State and the District of Columbia.

3. Each consolidated metropolitan statistical area (CMSA) and primary metropolitan statistical area (PMSA) defined by the Office of Management and Budget (OMB) as of June 30, 1993. A CMSA is an area used to facilitate the presentation and analysis of data for large concentrations of metropolitan populations. It includes two or more contiguous PMSA's which have a population of at least 1,000,000<sup>2</sup> and which meet specific criteria of urban character and of social and economic integration.
4. Each metropolitan statistical area (MSA) defined by the OMB as of June 30, 1993. An MSA is an integrated economic and social unit with a population nucleus of at least 50,000 inhabitants.<sup>2</sup> Each MSA consists of one or more counties meeting standards of metropolitan character; in New England, cities and towns rather than counties are the component geographic units.
5. The area within the State outside metropolitan areas (MA's).
6. Each county or county equivalent.<sup>3</sup> Counties are the primary divisions of States, except in Louisiana where they are called parishes and in Alaska where they are called boroughs and census areas. Maryland, Missouri, Nevada, and Virginia have one place or more that is independent of any county organization and constitutes primary divisions of their States. These places are treated as counties and as places.
7. Each consolidated city.<sup>3</sup> Consolidated cities are consolidated governments which consist of separately incorporated municipalities.
8. Each municipality of 2,500 inhabitants or more incorporated as a city, borough, village, or town.<sup>2 3</sup>  
  
For the economic census, boroughs and census areas in Alaska and boroughs in New York are not included in this category.
9. Special economic urban areas (SEUA's), which include townships in Michigan, New Jersey, and Pennsylvania, and towns in New York, Wisconsin, and the six New England States with 10,000 inhabitants or more.<sup>2</sup>

## DOLLAR VALUES

All dollar values presented in this report are expressed in current dollars, i.e., 1992 data are expressed in 1992 dollars and 1987 data in 1987 dollars. Consequently, when making comparisons to prior years, users of the data should consider the inflation that has occurred.

## RELIABILITY OF DATA

All data compiled in this report originated from either census questionnaires or administrative records of other Federal agencies and, therefore, are not subject to sampling errors. However, the data are subject to nonsampling

<sup>2</sup>According to the 1990 Census of Population or subsequent special census.

<sup>3</sup>Those defined as of January 1, 1992.

errors. Nonsampling errors can be attributed to many sources: inability to identify all cases in the actual universe; definition and classification difficulties; differences in the interpretation of questions; errors in recording or coding the data obtained; and other errors of collection, response, coverage, processing, and estimation for missing or misreported data.

The accuracy of these tabulated data is determined by the joint effects of the various nonsampling errors. No direct measurement of these effects has been obtained except for estimation for missing or misreported data; however, precautionary steps were taken in all phases of the collection, processing, and tabulation of the data in an effort to minimize the effects of nonsampling errors.

The Bureau of the Census obtains on computer tape limited information extracted from administrative records of other Federal agencies. This information is used in conjunction with other information available to the Census Bureau to develop estimates for nonemployers, small employers, and other establishments for which responses were not received in time for publication. For an indication of the extent that data included in these reports were obtained from the administrative records of other Federal agencies and from estimation, rather than reports directly from respondents, see appendix E. Also, see appendix A for a more detailed explanation of census coverage and methodology.

## SPECIAL TABULATIONS

Special tabulations of data collected in the 1992 Census of Service Industries may be obtained, depending on availability of time and personnel, on diskette, computer tape, or in tabular form. The data will be in summary form and subject to the same rules prohibiting disclosure of confidential information (including name, address, kind of business, or other data for individual business establishments or companies) as are the regular publications.

Special tabulations are prepared on a cost basis. A request for a cost estimate, as well as exact specifications on the type and format of the data to be provided, should be directed to the Chief, Services Division, Bureau of the Census, Washington, DC 20233.

To discuss a special tabulation before submitting specifications, call 1-800-541-8345.

## ABBREVIATIONS AND SYMBOLS

The following abbreviations and symbols are used in this publication:

- \* See kind-of-business descriptions for SIC 72 and SIC 7384 in appendix A for treatment of plant outlets.
- Represents zero.
- (D) Withheld to avoid disclosing data for individual companies; data are included in broader kind-of-business totals.

(IC)	Independent city.	<b>Symbol</b>	<b>Employment Size</b>
(NA)	Not available.		
(X)	Not applicable.	AA	0–19
CMSA	Consolidated metropolitan statistical area.	BB	20–99
MA	Metropolitan area.	CC	100–249
MSA	Metropolitan statistical area.	EE	250–499
n.e.c.	Not elsewhere classified.	FF	500–999
PMSA	Primary metropolitan statistical area.	GG	1,000–2,499
pt.	Part.	HH	2,500–4,999
r	Revised.	II	5,000–9,999
SIC	Standard Industrial Classification.	JJ	10,000–24,999

The following symbols are used in this publication to show employment size ranges for employment data that have been withheld to avoid disclosing data for individual companies (employment size range codes are provided for the first time in the 1992 Economic Census):

KK	25,000–49,999
LL	50,000–99,999
MM	100,000 or more

# Users' Guide for Locating Statistics in This Report by Table Number

Information shown in tables	Table															
	1a	1b	2a	2b	3a	3b	4	5	6	7a	7b	8a	8b	9	10	
<b>GEOGRAPHIC AREAS</b>																
The State .....	X	X	X	X	X	X	X								X	X
CMSA's and MSA's in the State .....										X	X					
PMSA's in the State .....										X	X					
Area of the State not in any CMSA, PMSA, or MSA .....												X	X			
Counties in the State .....							X		X							X
Places in the State .....							X	X						X		
<b>DATA ITEMS</b>																
Establishments .....	X	X			X	X	X	X	X	X	X	X	X	X		X
Receipts .....	X				X	X	X	X	X	X	X	X	X	X	X	X
Revenue .....		X									X		X			
Expenses .....						X										
Annual payroll .....	X	X			X	X	X	X	X	X	X	X	X	X		
First-quarter payroll .....	X	X					X	X	X	X	X	X	X	X		
Paid employees for pay period including March 12, 1992 .....	X	X			X	X	X	X	X	X	X	X	X	X		
1987 to 1992 comparative statistics .....					X	X										
Receipts per establishment .....			X													
Revenue per establishment .....				X												
Expenses per establishment .....				X												
Receipts per employee .....			X													
Revenue per employee .....				X												
Expenses per employee .....				X												
Annual payroll per employee .....			X	X												
Employees per establishment .....			X	X												
Counties ranked by volume of receipts .....																X
Places ranked by volume of receipts .....														X		

# Users' Guide for Locating Statistics in the 1992 Census of Service Industries Reports

Report and geographic area	Information shown in reports by kind of business or industry category										
	Number of establishments	Receipts/Revenue (\$1,000)	Payroll (\$1,000)	Number of employees	Selected ratios	Receipts/revenue lines	Receipts size and employment size of establishments and firms	Concentration ratios of largest firms	Single units and multi-units	Legal form of organization	Selected topics
<b>GEOGRAPHIC AREA SERIES</b>											
United States .....	X	X	X	X	X						
State .....	X	X	X	X	X						
CMSA, PMSA, MSA .....	X	X	X	X							
County .....	X	X	X	X							
Place .....	X	X	X	X							
<b>NONEMPLOYER STATISTICS SERIES</b>											
United States .....	X	X									
State .....	X	X									
CMSA, PMSA, MSA .....	X	X									
County .....	X	X									
Place .....	X	X									
<b>ESTABLISHMENT AND FIRM SIZE (INCLUDING LEGAL FORM OF ORGANIZATION)</b>											
United States .....	X	X	X	X			X	X	X	X	
<b>CAPITAL EXPENDITURES, DEPRECIABLE ASSETS, AND OPERATING EXPENSES</b>											
United States .....		X	X								X
<b>RECEIPTS/REVENUE LINES</b>											
United States .....	X	X				X					
State .....	X	X				X					
CMSA, PMSA, MSA .....	X	X				X					
<b>HOTELS, MOTELS, AND OTHER LODGING PLACES</b>											
United States .....	X	X	X	X		X					X
State .....	X	X	X	X		X					X
CMSA, PMSA, MSA .....	X	X				X					X

Report and geographic area	Information shown in reports by kind of business or industry category										
	Number of establishments	Receipts/Revenue (\$1,000)	Payroll (\$1,000)	Number of employees	Selected ratios	Receipts/revenue lines	Receipts size and employment size of establishments and firms	Concentration ratios of largest firms	Single units and multi-units	Legal form of organization	Selected topics
<b>ZIP CODES</b>											
United States .....	X	X	X	X							
State .....	X	X	X	X							
<b>MISCELLANEOUS SUBJECTS</b>											
United States .....	X	X	X	X							X
State .....	X	X									X
CMSA, PMSA, MSA .....	X	X									X

# Contents

## Connecticut

[Page numbers listed here omit the prefix that appears as part of the number of each page]

	Page
Introduction to the Economic Census .....	III
Census of Service Industries .....	V
Users' Guide for Locating Statistics in This Report by Table Number .....	VIII
Users' Guide for Locating Statistics in the 1992 Census of Service Industries Reports ...	IX
Summary of Findings .....	2

### FIGURES

1. Percent Change in Receipts and Annual Payroll for Establishments of Firms Subject to Federal Income Tax: 1987 to 1992 .....	3
2. Annual Payroll per Employee for Establishments of Firms Subject to Federal Income Tax: 1992 and 1987 .....	4
Maps .....	5

### TABLES

1a. Summary Statistics for Firms Subject to Federal Income Tax for the State: 1992 ..	7
1b. Summary Statistics for Firms Exempt From Federal Income Tax for the State: 1992 .....	11
2a. Selected Ratios for Firms Subject to Federal Income Tax for the State: 1992 .....	12
2b. Selected Ratios for Firms Exempt From Federal Income Tax for the State: 1992 ..	15
3a. Comparative Statistics for Firms Subject to Federal Income Tax for the State: 1992 and 1987 .....	15
3b. Comparative Statistics for Firms Exempt From Federal Income Tax for the State: 1992 and 1987 .....	19
4. Summary Statistics for Firms Subject to Federal Income Tax for Counties and for Places With 2,500 Inhabitants or More: 1992 .....	20
5. Summary Statistics for Firms Subject to Federal Income Tax for Places With 350 Establishments or More: 1992 .....	24
6. Summary Statistics for Firms Subject to Federal Income Tax for Counties With 350 Establishments or More: 1992 .....	48
7a. Summary Statistics for Firms Subject to Federal Income Tax for Metropolitan Areas: 1992 .....	63
7b. Summary Statistics for Firms Exempt From Federal Income Tax for Metropolitan Areas: 1992 .....	92
8a. Summary Statistics for Firms Subject to Federal Income Tax for the Area Outside Metropolitan Areas: 1992 .....	100
8b. Summary Statistics for Firms Exempt From Federal Income Tax for the Area Outside Metropolitan Areas: 1992 .....	101
9. Places With 2,500 Inhabitants or More Ranked by Volume of Receipts of Firms Subject to Federal Income Tax: 1992 .....	102
10. Counties Ranked by Volume of Receipts of Firms Subject to Federal Income Tax: 1992 .....	102

### APPENDIXES

A. General Explanation .....	A-1
B. Sample Report Form and Instructions .....	B-1
C. Kind-of-Business Titles and Reporting-Form Numbers .....	C-1
D. Metropolitan Areas .....	D-1
E. Percent of Receipts/Revenue Based on Administrative Records and Estimation for the State: 1992 .....	E-1
F. Geographic Notes .....	F-1
G. Establishments in Business Any Time During Year and Establishments in Business at End of Year for the State: 1992 and 1987 .....	G-1

Publication Program .....

Inside back cover

## Summary of Findings

---

### **FIRMS SUBJECT TO FEDERAL INCOME TAX**

Data from the 1992 Census of Service Industries show that Connecticut's 27,447 service industries establishments of firms with payroll that were subject to Federal income tax had receipts totaling \$19.1 billion. The 1992 data represent an increase of 50.5 percent in receipts for the State since 1987.

For establishments with payroll in 1992, receipts of offices and clinics of medical doctors totaled \$2.3 billion, compared with \$1.3 billion in 1987. Other leading service kinds of business in 1992 were computer programming, data processing, and other computer related services with \$1.5 billion in receipts, legal services with \$1.5 billion, and engineering services with \$1.1 billion.

There were 272,515 paid employees (full- and part-time) working in service industries in the State as of mid-March 1992, compared with 250,198 employees in 1987. Large employers included help supply services with 28,224 employees, nursing and personal care facilities with 27,289 employees, and offices and clinics of doctors of medicine with 20,178 employees.

### **ORGANIZATIONS EXEMPT FROM FEDERAL INCOME TAX**

Data for the census show that Connecticut's 3,413 service industries establishments of firms and other organizations with payroll that were exempt from Federal income tax had revenue totaling \$7.0 billion and expenses of \$6.8 billion in 1992. The 1992 data represent an increase of 67.6 percent in expenses since 1987.

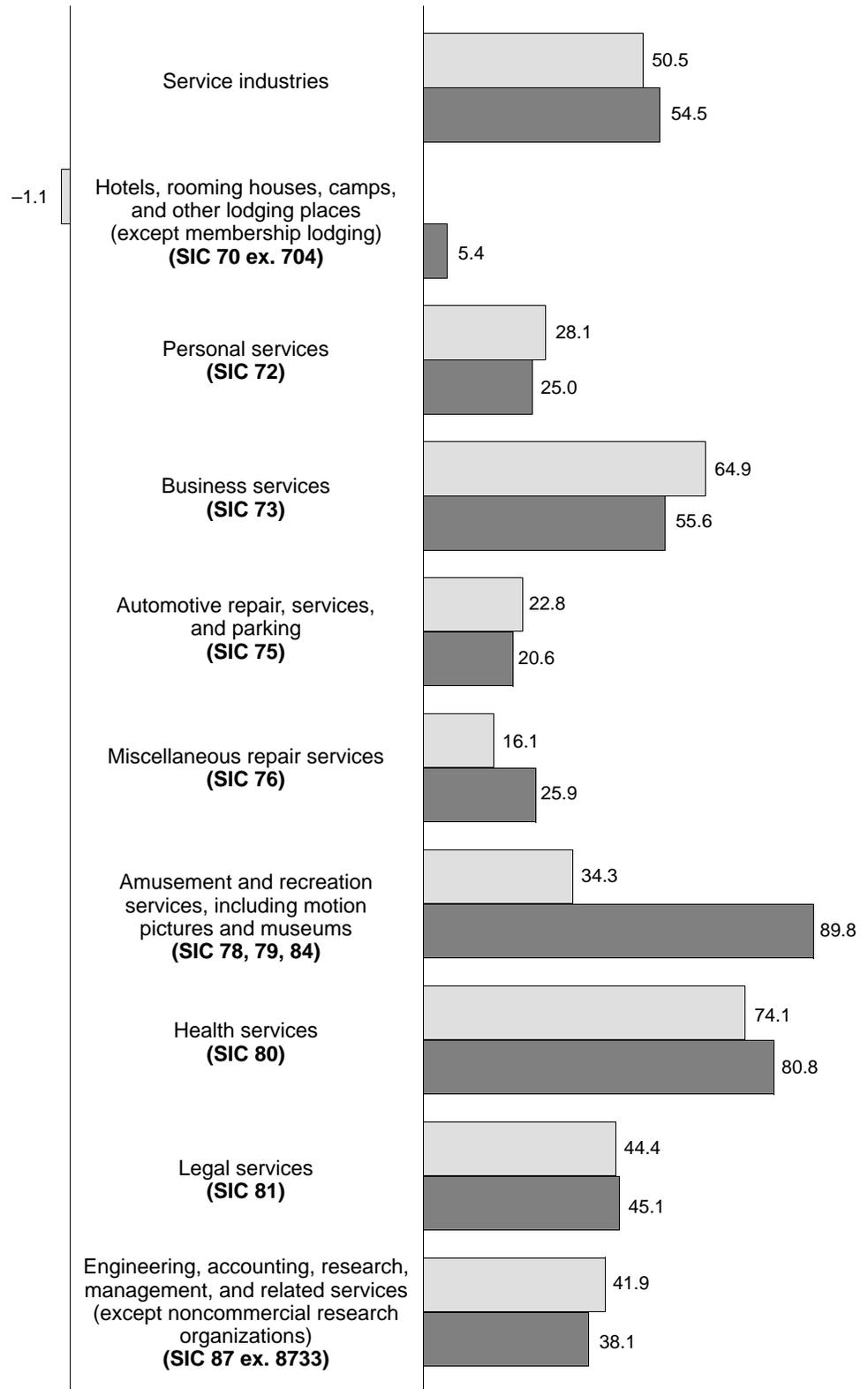
For establishments with payroll in 1992, revenue of hospitals totaled \$4.3 billion, compared with \$2.6 billion in 1987. Other leading classifications in 1992 were nursing and personal care facilities with revenue of \$353.5 million, and civic, social, and fraternal associations with \$289.1 million.

There were 125,206 paid employees (full- and part-time) as of mid-March 1992, compared with 108,569 employees in 1987. Hospitals had 66,254 employees; nursing and personal care facilities, 8,920 employees; and individual and family social services, 7,345 employees.

Figure 1. **Percent Change in Receipts and Annual Payroll for Establishments of Firms Subject to Federal Income Tax: 1987 to 1992**

(Includes only establishments with payroll. For meaning of abbreviations and symbols, see introductory text)

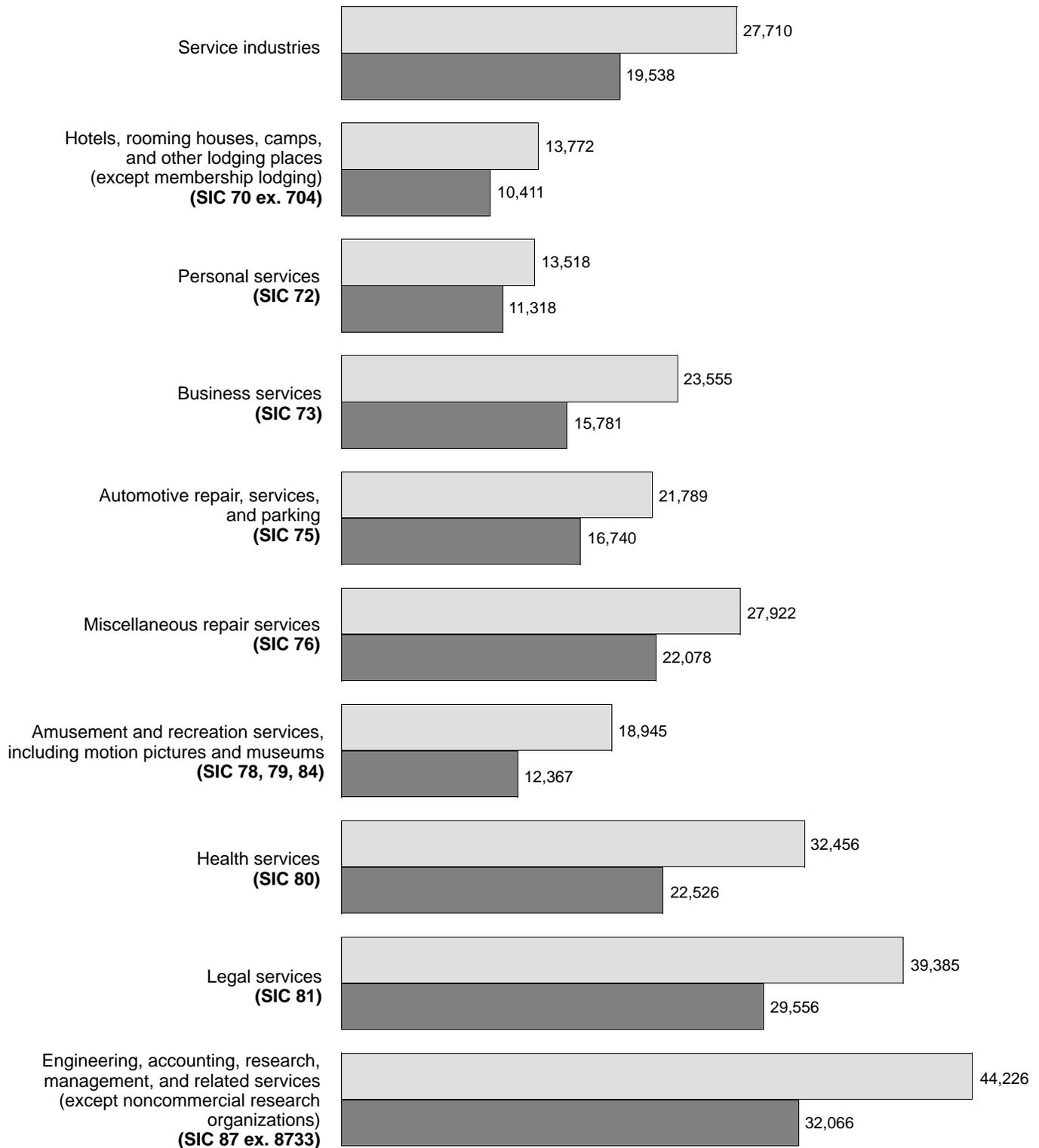
Receipts   
Payroll 



**Figure 2. Annual Payroll per Employee for Establishments of Firms Subject to Federal Income Tax: 1992 and 1987**

(In dollars. For meaning of abbreviations and symbols, see introductory text)

1992   
1987 





**Table 1a. Summary Statistics for Firms Subject to Federal Income Tax for the State: 1992**

[Includes only establishments with payroll. For meaning of abbreviations and symbols, see introductory text. For explanation of terms and comparability of 1987 and 1992 censuses, see appendix A]

SIC code	Kind of business or operation	Establishments (number)	Receipts (\$1,000)	Annual payroll (\$1,000)	First-quarter payroll (\$1,000)	Paid employees for pay period including March 12 (number)
	<b>Total</b> .....	<b>27 447</b>	<b>19 102 117</b>	<b>7 551 350</b>	<b>1 684 261</b>	<b>272 515</b>
<b>70 ex. 704</b>	<b>Hotels, rooming houses, camps, and other lodging places (except membership lodging)</b> .....	<b>348</b>	<b>452 881</b>	<b>140 988</b>	<b>32 643</b>	<b>10 237</b>
	Hotels and motels .....	289	435 476	136 825	32 086	9 975
7011	Hotels .....	109	313 464	103 254	24 351	7 293
7011 pt.	Hotels, 25 guestrooms or more .....	93	307 666	101 800	24 084	7 173
7011 pt.	Hotels, less than 25 guestrooms .....	16	5 798	1 454	267	120
7011 pt.	Motels, motor hotels, and tourist courts .....	180	122 012	33 571	7 735	2 682
7011 pt.	Motels, tourist courts .....	137	82 316	21 695	4 837	1 755
7011 pt.	Motor hotels .....	43	39 696	11 876	2 898	927
702, 3	Other lodging places .....	59	17 405	4 163	557	262
702	Rooming and boarding houses .....	16	2 446	891	204	75
703	Camps and recreational vehicle parks .....	43	14 959	3 272	353	187
7032	Sporting and recreational camps .....	17	6 148	1 471	148	72
7033	Recreational vehicle parks and campsites .....	26	8 811	1 801	205	115
<b>72</b>	<b>Personal services</b> .....	<b>3 351</b>	<b>696 159</b>	<b>249 585</b>	<b>58 855</b>	<b>18 463</b>
721	Laundry, cleaning, and garment services .....	765	255 307	88 460	20 453	5 590
7211	Power laundries, family and commercial* .....	28	13 427	6 342	1 446	434
7213	Linen supply* .....	24	40 109	16 135	3 783	803
7215	Coin-operated laundries and drycleaning .....	179	41 801	7 082	1 679	672
7215 pt.	Coin-operated laundries and drycleaning stores .....	173	(D)	(D)	(D)	FF
7215 pt.	Coin-operated laundry routes .....	6	(D)	(D)	(D)	BB
7216	Drycleaning plants, except rug cleaning* .....	340	90 111	33 746	7 835	2 340
7217	Carpet and upholstery cleaning .....	76	17 439	6 112	1 328	334
7218	Industrial laundries* .....	14	34 979	13 890	3 318	618
7212, 9	Other laundry, cleaning, and garment services* .....	104	17 441	5 143	1 064	389
7212	Garment pressing, and agents for laundries and drycleaners .....	46	8 314	1 969	444	173
7219	Laundry and garment services, n.e.c.* .....	58	9 127	3 174	620	216
722	Photographic studios, portrait .....	110	30 410	8 341	1 856	624
723, 4	Beauty and barber shops .....	1 935	231 072	98 481	23 316	7 799
723	Beauty shops .....	1 793	220 389	94 616	22 375	7 490
724	Barber shops .....	142	10 683	3 865	941	309
725	Shoe repair shops and shoeshine parlors .....	28	1 609	301	4 75	32
726	Funeral service and crematories .....	233	111 372	31 319	6 961	1 098
729	Miscellaneous personal services .....	280	66 389	22 683	6 194	3 320
7291	Tax return preparation services .....	80	13 827	5 998	2 346	1 665
7299	Miscellaneous personal services, n.e.c. .....	200	52 562	16 685	3 848	1 655
7299 pt.	Massage parlors, tanning salons, and saunas .....	40	3 378	911	241	148
7299 pt.	Other personal services .....	160	49 184	15 774	3 607	1 507
7299 pt.	Diet and weight reducing services .....	40	13 779	3 824	822	309
7299 pt.	Formal wear rental .....	26	6 083	2 033	414	112
7299 pt.	Other personal services, n.e.c. .....	94	29 322	9 917	2 371	1 086
<b>73</b>	<b>Business services</b> .....	<b>5 033</b>	<b>5 042 186</b>	<b>1 961 031</b>	<b>454 024</b>	<b>83 254</b>
731	Advertising .....	338	300 685	121 501	28 984	2 645
7311	Advertising agencies .....	265	199 338	81 709	17 552	1 683
7312	Outdoor advertising services .....	15	17 037	3 730	793	99
7313	Radio, television, publishers' advertising representatives .....	24	19 900	7 353	1 749	192
7313 pt.	Radio, television advertising representatives .....	5	916	412	61	12
7313 pt.	Publishers' advertising representatives .....	19	18 984	6 941	1 688	180
7319	Advertising, n.e.c. .....	34	64 410	28 709	8 890	671
732	Consumer credit reporting agencies, mercantile reporting agencies, and adjustment and collection agencies .....	80	52 989	21 893	4 595	721
7322	Adjustment and collection services .....	61	32 614	14 878	3 238	490
7323	Credit reporting services .....	19	20 375	7 015	1 357	231
733	Mailing, reproduction, commercial art and photography, and stenographic services .....	626	551 666	137 819	29 721	4 394
7331	Direct mail advertising services .....	108	349 356	73 183	14 929	2 368
7331 pt.	Mailing list compilers, brokers, and managers .....	35	80 189	13 749	2 913	326
7331 pt.	Direct mail advertising services, except mailing list services .....	73	269 167	59 434	12 016	2 042
7334	Photocopying and duplicating services .....	72	26 139	8 109	1 887	411
7334 pt.	Blueprinting and photocopying services .....	67	24 755	7 624	1 750	379
7334 pt.	Duplicating services, except printing and photocopying .....	5	1 384	485	137	32
7335, 6	Commercial photography, art, and graphics .....	362	159 879	52 577	11 987	1 320
7335	Commercial photography .....	59	15 241	4 294	1 057	144
7336	Commercial art and graphic design .....	303	144 638	48 283	10 930	1 176
7336 pt.	Commercial art .....	62	25 844	7 138	1 561	160
7336 pt.	Graphic arts and related design .....	241	118 794	41 145	9 369	1 016
7338	Secretarial and court reporting services .....	84	16 292	3 950	918	295
734	Services to dwellings and other buildings .....	876	274 036	143 219	31 848	12 652
7342	Disinfecting and pest control services .....	100	26 879	11 428	2 120	466
7349	Building cleaning and maintenance services, n.e.c. .....	776	247 157	131 791	29 728	12 186
735	Miscellaneous equipment rental and leasing .....	276	224 909	59 083	13 145	2 139
7352	Medical equipment rental and leasing .....	32	39 418	9 916	2 510	409
7353	Heavy construction equipment rental and leasing .....	32	26 060	9 325	2 005	217
7353 pt.	Rental and leasing of heavy construction equipment without operators .....	17	13 166	4 067	909	81
7353 pt.	Rental and leasing of heavy construction equipment with operators .....	15	12 894	5 258	1 096	136
7359	Equipment rental and leasing, n.e.c. .....	212	159 431	39 842	8 630	1 513
7359 pt.	Equipment rental .....	174	93 253	23 413	4 797	958
7359 pt.	Rent-to-own .....	29	19 097	3 252	775	159
7359 pt.	Equipment rental, except rent-to-own .....	145	74 156	20 161	4 022	799
7359 pt.	Equipment leasing, except finance leasing .....	38	66 178	16 429	3 833	555

**Table 1a. Summary Statistics for Firms Subject to Federal Income Tax for the State: 1992—Con.**

[Includes only establishments with payroll. For meaning of abbreviations and symbols, see introductory text. For explanation of terms and comparability of 1987 and 1992 censuses, see appendix A]

SIC code	Kind of business or operation	Establishments (number)	Receipts (\$1,000)	Annual payroll (\$1,000)	First-quarter payroll (\$1,000)	Paid employees for pay period including March 12 (number)
<b>73</b>	<b>Business services—Con.</b>					
736	Personnel supply services -----	552	729 631	543 024	127 491	30 124
7361	Employment agencies -----	303	118 198	59 675	13 033	1 900
7363	Help supply services -----	249	611 433	483 349	114 458	28 224
7363 pt.	Temporary help supply -----	234	313 419	233 126	52 488	15 983
7363 pt.	Help supply, except temporary -----	15	298 014	250 223	61 970	12 241
7363 pt.	Employee leasing -----	7	(D)	(D)	(D)	JJ
7363 pt.	Other help supply services -----	8	(D)	(D)	(D)	FF
737	Computer programming, data processing, and other computer related services -----	1 121	1 521 055	538 717	126 073	13 137
7371, 2, 3	Computer programming, prepackaged software, and integrated systems -----	698	803 653	321 294	72 410	6 706
7371	Computer programming services -----	471	334 091	168 965	36 140	3 339
7372	Prepackaged software -----	138	297 253	100 779	23 897	2 042
7373	Computer integrated systems -----	89	172 309	51 550	12 373	1 325
7374, 5, 6	Data processing services -----	143	327 242	104 659	25 828	4 158
7374, 5	Computer processing, information retrieval -----	136	324 014	103 693	25 558	4 124
7374	Computer processing and data preparation and processing services -----	117	298 364	99 979	24 673	4 015
7375	Information retrieval services -----	19	25 650	3 714	885	109
7376	Computer facilities management services -----	7	3 228	966	270	34
7377, 8, 9	Computer rental and leasing, maintenance, and related services, n.e.c. -----	280	390 160	112 764	27 835	2 273
7377	Computer rental and leasing -----	29	109 856	9 702	3 128	139
7378	Computer maintenance and repair -----	82	150 396	41 976	11 269	952
7379	Computer related services, n.e.c. -----	169	129 908	61 086	13 438	1 182
7379 pt.	Computer consultants -----	134	92 592	45 367	10 371	879
7379 pt.	Miscellaneous computer services, n.e.c. -----	35	37 316	15 719	3 067	303
738	Miscellaneous business services -----	1 164	1 387 215	395 775	92 167	17 442
7381, 2	Detective agencies and protective services -----	183	223 784	118 916	28 693	7 256
7381	Detective, guard, and armored car services -----	125	134 300	89 755	20 849	6 160
7381 pt.	Detective agencies and guard services -----	121	121 310	82 477	19 044	5 857
7381 pt.	Armored car services -----	4	12 990	7 278	1 805	303
7382	Security systems services -----	58	89 484	29 161	7 844	1 096
7383	News syndicates -----	8	12 048	3 367	785	82
7384	Photofinishing laboratories* -----	136	97 925	23 285	5 270	1 132
7384 pt.	Photofinishing laboratories, except "one-hour" (mini) labs* -----	66	83 161	19 769	4 502	889
7384 pt.	One-hour (mini) photofinishing* -----	70	14 764	3 516	768	243
7389	Business services, n.e.c. -----	837	1 053 458	250 207	57 419	8 972
7389 pt.	Sign painting shops -----	32	5 476	1 526	390	87
7389 pt.	Interior designing -----	93	42 126	11 408	2 776	330
7389 pt.	Telephone answering services -----	71	17 355	8 666	1 948	845
7389 pt.	Other business services -----	641	988 501	228 607	52 305	7 710
7389 pt.	Water softening and conditioning services -----	17	(D)	(D)	(D)	CC
7389 pt.	Packaging and labeling services -----	35	31 441	8 088	1 748	324
7389 pt.	Trading stamp services -----	1	(D)	(D)	(D)	AA
7389 pt.	Miscellaneous business services -----	588	941 040	215 553	49 184	7 236
7389 pt.	Convention and trade show services -----	48	80 719	24 623	5 601	643
7389 pt.	Private mail centers -----	31	4 882	562	138	63
7389 pt.	Miscellaneous business services, n.e.c. -----	509	855 439	190 368	43 445	6 530
<b>75</b>	<b>Automotive repair, services, and parking -----</b>	<b>2 218</b>	<b>989 527</b>	<b>229 765</b>	<b>54 706</b>	<b>10 545</b>
751	Automotive rental and leasing, without drivers -----	156	238 614	33 680	7 809	1 460
7513	Truck rental and leasing, without drivers -----	43	(D)	(D)	(D)	EE
7513 pt.	Truck rental, without drivers -----	24	(D)	(D)	(D)	CC
7513 pt.	Truck leasing, except finance leasing -----	19	57 235	11 056	2 570	354
7514, 5	Passenger car rental and leasing -----	110	144 358	19 707	4 555	983
7514	Passenger car rental -----	95	112 848	17 668	4 089	931
7515	Passenger car leasing -----	15	31 510	2 039	466	52
7519	Utility trailer and recreational vehicle rental -----	3	(D)	(D)	(D)	AA
752	Automobile parking -----	114	64 502	12 583	2 962	775
7521 pt.	Parking lots -----	64	24 142	5 443	1 289	376
7521 pt.	Parking structures -----	50	40 360	7 140	1 673	399
753	Automotive repair shops -----	1 682	611 006	161 500	38 684	6 770
7532	Top, body, and upholstery repair shops and paint shops -----	503	200 226	57 977	14 244	2 272
7532 pt.	Top and body repair shops -----	481	194 712	56 037	13 816	2 189
7532 pt.	Paint shops -----	22	5 514	1 940	428	83
7538	General automotive repair shops -----	844	276 312	68 032	16 097	3 002
7538 pt.	General automotive repair shops, except diesel -----	784	255 274	61 962	14 632	2 766
7538 pt.	Diesel repair shops -----	60	21 038	6 070	1 465	236
7533, 4, 6, 7, 9	Other automotive repair shops -----	335	134 468	35 491	8 343	1 496
7533	Automotive exhaust system repair shops -----	82	41 956	10 916	2 405	439
7534	Tire retreading and repair shops -----	13	14 527	3 093	677	121
7536	Automotive glass replacement shops -----	68	27 944	6 464	1 625	279
7537	Automotive transmission repair shops -----	86	25 960	8 054	1 916	341
7539	Automotive repair shops, n.e.c. -----	86	24 081	6 964	1 720	316
7539 pt.	Radiator repair -----	28	5 440	1 122	267	63
7539 pt.	Brake, front end, and wheel alignment -----	34	13 895	4 510	1 151	188
7539 pt.	Automotive electrical and fuel system services -----	19	3 990	1 202	267	56
7539 pt.	Carburetor repair shops -----	3	526	143	34	8
7539 pt.	Automotive electrical repair shops -----	16	3 464	1 059	233	48
7539 pt.	Other automotive repair shops, n.e.c. -----	5	756	130	35	9
754	Automotive services, except repair -----	266	75 405	22 002	5 251	1 540
7542	Carwashes -----	141	30 141	8 022	2 021	624
7549	Automotive services, except repair and carwashes -----	125	45 264	13 980	3 230	916
7549 pt.	Lubrication shops -----	71	29 684	7 923	1 773	537
7549 pt.	Other automotive services -----	54	15 580	6 057	1 457	379
7549 pt.	Towing services -----	22	(D)	(D)	(D)	CC
7549 pt.	Other automotive services, n.e.c. -----	32	(D)	(D)	(D)	EE

**Table 1a. Summary Statistics for Firms Subject to Federal Income Tax for the State: 1992—Con.**

[Includes only establishments with payroll. For meaning of abbreviations and symbols, see introductory text. For explanation of terms and comparability of 1987 and 1992 censuses, see appendix A]

SIC code	Kind of business or operation	Establishments (number)	Receipts (\$1,000)	Annual payroll (\$1,000)	First-quarter payroll (\$1,000)	Paid employees for pay period including March 12 (number)
<b>76</b>	<b>Miscellaneous repair services -----</b>	<b>919</b>	<b>379 698</b>	<b>127 353</b>	<b>29 227</b>	<b>4 561</b>
762	Electrical repair shops -----	277	125 728	47 632	10 917	1 729
7622	Radio and television repair shops -----	71	22 778	8 457	2 100	360
7623, 9	Other electrical and electronic repair shops -----	206	102 950	39 175	8 817	1 369
7623	Refrigeration and air-conditioning service and repair shops -----	44	28 294	8 127	1 837	227
7629	Electrical and electronic repair shops, n.e.c. -----	162	74 656	31 048	6 980	1 142
763	Watch, clock, and jewelry repair -----	17	2 671	893	210	53
764	Reupholstery and furniture repair -----	92	13 977	4 142	895	249
769	Miscellaneous repair and related services -----	533	237 322	74 686	17 205	2 530
7692	Welding repair -----	79	25 251	8 391	2 222	293
7694	Armature rewinding shops -----	26	26 531	11 023	2 470	273
7699	Repair shops and related services, n.e.c. -----	428	185 540	55 272	12 513	1 964
7699 pt.	Farm machinery and equipment repair -----	20	3 279	822	206	40
7699 pt.	Lawnmower and other small gasoline engine repair -----	19	4 831	1 681	392	77
7699 pt.	Sewer and septic tank cleaning services -----	65	24 446	8 212	1 803	303
7699 pt.	Other repair and related services, n.e.c. -----	324	152 984	44 557	10 112	1 544
<b>78, 79, 84</b>	<b>Amusement and recreation services, including motion pictures and museums -----</b>	<b>1 526</b>	<b>995 019</b>	<b>297 058</b>	<b>56 580</b>	<b>15 680</b>
781, 2	Motion picture production, distribution, and services -----	155	87 162	26 135	5 817	599
7812 pt.	Motion picture production, except for television -----	65	31 358	12 062	2 530	302
7812 pt.	Motion picture and tape production for television -----	41	15 934	5 574	1 006	97
7819	Services allied to motion picture production -----	30	18 850	6 954	1 981	138
7822 pt.	Motion picture film and tape distributors -----	10	18 807	963	202	42
7822 pt.	Motion picture film exchanges -----	7	(D)	(D)	(D)	BB
7822 pt.	Video tape wholesalers -----	3	(D)	(D)	(D)	AA
7822 pt.	Film and tape distribution for television -----	3	875	228	39	4
7829	Services allied to motion picture distribution -----	6	1 338	354	59	16
783	Motion picture theaters -----	67	63 786	7 828	1 865	1 022
7832	Motion picture theaters, except drive-in -----	65	(D)	(D)	(D)	FF
7833	Drive-in motion picture theaters -----	2	(D)	(D)	(D)	BB
784	Video tape rental -----	330	71 702	14 668	3 659	1 905
792	Theatrical producers (except motion picture), bands, orchestras, and entertainers -----	128	83 241	31 675	4 066	458
7922	Theatrical producers (except motion picture) and miscellaneous theatrical services -----	53	35 391	14 347	1 727	168
7922 pt.	Producers of live theatrical productions -----	7	(D)	(D)	(D)	BB
7922 pt.	Producers of radio and television shows, except tape producers -----	5	3 509	1 462	78	11
7922 pt.	Artists' and entertainers' managers or agents, concert bureaus, booking agents -----	16	12 920	8 922	736	44
7922 pt.	Other theatrical services -----	25	(D)	(D)	(D)	BB
7929	Bands, orchestras, actors, and other entertainers and entertainment groups -----	75	47 850	17 328	2 339	290
7929 pt.	Dance groups and artists -----	4	(D)	(D)	(D)	AA
7929 pt.	Symphony orchestras, opera companies, and chamber music organizations -----	-	-	-	-	-
7929 pt.	Other music and entertainment presentations -----	71	(D)	(D)	(D)	EE
7929 pt.	Other music groups and artists -----	34	24 406	9 257	1 058	154
7929 pt.	Other entertainers and entertainment groups -----	37	(D)	(D)	(D)	CC
793	Bowling centers -----	59	40 365	11 617	2 838	1 099
79 ex. 792, 3, 84	Commercial sports and other amusement and recreation services, including museums -----	787	648 763	205 135	38 335	10 597
794	Commercial sports -----	39	143 435	44 389	10 789	907
7941	Professional sports clubs, managers, promoters -----	25	125 665	40 666	9 243	604
7941 pt.	Baseball clubs -----	1	(D)	(D)	(D)	AA
7941 pt.	Football clubs -----	-	-	-	-	-
7941 pt.	Other professional sports clubs -----	3	(D)	(D)	(D)	CC
7941 pt.	Managers and promoters -----	21	(D)	(D)	(D)	EE
7948	Racing, including track operation -----	14	17 770	3 723	1 546	303
7948 pt.	Auto racetrack operation -----	4	(D)	(D)	(D)	BB
7948 pt.	Horse racetrack operation -----	-	-	-	-	-
7948 pt.	Dog racetrack operation -----	1	(D)	(D)	(D)	CC
7948 pt.	Racing stables and racing, n.e.c. -----	9	(D)	(D)	(D)	BB
79 ex. 792, 3, 4, 84	Other amusement and recreation services, including museums -----	748	505 328	160 746	27 546	9 690
791	Dance studios, schools, and halls -----	83	(D)	(D)	(D)	EE
7991	Physical fitness facilities -----	174	65 919	22 434	5 550	2 251
7991 pt.	Physical fitness centers, except gymnasiums and athletic clubs -----	147	55 086	18 756	4 601	1 827
7991 pt.	Gymnasiums and athletic clubs -----	27	10 833	3 678	949	424
7992	Public golf courses -----	40	21 553	7 036	950	246
7993	Coin-operated amusement devices -----	35	16 940	3 575	834	233
7996	Amusement parks -----	2	(D)	(D)	(D)	AA
7997	Membership sports and recreation clubs -----	125	63 318	19 720	3 951	1 411
7999, 84	Amusement and recreation services, including museums, n.e.c. -----	289	325 534	104 240	15 459	5 203
7999 pt.	Concession operators of amusement devices and rides -----	9	3 270	993	209	32
7999 pt.	Carnivals, circuses, and fairs -----	6	3 126	628	22	4
7999 pt.	Carnivals and circuses -----	6	3 126	628	22	4
7999 pt.	Fairs -----	-	-	-	-	-
7999 pt., 84	Other recreation and amusements, including museums -----	274	319 138	102 619	15 228	5 167
84	Museums, art galleries, and botanical and zoological gardens -----	3	(D)	(D)	(D)	AA
841	Museums and art galleries -----	3	(D)	(D)	(D)	AA
842	Arboreta and botanical or zoological gardens -----	-	-	-	-	-
7999 pt.	Roller skating rinks -----	11	(D)	(D)	(D)	CC
7999 pt.	Ice skating rinks -----	8	7 365	1 595	411	150
7999 pt.	Other amusement and recreation services, n.e.c. -----	252	307 592	99 875	14 606	4 880

**Table 1a. Summary Statistics for Firms Subject to Federal Income Tax for the State: 1992—Con.**

[Includes only establishments with payroll. For meaning of abbreviations and symbols, see introductory text. For explanation of terms and comparability of 1987 and 1992 censuses, see appendix A]

SIC code	Kind of business or operation	Establishments (number)	Receipts (\$1,000)	Annual payroll (\$1,000)	First-quarter payroll (\$1,000)	Paid employees for pay period including March 12 (number)
<b>80</b>	<b>Health services</b> .....	<b>6 596</b>	<b>4 909 500</b>	<b>2 346 097</b>	<b>505 375</b>	<b>72 285</b>
801	Offices and clinics of doctors of medicine .....	3 039	2 264 576	1 174 563	227 778	20 178
8011 pt.	Offices of doctors of medicine .....	2 996	2 196 334	1 147 701	221 349	19 320
8011 pt.	General medical clinics .....	43	68 242	26 862	6 429	858
802	Offices and clinics of dentists .....	1 740	669 243	260 341	57 659	9 403
8021 pt.	Offices of dentists .....	1 735	666 282	258 816	57 297	9 360
8021 pt.	Dental clinics .....	5	2 961	1 525	362	43
803	Offices and clinics of doctors of osteopathy .....	14	(D)	(D)	(D)	BB
8031 pt.	Offices of osteopathic physicians .....	13	(D)	(D)	(D)	BB
8031 pt.	Osteopathic clinics .....	1	(D)	(D)	(D)	AA
804	Offices and clinics of other health practitioners .....	1 039	333 822	112 116	24 833	4 303
8041	Offices and clinics of chiropractors .....	347	101 975	27 507	6 199	1 207
8042	Offices and clinics of optometrists .....	228	73 960	18 355	4 185	907
8043	Offices and clinics of podiatrists .....	152	48 830	17 606	3 656	561
8049	Offices and clinics of health practitioners, n.e.c. ....	312	109 057	48 648	10 793	1 628
805	Nursing and personal care facilities .....	247	1 064 798	559 568	138 379	27 289
8051	Skilled nursing care facilities .....	191	957 378	508 731	126 839	24 806
8052	Intermediate care facilities .....	39	77 843	36 430	8 848	1 868
8059	Nursing and personal care facilities, n.e.c. ....	17	29 577	14 407	2 692	615
806	Hospitals .....	3	(D)	(D)	(D)	FF
8062	General medical and surgical hospitals .....	—	—	—	—	—
8063, 9	Specialty hospitals .....	3	(D)	(D)	(D)	FF
8063	Psychiatric hospitals .....	2	(D)	(D)	(D)	FF
8069	Specialty hospitals, except psychiatric .....	1	(D)	(D)	(D)	AA
807, 8, 9	Other health services .....	514	536 581	222 113	52 718	10 481
807	Medical and dental laboratories .....	282	262 892	94 495	22 799	3 157
8071	Medical laboratories .....	195	235 653	82 670	20 164	2 698
8072	Dental laboratories .....	87	27 239	11 825	2 635	459
808	Home health care services .....	103	157 899	81 588	18 558	5 655
809	Miscellaneous health and allied services, n.e.c. ....	129	115 790	46 030	11 361	1 669
8092	Kidney dialysis centers .....	5	12 978	4 174	1 184	129
8093	Specialty outpatient facilities, n.e.c. ....	85	53 407	23 199	5 635	851
8099	Health and allied services, n.e.c. ....	39	49 405	18 657	4 542	689
<b>81</b>	<b>Legal services</b> .....	<b>2 388</b>	<b>1 492 251</b>	<b>575 174</b>	<b>124 684</b>	<b>14 604</b>
<b>823, 4, 9</b>	<b>Selected educational services</b> .....	<b>256</b>	<b>153 491</b>	<b>45 289</b>	<b>11 180</b>	<b>2 204</b>
823	Libraries .....	5	356	226	55	18
824	Vocational schools .....	82	62 256	26 067	6 318	1 256
8243	Data processing schools .....	34	17 992	8 235	1 824	375
8244	Business and secretarial schools .....	15	19 355	8 779	2 004	492
8249	Vocational schools, n.e.c. ....	33	24 909	9 053	2 490	389
829	Schools and educational services, n.e.c. ....	169	90 879	18 996	4 807	930
<b>83</b>	<b>Social services</b> .....	<b>769</b>	<b>171 749</b>	<b>79 034</b>	<b>19 093</b>	<b>6 771</b>
835	Child day care services .....	537	78 452	39 624	9 601	4 085
832, 3, 6, 9	Other social services .....	232	93 297	39 410	9 492	2 686
832	Individual and family social services .....	74	14 282	5 737	1 358	440
833	Job training and vocational rehabilitation services .....	18	6 986	3 317	837	207
836	Residential care .....	113	62 706	27 584	6 722	1 904
839	Social services, n.e.c. ....	27	9 323	2 772	575	135
<b>87 ex. 8733</b>	<b>Engineering, accounting, research, management, and related services (except noncommercial research organizations)</b> .....	<b>3 787</b>	<b>3 681 207</b>	<b>1 448 616</b>	<b>327 393</b>	<b>32 755</b>
871	Engineering, architectural, and surveying services .....	1 082	1 342 305	540 836	122 984	12 109
8711	Engineering services .....	671	1 117 742	456 526	104 120	9 907
8712	Architectural services .....	282	195 862	71 752	15 835	1 704
8713	Surveying services .....	129	28 701	12 558	3 029	498
872	Accounting, auditing, and bookkeeping services .....	1 038	663 903	264 580	61 489	8 330
873 ex. 8733	Research, development, and testing services (except noncommercial research organizations) .....	260	418 923	140 662	32 597	3 434
8731	Commercial physical and biological research .....	58	109 385	42 104	9 787	839
8731 pt.	Commercial physical research .....	42	76 776	30 777	7 048	602
8731 pt.	Commercial medical and biological research .....	16	32 609	11 327	2 739	237
8732	Commercial economic, sociological, and educational research .....	140	244 562	72 348	16 435	1 733
8734	Testing laboratories .....	62	64 976	26 210	6 375	862
874	Management and public relations services .....	1 407	1 256 076	502 538	110 323	8 882
8741	Management services .....	281	241 802	108 397	24 040	2 237
8742	Management consulting services .....	833	862 087	342 147	74 493	5 530
8743	Public relations services .....	82	(D)	(D)	(D)	EE
8744	Facilities support management services .....	1	(D)	(D)	(D)	AA
8748	Business consulting services, n.e.c. ....	210	85 199	33 489	7 727	729
<b>89</b>	<b>Services, n.e.c.</b> .....	<b>256</b>	<b>138 449</b>	<b>51 360</b>	<b>10 501</b>	<b>1 156</b>
8999 pt.	Scientific and related consulting services, except environmental .....	49	32 649	16 918	3 158	325
8999 pt.	Other services .....	207	105 800	34 442	7 343	831
8999 pt.	Environmental consulting .....	55	65 322	19 922	4 516	504
8999 pt.	Authors, composers, and other arts-related services .....	62	18 212	6 240	1 102	123
8999 pt.	Other services, n.e.c. ....	90	22 266	8 280	1 725	204

**Table 1b. Summary Statistics for Firms Exempt From Federal Income Tax for the State: 1992**

[Includes only establishments with payroll. For meaning of abbreviations and symbols, see introductory text. For explanation of terms and comparability of 1987 and 1992 censuses, see appendix A]

SIC code	Kind of business or operation	Establishments (number)	Revenue (\$1,000)	Annual payroll (\$1,000)	First-quarter payroll (\$1,000)	Paid employees for pay period including March 12 (number)
	<b>Total</b> .....	<b>3 413</b>	<b>7 045 869</b>	<b>3 280 299</b>	<b>800 549</b>	<b>125 206</b>
<b>7032, 704</b>	<b>Camps and membership lodging</b> .....	<b>21</b>	<b>9 831</b>	<b>3 740</b>	<b>672</b>	<b>174</b>
7032	Sporting and recreational camps .....	17	(D)	(D)	(D)	CC
704	Organization hotels and lodging houses, on membership basis .....	4	(D)	(D)	(D)	BB
<b>792, 7991 pt., 7997, 7999 pt., 84</b>	<b>Selected amusement, recreation, and related services</b> .....	<b>297</b>	<b>268 898</b>	<b>107 144</b>	<b>20 980</b>	<b>5 686</b>
792	Theatrical producers (except motion picture), bands, orchestras, and entertainers .....	57	44 230	13 372	3 324	1 370
7922	Theatrical producers (except motion picture) and miscellaneous theatrical services .....	26	31 345	8 703	2 136	842
7922 pt.	Producers of live theatrical productions .....	17	14 586	5 629	1 557	436
7922 pt.	Producers of radio and television shows, except tape .....	1	(D)	(D)	(D)	AA
7922 pt.	Artists' and entertainers' managers or agents, concert bureaus, booking agents .....	2	(D)	(D)	(D)	AA
7922 pt.	Other theatrical services .....	6	15 727	2 908	539	397
7929	Bands, orchestras, actors, and other entertainers and entertainment groups .....	31	12 885	4 669	1 188	528
7929 pt.	Dance groups and artists .....	7	4 122	1 422	416	95
7929 pt.	Symphony orchestras, opera companies, and chamber music organizations .....	20	8 516	3 089	730	394
7929 pt.	Other music groups and artists .....	3	(D)	(D)	(D)	BB
7929 pt.	Other entertainers and entertainment groups .....	1	(D)	(D)	(D)	AA
7991 pt., 7997	Gymnasiums, athletic clubs, and membership sports and recreation clubs .....	161	171 006	69 689	11 846	2 951
7991 pt.	Gymnasiums and athletic clubs .....	1	(D)	(D)	(D)	AA
7997	Membership sports and recreation clubs .....	160	(D)	(D)	(D)	HH
7999 pt.	Fairs .....	4	1 984	108	1	1
84	Museums, art galleries, and botanical and zoological gardens .....	75	51 678	23 975	5 809	1 364
841	Museums and art galleries .....	63	42 903	19 969	4 837	1 145
842	Arboreta and botanical or zoological gardens .....	12	8 775	4 006	972	219
<b>8011 pt.; 8021 pt.; 805, 6, 8, 9</b>	<b>Selected health services</b> .....	<b>345</b>	<b>5 022 592</b>	<b>2 546 943</b>	<b>628 485</b>	<b>83 819</b>
8011 pt., 8021 pt.	Clinics of doctors of medicine and dentists .....	34	156 530	48 650	12 003	1 527
8011 pt.	General medical clinics .....	34	156 530	48 650	12 003	1 527
8021 pt.	Dental clinics .....	-	-	-	-	-
805	Nursing and personal care facilities .....	83	353 534	190 102	46 659	8 920
8051	Skilled nursing care facilities .....	45	323 736	174 885	43 048	8 132
8052	Intermediate care facilities .....	33	27 002	13 970	3 298	721
8059	Nursing and personal care facilities, n.e.c. ....	5	2 796	1 247	313	67
806	Hospitals .....	63	4 255 354	2 165 200	535 046	66 254
8062	General medical and surgical hospitals .....	39	3 786 612	1 872 180	463 088	58 247
8062 pt.	General medical and surgical hospitals, nongovernment .....	35	3 525 345	1 742 797	428 754	54 627
8062 pt.	General medical and surgical hospitals, government .....	4	261 267	129 383	34 334	3 620
8063, 9	Specialty hospitals .....	24	468 742	293 020	71 958	8 007
8063	Psychiatric hospitals .....	19	325 085	204 901	49 947	5 545
8063 pt.	Psychiatric hospitals, nongovernment .....	9	83 759	45 735	11 876	1 640
8063 pt.	Psychiatric hospitals, government .....	10	241 326	159 166	38 071	3 905
8069	Specialty hospitals, except psychiatric .....	5	143 657	88 119	22 011	2 462
8069 pt.	Specialty hospitals, except psychiatric; nongovernment .....	3	(D)	(D)	(D)	GG
8069 pt.	Specialty hospitals, except psychiatric; government .....	2	(D)	(D)	(D)	FF
808, 9	Other health services .....	165	257 174	142 991	34 777	7 118
808	Home health care services .....	64	161 528	92 111	22 408	4 852
809	Miscellaneous health and allied services, n.e.c. ....	101	95 646	50 880	12 369	2 266
8092	Kidney dialysis centers .....	-	-	-	-	-
8093	Specialty outpatient facilities, n.e.c. ....	93	92 247	49 392	11 980	2 176
8099	Health and allied services, n.e.c. ....	8	3 399	1 488	389	90
<b>8111 pt.</b>	<b>Legal aid societies and similar legal services</b> .....	<b>23</b>	<b>22 814</b>	<b>9 203</b>	<b>2 217</b>	<b>276</b>
<b>823, 4, 9</b>	<b>Selected educational services</b> .....	<b>169</b>	<b>48 736</b>	<b>23 177</b>	<b>5 655</b>	<b>1 722</b>
823	Libraries .....	81	26 420	13 615	3 397	984
824	Vocational schools .....	11	2 977	1 182	270	35
8243	Data processing schools .....	-	-	-	-	-
8244	Business and secretarial schools .....	-	-	-	-	-
8249	Vocational schools, n.e.c. ....	11	2 977	1 182	270	35
829	Schools and educational services, n.e.c. ....	77	19 339	8 380	1 988	703
<b>83</b>	<b>Social services</b> .....	<b>1 404</b>	<b>1 092 986</b>	<b>417 586</b>	<b>101 739</b>	<b>23 771</b>
835	Child day care services .....	293	70 206	38 831	10 462	3 416
832, 3, 6, 9	Other social services .....	1 111	1 022 780	378 755	91 277	20 355
832	Individual and family social services .....	448	272 561	122 316	29 765	7 345
833	Job training and vocational rehabilitation services .....	99	104 736	48 130	11 770	3 139
836	Residential care .....	282	247 798	121 969	29 159	6 122
839	Social services, n.e.c. ....	282	397 685	86 340	20 583	3 749
<b>861, 2, 4, 9</b>	<b>Selected membership organizations</b> .....	<b>1 090</b>	<b>519 766</b>	<b>149 994</b>	<b>35 755</b>	<b>9 131</b>
861	Business associations .....	149	99 507	37 068	9 146	1 078
864	Civic, social, and fraternal associations .....	697	289 086	67 516	15 756	6 158
862, 9	Other membership organizations .....	244	131 173	45 410	10 853	1 895
862	Professional membership organizations .....	86	55 862	21 799	5 167	569
869	Membership organizations, n.e.c. ....	158	75 311	23 611	5 686	1 326

**Table 1b. Summary Statistics for Firms Exempt From Federal Income Tax for the State: 1992—Con.**

[Includes only establishments with payroll. For meaning of abbreviations and symbols, see introductory text. For explanation of terms and comparability of 1987 and 1992 censuses, see appendix A]

SIC code	Kind of business or operation	Establishments (number)	Revenue (\$1,000)	Annual payroll (\$1,000)	First-quarter payroll (\$1,000)	Paid employees for pay period including March 12 (number)
<b>873, 4 ex. 8744</b>	<b>Research, testing, and consulting services, except facilities support management services</b> -----	<b>64</b>	<b>60 246</b>	<b>22 512</b>	<b>5 046</b>	<b>627</b>
873	Research, development, and testing services -----	44	42 862	15 831	3 628	474
8731	Commercial physical and biological research -----	3	(D)	(D)	(D)	BB
8732	Commercial economic, sociological, and educational research -----	6	2 162	725	141	41
8733	Noncommercial research organizations -----	33	26 415	10 734	2 552	335
8734	Testing laboratories -----	2	(D)	(D)	(D)	AA
874 ex. 8744	Management and public relations services, except facilities support management services -----	20	17 384	6 681	1 418	153
8741	Management services -----	6	4 430	1 343	185	49
8742	Management consulting services -----	6	9 631	3 979	870	70
8743	Public relations services -----	1	(D)	(D)	(D)	AA
8748	Business consulting services, n.e.c. -----	7	(D)	(D)	(D)	BB

**Table 2a. Selected Ratios for Firms Subject to Federal Income Tax for the State: 1992**

[Includes only establishments with payroll. For meaning of abbreviations and symbols, see introductory text. For explanation of terms and comparability of 1987 and 1992 censuses, see appendix A]

SIC code	Kind of business or operation	Receipts		Annual payroll per employee <sup>1</sup> (dollars)	Employees per establishment <sup>1</sup> (number)
		Per establishment (dollars)	Per employee <sup>1</sup> (dollars)		
	<b>Total</b> -----	<b>695 964</b>	<b>70 096</b>	<b>27 710</b>	<b>10</b>
<b>70 ex. 704</b>	<b>Hotels, rooming houses, camps, and other lodging places (except membership lodging)</b> -----	<b>1 301 382</b>	<b>44 240</b>	<b>13 772</b>	<b>29</b>
7011	Hotels and motels -----	1 506 837	43 657	13 717	35
7011 pt.	Hotels -----	2 875 817	42 981	14 158	67
7011 pt.	Hotels, 25 guestrooms or more -----	3 308 237	42 892	14 192	77
7011 pt.	Hotels, less than 25 guestrooms -----	362 375	48 317	12 117	8
7011 pt.	Motels, motor hotels, and tourist courts -----	677 844	45 493	12 517	15
7011 pt.	Motels, tourist courts -----	600 847	46 904	12 362	13
7011 pt.	Motor hotels -----	923 163	42 822	12 811	22
702, 3	Other lodging places -----	295 000	66 431	15 889	4
702	Rooming and boarding houses -----	152 875	32 613	11 880	5
703	Camps and recreational vehicle parks -----	347 884	34 795	17 497	4
<b>72</b>	<b>Personal services</b> -----	<b>207 747</b>	<b>37 706</b>	<b>13 518</b>	<b>6</b>
721	Laundry, cleaning, and garment services -----	333 735	45 672	15 825	7
7211	Power laundries, family and commercial* -----	479 536	30 938	14 613	16
7213	Linen supply* -----	1 671 208	49 949	20 093	33
7215	Coin-operated laundries and drycleaning -----	233 525	62 204	10 554	4
7216	Drycleaning plants, except rug cleaning* -----	265 032	38 509	14 421	7
7217	Carpet and upholstery cleaning -----	229 461	52 213	18 299	4
7218	Industrial laundrers* -----	2 498 500	56 600	22 476	44
7212, 9	Other laundry, cleaning, and garment services* -----	167 702	44 835	13 221	4
7212	Garment pressing, and agents for laundries and drycleaners -----	180 739	48 058	11 382	4
7219	Laundry and garment services, n.e.c.* -----	157 362	42 255	14 694	4
722	Photographic studios, portrait -----	276 455	48 734	13 367	6
723, 4	Beauty and barber shops -----	119 417	29 628	12 627	4
723	Beauty shops -----	122 916	29 424	12 632	4
724	Barber shops -----	75 232	34 573	12 508	2
725	Shoe repair shops and shoeshine parlors -----	57 464	50 281	9 406	1
726	Funeral service and crematories -----	477 991	101 432	28 524	5
729	Miscellaneous personal services -----	237 104	19 997	6 832	12
7291	Tax return preparation services -----	172 838	8 305	3 602	21
7299	Miscellaneous personal services, n.e.c. -----	262 810	31 760	10 082	8
<b>73</b>	<b>Business services</b> -----	<b>1 001 825</b>	<b>60 564</b>	<b>23 555</b>	<b>17</b>
731	Advertising -----	889 601	113 681	45 936	8
7311	Advertising agencies -----	752 219	118 442	48 550	6
7312	Outdoor advertising services -----	1 135 800	172 091	37 677	7
7313	Radio, television, publishers' advertising representatives -----	829 167	103 646	38 297	8
7319	Advertising, n.e.c. -----	1 894 412	95 991	42 785	20
732	Consumer credit reporting agencies, mercantile reporting agencies, and adjustment and collection agencies -----	662 363	73 494	30 365	9
7322	Adjustment and collection services -----	534 656	66 559	30 363	8
7323	Credit reporting services -----	1 072 368	88 203	30 368	12
733	Mailing, reproduction, commercial art and photography, and stenographic services -----	881 256	125 550	31 365	7
7331	Direct mail advertising services -----	3 234 778	147 532	30 905	22
7334	Photocopying and duplicating services -----	363 042	63 599	19 730	6
7335, 6	Commercial photography, art, and graphics -----	441 655	121 120	39 831	4
7335	Commercial photography -----	258 322	105 840	29 819	2
7336	Commercial art and graphic design -----	477 353	122 991	41 057	4
7338	Secretarial and court reporting services -----	193 952	55 227	13 390	4
734	Services to dwellings and other buildings -----	312 826	21 660	11 320	14
7342	Disinfecting and pest control services -----	268 790	57 680	24 524	5
7349	Building cleaning and maintenance services, n.e.c. -----	318 501	20 282	10 815	16

See footnotes at end of table.

Table 2a. **Selected Ratios for Firms Subject to Federal Income Tax for the State: 1992** — Con.

[Includes only establishments with payroll. For meaning of abbreviations and symbols, see introductory text. For explanation of terms and comparability of 1987 and 1992 censuses, see appendix A]

SIC code	Kind of business or operation	Receipts		Annual payroll per employee <sup>1</sup> (dollars)	Employees per establishment <sup>1</sup> (number)
		Per establishment (dollars)	Per employee <sup>1</sup> (dollars)		
<b>73</b>	<b>Business services—Con.</b>				
735	Miscellaneous equipment rental and leasing -----	814 888	105 147	27 622	8
7352	Medical equipment rental and leasing -----	1 231 813	96 377	24 244	13
7353	Heavy construction equipment rental and leasing -----	814 375	120 092	42 972	7
7359	Equipment rental and leasing, n.e.c. -----	752 033	105 374	26 333	7
736	Personnel supply services -----	1 321 795	24 221	18 026	55
7361	Employment agencies -----	390 092	62 209	31 408	6
7363	Help supply services -----	2 455 554	21 664	17 125	113
7363 pt.	Temporary help supply -----	1 339 397	19 610	14 586	68
7363 pt.	Help supply, except temporary -----	19 867 600	24 346	20 441	816
737	Computer programming, data processing, and other computer related services -----	1 356 873	115 784	41 008	12
7371, 2, 3	Computer programming, prepackaged software, and integrated systems -----	1 151 365	119 841	47 911	10
7371	Computer programming services -----	709 323	100 057	50 603	7
7372	Prepackaged software -----	2 154 007	145 570	49 353	15
7373	Computer integrated systems -----	1 936 056	130 045	38 906	15
7374, 5, 6	Data processing services -----	2 288 406	78 702	25 171	29
7374, 5	Computer processing, information retrieval -----	2 382 456	78 568	25 144	30
7376	Computer facilities management services -----	461 143	94 941	28 412	5
7377, 8, 9	Computer rental and leasing, maintenance, and related services, n.e.c. -----	1 393 429	171 650	49 610	8
7377	Computer rental and leasing -----	3 788 138	790 331	69 799	5
7378	Computer maintenance and repair -----	1 834 098	157 979	44 092	12
7379	Computer related services, n.e.c. -----	768 686	109 905	51 680	7
738	Miscellaneous business services -----	1 191 765	79 533	22 691	15
7381, 2	Detective agencies and protective services -----	1 222 863	30 841	16 389	40
7381	Detective, guard, and armored car services -----	1 074 400	21 802	14 571	49
7382	Security systems services -----	1 542 828	81 646	26 607	19
7383	News syndicates -----	1 506 000	146 927	41 061	10
7384	Photofinishing laboratories* -----	720 037	86 506	20 570	8
7389	Business services, n.e.c. -----	1 258 612	117 416	27 888	11
7389 pt.	Sign painting shops -----	171 125	62 943	17 540	3
7389 pt.	Interior designing -----	452 968	127 655	34 570	4
7389 pt.	Telephone answering services -----	244 437	20 538	10 256	12
7389 pt.	Other business services -----	1 542 123	128 210	29 651	12
<b>75</b>	<b>Automotive repair, services, and parking -----</b>	<b>446 135</b>	<b>93 839</b>	<b>21 789</b>	<b>5</b>
751	Automotive rental and leasing, without drivers -----	1 529 577	163 434	23 068	9
7513	Truck rental and leasing, without drivers -----	(D)	(D)	(D)	(D)
7514, 5	Passenger car rental and leasing -----	1 312 345	146 855	20 048	9
7514	Passenger car rental -----	1 187 874	121 212	18 977	10
7515	Passenger car leasing -----	2 100 667	605 962	39 212	3
7519	Utility trailer and recreational vehicle rental -----	(D)	(D)	(D)	(D)
752	Automobile parking -----	565 807	83 228	16 236	7
753	Automotive repair shops -----	363 262	90 252	23 855	4
7532	Top, body, and upholstery repair shops and paint shops -----	398 064	88 128	25 518	5
7532 pt.	Top and body repair shops -----	404 807	88 950	25 599	5
7532 pt.	Paint shops -----	250 636	66 434	23 373	4
7538	General automotive repair shops -----	327 384	92 043	22 662	4
7538 pt.	General automotive repair shops, except diesel -----	325 605	92 290	22 401	4
7538 pt.	Diesel repair shops -----	350 633	89 144	25 720	4
7533, 4, 6, 7, 9	Other automotive repair shops -----	401 397	89 885	23 724	4
7533	Automotive exhaust system repair shops -----	511 659	95 572	24 866	5
7534	Tire retreading and repair shops -----	1 117 462	120 058	25 562	9
7536	Automotive glass replacement shops -----	410 941	100 158	23 168	4
7537	Automotive transmission repair shops -----	301 860	76 129	23 619	4
7539	Automotive repair shops, n.e.c. -----	280 012	76 206	22 038	4
7539 pt.	Radiator repair -----	194 286	86 349	17 810	2
7539 pt.	Brake, front end, and wheel alignment -----	408 676	73 910	23 989	6
7539 pt.	Automotive electrical and fuel system services -----	210 000	71 250	21 464	3
7539 pt.	Other automotive repair shops, n.e.c. -----	151 200	84 000	14 444	2
754	Automotive services, except repair -----	283 477	48 964	14 287	6
7542	Carwashes -----	213 766	48 303	12 856	4
7549	Automotive services, except repair and carwashes -----	362 112	49 415	15 262	7
<b>76</b>	<b>Miscellaneous repair services -----</b>	<b>413 164</b>	<b>83 249</b>	<b>27 922</b>	<b>5</b>
762	Electrical repair shops -----	453 892	72 717	27 549	6
7622	Radio and television repair shops -----	320 817	63 272	23 492	5
7623, 9	Other electrical and electronic repair shops -----	499 757	75 201	28 616	7
7623	Refrigeration and air-conditioning service and repair shops -----	643 045	124 643	35 802	5
7629	Electrical and electronic repair shops, n.e.c. -----	460 840	65 373	27 187	7
763	Watch, clock, and jewelry repair -----	157 118	50 396	16 849	3
764	Reupholstery and furniture repair -----	151 924	56 133	16 635	3
769	Miscellaneous repair and related services -----	445 257	93 803	29 520	5
7692	Welding repair -----	319 633	86 181	28 638	4
7694	Armature rewinding shops -----	1 020 423	97 183	40 377	11
7699	Repair shops and related services, n.e.c. -----	433 505	94 470	28 143	5
<b>78, 79, 84</b>	<b>Amusement and recreation services, including motion pictures and museums -----</b>	<b>652 044</b>	<b>63 458</b>	<b>18 945</b>	<b>10</b>
781, 2	Motion picture production, distribution, and services -----	562 335	145 513	43 631	4
783	Motion picture theaters -----	952 030	62 413	7 659	15
7832	Motion picture theaters, except drive-in -----	(D)	(D)	(D)	(D)
7833	Drive-in motion picture theaters -----	(D)	(D)	(D)	(D)
784	Video tape rental -----	217 279	37 639	7 700	6

See footnotes at end of table.

Table 2a. **Selected Ratios for Firms Subject to Federal Income Tax for the State: 1992** — Con.

[Includes only establishments with payroll. For meaning of abbreviations and symbols, see introductory text. For explanation of terms and comparability of 1987 and 1992 censuses, see appendix A]

SIC code	Kind of business or operation	Receipts		Annual payroll per employee <sup>1</sup> (dollars)	Employees per establishment <sup>1</sup> (number)
		Per establishment (dollars)	Per employee <sup>1</sup> (dollars)		
<b>78, 79, 84</b>	<b>Amusement and recreation services, including motion pictures and museums—Con.</b>				
792	Theatrical producers (except motion picture), bands, orchestras, and entertainers -----	650 320	181 749	69 159	4
7922	Theatrical producers (except motion picture) and miscellaneous theatrical services -----	667 755	210 661	85 399	3
7929	Bands, orchestras, actors, and other entertainers and entertainment groups -----	638 000	165 000	59 752	4
793	Bowling centers -----	684 153	36 729	10 571	19
79 ex. 792, 3, 4; 84	Commercial sports and other amusement and recreation services, including museums -----	824 349	61 221	19 358	13
794	Commercial sports -----	3 677 821	158 142	48 940	23
7941	Professional sports clubs, managers, promoters -----	5 026 600	208 055	67 328	24
7948	Racing, including track operation -----	1 269 286	58 647	12 287	22
79 ex. 792, 3, 4; 84	Other amusement and recreation services, including museums -----	675 572	52 149	16 589	13
791	Dance studios, schools, and halls -----	(D)	(D)	(D)	(D)
7991	Physical fitness facilities -----	378 845	29 284	9 966	13
7992	Public golf courses -----	538 825	87 614	28 602	6
7993	Coin-operated amusement devices -----	484 000	72 704	15 343	7
7996	Amusement parks -----	(D)	(D)	(D)	(D)
7997	Membership sports and recreation clubs -----	506 544	44 875	13 976	11
7999, 84	Amusement and recreation services, including museums, n.e.c. -----	1 126 415	62 567	20 035	18
7999 pt.	Concession operators of amusement devices and rides -----	363 333	102 188	31 031	4
7999 pt.	Carnivals, circuses, and fairs -----	521 000	781 500	157 000	1
7999 pt., 84	Other recreation and amusements, including museums -----	1 164 737	61 765	19 860	19
<b>80</b>	<b>Health services -----</b>	<b>744 315</b>	<b>67 919</b>	<b>32 456</b>	<b>11</b>
801	Offices and clinics of doctors of medicine -----	745 171	112 230	58 210	7
8011 pt.	Offices of doctors of medicine -----	733 089	113 682	59 405	6
8011 pt.	General medical clinics -----	1 587 023	79 536	31 308	20
802	Offices and clinics of dentists -----	384 622	71 173	27 687	5
803	Offices and clinics of doctors of osteopathy -----	(D)	(D)	(D)	(D)
804	Offices and clinics of other health practitioners -----	321 292	77 579	26 055	4
8041	Offices and clinics of chiropractors -----	293 876	84 486	22 790	3
8042	Offices and clinics of optometrists -----	324 386	81 544	20 237	4
8043	Offices and clinics of podiatrists -----	321 250	87 041	31 383	4
8049	Offices and clinics of health practitioners, n.e.c. -----	349 542	66 988	29 882	5
805	Nursing and personal care facilities -----	4 310 923	39 019	20 505	110
8051	Skilled nursing care facilities -----	5 012 450	38 595	20 508	130
8052	Intermediate care facilities -----	1 995 974	41 672	19 502	48
8059	Nursing and personal care facilities, n.e.c. -----	1 739 824	48 093	23 426	36
806	Hospitals -----	(D)	(D)	(D)	(D)
8062	General medical and surgical hospitals -----	(D)	(D)	(D)	(D)
8063, 9	Specialty hospitals -----	(D)	(D)	(D)	(D)
807, 8, 9	Other health services -----	1 043 932	51 196	21 192	20
807	Medical and dental laboratories -----	932 241	83 273	29 932	11
8071	Medical laboratories -----	1 208 477	87 344	30 641	14
8072	Dental laboratories -----	313 092	59 344	25 763	5
808	Home health care services -----	1 533 000	27 922	14 428	55
809	Miscellaneous health and allied services, n.e.c. -----	897 597	69 377	27 579	13
8092	Kidney dialysis centers -----	2 595 600	100 605	32 357	26
8093	Specialty outpatient facilities, n.e.c. -----	628 318	62 758	27 261	10
8099	Health and allied services, n.e.c. -----	1 266 795	71 705	27 078	18
<b>81</b>	<b>Legal services -----</b>	<b>624 896</b>	<b>102 181</b>	<b>39 385</b>	<b>6</b>
<b>823, 4, 9</b>	<b>Selected educational services -----</b>	<b>599 574</b>	<b>69 642</b>	<b>20 549</b>	<b>9</b>
823	Libraries -----	71 200	19 778	12 556	4
824	Vocational schools -----	759 220	49 567	20 754	15
829	Schools and educational services, n.e.c. -----	537 746	97 719	20 426	6
<b>83</b>	<b>Social services -----</b>	<b>223 341</b>	<b>25 365</b>	<b>11 672</b>	<b>9</b>
835	Child day care services -----	146 093	19 205	9 700	8
832, 3, 6, 9	Other social services -----	402 142	34 735	14 672	12
<b>87 ex. 8733</b>	<b>Engineering, accounting, research, management, and related services (except noncommercial research organizations) -----</b>	<b>972 064</b>	<b>112 386</b>	<b>44 226</b>	<b>9</b>
871	Engineering, architectural, and surveying services -----	1 240 578	110 852	44 664	11
8711	Engineering services -----	1 665 785	112 823	46 081	15
8712	Architectural services -----	694 546	114 942	42 108	6
8713	Surveying services -----	222 488	57 633	25 217	4
872	Accounting, auditing, and bookkeeping services -----	639 598	79 700	31 762	8
873 ex. 8733	Research, development, and testing services (except noncommercial research organizations) -----	1 611 242	121 993	40 962	13
8731	Commercial physical and biological research -----	1 885 948	130 375	50 184	14
8732	Commercial economic, sociological, and educational research -----	1 746 871	141 121	41 747	12
8734	Testing laboratories -----	1 048 000	75 378	30 406	14
874	Management and public relations services -----	892 733	141 418	56 579	6
8741	Management services -----	860 505	108 092	48 456	8
8742	Management consulting services -----	1 034 918	155 893	61 871	7
8743	Public relations services -----	(D)	(D)	(D)	(D)
8744	Facilities support management services -----	(D)	(D)	(D)	(D)
8748	Business consulting services, n.e.c. -----	405 710	116 871	45 938	3
<b>89</b>	<b>Services, n.e.c. -----</b>	<b>540 816</b>	<b>119 766</b>	<b>44 429</b>	<b>5</b>

<sup>1</sup>Based on number of employees for pay period including March 12.

**Table 2b. Selected Ratios for Firms Exempt From Federal Income Tax for the State: 1992**

[Includes only establishments with payroll. For meaning of abbreviations and symbols, see introductory text. For explanation of terms and comparability of 1987 and 1992 censuses, see appendix A]

SIC code	Kind of business or operation	Revenue		Expenses		Annual payroll per employee <sup>1</sup> (dollars)	Employees per establishment <sup>1</sup> (number)
		Per establishment (dollars)	Per employee <sup>1</sup> (dollars)	Per establishment (dollars)	Per employee <sup>1</sup> (dollars)		
	<b>Total</b> .....	<b>2 064 421</b>	<b>56 274</b>	<b>1 982 473</b>	<b>54 040</b>	<b>26 199</b>	<b>37</b>
<b>7032, 704</b>	<b>Camps and membership lodging</b> .....	<b>468 143</b>	<b>56 500</b>	<b>491 381</b>	<b>59 305</b>	<b>21 494</b>	<b>8</b>
<b>792, 7991 pt., 7997, 7999 pt., 84</b>	<b>Selected amusement, recreation, and related services</b> .....	<b>905 380</b>	<b>47 291</b>	<b>879 825</b>	<b>45 956</b>	<b>18 843</b>	<b>19</b>
<b>8011 pt.; 8021 pt.; 805, 6, 8, 9</b>	<b>Selected health services</b> .....	<b>14 558 238</b>	<b>59 922</b>	<b>14 333 119</b>	<b>58 995</b>	<b>30 386</b>	<b>243</b>
8011 pt., 8021 pt., 805	Clinics of doctors of medicine and dentists .....	4 603 824	102 508	4 446 676	99 009	31 860	45
	Nursing and personal care facilities .....	4 259 446	39 634	4 191 349	39 000	21 312	107
806	Hospitals .....	67 545 302	64 228	66 594 222	63 324	32 680	1 052
8062	General medical and surgical hospitals .....	97 092 615	65 010	95 691 846	64 072	32 142	1 494
8063, 9	Specialty hospitals .....	19 530 917	58 542	19 310 583	57 881	36 595	334
808, 9	Other health services .....	1 558 630	36 130	1 517 703	35 181	20 089	43
<b>8111 pt.</b>	<b>Legal aid societies and similar legal services</b> .....	<b>991 913</b>	<b>82 659</b>	<b>708 174</b>	<b>59 014</b>	<b>33 344</b>	<b>12</b>
<b>823, 4, 9</b>	<b>Selected educational services</b> .....	<b>288 379</b>	<b>28 302</b>	<b>289 858</b>	<b>28 447</b>	<b>13 459</b>	<b>10</b>
<b>83</b>	<b>Social services</b> .....	<b>778 480</b>	<b>45 980</b>	<b>692 488</b>	<b>40 901</b>	<b>17 567</b>	<b>17</b>
835	Child day care services .....	239 611	20 552	231 573	19 863	11 367	12
832, 3, 6, 9	Other social services .....	920 594	50 247	814 043	44 431	18 607	18
832	Individual and family social services .....	608 395	37 108	593 692	36 212	16 653	16
833	Job training and vocational rehabilitation services .....	1 057 939	33 366	1 061 515	33 479	15 333	32
836	Residential care .....	878 716	40 477	863 794	39 789	19 923	22
839	Social services, n.e.c. ....	1 410 230	106 078	1 027 475	77 287	23 030	13
<b>861, 2, 4, 9</b>	<b>Selected membership organizations</b> .....	<b>476 850</b>	<b>56 923</b>	<b>417 434</b>	<b>49 831</b>	<b>16 427</b>	<b>8</b>
861	Business associations .....	667 832	92 307	648 812	89 678	34 386	7
864	Civic, social, and fraternal associations .....	414 758	46 945	334 504	37 861	10 964	9
862, 9	Other membership organizations .....	537 594	69 221	513 037	66 059	23 963	8
<b>873, 4 ex. 8744</b>	<b>Research, testing, and consulting services, except facilities support management services</b> .....	<b>941 344</b>	<b>96 086</b>	<b>892 156</b>	<b>91 065</b>	<b>35 904</b>	<b>10</b>
873	Research, development, and testing services .....	974 136	90 426	932 773	86 586	33 399	11
874 ex. 8744	Management and public relations services, except facilities support management services .....	869 200	113 621	802 800	104 941	43 667	8

<sup>1</sup>Based on number of employees for pay period including March 12.

**Table 3a. Comparative Statistics for Firms Subject to Federal Income Tax for the State: 1992 and 1987**

[Includes only establishments with payroll. For meaning of abbreviations and symbols, see introductory text. For explanation of terms and comparability of 1987 and 1992 censuses, see appendix A]

SIC code	Kind of business or operation	Establishments		Receipts			Annual payroll			Paid employees for pay period including March 12	
		1992 (number)	1987 (number)	1992 (\$1,000)	1987 (\$1,000)	Percent change 1987 to 1992	1992 (\$1,000)	1987 (\$1,000)	Percent change 1987 to 1992	1992 (number)	1987 (number)
	<b>Total</b> .....	<b>27 447</b>	<b>25 756</b>	<b>19 102 117</b>	<b>12 692 289</b>	<b>50.5</b>	<b>7 551 350</b>	<b>4 888 353</b>	<b>54.5</b>	<b>272 515</b>	<b>250 198</b>
<b>70 ex. 704</b>	<b>Hotels, rooming houses, camps, and other lodging places (except membership lodging)</b> .....	<b>348</b>	<b>372</b>	<b>452 881</b>	<b>458 039</b>	<b>-1.1</b>	<b>140 988</b>	<b>133 744</b>	<b>5.4</b>	<b>10 237</b>	<b>12 846</b>
7011	Hotels and motels .....	289	301	435 476	437 772	-0.5	136 825	128 567	6.4	9 975	12 249
7011 pt.	Hotels .....	109	137	313 464	324 993	-3.5	103 254	99 247	4.0	7 293	9 555
7011 pt.	Hotels, 25 guestrooms or more .....	93	118	307 666	322 120	-4.5	101 800	98 421	3.4	7 173	9 494
7011 pt.	Hotels, less than 25 guestrooms .....	16	19	5 798	2 873	101.8	1 454	826	76.0	120	61
7011 pt.	Motels, motor hotels, and tourist courts .....	180	164	122 012	112 779	8.2	33 571	29 320	14.5	2 682	2 694
7011 pt.	Motels, tourist courts .....	137	125	82 316	73 666	11.7	21 695	18 065	20.1	1 755	1 788
7011 pt.	Motor hotels .....	43	39	39 696	39 113	1.5	11 876	11 255	5.5	927	906
702, 3	Other lodging places .....	59	71	17 405	20 267	-14.1	4 163	5 177	-19.6	262	597
702	Rooming and boarding houses .....	16	27	2 446	6 530	-62.5	891	2 229	-60.0	75	243
703	Camps and recreational vehicle parks .....	43	44	14 959	13 737	8.9	3 272	2 948	11.0	187	354

**Table 3a. Comparative Statistics for Firms Subject to Federal Income Tax for the State: 1992 and 1987 — Con.**

[Includes only establishments with payroll. For meaning of abbreviations and symbols, see introductory text. For explanation of terms and comparability of 1987 and 1992 censuses, see appendix A]

SIC code	Kind of business or operation	Establishments		Receipts			Annual payroll			Paid employees for pay period including March 12	
		1992 (number)	1987 (number)	1992 (\$1,000)	1987 (\$1,000)	Percent change 1987 to 1992	1992 (\$1,000)	1987 (\$1,000)	Percent change 1987 to 1992	1992 (number)	1987 (number)
<b>72</b>	<b>Personal services</b>	<b>3 351</b>	<b>3 232</b>	<b>696 159</b>	<b>543 290</b>	<b>28.1</b>	<b>249 585</b>	<b>199 743</b>	<b>25.0</b>	<b>18 463</b>	<b>17 648</b>
721	Laundry, cleaning, and garment services	765	741	255 307	228 110	11.9	88 460	84 028	5.3	5 590	6 875
7211	Power laundries, family and commercial	28	25	13 427	10 019	34.0	6 342	4 549	39.4	434	488
7213	Linen supply*	24	16	40 109	45 288	-11.4	16 135	17 427	-7.4	803	1 096
7215	Coin-operated laundries and drycleaning	179	172	41 801	23 626	78.9	7 092	5 598	26.7	672	653
7216	Drycleaning plants, except rug cleaning	340	345	90 111	86 413	4.3	33 746	34 628	-2.5	2 340	3 145
7217	Carpet and upholstery cleaning	76	66	17 439	16 784	3.9	6 112	6 746	-9.4	334	582
7218	Industrial laundries*	14	17	34 979	35 674	-1.9	13 890	11 795	17.8	618	612
7212, 9	Other laundry, cleaning, and garment services*	104	100	17 441	10 306	69.2	5 143	3 285	56.6	389	299
722	Photographic studios, portrait	110	115	30 410	19 667	54.6	8 341	4 485	86.0	624	488
723, 4	Beauty and barber shops	1 935	1 865	231 072	175 044	32.0	98 481	76 959	28.0	7 799	7 356
723	Beauty shops	1 793	1 684	220 389	164 956	33.6	94 616	72 969	29.7	7 490	6 996
724	Barber shops	142	181	10 683	10 088	5.9	3 865	3 990	-3.1	309	360
725	Shoe repair shops and shoeshine parlors	28	25	1 609	1 587	1.4	301	529	-43.1	32	62
726	Funeral service and crematories	233	231	111 372	78 340	42.2	31 319	20 829	50.4	1 098	986
729	Miscellaneous personal services	280	255	66 389	40 542	63.8	22 683	12 913	75.7	3 320	1 881
7291	Tax return preparation services	80	66	13 827	9 970	38.7	5 998	3 606	66.3	1 665	1 005
7299	Miscellaneous personal services, n.e.c.	200	189	52 562	30 572	71.9	16 685	9 307	79.3	1 655	876
<b>73</b>	<b>Business services</b>	<b>5 033</b>	<b>4 601</b>	<b>5 042 186</b>	<b>3 057 129</b>	<b>64.9</b>	<b>1 961 031</b>	<b>1 260 492</b>	<b>55.6</b>	<b>83 254</b>	<b>79 874</b>
731	Advertising	338	359	300 685	266 979	12.6	121 501	93 363	30.1	2 645	3 008
7311	Advertising agencies	265	282	199 338	167 946	18.7	81 709	63 928	27.8	1 683	2 029
7312	Outdoor advertising services	15	17	17 037	18 304	-6.9	3 730	4 265	-12.5	99	176
7313	Radio, television, publishers' advertising representatives	24	20	19 900	12 314	61.6	7 353	4 769	54.2	192	134
7319	Advertising, n.e.c.	34	40	64 410	68 415	-5.9	28 709	20 401	40.7	671	669
732	Consumer credit reporting agencies, mercantile reporting agencies, and adjustment and collection agencies	80	91	52 989	55 696	-4.9	21 893	15 920	37.5	721	812
7322	Adjustment and collection services	61	65	32 614	23 802	37.0	14 878	8 987	65.6	490	480
7323	Credit reporting services	19	26	20 375	31 894	-36.1	7 015	6 933	1.2	231	332
733	Mailing, reproduction, commercial art and photography, and stenographic services	626	598	551 666	291 577	89.2	137 819	95 012	45.1	4 394	4 694
7331	Direct mail advertising services	108	86	349 356	114 927	204.0	73 183	35 180	108.0	2 368	2 369
7334	Photocopying and duplicating services	72	74	26 139	20 941	24.8	8 109	7 333	10.6	411	388
7335, 6	Commercial photography, art, and graphics	362	364	159 879	145 443	9.9	52 577	48 590	8.2	1 320	1 645
7335	Commercial photography	59	72	15 241	17 056	-10.6	4 294	5 740	-25.2	144	253
7336	Commercial art and graphic design	303	292	144 638	128 387	12.7	48 283	42 850	12.7	1 176	1 392
7338	Secretarial and court reporting services	84	74	16 292	10 266	58.7	3 950	3 909	1.0	295	292
734	Services to dwellings and other buildings	876	772	274 036	188 269	45.6	143 219	102 090	40.3	12 652	11 778
7342	Disinfecting and pest control services	100	75	26 879	18 721	43.6	11 428	7 984	43.1	466	404
7349	Building cleaning and maintenance services, n.e.c.	776	697	247 157	169 548	45.8	131 791	94 106	40.0	12 186	11 374
735	Miscellaneous equipment rental and leasing	276	273	224 909	123 657	81.9	59 083	30 929	91.0	2 139	1 474
7352	Medical equipment rental and leasing	32	21	39 418	6 095	546.7	9 916	1 480	570.0	409	90
7353	Heavy construction equipment rental and leasing	32	42	26 060	25 650	1.6	9 325	8 025	16.2	217	289
7359	Equipment rental and leasing, n.e.c.	212	210	159 431	91 912	73.5	39 842	21 424	86.0	1 513	1 095
736	Personnel supply services	552	599	729 631	473 270	54.2	543 024	329 612	64.7	30 124	31 028
7361	Employment agencies	303	361	118 198	115 510	2.3	59 675	64 347	-7.3	1 900	1 347
7363	Help supply services	249	238	611 433	347 232	76.1	483 349	257 627	87.6	28 224	27 147
737	Computer programming, data processing, and other computer related services	1 121	860	1 521 055	901 901	68.6	538 717	307 807	75.0	13 137	9 844
7371, 2, 3	Computer programming, prepackaged software, and integrated systems	698	457	803 653	391 435	105.3	321 294	151 049	112.7	6 706	4 135
7371	Computer programming services	471	306	334 091	179 666	86.0	168 965	83 802	101.6	3 339	2 384
7372	Prepackaged software	138	81	297 253	71 324	316.8	100 779	27 735	263.4	2 042	737
7373	Computer integrated systems	89	70	172 309	140 445	22.7	51 550	39 512	30.5	1 325	1 014
7374, 5, 6	Data processing services	143	150	327 242	201 884	62.1	104 659	79 010	32.5	4 158	3 721
7374, 5	Computer processing, information retrieval	136	138	324 014	193 942	67.1	103 693	75 882	36.7	4 124	3 608
7376	Computer facilities management services	7	12	3 228	7 942	-59.4	966	3 128	-69.1	34	113
7377, 8, 9	Computer rental and leasing, maintenance, and related services, n.e.c.	280	253	390 160	308 582	26.4	112 764	77 748	45.0	2 273	1 988
7377	Computer rental and leasing	29	43	109 856	159 982	-31.3	9 702	21 070	-54.0	139	476
7378	Computer maintenance and repair	82	69	150 396	100 854	49.1	41 976	32 820	27.9	952	926
7379	Computer related services, n.e.c.	169	141	129 908	47 746	172.1	61 086	23 858	156.0	1 182	586
738	Miscellaneous business services	1 164	1 049	1 387 215	755 780	83.5	395 775	285 759	38.5	17 442	17 236
7381, 2	Detective agencies and protective services	183	185	223 784	188 168	18.9	118 916	103 930	14.4	7 256	7 571
7381	Detective, guard, and armored car services	125	130	134 300	125 855	6.7	89 755	79 368	13.1	6 160	6 598
7382	Security systems services	58	55	89 484	62 313	43.6	29 161	24 562	18.7	1 096	973
7383	News syndicates	8	8	12 048	4 981	141.9	3 367	1 559	116.0	82	45
7384	Photofinishing laboratories*	136	92	97 925	66 542	47.2	23 285	18 928	23.0	1 132	1 679
7389	Business services, n.e.c.	837	764	1 053 458	496 089	112.4	250 207	161 342	55.1	8 972	7 941
7389 pt.	Sign painting shops	32	33	5 476	5 699	-3.9	1 526	1 845	-17.3	87	99
7389 pt.	Interior designing	93	79	42 126	27 042	55.8	11 408	6 307	80.9	330	278
7389 pt.	Telephone answering services	71	85	17 355	13 776	26.0	8 666	6 569	31.9	845	901
7389 pt.	Other business services	641	567	988 501	449 572	119.9	228 607	146 621	55.9	7 710	6 663

**Table 3a. Comparative Statistics for Firms Subject to Federal Income Tax for the State: 1992 and 1987 — Con.**

[Includes only establishments with payroll. For meaning of abbreviations and symbols, see introductory text. For explanation of terms and comparability of 1987 and 1992 censuses, see appendix A]

SIC code	Kind of business or operation	Establishments		Receipts			Annual payroll			Paid employees for pay period including March 12	
		1992 (number)	1987 (number)	1992 (\$1,000)	1987 (\$1,000)	Percent change 1987 to 1992	1992 (\$1,000)	1987 (\$1,000)	Percent change 1987 to 1992	1992 (number)	1987 (number)
<b>75</b>	<b>Automotive repair, services, and parking ----</b>	<b>2 218</b>	<b>2 074</b>	<b>989 527</b>	<b>805 740</b>	<b>22.8</b>	<b>229 765</b>	<b>190 523</b>	<b>20.6</b>	<b>10 545</b>	<b>11 381</b>
751	Automotive rental and leasing, without drivers -----	156	156	238 614	193 275	23.5	33 680	29 657	13.6	1 460	1 553
7513	Truck rental and leasing, without drivers ----	43	52	(D)	(D)	(D)	(D)	(D)	(D)	EE	FF
7514, 5	Passenger car rental and leasing -----	110	102	144 358	118 335	22.0	19 707	14 813	33.0	983	892
7519	Utility trailer and recreational vehicle rental -----	3	2	(D)	(D)	(D)	(D)	(D)	(D)	AA	AA
752	Automobile parking -----	114	102	64 502	42 327	52.4	12 583	6 560	91.8	775	788
753	Automotive repair shops -----	1 682	1 595	611 006	509 981	19.8	161 500	138 833	16.3	6 770	7 555
7532	Top, body, and upholstery repair shops and paint shops -----	503	517	200 226	181 925	10.1	57 977	53 593	8.2	2 272	2 809
7532 pt.	Top and body repair shops -----	481	494	194 712	174 563	11.5	56 037	51 036	9.8	2 189	2 673
7532 pt.	Paint shops -----	22	23	5 514	7 362	-25.1	1 940	2 557	-24.1	83	136
7538	General automotive repair shops -----	844	716	276 312	199 163	38.7	68 032	49 779	36.7	3 002	2 917
7538 pt.	General automotive repair shops, except diesel -----	784	680	255 274	186 860	36.6	61 962	46 755	32.5	2 766	2 757
7538 pt.	Diesel repair shops -----	60	36	21 038	12 303	71.0	6 070	3 024	100.7	236	160
7533, 4, 6, 7, 9	Other automotive repair shops -----	335	362	134 468	128 893	4.3	35 491	35 461	.1	1 496	1 829
7533	Automotive exhaust system repair shops -----	82	77	41 956	39 490	6.2	10 916	11 026	-1.0	439	480
7534	Tire retreading and repair shops -----	13	20	14 527	13 957	4.1	3 093	3 335	-7.3	121	179
7536	Automotive glass replacement shops -----	68	47	27 944	18 063	54.7	6 464	4 410	46.6	279	243
7537	Automotive transmission repair shops -----	86	102	25 960	26 268	-1.2	8 054	8 266	-2.6	341	432
7539	Automotive repair shops, n.e.c. -----	86	116	24 081	31 115	-22.6	6 964	8 424	-17.3	316	495
7539 pt.	Radiator repair -----	28	41	5 440	8 816	-38.3	1 122	2 039	-45.0	63	146
7539 pt.	Brake, front end, and wheel alignment -----	34	38	13 895	15 875	-12.5	4 510	4 660	-3.2	188	233
7539 pt.	Automotive electrical and fuel system services -----	19	27	3 990	4 728	-15.6	1 202	1 298	-7.4	56	88
7539 pt.	Other automotive repair shops, n.e.c. ----	5	10	756	1 696	-55.4	130	427	-69.6	9	28
754	Automotive services, except repair -----	266	221	75 405	60 157	25.3	22 002	15 473	42.2	1 540	1 485
7542	Carwashes -----	141	144	30 141	27 613	9.2	8 022	8 085	-8	624	909
7549	Automotive services, except repair and carwashes -----	125	77	45 264	32 544	39.1	13 980	7 388	89.2	916	576
<b>76</b>	<b>Miscellaneous repair services -----</b>	<b>919</b>	<b>921</b>	<b>379 698</b>	<b>327 176</b>	<b>16.1</b>	<b>127 353</b>	<b>101 184</b>	<b>25.9</b>	<b>4 561</b>	<b>4 583</b>
762	Electrical repair shops -----	277	252	125 728	93 547	34.4	47 632	30 160	57.9	1 729	1 399
7622	Radio and television repair shops -----	71	81	22 778	23 190	-1.8	8 457	7 974	6.1	360	434
7623, 9	Other electrical and electronic repair shops -----	206	171	102 950	70 357	46.3	39 175	22 186	76.6	1 369	965
7623	Refrigeration and air-conditioning service and repair shops -----	44	49	28 294	25 220	12.2	8 127	7 421	9.5	227	277
7629	Electrical and electronic repair shops, n.e.c. -----	162	122	74 656	45 137	65.4	31 048	14 765	110.3	1 142	688
763	Watch, clock, and jewelry repair -----	17	21	2 671	4 046	-34.0	893	998	-10.5	53	63
764	Reupholstery and furniture repair -----	92	117	13 977	15 553	-10.1	4 142	4 635	-10.6	249	343
769	Miscellaneous repair and related services ----	533	531	237 322	214 030	10.9	74 686	65 391	14.2	2 530	2 778
7692	Welding repair -----	79	103	25 251	26 977	-6.4	8 391	9 326	-10.0	293	449
7694	Armature rewinding shops -----	26	29	26 531	15 709	68.9	11 023	4 998	120.5	273	210
7699	Repair shops and related services, n.e.c. ----	428	399	185 540	166 703	11.3	55 272	49 780	11.0	1 964	2 079
<b>78, 79, 84</b>	<b>Amusement and recreation services, including motion pictures and museums ---</b>	<b>1 526</b>	<b>1 368</b>	<b>995 019</b>	<b>740 925</b>	<b>34.3</b>	<b>297 058</b>	<b>156 524</b>	<b>89.8</b>	<b>15 680</b>	<b>12 657</b>
781, 2	Motion picture production, distribution, and services -----	155	109	87 162	263 413	-66.9	26 135	24 251	7.8	599	842
783	Motion picture theaters -----	67	91	63 786	51 303	24.3	7 828	6 812	14.9	1 022	1 004
7832	Motion picture theaters, except drive-in ----	65	82	(D)	50 105	(D)	(D)	6 528	(D)	FF	968
7833	Drive-in motion picture theaters -----	2	9	(D)	1 198	(D)	(D)	284	(D)	BB	36
784	Video tape rental -----	330	267	71 702	51 034	40.5	14 668	11 910	23.2	1 905	1 448
792	Theatrical producers (except motion picture), bands, orchestras, and entertainers -----	128	98	83 241	34 051	144.5	31 675	11 437	177.0	458	554
7922	Theatrical producers (except motion picture) and miscellaneous theatrical services -----	53	53	35 391	23 440	51.0	14 347	7 465	92.2	168	375
7929	Bands, orchestras, actors, and other entertainers and entertainment groups ----	75	45	47 850	10 611	350.9	17 328	3 972	336.3	290	179
793	Bowling centers -----	59	73	40 365	34 793	16.0	11 617	9 937	16.9	1 099	1 216
79 ex. 792, 3, 84	Commercial sports and other amusement and recreation services, including museums ----	787	730	648 763	306 331	111.8	205 135	92 177	122.5	10 597	7 593
794	Commercial sports -----	39	31	143 435	82 216	74.5	44 389	29 038	52.9	907	1 470
7941	Professional sports clubs, managers, promoters -----	25	15	125 665	64 122	96.0	40 666	25 158	61.6	604	1 137
7948	Racing, including track operation -----	14	16	17 770	18 094	-1.8	3 723	3 880	-4.0	303	333
79 ex. 792, 3, 4, 84	Other amusement and recreation services, including museums -----	748	699	505 328	224 115	125.5	160 746	63 139	154.6	9 690	6 123
791	Dance studios, schools, and halls -----	83	74	(D)	(D)	(D)	(D)	(D)	(D)	EE	EE
7991	Physical fitness facilities -----	174	177	65 919	48 466	36.0	22 434	12 297	82.4	2 251	1 699
7992	Public golf courses -----	40	37	21 553	16 481	30.8	7 036	4 921	43.0	246	285
7993	Coin-operated amusement devices -----	35	35	16 940	12 721	33.2	3 575	2 439	46.6	233	169
7996	Amusement parks -----	2	3	(D)	(D)	(D)	(D)	(D)	(D)	AA	BB
7997	Membership sports and recreation clubs -----	125	137	63 318	57 751	9.6	19 720	17 909	10.1	1 411	1 888
7999, 84	Amusement and recreation services, including museums, n.e.c. -----	289	236	325 534	73 126	345.2	104 240	20 091	418.8	5 203	1 635

**Table 3a. Comparative Statistics for Firms Subject to Federal Income Tax for the State: 1992 and 1987 — Con.**

[Includes only establishments with payroll. For meaning of abbreviations and symbols, see introductory text. For explanation of terms and comparability of 1987 and 1992 censuses, see appendix A.]

SIC code	Kind of business or operation	Establishments		Receipts			Annual payroll			Paid employees for pay period including March 12	
		1992 (number)	1987 (number)	1992 (\$1,000)	1987 (\$1,000)	Percent change 1987 to 1992	1992 (\$1,000)	1987 (\$1,000)	Percent change 1987 to 1992	1992 (number)	1987 (number)
<b>80</b>	<b>Health services</b> .....	<b>6 596</b>	<b>6 063</b>	<b>4 909 500</b>	<b>2 819 444</b>	<b>74.1</b>	<b>2 346 097</b>	<b>1 297 365</b>	<b>80.8</b>	<b>72 285</b>	<b>57 593</b>
801	Offices and clinics of doctors of medicine ---	3 039	2 952	2 264 576	1 330 065	70.3	1 174 563	652 998	79.9	20 178	16 040
8011 pt.	Offices of doctors of medicine .....	2 996	2 908	2 196 334	1 286 923	70.7	1 147 701	635 986	80.5	19 320	15 261
8011 pt.	General medical clinics .....	43	44	68 242	43 142	58.2	26 862	17 012	57.9	858	779
802	Offices and clinics of dentists .....	1 740	1 668	669 243	453 102	47.7	260 341	171 538	51.8	9 403	8 431
803	Offices and clinics of doctors of osteopathy --	14	6	(D)	1 708	(D)	(D)	931	(D)	BB	29
804	Offices and clinics of other health practitioners .....	1 039	762	333 822	(D)	(D)	112 116	(D)	(D)	4 303	HH
8041	Offices and clinics of chiropractors .....	347	219	101 975	(D)	(D)	27 507	(D)	(D)	1 207	FF
8042	Offices and clinics of optometrists .....	228	206	73 960	53 677	37.8	18 355	13 536	35.6	907	808
8043	Offices and clinics of podiatrists .....	152	136	48 830	25 921	88.4	17 606	8 567	105.5	561	460
8049	Offices and clinics of health practitioners, n.e.c. ....	312	201	109 057	39 657	175.0	48 648	17 552	177.2	1 628	1 024
805	Nursing and personal care facilities .....	247	230	1 064 798	628 069	69.5	559 568	327 121	71.1	27 289	23 672
8051	Skilled nursing care facilities .....	191	182	957 378	566 796	68.9	508 731	296 054	71.8	24 806	20 885
8052	Intermediate care facilities .....	39	35	77 843	50 889	53.0	36 430	26 465	37.7	1 868	2 397
8059	Nursing and personal care facilities, n.e.c. -	17	13	29 577	10 384	184.8	14 407	4 602	213.1	615	390
806	Hospitals .....	3	2	(D)	(D)	(D)	(D)	(D)	(D)	FF	EE
807, 8, 9	Other health services .....	514	443	536 581	224 862	138.6	222 113	83 129	167.2	10 481	6 007
807	Medical and dental laboratories .....	282	270	262 892	127 879	105.6	94 495	40 396	133.9	3 157	2 094
8071	Medical laboratories .....	195	159	235 653	101 598	131.9	82 670	28 814	186.9	2 698	1 493
8072	Dental laboratories .....	87	111	27 239	26 281	3.6	11 825	11 582	2.1	459	601
808	Home health care services .....	103	77	157 899	48 325	226.7	81 588	24 620	231.4	5 655	2 983
809	Miscellaneous health and allied services, n.e.c. ....	129	96	115 790	48 658	138.0	46 030	18 113	154.1	1 669	930
8092	Kidney dialysis centers .....	5	2	12 978	(D)	(D)	4 174	(D)	(D)	129	BB
8093	Specialty outpatient facilities, n.e.c. ....	85	58	53 407	31 858	67.6	23 199	11 978	93.7	851	675
8099	Health and allied services, n.e.c. ....	39	36	49 405	(D)	(D)	18 657	(D)	(D)	689	CC
<b>81</b>	<b>Legal services</b> .....	<b>2 388</b>	<b>2 137</b>	<b>1 492 251</b>	<b>1 033 099</b>	<b>44.4</b>	<b>575 174</b>	<b>396 462</b>	<b>45.1</b>	<b>14 604</b>	<b>13 414</b>
<b>823, 4, 9</b>	<b>Selected educational services</b> .....	<b>256</b>	<b>217</b>	<b>153 491</b>	<b>128 822</b>	<b>19.1</b>	<b>45 289</b>	<b>32 981</b>	<b>37.3</b>	<b>2 204</b>	<b>2 034</b>
823	Libraries .....	5	3	356	(D)	(D)	226	(D)	(D)	18	AA
824	Vocational schools .....	82	69	62 256	(D)	(D)	26 067	(D)	(D)	1 256	GG
829	Schools and educational services, n.e.c. ....	169	145	90 879	68 305	33.0	18 996	11 291	68.2	930	795
<b>83</b>	<b>Social services</b> .....	<b>769</b>	<b>614</b>	<b>171 749</b>	<b>91 689</b>	<b>87.3</b>	<b>79 034</b>	<b>38 163</b>	<b>107.1</b>	<b>6 771</b>	<b>4 238</b>
835	Child day care services .....	537	407	78 452	37 023	111.9	39 624	17 574	125.5	4 085	2 751
832, 3, 6, 9	Other social services .....	232	207	93 297	54 666	70.7	39 410	20 589	91.4	2 686	1 487
<b>87 ex. 8733</b>	<b>Engineering, accounting, research, management, and related services (except noncommercial research organizations) ---</b>	<b>3 787</b>	<b>3 649</b>	<b>3 681 207</b>	<b>2 594 856</b>	<b>41.9</b>	<b>1 448 616</b>	<b>1 048 772</b>	<b>38.1</b>	<b>32 755</b>	<b>32 707</b>
871	Engineering, architectural, and surveying services .....	1 082	1 146	1 342 305	943 214	42.3	540 836	393 513	37.4	12 109	11 871
8711	Engineering services .....	671	660	1 117 742	706 799	58.1	456 526	300 818	51.8	9 907	8 644
8712	Architectural services .....	282	333	195 862	184 896	5.9	71 752	69 855	2.7	1 704	2 272
8713	Surveying services .....	129	153	28 701	51 519	-44.3	12 558	22 840	-45.0	498	955
872	Accounting, auditing, and bookkeeping services .....	1 038	882	663 903	510 948	29.9	264 580	202 302	30.8	8 330	7 719
873 ex. 8733	Research, development, and testing services (except noncommercial research organizations) .....	260	260	418 923	282 442	48.3	140 662	107 742	30.6	3 434	3 586
8731	Commercial physical and biological research .....	58	63	109 385	85 194	28.4	42 104	36 791	14.4	839	1 062
8732	Commercial economic, sociological, and educational research .....	140	141	244 562	130 074	88.0	72 348	43 878	64.9	1 733	1 686
8734	Testing laboratories .....	62	56	64 976	35 549	82.8	26 210	13 233	98.1	862	565
874	Management and public relations services ---	1 407	1 361	1 256 076	858 252	46.4	502 538	345 215	45.6	8 882	9 531
8741	Management services .....	281	310	241 802	224 649	7.6	108 397	96 866	11.9	2 237	3 176
8742	Management consulting services .....	833	734	862 087	518 802	66.2	342 147	206 817	65.4	5 530	4 992
8743	Public relations services .....	82	101	(D)	(D)	(D)	(D)	(D)	(D)	EE	EE
8744	Facilities support management services ---	1	2	(D)	(D)	(D)	(D)	(D)	(D)	AA	BB
8748	Business consulting services, n.e.c. ....	210	214	85 199	76 169	11.9	33 489	29 466	13.7	729	936
<b>89</b>	<b>Services, n.e.c.</b> .....	<b>256</b>	<b>508</b>	<b>138 449</b>	<b>92 080</b>	<b>50.4</b>	<b>51 360</b>	<b>32 400</b>	<b>58.5</b>	<b>1 156</b>	<b>1 223</b>

**Table 3b. Comparative Statistics for Firms Exempt From Federal Income Tax for the State: 1992 and 1987**

[Includes only establishments with payroll. For meaning of abbreviations and symbols, see introductory text. For explanation of terms and comparability of 1987 and 1992 censuses, see appendix A]

SIC code	Kind of business or operation	Establishments		Expenses			Annual payroll			Paid employees for pay period including March 12	
		1992 (number)	1987 (number)	1992 (\$1,000)	1987 (\$1,000)	Percent change 1987 to 1992	1992 (\$1,000)	1987 (\$1,000)	Percent change 1987 to 1992	1992 (number)	1987 (number)
	<b>Total -----</b>	<b>3 413</b>	<b>2 824</b>	<b>6 766 181</b>	<b>4 037 417</b>	<b>67.6</b>	<b>3 280 299</b>	<b>2 026 958</b>	<b>61.8</b>	<b>125 206</b>	<b>108 569</b>
<b>7032, 704</b>	<b>Camps and membership lodging -----</b>	<b>21</b>	<b>30</b>	<b>10 319</b>	<b>6 930</b>	<b>48.9</b>	<b>3 740</b>	<b>2 188</b>	<b>70.9</b>	<b>174</b>	<b>122</b>
<b>792, 7991 pt., 7997, 7999 pt., 84</b>	<b>Selected amusement, recreation, and related services -----</b>	<b>297</b>	<b>271</b>	<b>261 308</b>	<b>165 624</b>	<b>57.8</b>	<b>107 144</b>	<b>67 123</b>	<b>59.6</b>	<b>5 686</b>	<b>4 779</b>
792	Theatrical producers (except motion picture), bands, orchestras, and entertainers -----	57	42	43 443	26 501	63.9	13 372	10 408	28.5	1 370	1 317
7991 pt., 7997	Gymnasiums, athletic clubs, and membership sports and recreation clubs -----	161	146	164 610	108 226	52.1	69 689	43 454	60.4	2 951	2 360
7999 pt. 84	Fairs -----	4	6	2 074	886	134.1	108	58	86.2	1	3
	Museums, art galleries, and botanical and zoological gardens -----	75	77	51 181	30 011	70.5	23 975	13 203	81.6	1 364	1 099
<b>8011 pt.; 8021 pt.; 805, 6, 8, 9</b>	<b>Selected health services -----</b>	<b>345</b>	<b>297</b>	<b>4 944 926</b>	<b>2 910 607</b>	<b>69.9</b>	<b>2 546 943</b>	<b>1 581 778</b>	<b>61.0</b>	<b>83 819</b>	<b>73 285</b>
8011 pt., 8021 pt. 805	Clinics of doctors of medicine and dentists -----	34	24	151 187	109 912	37.6	48 650	32 592	49.3	1 527	1 406
806	Nursing and personal care facilities -----	83	49	347 882	148 924	133.6	190 102	80 607	135.8	8 920	5 846
	Hospitals -----	63	62	4 195 436	2 510 734	67.1	2 165 200	1 385 630	56.3	66 254	60 422
808, 9	Other health services -----	165	162	250 421	141 037	77.6	142 991	82 949	72.4	7 118	5 611
808	Home health care services -----	64	65	154 831	78 361	97.6	92 111	48 104	91.5	4 852	3 517
809	Miscellaneous health and allied services, n.e.c. -----	101	97	95 590	62 676	52.5	50 880	34 845	46.0	2 266	2 094
<b>8111 pt.</b>	<b>Legal aid societies and similar legal services -----</b>	<b>23</b>	<b>22</b>	<b>16 288</b>	<b>6 870</b>	<b>137.1</b>	<b>9 203</b>	<b>4 363</b>	<b>110.9</b>	<b>276</b>	<b>210</b>
<b>823, 4, 9</b>	<b>Selected educational services -----</b>	<b>169</b>	<b>136</b>	<b>48 986</b>	<b>33 398</b>	<b>46.7</b>	<b>23 177</b>	<b>15 294</b>	<b>51.5</b>	<b>1 722</b>	<b>1 533</b>
<b>83</b>	<b>Social services -----</b>	<b>1 404</b>	<b>1 017</b>	<b>972 253</b>	<b>508 444</b>	<b>91.2</b>	<b>417 586</b>	<b>216 665</b>	<b>92.7</b>	<b>23 771</b>	<b>17 642</b>
835	Child day care services -----	293	243	67 851	31 382	116.2	38 831	19 270	101.5	3 416	2 319
832, 3, 6, 9	Other social services -----	1 111	774	904 402	477 062	89.6	378 755	197 395	91.9	20 355	15 323
<b>861, 2, 4, 9</b>	<b>Selected membership organizations -----</b>	<b>1 090</b>	<b>988</b>	<b>455 003</b>	<b>370 592</b>	<b>22.8</b>	<b>149 994</b>	<b>125 591</b>	<b>19.4</b>	<b>9 131</b>	<b>10 477</b>
861	Business associations -----	149	130	96 673	73 489	31.5	37 068	28 689	29.2	1 078	1 099
864	Civic, social, and fraternal associations -----	697	650	233 149	191 143	22.0	67 516	60 418	11.7	6 158	7 085
862, 9	Other membership organizations -----	244	208	125 181	105 960	18.1	45 410	36 484	24.5	1 895	2 293
<b>873, 4 ex. 8744</b>	<b>Research, testing, and consulting services, except facilities support management services -----</b>	<b>64</b>	<b>63</b>	<b>57 098</b>	<b>34 952</b>	<b>63.4</b>	<b>22 512</b>	<b>13 956</b>	<b>61.3</b>	<b>627</b>	<b>521</b>
873	Research, development, and testing services -----	44	43	41 042	23 742	72.9	15 831	9 504	66.6	474	403
8731	Commercial physical and biological research -----	3	6	(D)	(D)	(D)	(D)	(D)	(D)	BB	BB
8732	Commercial economic, sociological, and educational research -----	6	2	1 771	(D)	(D)	725	(D)	(D)	41	AA
8733	Noncommercial research organizations -----	33	33	26 369	17 615	49.7	10 734	6 873	56.2	335	294
8734	Testing laboratories -----	2	2	(D)	(D)	(D)	(D)	(D)	(D)	AA	AA
874 ex. 8744	Management and public relations services, except facilities support management services -----	20	20	16 056	11 210	43.2	6 681	4 452	50.1	153	118

**Table 4. Summary Statistics for Firms Subject to Federal Income Tax for Counties and for**

[Includes only establishments with payroll. For meaning of abbreviations and symbols, see introductory text. For explanation of terms and comparability of 1987 and 1992 censuses, see

Geographic area	Establishments (number)	Receipts (\$1,000)	Annual payroll (\$1,000)	First-quarter payroll (\$1,000)	Paid employees for pay period including March 12 (number)	Selected kind-of-business or operation groups							
						Hotels, rooming houses, camps, and other lodging places (except membership lodging) (SIC 70 ex. 704)		Personal services (SIC 72)		Business services (SIC 73)		Automotive repair, services, and parking (SIC 75)	
						Number	Receipts (\$1,000)	Number	Receipts (\$1,000)	Number	Receipts (\$1,000)	Number	Receipts (\$1,000)
<b>1 Connecticut -----</b>	<b>27 447</b>	<b>19 102 117</b>	<b>7 551 350</b>	<b>1 684 261</b>	<b>272 515</b>	<b>348</b>	<b>452 881</b>	<b>3 351</b>	<b>696 159</b>	<b>5 033</b>	<b>5 042 186</b>	<b>2 218</b>	<b>989 527</b>
2 Fairfield County -----	8 915	7 363 549	2 688 729	590 146	79 785	61	161 175	881	210 112	2 061	2 509 531	528	234 249
3 Bethel town -----	128	53 143	19 952	4 456	735	2	(D)	25	3 254	25	23 836	4	(D)
4 Bridgeport -----	830	597 842	260 684	54 528	8 941	2	(D)	98	20 183	95	77 831	93	37 601
5 Brookfield town -----	155	61 887	23 144	5 303	980	1	(D)	23	2 686	33	19 246	7	2 402
6 Danbury -----	666	447 647	205 295	45 400	7 109	6	20 444	87	19 336	109	60 135	78	26 881
7 Darien town -----	214	141 226	50 983	11 784	1 467	2	(D)	24	6 568	50	30 196	14	4 615
8 Fairfield town -----	650	368 953	143 772	31 544	4 787	5	2 256	77	17 715	133	82 861	33	15 368
9 Greenwich town -----	828	841 392	273 971	60 961	5 406	6	(D)	71	18 214	179	362 164	21	12 080
10 Monroe town -----	138	52 097	18 456	4 281	685	—	—	22	1 864	30	15 222	5	3 385
11 New Canaan town -----	247	107 604	38 345	7 738	939	2	(D)	22	5 985	59	22 819	5	2 286
12 New Fairfield town -----	78	25 074	7 495	1 695	371	1	(D)	10	1 009	18	4 389	5	1 723
13 Newtown town -----	142	45 477	16 153	3 496	631	1	(D)	17	2 550	23	7 875	4	2 354
14 Norwalk -----	939	674 794	253 700	58 008	8 383	8	8 736	71	25 208	271	241 298	88	29 708
15 Ridgefield town -----	272	182 167	68 022	14 989	1 647	2	(D)	23	5 634	67	120 495	11	4 121
16 Shelton -----	229	233 639	108 259	17 888	2 747	4	17 597	23	6 248	50	124 327	11	2 798
17 Stamford -----	1 649	2 356 871	735 455	167 913	20 913	11	47 392	122	30 668	458	953 357	94	60 860
18 Stratford town -----	399	238 719	92 638	21 855	4 474	4	2 289	57	17 287	92	59 040	33	14 931
19 Trumbull town -----	249	198 519	82 549	18 208	2 856	2	(D)	26	5 813	63	77 261	4	4 024
20 Westport town -----	657	505 566	209 622	43 348	4 538	2	(D)	51	14 282	171	139 625	12	6 205
21 Wilton town -----	227	164 770	55 459	12 045	1 674	—	—	21	2 777	63	64 550	3	(D)
22 Balance of county -----	218	66 162	24 775	4 706	502	—	—	11	2 831	72	23 004	3	(D)
23 Hartford County -----	7 001	5 483 764	2 236 578	506 940	80 237	82	105 610	903	206 355	1 202	1 262 278	631	380 820
24 Avon town -----	235	155 903	63 203	14 079	2 115	3	(D)	22	5 432	50	64 469	4	2 642
25 Berlin town -----	148	57 655	20 454	4 636	1 073	2	(D)	30	6 990	23	11 877	18	5 208
26 Bloomfield town -----	253	217 641	100 560	23 530	3 795	—	—	23	5 986	47	30 870	12	4 960
27 Bristol -----	339	141 855	61 272	13 946	2 660	1	(D)	59	8 422	37	11 977	39	11 420
28 East Hartford town -----	331	270 879	105 211	24 488	4 434	8	7 061	38	13 637	78	104 484	49	24 606
29 East Windsor town -----	71	68 664	20 832	5 053	755	2	(D)	8	1 106	16	36 273	15	14 465
30 Enfield town -----	269	119 188	45 327	10 425	2 312	3	5 013	46	6 629	43	16 322	29	8 797
31 Farmington town -----	271	312 499	102 267	24 305	4 029	4	(D)	32	7 060	71	119 924	10	17 823
32 Glastonbury town -----	370	281 630	114 806	26 666	4 346	—	—	47	9 749	87	99 948	17	32 103
33 Hartford -----	1 266	1 504 511	665 554	144 744	18 958	13	22 298	98	29 043	200	301 812	137	82 744
34 Manchester town -----	445	213 273	89 415	20 785	3 568	2	(D)	60	9 769	47	26 579	41	13 216
35 New Britain -----	354	280 484	126 009	29 161	4 061	2	(D)	50	9 629	32	38 647	46	14 692
36 Newington town -----	221	160 409	52 815	12 390	2 394	4	1 613	36	4 667	37	58 207	20	15 195
37 Plainville town -----	125	62 014	22 104	5 498	893	1	(D)	21	3 183	18	7 347	16	6 238
38 Rocky Hill town -----	186	111 620	46 811	10 741	2 004	5	1 782	39	6 594	37	41 711	10	3 245
39 Simsbury town -----	174	80 294	33 156	8 538	1 133	3	(D)	19	3 231	30	14 674	7	3 390
40 Southington town -----	274	98 675	35 399	8 749	2 464	6	4 042	36	8 375	43	14 378	29	8 367
41 South Windsor town -----	203	92 822	27 230	6 507	1 324	1	(D)	22	22 351	42	22 597	23	7 082
42 Suffield town -----	71	26 077	11 003	2 597	554	—	—	9	2 615	11	2 634	4	1 718
43 West Hartford town -----	616	298 399	130 903	29 366	5 606	3	(D)	98	18 766	103	55 922	34	12 824
44 Wethersfield town -----	235	143 209	58 188	13 020	2 512	5	(D)	32	7 498	50	61 671	10	3 669
45 Windsor town -----	182	540 817	237 695	52 460	5 692	5	(D)	28	(D)	36	64 142	7	(D)
46 Windsor Locks town -----	108	112 632	28 144	6 732	2 018	9	23 336	20	6 441	14	8 415	27	60 990
47 Balance of county -----	254	132 614	38 220	8 524	1 537	—	—	30	(D)	50	47 398	27	(D)
48 Litchfield County -----	1 283	494 312	179 694	37 665	8 008	30	19 090	149	23 452	209	80 868	110	33 171
49 New Milford town -----	194	98 823	38 514	8 169	1 365	5	1 422	21	4 071	32	14 323	22	7 502
50 Plymouth town -----	35	11 077	3 788	911	229	—	—	6	775	8	1 519	5	1 419
51 Torrington -----	303	122 500	45 862	10 400	2 493	4	1 989	41	7 131	34	9 989	34	8 523
52 Watertown town -----	144	43 082	15 062	3 169	857	1	(D)	24	4 962	24	6 165	14	4 255
53 Winchester town -----	71	17 269	6 219	1 486	325	3	(D)	9	1 033	7	610	6	1 556
54 Balance of county -----	536	201 561	70 249	13 530	2 739	17	(D)	48	5 480	104	48 262	29	9 916
55 Middlesex County -----	1 080	506 267	203 977	45 871	9 118	22	21 810	153	22 784	166	82 120	97	31 348
56 Clinton town -----	96	28 710	10 104	2 169	458	1	(D)	14	1 459	13	2 601	9	2 356
57 Cromwell town -----	102	59 576	26 080	5 627	1 505	3	(D)	23	4 391	12	10 351	6	1 300
58 East Hampton town -----	42	9 953	3 819	830	228	1	(D)	11	1 108	8	2 140	5	1 396
59 Middletown -----	324	174 333	78 468	17 062	2 723	3	(D)	40	7 552	41	28 902	34	11 281
60 Balance of county -----	516	233 695	85 506	20 183	4 204	14	9 182	65	8 274	92	38 126	43	15 015
61 New Haven County -----	6 362	3 675 768	1 611 532	369 297	67 958	78	83 064	847	174 451	990	832 386	602	224 630
62 Milford consolidated city ▲ -----	491	523 300	306 338	81 807	16 551	16	12 362	72	16 861	89	292 645	38	15 660
63 Milford city (balance) ▲ -----	491	523 300	306 338	81 807	16 551	16	12 362	72	16 861	89	292 645	38	15 660
64 Ansonia -----	100	39 803	19 482	4 892	624	1	(D)	13	2 149	9	2 257	8	2 448
65 Branford town -----	313	145 699	64 102	14 423	2 742	5	2 321	39	10 460	60	30 923	23	7 402
66 Cheshire town -----	221	96 411	40 281	8 821	1 705	1	(D)	23	3 225	49	19 474	15	5 949
67 Derby -----	96	47 943	21 984	4 851	923	—	—	18	8 084	16	5 122	9	4 614
68 East Haven town -----	142	46 570	17 648	4 079	993	1	(D)	30	4 638	21	6 871	17	5 663
69 Guilford town -----	189	78 378	28 524	6 262	1 203	3	(D)	16	3 197	38	8 760	9	3 263
70 Hamden town -----	459	267 192	105 760	23 865	4 813	2	(D)	71	14 148	70	86 533	42	14 128
71 Madison town -----	162	66 835	24 366	4 881	772	5	2 463	15	2 465	19	6 550	6	708
72 Meriden -----	358	179 795	76 346	17 094	3 153	8	9 112	47	8 564	62	38 780	30	9 716
73 Naugatuck -----	140	49 676	15 513	3 665	840	2	(D)	22	3 076	19	15 162	16	4 734
74 New Haven -----	1 186	845 216	364 361	78 977	11 755	14	21 683	125	33 715	140	104 920	116	55 203
75 North Branford town -----	75	13 543	5 217	1 104	239	—	—	8	503	20	3 405	7	1 481
76 North Haven town -----	249	140 267	54 239	12 387	2 054	2	(D)	35	5 769	49	29 710	30	16 025
77 Orange town -----	129	62 840	23 005	4 944	992	—	—	26	7 012	22	15 244	11	7 827
78 Seymour town -----	82	17 317	5 933	1 243	259	—	—	11	1 521	11	2 910	11	2 119

CT-20 CONNECTICUT

SERVICE INDUSTRIES—GEOGRAPHIC AREA SERIES

# Places With 2,500 Inhabitants or More: 1992

appendix A. For information on geographic areas followed by ▲, see appendix F]

Selected kind-of-business or operation groups — Con.														
Miscellaneous repair services (SIC 76)		Amusement and recreation services, including motion pictures and museums (SIC 78, 79, 84)		Health services (SIC 80)		Legal services (SIC 81)		Selected educational services (SIC 823, 4, 9)		Social services (SIC 83)		Engineering, accounting, research, management, and related services (except noncommercial research organizations) (SIC 87 ex. 8733)		
Number	Receipts (\$1,000)	Number	Receipts (\$1,000)	Number	Receipts (\$1,000)	Number	Receipts (\$1,000)	Number	Receipts (\$1,000)	Number	Receipts (\$1,000)	Number	Receipts (\$1,000)	
919	379 698	1 526	995 019	6 596	4 909 500	2 388	1 492 251	256	153 491	769	171 749	3 787	3 681 207	1
243	90 948	518	348 789	1 871	1 375 407	725	456 280	105	96 698	179	38 064	1 631	1 780 931	2
7	1 697	7	1 204	22	7 845	10	2 273	—	—	6	1 970	20	9 771	3
27	12 488	21	12 613	285	266 640	133	116 436	11	(D)	10	2 184	50	43 137	4
5	2 454	8	2 081	35	18 497	4	903	2	(D)	3	(D)	32	9 980	5
20	7 616	38	16 514	163	183 794	65	26 372	6	(D)	16	(D)	75	73 280	6
8	2 034	20	10 445	33	25 370	13	4 444	4	714	1	(D)	42	54 187	7
17	3 647	36	12 071	177	119 682	47	26 658	11	5 691	8	1 944	102	80 057	8
20	4 425	61	46 882	165	113 164	51	36 856	12	(D)	10	1 413	222	175 339	9
2	(D)	9	1 076	25	6 542	9	4 715	2	(D)	5	350	27	16 254	10
2	(D)	18	8 986	31	17 546	22	9 342	4	319	3	(D)	73	34 924	11
2	(D)	8	6 891	14	5 690	2	(D)	—	—	7	738	11	2 042	12
8	1 456	14	3 371	30	13 136	12	2 005	—	—	2	(D)	28	10 231	13
29	7 700	50	39 168	190	143 085	45	19 064	8	6 518	19	2 445	148	148 158	14
5	833	19	5 098	53	21 466	19	4 273	3	108	14	2 251	49	15 015	15
13	4 353	11	2 217	47	24 019	12	4 397	2	(D)	15	2 160	38	38 944	16
45	21 513	82	125 134	311	196 480	146	143 855	16	9 625	26	11 348	315	740 770	17
11	10 525	17	8 396	96	91 970	30	9 603	4	(D)	10	1 326	44	17 728	18
4	(D)	13	8 446	58	52 276	15	6 236	4	345	7	990	49	22 640	19
9	6 064	38	15 486	94	47 994	74	34 697	11	(D)	9	2 715	171	215 055	20
6	(D)	19	8 725	23	15 401	13	(D)	1	(D)	5	(D)	69	55 971	21
3	572	29	13 985	19	4 810	3	(D)	4	886	3	210	66	17 448	22
249	110 849	329	153 371	1 848	1 470 573	655	562 896	58	31 299	176	38 483	821	1 231 239	23
5	(D)	9	4 265	60	42 001	18	3 413	3	(D)	5	2 265	56	25 393	24
10	3 645	16	9 789	23	12 960	5	1 254	1	(D)	4	1 699	16	4 051	25
12	9 410	7	2 433	89	76 771	15	8 797	—	—	6	(D)	38	69 748	26
8	2 969	17	7 737	107	79 684	27	8 059	1	(D)	14	(D)	28	7 698	27
24	8 853	17	11 732	67	63 057	13	9 938	3	(D)	4	(D)	30	20 710	28
7	4 990	3	(D)	9	7 084	1	(D)	1	(D)	2	(D)	7	2 731	29
8	1 049	11	5 539	83	51 669	17	4 411	3	598	8	1 791	18	17 370	30
5	1 121	11	7 098	57	81 529	16	8 296	4	6 204	5	662	54	43 976	31
6	(D)	20	8 551	85	39 641	26	21 055	4	350	15	2 861	57	57 903	32
25	7 757	36	33 895	365	373 056	239	398 726	9	6 640	14	2 361	121	242 207	33
19	6 417	21	9 591	157	103 754	38	13 471	2	(D)	13	3 442	42	23 801	34
13	2 391	13	3 870	131	159 321	40	15 195	1	(D)	4	(D)	22	32 739	35
15	13 663	16	6 252	45	30 089	8	2 047	3	(D)	8	2 312	27	24 093	36
7	(D)	12	2 545	30	21 450	8	2 674	—	—	—	—	11	15 247	37
6	2 088	5	(D)	34	27 246	17	4 182	1	(D)	8	3 632	23	19 655	38
3	(D)	9	2 294	48	20 339	13	4 317	1	(D)	6	1 108	32	26 017	39
17	5 652	14	6 458	84	42 781	11	3 164	3	(D)	7	(D)	24	3 617	40
11	3 896	14	7 439	40	15 576	11	3 070	1	(D)	10	(D)	26	7 683	41
5	1 654	5	(D)	16	12 169	6	2 036	1	(D)	1	(D)	13	2 486	42
18	13 342	27	9 922	156	97 968	64	25 624	12	6 791	16	3 245	79	48 148	43
6	1 670	14	3 668	48	29 686	32	13 089	1	(D)	2	(D)	34	20 097	44
1	(D)	5	(D)	56	55 771	11	(D)	—	—	4	(D)	29	(D)	45
3	309	5	2 097	16	6 074	7	(D)	—	—	1	(D)	5	(D)	46
15	(D)	22	(D)	42	20 897	12	(D)	3	(D)	19	(D)	29	(D)	47
56	14 100	98	52 108	303	166 030	84	29 117	12	2 482	59	9 582	151	59 030	48
1	1 382	11	4 677	51	32 428	13	7 314	1	(D)	6	(D)	27	24 825	49
5	(D)	1	(D)	9	5 670	—	—	—	—	1	(D)	3	217	50
7	2 002	13	5 201	106	71 560	28	9 314	2	(D)	8	(D)	26	5 402	51
8	2 295	13	1 860	29	16 159	6	1 768	1	(D)	9	(D)	15	3 609	52
1	(D)	4	546	16	7 481	10	2 482	—	—	4	778	11	1 353	53
34	(D)	56	(D)	92	32 732	27	8 239	7	(D)	31	(D)	69	23 624	54
40	14 327	74	25 419	273	210 363	68	22 911	7	(D)	47	10 064	122	57 763	55
4	477	7	3 761	28	11 424	5	1 704	1	(D)	2	(D)	11	3 399	56
4	605	11	7 393	27	20 563	3	(D)	—	—	6	1 204	6	515	57
2	(D)	2	(D)	7	3 533	1	(D)	—	—	3	(D)	2	(D)	58
11	6 620	14	3 589	109	90 200	25	10 396	2	(D)	9	1 749	34	12 012	59
19	(D)	40	(D)	102	84 643	34	9 522	4	(D)	27	5 355	69	(D)	60
234	121 653	316	140 982	1 610	1 247 360	650	333 392	49	13 044	195	54 375	751	429 062	61
21	9 619	34	26 962	107	84 763	31	12 179	5	(D)	10	(D)	66	42 604	62
21	9 619	34	26 962	107	84 763	31	12 179	5	(D)	10	(D)	66	42 604	63
5	1 911	4	(D)	37	21 628	12	3 281	—	—	4	671	6	4 785	64
12	3 306	14	5 675	62	56 285	31	6 331	1	(D)	11	3 091	51	18 442	65
8	3 233	8	2 397	52	33 801	8	10 053	2	(D)	9	2 179	44	14 726	66
3	(D)	3	(D)	30	23 427	6	2 495	—	—	5	(D)	5	2 196	67
3	483	6	1 696	31	16 414	8	3 368	2	(D)	10	1 251	12	5 375	68
7	3 903	17	8 499	49	25 280	13	2 829	2	(D)	6	3 134	28	18 367	69
13	2 853	27	8 304	111	79 176	38	14 547	5	2 939	11	2 079	67	41 166	70
6	833	10	1 467	45	17 051	11	2 237	2	(D)	4	983	35	29 506	71
15	3 450	12	4 234	112	75 047	36	15 544	2	(D)	8	2 001	24	12 246	72
2	(D)	11	1 785	33	16 045	15	3 559	1	(D)	7	1 690	12	2 119	73
30	12 952	27	20 468	340	310 653	228	172 606	8	2 377	25	20 679	125	88 938	74
4	764	3	(D)	10	3 077	4	855	—	—	7	763	10	2 338	75
9	1 773	14	9 218	47	27 310	11	4 573	2	(D)	9	1 962	39	39 155	76
6	(D)	11	8 929	28	15 509	7	2 826	1	(D)	5	1 064	11	3 699	77
6	1 654	6	704	16	4 034	10	2 981	1	(D)	3	(D)	7	1 177	78

**Table 4. Summary Statistics for Firms Subject to Federal Income Tax for Counties and for**

[Includes only establishments with payroll. For meaning of abbreviations and symbols, see introductory text. For explanation of terms and comparability of 1987 and 1992 censuses, see

	Geographic area	Estab-lish-ments (number)	Receipts (\$1,000)	Annual payroll (\$1,000)	First-quarter payroll (\$1,000)	Paid employees for pay period including March 12 (number)	Selected kind-of-business or operation groups							
							Hotels, rooming houses, camps, and other lodging places (except membership lodging) (SIC 70 ex. 704)		Personal services (SIC 72)		Business services (SIC 73)		Automotive repair, services, and parking (SIC 75)	
							Number	Receipts (\$1,000)	Number	Receipts (\$1,000)	Number	Receipts (\$1,000)	Number	Receipts (\$1,000)
1	New Haven County —Con.													
2	Southbury town -----	135	52 838	21 977	5 407	1 242	2	(D)	22	2 470	27	8 418	2	(D)
3	Wallingford town -----	371	233 102	88 537	20 149	3 431	3	(D)	47	8 820	67	49 293	37	9 710
4	Waterbury -----	802	507 584	221 305	46 795	8 608	6	14 995	120	25 747	108	67 895	83	31 742
5	West Haven -----	287	109 226	47 010	10 925	2 376	6	3 243	48	7 303	35	13 027	56	13 803
6	Wolcott town -----	76	27 826	10 153	2 159	554	1	(D)	12	1 214	7	1 185	13	4 192
7	Balance of county -----	299	124 407	49 451	10 567	2 129	—	—	27	3 510	52	23 302	23	(D)
8	New London County -----	1 629	1 159 247	477 215	99 900	19 873	55	53 759	253	35 685	225	206 588	131	40 077
9	Colchester town ▲ -----	74	33 124	12 972	2 702	645	1	(D)	14	(D)	10	(D)	7	(D)
10	East Lyme town -----	123	48 634	20 048	4 480	835	7	4 712	19	2 637	16	10 023	4	3 130
11	Groton ▲ -----	110	56 452	24 710	5 830	1 077	5	4 937	15	(D)	21	19 769	14	2 928
12	Groton town balance ▲ -----	135	94 362	40 626	8 755	1 843	9	7 939	17	3 447	22	8 124	11	4 826
	Jewett City -----	24	5 012	2 301	487	111	—	—	7	441	1	(D)	—	—
13	Ledyard town -----	44	(D)	(D)	(D)	HH	—	—	8	(D)	7	(D)	2	(D)
14	Montville town -----	55	14 296	4 483	1 110	284	2	(D)	11	670	13	2 642	6	3 636
15	New London -----	290	198 462	98 122	21 615	3 377	4	7 359	38	6 669	30	33 292	21	7 039
16	Norwich -----	341	224 358	90 233	20 361	3 752	3	4 358	56	10 842	41	68 845	31	7 629
17	Stonington town -----	146	81 274	21 766	4 594	1 277	13	20 762	25	2 761	19	28 479	7	(D)
18	Waterford town -----	109	93 413	45 702	9 673	1 759	1	(D)	24	2 827	11	5 800	7	(D)
19	Balance of county -----	178	(D)	(D)	(D)	GG	10	(D)	19	(D)	34	(D)	21	(D)
20	Tolland County -----	667	232 380	83 576	18 113	4 061	8	4 241	92	13 197	121	48 075	73	28 492
21	Coventry town -----	31	6 349	1 721	356	99	—	—	4	355	7	1 231	2	(D)
22	Ellington town -----	50	17 108	4 729	887	219	1	(D)	5	463	11	5 953	7	2 817
23	Mansfield town -----	86	25 799	7 755	1 793	393	1	(D)	9	1 090	10	4 006	8	2 329
24	Stafford town ▲ -----	49	10 786	3 247	699	198	—	—	7	713	7	1 316	5	1 763
25	Tolland town -----	61	30 247	11 004	2 218	396	—	—	5	443	16	17 606	10	3 269
26	Vernon town -----	241	101 921	40 473	9 221	2 056	4	(D)	46	8 463	36	9 201	23	12 570
27	Balance of county -----	149	40 170	14 647	2 939	700	2	(D)	16	1 670	34	8 762	18	(D)
28	Windham County -----	510	186 830	70 049	16 329	3 475	12	4 132	73	10 123	59	20 340	46	16 740
29	Danielson ▲ -----	58	19 386	8 034	1 922	401	—	—	11	1 461	5	(D)	4	1 452
30	Killingly town balance ▲ -----	33	11 034	4 125	982	231	1	(D)	6	742	4	786	3	593
31	Plainfield town -----	55	30 409	9 934	3 031	695	2	(D)	13	1 584	8	2 114	2	(D)
32	Windham town -----	141	62 466	26 579	5 843	1 150	1	(D)	18	3 394	14	4 766	11	4 281
33	Balance of county -----	223	63 535	21 377	4 551	998	8	(D)	25	2 942	28	(D)	26	(D)

# Places With 2,500 Inhabitants or More: 1992 —Con.

appendix A. For information on geographic areas followed by ▲, see appendix F]

Selected kind-of-business or operation groups —Con.														
Miscellaneous repair services (SIC 76)		Amusement and recreation services, including motion pictures and museums (SIC 78, 79, 84)		Health services (SIC 80)		Legal services (SIC 81)		Selected educational services (SIC 823, 4, 9)		Social services (SIC 83)		Engineering, accounting, research, management, and related services (except noncommercial research organizations) (SIC 87 ex. 8733)		
Number	Receipts (\$1,000)	Number	Receipts (\$1,000)	Number	Receipts (\$1,000)	Number	Receipts (\$1,000)	Number	Receipts (\$1,000)	Number	Receipts (\$1,000)	Number	Receipts (\$1,000)	
3	(D)	5	(D)	34	21 641	10	2 547	2	(D)	3	238	24	8 080	1
22	45 331	22	7 772	78	60 691	28	8 588	2	(D)	16	3 157	48	31 169	2
20	10 291	36	14 814	251	257 114	99	50 693	6	(D)	17	4 260	52	26 854	3
19	10 167	13	3 161	55	42 937	23	7 185	1	(D)	7	(D)	24	7 408	4
3	(D)	5	(D)	18	14 096	6	1 343	—	(D)	7	1 104	4	979	5
17	4 024	28	10 654	64	41 381	15	2 772	4	(D)	11	(D)	57	27 733	6
49	17 067	94	(D)	400	287 585	128	61 612	17	4 086	66	15 574	197	190 216	7
1	(D)	6	1 066	17	14 623	5	912	1	(D)	3	(D)	8	(D)	8
5	(D)	11	(D)	33	14 436	5	1 730	—	(D)	4	(D)	18	5 303	9
1	(D)	7	(D)	19	7 714	10	4 183	3	(D)	2	(D)	13	13 252	10
4	(D)	2	(D)	33	34 487	4	(D)	3	996	6	736	22	22 379	11
1	(D)	1	(D)	7	2 740	4	632	—	(D)	—	(D)	3	(D)	12
2	(D)	4	(D)	10	4 799	1	(D)	—	(D)	3	(D)	7	2 301	13
3	(D)	7	(D)	8	(D)	1	(D)	—	(D)	3	(D)	1	(D)	14
6	1 315	10	(D)	93	62 795	44	29 435	2	(D)	8	(D)	33	46 318	15
6	(D)	17	6 094	114	91 144	34	16 917	3	(D)	12	3 370	23	12 421	16
9	1 319	9	(D)	24	8 901	12	(D)	—	(D)	4	(D)	23	12 128	17
6	2 633	10	(D)	22	34 974	2	(D)	—	(D)	2	(D)	23	39 772	18
5	(D)	10	(D)	20	(D)	6	(D)	5	(D)	19	(D)	23	(D)	19
28	6 118	50	(D)	147	66 549	34	12 680	6	(D)	27	(D)	72	26 697	20
3	(D)	3	1 583	4	(D)	2	(D)	—	(D)	1	(D)	3	594	21
3	(D)	5	819	8	3 393	1	(D)	1	(D)	4	417	3	(D)	22
1	(D)	9	1 952	32	10 439	5	785	1	(D)	2	(D)	6	3 815	23
4	509	3	2 016	8	2 407	4	(D)	—	(D)	2	(D)	9	1 343	24
4	1 131	3	229	8	1 959	1	(D)	—	(D)	1	(D)	10	3 155	25
6	2 105	10	3 995	68	41 815	15	8 945	1	(D)	10	(D)	22	9 679	26
7	1 316	17	(D)	19	(D)	6	(D)	3	(D)	7	1 326	19	(D)	27
20	4 636	47	23 697	144	85 633	44	13 363	2	(D)	20	(D)	42	6 269	28
1	(D)	6	1 088	17	12 001	9	1 943	—	(D)	2	(D)	3	616	29
2	(D)	2	(D)	10	7 635	—	(D)	—	(D)	—	(D)	5	412	30
—	(D)	12	(D)	12	9 695	2	(D)	—	(D)	—	(D)	4	(D)	31
5	1 531	9	5 424	49	32 904	20	7 167	1	(D)	6	(D)	7	1 235	32
12	(D)	18	(D)	56	23 398	13	(D)	1	(D)	12	(D)	23	(D)	33

**Table 5. Summary Statistics for Firms Subject to Federal Income Tax for Places With 350 Establishments or More: 1992**

[Includes only establishments with payroll. For meaning of abbreviations and symbols, see introductory text. For explanation of terms and comparability of 1987 and 1992 censuses, see appendix A. For information on geographic areas followed by ▲, see appendix F]

SIC code	Geographic area and kind of business or operation	Establishments (number)	Receipts (\$1,000)	Annual payroll (\$1,000)	First-quarter payroll (\$1,000)	Paid employees for pay period including March 12 (number)
<b>BRIDGEPORT</b>						
	<b>Total</b> .....	<b>830</b>	<b>597 842</b>	<b>260 684</b>	<b>54 528</b>	<b>8 941</b>
<b>70 ex. 704</b>	<b>Hotels, rooming houses, camps, and other lodging places (except membership lodging)</b> .....	<b>2</b>	<b>(D)</b>	<b>(D)</b>	<b>(D)</b>	<b>CC</b>
7011	Hotels and motels .....	2	(D)	(D)	(D)	CC
7011 pt.	Hotels .....	2	(D)	(D)	(D)	CC
7011 pt.	Motels, motor hotels, and tourist courts .....	—	—	—	—	—
702, 3	Other lodging places .....	—	—	—	—	—
<b>72</b>	<b>Personal services</b> .....	<b>98</b>	<b>20 183</b>	<b>7 260</b>	<b>1 600</b>	<b>433</b>
721	Laundry, cleaning, and garment services .....	26	7 871	3 416	779	172
7211	Power laundries, family and commercial* .....	3	(D)	(D)	(D)	BB
7213	Linen supply* .....	1	(D)	(D)	(D)	AA
7215	Coin-operated laundries and drycleaning .....	5	278	68	13	5
7216	Drycleaning plants, except rug cleaning* .....	11	1 728	803	179	42
7217	Carpet and upholstery cleaning .....	3	233	48	26	8
7218	Industrial launderers* .....	1	(D)	(D)	(D)	AA
7212, 9	Other laundry, cleaning, and garment services* .....	2	(D)	(D)	(D)	BB
722	Photographic studios, portrait .....	3	252	50	18	5
723, 4	Beauty and barber shops .....	50	4 514	2 025	434	165
723	Beauty shops .....	44	4 094	1 878	402	152
724	Barber shops .....	6	420	147	32	13
725	Shoe repair shops and shoeshine parlors .....	1	(D)	(D)	(D)	AA
726	Funeral service and crematories .....	13	6 727	1 529	315	54
729	Miscellaneous personal services .....	5	(D)	(D)	(D)	BB
<b>73</b>	<b>Business services</b> .....	<b>95</b>	<b>77 831</b>	<b>35 980</b>	<b>8 182</b>	<b>2 302</b>
731	Advertising .....	3	(D)	(D)	(D)	BB
732	Consumer credit reporting agencies, mercantile reporting agencies, and adjustment and collection agencies .....	3	(D)	(D)	(D)	AA
733	Mailing, reproduction, commercial art and photography, and stenographic services .....	13	14 891	3 172	776	194
734	Services to dwellings and other buildings .....	23	12 956	7 764	1 749	755
735	Miscellaneous equipment rental and leasing .....	7	3 435	746	204	26
736	Personnel supply services .....	7	4 658	3 192	575	252
737	Computer programming, data processing, and other computer related services .....	14	9 988	4 337	1 092	163
7371, 2, 3	Computer programming, prepackaged software, and integrated systems .....	3	(D)	(D)	(D)	AA
7374, 5, 6	Data processing services .....	6	3 373	1 573	405	97
7377, 8, 9	Computer rental and leasing, maintenance, and related services, n.e.c. ....	5	(D)	(D)	(D)	BB
738	Miscellaneous business services .....	25	25 543	15 164	3 490	873
<b>75</b>	<b>Automotive repair, services, and parking</b> .....	<b>93</b>	<b>37 601</b>	<b>9 943</b>	<b>2 455</b>	<b>419</b>
751	Automotive rental and leasing, without drivers .....	5	5 252	764	174	36
752	Automobile parking .....	8	(D)	(D)	(D)	BB
753	Automotive repair shops .....	70	29 165	8 425	2 124	325
7532	Top, body, and upholstery repair shops and paint shops .....	19	14 003	4 212	1 036	138
7538	General automotive repair shops .....	29	7 519	1 920	503	83
7533, 4, 6, 7, 9	Other automotive repair shops .....	22	7 643	2 293	585	104
754	Automotive services, except repair .....	10	(D)	(D)	(D)	BB
<b>76</b>	<b>Miscellaneous repair services</b> .....	<b>27</b>	<b>12 488</b>	<b>4 501</b>	<b>960</b>	<b>171</b>
762	Electrical repair shops .....	6	1 134	413	109	18
7622	Radio and television repair shops .....	1	(D)	(D)	(D)	AA
7623, 9	Other electrical and electronic repair shops .....	5	(D)	(D)	(D)	AA
763	Watch, clock, and jewelry repair .....	1	(D)	(D)	(D)	AA
764	Reupholstery and furniture repair .....	5	796	113	20	7
769	Miscellaneous repair and related services .....	15	(D)	(D)	(D)	CC
<b>78, 79, 84</b>	<b>Amusement and recreation services, including motion pictures and museums</b> .....	<b>21</b>	<b>12 613</b>	<b>4 972</b>	<b>1 760</b>	<b>397</b>
781, 2	Motion picture production, distribution, and services .....	—	—	—	—	—
783	Motion picture theaters .....	1	(D)	(D)	(D)	AA
784	Video tape rental .....	6	2 635	567	120	54
792	Theatrical producers (except motion picture), bands, orchestras, and entertainers .....	2	(D)	(D)	(D)	AA
793	Bowling centers .....	1	(D)	(D)	(D)	AA
79 ex. 792, 3, 84	Commercial sports and other amusement and recreation services, including museums .....	11	(D)	(D)	(D)	EE
<b>80</b>	<b>Health services</b> .....	<b>285</b>	<b>266 640</b>	<b>121 225</b>	<b>24 917</b>	<b>3 441</b>
801	Offices and clinics of doctors of medicine .....	168	131 227	64 377	10 726	1 120
802	Offices and clinics of dentists .....	50	16 946	4 727	1 165	225
803	Offices and clinics of doctors of osteopathy .....	—	—	—	—	—
804	Offices and clinics of other health practitioners .....	28	10 601	3 038	887	178
805	Nursing and personal care facilities .....	8	58 510	28 904	7 120	1 144
806	Hospitals .....	—	—	—	—	—
807, 8, 9	Other health services .....	31	49 356	20 179	5 019	774
<b>81</b>	<b>Legal services</b> .....	<b>133</b>	<b>116 436</b>	<b>50 828</b>	<b>8 997</b>	<b>1 040</b>
<b>823, 4, 9</b>	<b>Selected educational services</b> .....	<b>11</b>	<b>(D)</b>	<b>(D)</b>	<b>(D)</b>	<b>BB</b>

**Table 5. Summary Statistics for Firms Subject to Federal Income Tax for Places With 350 Establishments or More: 1992 — Con.**

[Includes only establishments with payroll. For meaning of abbreviations and symbols, see introductory text. For explanation of terms and comparability of 1987 and 1992 censuses, see appendix A. For information on geographic areas followed by ▲, see appendix F]

SIC code	Geographic area and kind of business or operation	Establishments (number)	Receipts (\$1,000)	Annual payroll (\$1,000)	First-quarter payroll (\$1,000)	Paid employees for pay period including March 12 (number)
<b>BRIDGEPORT—Con.</b>						
<b>83</b>	<b>Social services</b> .....	<b>10</b>	<b>2 184</b>	<b>1 093</b>	<b>265</b>	<b>64</b>
835	Child day care services .....	7	1 090	589	136	36
832, 3, 6, 9	Other social services .....	3	1 094	504	129	28
<b>87 ex. 8733</b>	<b>Engineering, accounting, research, management, and related services (except noncommercial research organizations)</b> .....	<b>50</b>	<b>43 137</b>	<b>21 275</b>	<b>4 493</b>	<b>420</b>
871	Engineering, architectural, and surveying services .....	14	13 134	6 341	1 652	171
872	Accounting, auditing, and bookkeeping services .....	21	15 656	9 644	1 541	166
873 ex. 8733	Research, development, and testing services (except noncommercial research organizations) .....	4	2 748	532	125	18
874	Management and public relations services .....	11	11 599	4 758	1 175	65
<b>89</b>	<b>Services, n.e.c.</b> .....	<b>5</b>	<b>(D)</b>	<b>(D)</b>	<b>(D)</b>	<b>BB</b>
<b>DANBURY</b>						
	<b>Total</b> .....	<b>666</b>	<b>447 647</b>	<b>205 295</b>	<b>45 400</b>	<b>7 109</b>
<b>70 ex. 704</b>	<b>Hotels, rooming houses, camps, and other lodging places (except membership lodging)</b> .....	<b>6</b>	<b>20 444</b>	<b>6 247</b>	<b>1 448</b>	<b>419</b>
7011	Hotels and motels .....	6	20 444	6 247	1 448	419
7011 pt.	Hotels .....	4	(D)	(D)	(D)	EE
7011 pt.	Motels, motor hotels, and tourist courts .....	2	(D)	(D)	(D)	BB
702, 3	Other lodging places .....	—	—	—	—	—
<b>72</b>	<b>Personal services</b> .....	<b>87</b>	<b>19 336</b>	<b>6 627</b>	<b>1 506</b>	<b>600</b>
721	Laundry, cleaning, and garment services .....	26	6 549	2 248	459	158
7211	Power laundries, family and commercial* .....	1	(D)	(D)	(D)	BB
7213	Linen supply* .....	—	—	—	—	—
7215	Coin-operated laundries and drycleaning .....	7	1 188	156	32	15
7216	Drycleaning plants, except rug cleaning* .....	11	2 446	799	178	52
7217	Carpet and upholstery cleaning .....	1	(D)	(D)	(D)	AA
7218	Industrial laundries* .....	—	—	—	—	—
7212, 9	Other laundry, cleaning, and garment services* .....	6	(D)	(D)	(D)	BB
722	Photographic studios, portrait .....	5	1 848	398	76	30
723, 4	Beauty and barber shops .....	38	4 653	1 771	440	195
723	Beauty shops .....	38	4 653	1 771	440	195
724	Barber shops .....	—	—	—	—	—
725	Shoe repair shops and shoeshine parlors .....	—	—	—	—	—
726	Funeral service and crematories .....	5	2 636	705	160	21
729	Miscellaneous personal services .....	13	3 650	1 505	371	196
<b>73</b>	<b>Business services</b> .....	<b>109</b>	<b>60 135</b>	<b>31 162</b>	<b>6 802</b>	<b>1 623</b>
731	Advertising .....	6	4 309	1 884	456	40
732	Consumer credit reporting agencies, mercantile reporting agencies, and adjustment and collection agencies .....	2	(D)	(D)	(D)	BB
733	Mailing, reproduction, commercial art and photography, and stenographic services .....	15	4 946	1 506	363	65
734	Services to dwellings and other buildings .....	20	6 395	3 197	656	305
735	Miscellaneous equipment rental and leasing .....	6	(D)	(D)	(D)	BB
736	Personnel supply services .....	19	19 772	15 969	3 408	894
737	Computer programming, data processing, and other computer related services .....	19	14 712	4 626	1 029	124
7371, 2, 3	Computer programming, prepackaged software, and integrated systems .....	13	12 836	4 117	913	112
7374, 5, 6	Data processing services .....	2	(D)	(D)	(D)	AA
7377, 8, 9	Computer rental and leasing, maintenance, and related services, n.e.c. ....	4	(D)	(D)	(D)	AA
738	Miscellaneous business services .....	22	7 129	2 851	609	134
<b>75</b>	<b>Automotive repair, services, and parking</b> .....	<b>78</b>	<b>26 881</b>	<b>7 249</b>	<b>1 644</b>	<b>311</b>
751	Automotive rental and leasing, without drivers .....	7	2 275	567	94	22
752	Automobile parking .....	—	—	—	—	—
753	Automotive repair shops .....	58	22 044	5 996	1 401	236
7532	Top, body, and upholstery repair shops and paint shops .....	17	8 070	2 294	539	84
7538	General automotive repair shops .....	32	10 910	2 830	682	119
7533, 4, 6, 7, 9	Other automotive repair shops .....	9	3 064	872	180	33
754	Automotive services, except repair .....	13	2 562	686	149	53
<b>76</b>	<b>Miscellaneous repair services</b> .....	<b>20</b>	<b>7 616</b>	<b>1 894</b>	<b>342</b>	<b>56</b>
762	Electrical repair shops .....	7	4 544	1 240	215	24
7622	Radio and television repair shops .....	2	(D)	(D)	(D)	AA
7623, 9	Other electrical and electronic repair shops .....	5	(D)	(D)	(D)	BB
763	Watch, clock, and jewelry repair .....	—	—	—	—	—
764	Reupholstery and furniture repair .....	3	283	71	16	5
769	Miscellaneous repair and related services .....	10	2 789	583	111	27

**Table 5. Summary Statistics for Firms Subject to Federal Income Tax for Places With 350 Establishments or More: 1992 — Con.**

[Includes only establishments with payroll. For meaning of abbreviations and symbols, see introductory text. For explanation of terms and comparability of 1987 and 1992 censuses, see appendix A. For information on geographic areas followed by ▲, see appendix F]

SIC code	Geographic area and kind of business or operation	Establishments (number)	Receipts (\$1,000)	Annual payroll (\$1,000)	First-quarter payroll (\$1,000)	Paid employees for pay period including March 12 (number)
	<b>DANBURY—Con.</b>					
<b>78, 79, 84</b>	<b>Amusement and recreation services, including motion pictures and museums</b> .....	<b>38</b>	<b>16 514</b>	<b>4 288</b>	<b>747</b>	<b>407</b>
781, 2	Motion picture production, distribution, and services .....	2	(D)	(D)	(D)	AA
783	Motion picture theaters .....	3	(D)	(D)	(D)	BB
784	Video tape rental .....	7	2 526	307	77	40
792	Theatrical producers (except motion picture), bands, orchestras, and entertainers .....	2	(D)	(D)	(D)	AA
793	Bowling centers .....	1	(D)	(D)	(D)	BB
79 ex. 792, 3; 84	Commercial sports and other amusement and recreation services, including museums .....	23	10 263	2 643	549	282
<b>80</b>	<b>Health services</b> .....	<b>163</b>	<b>183 794</b>	<b>102 993</b>	<b>22 547</b>	<b>2 324</b>
801	Offices and clinics of doctors of medicine .....	85	127 339	74 946	16 130	1 162
802	Offices and clinics of dentists .....	42	17 828	7 918	1 801	267
803	Offices and clinics of doctors of osteopathy .....	—	—	—	—	—
804	Offices and clinics of other health practitioners .....	23	7 092	2 627	644	115
805	Nursing and personal care facilities .....	5	(D)	(D)	(D)	FF
806	Hospitals .....	—	—	—	—	—
807, 8, 9	Other health services .....	8	(D)	(D)	(D)	BB
<b>81</b>	<b>Legal services</b> .....	<b>65</b>	<b>26 372</b>	<b>10 943</b>	<b>2 308</b>	<b>280</b>
<b>823, 4, 9</b>	<b>Selected educational services</b> .....	<b>6</b>	<b>(D)</b>	<b>(D)</b>	<b>(D)</b>	<b>CC</b>
<b>83</b>	<b>Social services</b> .....	<b>16</b>	<b>(D)</b>	<b>(D)</b>	<b>(D)</b>	<b>CC</b>
835	Child day care services .....	11	1 769	906	227	98
832, 3, 6, 9	Other social services .....	5	(D)	(D)	(D)	BB
<b>87 ex. 8733</b>	<b>Engineering, accounting, research, management, and related services (except noncommercial research organizations)</b> .....	<b>75</b>	<b>73 280</b>	<b>30 181</b>	<b>7 080</b>	<b>845</b>
871	Engineering, architectural, and surveying services .....	17	30 327	13 368	3 242	374
872	Accounting, auditing, and bookkeeping services .....	30	8 959	3 517	830	132
873 ex. 8733	Research, development, and testing services (except noncommercial research organizations) .....	5	(D)	(D)	(D)	EE
874	Management and public relations services .....	23	(D)	(D)	(D)	BB
<b>89</b>	<b>Services, n.e.c.</b> .....	<b>3</b>	<b>(D)</b>	<b>(D)</b>	<b>(D)</b>	<b>AA</b>
	<b>FAIRFIELD TOWN</b>					
	<b>Total</b> .....	<b>650</b>	<b>368 953</b>	<b>143 772</b>	<b>31 544</b>	<b>4 787</b>
<b>70 ex. 704</b>	<b>Hotels, rooming houses, camps, and other lodging places (except membership lodging)</b> .....	<b>5</b>	<b>2 256</b>	<b>727</b>	<b>167</b>	<b>51</b>
7011	Hotels and motels .....	4	(D)	(D)	(D)	BB
7011 pt.	Hotels .....	1	(D)	(D)	(D)	AA
7011 pt.	Motels, motor hotels, and tourist courts .....	3	(D)	(D)	(D)	BB
702, 3	Other lodging places .....	1	(D)	(D)	(D)	AA
<b>72</b>	<b>Personal services</b> .....	<b>77</b>	<b>17 715</b>	<b>6 854</b>	<b>1 679</b>	<b>500</b>
721	Laundry, cleaning, and garment services .....	13	3 785	1 444	334	97
7211	Power laundries, family and commercial* .....	1	(D)	(D)	(D)	AA
7213	Linen supply* .....	—	—	—	—	—
7215	Coin-operated laundries and drycleaning .....	2	(D)	(D)	(D)	AA
7216	Drycleaning plants, except rug cleaning* .....	8	2 992	1 280	296	83
7217	Carpet and upholstery cleaning .....	1	(D)	(D)	(D)	AA
7218	Industrial laundriers* .....	—	—	—	—	—
7212, 9	Other laundry, cleaning, and garment services* .....	1	(D)	(D)	(D)	AA
722	Photographic studios, portrait .....	—	—	—	—	—
723, 4	Beauty and barber shops .....	51	6 654	2 915	703	238
723	Beauty shops .....	44	6 210	2 767	667	228
724	Barber shops .....	7	444	148	36	10
725	Shoe repair shops and shoeshine parlors .....	1	(D)	(D)	(D)	AA
726	Funeral service and crematories .....	3	(D)	(D)	(D)	AA
729	Miscellaneous personal services .....	9	(D)	(D)	(D)	CC
<b>73</b>	<b>Business services</b> .....	<b>133</b>	<b>82 861</b>	<b>30 530</b>	<b>6 112</b>	<b>924</b>
731	Advertising .....	14	7 562	2 641	523	69
732	Consumer credit reporting agencies, mercantile reporting agencies, and adjustment and collection agencies .....	2	(D)	(D)	(D)	AA
733	Mailing, reproduction, commercial art and photography, and stenographic services .....	28	15 038	6 221	1 205	103
734	Services to dwellings and other buildings .....	7	877	339	95	35
735	Miscellaneous equipment rental and leasing .....	6	7 254	3 200	742	82
736	Personnel supply services .....	26	12 138	7 483	1 398	333
737	Computer programming, data processing, and other computer related services .....	24	27 695	6 655	1 385	136
7371, 2, 3	Computer programming, prepackaged software, and integrated systems .....	13	8 534	3 383	631	63
7374, 5, 6	Data processing services .....	3	(D)	(D)	(D)	BB
7377, 8, 9	Computer rental and leasing, maintenance, and related services, n.e.c. .....	8	(D)	(D)	(D)	BB
738	Miscellaneous business services .....	26	(D)	(D)	(D)	CC

**Table 5. Summary Statistics for Firms Subject to Federal Income Tax for Places With 350 Establishments or More: 1992 — Con.**

[Includes only establishments with payroll. For meaning of abbreviations and symbols, see introductory text. For explanation of terms and comparability of 1987 and 1992 censuses, see appendix A. For information on geographic areas followed by ▲, see appendix F]

SIC code	Geographic area and kind of business or operation	Establishments (number)	Receipts (\$1,000)	Annual payroll (\$1,000)	First-quarter payroll (\$1,000)	Paid employees for pay period including March 12 (number)
<b>FAIRFIELD TOWN — Con.</b>						
<b>75</b>	<b>Automotive repair, services, and parking</b> .....	<b>33</b>	<b>15 368</b>	<b>4 293</b>	<b>1 026</b>	<b>204</b>
751	Automotive rental and leasing, without drivers .....	2	(D)	(D)	(D)	AA
752	Automobile parking .....	—	—	—	—	—
753	Automotive repair shops .....	26	12 086	3 383	798	129
7532	Top, body, and upholstery repair shops and paint shops .....	11	5 178	1 659	415	53
7538	General automotive repair shops .....	11	5 256	1 300	274	58
7533, 4, 6, 7, 9	Other automotive repair shops .....	4	1 652	424	109	18
754	Automotive services, except repair .....	5	(D)	(D)	(D)	BB
<b>76</b>	<b>Miscellaneous repair services</b> .....	<b>17</b>	<b>3 647</b>	<b>1 463</b>	<b>361</b>	<b>62</b>
762	Electrical repair shops .....	8	1 413	497	104	20
7622	Radio and television repair shops .....	5	(D)	(D)	(D)	AA
7623, 9	Other electrical and electronic repair shops .....	3	(D)	(D)	(D)	AA
763	Watch, clock, and jewelry repair .....	—	—	—	—	—
764	Reupholstery and furniture repair .....	1	(D)	(D)	(D)	AA
769	Miscellaneous repair and related services .....	8	(D)	(D)	(D)	BB
<b>78, 79, 84</b>	<b>Amusement and recreation services, including motion pictures and museums</b> .....	<b>36</b>	<b>12 071</b>	<b>2 795</b>	<b>537</b>	<b>219</b>
781, 2	Motion picture production, distribution, and services .....	2	(D)	(D)	(D)	AA
783	Motion picture theaters .....	1	(D)	(D)	(D)	AA
784	Video tape rental .....	4	(D)	(D)	(D)	BB
792	Theatrical producers (except motion picture), bands, orchestras, and entertainers .....	3	(D)	(D)	(D)	AA
793	Bowling centers .....	2	(D)	(D)	(D)	BB
79 ex. 792, 3; 84	Commercial sports and other amusement and recreation services, including museums .....	24	7 347	1 717	308	128
<b>80</b>	<b>Health services</b> .....	<b>177</b>	<b>119 682</b>	<b>56 334</b>	<b>12 061</b>	<b>1 770</b>
801	Offices and clinics of doctors of medicine .....	76	52 629	25 166	5 126	460
802	Offices and clinics of dentists .....	54	20 492	6 980	1 623	281
803	Offices and clinics of doctors of osteopathy .....	—	—	—	—	—
804	Offices and clinics of other health practitioners .....	31	9 678	3 815	680	109
805	Nursing and personal care facilities .....	3	29 750	17 041	3 901	721
806	Hospitals .....	—	—	—	—	—
807, 8, 9	Other health services .....	13	7 133	3 332	731	199
<b>81</b>	<b>Legal services</b> .....	<b>47</b>	<b>26 658</b>	<b>10 202</b>	<b>2 541</b>	<b>277</b>
<b>823, 4, 9</b>	<b>Selected educational services</b> .....	<b>11</b>	<b>5 691</b>	<b>1 688</b>	<b>418</b>	<b>118</b>
<b>83</b>	<b>Social services</b> .....	<b>8</b>	<b>1 944</b>	<b>1 211</b>	<b>279</b>	<b>76</b>
835	Child day care services .....	7	(D)	(D)	(D)	BB
832, 3, 6, 9	Other social services .....	1	(D)	(D)	(D)	AA
<b>87 ex. 8733</b>	<b>Engineering, accounting, research, management, and related services (except noncommercial research organizations)</b> .....	<b>102</b>	<b>80 057</b>	<b>27 544</b>	<b>6 340</b>	<b>581</b>
871	Engineering, architectural, and surveying services .....	22	8 602	3 251	705	85
872	Accounting, auditing, and bookkeeping services .....	34	16 094	7 310	1 515	185
873 ex. 8733	Research, development, and testing services (except noncommercial research organizations) .....	5	16 930	4 469	978	92
874	Management and public relations services .....	41	38 431	12 514	3 142	219
<b>89</b>	<b>Services, n.e.c.</b> .....	<b>4</b>	<b>1 003</b>	<b>131</b>	<b>23</b>	<b>5</b>
<b>GLASTONBURY TOWN</b>						
	<b>Total</b> .....	<b>370</b>	<b>281 630</b>	<b>114 806</b>	<b>26 666</b>	<b>4 346</b>
<b>70 ex. 704</b>	<b>Hotels, rooming houses, camps, and other lodging places (except membership lodging)</b> .....	<b>—</b>	<b>—</b>	<b>—</b>	<b>—</b>	<b>—</b>
7011	Hotels and motels .....	—	—	—	—	—
7011 pt.	Hotels .....	—	—	—	—	—
7011 pt.	Motels, motor hotels, and tourist courts .....	—	—	—	—	—
702, 3	Other lodging places .....	—	—	—	—	—
<b>72</b>	<b>Personal services</b> .....	<b>47</b>	<b>9 749</b>	<b>3 956</b>	<b>875</b>	<b>266</b>
721	Laundry, cleaning, and garment services .....	11	3 291	1 194	257	76
7211	Power laundries, family and commercial* .....	—	—	—	—	—
7213	Linen supply* .....	—	—	—	—	—
7215	Coin-operated laundries and drycleaning .....	2	(D)	(D)	(D)	AA
7216	Drycleaning plants, except rug cleaning* .....	7	2 353	1 002	209	58
7217	Carpet and upholstery cleaning .....	—	—	—	—	—
7218	Industrial launderers* .....	—	—	—	—	—
7212, 9	Other laundry, cleaning, and garment services* .....	2	(D)	(D)	(D)	AA
722	Photographic studios, portrait .....	—	—	—	—	—
723, 4	Beauty and barber shops .....	29	4 539	2 365	556	165
723	Beauty shops .....	28	(D)	(D)	(D)	CC
724	Barber shops .....	1	(D)	(D)	(D)	AA
725	Shoe repair shops and shoeshine parlors .....	1	(D)	(D)	(D)	AA
726	Funeral service and crematories .....	2	(D)	(D)	(D)	AA
729	Miscellaneous personal services .....	4	(D)	(D)	(D)	AA

**Table 5. Summary Statistics for Firms Subject to Federal Income Tax for Places With 350 Establishments or More: 1992 — Con.**

[Includes only establishments with payroll. For meaning of abbreviations and symbols, see introductory text. For explanation of terms and comparability of 1987 and 1992 censuses, see appendix A. For information on geographic areas followed by ▲, see appendix F]

SIC code	Geographic area and kind of business or operation	Establishments (number)	Receipts (\$1,000)	Annual payroll (\$1,000)	First-quarter payroll (\$1,000)	Paid employees for pay period including March 12 (number)
<b>GLASTONBURY TOWN—Con.</b>						
<b>73</b>	<b>Business services</b> .....	<b>87</b>	<b>99 948</b>	<b>43 874</b>	<b>10 270</b>	<b>1 385</b>
731	Advertising .....	7	8 586	2 933	747	83
732	Consumer credit reporting agencies, mercantile reporting agencies, and adjustment and collection agencies .....	3	(D)	(D)	(D)	BB
733	Mailing, reproduction, commercial art and photography, and stenographic services .....	8	8 343	3 340	677	97
734	Services to dwellings and other buildings .....	13	6 079	4 003	867	331
735	Miscellaneous equipment rental and leasing .....	3	1 297	171	36	7
736	Personnel supply services .....	10	3 549	2 174	577	209
737	Computer programming, data processing, and other computer related services .....	32	61 600	28 022	6 593	551
7371, 2, 3	Computer programming, prepackaged software, and integrated systems .....	18	21 004	13 429	3 086	233
7374, 5, 6	Data processing services .....	1	(D)	(D)	(D)	BB
7377, 8, 9	Computer rental and leasing, maintenance, and related services, n.e.c. ....	13	(D)	(D)	(D)	CC
738	Miscellaneous business services .....	11	(D)	(D)	(D)	BB
<b>75</b>	<b>Automotive repair, services, and parking</b> .....	<b>17</b>	<b>32 103</b>	<b>5 546</b>	<b>1 366</b>	<b>228</b>
751	Automotive rental and leasing, without drivers .....	2	(D)	(D)	(D)	CC
752	Automobile parking .....	—	—	—	—	—
753	Automotive repair shops .....	14	(D)	(D)	(D)	BB
7532	Top, body, and upholstery repair shops and paint shops .....	4	(D)	(D)	(D)	BB
7538	General automotive repair shops .....	6	2 985	916	214	37
7533, 4, 6, 7, 9	Other automotive repair shops .....	4	(D)	(D)	(D)	AA
754	Automotive services, except repair .....	1	(D)	(D)	(D)	AA
<b>76</b>	<b>Miscellaneous repair services</b> .....	<b>6</b>	<b>(D)</b>	<b>(D)</b>	<b>(D)</b>	<b>BB</b>
762	Electrical repair shops .....	1	(D)	(D)	(D)	AA
7622	Radio and television repair shops .....	—	—	—	—	—
7623, 9	Other electrical and electronic repair shops .....	1	(D)	(D)	(D)	AA
763	Watch, clock, and jewelry repair .....	—	—	—	—	—
764	Reupholstery and furniture repair .....	—	—	—	—	—
769	Miscellaneous repair and related services .....	5	(D)	(D)	(D)	BB
<b>78, 79, 84</b>	<b>Amusement and recreation services, including motion pictures and museums</b> .....	<b>20</b>	<b>8 551</b>	<b>2 893</b>	<b>666</b>	<b>226</b>
781, 2	Motion picture production, distribution, and services .....	3	2 554	872	192	16
783	Motion picture theaters .....	—	—	—	—	—
784	Video tape rental .....	3	352	90	19	30
792	Theatrical producers (except motion picture), bands, orchestras, and entertainers .....	—	—	—	—	—
793	Bowling centers .....	—	—	—	—	—
79 ex. 792, 3; 84	Commercial sports and other amusement and recreation services, including museums .....	14	5 645	1 931	455	180
<b>80</b>	<b>Health services</b> .....	<b>85</b>	<b>39 641</b>	<b>18 252</b>	<b>3 744</b>	<b>650</b>
801	Offices and clinics of doctors of medicine .....	31	13 703	7 236	1 268	176
802	Offices and clinics of dentists .....	23	9 161	3 543	777	122
803	Offices and clinics of doctors of osteopathy .....	1	(D)	(D)	(D)	AA
804	Offices and clinics of other health practitioners .....	15	3 496	1 042	216	41
805	Nursing and personal care facilities .....	3	(D)	(D)	(D)	CC
806	Hospitals .....	—	—	—	—	—
807, 8, 9	Other health services .....	12	(D)	(D)	(D)	BB
<b>81</b>	<b>Legal services</b> .....	<b>26</b>	<b>21 055</b>	<b>8 952</b>	<b>2 205</b>	<b>268</b>
<b>823, 4, 9</b>	<b>Selected educational services</b> .....	<b>4</b>	<b>350</b>	<b>136</b>	<b>35</b>	<b>17</b>
<b>83</b>	<b>Social services</b> .....	<b>15</b>	<b>2 861</b>	<b>1 415</b>	<b>335</b>	<b>135</b>
835	Child day care services .....	13	(D)	(D)	(D)	CC
832, 3, 6, 9	Other social services .....	2	(D)	(D)	(D)	AA
<b>87 ex. 8733</b>	<b>Engineering, accounting, research, management, and related services (except noncommercial research organizations)</b> .....	<b>57</b>	<b>57 903</b>	<b>23 765</b>	<b>5 985</b>	<b>1 072</b>
871	Engineering, architectural, and surveying services .....	22	24 012	9 054	2 279	199
872	Accounting, auditing, and bookkeeping services .....	18	12 521	5 614	1 211	139
873 ex. 8733	Research, development, and testing services (except noncommercial research organizations) .....	—	—	—	—	—
874	Management and public relations services .....	17	21 370	9 097	2 495	734
<b>89</b>	<b>Services, n.e.c.</b> .....	<b>6</b>	<b>(D)</b>	<b>(D)</b>	<b>(D)</b>	<b>BB</b>

**Table 5. Summary Statistics for Firms Subject to Federal Income Tax for Places With 350 Establishments or More: 1992 — Con.**

[Includes only establishments with payroll. For meaning of abbreviations and symbols, see introductory text. For explanation of terms and comparability of 1987 and 1992 censuses, see appendix A. For information on geographic areas followed by ▲, see appendix F]

SIC code	Geographic area and kind of business or operation	Establishments (number)	Receipts (\$1,000)	Annual payroll (\$1,000)	First-quarter payroll (\$1,000)	Paid employees for pay period including March 12 (number)
<b>GREENWICH TOWN</b>						
	<b>Total</b> .....	<b>828</b>	<b>841 392</b>	<b>273 971</b>	<b>60 961</b>	<b>5 406</b>
<b>70 ex. 704</b>	<b>Hotels, rooming houses, camps, and other lodging places (except membership lodging)</b> .....	<b>6</b>	<b>(D)</b>	<b>(D)</b>	<b>(D)</b>	<b>EE</b>
7011	Hotels and motels .....	4	(D)	(D)	(D)	EE
7011 pt.	Hotels .....	2	(D)	(D)	(D)	EE
7011 pt.	Motels, motor hotels, and tourist courts .....	2	(D)	(D)	(D)	BB
702, 3	Other lodging places .....	2	(D)	(D)	(D)	AA
<b>72</b>	<b>Personal services</b> .....	<b>71</b>	<b>18 214</b>	<b>6 972</b>	<b>1 650</b>	<b>368</b>
721	Laundry, cleaning, and garment services .....	22	6 633	2 384	567	131
7211	Power laundries, family and commercial* .....	2	(D)	(D)	(D)	AA
7213	Linen supply* .....	—	—	—	—	—
7215	Coin-operated laundries and drycleaning .....	—	—	—	—	—
7216	Drycleaning plants, except rug cleaning* .....	15	5 100	1 898	453	94
7217	Carpet and upholstery cleaning .....	1	(D)	(D)	(D)	AA
7218	Industrial laundriers* .....	—	—	—	—	—
7212, 9	Other laundry, cleaning, and garment services* .....	4	838	350	85	27
722	Photographic studios, portrait .....	1	(D)	(D)	(D)	AA
723, 4	Beauty and barber shops .....	38	7 300	3 426	792	183
723	Beauty shops .....	34	6 947	3 341	775	179
724	Barber shops .....	4	353	85	17	4
725	Shoe repair shops and shoeshine parlors .....	1	(D)	(D)	(D)	AA
726	Funeral service and crematories .....	4	2 975	801	231	32
729	Miscellaneous personal services .....	5	(D)	(D)	(D)	AA
<b>73</b>	<b>Business services</b> .....	<b>179</b>	<b>362 164</b>	<b>85 321</b>	<b>21 186</b>	<b>1 468</b>
731	Advertising .....	12	33 545	21 236	7 190	200
732	Consumer credit reporting agencies, mercantile reporting agencies, and adjustment and collection agencies .....	1	(D)	(D)	(D)	AA
733	Mailing, reproduction, commercial art and photography, and stenographic services .....	30	169 856	18 205	3 291	356
734	Services to dwellings and other buildings .....	17	3 557	1 507	303	90
735	Miscellaneous equipment rental and leasing .....	12	26 922	6 686	1 362	123
736	Personnel supply services .....	14	6 631	2 344	473	38
737	Computer programming, data processing, and other computer related services .....	39	42 160	16 884	3 739	240
7371, 2, 3	Computer programming, prepackaged software, and integrated systems .....	27	27 498	9 790	2 503	189
7374, 5, 6	Data processing services .....	5	2 252	619	166	12
7377, 8, 9	Computer rental and leasing, maintenance, and related services, n.e.c. ....	7	12 410	6 475	1 070	39
738	Miscellaneous business services .....	54	(D)	(D)	(D)	EE
<b>75</b>	<b>Automotive repair, services, and parking</b> .....	<b>21</b>	<b>12 080</b>	<b>2 514</b>	<b>584</b>	<b>71</b>
751	Automotive rental and leasing, without drivers .....	3	(D)	(D)	(D)	AA
752	Automobile parking .....	—	—	—	—	—
753	Automotive repair shops .....	15	5 980	2 075	493	55
7532	Top, body, and upholstery repair shops and paint shops .....	8	4 102	1 560	391	40
7538	General automotive repair shops .....	4	(D)	(D)	(D)	AA
7533, 4, 6, 7, 9	Other automotive repair shops .....	3	(D)	(D)	(D)	AA
754	Automotive services, except repair .....	3	(D)	(D)	(D)	AA
<b>76</b>	<b>Miscellaneous repair services</b> .....	<b>20</b>	<b>4 425</b>	<b>1 566</b>	<b>354</b>	<b>52</b>
762	Electrical repair shops .....	3	(D)	(D)	(D)	AA
7622	Radio and television repair shops .....	—	—	—	—	—
7623, 9	Other electrical and electronic repair shops .....	3	(D)	(D)	(D)	AA
763	Watch, clock, and jewelry repair .....	—	—	—	—	—
764	Reupholstery and furniture repair .....	4	664	283	67	12
769	Miscellaneous repair and related services .....	13	(D)	(D)	(D)	BB
<b>78, 79, 84</b>	<b>Amusement and recreation services, including motion pictures and museums</b> .....	<b>61</b>	<b>46 882</b>	<b>16 300</b>	<b>2 429</b>	<b>290</b>
781, 2	Motion picture production, distribution, and services .....	12	12 117	2 741	884	49
783	Motion picture theaters .....	2	(D)	(D)	(D)	BB
784	Video tape rental .....	5	(D)	(D)	(D)	AA
792	Theatrical producers (except motion picture), bands, orchestras, and entertainers .....	11	13 584	8 564	644	31
793	Bowling centers .....	—	—	—	—	—
79 ex. 792, 3, 84	Commercial sports and other amusement and recreation services, including museums .....	31	18 919	4 460	759	168
<b>80</b>	<b>Health services</b> .....	<b>165</b>	<b>113 164</b>	<b>54 208</b>	<b>11 039</b>	<b>1 084</b>
801	Offices and clinics of doctors of medicine .....	89	65 613	34 996	6 695	438
802	Offices and clinics of dentists .....	44	18 760	7 997	1 754	207
803	Offices and clinics of doctors of osteopathy .....	1	(D)	(D)	(D)	AA
804	Offices and clinics of other health practitioners .....	18	4 088	932	191	39
805	Nursing and personal care facilities .....	1	(D)	(D)	(D)	BB
806	Hospitals .....	—	—	—	—	—
807, 8, 9	Other health services .....	12	(D)	(D)	(D)	EE
<b>81</b>	<b>Legal services</b> .....	<b>51</b>	<b>36 856</b>	<b>12 698</b>	<b>2 724</b>	<b>323</b>
<b>823, 4, 9</b>	<b>Selected educational services</b> .....	<b>12</b>	<b>(D)</b>	<b>(D)</b>	<b>(D)</b>	<b>CC</b>

**Table 5. Summary Statistics for Firms Subject to Federal Income Tax for Places With 350 Establishments or More: 1992 — Con.**

[Includes only establishments with payroll. For meaning of abbreviations and symbols, see introductory text. For explanation of terms and comparability of 1987 and 1992 censuses, see appendix A. For information on geographic areas followed by ▲, see appendix F]

SIC code	Geographic area and kind of business or operation	Establishments (number)	Receipts (\$1,000)	Annual payroll (\$1,000)	First-quarter payroll (\$1,000)	Paid employees for pay period including March 12 (number)
<b>GREENWICH TOWN — Con.</b>						
<b>83</b>	<b>Social services</b> .....	<b>10</b>	<b>1 413</b>	<b>616</b>	<b>158</b>	<b>47</b>
835	Child day care services .....	4	(D)	(D)	(D)	BB
832, 3, 6, 9	Other social services .....	6	(D)	(D)	(D)	BB
<b>87 ex. 8733</b>	<b>Engineering, accounting, research, management, and related services (except noncommercial research organizations)</b> .....	<b>222</b>	<b>175 339</b>	<b>79 204</b>	<b>17 273</b>	<b>1 051</b>
871	Engineering, architectural, and surveying services .....	40	23 845	14 254	2 795	231
872	Accounting, auditing, and bookkeeping services .....	29	12 147	5 566	1 269	105
873 ex. 8733	Research, development, and testing services (except noncommercial research organizations) .....	12	29 753	8 183	2 250	123
874	Management and public relations services .....	141	109 594	51 201	10 959	592
<b>89</b>	<b>Services, n.e.c.</b> .....	<b>10</b>	<b>(D)</b>	<b>(D)</b>	<b>(D)</b>	<b>BB</b>
<b>HAMDEN TOWN</b>						
	<b>Total</b> .....	<b>459</b>	<b>267 192</b>	<b>105 760</b>	<b>23 865</b>	<b>4 813</b>
<b>70 ex. 704</b>	<b>Hotels, rooming houses, camps, and other lodging places (except membership lodging)</b> .....	<b>2</b>	<b>(D)</b>	<b>(D)</b>	<b>(D)</b>	<b>BB</b>
7011	Hotels and motels .....	2	(D)	(D)	(D)	BB
7011 pt.	Hotels .....	1	(D)	(D)	(D)	BB
7011 pt.	Motels, motor hotels, and tourist courts .....	1	(D)	(D)	(D)	AA
702, 3	Other lodging places .....	—	—	—	—	—
<b>72</b>	<b>Personal services</b> .....	<b>71</b>	<b>14 148</b>	<b>5 463</b>	<b>1 305</b>	<b>320</b>
721	Laundry, cleaning, and garment services .....	11	2 769	1 202	279	69
7211	Power laundries, family and commercial* .....	—	—	—	—	—
7213	Linen supply* .....	—	—	—	—	—
7215	Coin-operated laundries and drycleaning .....	3	(D)	(D)	(D)	AA
7216	Drycleaning plants, except rug cleaning* .....	6	2 176	1 066	241	58
7217	Carpet and upholstery cleaning .....	—	—	—	—	—
7218	Industrial laundries* .....	—	—	—	—	—
7212, 9	Other laundry, cleaning, and garment services* .....	2	(D)	(D)	(D)	AA
722	Photographic studios, portrait .....	2	(D)	(D)	(D)	AA
723, 4	Beauty and barber shops .....	49	6 711	2 968	696	199
723	Beauty shops .....	47	(D)	(D)	(D)	CC
724	Barber shops .....	2	(D)	(D)	(D)	AA
725	Shoe repair shops and shoeshine parlors .....	—	—	—	—	—
726	Funeral service and crematories .....	5	3 301	896	261	29
729	Miscellaneous personal services .....	4	(D)	(D)	(D)	AA
<b>73</b>	<b>Business services</b> .....	<b>70</b>	<b>86 533</b>	<b>27 682</b>	<b>6 723</b>	<b>2 012</b>
731	Advertising .....	1	(D)	(D)	(D)	AA
732	Consumer credit reporting agencies, mercantile reporting agencies, and adjustment and collection agencies .....	—	—	—	—	—
733	Mailing, reproduction, commercial art and photography, and stenographic services .....	8	(D)	(D)	(D)	AA
734	Services to dwellings and other buildings .....	18	3 774	1 572	354	160
735	Miscellaneous equipment rental and leasing .....	6	6 765	1 265	250	47
736	Personnel supply services .....	11	10 414	6 743	1 555	1 387
737	Computer programming, data processing, and other computer related services .....	13	(D)	(D)	(D)	EE
7371, 2, 3	Computer programming, prepackaged software, and integrated systems .....	10	11 993	4 119	1 002	63
7374, 5, 6	Data processing services .....	—	—	—	—	—
7377, 8, 9	Computer rental and leasing, maintenance, and related services, n.e.c. ....	3	(D)	(D)	(D)	CC
738	Miscellaneous business services .....	13	(D)	(D)	(D)	CC
<b>75</b>	<b>Automotive repair, services, and parking</b> .....	<b>42</b>	<b>14 128</b>	<b>3 979</b>	<b>904</b>	<b>201</b>
751	Automotive rental and leasing, without drivers .....	2	(D)	(D)	(D)	AA
752	Automobile parking .....	—	—	—	—	—
753	Automotive repair shops .....	33	11 003	3 061	703	128
7532	Top, body, and upholstery repair shops and paint shops .....	9	2 997	1 054	231	40
7538	General automotive repair shops .....	14	3 786	928	206	38
7533, 4, 6, 7, 9	Other automotive repair shops .....	10	4 220	1 079	266	50
754	Automotive services, except repair .....	7	(D)	(D)	(D)	BB
<b>76</b>	<b>Miscellaneous repair services</b> .....	<b>13</b>	<b>2 853</b>	<b>1 057</b>	<b>232</b>	<b>46</b>
762	Electrical repair shops .....	6	1 474	517	129	23
7622	Radio and television repair shops .....	4	(D)	(D)	(D)	AA
7623, 9	Other electrical and electronic repair shops .....	2	(D)	(D)	(D)	AA
763	Watch, clock, and jewelry repair .....	1	(D)	(D)	(D)	AA
764	Reupholstery and furniture repair .....	—	—	—	—	—
769	Miscellaneous repair and related services .....	6	(D)	(D)	(D)	BB

**Table 5. Summary Statistics for Firms Subject to Federal Income Tax for Places With 350 Establishments or More: 1992 — Con.**

[Includes only establishments with payroll. For meaning of abbreviations and symbols, see introductory text. For explanation of terms and comparability of 1987 and 1992 censuses, see appendix A. For information on geographic areas followed by ▲, see appendix F]

SIC code	Geographic area and kind of business or operation	Establishments (number)	Receipts (\$1,000)	Annual payroll (\$1,000)	First-quarter payroll (\$1,000)	Paid employees for pay period including March 12 (number)
<b>HAMDEN TOWN — Con.</b>						
<b>78, 79, 84</b>	<b>Amusement and recreation services, including motion pictures and museums</b> .....	<b>27</b>	<b>8 304</b>	<b>2 223</b>	<b>548</b>	<b>162</b>
781, 2	Motion picture production, distribution, and services .....	2	(D)	(D)	(D)	AA
783	Motion picture theaters .....	—	—	—	—	—
784	Video tape rental .....	4	2 065	444	98	34
792	Theatrical producers (except motion picture), bands, orchestras, and entertainers .....	1	(D)	(D)	(D)	AA
793	Bowling centers .....	2	(D)	(D)	(D)	BB
79 ex. 792, 3; 84	Commercial sports and other amusement and recreation services, including museums .....	18	4 344	1 292	333	92
<b>80</b>	<b>Health services</b> .....	<b>111</b>	<b>79 176</b>	<b>39 022</b>	<b>8 473</b>	<b>1 309</b>
801	Offices and clinics of doctors of medicine .....	39	26 677	14 497	2 696	292
802	Offices and clinics of dentists .....	34	12 012	4 695	1 140	169
803	Offices and clinics of doctors of osteopathy .....	1	(D)	(D)	(D)	AA
804	Offices and clinics of other health practitioners .....	24	8 476	3 435	718	114
805	Nursing and personal care facilities .....	4	24 298	13 403	3 227	624
806	Hospitals .....	—	—	—	—	—
807, 8, 9	Other health services .....	9	(D)	(D)	(D)	CC
<b>81</b>	<b>Legal services</b> .....	<b>38</b>	<b>14 547</b>	<b>6 955</b>	<b>1 632</b>	<b>148</b>
<b>823, 4, 9</b>	<b>Selected educational services</b> .....	<b>5</b>	<b>2 939</b>	<b>1 240</b>	<b>316</b>	<b>86</b>
<b>83</b>	<b>Social services</b> .....	<b>11</b>	<b>2 079</b>	<b>906</b>	<b>216</b>	<b>74</b>
835	Child day care services .....	8	(D)	(D)	(D)	BB
832, 3, 6, 9	Other social services .....	3	(D)	(D)	(D)	BB
<b>87 ex. 8733</b>	<b>Engineering, accounting, research, management, and related services (except noncommercial research organizations)</b> .....	<b>67</b>	<b>41 166</b>	<b>16 893</b>	<b>3 450</b>	<b>424</b>
871	Engineering, architectural, and surveying services .....	20	23 834	10 240	2 058	226
872	Accounting, auditing, and bookkeeping services .....	31	13 294	5 457	1 118	152
873 ex. 8733	Research, development, and testing services (except noncommercial research organizations) .....	4	(D)	(D)	(D)	BB
874	Management and public relations services .....	12	(D)	(D)	(D)	BB
<b>89</b>	<b>Services, n.e.c.</b> .....	<b>2</b>	<b>(D)</b>	<b>(D)</b>	<b>(D)</b>	<b>AA</b>
<b>HARTFORD</b>						
	<b>Total</b> .....	<b>1 266</b>	<b>1 504 511</b>	<b>665 554</b>	<b>144 744</b>	<b>18 958</b>
<b>70 ex. 704</b>	<b>Hotels, rooming houses, camps, and other lodging places (except membership lodging)</b> .....	<b>13</b>	<b>22 298</b>	<b>11 050</b>	<b>2 720</b>	<b>580</b>
7011	Hotels and motels .....	10	22 073	10 968	2 701	572
7011 pt.	Hotels .....	4	19 433	10 460	2 580	507
7011 pt.	Motels, motor hotels, and tourist courts .....	6	2 640	508	121	65
702, 3	Other lodging places .....	3	225	82	19	8
<b>72</b>	<b>Personal services</b> .....	<b>98</b>	<b>29 043</b>	<b>10 680</b>	<b>2 498</b>	<b>633</b>
721	Laundry, cleaning, and garment services .....	19	16 063	7 195	1 680	422
7211	Power laundries, family and commercial* .....	3	(D)	(D)	(D)	BB
7213	Linen supply* .....	2	(D)	(D)	(D)	CC
7215	Coin-operated laundries and drycleaning .....	3	736	118	31	7
7216	Drycleaning plants, except rug cleaning* .....	8	1 434	551	132	46
7217	Carpet and upholstery cleaning .....	2	(D)	(D)	(D)	BB
7218	Industrial laundriers* .....	—	—	—	—	—
7212, 9	Other laundry, cleaning, and garment services* .....	1	(D)	(D)	(D)	AA
722	Photographic studios, portrait .....	5	690	257	54	6
723, 4	Beauty and barber shops .....	58	5 340	1 927	459	145
723	Beauty shops .....	46	4 562	1 603	377	121
724	Barber shops .....	12	778	324	82	24
725	Shoe repair shops and shoeshine parlors .....	—	—	—	—	—
726	Funeral service and crematories .....	10	5 680	944	230	40
729	Miscellaneous personal services .....	6	1 270	357	75	20
<b>73</b>	<b>Business services</b> .....	<b>200</b>	<b>301 812</b>	<b>138 336</b>	<b>31 138</b>	<b>6 792</b>
731	Advertising .....	15	11 406	3 701	864	96
732	Consumer credit reporting agencies, mercantile reporting agencies, and adjustment and collection agencies .....	2	(D)	(D)	(D)	AA
733	Mailing, reproduction, commercial art and photography, and stenographic services .....	29	67 484	15 476	3 205	483
734	Services to dwellings and other buildings .....	31	36 334	24 732	5 549	1 827
735	Miscellaneous equipment rental and leasing .....	16	18 906	6 888	1 760	313
736	Personnel supply services .....	37	54 083	40 462	8 834	2 098
737	Computer programming, data processing, and other computer related services .....	32	72 184	29 377	6 469	779
7371, 2, 3	Computer programming, prepackaged software, and integrated systems .....	22	61 453	26 877	5 794	665
7374, 5, 6	Data processing services .....	8	(D)	(D)	(D)	CC
7377, 8, 9	Computer rental and leasing, maintenance, and related services, n.e.c. .....	2	(D)	(D)	(D)	AA
738	Miscellaneous business services .....	38	(D)	(D)	(D)	GG

**Table 5. Summary Statistics for Firms Subject to Federal Income Tax for Places With 350 Establishments or More: 1992 — Con.**

[Includes only establishments with payroll. For meaning of abbreviations and symbols, see introductory text. For explanation of terms and comparability of 1987 and 1992 censuses, see appendix A. For information on geographic areas followed by ▲, see appendix F]

SIC code	Geographic area and kind of business or operation	Establishments (number)	Receipts (\$1,000)	Annual payroll (\$1,000)	First-quarter payroll (\$1,000)	Paid employees for pay period including March 12 (number)
<b>HARTFORD—Con.</b>						
<b>75</b>	<b>Automotive repair, services, and parking</b> .....	<b>137</b>	<b>82 744</b>	<b>15 543</b>	<b>3 730</b>	<b>726</b>
751	Automotive rental and leasing, without drivers .....	11	32 722	4 525	1 075	145
752	Automobile parking .....	46	(D)	(D)	(D)	EE
753	Automotive repair shops .....	70	22 201	6 194	1 499	252
7532	Top, body, and upholstery repair shops and paint shops .....	23	6 001	1 658	418	69
7538	General automotive repair shops .....	28	6 917	1 799	438	81
7533, 4, 6, 7, 9	Other automotive repair shops .....	19	9 283	2 737	643	102
754	Automotive services, except repair .....	10	(D)	(D)	(D)	BB
<b>76</b>	<b>Miscellaneous repair services</b> .....	<b>25</b>	<b>7 757</b>	<b>1 754</b>	<b>417</b>	<b>77</b>
762	Electrical repair shops .....	6	1 276	406	97	19
7622	Radio and television repair shops .....	1	(D)	(D)	(D)	AA
7623, 9	Other electrical and electronic repair shops .....	5	(D)	(D)	(D)	AA
763	Watch, clock, and jewelry repair .....	3	(D)	(D)	(D)	AA
764	Reupholstery and furniture repair .....	2	(D)	(D)	(D)	AA
769	Miscellaneous repair and related services .....	14	6 097	1 261	296	50
<b>78, 79, 84</b>	<b>Amusement and recreation services, including motion pictures and museums</b> .....	<b>36</b>	<b>33 895</b>	<b>17 895</b>	<b>5 584</b>	<b>395</b>
781, 2	Motion picture production, distribution, and services .....	5	(D)	(D)	(D)	BB
783	Motion picture theaters .....	3	(D)	(D)	(D)	AA
784	Video tape rental .....	2	(D)	(D)	(D)	AA
792	Theatrical producers (except motion picture), bands, orchestras, and entertainers .....	5	1 799	371	95	14
793	Bowling centers .....	2	(D)	(D)	(D)	BB
79 ex. 792, 3; 84	Commercial sports and other amusement and recreation services, including museums .....	19	22 340	16 162	5 221	307
<b>80</b>	<b>Health services</b> .....	<b>365</b>	<b>373 056</b>	<b>212 582</b>	<b>41 928</b>	<b>3 689</b>
801	Offices and clinics of doctors of medicine .....	248	289 132	175 219	32 648	1 914
802	Offices and clinics of dentists .....	57	22 474	9 931	2 133	298
803	Offices and clinics of doctors of osteopathy .....	1	(D)	(D)	(D)	AA
804	Offices and clinics of other health practitioners .....	29	8 850	2 410	550	87
805	Nursing and personal care facilities .....	5	27 588	15 564	4 242	735
806	Hospitals .....	—	—	—	—	—
807, 8, 9	Other health services .....	25	(D)	(D)	(D)	FF
<b>81</b>	<b>Legal services</b> .....	<b>239</b>	<b>398 726</b>	<b>165 289</b>	<b>35 052</b>	<b>3 479</b>
<b>823, 4, 9</b>	<b>Selected educational services</b> .....	<b>9</b>	<b>6 640</b>	<b>3 080</b>	<b>662</b>	<b>168</b>
<b>83</b>	<b>Social services</b> .....	<b>14</b>	<b>2 361</b>	<b>1 039</b>	<b>255</b>	<b>61</b>
835	Child day care services .....	2	(D)	(D)	(D)	AA
832, 3, 6, 9	Other social services .....	12	(D)	(D)	(D)	BB
<b>87 ex. 8733</b>	<b>Engineering, accounting, research, management, and related services (except noncommercial research organizations)</b> .....	<b>121</b>	<b>242 207</b>	<b>86 923</b>	<b>20 521</b>	<b>2 320</b>
871	Engineering, architectural, and surveying services .....	38	(D)	(D)	(D)	EE
872	Accounting, auditing, and bookkeeping services .....	31	131 783	49 847	12 689	1 479
873 ex. 8733	Research, development, and testing services (except noncommercial research organizations) .....	7	(D)	(D)	(D)	CC
874	Management and public relations services .....	45	63 693	19 852	3 969	432
<b>89</b>	<b>Services, n.e.c.</b> .....	<b>9</b>	<b>3 972</b>	<b>1 383</b>	<b>239</b>	<b>38</b>
<b>MANCHESTER TOWN</b>						
	<b>Total</b> .....	<b>445</b>	<b>213 273</b>	<b>89 415</b>	<b>20 785</b>	<b>3 568</b>
<b>70 ex. 704</b>	<b>Hotels, rooming houses, camps, and other lodging places (except membership lodging)</b> .....	<b>2</b>	<b>(D)</b>	<b>(D)</b>	<b>(D)</b>	<b>AA</b>
7011	Hotels and motels .....	2	(D)	(D)	(D)	AA
7011 pt. 7011 pt.	Hotels .....	—	—	—	—	—
7011 pt.	Motels, motor hotels, and tourist courts .....	2	(D)	(D)	(D)	AA
702, 3	Other lodging places .....	—	—	—	—	—
<b>72</b>	<b>Personal services</b> .....	<b>60</b>	<b>9 769</b>	<b>3 976</b>	<b>840</b>	<b>270</b>
721	Laundry, cleaning, and garment services .....	15	2 331	925	202	59
7211	Power laundries, family and commercial* .....	—	—	—	—	—
7213	Linen supply* .....	3	(D)	(D)	(D)	AA
7215	Coin-operated laundries and drycleaning .....	1	(D)	(D)	(D)	AA
7216	Drycleaning plants, except rug cleaning* .....	8	1 514	733	168	45
7217	Carpet and upholstery cleaning .....	1	(D)	(D)	(D)	AA
7218	Industrial launderers* .....	—	—	—	—	—
7212, 9	Other laundry, cleaning, and garment services* .....	2	(D)	(D)	(D)	AA
722	Photographic studios, portrait .....	5	934	258	46	26
723, 4	Beauty and barber shops .....	32	4 160	1 915	460	163
723	Beauty shops .....	31	(D)	(D)	(D)	CC
724	Barber shops .....	1	(D)	(D)	(D)	AA
725	Shoe repair shops and shoeshine parlors .....	1	(D)	(D)	(D)	AA
726	Funeral service and crematories .....	3	(D)	(D)	(D)	AA
729	Miscellaneous personal services .....	4	(D)	(D)	(D)	AA

**Table 5. Summary Statistics for Firms Subject to Federal Income Tax for Places With 350 Establishments or More: 1992 — Con.**

[Includes only establishments with payroll. For meaning of abbreviations and symbols, see introductory text. For explanation of terms and comparability of 1987 and 1992 censuses, see appendix A. For information on geographic areas followed by ▲, see appendix F]

SIC code	Geographic area and kind of business or operation	Establishments (number)	Receipts (\$1,000)	Annual payroll (\$1,000)	First-quarter payroll (\$1,000)	Paid employees for pay period including March 12 (number)
<b>MANCHESTER TOWN — Con.</b>						
<b>73</b>	<b>Business services</b> .....	<b>47</b>	<b>26 579</b>	<b>10 403</b>	<b>2 502</b>	<b>408</b>
731	Advertising .....	—	—	—	—	—
732	Consumer credit reporting agencies, mercantile reporting agencies, and adjustment and collection agencies .....	—	—	—	—	—
733	Mailing, reproduction, commercial art and photography, and stenographic services .....	5	1 032	388	112	31
734	Services to dwellings and other buildings .....	9	1 332	538	112	36
735	Miscellaneous equipment rental and leasing .....	3	(D)	(D)	(D)	AA
736	Personnel supply services .....	1	(D)	(D)	(D)	BB
737	Computer programming, data processing, and other computer related services .....	14	15 183	5 887	1 402	114
7371, 2, 3	Computer programming, prepackaged software, and integrated systems .....	8	(D)	(D)	(D)	BB
7374, 5, 6	Data processing services .....	1	(D)	(D)	(D)	AA
7377, 8, 9	Computer rental and leasing, maintenance, and related services, n.e.c. ....	5	(D)	(D)	(D)	AA
738	Miscellaneous business services .....	15	6 642	2 152	571	134
<b>75</b>	<b>Automotive repair, services, and parking</b> .....	<b>41</b>	<b>13 216</b>	<b>3 738</b>	<b>861</b>	<b>172</b>
751	Automotive rental and leasing, without drivers .....	1	(D)	(D)	(D)	AA
752	Automobile parking .....	—	—	—	—	—
753	Automotive repair shops .....	32	10 572	2 758	691	123
7532	Top, body, and upholstery repair shops and paint shops .....	10	2 576	733	250	38
7538	General automotive repair shops .....	14	5 039	1 198	283	50
7533, 4, 6, 7, 9	Other automotive repair shops .....	8	2 957	827	158	35
754	Automotive services, except repair .....	8	(D)	(D)	(D)	BB
<b>76</b>	<b>Miscellaneous repair services</b> .....	<b>19</b>	<b>6 417</b>	<b>1 962</b>	<b>411</b>	<b>78</b>
762	Electrical repair shops .....	5	1 677	420	101	21
7622	Radio and television repair shops .....	1	(D)	(D)	(D)	AA
7623, 9	Other electrical and electronic repair shops .....	4	(D)	(D)	(D)	AA
763	Watch, clock, and jewelry repair .....	—	—	—	—	—
764	Reupholstery and furniture repair .....	3	927	400	84	15
769	Miscellaneous repair and related services .....	11	3 813	1 142	226	42
<b>78, 79, 84</b>	<b>Amusement and recreation services, including motion pictures and museums</b> .....	<b>21</b>	<b>9 591</b>	<b>2 515</b>	<b>560</b>	<b>259</b>
781, 2	Motion picture production, distribution, and services .....	1	(D)	(D)	(D)	AA
783	Motion picture theaters .....	1	(D)	(D)	(D)	BB
784	Video tape rental .....	8	1 767	323	80	51
792	Theatrical producers (except motion picture), bands, orchestras, and entertainers .....	1	(D)	(D)	(D)	AA
793	Bowling centers .....	1	(D)	(D)	(D)	AA
79 ex. 792, 3; 84	Commercial sports and other amusement and recreation services, including museums .....	9	6 627	1 818	408	164
<b>80</b>	<b>Health services</b> .....	<b>157</b>	<b>103 754</b>	<b>45 854</b>	<b>10 991</b>	<b>1 698</b>
801	Offices and clinics of doctors of medicine .....	79	52 857	24 583	4 982	497
802	Offices and clinics of dentists .....	37	14 322	5 895	1 225	192
803	Offices and clinics of doctors of osteopathy .....	1	(D)	(D)	(D)	AA
804	Offices and clinics of other health practitioners .....	18	4 263	1 331	309	61
805	Nursing and personal care facilities .....	9	28 132	12 550	4 135	885
806	Hospitals .....	—	—	—	—	—
807, 8, 9	Other health services .....	13	(D)	(D)	(D)	BB
<b>81</b>	<b>Legal services</b> .....	<b>38</b>	<b>13 471</b>	<b>5 728</b>	<b>1 164</b>	<b>169</b>
<b>823, 4, 9</b>	<b>Selected educational services</b> .....	<b>2</b>	<b>(D)</b>	<b>(D)</b>	<b>(D)</b>	<b>AA</b>
<b>83</b>	<b>Social services</b> .....	<b>13</b>	<b>3 442</b>	<b>1 624</b>	<b>386</b>	<b>148</b>
835	Child day care services .....	8	1 731	874	216	103
832, 3, 6, 9	Other social services .....	5	1 711	750	170	45
<b>87 ex. 8733</b>	<b>Engineering, accounting, research, management, and related services (except noncommercial research organizations)</b> .....	<b>42</b>	<b>23 801</b>	<b>12 300</b>	<b>2 732</b>	<b>313</b>
871	Engineering, architectural, and surveying services .....	11	14 385	7 934	1 648	173
872	Accounting, auditing, and bookkeeping services .....	20	4 132	1 573	398	77
873 ex. 8733	Research, development, and testing services (except noncommercial research organizations) .....	4	2 242	834	251	42
874	Management and public relations services .....	7	3 042	1 959	435	21
<b>89</b>	<b>Services, n.e.c.</b> .....	<b>3</b>	<b>(D)</b>	<b>(D)</b>	<b>(D)</b>	<b>BB</b>

**Table 5. Summary Statistics for Firms Subject to Federal Income Tax for Places With 350 Establishments or More: 1992 — Con.**

[Includes only establishments with payroll. For meaning of abbreviations and symbols, see introductory text. For explanation of terms and comparability of 1987 and 1992 censuses, see appendix A. For information on geographic areas followed by ▲, see appendix F]

SIC code	Geographic area and kind of business or operation	Establishments (number)	Receipts (\$1,000)	Annual payroll (\$1,000)	First-quarter payroll (\$1,000)	Paid employees for pay period including March 12 (number)
<b>MERIDEN</b>						
	<b>Total</b> .....	<b>358</b>	<b>179 795</b>	<b>76 346</b>	<b>17 094</b>	<b>3 153</b>
<b>70 ex. 704</b>	<b>Hotels, rooming houses, camps, and other lodging places (except membership lodging)</b> .....	<b>8</b>	<b>9 112</b>	<b>2 539</b>	<b>595</b>	<b>146</b>
7011	Hotels and motels .....	8	9 112	2 539	595	146
7011 pt.	Hotels .....	2	(D)	(D)	(D)	BB
7011 pt.	Motels, motor hotels, and tourist courts .....	6	(D)	(D)	(D)	BB
702, 3	Other lodging places .....	—	—	—	—	—
<b>72</b>	<b>Personal services</b> .....	<b>47</b>	<b>8 564</b>	<b>3 536</b>	<b>731</b>	<b>217</b>
721	Laundry, cleaning, and garment services .....	11	3 643	1 625	285	78
7211	Power laundries, family and commercial* .....	—	—	—	—	—
7213	Linen supply* .....	1	(D)	(D)	(D)	AA
7215	Coin-operated laundries and drycleaning .....	2	(D)	(D)	(D)	AA
7216	Drycleaning plants, except rug cleaning* .....	6	1 721	710	148	52
7217	Carpet and upholstery cleaning .....	1	(D)	(D)	(D)	AA
7218	Industrial laundriers* .....	1	(D)	(D)	(D)	AA
7212, 9	Other laundry, cleaning, and garment services* .....	—	—	—	—	—
722	Photographic studios, portrait .....	3	(D)	(D)	(D)	AA
723, 4	Beauty and barber shops .....	27	2 431	1 053	277	102
723	Beauty shops .....	27	2 431	1 053	277	102
724	Barber shops .....	—	—	—	—	—
725	Shoe repair shops and shoeshine parlors .....	—	—	—	—	—
726	Funeral service and crematories .....	4	1 684	702	132	15
729	Miscellaneous personal services .....	2	(D)	(D)	(D)	AA
<b>73</b>	<b>Business services</b> .....	<b>62</b>	<b>38 780</b>	<b>18 553</b>	<b>3 428</b>	<b>995</b>
731	Advertising .....	4	1 901	1 108	173	22
732	Consumer credit reporting agencies, mercantile reporting agencies, and adjustment and collection agencies .....	2	(D)	(D)	(D)	AA
733	Mailing, reproduction, commercial art and photography, and stenographic services .....	4	(D)	(D)	(D)	EE
734	Services to dwellings and other buildings .....	17	4 201	1 595	303	130
735	Miscellaneous equipment rental and leasing .....	3	1 165	240	57	23
736	Personnel supply services .....	5	4 509	3 375	647	206
737	Computer programming, data processing, and other computer related services .....	14	4 052	1 099	227	40
7371, 2, 3	Computer programming, prepackaged software, and integrated systems .....	7	2 665	786	161	29
7374, 5, 6	Data processing services .....	1	(D)	(D)	(D)	AA
7377, 8, 9	Computer rental and leasing, maintenance, and related services, n.e.c. ....	6	(D)	(D)	(D)	AA
738	Miscellaneous business services .....	13	(D)	(D)	(D)	CC
<b>75</b>	<b>Automotive repair, services, and parking</b> .....	<b>30</b>	<b>9 716</b>	<b>2 705</b>	<b>678</b>	<b>122</b>
751	Automotive rental and leasing, without drivers .....	—	—	—	—	—
752	Automobile parking .....	—	—	—	—	—
753	Automotive repair shops .....	27	(D)	(D)	(D)	CC
7532	Top, body, and upholstery repair shops and paint shops .....	8	2 134	720	207	28
7538	General automotive repair shops .....	15	3 460	845	235	47
7533, 4, 6, 7, 9	Other automotive repair shops .....	4	(D)	(D)	(D)	BB
754	Automotive services, except repair .....	3	(D)	(D)	(D)	AA
<b>76</b>	<b>Miscellaneous repair services</b> .....	<b>15</b>	<b>3 450</b>	<b>743</b>	<b>177</b>	<b>36</b>
762	Electrical repair shops .....	3	501	177	36	6
7622	Radio and television repair shops .....	—	—	—	—	—
7623, 9	Other electrical and electronic repair shops .....	3	501	177	36	6
763	Watch, clock, and jewelry repair .....	1	(D)	(D)	(D)	AA
764	Reupholstery and furniture repair .....	1	(D)	(D)	(D)	AA
769	Miscellaneous repair and related services .....	10	(D)	(D)	(D)	BB
<b>78, 79, 84</b>	<b>Amusement and recreation services, including motion pictures and museums</b> .....	<b>12</b>	<b>4 234</b>	<b>749</b>	<b>168</b>	<b>62</b>
781, 2	Motion picture production, distribution, and services .....	—	—	—	—	—
783	Motion picture theaters .....	1	(D)	(D)	(D)	BB
784	Video tape rental .....	6	(D)	(D)	(D)	BB
792	Theatrical producers (except motion picture), bands, orchestras, and entertainers .....	—	—	—	—	—
793	Bowling centers .....	—	—	—	—	—
79 ex. 792, 3, 84	Commercial sports and other amusement and recreation services, including museums .....	5	683	203	32	12
<b>80</b>	<b>Health services</b> .....	<b>112</b>	<b>75 047</b>	<b>33 495</b>	<b>8 187</b>	<b>1 116</b>
801	Offices and clinics of doctors of medicine .....	53	36 576	17 992	3 673	336
802	Offices and clinics of dentists .....	28	11 954	4 939	1 205	184
803	Offices and clinics of doctors of osteopathy .....	—	—	—	—	—
804	Offices and clinics of other health practitioners .....	17	5 212	1 965	439	69
805	Nursing and personal care facilities .....	5	13 961	5 565	2 145	388
806	Hospitals .....	—	—	—	—	—
807, 8, 9	Other health services .....	9	7 344	3 034	725	139
<b>81</b>	<b>Legal services</b> .....	<b>36</b>	<b>15 544</b>	<b>6 432</b>	<b>1 426</b>	<b>174</b>
<b>823, 4, 9</b>	<b>Selected educational services</b> .....	<b>2</b>	<b>(D)</b>	<b>(D)</b>	<b>(D)</b>	<b>AA</b>

**Table 5. Summary Statistics for Firms Subject to Federal Income Tax for Places With 350 Establishments or More: 1992 — Con.**

[Includes only establishments with payroll. For meaning of abbreviations and symbols, see introductory text. For explanation of terms and comparability of 1987 and 1992 censuses, see appendix A. For information on geographic areas followed by ▲, see appendix F]

SIC code	Geographic area and kind of business or operation	Establishments (number)	Receipts (\$1,000)	Annual payroll (\$1,000)	First-quarter payroll (\$1,000)	Paid employees for pay period including March 12 (number)
<b>MERIDEN—Con.</b>						
<b>83</b>	<b>Social services</b> .....	<b>8</b>	<b>2 001</b>	<b>907</b>	<b>218</b>	<b>81</b>
835	Child day care services .....	5	(D)	(D)	(D)	BB
832, 3, 6, 9	Other social services .....	3	(D)	(D)	(D)	BB
<b>87 ex. 8733</b>	<b>Engineering, accounting, research, management, and related services (except noncommercial research organizations)</b> .....	<b>24</b>	<b>12 246</b>	<b>6 168</b>	<b>1 427</b>	<b>184</b>
871	Engineering, architectural, and surveying services .....	8	4 069	2 035	543	61
872	Accounting, auditing, and bookkeeping services .....	10	2 953	1 400	315	49
873 ex. 8733	Research, development, and testing services (except noncommercial research organizations) .....	2	(D)	(D)	(D)	BB
874	Management and public relations services .....	4	(D)	(D)	(D)	BB
<b>89</b>	<b>Services, n.e.c.</b> .....	<b>2</b>	<b>(D)</b>	<b>(D)</b>	<b>(D)</b>	<b>AA</b>
<b>MILFORD CITY ▲</b>						
	<b>Total</b> .....	<b>491</b>	<b>523 300</b>	<b>306 338</b>	<b>81 807</b>	<b>16 551</b>
<b>70 ex. 704</b>	<b>Hotels, rooming houses, camps, and other lodging places (except membership lodging)</b> .....	<b>16</b>	<b>12 362</b>	<b>3 061</b>	<b>661</b>	<b>212</b>
7011	Hotels and motels .....	16	12 362	3 061	661	212
7011 pt.	Hotels .....	1	(D)	(D)	(D)	BB
7011 pt.	Motels, motor hotels, and tourist courts .....	15	(D)	(D)	(D)	CC
702, 3	Other lodging places .....	—	—	—	—	—
<b>72</b>	<b>Personal services</b> .....	<b>72</b>	<b>16 861</b>	<b>5 651</b>	<b>1 321</b>	<b>390</b>
721	Laundry, cleaning, and garment services .....	13	7 924	2 272	556	143
7211	Power laundries, family and commercial* .....	—	—	—	—	—
7213	Linen supply* .....	1	(D)	(D)	(D)	BB
7215	Coin-operated laundries and drycleaning .....	5	(D)	(D)	(D)	BB
7216	Drycleaning plants, except rug cleaning* .....	4	(D)	(D)	(D)	BB
7217	Carpet and upholstery cleaning .....	3	(D)	(D)	(D)	AA
7218	Industrial laundries* .....	—	—	—	—	—
7212, 9	Other laundry, cleaning, and garment services* .....	—	—	—	—	—
722	Photographic studios, portrait .....	5	579	105	16	16
723, 4	Beauty and barber shops .....	44	4 674	2 044	488	170
723	Beauty shops .....	40	4 418	1 952	467	163
724	Barber shops .....	4	256	92	21	7
725	Shoe repair shops and shoeshine parlors .....	1	(D)	(D)	(D)	AA
726	Funeral service and crematories .....	3	2 251	729	137	15
729	Miscellaneous personal services .....	6	(D)	(D)	(D)	BB
<b>73</b>	<b>Business services</b> .....	<b>89</b>	<b>292 645</b>	<b>215 408</b>	<b>62 270</b>	<b>13 162</b>
731	Advertising .....	3	570	176	40	5
732	Consumer credit reporting agencies, mercantile reporting agencies, and adjustment and collection agencies .....	3	(D)	(D)	(D)	BB
733	Mailing, reproduction, commercial art and photography, and stenographic services .....	7	(D)	(D)	(D)	BB
734	Services to dwellings and other buildings .....	15	5 746	3 416	744	475
735	Miscellaneous equipment rental and leasing .....	6	5 413	1 256	293	37
736	Personnel supply services .....	11	(D)	(D)	(D)	JJ
737	Computer programming, data processing, and other computer related services .....	21	39 740	15 019	3 577	564
7371, 2, 3	Computer programming, prepackaged software, and integrated systems .....	15	(D)	(D)	(D)	CC
7374, 5, 6	Data processing services .....	2	(D)	(D)	(D)	EE
7377, 8, 9	Computer rental and leasing, maintenance, and related services, n.e.c. ....	4	(D)	(D)	(D)	AA
738	Miscellaneous business services .....	23	(D)	(D)	(D)	FF
<b>75</b>	<b>Automotive repair, services, and parking</b> .....	<b>38</b>	<b>15 660</b>	<b>4 035</b>	<b>926</b>	<b>165</b>
751	Automotive rental and leasing, without drivers .....	1	(D)	(D)	(D)	AA
752	Automobile parking .....	—	—	—	—	—
753	Automotive repair shops .....	32	14 643	3 786	878	151
7532	Top, body, and upholstery repair shops and paint shops .....	9	6 076	1 932	436	59
7538	General automotive repair shops .....	13	5 110	1 098	252	57
7533, 4, 6, 7, 9	Other automotive repair shops .....	10	3 457	756	190	35
754	Automotive services, except repair .....	5	(D)	(D)	(D)	AA
<b>76</b>	<b>Miscellaneous repair services</b> .....	<b>21</b>	<b>9 619</b>	<b>3 001</b>	<b>794</b>	<b>99</b>
762	Electrical repair shops .....	8	4 466	1 367	378	36
7622	Radio and television repair shops .....	—	—	—	—	—
7623, 9	Other electrical and electronic repair shops .....	8	4 466	1 367	378	36
763	Watch, clock, and jewelry repair .....	—	—	—	—	—
764	Reupholstery and furniture repair .....	—	—	—	—	—
769	Miscellaneous repair and related services .....	13	5 153	1 634	416	63

**Table 5. Summary Statistics for Firms Subject to Federal Income Tax for Places With 350 Establishments or More: 1992 — Con.**

[Includes only establishments with payroll. For meaning of abbreviations and symbols, see introductory text. For explanation of terms and comparability of 1987 and 1992 censuses, see appendix A. For information on geographic areas followed by ▲, see appendix F]

SIC code	Geographic area and kind of business or operation	Establishments (number)	Receipts (\$1,000)	Annual payroll (\$1,000)	First-quarter payroll (\$1,000)	Paid employees for pay period including March 12 (number)
	<b>MILFORD CITY ▲—Con.</b>					
<b>78, 79, 84</b>	<b>Amusement and recreation services, including motion pictures and museums</b> .....	<b>34</b>	<b>26 962</b>	<b>7 484</b>	<b>1 023</b>	<b>314</b>
781, 2	Motion picture production, distribution, and services .....	4	(D)	(D)	(D)	AA
783	Motion picture theaters .....	3	(D)	(D)	(D)	BB
784	Video tape rental .....	7	989	180	51	25
792	Theatrical producers (except motion picture), bands, orchestras, and entertainers .....	1	(D)	(D)	(D)	AA
793	Bowling centers .....	1	(D)	(D)	(D)	BB
79 ex. 792, 3; 84	Commercial sports and other amusement and recreation services, including museums .....	18	18 289	6 172	705	184
<b>80</b>	<b>Health services</b> .....	<b>107</b>	<b>84 763</b>	<b>44 003</b>	<b>9 987</b>	<b>1 430</b>
801	Offices and clinics of doctors of medicine .....	41	29 933	15 772	3 321	316
802	Offices and clinics of dentists .....	31	12 623	5 052	1 139	190
803	Offices and clinics of doctors of osteopathy .....	—	—	—	—	—
804	Offices and clinics of other health practitioners .....	22	9 286	4 335	1 060	141
805	Nursing and personal care facilities .....	5	23 786	14 403	3 541	557
806	Hospitals .....	—	—	—	—	—
807, 8, 9	Other health services .....	8	9 135	4 441	926	226
<b>81</b>	<b>Legal services</b> .....	<b>31</b>	<b>12 179</b>	<b>4 547</b>	<b>843</b>	<b>125</b>
<b>823, 4, 9</b>	<b>Selected educational services</b> .....	<b>5</b>	<b>(D)</b>	<b>(D)</b>	<b>(D)</b>	<b>AA</b>
<b>83</b>	<b>Social services</b> .....	<b>10</b>	<b>(D)</b>	<b>(D)</b>	<b>(D)</b>	<b>BB</b>
835	Child day care services .....	8	(D)	(D)	(D)	BB
832, 3, 6, 9	Other social services .....	2	(D)	(D)	(D)	AA
<b>87 ex. 8733</b>	<b>Engineering, accounting, research, management, and related services (except noncommercial research organizations)</b> .....	<b>66</b>	<b>42 604</b>	<b>17 304</b>	<b>3 507</b>	<b>526</b>
871	Engineering, architectural, and surveying services .....	15	7 127	2 209	536	56
872	Accounting, auditing, and bookkeeping services .....	16	25 369	11 157	2 017	373
873 ex. 8733	Research, development, and testing services (except noncommercial research organizations) .....	9	6 573	2 592	666	64
874	Management and public relations services .....	26	3 535	1 346	288	33
<b>89</b>	<b>Services, n.e.c.</b> .....	<b>2</b>	<b>(D)</b>	<b>(D)</b>	<b>(D)</b>	<b>BB</b>
	<b>NEW BRITAIN</b>					
	<b>Total</b> .....	<b>354</b>	<b>280 484</b>	<b>126 009</b>	<b>29 161</b>	<b>4 061</b>
<b>70 ex. 704</b>	<b>Hotels, rooming houses, camps, and other lodging places (except membership lodging)</b> .....	<b>2</b>	<b>(D)</b>	<b>(D)</b>	<b>(D)</b>	<b>CC</b>
7011	Hotels and motels .....	2	(D)	(D)	(D)	CC
7011 pt.	Hotels .....	2	(D)	(D)	(D)	CC
7011 pt.	Motels, motor hotels, and tourist courts .....	—	—	—	—	—
702, 3	Other lodging places .....	—	—	—	—	—
<b>72</b>	<b>Personal services</b> .....	<b>50</b>	<b>9 629</b>	<b>3 440</b>	<b>804</b>	<b>245</b>
721	Laundry, cleaning, and garment services .....	11	(D)	(D)	(D)	BB
7211	Power laundries, family and commercial* .....	—	—	—	—	—
7213	Linen supply* .....	—	—	—	—	—
7215	Coin-operated laundries and drycleaning .....	3	601	134	35	11
7216	Drycleaning plants, except rug cleaning* .....	4	1 683	614	180	54
7217	Carpet and upholstery cleaning .....	3	(D)	(D)	(D)	AA
7218	Industrial launderers* .....	—	—	—	—	—
7212, 9	Other laundry, cleaning, and garment services* .....	1	(D)	(D)	(D)	AA
722	Photographic studios, portrait .....	1	(D)	(D)	(D)	AA
723, 4	Beauty and barber shops .....	28	3 377	1 469	347	117
723	Beauty shops .....	27	(D)	(D)	(D)	CC
724	Barber shops .....	1	(D)	(D)	(D)	AA
725	Shoe repair shops and shoeshine parlors .....	—	—	—	—	—
726	Funeral service and crematories .....	9	3 022	829	166	46
729	Miscellaneous personal services .....	1	(D)	(D)	(D)	AA
<b>73</b>	<b>Business services</b> .....	<b>32</b>	<b>38 647</b>	<b>18 481</b>	<b>3 998</b>	<b>908</b>
731	Advertising .....	—	—	—	—	—
732	Consumer credit reporting agencies, mercantile reporting agencies, and adjustment and collection agencies .....	1	(D)	(D)	(D)	AA
733	Mailing, reproduction, commercial art and photography, and stenographic services .....	—	—	—	—	—
734	Services to dwellings and other buildings .....	10	3 487	1 387	286	107
735	Miscellaneous equipment rental and leasing .....	5	3 327	654	160	70
736	Personnel supply services .....	4	(D)	(D)	(D)	CC
737	Computer programming, data processing, and other computer related services .....	4	(D)	(D)	(D)	BB
7371, 2, 3	Computer programming, prepackaged software, and integrated systems .....	2	(D)	(D)	(D)	AA
7374, 5, 6	Data processing services .....	2	(D)	(D)	(D)	AA
7377, 8, 9	Computer rental and leasing, maintenance, and related services, n.e.c. .....	—	—	—	—	—
738	Miscellaneous business services .....	8	23 869	12 073	2 778	579

**Table 5. Summary Statistics for Firms Subject to Federal Income Tax for Places With 350 Establishments or More: 1992 — Con.**

[Includes only establishments with payroll. For meaning of abbreviations and symbols, see introductory text. For explanation of terms and comparability of 1987 and 1992 censuses, see appendix A. For information on geographic areas followed by ▲, see appendix F]

SIC code	Geographic area and kind of business or operation	Establishments (number)	Receipts (\$1,000)	Annual payroll (\$1,000)	First-quarter payroll (\$1,000)	Paid employees for pay period including March 12 (number)
<b>NEW BRITAIN — Con.</b>						
<b>75</b>	<b>Automotive repair, services, and parking</b> .....	<b>46</b>	<b>14 692</b>	<b>3 127</b>	<b>785</b>	<b>163</b>
751	Automotive rental and leasing, without drivers .....	4	2 106	208	48	10
752	Automobile parking .....	—	—	—	—	—
753	Automotive repair shops .....	39	11 488	2 570	656	127
7532	Top, body, and upholstery repair shops and paint shops .....	14	3 426	754	216	44
7538	General automotive repair shops .....	15	4 833	915	237	46
7533, 4, 6, 7, 9	Other automotive repair shops .....	10	3 229	901	203	37
754	Automotive services, except repair .....	3	1 098	349	81	26
<b>76</b>	<b>Miscellaneous repair services</b> .....	<b>13</b>	<b>2 391</b>	<b>907</b>	<b>243</b>	<b>44</b>
762	Electrical repair shops .....	6	855	328	85	21
7622	Radio and television repair shops .....	1	(D)	(D)	(D)	AA
7623, 9	Other electrical and electronic repair shops .....	5	(D)	(D)	(D)	BB
763	Watch, clock, and jewelry repair .....	—	—	—	—	—
764	Reupholstery and furniture repair .....	—	—	—	—	—
769	Miscellaneous repair and related services .....	7	1 536	579	158	23
<b>78, 79, 84</b>	<b>Amusement and recreation services, including motion pictures and museums</b> .....	<b>13</b>	<b>3 870</b>	<b>1 147</b>	<b>137</b>	<b>45</b>
781, 2	Motion picture production, distribution, and services .....	1	(D)	(D)	(D)	AA
783	Motion picture theaters .....	—	—	—	—	—
784	Video tape rental .....	5	(D)	(D)	(D)	BB
792	Theatrical producers (except motion picture), bands, orchestras, and entertainers .....	—	—	—	—	—
793	Bowling centers .....	—	—	—	—	—
79 ex. 792, 3; 84	Commercial sports and other amusement and recreation services, including museums .....	7	2 740	926	82	20
<b>80</b>	<b>Health services</b> .....	<b>131</b>	<b>159 321</b>	<b>78 050</b>	<b>17 698</b>	<b>2 020</b>
801	Offices and clinics of doctors of medicine .....	61	82 394	46 352	9 999	786
802	Offices and clinics of dentists .....	32	10 498	4 683	1 051	164
803	Offices and clinics of doctors of osteopathy .....	—	—	—	—	—
804	Offices and clinics of other health practitioners .....	14	3 906	1 197	507	53
805	Nursing and personal care facilities .....	4	25 425	14 665	3 377	632
806	Hospitals .....	—	—	—	—	—
807, 8, 9	Other health services .....	20	37 098	11 153	2 764	385
<b>81</b>	<b>Legal services</b> .....	<b>40</b>	<b>15 195</b>	<b>5 224</b>	<b>1 296</b>	<b>191</b>
<b>823, 4, 9</b>	<b>Selected educational services</b> .....	<b>1</b>	<b>(D)</b>	<b>(D)</b>	<b>(D)</b>	<b>AA</b>
<b>83</b>	<b>Social services</b> .....	<b>4</b>	<b>(D)</b>	<b>(D)</b>	<b>(D)</b>	<b>BB</b>
835	Child day care services .....	2	(D)	(D)	(D)	AA
832, 3, 6, 9	Other social services .....	2	(D)	(D)	(D)	BB
<b>87 ex. 8733</b>	<b>Engineering, accounting, research, management, and related services (except noncommercial research organizations)</b> .....	<b>22</b>	<b>32 739</b>	<b>13 776</b>	<b>3 731</b>	<b>282</b>
871	Engineering, architectural, and surveying services .....	5	16 621	8 449	2 825	175
872	Accounting, auditing, and bookkeeping services .....	9	(D)	(D)	(D)	BB
873 ex. 8733	Research, development, and testing services (except noncommercial research organizations) .....	1	(D)	(D)	(D)	AA
874	Management and public relations services .....	7	12 914	4 158	614	53
<b>89</b>	<b>Services, n.e.c.</b> .....	<b>—</b>	<b>—</b>	<b>—</b>	<b>—</b>	<b>—</b>
<b>NEW HAVEN</b>						
	<b>Total</b> .....	<b>1 186</b>	<b>845 216</b>	<b>364 361</b>	<b>78 977</b>	<b>11 755</b>
<b>70 ex. 704</b>	<b>Hotels, rooming houses, camps, and other lodging places (except membership lodging)</b> .....	<b>14</b>	<b>21 683</b>	<b>5 625</b>	<b>1 816</b>	<b>522</b>
7011	Hotels and motels .....	12	(D)	(D)	(D)	FF
7011 pt.	Hotels .....	7	16 460	4 198	1 439	412
7011 pt.	Motels, motor hotels, and tourist courts .....	5	(D)	(D)	(D)	BB
702, 3	Other lodging places .....	2	(D)	(D)	(D)	AA
<b>72</b>	<b>Personal services</b> .....	<b>125</b>	<b>33 715</b>	<b>11 819</b>	<b>2 763</b>	<b>708</b>
721	Laundry, cleaning, and garment services .....	30	19 835	7 318	1 741	386
7211	Power laundries, family and commercial* .....	1	(D)	(D)	(D)	AA
7213	Linen supply* .....	1	(D)	(D)	(D)	CC
7215	Coin-operated laundries and drycleaning .....	10	2 518	246	58	27
7216	Drycleaning plants, except rug cleaning* .....	13	2 662	903	215	64
7217	Carpet and upholstery cleaning .....	1	(D)	(D)	(D)	AA
7218	Industrial laundriers* .....	1	(D)	(D)	(D)	CC
7212, 9	Other laundry, cleaning, and garment services* .....	3	(D)	(D)	(D)	AA
722	Photographic studios, portrait .....	—	—	—	—	—
723, 4	Beauty and barber shops .....	69	5 349	1 966	517	204
723	Beauty shops .....	63	4 788	1 759	464	185
724	Barber shops .....	6	561	207	53	19
725	Shoe repair shops and shoeshine parlors .....	3	(D)	(D)	(D)	AA
726	Funeral service and crematories .....	14	6 187	1 561	298	50
729	Miscellaneous personal services .....	9	(D)	(D)	(D)	BB

**Table 5. Summary Statistics for Firms Subject to Federal Income Tax for Places With 350 Establishments or More: 1992 — Con.**

[Includes only establishments with payroll. For meaning of abbreviations and symbols, see introductory text. For explanation of terms and comparability of 1987 and 1992 censuses, see appendix A. For information on geographic areas followed by ▲, see appendix F]

SIC code	Geographic area and kind of business or operation	Establishments (number)	Receipts (\$1,000)	Annual payroll (\$1,000)	First-quarter payroll (\$1,000)	Paid employees for pay period including March 12 (number)
<b>NEW HAVEN — Con.</b>						
<b>73</b>	<b>Business services</b> .....	<b>140</b>	<b>104 920</b>	<b>41 467</b>	<b>9 772</b>	<b>2 468</b>
731	Advertising .....	9	11 996	3 633	802	72
732	Consumer credit reporting agencies, mercantile reporting agencies, and adjustment and collection agencies .....	4	(D)	(D)	(D)	CC
733	Mailing, reproduction, commercial art and photography, and stenographic services .....	27	13 062	3 550	746	139
734	Services to dwellings and other buildings .....	21	11 899	6 410	1 539	630
735	Miscellaneous equipment rental and leasing .....	9	9 808	1 826	385	64
736	Personnel supply services .....	18	12 538	8 585	2 158	769
737	Computer programming, data processing, and other computer related services .....	21	6 959	2 579	800	117
7371, 2, 3	Computer programming, prepackaged software, and integrated systems .....	11	4 170	1 606	606	60
7374, 5, 6	Data processing services .....	4	1 547	495	111	43
7377, 8, 9	Computer rental and leasing, maintenance, and related services, n.e.c. ....	6	1 242	478	83	14
738	Miscellaneous business services .....	31	(D)	(D)	(D)	FF
<b>75</b>	<b>Automotive repair, services, and parking</b> .....	<b>116</b>	<b>55 203</b>	<b>13 155</b>	<b>3 224</b>	<b>606</b>
751	Automotive rental and leasing, without drivers .....	12	11 703	2 073	459	86
752	Automobile parking .....	26	19 024	4 270	1 098	201
753	Automotive repair shops .....	69	22 719	6 319	1 557	288
7532	Top, body, and upholstery repair shops and paint shops .....	19	7 077	2 122	520	98
7538	General automotive repair shops .....	33	8 007	1 962	505	89
7533, 4, 6, 7, 9	Other automotive repair shops .....	17	7 635	2 235	532	101
754	Automotive services, except repair .....	9	1 757	493	110	31
<b>76</b>	<b>Miscellaneous repair services</b> .....	<b>30</b>	<b>12 952</b>	<b>4 438</b>	<b>1 127</b>	<b>179</b>
762	Electrical repair shops .....	7	1 730	608	139	24
7622	Radio and television repair shops .....	—	—	—	—	—
7623, 9	Other electrical and electronic repair shops .....	7	1 730	608	139	24
763	Watch, clock, and jewelry repair .....	—	—	—	—	—
764	Reupholstery and furniture repair .....	8	933	222	47	20
769	Miscellaneous repair and related services .....	15	10 289	3 608	941	135
<b>78, 79, 84</b>	<b>Amusement and recreation services, including motion pictures and museums</b> .....	<b>27</b>	<b>20 468</b>	<b>5 274</b>	<b>1 356</b>	<b>268</b>
781, 2	Motion picture production, distribution, and services .....	4	645	255	37	10
783	Motion picture theaters .....	1	(D)	(D)	(D)	AA
784	Video tape rental .....	5	1 122	312	71	34
792	Theatrical producers (except motion picture), bands, orchestras, and entertainers .....	5	(D)	(D)	(D)	BB
793	Bowling centers .....	1	(D)	(D)	(D)	AA
79 ex. 792, 3; 84	Commercial sports and other amusement and recreation services, including museums .....	11	13 554	3 220	798	161
<b>80</b>	<b>Health services</b> .....	<b>340</b>	<b>310 653</b>	<b>164 076</b>	<b>33 457</b>	<b>3 689</b>
801	Offices and clinics of doctors of medicine .....	204	201 492	114 136	21 866	1 453
802	Offices and clinics of dentists .....	62	25 561	9 847	1 976	335
803	Offices and clinics of doctors of osteopathy .....	—	—	—	—	—
804	Offices and clinics of other health practitioners .....	36	14 525	4 393	989	177
805	Nursing and personal care facilities .....	9	40 151	21 120	5 345	993
806	Hospitals .....	—	—	—	—	—
807, 8, 9	Other health services .....	29	28 924	14 580	3 281	731
<b>81</b>	<b>Legal services</b> .....	<b>228</b>	<b>172 606</b>	<b>71 180</b>	<b>15 341</b>	<b>1 706</b>
<b>823, 4, 9</b>	<b>Selected educational services</b> .....	<b>8</b>	<b>2 377</b>	<b>1 067</b>	<b>234</b>	<b>55</b>
<b>83</b>	<b>Social services</b> .....	<b>25</b>	<b>20 679</b>	<b>9 343</b>	<b>2 230</b>	<b>652</b>
835	Child day care services .....	8	1 712	781	147	70
832, 3, 6, 9	Other social services .....	17	18 967	8 562	2 083	582
<b>87 ex. 8733</b>	<b>Engineering, accounting, research, management, and related services (except noncommercial research organizations)</b> .....	<b>125</b>	<b>88 938</b>	<b>36 438</b>	<b>7 558</b>	<b>886</b>
871	Engineering, architectural, and surveying services .....	56	48 306	19 950	4 128	461
872	Accounting, auditing, and bookkeeping services .....	30	13 413	5 468	1 233	183
873 ex. 8733	Research, development, and testing services (except noncommercial research organizations) .....	12	7 423	3 209	518	86
874	Management and public relations services .....	27	19 796	7 811	1 679	156
<b>89</b>	<b>Services, n.e.c.</b> .....	<b>8</b>	<b>1 022</b>	<b>479</b>	<b>99</b>	<b>16</b>

**Table 5. Summary Statistics for Firms Subject to Federal Income Tax for Places With 350 Establishments or More: 1992 — Con.**

[Includes only establishments with payroll. For meaning of abbreviations and symbols, see introductory text. For explanation of terms and comparability of 1987 and 1992 censuses, see appendix A. For information on geographic areas followed by ▲, see appendix F]

SIC code	Geographic area and kind of business or operation	Establishments (number)	Receipts (\$1,000)	Annual payroll (\$1,000)	First-quarter payroll (\$1,000)	Paid employees for pay period including March 12 (number)
<b>NORWALK</b>						
	<b>Total</b> .....	<b>939</b>	<b>674 794</b>	<b>253 700</b>	<b>58 008</b>	<b>8 383</b>
<b>70 ex. 704</b>	<b>Hotels, rooming houses, camps, and other lodging places (except membership lodging)</b> .....	<b>8</b>	<b>8 736</b>	<b>1 958</b>	<b>501</b>	<b>129</b>
7011	Hotels and motels .....	8	8 736	1 958	501	129
7011 pt.	Hotels .....	2	(D)	(D)	(D)	BB
7011 pt.	Motels, motor hotels, and tourist courts .....	6	(D)	(D)	(D)	BB
702, 3	Other lodging places .....	—	—	—	—	—
<b>72</b>	<b>Personal services</b> .....	<b>71</b>	<b>25 208</b>	<b>9 329</b>	<b>2 106</b>	<b>522</b>
721	Laundry, cleaning, and garment services .....	27	16 052	6 066	1 369	312
7211	Power laundries, family and commercial* .....	1	(D)	(D)	(D)	AA
7213	Linen supply* .....	4	(D)	(D)	(D)	CC
7215	Coin-operated laundries and drycleaning .....	3	1 071	70	17	9
7216	Drycleaning plants, except rug cleaning* .....	12	4 190	1 453	322	93
7217	Carpet and upholstery cleaning .....	5	(D)	(D)	(D)	BB
7218	Industrial laundriers* .....	—	—	—	—	—
7212, 9	Other laundry, cleaning, and garment services* .....	2	(D)	(D)	(D)	AA
722	Photographic studios, portrait .....	1	(D)	(D)	(D)	AA
723, 4	Beauty and barber shops .....	32	4 142	1 768	448	146
723	Beauty shops .....	30	(D)	(D)	(D)	CC
724	Barber shops .....	2	(D)	(D)	(D)	AA
725	Shoe repair shops and shoeshine parlors .....	—	—	—	—	—
726	Funeral service and crematories .....	5	2 917	1 093	231	27
729	Miscellaneous personal services .....	6	(D)	(D)	(D)	BB
<b>73</b>	<b>Business services</b> .....	<b>271</b>	<b>241 298</b>	<b>88 703</b>	<b>20 989</b>	<b>3 650</b>
731	Advertising .....	27	34 876	9 579	2 581	505
732	Consumer credit reporting agencies, mercantile reporting agencies, and adjustment and collection agencies .....	2	(D)	(D)	(D)	AA
733	Mailing, reproduction, commercial art and photography, and stenographic services .....	47	19 722	7 319	1 776	174
734	Services to dwellings and other buildings .....	32	9 143	3 249	586	152
735	Miscellaneous equipment rental and leasing .....	11	14 777	1 830	290	51
736	Personnel supply services .....	38	36 675	22 232	4 960	1 495
737	Computer programming, data processing, and other computer related services .....	61	56 876	23 283	6 103	489
7371, 2, 3	Computer programming, prepackaged software, and integrated systems .....	38	37 250	14 977	3 591	301
7374, 5, 6	Data processing services .....	7	2 252	1 083	315	37
7377, 8, 9	Computer rental and leasing, maintenance, and related services, n.e.c. ....	16	17 374	7 223	2 197	151
738	Miscellaneous business services .....	53	(D)	(D)	(D)	FF
<b>75</b>	<b>Automotive repair, services, and parking</b> .....	<b>88</b>	<b>29 708</b>	<b>7 278</b>	<b>1 679</b>	<b>307</b>
751	Automotive rental and leasing, without drivers .....	5	(D)	(D)	(D)	AA
752	Automobile parking .....	2	(D)	(D)	(D)	AA
753	Automotive repair shops .....	73	24 970	6 119	1 426	240
7532	Top, body, and upholstery repair shops and paint shops .....	19	9 333	2 615	620	82
7538	General automotive repair shops .....	36	(D)	(D)	(D)	BB
7533, 4, 6, 7, 9	Other automotive repair shops .....	18	(D)	(D)	(D)	BB
754	Automotive services, except repair .....	8	3 468	771	161	48
<b>76</b>	<b>Miscellaneous repair services</b> .....	<b>29</b>	<b>7 700</b>	<b>2 162</b>	<b>489</b>	<b>75</b>
762	Electrical repair shops .....	8	1 773	426	100	19
7622	Radio and television repair shops .....	3	(D)	(D)	(D)	AA
7623, 9	Other electrical and electronic repair shops .....	5	(D)	(D)	(D)	AA
763	Watch, clock, and jewelry repair .....	—	—	—	—	—
764	Reupholstery and furniture repair .....	6	1 220	144	35	11
769	Miscellaneous repair and related services .....	15	4 707	1 592	354	45
<b>78, 79, 84</b>	<b>Amusement and recreation services, including motion pictures and museums</b> .....	<b>50</b>	<b>39 168</b>	<b>11 270</b>	<b>2 782</b>	<b>459</b>
781, 2	Motion picture production, distribution, and services .....	14	24 251	7 587	1 937	158
783	Motion picture theaters .....	3	(D)	(D)	(D)	AA
784	Video tape rental .....	6	3 636	485	155	59
792	Theatrical producers (except motion picture), bands, orchestras, and entertainers .....	1	(D)	(D)	(D)	AA
793	Bowling centers .....	2	(D)	(D)	(D)	BB
79 ex. 792, 3, 84	Commercial sports and other amusement and recreation services, including museums .....	24	6 634	2 053	405	132
<b>80</b>	<b>Health services</b> .....	<b>190</b>	<b>143 085</b>	<b>71 050</b>	<b>14 251</b>	<b>1 613</b>
801	Offices and clinics of doctors of medicine .....	85	76 302	41 364	7 576	557
802	Offices and clinics of dentists .....	54	17 864	6 291	1 457	245
803	Offices and clinics of doctors of osteopathy .....	2	(D)	(D)	(D)	AA
804	Offices and clinics of other health practitioners .....	30	12 595	4 491	1 033	182
805	Nursing and personal care facilities .....	3	(D)	(D)	(D)	EE
806	Hospitals .....	—	—	—	—	—
807, 8, 9	Other health services .....	16	(D)	(D)	(D)	EE
<b>81</b>	<b>Legal services</b> .....	<b>45</b>	<b>19 064</b>	<b>6 027</b>	<b>1 521</b>	<b>206</b>
<b>823, 4, 9</b>	<b>Selected educational services</b> .....	<b>8</b>	<b>6 518</b>	<b>2 619</b>	<b>522</b>	<b>97</b>

**Table 5. Summary Statistics for Firms Subject to Federal Income Tax for Places With 350 Establishments or More: 1992 — Con.**

[Includes only establishments with payroll. For meaning of abbreviations and symbols, see introductory text. For explanation of terms and comparability of 1987 and 1992 censuses, see appendix A. For information on geographic areas followed by ▲, see appendix F]

SIC code	Geographic area and kind of business or operation	Establishments (number)	Receipts (\$1,000)	Annual payroll (\$1,000)	First-quarter payroll (\$1,000)	Paid employees for pay period including March 12 (number)
<b>NORWALK—Con.</b>						
<b>83</b>	<b>Social services</b> .....	<b>19</b>	<b>2 445</b>	<b>992</b>	<b>239</b>	<b>84</b>
835	Child day care services .....	16	(D)	(D)	(D)	BB
832, 3, 6, 9	Other social services .....	3	(D)	(D)	(D)	AA
<b>87 ex. 8733</b>	<b>Engineering, accounting, research, management, and related services (except noncommercial research organizations)</b> .....	<b>148</b>	<b>148 158</b>	<b>50 659</b>	<b>12 717</b>	<b>1 221</b>
871	Engineering, architectural, and surveying services .....	34	33 613	16 585	4 386	362
872	Accounting, auditing, and bookkeeping services .....	34	7 951	2 106	505	90
873 ex. 8733	Research, development, and testing services (except noncommercial research organizations) .....	18	19 873	5 324	1 460	192
874	Management and public relations services .....	62	86 721	26 644	6 366	577
<b>89</b>	<b>Services, n.e.c.</b> .....	<b>12</b>	<b>3 706</b>	<b>1 653</b>	<b>212</b>	<b>20</b>
<b>STAMFORD</b>						
	<b>Total</b> .....	<b>1 649</b>	<b>2 356 871</b>	<b>735 455</b>	<b>167 913</b>	<b>20 913</b>
<b>70 ex. 704</b>	<b>Hotels, rooming houses, camps, and other lodging places (except membership lodging)</b> .....	<b>11</b>	<b>47 392</b>	<b>16 610</b>	<b>4 015</b>	<b>1 113</b>
7011	Hotels and motels .....	11	47 392	16 610	4 015	1 113
7011 pt.	Hotels .....	7	45 181	15 971	3 856	1 070
7011 pt.	Motels, motor hotels, and tourist courts .....	4	2 211	639	159	43
702, 3	Other lodging places .....	—	—	—	—	—
<b>72</b>	<b>Personal services</b> .....	<b>122</b>	<b>30 668</b>	<b>11 033</b>	<b>2 573</b>	<b>641</b>
721	Laundry, cleaning, and garment services .....	45	12 628	4 175	944	267
7211	Power laundries, family and commercial* .....	1	(D)	(D)	(D)	BB
7213	Linen supply* .....	1	(D)	(D)	(D)	AA
7215	Coin-operated laundries and drycleaning .....	3	765	65	11	9
7216	Drycleaning plants, except rug cleaning* .....	26	7 022	2 572	607	169
7217	Carpet and upholstery cleaning .....	4	(D)	(D)	(D)	BB
7218	Industrial laundries* .....	—	—	—	—	—
7212, 9	Other laundry, cleaning, and garment services* .....	10	(D)	(D)	(D)	BB
722	Photographic studios, portrait .....	2	(D)	(D)	(D)	AA
723, 4	Beauty and barber shops .....	56	13 056	5 590	1 327	295
723	Beauty shops .....	49	12 333	5 312	1 252	276
724	Barber shops .....	7	723	278	75	19
725	Shoe repair shops and shoeshine parlors .....	4	(D)	(D)	(D)	AA
726	Funeral service and crematories .....	6	2 863	598	160	13
729	Miscellaneous personal services .....	9	(D)	(D)	(D)	BB
<b>73</b>	<b>Business services</b> .....	<b>458</b>	<b>953 357</b>	<b>258 449</b>	<b>59 923</b>	<b>8 894</b>
731	Advertising .....	38	46 639	18 625	4 433	445
732	Consumer credit reporting agencies, mercantile reporting agencies, and adjustment and collection agencies .....	5	(D)	(D)	(D)	BB
733	Mailing, reproduction, commercial art and photography, and stenographic services .....	67	53 361	14 340	3 216	354
734	Services to dwellings and other buildings .....	50	29 425	17 421	3 582	1 450
735	Miscellaneous equipment rental and leasing .....	21	11 790	3 818	717	109
736	Personnel supply services .....	72	56 636	35 590	8 727	1 685
737	Computer programming, data processing, and other computer related services .....	103	225 861	75 098	17 335	1 399
7371, 2, 3	Computer programming, prepackaged software, and integrated systems .....	59	121 811	53 831	12 404	938
7374, 5, 6	Data processing services .....	16	19 283	8 311	1 878	233
7377, 8, 9	Computer rental and leasing, maintenance, and related services, n.e.c. ....	28	84 767	12 956	3 053	228
738	Miscellaneous business services .....	102	(D)	(D)	(D)	HH
<b>75</b>	<b>Automotive repair, services, and parking</b> .....	<b>94</b>	<b>60 860</b>	<b>11 451</b>	<b>2 740</b>	<b>472</b>
751	Automotive rental and leasing, without drivers .....	13	27 403	3 189	780	148
752	Automobile parking .....	8	(D)	(D)	(D)	BB
753	Automotive repair shops .....	61	23 667	5 702	1 422	207
7532	Top, body, and upholstery repair shops and paint shops .....	17	8 737	2 433	609	79
7538	General automotive repair shops .....	35	10 619	2 284	523	90
7533, 4, 6, 7, 9	Other automotive repair shops .....	9	4 311	985	290	38
754	Automotive services, except repair .....	12	(D)	(D)	(D)	BB
<b>76</b>	<b>Miscellaneous repair services</b> .....	<b>45</b>	<b>21 513</b>	<b>7 381</b>	<b>1 563</b>	<b>248</b>
762	Electrical repair shops .....	21	16 307	5 893	1 205	191
7622	Radio and television repair shops .....	5	2 712	687	174	30
7623, 9	Other electrical and electronic repair shops .....	16	13 595	5 206	1 031	161
763	Watch, clock, and jewelry repair .....	—	—	—	—	—
764	Reupholstery and furniture repair .....	5	633	201	42	8
769	Miscellaneous repair and related services .....	19	4 573	1 287	316	49

**Table 5. Summary Statistics for Firms Subject to Federal Income Tax for Places With 350 Establishments or More: 1992 — Con.**

[Includes only establishments with payroll. For meaning of abbreviations and symbols, see introductory text. For explanation of terms and comparability of 1987 and 1992 censuses, see appendix A. For information on geographic areas followed by ▲, see appendix F]

SIC code	Geographic area and kind of business or operation	Establishments (number)	Receipts (\$1,000)	Annual payroll (\$1,000)	First-quarter payroll (\$1,000)	Paid employees for pay period including March 12 (number)
<b>STAMFORD—Con.</b>						
<b>78, 79, 84</b>	<b>Amusement and recreation services, including motion pictures and museums</b> .....	<b>82</b>	<b>125 134</b>	<b>32 274</b>	<b>6 640</b>	<b>1 028</b>
781, 2	Motion picture production, distribution, and services .....	18	8 557	2 921	568	56
783	Motion picture theaters .....	3	(D)	(D)	(D)	BB
784	Video tape rental .....	10	(D)	(D)	(D)	BB
792	Theatrical producers (except motion picture), bands, orchestras, and entertainers .....	13	10 750	1 932	463	47
793	Bowling centers .....	1	(D)	(D)	(D)	AA
79 ex. 792, 3; 84	Commercial sports and other amusement and recreation services, including museums .....	37	100 441	26 201	5 273	801
<b>80</b>	<b>Health services</b> .....	<b>311</b>	<b>196 480</b>	<b>85 705</b>	<b>18 420</b>	<b>2 415</b>
801	Offices and clinics of doctors of medicine .....	164	108 047	51 100	10 103	827
802	Offices and clinics of dentists .....	85	27 810	9 720	2 200	299
803	Offices and clinics of doctors of osteopathy .....	1	(D)	(D)	(D)	AA
804	Offices and clinics of other health practitioners .....	31	9 356	3 201	692	93
805	Nursing and personal care facilities .....	4	(D)	(D)	(D)	EE
806	Hospitals .....	—	—	—	—	—
807, 8, 9	Other health services .....	26	(D)	(D)	(D)	FF
<b>81</b>	<b>Legal services</b> .....	<b>146</b>	<b>143 855</b>	<b>46 250</b>	<b>10 553</b>	<b>1 063</b>
<b>823, 4, 9</b>	<b>Selected educational services</b> .....	<b>16</b>	<b>9 625</b>	<b>4 027</b>	<b>1 033</b>	<b>128</b>
<b>83</b>	<b>Social services</b> .....	<b>26</b>	<b>11 348</b>	<b>4 272</b>	<b>1 005</b>	<b>298</b>
835	Child day care services .....	18	2 476	1 167	303	96
832, 3, 6, 9	Other social services .....	8	8 872	3 105	702	202
<b>87 ex. 8733</b>	<b>Engineering, accounting, research, management, and related services (except noncommercial research organizations)</b> .....	<b>315</b>	<b>740 770</b>	<b>251 222</b>	<b>58 231</b>	<b>4 511</b>
871	Engineering, architectural, and surveying services .....	45	(D)	(D)	(D)	FF
872	Accounting, auditing, and bookkeeping services .....	58	167 847	58 298	14 962	1 489
873 ex. 8733	Research, development, and testing services (except noncommercial research organizations) .....	36	(D)	(D)	(D)	EE
874	Management and public relations services .....	176	320 641	125 789	27 911	1 570
<b>89</b>	<b>Services, n.e.c.</b> .....	<b>23</b>	<b>15 869</b>	<b>6 781</b>	<b>1 217</b>	<b>102</b>
<b>STRATFORD TOWN</b>						
	<b>Total</b> .....	<b>399</b>	<b>238 719</b>	<b>92 638</b>	<b>21 855</b>	<b>4 474</b>
<b>70 ex. 704</b>	<b>Hotels, rooming houses, camps, and other lodging places (except membership lodging)</b> .....	<b>4</b>	<b>2 289</b>	<b>940</b>	<b>243</b>	<b>96</b>
7011	Hotels and motels .....	3	(D)	(D)	(D)	BB
7011 pt.	Hotels .....	—	—	—	—	—
7011 pt.	Motels, motor hotels, and tourist courts .....	3	(D)	(D)	(D)	BB
702, 3	Other lodging places .....	1	(D)	(D)	(D)	AA
<b>72</b>	<b>Personal services</b> .....	<b>57</b>	<b>17 287</b>	<b>6 547</b>	<b>1 740</b>	<b>620</b>
721	Laundry, cleaning, and garment services .....	15	9 134	3 559	899	194
7211	Power laundries, family and commercial* .....	—	—	—	—	—
7213	Linen supply* .....	1	(D)	(D)	(D)	BB
7215	Coin-operated laundries and drycleaning .....	4	384	84	18	11
7216	Drycleaning plants, except rug cleaning* .....	6	1 687	573	132	49
7217	Carpet and upholstery cleaning .....	2	(D)	(D)	(D)	AA
7218	Industrial laundriers* .....	1	(D)	(D)	(D)	BB
7212, 9	Other laundry, cleaning, and garment services* .....	1	(D)	(D)	(D)	AA
722	Photographic studios, portrait .....	1	(D)	(D)	(D)	AA
723, 4	Beauty and barber shops .....	32	3 187	1 253	292	110
723	Beauty shops .....	27	2 881	1 170	272	98
724	Barber shops .....	5	306	83	20	12
725	Shoe repair shops and shoeshine parlors .....	—	—	—	—	—
726	Funeral service and crematories .....	4	2 658	687	155	15
729	Miscellaneous personal services .....	5	(D)	(D)	(D)	EE
<b>73</b>	<b>Business services</b> .....	<b>92</b>	<b>59 040</b>	<b>27 639</b>	<b>5 859</b>	<b>1 418</b>
731	Advertising .....	6	1 838	307	119	25
732	Consumer credit reporting agencies, mercantile reporting agencies, and adjustment and collection agencies .....	—	—	—	—	—
733	Mailing, reproduction, commercial art and photography, and stenographic services .....	11	4 334	1 350	281	43
734	Services to dwellings and other buildings .....	13	4 101	1 881	328	102
735	Miscellaneous equipment rental and leasing .....	6	3 919	1 094	245	44
736	Personnel supply services .....	11	15 777	12 577	2 628	808
737	Computer programming, data processing, and other computer related services .....	22	14 212	7 020	1 361	170
7371, 2, 3	Computer programming, prepackaged software, and integrated systems .....	12	8 374	4 147	746	64
7374, 5, 6	Data processing services .....	4	2 583	1 280	315	75
7377, 8, 9	Computer rental and leasing, maintenance, and related services, n.e.c. .....	6	3 255	1 593	300	31
738	Miscellaneous business services .....	23	14 859	3 410	897	226

**Table 5. Summary Statistics for Firms Subject to Federal Income Tax for Places With 350 Establishments or More: 1992 — Con.**

[Includes only establishments with payroll. For meaning of abbreviations and symbols, see introductory text. For explanation of terms and comparability of 1987 and 1992 censuses, see appendix A. For information on geographic areas followed by ▲, see appendix F]

SIC code	Geographic area and kind of business or operation	Establishments (number)	Receipts (\$1,000)	Annual payroll (\$1,000)	First-quarter payroll (\$1,000)	Paid employees for pay period including March 12 (number)
<b>STRATFORD TOWN — Con.</b>						
<b>75</b>	<b>Automotive repair, services, and parking</b> .....	<b>33</b>	<b>14 931</b>	<b>4 382</b>	<b>1 077</b>	<b>183</b>
751	Automotive rental and leasing, without drivers .....	2	(D)	(D)	(D)	AA
752	Automobile parking .....	1	(D)	(D)	(D)	AA
753	Automotive repair shops .....	27	12 753	3 863	933	138
7532	Top, body, and upholstery repair shops and paint shops .....	8	2 556	783	169	27
7538	General automotive repair shops .....	15	9 130	2 681	687	98
7533, 4, 6, 7, 9	Other automotive repair shops .....	4	1 067	399	77	13
754	Automotive services, except repair .....	3	1 044	376	113	37
<b>76</b>	<b>Miscellaneous repair services</b> .....	<b>11</b>	<b>10 525</b>	<b>4 183</b>	<b>1 076</b>	<b>136</b>
762	Electrical repair shops .....	3	(D)	(D)	(D)	AA
7622	Radio and television repair shops .....	1	(D)	(D)	(D)	AA
7623, 9	Other electrical and electronic repair shops .....	2	(D)	(D)	(D)	AA
763	Watch, clock, and jewelry repair .....	—	—	—	—	—
764	Reupholstery and furniture repair .....	—	—	—	—	—
769	Miscellaneous repair and related services .....	8	(D)	(D)	(D)	CC
<b>78, 79, 84</b>	<b>Amusement and recreation services, including motion pictures and museums</b> .....	<b>17</b>	<b>8 396</b>	<b>1 877</b>	<b>455</b>	<b>181</b>
781, 2	Motion picture production, distribution, and services .....	2	(D)	(D)	(D)	AA
783	Motion picture theaters .....	1	(D)	(D)	(D)	BB
784	Video tape rental .....	3	(D)	(D)	(D)	BB
792	Theatrical producers (except motion picture), bands, orchestras, and entertainers .....	—	—	—	—	—
793	Bowling centers .....	2	(D)	(D)	(D)	BB
79 ex. 792, 3; 84	Commercial sports and other amusement and recreation services, including museums .....	9	3 783	966	206	81
<b>80</b>	<b>Health services</b> .....	<b>96</b>	<b>91 970</b>	<b>35 351</b>	<b>8 533</b>	<b>1 358</b>
801	Offices and clinics of doctors of medicine .....	42	26 074	10 520	2 261	333
802	Offices and clinics of dentists .....	27	13 255	5 197	1 120	195
803	Offices and clinics of doctors of osteopathy .....	—	—	—	—	—
804	Offices and clinics of other health practitioners .....	19	(D)	(D)	(D)	BB
805	Nursing and personal care facilities .....	1	(D)	(D)	(D)	EE
806	Hospitals .....	—	—	—	—	—
807, 8, 9	Other health services .....	7	(D)	(D)	(D)	EE
<b>81</b>	<b>Legal services</b> .....	<b>30</b>	<b>9 603</b>	<b>2 216</b>	<b>540</b>	<b>85</b>
<b>823, 4, 9</b>	<b>Selected educational services</b> .....	<b>4</b>	<b>(D)</b>	<b>(D)</b>	<b>(D)</b>	<b>CC</b>
<b>83</b>	<b>Social services</b> .....	<b>10</b>	<b>1 326</b>	<b>653</b>	<b>152</b>	<b>107</b>
835	Child day care services .....	8	(D)	(D)	(D)	BB
832, 3, 6, 9	Other social services .....	2	(D)	(D)	(D)	BB
<b>87 ex. 8733</b>	<b>Engineering, accounting, research, management, and related services (except noncommercial research organizations)</b> .....	<b>44</b>	<b>17 728</b>	<b>6 437</b>	<b>1 601</b>	<b>159</b>
871	Engineering, architectural, and surveying services .....	17	10 059	4 034	970	96
872	Accounting, auditing, and bookkeeping services .....	14	(D)	(D)	(D)	BB
873 ex. 8733	Research, development, and testing services (except noncommercial research organizations) .....	3	(D)	(D)	(D)	BB
874	Management and public relations services .....	10	2 611	1 093	239	18
<b>89</b>	<b>Services, n.e.c.</b> .....	<b>1</b>	<b>(D)</b>	<b>(D)</b>	<b>(D)</b>	<b>AA</b>
<b>WALLINGFORD TOWN</b>						
	<b>Total</b> .....	<b>371</b>	<b>233 102</b>	<b>88 537</b>	<b>20 149</b>	<b>3 431</b>
<b>70 ex. 704</b>	<b>Hotels, rooming houses, camps, and other lodging places (except membership lodging)</b> .....	<b>3</b>	<b>(D)</b>	<b>(D)</b>	<b>(D)</b>	<b>BB</b>
7011	Hotels and motels .....	3	(D)	(D)	(D)	BB
7011 pt.	Hotels .....	1	(D)	(D)	(D)	BB
7011 pt.	Motels, motor hotels, and tourist courts .....	2	(D)	(D)	(D)	AA
702, 3	Other lodging places .....	—	—	—	—	—
<b>72</b>	<b>Personal services</b> .....	<b>47</b>	<b>8 820</b>	<b>3 248</b>	<b>720</b>	<b>212</b>
721	Laundry, cleaning, and garment services .....	12	3 847	1 614	358	99
7211	Power laundries, family and commercial* .....	—	—	—	—	—
7213	Linen supply* .....	—	—	—	—	—
7215	Coin-operated laundries and drycleaning .....	3	(D)	(D)	(D)	AA
7216	Drycleaning plants, except rug cleaning* .....	5	962	309	70	26
7217	Carpet and upholstery cleaning .....	3	(D)	(D)	(D)	AA
7218	Industrial launderers* .....	1	(D)	(D)	(D)	BB
7212, 9	Other laundry, cleaning, and garment services* .....	—	—	—	—	—
722	Photographic studios, portrait .....	1	(D)	(D)	(D)	AA
723, 4	Beauty and barber shops .....	27	2 582	1 012	235	81
723	Beauty shops .....	24	2 416	943	216	76
724	Barber shops .....	3	166	69	19	5
725	Shoe repair shops and shoeshine parlors .....	—	—	—	—	—
726	Funeral service and crematories .....	4	(D)	(D)	(D)	AA
729	Miscellaneous personal services .....	3	(D)	(D)	(D)	AA

**Table 5. Summary Statistics for Firms Subject to Federal Income Tax for Places With 350 Establishments or More: 1992 — Con.**

[Includes only establishments with payroll. For meaning of abbreviations and symbols, see introductory text. For explanation of terms and comparability of 1987 and 1992 censuses, see appendix A. For information on geographic areas followed by ▲, see appendix F]

SIC code	Geographic area and kind of business or operation	Establishments (number)	Receipts (\$1,000)	Annual payroll (\$1,000)	First-quarter payroll (\$1,000)	Paid employees for pay period including March 12 (number)
<b>WALLINGFORD TOWN — Con.</b>						
<b>73</b>	<b>Business services</b> .....	<b>67</b>	<b>49 293</b>	<b>19 664</b>	<b>4 618</b>	<b>708</b>
731	Advertising .....	3	(D)	(D)	(D)	BB
732	Consumer credit reporting agencies, mercantile reporting agencies, and adjustment and collection agencies .....	1	(D)	(D)	(D)	AA
733	Mailing, reproduction, commercial art and photography, and stenographic services .....	6	1 383	469	102	32
734	Services to dwellings and other buildings .....	20	2 677	767	170	59
735	Miscellaneous equipment rental and leasing .....	3	557	84	21	6
736	Personnel supply services .....	4	1 986	1 016	252	108
737	Computer programming, data processing, and other computer related services .....	19	35 297	14 904	3 558	389
7371, 2, 3	Computer programming, prepackaged software, and integrated systems .....	11	(D)	(D)	(D)	CC
7374, 5, 6	Data processing services .....	3	(D)	(D)	(D)	CC
7377, 8, 9	Computer rental and leasing, maintenance, and related services, n.e.c. ....	5	9 688	2 989	1 094	55
738	Miscellaneous business services .....	11	(D)	(D)	(D)	BB
<b>75</b>	<b>Automotive repair, services, and parking</b> .....	<b>37</b>	<b>9 710</b>	<b>2 286</b>	<b>569</b>	<b>113</b>
751	Automotive rental and leasing, without drivers .....	1	(D)	(D)	(D)	AA
752	Automobile parking .....	—	—	—	—	—
753	Automotive repair shops .....	32	7 554	1 912	472	96
7532	Top, body, and upholstery repair shops and paint shops .....	10	1 839	515	137	26
7538	General automotive repair shops .....	18	4 649	1 067	273	53
7533, 4, 6, 7, 9	Other automotive repair shops .....	4	1 066	330	62	17
754	Automotive services, except repair .....	4	(D)	(D)	(D)	AA
<b>76</b>	<b>Miscellaneous repair services</b> .....	<b>22</b>	<b>45 331</b>	<b>14 583</b>	<b>2 809</b>	<b>343</b>
762	Electrical repair shops .....	8	11 284	7 911	1 566	185
7622	Radio and television repair shops .....	1	(D)	(D)	(D)	AA
7623, 9	Other electrical and electronic repair shops .....	7	(D)	(D)	(D)	CC
763	Watch, clock, and jewelry repair .....	—	—	—	—	—
764	Reupholstery and furniture repair .....	—	—	—	—	—
769	Miscellaneous repair and related services .....	14	34 047	6 672	1 243	158
<b>78, 79, 84</b>	<b>Amusement and recreation services, including motion pictures and museums</b> .....	<b>22</b>	<b>7 772</b>	<b>2 634</b>	<b>612</b>	<b>229</b>
781, 2	Motion picture production, distribution, and services .....	1	(D)	(D)	(D)	AA
783	Motion picture theaters .....	—	—	—	—	—
784	Video tape rental .....	6	(D)	(D)	(D)	BB
792	Theatrical producers (except motion picture), bands, orchestras, and entertainers .....	1	(D)	(D)	(D)	AA
793	Bowling centers .....	2	(D)	(D)	(D)	BB
79 ex. 792, 3; 84	Commercial sports and other amusement and recreation services, including museums .....	12	4 368	1 717	383	144
<b>80</b>	<b>Health services</b> .....	<b>78</b>	<b>60 691</b>	<b>23 522</b>	<b>5 728</b>	<b>1 069</b>
801	Offices and clinics of doctors of medicine .....	31	16 078	5 277	1 128	170
802	Offices and clinics of dentists .....	21	6 659	2 310	515	104
803	Offices and clinics of doctors of osteopathy .....	1	(D)	(D)	(D)	AA
804	Offices and clinics of other health practitioners .....	15	3 933	1 301	312	60
805	Nursing and personal care facilities .....	3	19 962	10 860	2 907	538
806	Hospitals .....	—	—	—	—	—
807, 8, 9	Other health services .....	7	(D)	(D)	(D)	CC
<b>81</b>	<b>Legal services</b> .....	<b>28</b>	<b>8 588</b>	<b>3 737</b>	<b>888</b>	<b>100</b>
<b>823, 4, 9</b>	<b>Selected educational services</b> .....	<b>2</b>	<b>(D)</b>	<b>(D)</b>	<b>(D)</b>	<b>AA</b>
<b>83</b>	<b>Social services</b> .....	<b>16</b>	<b>3 157</b>	<b>1 288</b>	<b>316</b>	<b>98</b>
835	Child day care services .....	10	950	565	134	64
832, 3, 6, 9	Other social services .....	6	2 207	723	182	34
<b>87 ex. 8733</b>	<b>Engineering, accounting, research, management, and related services (except noncommercial research organizations)</b> .....	<b>48</b>	<b>31 169</b>	<b>15 453</b>	<b>3 386</b>	<b>445</b>
871	Engineering, architectural, and surveying services .....	16	18 031	8 685	1 965	241
872	Accounting, auditing, and bookkeeping services .....	12	(D)	(D)	(D)	BB
873 ex. 8733	Research, development, and testing services (except noncommercial research organizations) .....	3	(D)	(D)	(D)	BB
874	Management and public relations services .....	17	7 782	4 570	946	119
<b>89</b>	<b>Services, n.e.c.</b> .....	<b>1</b>	<b>(D)</b>	<b>(D)</b>	<b>(D)</b>	<b>BB</b>

**Table 5. Summary Statistics for Firms Subject to Federal Income Tax for Places With 350 Establishments or More: 1992 — Con.**

[Includes only establishments with payroll. For meaning of abbreviations and symbols, see introductory text. For explanation of terms and comparability of 1987 and 1992 censuses, see appendix A. For information on geographic areas followed by ▲, see appendix F]

SIC code	Geographic area and kind of business or operation	Establishments (number)	Receipts (\$1,000)	Annual payroll (\$1,000)	First-quarter payroll (\$1,000)	Paid employees for pay period including March 12 (number)
<b>WATERBURY</b>						
	<b>Total</b> .....	<b>802</b>	<b>507 584</b>	<b>221 305</b>	<b>46 795</b>	<b>8 608</b>
<b>70 ex. 704</b>	<b>Hotels, rooming houses, camps, and other lodging places (except membership lodging)</b> .....	<b>6</b>	<b>14 995</b>	<b>5 011</b>	<b>1 087</b>	<b>423</b>
7011	Hotels and motels .....	6	14 995	5 011	1 087	423
7011 pt.	Hotels .....	2	(D)	(D)	(D)	EE
7011 pt.	Motels, motor hotels, and tourist courts .....	4	(D)	(D)	(D)	CC
702, 3	Other lodging places .....	—	—	—	—	—
<b>72</b>	<b>Personal services</b> .....	<b>120</b>	<b>25 747</b>	<b>9 005</b>	<b>2 173</b>	<b>691</b>
721	Laundry, cleaning, and garment services .....	24	10 953	3 721	912	225
7211	Power laundries, family and commercial* .....	—	—	—	—	—
7213	Linen supply* .....	1	(D)	(D)	(D)	AA
7215	Coin-operated laundries and drycleaning .....	7	(D)	(D)	(D)	BB
7216	Drycleaning plants, except rug cleaning* .....	7	1 670	688	178	48
7217	Carpet and upholstery cleaning .....	2	(D)	(D)	(D)	AA
7218	Industrial laundriers* .....	1	(D)	(D)	(D)	CC
7212, 9	Other laundry, cleaning, and garment services* .....	6	(D)	(D)	(D)	AA
722	Photographic studios, portrait .....	5	1 307	275	67	35
723, 4	Beauty and barber shops .....	62	6 006	2 550	635	288
723	Beauty shops .....	60	(D)	(D)	(D)	EE
724	Barber shops .....	2	(D)	(D)	(D)	AA
725	Shoe repair shops and shoeshine parlors .....	1	(D)	(D)	(D)	AA
726	Funeral service and crematories .....	15	5 988	2 111	471	91
729	Miscellaneous personal services .....	13	(D)	(D)	(D)	BB
<b>73</b>	<b>Business services</b> .....	<b>108</b>	<b>67 895</b>	<b>29 007</b>	<b>7 145</b>	<b>2 005</b>
731	Advertising .....	5	1 638	552	113	21
732	Consumer credit reporting agencies, mercantile reporting agencies, and adjustment and collection agencies .....	3	(D)	(D)	(D)	BB
733	Mailing, reproduction, commercial art and photography, and stenographic services .....	4	782	108	21	11
734	Services to dwellings and other buildings .....	36	9 621	4 645	1 177	606
735	Miscellaneous equipment rental and leasing .....	16	6 436	1 563	379	105
736	Personnel supply services .....	15	16 734	12 253	3 338	827
737	Computer programming, data processing, and other computer related services .....	8	16 306	3 364	523	42
7371, 2, 3	Computer programming, prepackaged software, and integrated systems .....	6	(D)	(D)	(D)	BB
7374, 5, 6	Data processing services .....	1	(D)	(D)	(D)	AA
7377, 8, 9	Computer rental and leasing, maintenance, and related services, n.e.c. ....	1	(D)	(D)	(D)	AA
738	Miscellaneous business services .....	21	(D)	(D)	(D)	EE
<b>75</b>	<b>Automotive repair, services, and parking</b> .....	<b>83</b>	<b>31 742</b>	<b>7 832</b>	<b>1 828</b>	<b>367</b>
751	Automotive rental and leasing, without drivers .....	6	4 729	659	136	30
752	Automobile parking .....	1	(D)	(D)	(D)	AA
753	Automotive repair shops .....	65	24 271	6 227	1 469	272
7532	Top, body, and upholstery repair shops and paint shops .....	20	8 150	1 961	501	90
7538	General automotive repair shops .....	24	5 570	1 432	328	67
7533, 4, 6, 7, 9	Other automotive repair shops .....	21	10 551	2 834	640	115
754	Automotive services, except repair .....	11	(D)	(D)	(D)	BB
<b>76</b>	<b>Miscellaneous repair services</b> .....	<b>20</b>	<b>10 291</b>	<b>3 922</b>	<b>1 057</b>	<b>149</b>
762	Electrical repair shops .....	8	1 430	495	118	27
7622	Radio and television repair shops .....	4	(D)	(D)	(D)	AA
7623, 9	Other electrical and electronic repair shops .....	4	(D)	(D)	(D)	AA
763	Watch, clock, and jewelry repair .....	1	(D)	(D)	(D)	AA
764	Reupholstery and furniture repair .....	—	—	—	—	—
769	Miscellaneous repair and related services .....	11	(D)	(D)	(D)	CC
<b>78, 79, 84</b>	<b>Amusement and recreation services, including motion pictures and museums</b> .....	<b>36</b>	<b>14 814</b>	<b>3 815</b>	<b>747</b>	<b>297</b>
781, 2	Motion picture production, distribution, and services .....	—	—	—	—	—
783	Motion picture theaters .....	1	(D)	(D)	(D)	BB
784	Video tape rental .....	10	2 660	548	127	59
792	Theatrical producers (except motion picture), bands, orchestras, and entertainers .....	3	(D)	(D)	(D)	AA
793	Bowling centers .....	3	(D)	(D)	(D)	BB
79 ex. 792, 3, 84	Commercial sports and other amusement and recreation services, including museums .....	19	5 174	2 005	387	166
<b>80</b>	<b>Health services</b> .....	<b>251</b>	<b>257 114</b>	<b>129 833</b>	<b>24 581</b>	<b>3 555</b>
801	Offices and clinics of doctors of medicine .....	128	133 464	74 394	12 340	1 036
802	Offices and clinics of dentists .....	48	19 705	6 545	1 295	257
803	Offices and clinics of doctors of osteopathy .....	—	—	—	—	—
804	Offices and clinics of other health practitioners .....	42	14 966	4 972	1 041	187
805	Nursing and personal care facilities .....	17	68 838	36 105	8 398	1 744
806	Hospitals .....	1	(D)	(D)	(D)	AA
807, 8, 9	Other health services .....	15	(D)	(D)	(D)	EE
<b>81</b>	<b>Legal services</b> .....	<b>99</b>	<b>50 693</b>	<b>18 497</b>	<b>4 702</b>	<b>574</b>
<b>823, 4, 9</b>	<b>Selected educational services</b> .....	<b>6</b>	<b>(D)</b>	<b>(D)</b>	<b>(D)</b>	<b>BB</b>

**Table 5. Summary Statistics for Firms Subject to Federal Income Tax for Places With 350 Establishments or More: 1992 — Con.**

[Includes only establishments with payroll. For meaning of abbreviations and symbols, see introductory text. For explanation of terms and comparability of 1987 and 1992 censuses, see appendix A. For information on geographic areas followed by ▲, see appendix F]

SIC code	Geographic area and kind of business or operation	Establishments (number)	Receipts (\$1,000)	Annual payroll (\$1,000)	First-quarter payroll (\$1,000)	Paid employees for pay period including March 12 (number)
<b>WATERBURY—Con.</b>						
<b>83</b>	<b>Social services</b> .....	<b>17</b>	<b>4 260</b>	<b>2 633</b>	<b>625</b>	<b>171</b>
835	Child day care services .....	9	1 005	527	117	72
832, 3, 6, 9	Other social services .....	8	3 255	2 106	508	99
<b>87 ex. 8733</b>	<b>Engineering, accounting, research, management, and related services (except noncommercial research organizations)</b> .....	<b>52</b>	<b>26 854</b>	<b>10 994</b>	<b>2 681</b>	<b>322</b>
871	Engineering, architectural, and surveying services .....	16	9 630	3 972	884	87
872	Accounting, auditing, and bookkeeping services .....	22	10 648	3 338	880	125
873 ex. 8733	Research, development, and testing services (except noncommercial research organizations) .....	1	(D)	(D)	(D)	AA
874	Management and public relations services .....	13	(D)	(D)	(D)	CC
<b>89</b>	<b>Services, n.e.c.</b> .....	<b>4</b>	<b>(D)</b>	<b>(D)</b>	<b>(D)</b>	<b>AA</b>
<b>WEST HARTFORD TOWN</b>						
	<b>Total</b> .....	<b>616</b>	<b>298 399</b>	<b>130 903</b>	<b>29 366</b>	<b>5 606</b>
<b>70 ex. 704</b>	<b>Hotels, rooming houses, camps, and other lodging places (except membership lodging)</b> .....	<b>3</b>	<b>(D)</b>	<b>(D)</b>	<b>(D)</b>	<b>BB</b>
7011	Hotels and motels .....	3	(D)	(D)	(D)	BB
7011 pt.	Hotels .....	1	(D)	(D)	(D)	AA
7011 pt.	Motels, motor hotels, and tourist courts .....	2	(D)	(D)	(D)	BB
702, 3	Other lodging places .....	—	—	—	—	—
<b>72</b>	<b>Personal services</b> .....	<b>98</b>	<b>18 766</b>	<b>7 398</b>	<b>1 670</b>	<b>459</b>
721	Laundry, cleaning, and garment services .....	15	4 666	1 866	416	117
7211	Power laundries, family and commercial* .....	1	(D)	(D)	(D)	AA
7213	Linen supply* .....	—	—	—	—	—
7215	Coin-operated laundries and drycleaning .....	1	(D)	(D)	(D)	AA
7216	Drycleaning plants, except rug cleaning* .....	4	2 516	1 089	255	62
7217	Carpet and upholstery cleaning .....	2	(D)	(D)	(D)	AA
7218	Industrial laundries* .....	—	—	—	—	—
7212, 9	Other laundry, cleaning, and garment services* .....	7	1 831	703	147	43
722	Photographic studios, portrait .....	7	999	185	48	16
723, 4	Beauty and barber shops .....	61	7 990	3 844	905	265
723	Beauty shops .....	55	7 302	3 453	812	244
724	Barber shops .....	6	688	391	93	21
725	Shoe repair shops and shoeshine parlors .....	4	207	18	7	4
726	Funeral service and crematories .....	4	3 063	994	206	31
729	Miscellaneous personal services .....	7	1 841	491	88	26
<b>73</b>	<b>Business services</b> .....	<b>103</b>	<b>55 922</b>	<b>27 419</b>	<b>6 368</b>	<b>1 629</b>
731	Advertising .....	6	2 191	304	49	12
732	Consumer credit reporting agencies, mercantile reporting agencies, and adjustment and collection agencies .....	4	(D)	(D)	(D)	AA
733	Mailing, reproduction, commercial art and photography, and stenographic services .....	8	1 246	302	46	10
734	Services to dwellings and other buildings .....	26	17 043	9 396	2 285	876
735	Miscellaneous equipment rental and leasing .....	7	6 119	1 362	314	69
736	Personnel supply services .....	13	6 906	4 515	1 074	194
737	Computer programming, data processing, and other computer related services .....	18	11 322	6 170	1 378	153
7371, 2, 3	Computer programming, prepackaged software, and integrated systems .....	14	9 607	5 808	1 296	131
7374, 5, 6	Data processing services .....	3	(D)	(D)	(D)	AA
7377, 8, 9	Computer rental and leasing, maintenance, and related services, n.e.c. ....	1	(D)	(D)	(D)	AA
738	Miscellaneous business services .....	21	(D)	(D)	(D)	EE
<b>75</b>	<b>Automotive repair, services, and parking</b> .....	<b>34</b>	<b>12 824</b>	<b>4 092</b>	<b>987</b>	<b>183</b>
751	Automotive rental and leasing, without drivers .....	1	(D)	(D)	(D)	AA
752	Automobile parking .....	—	—	—	—	—
753	Automotive repair shops .....	27	10 973	3 626	860	143
7532	Top, body, and upholstery repair shops and paint shops .....	5	2 063	934	222	33
7538	General automotive repair shops .....	14	4 469	1 382	323	60
7533, 4, 6, 7, 9	Other automotive repair shops .....	8	4 441	1 310	315	50
754	Automotive services, except repair .....	6	(D)	(D)	(D)	BB
<b>76</b>	<b>Miscellaneous repair services</b> .....	<b>18</b>	<b>13 342</b>	<b>5 306</b>	<b>1 301</b>	<b>150</b>
762	Electrical repair shops .....	7	7 918	3 401	868	92
7622	Radio and television repair shops .....	3	(D)	(D)	(D)	BB
7623, 9	Other electrical and electronic repair shops .....	4	(D)	(D)	(D)	BB
763	Watch, clock, and jewelry repair .....	—	—	—	—	—
764	Reupholstery and furniture repair .....	—	(D)	(D)	(D)	AA
769	Miscellaneous repair and related services .....	10	(D)	(D)	(D)	BB

**Table 5. Summary Statistics for Firms Subject to Federal Income Tax for Places With 350 Establishments or More: 1992 — Con.**

[Includes only establishments with payroll. For meaning of abbreviations and symbols, see introductory text. For explanation of terms and comparability of 1987 and 1992 censuses, see appendix A. For information on geographic areas followed by ▲, see appendix F]

SIC code	Geographic area and kind of business or operation	Establishments (number)	Receipts (\$1,000)	Annual payroll (\$1,000)	First-quarter payroll (\$1,000)	Paid employees for pay period including March 12 (number)
<b>WEST HARTFORD TOWN — Con.</b>						
<b>78, 79, 84</b>	<b>Amusement and recreation services, including motion pictures and museums</b> .....	<b>27</b>	<b>9 922</b>	<b>2 276</b>	<b>511</b>	<b>277</b>
781, 2	Motion picture production, distribution, and services .....	3	285	148	34	7
783	Motion picture theaters .....	2	(D)	(D)	(D)	BB
784	Video tape rental .....	7	(D)	(D)	(D)	BB
792	Theatrical producers (except motion picture), bands, orchestras, and entertainers .....	—	—	—	—	—
793	Bowling centers .....	—	—	—	—	—
79 ex. 792, 3; 84	Commercial sports and other amusement and recreation services, including museums .....	15	6 572	1 578	338	159
<b>80</b>	<b>Health services</b> .....	<b>156</b>	<b>97 968</b>	<b>46 608</b>	<b>10 056</b>	<b>1 763</b>
801	Offices and clinics of doctors of medicine .....	63	25 538	10 403	1 841	408
802	Offices and clinics of dentists .....	48	23 053	10 086	2 320	299
803	Offices and clinics of doctors of osteopathy .....	—	—	—	—	—
804	Offices and clinics of other health practitioners .....	26	11 300	6 511	1 200	123
805	Nursing and personal care facilities .....	5	27 815	15 960	3 800	770
806	Hospitals .....	—	—	—	—	—
807, 8, 9	Other health services .....	14	10 262	3 648	895	163
<b>81</b>	<b>Legal services</b> .....	<b>64</b>	<b>25 624</b>	<b>7 778</b>	<b>1 738</b>	<b>252</b>
<b>823, 4, 9</b>	<b>Selected educational services</b> .....	<b>12</b>	<b>6 791</b>	<b>2 259</b>	<b>639</b>	<b>77</b>
<b>83</b>	<b>Social services</b> .....	<b>16</b>	<b>3 245</b>	<b>1 640</b>	<b>405</b>	<b>179</b>
835	Child day care services .....	10	2 647	1 403	355	145
832, 3, 6, 9	Other social services .....	6	598	237	50	34
<b>87 ex. 8733</b>	<b>Engineering, accounting, research, management, and related services (except noncommercial research organizations)</b> .....	<b>79</b>	<b>48 148</b>	<b>23 387</b>	<b>5 198</b>	<b>550</b>
871	Engineering, architectural, and surveying services .....	21	9 914	5 549	1 218	131
872	Accounting, auditing, and bookkeeping services .....	29	28 185	13 735	3 121	332
873 ex. 87333	Research, development, and testing services (except noncommercial research organizations) .....	—	—	—	—	—
874	Management and public relations services .....	29	10 049	4 103	859	87
<b>89</b>	<b>Services, n.e.c.</b> .....	<b>6</b>	<b>(D)</b>	<b>(D)</b>	<b>(D)</b>	<b>BB</b>
<b>WESTPORT TOWN</b>						
	<b>Total</b> .....	<b>657</b>	<b>505 566</b>	<b>209 622</b>	<b>43 348</b>	<b>4 538</b>
<b>70 ex. 704</b>	<b>Hotels, rooming houses, camps, and other lodging places (except membership lodging)</b> .....	<b>2</b>	<b>(D)</b>	<b>(D)</b>	<b>(D)</b>	<b>EE</b>
7011	Hotels and motels .....	2	(D)	(D)	(D)	EE
7011 pt.	Hotels .....	1	(D)	(D)	(D)	EE
7011 pt.	Motels, motor hotels, and tourist courts .....	1	(D)	(D)	(D)	BB
702, 3	Other lodging places .....	—	—	—	—	—
<b>72</b>	<b>Personal services</b> .....	<b>51</b>	<b>14 282</b>	<b>6 090</b>	<b>1 383</b>	<b>279</b>
721	Laundry, cleaning, and garment services .....	15	4 023	1 337	315	76
7211	Power laundries, family and commercial* .....	1	(D)	(D)	(D)	AA
7213	Linen supply* .....	—	—	—	—	—
7215	Coin-operated laundries and drycleaning .....	2	(D)	(D)	(D)	AA
7216	Drycleaning plants, except rug cleaning* .....	10	2 961	936	232	53
7217	Carpet and upholstery cleaning .....	—	—	—	—	—
7218	Industrial launderers* .....	—	—	—	—	—
7212, 9	Other laundry, cleaning, and garment services* .....	2	(D)	(D)	(D)	AA
722	Photographic studios, portrait .....	—	—	—	—	—
723, 4	Beauty and barber shops .....	32	9 155	4 600	1 046	194
723	Beauty shops .....	29	8 914	4 513	1 023	188
724	Barber shops .....	3	241	87	23	6
725	Shoe repair shops and shoeshine parlors .....	—	—	—	—	—
726	Funeral service and crematories .....	1	(D)	(D)	(D)	AA
729	Miscellaneous personal services .....	3	(D)	(D)	(D)	AA
<b>73</b>	<b>Business services</b> .....	<b>171</b>	<b>139 625</b>	<b>57 177</b>	<b>11 852</b>	<b>1 429</b>
731	Advertising .....	27	27 586	12 348	2 475	179
732	Consumer credit reporting agencies, mercantile reporting agencies, and adjustment and collection agencies .....	1	(D)	(D)	(D)	AA
733	Mailing, reproduction, commercial art and photography, and stenographic services .....	33	14 222	4 567	1 043	118
734	Services to dwellings and other buildings .....	13	8 943	5 174	1 346	373
735	Miscellaneous equipment rental and leasing .....	4	(D)	(D)	(D)	AA
736	Personnel supply services .....	22	16 976	10 559	2 213	248
737	Computer programming, data processing, and other computer related services .....	33	46 323	17 189	3 415	313
7371, 2, 3	Computer programming, prepackaged software, and integrated systems .....	17	16 889	8 269	1 603	176
7374, 5, 6	Data processing services .....	5	4 527	2 529	335	31
7377, 8, 9	Computer rental and leasing, maintenance, and related services, n.e.c. .....	11	24 907	6 391	1 477	106
738	Miscellaneous business services .....	38	22 222	6 298	1 172	173

**Table 5. Summary Statistics for Firms Subject to Federal Income Tax for Places With 350 Establishments or More: 1992 — Con.**

[Includes only establishments with payroll. For meaning of abbreviations and symbols, see introductory text. For explanation of terms and comparability of 1987 and 1992 censuses, see appendix A. For information on geographic areas followed by ▲, see appendix F]

SIC code	Geographic area and kind of business or operation	Establishments (number)	Receipts (\$1,000)	Annual payroll (\$1,000)	First-quarter payroll (\$1,000)	Paid employees for pay period including March 12 (number)
	<b>WESTPORT TOWN — Con.</b>					
<b>75</b>	<b>Automotive repair, services, and parking</b> .....	<b>12</b>	<b>6 205</b>	<b>1 595</b>	<b>393</b>	<b>58</b>
751	Automotive rental and leasing, without drivers .....	2	(D)	(D)	(D)	AA
752	Automobile parking .....	2	(D)	(D)	(D)	AA
753	Automotive repair shops .....	8	5 550	1 386	346	46
7532	Top, body, and upholstery repair shops and paint shops .....	2	(D)	(D)	(D)	AA
7538	General automotive repair shops .....	6	(D)	(D)	(D)	BB
7533, 4, 6, 7, 9	Other automotive repair shops .....	—	—	—	—	—
754	Automotive services, except repair .....	—	—	—	—	—
<b>76</b>	<b>Miscellaneous repair services</b> .....	<b>9</b>	<b>6 064</b>	<b>1 947</b>	<b>418</b>	<b>61</b>
762	Electrical repair shops .....	2	(D)	(D)	(D)	BB
7622	Radio and television repair shops .....	2	(D)	(D)	(D)	BB
7623, 9	Other electrical and electronic repair shops .....	—	—	—	—	—
763	Watch, clock, and jewelry repair .....	1	(D)	(D)	(D)	AA
764	Reupholstery and furniture repair .....	—	—	—	—	—
769	Miscellaneous repair and related services .....	6	(D)	(D)	(D)	AA
<b>78, 79, 84</b>	<b>Amusement and recreation services, including motion pictures and museums</b> .....	<b>38</b>	<b>15 486</b>	<b>3 959</b>	<b>791</b>	<b>205</b>
781, 2	Motion picture production, distribution, and services .....	12	3 900	1 080	158	15
783	Motion picture theaters .....	4	(D)	(D)	(D)	BB
784	Video tape rental .....	5	337	49	15	11
792	Theatrical producers (except motion picture), bands, orchestras, and entertainers .....	3	(D)	(D)	(D)	BB
793	Bowling centers .....	—	—	—	—	—
79 ex. 792, 3; 84	Commercial sports and other amusement and recreation services, including museums .....	14	5 452	1 752	382	106
<b>80</b>	<b>Health services</b> .....	<b>94</b>	<b>47 994</b>	<b>22 165</b>	<b>4 678</b>	<b>509</b>
801	Offices and clinics of doctors of medicine .....	43	27 036	13 949	2 861	233
802	Offices and clinics of dentists .....	24	8 688	3 266	771	99
803	Offices and clinics of doctors of osteopathy .....	—	—	—	—	—
804	Offices and clinics of other health practitioners .....	22	(D)	(D)	(D)	BB
805	Nursing and personal care facilities .....	1	(D)	(D)	(D)	CC
806	Hospitals .....	—	—	—	—	—
807, 8, 9	Other health services .....	4	(D)	(D)	(D)	AA
<b>81</b>	<b>Legal services</b> .....	<b>74</b>	<b>34 697</b>	<b>14 376</b>	<b>2 833</b>	<b>301</b>
<b>823, 4, 9</b>	<b>Selected educational services</b> .....	<b>11</b>	<b>(D)</b>	<b>(D)</b>	<b>(D)</b>	<b>BB</b>
<b>83</b>	<b>Social services</b> .....	<b>9</b>	<b>2 715</b>	<b>1 055</b>	<b>252</b>	<b>48</b>
835	Child day care services .....	5	519	265	64	26
832, 3, 6, 9	Other social services .....	4	2 196	790	188	22
<b>87 ex. 8733</b>	<b>Engineering, accounting, research, management, and related services (except noncommercial research organizations)</b> .....	<b>171</b>	<b>215 055</b>	<b>93 019</b>	<b>18 793</b>	<b>1 202</b>
871	Engineering, architectural, and surveying services .....	19	4 941	1 973	428	53
872	Accounting, auditing, and bookkeeping services .....	21	4 130	1 565	355	71
873 ex. 8733	Research, development, and testing services (except noncommercial research organizations) .....	20	51 213	19 539	3 652	264
874	Management and public relations services .....	111	154 771	69 942	14 358	814
<b>89</b>	<b>Services, n.e.c.</b> .....	<b>15</b>	<b>(D)</b>	<b>(D)</b>	<b>(D)</b>	<b>BB</b>

**Table 6. Summary Statistics for Firms Subject to Federal Income Tax for Counties With 350 Establishments or More: 1992**

[Includes only establishments with payroll. For meaning of abbreviations and symbols, see introductory text. For explanation of terms and comparability of 1987 and 1992 censuses, see appendix A. For information on geographic areas followed by ▲, see appendix F]

SIC code	Geographic area and kind of business or operation	Establishments (number)	Receipts (\$1,000)	Annual payroll (\$1,000)	First-quarter payroll (\$1,000)	Paid employees for pay period including March 12 (number)
<b>FAIRFIELD COUNTY</b>						
	<b>Total</b> .....	<b>8 915</b>	<b>7 363 549</b>	<b>2 688 729</b>	<b>590 146</b>	<b>79 785</b>
<b>70 ex. 704</b>	<b>Hotels, rooming houses, camps, and other lodging places (except membership lodging)</b> .....	<b>61</b>	<b>161 175</b>	<b>51 982</b>	<b>12 219</b>	<b>3 531</b>
7011	Hotels and motels .....	56	160 042	51 478	12 182	3 521
7011 pt.	Hotels .....	26	127 955	41 562	9 859	2 846
7011 pt.	Hotels, 25 guestrooms or more .....	23	126 140	41 173	9 758	2 800
7011 pt.	Hotels, less than 25 guestrooms .....	3	1 815	389	101	46
7011 pt.	Motels, motor hotels, and tourist courts .....	30	32 087	9 916	2 323	675
7011 pt.	Motels, tourist courts .....	18	19 399	5 834	1 458	419
7011 pt.	Motor hotels .....	12	12 688	4 082	865	256
702, 3	Other lodging places .....	5	1 133	504	37	10
702	Rooming and boarding houses .....	4	(D)	(D)	(D)	AA
703	Camps and recreational vehicle parks .....	1	(D)	(D)	(D)	AA
<b>72</b>	<b>Personal services</b> .....	<b>881</b>	<b>210 112</b>	<b>77 566</b>	<b>18 204</b>	<b>5 146</b>
721	Laundry, cleaning, and garment services .....	248	81 264	29 284	6 754	1 732
7211	Power laundries, family and commercial* .....	13	5 389	2 655	633	171
7213	Linen supply* .....	9	11 054	4 482	1 041	215
7215	Coin-operated laundries and drycleaning .....	39	6 566	1 224	283	121
7216	Drycleaning plants, except rug cleaning* .....	125	35 679	12 796	2 988	809
7217	Carpet and upholstery cleaning .....	21	7 991	2 957	672	136
7218	Industrial laundries* .....	3	(D)	(D)	(D)	BB
7212, 9	Other laundry, cleaning, and garment services* .....	38	(D)	(D)	(D)	CC
7212	Garment pressing, and agents for laundries and drycleaners .....	15	3 316	992	198	72
7219	Laundry and garment services, n.e.c.* .....	23	(D)	(D)	(D)	CC
722	Photographic studios, portrait .....	23	5 555	1 237	255	78
723, 4	Beauty and barber shops .....	465	72 966	32 393	7 650	2 160
723	Beauty shops .....	422	69 428	31 214	7 359	2 071
724	Barber shops .....	43	3 538	1 179	291	89
725	Shoe repair shops and shoeshine parlors .....	8	493	112	25	9
726	Funeral service and crematories .....	53	28 126	7 309	1 604	204
729	Miscellaneous personal services .....	84	21 708	7 231	1 916	963
7291	Tax return preparation services .....	24	4 776	2 177	698	478
7299	Miscellaneous personal services, n.e.c. .....	60	16 932	5 054	1 218	485
<b>73</b>	<b>Business services</b> .....	<b>2 061</b>	<b>2 509 531</b>	<b>833 260</b>	<b>183 109</b>	<b>27 493</b>
731	Advertising .....	180	189 346	79 401	20 607	1 729
7311	Advertising agencies .....	141	116 168	45 784	10 407	938
7312	Outdoor advertising services .....	4	2 248	1 078	197	20
7313	Radio, television, publishers' advertising representatives .....	17	17 937	6 828	1 634	176
7319	Advertising, n.e.c. .....	18	50 993	25 711	8 369	595
732	Consumer credit reporting agencies, mercantile reporting agencies, and adjustment and collection agencies .....	22	15 381	5 866	1 301	146
7322	Adjustment and collection services .....	15	11 933	4 924	1 128	106
7323	Credit reporting services .....	7	3 448	942	173	40
733	Mailing, reproduction, commercial art and photography, and stenographic services .....	323	342 462	71 357	15 008	1 770
7331	Direct mail advertising services .....	61	229 487	33 108	6 377	775
7334	Photocopying and duplicating services .....	24	9 110	3 146	752	158
7335, 6	Commercial photography, art, and graphics .....	211	101 069	34 261	7 637	762
7335	Commercial photography .....	34	9 221	2 910	716	95
7336	Commercial art and graphic design .....	177	91 848	31 351	6 921	667
7338	Secretarial and court reporting services .....	27	2 796	842	242	75
734	Services to dwellings and other buildings .....	228	83 618	43 492	9 230	3 451
7342	Disinfecting and pest control services .....	24	8 069	3 574	565	129
7349	Building cleaning and maintenance services, n.e.c. .....	204	75 549	39 918	8 665	3 322
735	Miscellaneous equipment rental and leasing .....	91	81 021	21 124	4 303	581
7352	Medical equipment rental and leasing .....	5	3 423	1 055	210	36
7353	Heavy construction equipment rental and leasing .....	14	9 743	3 884	837	80
7359	Equipment rental and leasing, n.e.c. .....	72	67 855	16 185	3 256	465
736	Personnel supply services .....	264	251 855	168 212	31 115	7 628
7361	Employment agencies .....	165	78 877	39 318	8 337	973
7363	Help supply services .....	99	172 978	128 894	22 778	6 655
7363 pt.	Temporary help supply .....	93	(D)	(D)	(D)	II
7363 pt.	Help supply, except temporary .....	6	(D)	(D)	(D)	FF
737	Computer programming, data processing, and other computer related services .....	472	600 691	214 642	49 767	4 225
7371, 2, 3	Computer programming, prepackaged software, and integrated systems .....	292	352 534	142 356	32 524	2 735
7371	Computer programming services .....	196	140 862	64 617	13 435	1 185
7372	Prepackaged software .....	66	134 775	56 024	13 527	1 044
7373	Computer integrated systems .....	30	76 897	21 715	5 562	506
7374, 5, 6	Data processing services .....	58	(D)	(D)	(D)	FF
7374, 5	Computer processing, information retrieval .....	56	(D)	(D)	(D)	FF
7376	Computer facilities management services .....	2	(D)	(D)	(D)	AA
7377, 8, 9	Computer rental and leasing, maintenance, and related services, n.e.c. .....	122	(D)	(D)	(D)	FF
7377	Computer rental and leasing .....	20	100 708	8 625	2 864	115
7378	Computer maintenance and repair .....	24	27 159	6 766	1 646	145
7379	Computer related services, n.e.c. .....	78	(D)	(D)	(D)	FF

**Table 6. Summary Statistics for Firms Subject to Federal Income Tax for Counties With 350 Establishments or More: 1992 — Con.**

[Includes only establishments with payroll. For meaning of abbreviations and symbols, see introductory text. For explanation of terms and comparability of 1987 and 1992 censuses, see appendix A. For information on geographic areas followed by ▲, see appendix F]

SIC code	Geographic area and kind of business or operation	Establishments (number)	Receipts (\$1,000)	Annual payroll (\$1,000)	First-quarter payroll (\$1,000)	Paid employees for pay period including March 12 (number)
<b>FAIRFIELD COUNTY — Con.</b>						
<b>73</b>	<b>Business services—Con.</b>					
738	Miscellaneous business services .....	481	945 157	229 166	51 778	7 963
7381, 2	Detective agencies and protective services .....	56	85 945	44 376	10 460	2 470
7381	Detective, guard, and armored car services .....	32	42 065	29 253	6 210	2 016
7382	Security systems services .....	24	43 880	15 123	4 250	454
7383	News syndicates .....	5	(D)	(D)	(D)	BB
7384	Photofinishing laboratories* .....	52	20 429	6 078	1 415	263
7389	Business services, n.e.c. .....	368	(D)	(D)	(D)	II
7389 pt.	Sign painting shops .....	11	(D)	(D)	(D)	AA
7389 pt.	Interior designing .....	46	22 293	5 847	1 384	160
7389 pt.	Telephone answering services .....	25	6 396	3 403	722	199
7389 pt.	Other business services .....	286	800 402	166 795	37 179	4 798
<b>75</b>	<b>Automotive repair, services, and parking .....</b>	<b>528</b>	<b>234 249</b>	<b>57 867</b>	<b>13 803</b>	<b>2 419</b>
751	Automotive rental and leasing, without drivers .....	43	44 768	5 582	1 269	253
7513	Truck rental and leasing, without drivers .....	7	(D)	(D)	(D)	BB
7514, 5	Passenger car rental and leasing .....	36	(D)	(D)	(D)	CC
7514	Passenger car rental .....	30	26 128	3 856	900	204
7515	Passenger car leasing .....	6	(D)	(D)	(D)	AA
7519	Utility trailer and recreational vehicle rental .....	—	—	—	—	—
752	Automobile parking .....	23	9 386	2 826	576	136
753	Automotive repair shops .....	390	159 772	43 260	10 476	1 615
7532	Top, body, and upholstery repair shops and paint shops .....	119	60 297	18 072	4 450	588
7532 pt.	Top and body repair shops .....	114	58 920	17 527	4 339	566
7532 pt.	Paint shops .....	5	1 377	545	111	22
7538	General automotive repair shops .....	199	72 275	18 127	4 279	735
7538 pt.	General automotive repair shops, except diesel .....	182	66 212	16 843	3 951	676
7538 pt.	Diesel repair shops .....	17	6 063	1 284	328	59
7533, 4, 6, 7, 9	Other automotive repair shops .....	72	27 200	7 061	1 747	292
7533	Automotive exhaust system repair shops .....	12	6 925	1 975	430	70
7534	Tire retreading and repair shops .....	2	(D)	(D)	(D)	BB
7536	Automotive glass replacement shops .....	18	6 262	1 249	349	55
7537	Automotive transmission repair shops .....	20	6 990	2 037	488	84
7539	Automotive repair shops, n.e.c. .....	20	(D)	(D)	(D)	BB
7539 pt.	Radiator repair .....	6	(D)	(D)	(D)	AA
7539 pt.	Brake, front end, and wheel alignment .....	9	3 534	1 083	310	44
7539 pt.	Automotive electrical and fuel system services .....	3	(D)	(D)	(D)	AA
7539 pt.	Other automotive repair shops, n.e.c. .....	2	(D)	(D)	(D)	AA
754	Automotive services, except repair .....	72	20 323	6 199	1 482	415
7542	Carwashes .....	42	7 525	2 647	667	211
7549	Automotive services, except repair and carwashes .....	30	12 798	3 552	815	204
<b>76</b>	<b>Miscellaneous repair services .....</b>	<b>243</b>	<b>90 948</b>	<b>30 035</b>	<b>6 600</b>	<b>1 061</b>
762	Electrical repair shops .....	75	37 581	12 914	2 813	457
7622	Radio and television repair shops .....	21	8 558	2 984	740	117
7623, 9	Other electrical and electronic repair shops .....	54	29 023	9 930	2 073	340
7623	Refrigeration and air-conditioning service and repair shops .....	10	7 851	2 392	439	48
7629	Electrical and electronic repair shops, n.e.c. .....	44	21 172	7 538	1 634	292
763	Watch, clock, and jewelry repair .....	4	(D)	(D)	(D)	AA
764	Reupholstery and furniture repair .....	29	4 586	1 029	227	53
769	Miscellaneous repair and related services .....	135	(D)	(D)	(D)	FF
7692	Welding repair .....	22	4 622	1 549	358	54
7694	Armature rewinding shops .....	2	(D)	(D)	(D)	AA
7699	Repair shops and related services, n.e.c. .....	111	(D)	(D)	(D)	EE
<b>78, 79, 84</b>	<b>Amusement and recreation services, including motion pictures and museums .....</b>	<b>518</b>	<b>348 789</b>	<b>98 747</b>	<b>20 209</b>	<b>4 068</b>
781, 2	Motion picture production, distribution, and services .....	92	65 020	19 835	4 469	371
783	Motion picture theaters .....	23	13 661	1 820	532	292
7832	Motion picture theaters, except drive-in .....	23	13 661	1 820	532	292
7833	Drive-in motion picture theaters .....	—	—	—	—	—
784	Video tape rental .....	78	21 307	3 955	1 011	423
792	Theatrical producers (except motion picture), bands, orchestras, and entertainers .....	64	49 332	20 167	2 681	248
7922	Theatrical producers (except motion picture) and miscellaneous theatrical services .....	30	26 794	11 891	1 165	82
7929	Bands, orchestras, actors, and other entertainers and entertainment groups .....	34	22 538	8 276	1 516	166
793	Bowling centers .....	11	9 197	2 307	595	240
79 ex. 792, 3, 84	Commercial sports and other amusement and recreation services, including museums .....	250	190 272	50 663	10 921	2 494
794	Commercial sports .....	19	93 676	20 764	3 790	355
7941	Professional sports clubs, managers, promoters .....	14	(D)	(D)	(D)	EE
7948	Racing, including track operation .....	5	(D)	(D)	(D)	AA
79 ex. 792, 3, 4, 84	Other amusement and recreation services, including museums .....	231	96 596	29 899	7 131	2 139
791	Dance studios, schools, and halls .....	24	3 196	1 171	217	96
7991	Physical fitness facilities .....	64	26 276	10 539	2 614	972
7992	Public golf courses .....	3	(D)	(D)	(D)	AA
7993	Coin-operated amusement devices .....	10	3 589	949	257	56
7996	Amusement parks .....	—	—	—	—	—
7997	Membership sports and recreation clubs .....	42	22 469	5 962	1 299	409
7999, 84	Amusement and recreation services, including museums, n.e.c. .....	88	(D)	(D)	(D)	FF
7999 pt.	Concession operators of amusement devices and rides .....	2	(D)	(D)	(D)	AA
7999 pt.	Carnivals, circuses, and fairs .....	2	(D)	(D)	(D)	AA
7999 pt., 84	Other recreation and amusements, including museums .....	84	(D)	(D)	(D)	FF

**Table 6. Summary Statistics for Firms Subject to Federal Income Tax for Counties With 350 Establishments or More: 1992 — Con.**

[Includes only establishments with payroll. For meaning of abbreviations and symbols, see introductory text. For explanation of terms and comparability of 1987 and 1992 censuses, see appendix A. For information on geographic areas followed by ▲, see appendix F]

SIC code	Geographic area and kind of business or operation	Establishments (number)	Receipts (\$1,000)	Annual payroll (\$1,000)	First-quarter payroll (\$1,000)	Paid employees for pay period including March 12 (number)
<b>FAIRFIELD COUNTY — Con.</b>						
<b>80</b>	<b>Health services -----</b>	<b>1 871</b>	<b>1 375 407</b>	<b>643 092</b>	<b>137 082</b>	<b>17 030</b>
801	Offices and clinics of doctors of medicine -----	899	724 350	373 453	73 062	6 049
8011 pt.	Offices of doctors of medicine -----	889	707 950	368 122	71 913	5 850
8011 pt.	General medical clinics -----	10	16 400	5 331	1 149	199
802	Offices and clinics of dentists -----	518	193 342	71 289	16 030	2 530
803	Offices and clinics of doctors of osteopathy -----	5	1 106	583	116	7
804	Offices and clinics of other health practitioners -----	281	87 295	29 392	6 590	1 148
8041	Offices and clinics of chiropractors -----	102	30 070	8 748	1 980	351
8042	Offices and clinics of optometrists -----	57	19 836	5 319	1 239	235
8043	Offices and clinics of podiatrists -----	39	11 355	3 251	747	136
8049	Offices and clinics of health practitioners, n.e.c. -----	83	26 034	12 074	2 624	426
805	Nursing and personal care facilities -----	29	194 688	100 138	24 386	4 338
8051	Skilled nursing care facilities -----	23	167 986	88 289	21 612	3 793
8052	Intermediate care facilities -----	4	(D)	(D)	(D)	EE
8059	Nursing and personal care facilities, n.e.c. -----	2	(D)	(D)	(D)	EE
806	Hospitals -----	—	—	—	—	—
8062	General medical and surgical hospitals -----	—	—	—	—	—
8063, 9	Specialty hospitals -----	—	—	—	—	—
807, 8, 9	Other health services -----	139	174 626	68 237	16 898	2 958
807	Medical and dental laboratories -----	70	94 174	35 143	8 847	947
8071	Medical laboratories -----	45	85 989	31 728	8 078	835
8072	Dental laboratories -----	25	8 185	3 415	769	112
808	Home health care services -----	33	44 734	20 886	4 891	1 568
809	Miscellaneous health and allied services, n.e.c. -----	36	35 718	12 208	3 160	443
8092	Kidney dialysis centers -----	3	(D)	(D)	(D)	BB
8093	Specialty outpatient facilities, n.e.c. -----	23	20 438	7 376	1 845	293
8099	Health and allied services, n.e.c. -----	10	(D)	(D)	(D)	BB
<b>81</b>	<b>Legal services -----</b>	<b>725</b>	<b>456 280</b>	<b>164 493</b>	<b>34 383</b>	<b>4 024</b>
<b>823, 4, 9</b>	<b>Selected educational services -----</b>	<b>105</b>	<b>96 698</b>	<b>23 971</b>	<b>6 286</b>	<b>957</b>
823	Libraries -----	—	—	—	—	—
824	Vocational schools -----	34	34 066	12 877	3 327	540
829	Schools and educational services, n.e.c. -----	71	62 632	11 094	2 959	417
<b>83</b>	<b>Social services -----</b>	<b>179</b>	<b>38 064</b>	<b>16 921</b>	<b>4 038</b>	<b>1 381</b>
835	Child day care services -----	140	21 479	10 840	2 609	981
832, 3, 6, 9	Other social services -----	39	16 585	6 081	1 429	400
<b>87 ex. 8733</b>	<b>Engineering, accounting, research, management, and related services (except noncommercial research organizations) -----</b>	<b>1 631</b>	<b>1 780 931</b>	<b>667 551</b>	<b>149 678</b>	<b>12 262</b>
871	Engineering, architectural, and surveying services -----	342	390 621	141 340	32 802	3 052
8711	Engineering services -----	210	335 805	118 072	27 508	2 441
8712	Architectural services -----	106	46 182	18 808	4 195	477
8713	Surveying services -----	26	8 634	4 460	1 099	134
872	Accounting, auditing, and bookkeeping services -----	333	253 120	95 408	22 572	2 521
873 ex. 8733	Research, development, and testing services (except noncommercial research organizations) -----	136	279 430	89 446	20 613	1 940
8731	Commercial physical and biological research -----	22	35 555	15 315	3 372	276
8732	Commercial economic, sociological, and educational research -----	97	220 318	63 437	14 605	1 305
8734	Testing laboratories -----	17	23 557	10 694	2 636	359
874	Management and public relations services -----	820	857 760	341 357	73 691	4 749
8741	Management services -----	131	118 637	51 210	11 659	779
8742	Management consulting services -----	535	667 107	260 566	55 278	3 414
8743	Public relations services -----	45	26 226	11 090	2 594	162
8744	Facilities support management services -----	—	—	—	—	—
8748	Business consulting services, n.e.c. -----	109	45 790	18 491	4 160	394
<b>89</b>	<b>Services, n.e.c. -----</b>	<b>112</b>	<b>61 365</b>	<b>23 244</b>	<b>4 535</b>	<b>413</b>
<b>HARTFORD COUNTY</b>						
	<b>Total -----</b>	<b>7 001</b>	<b>5 483 764</b>	<b>2 236 578</b>	<b>506 940</b>	<b>80 237</b>
<b>70 ex. 704</b>	<b>Hotels, rooming houses, camps, and other lodging places (except membership lodging) -----</b>	<b>82</b>	<b>105 610</b>	<b>36 099</b>	<b>8 529</b>	<b>2 577</b>
7011	Hotels and motels -----	73	105 020	35 875	8 481	2 560
7011 pt.	Hotels -----	29	83 449	30 458	7 190	1 993
7011 pt.	Hotels, 25 guestrooms or more -----	29	83 449	30 458	7 190	1 993
7011 pt.	Hotels, less than 25 guestrooms -----	—	—	—	—	—
7011 pt.	Motels, motor hotels, and tourist courts -----	44	21 571	5 417	1 291	567
7011 pt.	Motels, tourist courts -----	35	16 510	4 072	949	404
7011 pt.	Motor hotels -----	9	5 061	1 345	342	163
702, 3	Other lodging places -----	9	590	224	48	17
702	Rooming and boarding houses -----	7	(D)	(D)	(D)	AA
703	Camps and recreational vehicle parks -----	2	(D)	(D)	(D)	AA

**Table 6. Summary Statistics for Firms Subject to Federal Income Tax for Counties With 350 Establishments or More: 1992 — Con.**

[Includes only establishments with payroll. For meaning of abbreviations and symbols, see introductory text. For explanation of terms and comparability of 1987 and 1992 censuses, see appendix A. For information on geographic areas followed by ▲, see appendix F]

SIC code	Geographic area and kind of business or operation	Establishments (number)	Receipts (\$1,000)	Annual payroll (\$1,000)	First-quarter payroll (\$1,000)	Paid employees for pay period including March 12 (number)
<b>HARTFORD COUNTY — Con.</b>						
<b>72</b>	<b>Personal services</b> .....	<b>903</b>	<b>206 355</b>	<b>72 028</b>	<b>17 216</b>	<b>5 432</b>
721	Laundry, cleaning, and garment services .....	188	79 528	25 492	5 951	1 575
7211	Power laundries, family and commercial* .....	7	5 375	2 510	552	163
7213	Linen supply* .....	7	14 557	6 227	1 494	313
7215	Coin-operated laundries and drycleaning .....	37	21 185	2 877	662	182
7216	Drycleaning plants, except rug cleaning* .....	80	21 622	8 458	2 015	586
7217	Carpet and upholstery cleaning .....	17	3 298	1 121	195	84
7218	Industrial launderers* .....	4	7 573	2 596	647	117
7212, 9	Other laundry, cleaning, and garment services* .....	36	5 918	1 703	386	130
7212	Garment pressing, and agents for laundries and drycleaners .....	19	3 600	763	202	72
7219	Laundry and garment services, n.e.c.* .....	17	2 318	940	184	58
722	Photographic studios, portrait .....	38	8 016	2 098	491	180
723, 4	Beauty and barber shops .....	538	61 946	27 103	6 394	2 115
723	Beauty shops .....	488	58 189	25 526	6 013	1 993
724	Barber shops .....	50	3 757	1 577	381	122
725	Shoe repair shops and shoeshine parlors .....	10	478	66	21	10
726	Funeral service and crematories .....	56	30 843	8 106	1 840	304
729	Miscellaneous personal services .....	73	25 544	9 163	2 519	1 248
7291	Tax return preparation services .....	15	3 907	1 919	836	604
7299	Miscellaneous personal services, n.e.c. ....	58	21 637	7 244	1 683	644
<b>73</b>	<b>Business services</b> .....	<b>1 202</b>	<b>1 262 278</b>	<b>525 494</b>	<b>119 043</b>	<b>21 502</b>
731	Advertising .....	76	51 573	20 364	4 551	496
7311	Advertising agencies .....	63	42 124	18 819	4 310	461
7312	Outdoor advertising services .....	6	5 463	883	170	21
7313	Radio, television, publishers' advertising representatives .....	1	(D)	(D)	(D)	AA
7319	Advertising, n.e.c. ....	6	(D)	(D)	(D)	AA
732	Consumer credit reporting agencies, mercantile reporting agencies, and adjustment and collection agencies .....	23	13 453	5 672	1 195	225
7322	Adjustment and collection services .....	15	7 369	4 133	837	169
7323	Credit reporting services .....	8	6 084	1 539	358	56
733	Mailing, reproduction, commercial art and photography, and stenographic services .....	112	126 736	39 463	8 692	1 338
7331	Direct mail advertising services .....	16	88 072	26 563	5 569	859
7334	Photocopying and duplicating services .....	15	6 688	2 167	505	96
7335, 6	Commercial photography, art, and graphics .....	60	25 599	9 755	2 364	281
7335	Commercial photography .....	12	3 649	826	198	28
7336	Commercial art and graphic design .....	48	21 950	8 929	2 166	253
7338	Secretarial and court reporting services .....	21	6 377	978	254	102
734	Services to dwellings and other buildings .....	230	93 418	53 524	11 981	4 489
7342	Disinfecting and pest control services .....	33	7 487	3 210	627	125
7349	Building cleaning and maintenance services, n.e.c. ....	197	85 931	50 314	11 354	4 364
735	Miscellaneous equipment rental and leasing .....	66	71 691	20 064	4 682	836
7352	Medical equipment rental and leasing .....	8	17 662	4 757	1 170	219
7353	Heavy construction equipment rental and leasing .....	6	6 547	1 647	314	43
7359	Equipment rental and leasing, n.e.c. ....	52	47 482	13 660	3 198	574
736	Personnel supply services .....	140	154 297	117 136	25 064	5 011
7361	Employment agencies .....	65	19 302	9 446	1 968	334
7363	Help supply services .....	75	134 995	107 690	23 096	4 677
7363 pt.	Temporary help supply .....	70	(D)	(D)	(D)	HH
7363 pt.	Help supply, except temporary .....	5	(D)	(D)	(D)	FF
737	Computer programming, data processing, and other computer related services .....	289	534 122	185 105	42 808	4 726
7371, 2, 3	Computer programming, prepackaged software, and integrated systems .....	179	303 326	119 745	26 515	2 560
7371	Computer programming services .....	122	138 993	75 464	16 272	1 477
7372	Prepackaged software .....	34	103 021	23 574	5 435	500
7373	Computer integrated systems .....	23	61 312	20 707	4 808	583
7374, 5, 6	Data processing services .....	42	151 396	39 525	9 467	1 517
7374, 5	Computer processing, information retrieval .....	38	(D)	(D)	(D)	GG
7376	Computer facilities management services .....	4	(D)	(D)	(D)	AA
7377, 8, 9	Computer rental and leasing, maintenance, and related services, n.e.c. ....	68	79 400	25 835	6 826	649
7377	Computer rental and leasing .....	5	(D)	(D)	(D)	AA
7378	Computer maintenance and repair .....	24	47 093	13 476	3 822	368
7379	Computer related services, n.e.c. ....	39	(D)	(D)	(D)	EE
738	Miscellaneous business services .....	266	216 988	84 166	20 070	4 381
7381, 2	Detective agencies and protective services .....	48	70 147	37 816	9 258	2 453
7381	Detective, guard, and armored car services .....	35	44 639	29 596	7 182	2 005
7382	Security systems services .....	13	25 508	8 220	2 076	448
7383	News syndicates .....	3	(D)	(D)	(D)	BB
7384	Photofinishing laboratories* .....	37	40 215	10 357	2 290	483
7389	Business services, n.e.c. ....	178	(D)	(D)	(D)	GG
7389 pt.	Sign painting shops .....	8	1 932	648	198	39
7389 pt.	Interior designing .....	15	10 744	3 810	939	92
7389 pt.	Telephone answering services .....	13	3 439	1 843	431	159
7389 pt.	Other business services .....	142	(D)	(D)	(D)	GG

**Table 6. Summary Statistics for Firms Subject to Federal Income Tax for Counties With 350 Establishments or More: 1992 — Con.**

[Includes only establishments with payroll. For meaning of abbreviations and symbols, see introductory text. For explanation of terms and comparability of 1987 and 1992 censuses, see appendix A. For information on geographic areas followed by ▲, see appendix F]

SIC code	Geographic area and kind of business or operation	Establishments (number)	Receipts (\$1,000)	Annual payroll (\$1,000)	First-quarter payroll (\$1,000)	Paid employees for pay period including March 12 (number)
<b>HARTFORD COUNTY — Con.</b>						
<b>75</b>	<b>Automotive repair, services, and parking</b> .....	<b>631</b>	<b>380 820</b>	<b>78 819</b>	<b>18 980</b>	<b>3 777</b>
751	Automotive rental and leasing, without drivers .....	45	147 898	19 684	4 713	889
7513	Truck rental and leasing, without drivers .....	14	(D)	(D)	(D)	EE
7514, 5	Passenger car rental and leasing .....	29	83 439	11 234	2 661	590
7514	Passenger car rental .....	25	(D)	(D)	(D)	FF
7515	Passenger car leasing .....	4	(D)	(D)	(D)	BB
7519	Utility trailer and recreational vehicle rental .....	2	(D)	(D)	(D)	AA
752	Automobile parking .....	51	34 081	5 023	1 176	403
753	Automotive repair shops .....	454	169 733	46 294	11 144	1 947
7532	Top, body, and upholstery repair shops and paint shops .....	146	54 361	15 776	3 945	667
7532 pt.	Top and body repair shops .....	140	52 879	15 182	3 803	643
7532 pt.	Paint shops .....	6	1 482	594	142	24
7538	General automotive repair shops .....	214	77 521	20 266	4 800	870
7538 pt.	General automotive repair shops, except diesel .....	197	68 471	17 698	4 181	783
7538 pt.	Diesel repair shops .....	17	9 050	2 568	619	87
7533, 4, 6, 7, 9	Other automotive repair shops .....	94	37 851	10 252	2 399	410
7533	Automotive exhaust system repair shops .....	27	13 298	3 184	682	133
7534	Tire retreading and repair shops .....	2	(D)	(D)	(D)	AA
7536	Automotive glass replacement shops .....	22	11 056	2 505	626	99
7537	Automotive transmission repair shops .....	21	6 137	2 139	520	82
7539	Automotive repair shops, n.e.c. .....	22	(D)	(D)	(D)	BB
7539 pt.	Radiator repair .....	9	1 970	393	92	23
7539 pt.	Brake, front end, and wheel alignment .....	6	3 542	1 494	370	50
7539 pt.	Automotive electrical and fuel system services .....	7	(D)	(D)	(D)	BB
7539 pt.	Other automotive repair shops, n.e.c. .....	—	—	—	—	—
754	Automotive services, except repair .....	81	29 108	7 818	1 947	538
7542	Carwashes .....	44	14 642	3 197	841	234
7549	Automotive services, except repair and carwashes .....	37	14 466	4 621	1 106	304
<b>76</b>	<b>Miscellaneous repair services</b> .....	<b>249</b>	<b>110 849</b>	<b>41 549</b>	<b>10 135</b>	<b>1 471</b>
762	Electrical repair shops .....	77	37 709	13 670	3 397	552
7622	Radio and television repair shops .....	22	7 735	3 421	851	135
7623, 9	Other electrical and electronic repair shops .....	55	29 974	10 249	2 546	417
7623	Refrigeration and air-conditioning service and repair shops .....	12	9 405	2 522	615	69
7629	Electrical and electronic repair shops, n.e.c. .....	43	20 569	7 727	1 931	348
763	Watch, clock, and jewelry repair .....	5	806	396	101	17
764	Reupholstery and furniture repair .....	20	4 235	1 665	333	96
769	Miscellaneous repair and related services .....	147	68 099	25 818	6 304	806
7692	Welding repair .....	24	9 958	4 034	1 301	127
7694	Armature rewinding shops .....	11	11 031	6 064	1 283	112
7699	Repair shops and related services, n.e.c. .....	112	47 110	15 720	3 720	567
<b>78, 79, 84</b>	<b>Amusement and recreation services, including motion pictures and museums</b> .....	<b>329</b>	<b>153 371</b>	<b>47 050</b>	<b>11 868</b>	<b>3 508</b>
781, 2	Motion picture production, distribution, and services .....	22	12 694	2 635	549	77
783	Motion picture theaters .....	17	20 297	2 506	471	312
7832	Motion picture theaters, except drive-in .....	16	(D)	(D)	(D)	EE
7833	Drive-in motion picture theaters .....	1	(D)	(D)	(D)	BB
784	Video tape rental .....	73	18 677	3 621	922	563
792	Theatrical producers (except motion picture), bands, orchestras, and entertainers .....	20	6 816	1 418	256	49
7922	Theatrical producers (except motion picture) and miscellaneous theatrical services .....	8	1 196	239	46	20
7929	Bands, orchestras, actors, and other entertainers and entertainment groups .....	12	5 620	1 179	210	29
793	Bowling centers .....	15	10 785	3 530	792	305
79 ex. 792, 3, 84	Commercial sports and other amusement and recreation services, including museums .....	182	84 102	33 340	8 878	2 202
794	Commercial sports .....	8	(D)	(D)	(D)	CC
7941	Professional sports clubs, managers, promoters .....	6	(D)	(D)	(D)	CC
7948	Racing, including track operation .....	2	(D)	(D)	(D)	AA
79 ex. 792, 3, 4, 84	Other amusement and recreation services, including museums .....	174	(D)	(D)	(D)	GG
791	Dance studios, schools, and halls .....	22	(D)	(D)	(D)	CC
7991	Physical fitness facilities .....	39	13 828	3 843	948	372
7992	Public golf courses .....	10	8 125	2 368	378	107
7993	Coin-operated amusement devices .....	8	4 238	842	200	79
7996	Amusement parks .....	1	(D)	(D)	(D)	AA
7997	Membership sports and recreation clubs .....	34	17 222	5 651	1 247	559
7999, 84	Amusement and recreation services, including museums, n.e.c. .....	60	(D)	(D)	(D)	FF
7999 pt.	Concession operators of amusement devices and rides .....	2	(D)	(D)	(D)	AA
7999 pt.	Carnivals, circuses, and fairs .....	—	—	—	—	—
7999 pt., 84	Other recreation and amusements, including museums .....	58	(D)	(D)	(D)	FF

**Table 6. Summary Statistics for Firms Subject to Federal Income Tax for Counties With 350 Establishments or More: 1992 — Con.**

[Includes only establishments with payroll. For meaning of abbreviations and symbols, see introductory text. For explanation of terms and comparability of 1987 and 1992 censuses, see appendix A. For information on geographic areas followed by ▲, see appendix F]

SIC code	Geographic area and kind of business or operation	Establishments (number)	Receipts (\$1,000)	Annual payroll (\$1,000)	First-quarter payroll (\$1,000)	Paid employees for pay period including March 12 (number)
<b>HARTFORD COUNTY — Con.</b>						
<b>80</b>	<b>Health services</b> .....	<b>1 848</b>	<b>1 470 573</b>	<b>715 675</b>	<b>158 089</b>	<b>22 443</b>
801	Offices and clinics of doctors of medicine .....	842	658 420	346 732	68 793	5 899
8011 pt.	Offices of doctors of medicine .....	822	622 984	332 056	65 111	5 495
8011 pt.	General medical clinics .....	20	35 436	14 676	3 682	404
802	Offices and clinics of dentists .....	485	195 244	81 404	18 050	2 765
803	Offices and clinics of doctors of osteopathy .....	3	676	169	41	9
804	Offices and clinics of other health practitioners .....	279	92 764	32 729	7 468	1 179
8041	Offices and clinics of chiropractors .....	80	24 709	5 792	1 379	262
8042	Offices and clinics of optometrists .....	65	20 132	4 044	960	233
8043	Offices and clinics of podiatrists .....	47	13 501	6 160	1 221	172
8049	Offices and clinics of health practitioners, n.e.c. ....	87	34 422	16 733	3 908	512
805	Nursing and personal care facilities .....	75	327 430	174 102	44 272	8 861
8051	Skilled nursing care facilities .....	62	307 555	163 967	41 751	8 308
8052	Intermediate care facilities .....	5	(D)	(D)	(D)	EE
8059	Nursing and personal care facilities, n.e.c. ....	8	(D)	(D)	(D)	EE
806	Hospitals .....	—	—	—	—	—
8062	General medical and surgical hospitals .....	—	—	—	—	—
8063, 9	Specialty hospitals .....	—	—	—	—	—
807, 8, 9	Other health services .....	164	196 039	80 539	19 465	3 730
807	Medical and dental laboratories .....	96	98 281	34 059	8 093	1 197
8071	Medical laboratories .....	67	90 264	30 256	7 263	1 029
8072	Dental laboratories .....	29	8 017	3 803	830	168
808	Home health care services .....	23	40 920	22 781	5 474	1 639
809	Miscellaneous health and allied services, n.e.c. ....	45	56 838	23 699	5 898	894
8092	Kidney dialysis centers .....	2	(D)	(D)	(D)	BB
8093	Specialty outpatient facilities, n.e.c. ....	30	18 519	8 984	2 268	360
8099	Health and allied services, n.e.c. ....	13	(D)	(D)	(D)	EE
<b>81</b>	<b>Legal services</b> .....	<b>655</b>	<b>562 896</b>	<b>223 260</b>	<b>48 311</b>	<b>5 376</b>
<b>823, 4, 9</b>	<b>Selected educational services</b> .....	<b>58</b>	<b>31 299</b>	<b>11 726</b>	<b>2 848</b>	<b>659</b>
823	Libraries .....	1	(D)	(D)	(D)	AA
824	Vocational schools .....	22	15 971	7 532	1 782	450
829	Schools and educational services, n.e.c. ....	35	(D)	(D)	(D)	CC
<b>83</b>	<b>Social services</b> .....	<b>176</b>	<b>38 483</b>	<b>18 982</b>	<b>4 864</b>	<b>1 795</b>
835	Child day care services .....	122	22 559	11 471	2 829	1 210
832, 3, 6, 9	Other social services .....	54	15 924	7 511	2 035	585
<b>87 ex. 8733</b>	<b>Engineering, accounting, research, management, and related services (except noncommercial research organizations)</b> .....	<b>821</b>	<b>1 131 239</b>	<b>452 517</b>	<b>104 097</b>	<b>11 374</b>
871	Engineering, architectural, and surveying services .....	260	571 297	233 707	52 699	4 732
8711	Engineering services .....	166	497 013	207 659	46 424	4 085
8712	Architectural services .....	63	69 061	23 758	5 827	547
8713	Surveying services .....	31	5 223	2 290	448	100
872	Accounting, auditing, and bookkeeping services .....	281	257 245	108 592	25 908	3 689
873 ex. 8733	Research, development, and testing services (except noncommercial research organizations) .....	46	79 497	27 858	6 664	897
8731	Commercial physical and biological research .....	10	38 651	13 315	3 236	298
8732	Commercial economic, sociological, and educational research .....	18	13 820	5 689	1 177	306
8734	Testing laboratories .....	18	27 026	8 854	2 251	293
874	Management and public relations services .....	234	223 200	82 360	18 826	2 056
8741	Management services .....	68	70 340	26 528	5 617	584
8742	Management consulting services .....	107	109 996	46 725	11 457	1 230
8743	Public relations services .....	21	35 357	5 766	1 069	163
8744	Facilities support management services .....	—	—	—	—	—
8748	Business consulting services, n.e.c. ....	38	7 507	3 341	683	79
<b>89</b>	<b>Services, n.e.c.</b> .....	<b>47</b>	<b>29 991</b>	<b>13 379</b>	<b>2 960</b>	<b>323</b>
<b>LITCHFIELD COUNTY</b>						
	<b>Total</b> .....	<b>1 283</b>	<b>494 312</b>	<b>179 694</b>	<b>37 665</b>	<b>8 008</b>
<b>70 ex. 704</b>	<b>Hotels, rooming houses, camps, and other lodging places (except membership lodging)</b> .....	<b>30</b>	<b>19 090</b>	<b>5 572</b>	<b>820</b>	<b>346</b>
7011	Hotels and motels .....	16	11 120	4 092	653	264
7011 pt.	Hotels .....	10	9 376	3 741	611	213
7011 pt.	Motels, motor hotels, and tourist courts .....	6	1 744	351	42	51
702, 3	Other lodging places .....	14	7 970	1 480	167	82

**Table 6. Summary Statistics for Firms Subject to Federal Income Tax for Counties With 350 Establishments or More: 1992 — Con.**

[Includes only establishments with payroll. For meaning of abbreviations and symbols, see introductory text. For explanation of terms and comparability of 1987 and 1992 censuses, see appendix A. For information on geographic areas followed by ▲, see appendix F.]

SIC code	Geographic area and kind of business or operation	Establishments (number)	Receipts (\$1,000)	Annual payroll (\$1,000)	First-quarter payroll (\$1,000)	Paid employees for pay period including March 12 (number)
<b>LITCHFIELD COUNTY — Con.</b>						
<b>72</b>	<b>Personal services</b> .....	<b>149</b>	<b>23 452</b>	<b>7 456</b>	<b>1 645</b>	<b>635</b>
721	Laundry, cleaning, and garment services .....	33	7 182	2 415	502	186
7211	Power laundries, family and commercial* .....	2	(D)	(D)	(D)	BB
7213	Linen supply* .....	2	(D)	(D)	(D)	AA
7215	Coin-operated laundries and drycleaning .....	12	1 176	298	61	37
7216	Drycleaning plants, except rug cleaning* .....	14	3 462	1 117	258	96
7217	Carpet and upholstery cleaning .....	3	528	213	40	14
7218	Industrial laundriers* .....	—	—	—	—	—
7212, 9	Other laundry, cleaning, and garment services* .....	—	—	—	—	—
722	Photographic studios, portrait .....	3	(D)	(D)	(D)	AA
723, 4	Beauty and barber shops .....	89	9 455	3 341	781	324
723	Beauty shops .....	85	8 904	3 266	762	316
724	Barber shops .....	4	551	75	19	8
725	Shoe repair shops and shoeshine parlors .....	1	(D)	(D)	(D)	AA
726	Funeral service and crematories .....	15	5 630	1 451	261	70
729	Miscellaneous personal services .....	8	(D)	(D)	(D)	BB
<b>73</b>	<b>Business services</b> .....	<b>209</b>	<b>80 868</b>	<b>29 707</b>	<b>5 583</b>	<b>1 362</b>
731	Advertising .....	9	17 786	6 912	877	63
732	Consumer credit reporting agencies, mercantile reporting agencies, and adjustment and collection agencies .....	4	424	125	18	5
733	Mailing, reproduction, commercial art and photography, and stenographic services .....	29	8 983	1 685	318	64
734	Services to dwellings and other buildings .....	51	7 034	3 059	582	356
735	Miscellaneous equipment rental and leasing .....	15	3 486	965	238	59
736	Personnel supply services .....	12	6 795	4 721	983	316
737	Computer programming, data processing, and other computer related services .....	32	16 411	5 683	1 115	172
7371, 2, 3	Computer programming, prepackaged software, and integrated systems .....	22	(D)	(D)	(D)	CC
7374, 5, 6	Data processing services .....	2	(D)	(D)	(D)	AA
7377, 8, 9	Computer rental and leasing, maintenance, and related services, n.e.c. ....	8	3 855	1 390	139	20
738	Miscellaneous business services .....	57	19 949	6 557	1 452	327
<b>75</b>	<b>Automotive repair, services, and parking</b> .....	<b>110</b>	<b>33 171</b>	<b>8 356</b>	<b>1 962</b>	<b>385</b>
751	Automotive rental and leasing, without drivers .....	7	1 531	407	94	14
752	Automobile parking .....	1	(D)	(D)	(D)	AA
753	Automotive repair shops .....	93	29 014	7 229	1 694	323
7532	Top, body, and upholstery repair shops and paint shops .....	27	9 455	2 826	672	110
7538	General automotive repair shops .....	51	14 780	3 114	729	154
7533, 4, 6, 7, 9	Other automotive repair shops .....	15	4 779	1 289	293	59
754	Automotive services, except repair .....	9	(D)	(D)	(D)	BB
<b>76</b>	<b>Miscellaneous repair services</b> .....	<b>56</b>	<b>14 100</b>	<b>4 114</b>	<b>870</b>	<b>169</b>
762	Electrical repair shops .....	12	2 753	735	160	30
7622	Radio and television repair shops .....	5	(D)	(D)	(D)	AA
7623, 9	Other electrical and electronic repair shops .....	7	(D)	(D)	(D)	BB
763	Watch, clock, and jewelry repair .....	—	—	—	—	—
764	Reupholstery and furniture repair .....	10	1 005	228	42	16
769	Miscellaneous repair and related services .....	34	10 342	3 151	668	123
<b>78, 79, 84</b>	<b>Amusement and recreation services, including motion pictures and museums</b> .....	<b>98</b>	<b>52 108</b>	<b>17 881</b>	<b>2 701</b>	<b>824</b>
781, 2	Motion picture production, distribution, and services .....	5	2 992	1 290	257	28
783	Motion picture theaters .....	5	(D)	(D)	(D)	BB
784	Video tape rental .....	27	4 369	959	236	144
792	Theatrical producers (except motion picture), bands, orchestras, and entertainers .....	10	12 785	6 553	327	15
793	Bowling centers .....	2	(D)	(D)	(D)	BB
79 ex. 792, 3, 84	Commercial sports and other amusement and recreation services, including museums .....	49	28 100	8 249	1 698	542
<b>80</b>	<b>Health services</b> .....	<b>303</b>	<b>166 030</b>	<b>70 017</b>	<b>15 368</b>	<b>2 856</b>
801	Offices and clinics of doctors of medicine .....	139	59 701	23 326	4 635	633
802	Offices and clinics of dentists .....	83	28 930	10 157	2 302	434
803	Offices and clinics of doctors of osteopathy .....	—	—	—	—	—
804	Offices and clinics of other health practitioners .....	46	15 404	4 834	1 029	209
805	Nursing and personal care facilities .....	17	52 512	27 448	6 353	1 404
806	Hospitals .....	1	(D)	(D)	(D)	BB
807, 8, 9	Other health services .....	17	(D)	(D)	(D)	CC
<b>81</b>	<b>Legal services</b> .....	<b>84</b>	<b>29 117</b>	<b>8 447</b>	<b>2 090</b>	<b>309</b>
<b>823, 4, 9</b>	<b>Selected educational services</b> .....	<b>12</b>	<b>2 482</b>	<b>733</b>	<b>121</b>	<b>52</b>
<b>83</b>	<b>Social services</b> .....	<b>59</b>	<b>9 582</b>	<b>4 033</b>	<b>999</b>	<b>409</b>
835	Child day care services .....	39	3 607	1 845	435	221
832, 3, 6, 9	Other social services .....	20	5 975	2 188	564	188

**Table 6. Summary Statistics for Firms Subject to Federal Income Tax for Counties With 350 Establishments or More: 1992 — Con.**

[Includes only establishments with payroll. For meaning of abbreviations and symbols, see introductory text. For explanation of terms and comparability of 1987 and 1992 censuses, see appendix A. For information on geographic areas followed by ▲, see appendix F]

SIC code	Geographic area and kind of business or operation	Establishments (number)	Receipts (\$1,000)	Annual payroll (\$1,000)	First-quarter payroll (\$1,000)	Paid employees for pay period including March 12 (number)
<b>LITCHFIELD COUNTY — Con.</b>						
<b>87 ex. 8733</b>	<b>Engineering, accounting, research, management, and related services (except noncommercial research organizations) -----</b>	<b>151</b>	<b>59 030</b>	<b>21 875</b>	<b>5 162</b>	<b>595</b>
871	Engineering, architectural, and surveying services -----	52	18 224	6 761	1 719	236
872	Accounting, auditing, and bookkeeping services -----	49	(D)	(D)	(D)	CC
873 ex. 8733	Research, development, and testing services (except noncommercial research organizations) -----	6	(D)	(D)	(D)	CC
874	Management and public relations services -----	44	15 476	7 008	1 433	111
<b>89</b>	<b>Services, n.e.c. -----</b>	<b>22</b>	<b>5 282</b>	<b>1 503</b>	<b>344</b>	<b>66</b>
<b>MIDDLESEX COUNTY</b>						
<b>Total -----</b>		<b>1 080</b>	<b>506 267</b>	<b>203 977</b>	<b>45 871</b>	<b>9 118</b>
<b>70 ex. 704</b>	<b>Hotels, rooming houses, camps, and other lodging places (except membership lodging) -----</b>	<b>22</b>	<b>21 810</b>	<b>7 406</b>	<b>1 627</b>	<b>516</b>
7011	Hotels and motels -----	16	20 519	7 025	1 576	506
7011 pt.	Hotels -----	6	16 675	5 941	1 401	439
7011 pt.	Motels, motor hotels, and tourist courts -----	10	3 844	1 084	175	67
702, 3	Other lodging places -----	6	1 291	381	51	10
<b>72</b>	<b>Personal services -----</b>	<b>153</b>	<b>22 784</b>	<b>8 037</b>	<b>1 906</b>	<b>618</b>
721	Laundry, cleaning, and garment services -----	37	7 155	2 590	589	191
7211	Power laundries, family and commercial* -----	1	(D)	(D)	(D)	AA
7213	Linen supply* -----	—	—	—	—	—
7215	Coin-operated laundries and drycleaning -----	8	1 031	297	69	38
7216	Drycleaning plants, except rug cleaning* -----	15	4 190	1 567	350	109
7217	Carpet and upholstery cleaning -----	8	1 177	484	119	20
7218	Industrial laundries* -----	—	—	—	—	—
7212, 9	Other laundry, cleaning, and garment services* -----	5	(D)	(D)	(D)	AA
722	Photographic studios, portrait -----	5	726	140	17	6
723, 4	Beauty and barber shops -----	87	8 495	3 441	806	289
723	Beauty shops -----	81	8 139	3 312	775	279
724	Barber shops -----	6	356	129	31	10
725	Shoe repair shops and shoeshine parlors -----	2	(D)	(D)	(D)	AA
726	Funeral service and crematories -----	13	4 903	1 443	363	52
729	Miscellaneous personal services -----	9	(D)	(D)	(D)	BB
<b>73</b>	<b>Business services -----</b>	<b>166</b>	<b>82 120</b>	<b>34 992</b>	<b>7 702</b>	<b>1 843</b>
731	Advertising -----	9	5 909	2 627	454	43
732	Consumer credit reporting agencies, mercantile reporting agencies, and adjustment and collection agencies -----	2	(D)	(D)	(D)	BB
733	Mailing, reproduction, commercial art and photography, and stenographic services -----	19	10 372	2 876	748	107
734	Services to dwellings and other buildings -----	37	4 750	2 169	443	260
735	Miscellaneous equipment rental and leasing -----	10	8 625	2 840	626	70
736	Personnel supply services -----	11	10 412	7 790	1 245	894
737	Computer programming, data processing, and other computer related services -----	35	22 777	9 606	2 369	202
7371, 2, 3	Computer programming, prepackaged software, and integrated systems -----	23	13 306	5 736	1 398	120
7374, 5, 6	Data processing services -----	2	(D)	(D)	(D)	AA
7377, 8, 9	Computer rental and leasing, maintenance, and related services, n.e.c. -----	10	(D)	(D)	(D)	BB
738	Miscellaneous business services -----	43	(D)	(D)	(D)	CC
<b>75</b>	<b>Automotive repair, services, and parking -----</b>	<b>97</b>	<b>31 348</b>	<b>7 178</b>	<b>1 620</b>	<b>319</b>
751	Automotive rental and leasing, without drivers -----	6	3 580	296	64	12
752	Automobile parking -----	—	—	—	—	—
753	Automotive repair shops -----	80	25 564	6 239	1 422	273
7532	Top, body, and upholstery repair shops and paint shops -----	26	9 266	2 497	589	96
7538	General automotive repair shops -----	43	13 190	2 959	634	135
7533, 4, 6, 7, 9	Other automotive repair shops -----	11	3 108	783	199	42
754	Automotive services, except repair -----	11	2 204	643	134	34
<b>76</b>	<b>Miscellaneous repair services -----</b>	<b>40</b>	<b>14 327</b>	<b>3 950</b>	<b>985</b>	<b>163</b>
762	Electrical repair shops -----	10	6 432	1 735	430	66
7622	Radio and television repair shops -----	1	(D)	(D)	(D)	AA
7623, 9	Other electrical and electronic repair shops -----	9	(D)	(D)	(D)	BB
763	Watch, clock, and jewelry repair -----	2	(D)	(D)	(D)	AA
764	Reupholstery and furniture repair -----	5	715	221	61	15
769	Miscellaneous repair and related services -----	23	(D)	(D)	(D)	BB
<b>78, 79, 84</b>	<b>Amusement and recreation services, including motion pictures and museums -----</b>	<b>74</b>	<b>25 419</b>	<b>6 020</b>	<b>1 331</b>	<b>672</b>
781, 2	Motion picture production, distribution, and services -----	5	(D)	(D)	(D)	AA
783	Motion picture theaters -----	2	(D)	(D)	(D)	BB
784	Video tape rental -----	14	2 684	408	98	78
792	Theatrical producers (except motion picture), bands, orchestras, and entertainers -----	5	(D)	(D)	(D)	AA
793	Bowling centers -----	2	(D)	(D)	(D)	BB
79 ex. 792, 3, 84	Commercial sports and other amusement and recreation services, including museums -----	46	(D)	(D)	(D)	FF

**Table 6. Summary Statistics for Firms Subject to Federal Income Tax for Counties With 350 Establishments or More: 1992 — Con.**

[Includes only establishments with payroll. For meaning of abbreviations and symbols, see introductory text. For explanation of terms and comparability of 1987 and 1992 censuses, see appendix A. For information on geographic areas followed by ▲, see appendix F]

SIC code	Geographic area and kind of business or operation	Establishments (number)	Receipts (\$1,000)	Annual payroll (\$1,000)	First-quarter payroll (\$1,000)	Paid employees for pay period including March 12 (number)
<b>MIDDLESEX COUNTY — Con.</b>						
<b>80</b>	<b>Health services</b> -----	<b>273</b>	<b>210 363</b>	<b>99 651</b>	<b>22 458</b>	<b>3 606</b>
801	Offices and clinics of doctors of medicine -----	105	68 462	34 980	7 017	675
802	Offices and clinics of dentists -----	81	28 051	10 502	2 513	390
803	Offices and clinics of doctors of osteopathy -----	1	(D)	(D)	(D)	AA
804	Offices and clinics of other health practitioners -----	46	11 958	4 498	918	155
805	Nursing and personal care facilities -----	20	60 919	31 409	7 611	1 604
806	Hospitals -----	1	(D)	(D)	(D)	FF
807, 8, 9	Other health services -----	19	(D)	(D)	(D)	CC
<b>81</b>	<b>Legal services</b> -----	<b>68</b>	<b>22 911</b>	<b>8 435</b>	<b>1 866</b>	<b>267</b>
<b>823, 4, 9</b>	<b>Selected educational services</b> -----	<b>7</b>	<b>(D)</b>	<b>(D)</b>	<b>(D)</b>	<b>AA</b>
<b>83</b>	<b>Social services</b> -----	<b>47</b>	<b>10 064</b>	<b>4 796</b>	<b>1 154</b>	<b>441</b>
835	Child day care services -----	34	6 429	3 351	812	335
832, 3, 6, 9	Other social services -----	13	3 635	1 445	342	106
<b>87 ex. 8733</b>	<b>Engineering, accounting, research, management, and related services (except noncommercial research organizations)</b> -----	<b>122</b>	<b>57 763</b>	<b>21 120</b>	<b>4 686</b>	<b>601</b>
871	Engineering, architectural, and surveying services -----	51	31 595	11 712	2 626	314
872	Accounting, auditing, and bookkeeping services -----	33	11 152	3 819	752	126
873 ex. 8733	Research, development, and testing services (except noncommercial research organizations) -----	6	3 969	1 550	444	45
874	Management and public relations services -----	32	11 047	4 039	864	116
<b>89</b>	<b>Services, n.e.c.</b> -----	<b>11</b>	<b>(D)</b>	<b>(D)</b>	<b>(D)</b>	<b>BB</b>
<b>NEW HAVEN COUNTY</b>						
<b>Total</b> -----		<b>6 362</b>	<b>3 675 768</b>	<b>1 611 532</b>	<b>369 297</b>	<b>67 958</b>
<b>70 ex. 704</b>	<b>Hotels, rooming houses, camps, and other lodging places (except membership lodging)</b> -----	<b>78</b>	<b>83 064</b>	<b>22 798</b>	<b>5 574</b>	<b>1 869</b>
7011	Hotels and motels -----	73	81 380	22 331	5 453	1 820
7011 pt.	Hotels -----	21	50 599	14 607	3 701	1 185
7011 pt.	Hotels, 25 guestrooms or more -----	18	50 190	14 441	3 696	1 181
7011 pt.	Hotels, less than 25 guestrooms -----	3	409	166	5	4
7011 pt.	Motels, motor hotels, and tourist courts -----	52	30 781	7 724	1 752	635
7011 pt.	Motels, tourist courts -----	44	22 187	5 063	1 167	393
7011 pt.	Motor hotels -----	8	8 594	2 661	585	242
702, 3	Other lodging places -----	5	1 684	467	121	49
702	Rooming and boarding houses -----	3	(D)	(D)	(D)	BB
703	Camps and recreational vehicle parks -----	2	(D)	(D)	(D)	AA
<b>72</b>	<b>Personal services</b> -----	<b>847</b>	<b>174 451</b>	<b>62 927</b>	<b>14 755</b>	<b>4 552</b>
721	Laundry, cleaning, and garment services -----	177	66 180	23 556	5 463	1 452
7211	Power laundries, family and commercial* -----	2	(D)	(D)	(D)	BB
7213	Linen supply* -----	4	(D)	(D)	(D)	CC
7215	Coin-operated laundries and drycleaning -----	48	7 750	1 435	364	173
7216	Drycleaning plants, except rug cleaning* -----	78	18 707	7 150	1 597	532
7217	Carpet and upholstery cleaning -----	22	4 329	1 284	297	77
7218	Industrial launderers* -----	5	20 041	8 238	1 915	363
7212, 9	Other laundry, cleaning, and garment services* -----	18	(D)	(D)	(D)	BB
7212	Garment pressing, and agents for laundries and drycleaners -----	6	641	77	18	12
7219	Laundry and garment services, n.e.c.* -----	12	(D)	(D)	(D)	BB
722	Photographic studios, portrait -----	25	11 965	3 905	939	290
723, 4	Beauty and barber shops -----	506	52 790	21 770	5 245	1 934
723	Beauty shops -----	477	50 966	21 138	5 091	1 873
724	Barber shops -----	29	1 824	632	154	61
725	Shoe repair shops and shoeshine parlors -----	5	327	55	14	9
726	Funeral service and crematories -----	66	31 699	9 606	2 106	332
729	Miscellaneous personal services -----	68	11 490	4 035	988	535
7291	Tax return preparation services -----	14	1 637	798	319	257
7299	Miscellaneous personal services, n.e.c. -----	54	9 853	3 237	669	278
<b>73</b>	<b>Business services</b> -----	<b>990</b>	<b>832 386</b>	<b>429 415</b>	<b>112 050</b>	<b>25 363</b>
731	Advertising -----	46	31 139	10 522	2 192	252
7311	Advertising agencies -----	36	20 798	7 745	1 575	177
7312	Outdoor advertising services -----	2	(D)	(D)	(D)	BB
7313	Radio, television, publishers' advertising representatives -----	3	558	150	26	8
7319	Advertising, n.e.c. -----	5	(D)	(D)	(D)	AA
732	Consumer credit reporting agencies, mercantile reporting agencies, and adjustment and collection agencies -----	21	20 698	8 958	1 801	283
7322	Adjustment and collection services -----	17	9 855	4 424	975	148
7323	Credit reporting services -----	4	10 843	4 534	826	135
733	Mailing, reproduction, commercial art and photography, and stenographic services -----	104	51 998	18 703	3 455	795
7331	Direct mail advertising services -----	14	22 005	10 196	1 697	477
7334	Photocopying and duplicating services -----	20	7 024	2 093	474	111
7335, 6	Commercial photography, art, and graphics -----	53	17 415	4 797	980	146
7335	Commercial photography -----	11	(D)	(D)	(D)	AA
7336	Commercial art and graphic design -----	42	(D)	(D)	(D)	CC
7338	Secretarial and court reporting services -----	17	5 554	1 617	304	61
734	Services to dwellings and other buildings -----	226	59 893	28 503	6 655	3 032
7342	Disinfecting and pest control services -----	20	6 024	2 468	521	125
7349	Building cleaning and maintenance services, n.e.c. -----	206	53 869	26 035	6 134	2 907

**Table 6. Summary Statistics for Firms Subject to Federal Income Tax for Counties With 350 Establishments or More: 1992 — Con.**

[Includes only establishments with payroll. For meaning of abbreviations and symbols, see introductory text. For explanation of terms and comparability of 1987 and 1992 censuses, see appendix A. For information on geographic areas followed by ▲, see appendix F]

SIC code	Geographic area and kind of business or operation	Establishments (number)	Receipts (\$1,000)	Annual payroll (\$1,000)	First-quarter payroll (\$1,000)	Paid employees for pay period including March 12 (number)
<b>NEW HAVEN COUNTY — Con.</b>						
<b>73</b>	<b>Business services—Con.</b>					
735	Miscellaneous equipment rental and leasing -----	69	46 184	10 663	2 511	457
7352	Medical equipment rental and leasing -----	12	(D)	(D)	(D)	CC
7353	Heavy construction equipment rental and leasing -----	1	(D)	(D)	(D)	AA
7359	Equipment rental and leasing, n.e.c. -----	56	33 288	7 396	1 631	346
736	Personnel supply services -----	105	286 108	230 945	66 146	15 551
7361	Employment agencies -----	52	14 763	7 916	2 044	402
7363	Help supply services -----	53	271 345	223 029	64 102	15 149
7363 pt.	Temporary help supply -----	50	(D)	(D)	(D)	HH
7363 pt.	Help supply, except temporary -----	3	(D)	(D)	(D)	JJ
737	Computer programming, data processing, and other computer related services -----	197	217 517	74 755	17 712	2 022
7371, 2, 3	Computer programming, prepackaged software, and integrated systems -----	116	82 253	31 385	7 055	671
7371	Computer programming services -----	82	31 825	15 502	3 476	337
7372	Prepackaged software -----	22	29 746	11 073	2 602	236
7373	Computer integrated systems -----	12	20 682	4 810	977	98
7374, 5, 6	Data processing services -----	25	56 266	20 690	4 869	898
7374, 5	Computer processing, information retrieval -----	25	56 266	20 690	4 869	898
7376	Computer facilities management services -----	—	—	—	—	—
7377, 8, 9	Computer rental and leasing, maintenance, and related services, n.e.c. -----	56	78 998	22 680	5 788	453
7377	Computer rental and leasing -----	2	(D)	(D)	(D)	AA
7378	Computer maintenance and repair -----	24	67 531	18 398	4 958	358
7379	Computer related services, n.e.c. -----	30	(D)	(D)	(D)	BB
738	Miscellaneous business services -----	222	118 849	46 366	11 578	2 971
7381, 2	Detective agencies and protective services -----	48	41 308	19 973	5 162	1 449
7381	Detective, guard, and armored car services -----	31	22 205	14 498	3 728	1 271
7382	Security systems services -----	17	19 103	5 475	1 434	178
7383	News syndicates -----	—	—	—	—	—
7384	Photofinishing laboratories* -----	22	4 401	1 270	3 068	91
7389	Business services, n.e.c. -----	152	73 140	25 123	6 468	1 431
7389 pt.	Sign painting shops -----	7	1 371	335	86	21
7389 pt.	Interior designing -----	15	3 696	993	247	51
7389 pt.	Telephone answering services -----	17	3 968	1 766	406	170
7389 pt.	Other business services -----	113	64 105	22 029	5 329	1 189
<b>75</b>	<b>Automotive repair, services, and parking -----</b>	<b>602</b>	<b>224 630</b>	<b>56 328</b>	<b>13 297</b>	<b>2 611</b>
751	Automotive rental and leasing, without drivers -----	39	31 855	6 103	1 314	226
7513	Truck rental and leasing, without drivers -----	13	17 038	3 407	725	94
7514, 5	Passenger car rental and leasing -----	26	14 817	2 696	589	132
7514	Passenger car rental -----	25	(D)	(D)	(D)	CC
7515	Passenger car leasing -----	1	(D)	(D)	(D)	AA
7519	Utility trailer and recreational vehicle rental -----	—	—	—	—	—
752	Automobile parking -----	32	19 559	4 428	1 136	215
753	Automotive repair shops -----	470	159 152	41 199	9 824	1 838
7532	Top, body, and upholstery repair shops and paint shops -----	133	48 045	14 047	3 410	601
7532 pt.	Top and body repair shops -----	127	46 300	13 509	3 298	577
7532 pt.	Paint shops -----	6	1 745	538	112	24
7538	General automotive repair shops -----	232	65 021	14 792	3 574	709
7538 pt.	General automotive repair shops, except diesel -----	220	62 568	13 705	3 309	663
7538 pt.	Diesel repair shops -----	12	2 453	1 087	265	46
7533, 4, 6, 7, 9	Other automotive repair shops -----	105	46 086	12 360	2 840	528
7533	Automotive exhaust system repair shops -----	25	14 949	3 914	910	156
7534	Tire retreading and repair shops -----	6	7 375	1 639	346	61
7536	Automotive glass replacement shops -----	17	7 379	2 037	486	89
7537	Automotive transmission repair shops -----	29	8 920	2 699	612	124
7539	Automotive repair shops, n.e.c. -----	28	7 463	2 071	486	98
7539 pt.	Radiator repair -----	11	2 270	536	130	28
7539 pt.	Brake, front end, and wheel alignment -----	10	3 450	1 020	230	45
7539 pt.	Automotive electrical and fuel system services -----	4	(D)	(D)	(D)	AA
7539 pt.	Other automotive repair shops, n.e.c. -----	3	(D)	(D)	(D)	AA
754	Automotive services, except repair -----	61	14 064	4 598	1 023	332
7542	Carwashes -----	29	3 422	914	183	80
7549	Automotive services, except repair and carwashes -----	32	10 642	3 684	840	252
<b>76</b>	<b>Miscellaneous repair services -----</b>	<b>234</b>	<b>121 653</b>	<b>39 345</b>	<b>8 745</b>	<b>1 353</b>
762	Electrical repair shops -----	69	30 493	15 091	3 296	482
7622	Radio and television repair shops -----	15	2 813	843	224	63
7623, 9	Other electrical and electronic repair shops -----	54	27 680	14 248	3 072	419
7623	Refrigeration and air-conditioning service and repair shops -----	18	7 210	2 319	550	75
7629	Electrical and electronic repair shops, n.e.c. -----	36	20 470	11 929	2 522	344
763	Watch, clock, and jewelry repair -----	6	963	288	73	24
764	Reupholstery and furniture repair -----	19	2 795	708	154	52
769	Miscellaneous repair and related services -----	140	87 402	23 258	5 222	795
7692	Welding repair -----	16	6 247	1 944	366	73
7694	Armature rewinding shops -----	8	13 763	4 447	1 100	143
7699	Repair shops and related services, n.e.c. -----	116	67 392	16 867	3 756	579

**Table 6. Summary Statistics for Firms Subject to Federal Income Tax for Counties With 350 Establishments or More: 1992 — Con.**

[Includes only establishments with payroll. For meaning of abbreviations and symbols, see introductory text. For explanation of terms and comparability of 1987 and 1992 censuses, see appendix A. For information on geographic areas followed by ▲, see appendix F]

SIC code	Geographic area and kind of business or operation	Establishments (number)	Receipts (\$1,000)	Annual payroll (\$1,000)	First-quarter payroll (\$1,000)	Paid employees for pay period including March 12 (number)
<b>NEW HAVEN COUNTY — Con.</b>						
<b>78, 79, 84</b>	<b>Amusement and recreation services, including motion pictures and museums</b> .....	<b>316</b>	<b>140 982</b>	<b>36 721</b>	<b>7 526</b>	<b>2 473</b>
781, 2	Motion picture production, distribution, and services .....	24	3 600	1 397	290	89
783	Motion picture theaters .....	13	20 479	2 305	554	251
7832	Motion picture theaters, except drive-in .....	13	20 479	2 305	554	251
7833	Drive-in motion picture theaters .....	—	—	—	—	—
784	Video tape rental .....	79	17 160	3 884	931	415
792	Theatrical producers (except motion picture), bands, orchestras, and entertainers .....	20	8 920	2 739	631	112
7922	Theatrical producers (except motion picture) and miscellaneous theatrical services .....	8	6 000	1 887	438	53
7929	Bands, orchestras, actors, and other entertainers and entertainment groups .....	12	2 920	852	193	59
793	Bowling centers .....	18	11 008	2 704	714	298
79 ex. 792, 3, 4; 84	Commercial sports and other amusement and recreation services, including museums .....	162	79 815	23 692	4 406	1 308
794	Commercial sports .....	4	(D)	(D)	(D)	BB
7941	Professional sports clubs, managers, promoters .....	4	(D)	(D)	(D)	BB
7948	Racing, including track operation .....	—	—	—	—	—
79 ex. 792, 3, 4; 84	Other amusement and recreation services, including museums .....	158	(D)	(D)	(D)	GG
791	Dance studios, schools, and halls .....	22	2 671	636	167	94
7991	Physical fitness facilities .....	42	18 457	5 690	1 379	510
7992	Public golf courses .....	7	(D)	(D)	(D)	BB
7993	Coin-operated amusement devices .....	10	4 611	1 029	207	64
7996	Amusement parks .....	1	(D)	(D)	(D)	AA
7997	Membership sports and recreation clubs .....	26	12 494	4 481	792	222
7999, 84	Amusement and recreation services, including museums, n.e.c. ..	50	(D)	(D)	(D)	EE
7999 pt.	Concession operators of amusement devices and rides .....	1	(D)	(D)	(D)	AA
7999 pt.	Carnivals, circuses, and fairs .....	1	(D)	(D)	(D)	AA
7999 pt., 84	Other recreation and amusements, including museums .....	48	(D)	(D)	(D)	EE
<b>80</b>	<b>Health services</b> .....	<b>1 610</b>	<b>1 247 360</b>	<b>610 760</b>	<b>128 921</b>	<b>18 770</b>
801	Offices and clinics of doctors of medicine .....	729	567 403	303 338	57 006	4 938
8011 pt.	Offices of doctors of medicine .....	721	555 609	298 314	55 818	4 760
8011 pt.	General medical clinics .....	8	11 794	5 024	1 188	178
802	Offices and clinics of dentists .....	395	150 353	57 045	12 339	2 142
803	Offices and clinics of doctors of osteopathy .....	3	433	266	57	11
804	Offices and clinics of other health practitioners .....	272	94 011	31 067	6 798	1 203
8041	Offices and clinics of chiropractors .....	99	30 284	8 534	1 895	374
8042	Offices and clinics of optometrists .....	56	17 580	4 846	1 054	257
8043	Offices and clinics of podiatrists .....	42	16 592	5 266	1 126	160
8049	Offices and clinics of health practitioners, n.e.c. .....	75	29 555	12 421	2 723	412
805	Nursing and personal care facilities .....	76	304 168	163 351	40 565	7 795
8051	Skilled nursing care facilities .....	54	272 983	147 439	37 518	7 120
8052	Intermediate care facilities .....	17	(D)	(D)	(D)	FF
8059	Nursing and personal care facilities, n.e.c. .....	5	(D)	(D)	(D)	BB
806	Hospitals .....	1	(D)	(D)	(D)	AA
8062	General medical and surgical hospitals .....	—	—	—	—	—
8063, 9	Specialty hospitals .....	1	(D)	(D)	(D)	AA
807, 8, 9	Other health services .....	134	(D)	(D)	(D)	HH
807	Medical and dental laboratories .....	75	57 273	20 547	4 719	790
8071	Medical laboratories .....	56	49 698	17 297	3 988	660
8072	Dental laboratories .....	19	7 575	3 250	731	130
808	Home health care services .....	28	54 145	26 675	5 860	1 684
809	Miscellaneous health and allied services, n.e.c. .....	31	(D)	(D)	(D)	CC
8092	Kidney dialysis centers .....	—	—	—	—	—
8093	Specialty outpatient facilities, n.e.c. .....	24	10 604	5 126	1 144	153
8099	Health and allied services, n.e.c. .....	7	(D)	(D)	(D)	BB
<b>81</b>	<b>Legal services</b> .....	<b>650</b>	<b>333 392</b>	<b>133 235</b>	<b>29 517</b>	<b>3 475</b>
<b>823, 4, 9</b>	<b>Selected educational services</b> .....	<b>49</b>	<b>13 044</b>	<b>4 981</b>	<b>1 069</b>	<b>307</b>
823	Libraries .....	—	—	—	—	—
824	Vocational schools .....	16	6 906	2 866	629	142
829	Schools and educational services, n.e.c. .....	33	6 138	2 115	440	165
<b>83</b>	<b>Social services</b> .....	<b>195</b>	<b>54 375</b>	<b>24 947</b>	<b>6 026</b>	<b>1 994</b>
835	Child day care services .....	124	16 474	8 159	1 954	873
832, 3, 6, 9	Other social services .....	71	37 901	16 788	4 072	1 121

**Table 6. Summary Statistics for Firms Subject to Federal Income Tax for Counties With 350 Establishments or More: 1992 — Con.**

[Includes only establishments with payroll. For meaning of abbreviations and symbols, see introductory text. For explanation of terms and comparability of 1987 and 1992 censuses, see appendix A. For information on geographic areas followed by ▲, see appendix F]

SIC code	Geographic area and kind of business or operation	Establishments (number)	Receipts (\$1,000)	Annual payroll (\$1,000)	First-quarter payroll (\$1,000)	Paid employees for pay period including March 12 (number)
<b>NEW HAVEN COUNTY — Con.</b>						
<b>87 ex. 8733</b>	<b>Engineering, accounting, research, management, and related services (except noncommercial research organizations) -----</b>	<b>751</b>	<b>429 062</b>	<b>183 941</b>	<b>40 504</b>	<b>5 001</b>
871	Engineering, architectural, and surveying services -----	241	161 625	67 584	14 509	1 691
8711	Engineering services -----	141	97 890	43 477	9 647	1 111
8712	Architectural services -----	77	59 629	22 547	4 463	499
8713	Surveying services -----	23	4 106	1 560	399	81
872	Accounting, auditing, and bookkeeping services -----	245	113 744	47 171	9 855	1 506
873 ex. 8733	Research, development, and testing services (except noncommercial research organizations) -----	52	34 634	14 142	3 106	399
8731	Commercial physical and biological research -----	18	(D)	(D)	(D)	CC
8732	Commercial economic, sociological, and educational research -----	16	(D)	(D)	(D)	CC
8734	Testing laboratories -----	18	10 613	5 062	1 050	160
874	Management and public relations services -----	213	119 059	55 044	13 034	1 405
8741	Management services -----	50	31 968	19 159	4 416	513
8742	Management consulting services -----	117	58 853	25 744	5 939	669
8743	Public relations services -----	11	2 872	1 143	331	48
8744	Facilities support management services -----	—	—	—	—	—
8748	Business consulting services, n.e.c. -----	35	25 366	8 998	2 348	175
<b>89</b>	<b>Services, n.e.c. -----</b>	<b>40</b>	<b>21 369</b>	<b>6 134</b>	<b>1 313</b>	<b>190</b>
<b>NEW LONDON COUNTY</b>						
	<b>Total -----</b>	<b>1 629</b>	<b>1 159 247</b>	<b>477 215</b>	<b>99 900</b>	<b>19 873</b>
<b>70 ex. 704</b>	<b>Hotels, rooming houses, camps, and other lodging places (except membership lodging) -----</b>	<b>55</b>	<b>53 759</b>	<b>15 163</b>	<b>3 427</b>	<b>1 218</b>
7011	Hotels and motels -----	42	49 917	14 136	3 295	1 124
7011 pt.	Hotels -----	13	22 607	6 265	1 431	562
7011 pt.	Motels, motor hotels, and tourist courts -----	29	27 310	7 871	1 864	562
702, 3	Other lodging places -----	13	3 842	1 027	132	94
<b>72</b>	<b>Personal services -----</b>	<b>253</b>	<b>35 685</b>	<b>13 075</b>	<b>3 121</b>	<b>1 369</b>
721	Laundry, cleaning, and garment services -----	45	7 838	3 083	713	260
7211	Power laundries, family and commercial* -----	2	(D)	(D)	(D)	BB
7213	Linen supply* -----	—	—	—	—	—
7215	Coin-operated laundries and drycleaning -----	21	2 268	402	94	60
7216	Drycleaning plants, except rug cleaning* -----	15	4 542	2 151	507	154
7217	Carpet and upholstery cleaning -----	4	(D)	(D)	(D)	AA
7218	Industrial laundriers* -----	—	—	—	—	—
7212, 9	Other laundry, cleaning, and garment services* -----	3	(D)	(D)	(D)	AA
722	Photographic studios, portrait -----	12	3 350	911	145	61
723, 4	Beauty and barber shops -----	153	15 430	6 253	1 447	613
723	Beauty shops -----	146	14 960	6 050	1 397	599
724	Barber shops -----	7	470	203	50	14
725	Shoe repair shops and shoeshine parlors -----	2	(D)	(D)	(D)	AA
726	Funeral service and crematories -----	17	5 113	1 580	401	76
729	Miscellaneous personal services -----	24	(D)	(D)	(D)	EE
<b>73</b>	<b>Business services -----</b>	<b>225</b>	<b>206 588</b>	<b>81 804</b>	<b>21 118</b>	<b>4 272</b>
731	Advertising -----	7	2 336	683	155	23
732	Consumer credit reporting agencies, mercantile reporting agencies, and adjustment and collection agencies -----	3	(D)	(D)	(D)	AA
733	Mailing, reproduction, commercial art and photography, and stenographic services -----	22	6 787	2 674	1 265	247
734	Services to dwellings and other buildings -----	61	17 453	8 439	2 094	624
735	Miscellaneous equipment rental and leasing -----	18	11 624	2 749	633	103
736	Personnel supply services -----	13	12 639	8 936	1 887	437
737	Computer programming, data processing, and other computer related services -----	45	101 169	38 782	10 299	1 486
7371, 2, 3	Computer programming, prepackaged software, and integrated systems -----	28	22 548	12 598	2 986	328
7374, 5, 6	Data processing services -----	7	(D)	(D)	(D)	GG
7377, 8, 9	Computer rental and leasing, maintenance, and related services, n.e.c. -----	10	(D)	(D)	(D)	BB
738	Miscellaneous business services -----	56	(D)	(D)	(D)	GG
<b>75</b>	<b>Automotive repair, services, and parking -----</b>	<b>131</b>	<b>40 077</b>	<b>10 006</b>	<b>2 311</b>	<b>495</b>
751	Automotive rental and leasing, without drivers -----	7	4 227	911	198	40
752	Automobile parking -----	6	(D)	(D)	(D)	AA
753	Automotive repair shops -----	101	31 501	7 805	1 809	363
7532	Top, body, and upholstery repair shops and paint shops -----	25	7 115	1 895	466	86
7538	General automotive repair shops -----	54	16 914	4 140	951	192
7533, 4, 6, 7, 9	Other automotive repair shops -----	22	7 472	1 770	392	85
754	Automotive services, except repair -----	17	(D)	(D)	(D)	BB
<b>76</b>	<b>Miscellaneous repair services -----</b>	<b>49</b>	<b>17 067</b>	<b>5 286</b>	<b>1 251</b>	<b>221</b>
762	Electrical repair shops -----	16	6 615	2 269	568	98
7622	Radio and television repair shops -----	4	1 933	758	180	27
7623, 9	Other electrical and electronic repair shops -----	12	4 682	1 511	388	71
763	Watch, clock, and jewelry repair -----	—	—	—	—	—
764	Reupholstery and furniture repair -----	7	(D)	(D)	(D)	AA
769	Miscellaneous repair and related services -----	26	(D)	(D)	(D)	CC

**Table 6. Summary Statistics for Firms Subject to Federal Income Tax for Counties With 350 Establishments or More: 1992 — Con.**

[Includes only establishments with payroll. For meaning of abbreviations and symbols, see introductory text. For explanation of terms and comparability of 1987 and 1992 censuses, see appendix A. For information on geographic areas followed by ▲, see appendix F]

SIC code	Geographic area and kind of business or operation	Establishments (number)	Receipts (\$1,000)	Annual payroll (\$1,000)	First-quarter payroll (\$1,000)	Paid employees for pay period including March 12 (number)
<b>NEW LONDON COUNTY — Con.</b>						
<b>78, 79, 84</b>	<b>Amusement and recreation services, including motion pictures and museums</b> .....	<b>94</b>	<b>(D)</b>	<b>(D)</b>	<b>(D)</b>	<b>HH</b>
781, 2	Motion picture production, distribution, and services .....	2	(D)	(D)	(D)	AA
783	Motion picture theaters .....	4	(D)	(D)	(D)	BB
784	Video tape rental .....	32	3 847	1 048	258	138
792	Theatrical producers (except motion picture), bands, orchestras, and entertainers .....	7	(D)	(D)	(D)	AA
793	Bowling centers .....	3	3 489	908	232	93
79 ex. 792, 3; 84	Commercial sports and other amusement and recreation services, including museums .....	46	(D)	(D)	(D)	HH
<b>80</b>	<b>Health services</b> .....	<b>400</b>	<b>287 585</b>	<b>139 796</b>	<b>28 572</b>	<b>4 993</b>
801	Offices and clinics of doctors of medicine .....	195	121 013	62 740	11 127	1 217
802	Offices and clinics of dentists .....	98	43 817	19 305	3 996	693
803	Offices and clinics of doctors of osteopathy .....	—	—	—	—	—
804	Offices and clinics of other health practitioners .....	61	18 364	5 711	1 179	232
805	Nursing and personal care facilities .....	20	87 916	42 947	10 253	2 256
806	Hospitals .....	—	—	—	—	—
807, 8, 9	Other health services .....	26	16 475	9 093	2 017	595
<b>81</b>	<b>Legal services</b> .....	<b>128</b>	<b>61 612</b>	<b>29 445</b>	<b>6 714</b>	<b>828</b>
<b>823, 4, 9</b>	<b>Selected educational services</b> .....	<b>17</b>	<b>4 086</b>	<b>1 482</b>	<b>347</b>	<b>133</b>
<b>83</b>	<b>Social services</b> .....	<b>66</b>	<b>15 574</b>	<b>6 815</b>	<b>1 392</b>	<b>500</b>
835	Child day care services .....	42	4 483	2 331	559	280
832, 3, 6, 9	Other social services .....	24	11 091	4 484	833	220
<b>87 ex. 8733</b>	<b>Engineering, accounting, research, management, and related services (except noncommercial research organizations)</b> .....	<b>197</b>	<b>190 216</b>	<b>89 941</b>	<b>20 907</b>	<b>2 506</b>
871	Engineering, architectural, and surveying services .....	91	152 075	73 352	17 389	1 869
872	Accounting, auditing, and bookkeeping services .....	61	(D)	(D)	(D)	CC
873 ex. 87333	Research, development, and testing services (except noncommercial research organizations) .....	6	(D)	(D)	(D)	BB
874	Management and public relations services .....	39	21 588	10 520	2 092	383
<b>89</b>	<b>Services, n.e.c.</b> .....	<b>14</b>	<b>(D)</b>	<b>(D)</b>	<b>(D)</b>	<b>BB</b>
<b>TOLLAND COUNTY</b>						
	<b>Total</b> .....	<b>667</b>	<b>232 380</b>	<b>83 576</b>	<b>18 113</b>	<b>4 061</b>
<b>70 ex. 704</b>	<b>Hotels, rooming houses, camps, and other lodging places (except membership lodging)</b> .....	<b>8</b>	<b>4 241</b>	<b>1 059</b>	<b>249</b>	<b>98</b>
7011	Hotels and motels .....	5	(D)	(D)	(D)	BB
7011 pt.	Hotels .....	1	(D)	(D)	(D)	BB
7011 pt.	Motels, motor hotels, and tourist courts .....	4	(D)	(D)	(D)	BB
702, 3	Other lodging places .....	3	(D)	(D)	(D)	AA
<b>72</b>	<b>Personal services</b> .....	<b>92</b>	<b>13 197</b>	<b>4 776</b>	<b>1 149</b>	<b>415</b>
721	Laundry, cleaning, and garment services .....	22	3 786	1 365	312	116
7211	Power laundries, family and commercial* .....	1	(D)	(D)	(D)	AA
7213	Linen supply* .....	—	—	—	—	—
7215	Coin-operated laundries and drycleaning .....	6	1 058	346	89	31
7216	Drycleaning plants, except rug cleaning* .....	9	1 100	277	66	32
7217	Carpet and upholstery cleaning .....	1	(D)	(D)	(D)	AA
7218	Industrial launderers* .....	1	(D)	(D)	(D)	BB
7212, 9	Other laundry, cleaning, and garment services* .....	4	(D)	(D)	(D)	AA
722	Photographic studios, portrait .....	1	(D)	(D)	(D)	AA
723, 4	Beauty and barber shops .....	57	5 922	2 349	580	202
723	Beauty shops .....	54	5 735	2 279	565	197
724	Barber shops .....	3	187	70	15	5
725	Shoe repair shops and shoeshine parlors .....	—	—	—	—	—
726	Funeral service and crematories .....	5	1 946	696	150	30
729	Miscellaneous personal services .....	7	(D)	(D)	(D)	BB
<b>73</b>	<b>Business services</b> .....	<b>121</b>	<b>48 075</b>	<b>19 012</b>	<b>4 003</b>	<b>970</b>
731	Advertising .....	7	1 738	743	97	30
732	Consumer credit reporting agencies, mercantile reporting agencies, and adjustment and collection agencies .....	3	(D)	(D)	(D)	AA
733	Mailing, reproduction, commercial art and photography, and stenographic services .....	13	4 002	944	204	50
734	Services to dwellings and other buildings .....	24	4 482	2 592	587	294
735	Miscellaneous equipment rental and leasing .....	2	(D)	(D)	(D)	AA
736	Personnel supply services .....	3	(D)	(D)	(D)	CC
737	Computer programming, data processing, and other computer related services .....	44	27 373	9 829	1 949	291
7371, 2, 3	Computer programming, prepackaged software, and integrated systems .....	33	16 507	5 050	944	133
7374, 5, 6	Data processing services .....	6	(D)	(D)	(D)	BB
7377, 8, 9	Computer rental and leasing, maintenance, and related services, n.e.c. .....	5	(D)	(D)	(D)	CC
738	Miscellaneous business services .....	25	(D)	(D)	(D)	CC

**Table 6. Summary Statistics for Firms Subject to Federal Income Tax for Counties With 350 Establishments or More: 1992 — Con.**

[Includes only establishments with payroll. For meaning of abbreviations and symbols, see introductory text. For explanation of terms and comparability of 1987 and 1992 censuses, see appendix A. For information on geographic areas followed by ▲, see appendix F]

SIC code	Geographic area and kind of business or operation	Establishments (number)	Receipts (\$1,000)	Annual payroll (\$1,000)	First-quarter payroll (\$1,000)	Paid employees for pay period including March 12 (number)
<b>TOLLAND COUNTY — Con.</b>						
<b>75</b>	<b>Automotive repair, services, and parking</b> .....	<b>73</b>	<b>28 492</b>	<b>6 973</b>	<b>1 716</b>	<b>339</b>
751	Automotive rental and leasing, without drivers .....	5	3 053	412	104	16
752	Automobile parking .....	1	(D)	(D)	(D)	AA
753	Automotive repair shops .....	57	22 623	5 841	1 429	264
7532	Top, body, and upholstery repair shops and paint shops .....	16	7 109	1 972	489	88
7538	General automotive repair shops .....	31	9 663	2 518	620	126
7533, 4, 6, 7, 9	Other automotive repair shops .....	10	5 851	1 351	320	50
754	Automotive services, except repair .....	10	(D)	(D)	(D)	BB
<b>76</b>	<b>Miscellaneous repair services</b> .....	<b>28</b>	<b>6 118</b>	<b>2 049</b>	<b>429</b>	<b>71</b>
762	Electrical repair shops .....	12	3 416	1 009	215	32
7622	Radio and television repair shops .....	2	(D)	(D)	(D)	AA
7623, 9	Other electrical and electronic repair shops .....	10	(D)	(D)	(D)	BB
763	Watch, clock, and jewelry repair .....	—	—	—	—	—
764	Reupholstery and furniture repair .....	1	(D)	(D)	(D)	AA
769	Miscellaneous repair and related services .....	15	(D)	(D)	(D)	BB
<b>78, 79, 84</b>	<b>Amusement and recreation services, including motion pictures and museums</b> .....	<b>50</b>	<b>(D)</b>	<b>(D)</b>	<b>(D)</b>	<b>EE</b>
781, 2	Motion picture production, distribution, and services .....	—	—	—	—	—
783	Motion picture theaters .....	1	(D)	(D)	(D)	AA
784	Video tape rental .....	11	1 518	330	75	67
792	Theatrical producers (except motion picture), bands, orchestras, and entertainers .....	1	(D)	(D)	(D)	AA
793	Bowling centers .....	5	(D)	(D)	(D)	BB
79 ex. 792, 3; 84	Commercial sports and other amusement and recreation services, including museums .....	32	(D)	(D)	(D)	EE
<b>80</b>	<b>Health services</b> .....	<b>147</b>	<b>66 549</b>	<b>26 346</b>	<b>5 947</b>	<b>1 004</b>
801	Offices and clinics of doctors of medicine .....	65	28 606	11 855	2 523	349
802	Offices and clinics of dentists .....	43	18 043	6 593	1 521	255
803	Offices and clinics of doctors of osteopathy .....	—	—	—	—	—
804	Offices and clinics of other health practitioners .....	28	7 342	1 977	444	86
805	Nursing and personal care facilities .....	2	(D)	(D)	(D)	EE
806	Hospitals .....	—	—	—	—	—
807, 8, 9	Other health services .....	9	(D)	(D)	(D)	BB
<b>81</b>	<b>Legal services</b> .....	<b>34</b>	<b>12 680</b>	<b>3 973</b>	<b>873</b>	<b>165</b>
<b>823, 4, 9</b>	<b>Selected educational services</b> .....	<b>6</b>	<b>(D)</b>	<b>(D)</b>	<b>(D)</b>	<b>BB</b>
<b>83</b>	<b>Social services</b> .....	<b>27</b>	<b>(D)</b>	<b>(D)</b>	<b>(D)</b>	<b>CC</b>
835	Child day care services .....	21	2 508	1 210	299	127
832, 3, 6, 9	Other social services .....	6	(D)	(D)	(D)	BB
<b>87 ex. 8733</b>	<b>Engineering, accounting, research, management, and related services (except noncommercial research organizations)</b> .....	<b>72</b>	<b>26 697</b>	<b>9 535</b>	<b>1 845</b>	<b>303</b>
871	Engineering, architectural, and surveying services .....	28	14 144	5 381	1 019	166
872	Accounting, auditing, and bookkeeping services .....	20	4 614	1 809	452	82
873 ex. 8733	Research, development, and testing services (except noncommercial research organizations) .....	4	700	320	49	7
874	Management and public relations services .....	20	7 239	2 025	325	48
<b>89</b>	<b>Services, n.e.c.</b> .....	<b>9</b>	<b>(D)</b>	<b>(D)</b>	<b>(D)</b>	<b>BB</b>
<b>WINDHAM COUNTY</b>						
	<b>Total</b> .....	<b>510</b>	<b>186 830</b>	<b>70 049</b>	<b>16 329</b>	<b>3 475</b>
<b>70 ex. 704</b>	<b>Hotels, rooming houses, camps, and other lodging places (except membership lodging)</b> .....	<b>12</b>	<b>4 132</b>	<b>909</b>	<b>198</b>	<b>82</b>
7011	Hotels and motels .....	8	(D)	(D)	(D)	BB
7011 pt.	Hotels .....	3	(D)	(D)	(D)	AA
7011 pt.	Motels, motor hotels, and tourist courts .....	5	(D)	(D)	(D)	BB
702, 3	Other lodging places .....	4	(D)	(D)	(D)	AA
<b>72</b>	<b>Personal services</b> .....	<b>73</b>	<b>10 123</b>	<b>3 720</b>	<b>859</b>	<b>296</b>
721	Laundry, cleaning, and garment services .....	15	2 374	675	169	78
7211	Power laundries, family and commercial* .....	—	—	—	—	—
7213	Linen supply* .....	2	(D)	(D)	(D)	AA
7215	Coin-operated laundries and drycleaning .....	8	767	213	57	30
7216	Drycleaning plants, except rug cleaning* .....	4	809	230	54	22
7217	Carpet and upholstery cleaning .....	—	—	—	—	—
7218	Industrial launderers* .....	1	(D)	(D)	(D)	AA
7212, 9	Other laundry, cleaning, and garment services* .....	—	—	—	—	—
722	Photographic studios, portrait .....	3	(D)	(D)	(D)	AA
723, 4	Beauty and barber shops .....	40	4 068	1 831	413	162
723	Beauty shops .....	40	4 068	1 831	413	162
724	Barber shops .....	—	—	—	—	—
725	Shoe repair shops and shoeshine parlors .....	—	—	—	—	—
726	Funeral service and crematories .....	8	3 112	1 128	236	30
729	Miscellaneous personal services .....	7	(D)	(D)	(D)	BB

**Table 6. Summary Statistics for Firms Subject to Federal Income Tax for Counties With 350 Establishments or More: 1992 — Con.**

[Includes only establishments with payroll. For meaning of abbreviations and symbols, see introductory text. For explanation of terms and comparability of 1987 and 1992 censuses, see appendix A. For information on geographic areas followed by ▲, see appendix F]

SIC code	Geographic area and kind of business or operation	Establishments (number)	Receipts (\$1,000)	Annual payroll (\$1,000)	First-quarter payroll (\$1,000)	Paid employees for pay period including March 12 (number)
<b>WINDHAM COUNTY — Con.</b>						
<b>73</b>	<b>Business services</b> .....	<b>59</b>	<b>20 340</b>	<b>7 347</b>	<b>1 416</b>	<b>449</b>
731	Advertising .....	4	858	249	51	9
732	Consumer credit reporting agencies, mercantile reporting agencies, and adjustment and collection agencies .....	2	(D)	(D)	(D)	AA
733	Mailing, reproduction, commercial art and photography, and stenographic services .....	4	326	117	31	23
734	Services to dwellings and other buildings .....	19	3 388	1 441	276	146
735	Miscellaneous equipment rental and leasing .....	5	(D)	(D)	(D)	BB
736	Personnel supply services .....	4	(D)	(D)	(D)	CC
737	Computer programming, data processing, and other computer related services .....	7	995	315	54	13
7371, 2, 3	Computer programming, prepackaged software, and integrated systems .....	5	(D)	(D)	(D)	AA
7374, 5, 6	Data processing services .....	1	(D)	(D)	(D)	AA
7377, 8, 9	Computer rental and leasing, maintenance, and related services, n.e.c. ....	1	(D)	(D)	(D)	AA
738	Miscellaneous business services .....	14	9 558	2 007	468	102
<b>75</b>	<b>Automotive repair, services, and parking</b> .....	<b>46</b>	<b>16 740</b>	<b>4 238</b>	<b>1 017</b>	<b>200</b>
751	Automotive rental and leasing, without drivers .....	4	1 702	285	53	10
752	Automobile parking .....	—	—	—	—	—
753	Automotive repair shops .....	37	13 647	3 633	886	147
7532	Top, body, and upholstery repair shops and paint shops .....	11	4 578	892	223	36
7538	General automotive repair shops .....	20	6 948	2 116	510	81
7533, 4, 6, 7, 9	Other automotive repair shops .....	6	2 121	625	153	30
754	Automotive services, except repair .....	5	1 391	320	78	43
<b>76</b>	<b>Miscellaneous repair services</b> .....	<b>20</b>	<b>4 636</b>	<b>1 025</b>	<b>212</b>	<b>52</b>
762	Electrical repair shops .....	6	729	209	38	12
7622	Radio and television repair shops .....	1	(D)	(D)	(D)	AA
7623, 9	Other electrical and electronic repair shops .....	5	(D)	(D)	(D)	AA
763	Watch, clock, and jewelry repair .....	—	—	—	—	—
764	Reupholstery and furniture repair .....	1	(D)	(D)	(D)	AA
769	Miscellaneous repair and related services .....	13	(D)	(D)	(D)	BB
<b>78, 79, 84</b>	<b>Amusement and recreation services, including motion pictures and museums</b> .....	<b>47</b>	<b>23 697</b>	<b>5 282</b>	<b>2 041</b>	<b>451</b>
781, 2	Motion picture production, distribution, and services .....	5	(D)	(D)	(D)	AA
783	Motion picture theaters .....	2	(D)	(D)	(D)	BB
784	Video tape rental .....	16	2 140	463	128	77
792	Theatrical producers (except motion picture), bands, orchestras, and entertainers .....	1	(D)	(D)	(D)	AA
793	Bowling centers .....	3	1 569	558	142	56
79 ex. 792, 3; 84	Commercial sports and other amusement and recreation services, including museums .....	20	17 937	3 791	1 619	281
<b>80</b>	<b>Health services</b> .....	<b>144</b>	<b>85 633</b>	<b>40 760</b>	<b>8 938</b>	<b>1 583</b>
801	Offices and clinics of doctors of medicine .....	65	36 621	18 139	3 615	418
802	Offices and clinics of dentists .....	37	11 463	4 046	908	194
803	Offices and clinics of doctors of osteopathy .....	2	(D)	(D)	(D)	AA
804	Offices and clinics of other health practitioners .....	26	6 684	1 908	407	91
805	Nursing and personal care facilities .....	8	(D)	(D)	(D)	FF
806	Hospitals .....	—	—	—	—	—
807, 8, 9	Other health services .....	6	(D)	(D)	(D)	CC
<b>81</b>	<b>Legal services</b> .....	<b>44</b>	<b>13 363</b>	<b>3 886</b>	<b>930</b>	<b>160</b>
<b>823, 4, 9</b>	<b>Selected educational services</b> .....	<b>2</b>	<b>(D)</b>	<b>(D)</b>	<b>(D)</b>	<b>AA</b>
<b>83</b>	<b>Social services</b> .....	<b>20</b>	<b>(D)</b>	<b>(D)</b>	<b>(D)</b>	<b>BB</b>
835	Child day care services .....	15	913	417	104	58
832, 3, 6, 9	Other social services .....	5	(D)	(D)	(D)	BB
<b>87 ex. 8733</b>	<b>Engineering, accounting, research, management, and related services (except noncommercial research organizations)</b> .....	<b>42</b>	<b>6 269</b>	<b>2 136</b>	<b>514</b>	<b>113</b>
871	Engineering, architectural, and surveying services .....	17	2 724	999	221	49
872	Accounting, auditing, and bookkeeping services .....	16	1 958	577	160	45
873 ex. 8733	Research, development, and testing services (except noncommercial research organizations) .....	4	880	375	75	5
874	Management and public relations services .....	5	707	185	58	14
<b>89</b>	<b>Services, n.e.c.</b> .....	<b>1</b>	<b>(D)</b>	<b>(D)</b>	<b>(D)</b>	<b>AA</b>

**Table 7a. Summary Statistics for Firms Subject to Federal Income Tax for Metropolitan Areas: 1992**

[Includes only establishments with payroll. For meaning of abbreviations and symbols, see introductory text. For explanation of terms and comparability of 1987 and 1992 censuses, see appendix A. For definitions of CMSA's, MSA's, and PMSA's, see appendix D]

SIC code	Geographic area and kind of business or operation	Establishments (number)	Receipts (\$1,000)	Annual payroll (\$1,000)	First-quarter payroll (\$1,000)	Paid employees for pay period including March 12 (number)
<b>BOSTON-WORCESTER-LAWRENCE, MA-NH-ME-CT CMSA</b>						
	<b>Total</b> .....	<b>43 733</b>	<b>38 229 549</b>	<b>14 872 391</b>	<b>3 412 119</b>	<b>523 959</b>
<b>70 ex. 704</b>	<b>Hotels, rooming houses, camps, and other lodging places (except membership lodging)</b> .....	<b>619</b>	<b>1 328 554</b>	<b>384 342</b>	<b>86 448</b>	<b>25 351</b>
7011	Hotels and motels .....	503	1 297 665	377 140	85 337	24 930
7011 pt.	Hotels .....	258	1 152 577	338 793	78 049	21 845
7011 pt.	Hotels, 25 guestrooms or more .....	211	1 144 740	337 010	77 707	21 646
7011 pt.	Hotels, less than 25 guestrooms .....	47	7 837	1 783	342	199
7011 pt.	Motels, motor hotels, and tourist courts .....	245	145 088	38 347	7 288	3 085
7011 pt.	Motels, tourist courts .....	192	90 835	23 630	4 038	1 786
7011 pt.	Motor hotels .....	53	54 253	14 717	3 250	1 299
702, 3	Other lodging places .....	116	30 889	7 202	1 111	421
702	Rooming and boarding houses .....	44	8 242	2 237	504	205
703	Camps and recreational vehicle parks .....	72	22 647	4 965	607	216
7032	Sporting and recreational camps .....	20	4 923	1 291	140	52
7033	Recreational vehicle parks and campsites .....	52	17 724	3 674	467	164
<b>72</b>	<b>Personal services</b> .....	<b>5 089</b>	<b>1 108 843</b>	<b>380 442</b>	<b>90 245</b>	<b>30 247</b>
721	Laundry, cleaning, and garment services .....	1 300	418 045	137 987	32 419	9 385
7211	Power laundries, family and commercial* .....	43	33 673	14 110	3 392	952
7213	Linen supply* .....	28	55 823	20 763	4 799	956
7215	Coin-operated laundries and drycleaning .....	327	67 211	14 419	3 283	1 185
7215 pt.	Coin-operated laundries and drycleaning stores .....	317	(D)	(D)	(D)	GG
7215 pt.	Coin-operated laundry routes .....	10	(D)	(D)	(D)	CC
7216	Drycleaning plants, except rug cleaning* .....	570	130 730	48 594	11 462	4 062
7217	Carpet and upholstery cleaning .....	128	25 899	7 622	1 754	547
7218	Industrial laundries* .....	28	68 965	20 702	4 941	923
7212, 9	Other laundry, cleaning, and garment services* .....	176	35 744	11 777	2 788	760
7212	Garment pressing, and agents for laundries and drycleaners .....	98	18 113	4 551	1 010	357
7219	Laundry and garment services, n.e.c.* .....	78	17 631	7 226	1 778	403
722	Photographic studios, portrait .....	197	(D)	(D)	(D)	FF
723, 4	Beauty and barber shops .....	2 636	327 273	139 228	32 699	11 812
723	Beauty shops .....	2 517	317 404	134 773	31 670	11 479
724	Barber shops .....	119	9 869	4 455	1 029	333
725	Shoe repair shops and shoeshine parlors .....	36	(D)	(D)	(D)	CC
726	Funeral service and crematories .....	387	169 251	42 525	9 219	1 413
729	Miscellaneous personal services .....	533	141 316	46 769	12 835	6 540
7291	Tax return preparation services .....	113	27 356	13 647	5 442	3 347
7299	Miscellaneous personal services, n.e.c. .....	420	113 960	33 122	7 393	3 193
7299 pt.	Massage parlors, tanning salons, and saunas .....	78	7 916	2 231	542	284
7299 pt.	Other personal services .....	342	106 044	30 891	6 851	2 909
7299 pt.	Diet and weight reducing services .....	181	57 072	16 989	3 652	1 901
7299 pt.	Formal wear rental .....	48	14 914	3 867	841	241
7299 pt.	Other personal services, n.e.c. .....	113	34 058	10 035	2 358	767
<b>73</b>	<b>Business services</b> .....	<b>8 104</b>	<b>11 689 875</b>	<b>4 604 812</b>	<b>1 073 891</b>	<b>175 040</b>
731	Advertising .....	471	468 566	186 888	38 213	3 867
7311	Advertising agencies .....	376	387 158	163 398	33 020	3 140
7312	Outdoor advertising services .....	11	25 943	4 600	1 033	124
7313	Radio, television, publishers' advertising representatives .....	43	34 122	11 760	2 524	290
7313 pt.	Radio, television advertising representatives .....	22	(D)	(D)	(D)	CC
7313 pt.	Publishers' advertising representatives .....	21	(D)	(D)	(D)	CC
7319	Advertising, n.e.c. .....	41	21 343	7 130	1 636	313
732	Consumer credit reporting agencies, mercantile reporting agencies, and adjustment and collection agencies .....	137	115 208	46 349	11 637	2 002
7322	Adjustment and collection services .....	113	84 798	38 015	9 637	1 689
7323	Credit reporting services .....	24	30 410	8 334	2 000	313
733	Mailing, reproduction, commercial art and photography, and stenographic services .....	842	483 346	151 845	36 029	6 075
7331	Direct mail advertising services .....	104	156 816	51 535	12 221	2 088
7331 pt.	Mailing list compilers, brokers, and managers .....	22	26 919	8 068	1 714	335
7331 pt.	Direct mail advertising services, except mailing list services .....	82	129 897	43 467	10 507	1 753
7334	Photocopying and duplicating services .....	124	99 261	31 148	7 663	1 459
7334 pt.	Blueprinting and photocopying services .....	118	(D)	(D)	(D)	GG
7334 pt.	Duplicating services, except printing and photocopying .....	6	(D)	(D)	(D)	BB
7335, 6	Commercial photography, art, and graphics .....	467	183 976	54 244	12 626	1 757
7335	Commercial photography .....	122	30 243	8 312	1 845	313
7336	Commercial art and graphic design .....	345	153 733	45 932	10 781	1 444
7336 pt.	Commercial art .....	50	12 683	4 715	1 288	142
7336 pt.	Graphic arts and related design .....	295	141 050	41 217	9 493	1 302
7338	Secretarial and court reporting services .....	147	43 293	14 918	3 519	771
734	Services to dwellings and other buildings .....	1 283	518 429	280 543	66 382	23 560
7342	Disinfecting and pest control services .....	130	42 351	18 761	3 791	688
7349	Building cleaning and maintenance services, n.e.c. .....	1 153	476 078	261 782	62 591	22 872
735	Miscellaneous equipment rental and leasing .....	463	586 685	115 193	26 778	5 753
7352	Medical equipment rental and leasing .....	54	72 550	12 977	2 930	434
7353	Heavy construction equipment rental and leasing .....	107	84 922	24 496	5 300	669
7353 pt.	Rental and leasing of heavy construction equipment without operators .....	48	43 220	9 598	2 247	285
7353 pt.	Rental and leasing of heavy construction equipment with operators .....	59	41 702	14 898	3 053	384
7359	Equipment rental and leasing, n.e.c. .....	302	429 213	77 720	18 548	4 650
7359 pt.	Equipment rental .....	257	257 499	65 473	15 839	4 232
7359 pt.	Rent-to-own .....	47	29 379	5 042	1 194	241
7359 pt.	Equipment rental, except rent-to-own .....	210	228 120	60 431	14 645	3 991
7359 pt.	Equipment leasing, except finance leasing .....	45	171 714	12 247	2 709	418

**Table 7a. Summary Statistics for Firms Subject to Federal Income Tax for Metropolitan Areas: 1992 — Con.**

[Includes only establishments with payroll. For meaning of abbreviations and symbols, see introductory text. For explanation of terms and comparability of 1987 and 1992 censuses, see appendix A. For definitions of CMSA's, MSA's, and PMSA's, see appendix D]

SIC code	Geographic area and kind of business or operation	Establishments (number)	Receipts (\$1,000)	Annual payroll (\$1,000)	First-quarter payroll (\$1,000)	Paid employees for pay period including March 12 (number)
<b>BOSTON-WORCESTER-LAWRENCE, MA-NH-ME-CT CMSA—Con.</b>						
<b>73</b>	<b>Business services—Con.</b>					
736	Personnel supply services .....	917	1 364 614	951 044	216 038	55 154
7361	Employment agencies .....	366	172 379	96 166	21 791	5 231
7363	Help supply services .....	551	1 192 235	854 878	194 247	49 923
7363 pt.	Temporary help supply .....	481	880 445	624 864	143 852	39 857
7363 pt.	Help supply, except temporary .....	70	311 790	230 014	50 395	10 066
7363 pt.	Employee leasing .....	45	284 999	214 815	46 682	9 468
7363 pt.	Other help supply services .....	25	26 791	15 199	3 713	598
737	Computer programming, data processing, and other computer related services .....	2 378	6 755 835	2 307 354	548 713	49 359
7371, 2, 3	Computer programming, prepackaged software, and integrated systems .....	1 583	4 528 013	1 580 135	377 547	31 125
7371	Computer programming services .....	949	1 328 662	563 622	138 090	11 436
7372	Prepackaged software .....	462	2 442 204	767 901	182 840	14 764
7373	Computer integrated systems .....	172	757 147	248 612	56 617	4 925
7374, 5, 6	Data processing services .....	267	1 104 222	317 295	75 148	9 372
7374, 5	Computer processing, information retrieval .....	253	1 071 326	303 729	71 955	9 042
7374	Computer processing and data preparation and processing services .....	211	912 872	263 684	63 355	8 145
7375	Information retrieval services .....	42	158 454	40 045	8 600	897
7376	Computer facilities management services .....	14	32 896	13 566	3 193	330
7377, 8, 9	Computer rental and leasing, maintenance, and related services, n.e.c. ....	528	1 123 600	409 924	96 018	8 862
7377	Computer rental and leasing .....	32	120 772	15 985	3 362	360
7378	Computer maintenance and repair .....	160	772 558	295 355	70 589	6 496
7379	Computer related services, n.e.c. ....	336	230 270	98 584	22 067	2 006
7379 pt.	Computer consultants .....	278	185 292	82 931	19 138	1 673
7379 pt.	Miscellaneous computer services, n.e.c. ....	58	44 978	15 653	2 929	333
738	Miscellaneous business services .....	1 613	1 397 192	565 596	130 101	29 270
7381, 2	Detective agencies and protective services .....	349	378 124	215 795	53 062	15 656
7381	Detective, guard, and armored car services .....	272	295 018	186 335	45 899	14 411
7381 pt.	Detective agencies and guard services .....	255	271 253	175 331	43 136	13 859
7381 pt.	Armored car services .....	17	23 765	11 004	2 763	552
7382	Security systems services .....	77	83 106	29 460	7 163	1 245
7383	News syndicates .....	17	16 853	4 407	1 003	118
7384	Photofinishing laboratories* .....	207	82 240	22 118	5 232	1 211
7384 pt.	Photofinishing laboratories, except "one-hour" (mini) labs* .....	94	58 312	16 237	3 904	745
7384 pt.	One-hour (mini) photofinishing* .....	113	23 928	5 881	1 328	466
7389	Business services, n.e.c. ....	1 040	919 975	323 276	70 804	12 285
7389 pt.	Sign painting shops .....	61	10 768	2 996	683	167
7389 pt.	Interior designing .....	105	35 411	9 019	2 339	299
7389 pt.	Telephone answering services .....	92	25 903	12 175	2 745	1 076
7389 pt.	Other business services .....	782	847 893	299 086	65 037	10 743
7389 pt.	Water softening and conditioning services .....	8	4 045	1 386	368	42
7389 pt.	Packaging and labeling services .....	40	(D)	(D)	(D)	EE
7389 pt.	Trading stamp services .....	3	(D)	(D)	(D)	BB
7389 pt.	Miscellaneous business services .....	731	785 336	286 118	62 712	10 308
7389 pt.	Convention and trade show services .....	67	191 310	61 009	13 093	1 355
7389 pt.	Private mail centers .....	45	13 497	3 333	744	225
7389 pt.	Miscellaneous business services, n.e.c. ....	619	580 529	221 776	48 875	8 728
<b>75</b>	<b>Automotive repair, services, and parking .....</b>	<b>3 721</b>	<b>1 816 195</b>	<b>379 649</b>	<b>90 585</b>	<b>18 119</b>
751	Automotive rental and leasing, without drivers .....	261	640 689	81 221	19 443	3 530
7513	Truck rental and leasing, without drivers .....	101	221 027	30 907	7 479	1 013
7513 pt.	Truck rental, without drivers .....	61	(D)	(D)	(D)	FF
7513 pt.	Truck leasing, except finance leasing .....	40	(D)	(D)	(D)	EE
7514, 5	Passenger car rental and leasing .....	154	418 133	50 111	11 916	2 506
7514	Passenger car rental .....	125	281 978	39 453	9 015	2 007
7515	Passenger car leasing .....	29	136 155	10 658	2 901	499
7519	Utility trailer and recreational vehicle rental .....	6	1 529	203	48	11
752	Automobile parking .....	260	(D)	(D)	(D)	GG
7521 pt.	Parking lots .....	181	57 125	11 288	2 476	886
7521 pt.	Parking structures .....	79	(D)	(D)	(D)	FF
753	Automotive repair shops .....	2 794	941 362	239 869	57 156	10 748
7532	Top, body, and upholstery repair shops and paint shops .....	921	(D)	(D)	(D)	HH
7532 pt.	Top and body repair shops .....	893	304 749	85 456	21 051	3 895
7532 pt.	Paint shops .....	28	(D)	(D)	(D)	CC
7538	General automotive repair shops .....	1 321	406 635	95 580	22 678	4 428
7538 pt.	General automotive repair shops, except diesel .....	1 229	371 866	85 641	20 435	4 036
7538 pt.	Diesel repair shops .....	92	34 769	9 939	2 243	392
7533, 4, 6, 7, 9	Other automotive repair shops .....	552	(D)	(D)	(D)	GG
7533	Automotive exhaust system repair shops .....	101	54 206	12 730	2 829	537
7534	Tire retreading and repair shops .....	20	(D)	(D)	(D)	BB
7536	Automotive glass replacement shops .....	159	57 850	15 160	3 544	591
7537	Automotive transmission repair shops .....	102	29 325	9 755	2 371	432
7539	Automotive repair shops, n.e.c. ....	170	68 030	16 379	3 648	659
7539 pt.	Radiator repair .....	46	12 479	2 601	576	129
7539 pt.	Brake, front end, and wheel alignment .....	59	35 398	8 717	1 960	303
7539 pt.	Automotive electrical and fuel system services .....	46	10 140	3 188	665	140
7539 pt.	Carburetor repair shops .....	19	4 790	1 411	291	61
7539 pt.	Automotive electrical repair shops .....	27	5 350	1 777	374	79
7539 pt.	Other automotive repair shops, n.e.c. ....	19	10 013	1 873	447	87
754	Automotive services, except repair .....	406	(D)	(D)	(D)	GG
7542	Carwashes .....	205	(D)	(D)	(D)	GG
7549	Automotive services, except repair and carwashes .....	201	83 383	20 920	4 867	1 222
7549 pt.	Lubrication shops .....	84	42 161	10 709	2 424	694
7549 pt.	Other automotive services .....	117	41 222	10 211	2 443	528
7549 pt.	Towing services .....	94	31 440	6 787	1 663	405
7549 pt.	Other automotive services, n.e.c. ....	23	9 782	3 424	780	123

**Table 7a. Summary Statistics for Firms Subject to Federal Income Tax for Metropolitan Areas: 1992 — Con.**

[Includes only establishments with payroll. For meaning of abbreviations and symbols, see introductory text. For explanation of terms and comparability of 1987 and 1992 censuses, see appendix A. For definitions of CMSA's, MSA's, and PMSA's, see appendix D]

SIC code	Geographic area and kind of business or operation	Establishments (number)	Receipts (\$1,000)	Annual payroll (\$1,000)	First-quarter payroll (\$1,000)	Paid employees for pay period including March 12 (number)
<b>BOSTON-WORCESTER-LAWRENCE, MA-NH-ME-CT CMSA—Con.</b>						
<b>76</b>	<b>Miscellaneous repair services -----</b>	<b>1 397</b>	<b>644 348</b>	<b>200 877</b>	<b>48 607</b>	<b>7 620</b>
762	Electrical repair shops -----	398	(D)	(D)	(D)	HH
7622	Radio and television repair shops -----	101	(D)	(D)	(D)	EE
7623, 9	Other electrical and electronic repair shops -----	297	186 576	71 258	17 993	2 506
7623	Refrigeration and air-conditioning service and repair shops -----	63	36 754	11 099	2 679	354
7629	Electrical and electronic repair shops, n.e.c. -----	234	149 822	60 159	15 314	2 152
763	Watch, clock, and jewelry repair -----	45	(D)	(D)	(D)	CC
764	Reupholstery and furniture repair -----	121	(D)	(D)	(D)	EE
769	Miscellaneous repair and related services -----	833	373 195	109 122	25 630	4 157
7692	Welding repair -----	74	18 468	4 585	1 075	197
7694	Armature rewinding shops -----	40	28 121	8 414	2 045	312
7699	Repair shops and related services, n.e.c. -----	719	326 606	96 123	22 510	3 648
7699 pt.	Farm machinery and equipment repair -----	10	1 471	395	103	23
7699 pt.	Lawnmower and other small gasoline engine repair -----	35	11 662	3 436	723	136
7699 pt.	Sewer and septic tank cleaning services -----	81	25 611	7 846	1 695	324
7699 pt.	Other repair and related services, n.e.c. -----	593	287 862	84 446	19 989	3 165
<b>78, 79, 84</b>	<b>Amusement and recreation services, including motion pictures and museums -----</b>	<b>2 350</b>	<b>1 539 695</b>	<b>451 379</b>	<b>91 590</b>	<b>24 202</b>
781, 2	Motion picture production, distribution, and services -----	194	327 540	47 406	11 681	1 440
7812 pt.	Motion picture production, except for television -----	80	55 977	20 250	4 882	569
7812 pt.	Motion picture and tape production for television -----	41	(D)	(D)	(D)	EE
7819	Services allied to motion picture production -----	41	(D)	(D)	(D)	EE
7822 pt.	Motion picture film and tape distributors -----	22	(D)	(D)	(D)	CC
7822 pt.	Motion picture film exchanges -----	15	(D)	(D)	(D)	CC
7822 pt.	Video tape wholesalers -----	7	(D)	(D)	(D)	BB
7822 pt.	Film and tape distribution for television -----	1	(D)	(D)	(D)	AA
7829	Services allied to motion picture distribution -----	9	(D)	(D)	(D)	BB
783	Motion picture theaters -----	116	137 495	18 296	4 410	2 099
7832	Motion picture theaters, except drive-in -----	110	136 394	18 077	4 382	2 069
7833	Drive-in motion picture theaters -----	6	1 101	219	28	30
784	Video tape rental -----	518	(D)	(D)	(D)	HH
792	Theatrical producers (except motion picture), bands, orchestras, and entertainers -----	133	(D)	(D)	(D)	GG
7922	Theatrical producers (except motion picture) and miscellaneous theatrical services -----	87	86 907	17 328	2 899	851
7922 pt.	Producers of live theatrical productions -----	19	(D)	(D)	(D)	CC
7922 pt.	Producers of radio and television shows, except tape producers -----	3	(D)	(D)	(D)	BB
7922 pt.	Artists' and entertainers' managers or agents, concert bureaus, booking agents -----	37	40 741	8 284	1 392	150
7922 pt.	Other theatrical services -----	28	29 451	4 439	676	545
7929	Bands, orchestras, actors, and other entertainers and entertainment groups -----	46	(D)	(D)	(D)	CC
7929 pt.	Dance groups and artists -----	3	195	46	12	4
7929 pt.	Symphony orchestras, opera companies, and chamber music organizations -----	2	(D)	(D)	(D)	AA
7929 pt.	Other music and entertainment presentations -----	41	(D)	(D)	(D)	CC
7929 pt.	Other music groups and artists -----	19	(D)	(D)	(D)	BB
7929 pt.	Other entertainers and entertainment groups -----	22	(D)	(D)	(D)	BB
793	Bowling centers -----	101	(D)	(D)	(D)	GG
79 ex. 792, 3, 84	Commercial sports and other amusement and recreation services, including museums -----	1 288	799 668	325 858	62 869	15 646
794	Commercial sports -----	71	247 331	165 620	32 354	2 571
7941	Professional sports clubs, managers, promoters -----	20	(D)	(D)	(D)	FF
7941 pt.	Baseball clubs -----	1	(D)	(D)	(D)	CC
7941 pt.	Football clubs -----	1	(D)	(D)	(D)	CC
7941 pt.	Other professional sports clubs -----	3	(D)	(D)	(D)	CC
7941 pt.	Managers and promoters -----	15	(D)	(D)	(D)	EE
7948	Racing, including track operation -----	51	(D)	(D)	(D)	GG
7948 pt.	Auto racetrack operation -----	5	3 941	523	35	9
7948 pt.	Horse racetrack operation -----	4	(D)	(D)	(D)	FF
7948 pt.	Dog racetrack operation -----	4	61 565	13 489	3 109	797
7948 pt.	Racing stables and racing, n.e.c. -----	38	(D)	(D)	(D)	CC
79 ex. 792, 3, 4, 84	Other amusement and recreation services, including museums -----	1 217	552 337	160 238	30 515	13 075
791	Dance studios, schools, and halls -----	117	16 530	4 925	1 278	530
7991	Physical fitness facilities -----	284	119 372	33 908	8 352	4 102
7991 pt.	Physical fitness centers, except gymnasiums and athletic clubs -----	229	90 837	25 469	6 194	3 010
7991 pt.	Gymnasiums and athletic clubs -----	55	28 535	8 439	2 158	1 092
7992	Public golf courses -----	70	50 048	15 769	2 033	593
7993	Coin-operated amusement devices -----	78	34 417	8 385	1 671	547
7996	Amusement parks -----	13	23 762	9 840	651	378
7997	Membership sports and recreation clubs -----	185	141 010	45 630	8 141	3 367
7999, 84	Amusement and recreation services, including museums, n.e.c. -----	470	167 198	41 781	8 389	3 558
7999 pt.	Concession operators of amusement devices and rides -----	18	(D)	(D)	(D)	CC
7999 pt.	Carnivals, circuses, and fairs -----	10	(D)	(D)	(D)	BB
7999 pt.	Carnivals and circuses -----	6	(D)	(D)	(D)	BB
7999 pt.	Fairs -----	4	(D)	(D)	(D)	AA
7999 pt., 84	Other recreation and amusements, including museums -----	442	150 250	38 859	7 898	3 330
84	Museums, art galleries, and botanical and zoological gardens -----	17	7 010	2 254	233	89
841	Museums and art galleries -----	11	(D)	(D)	(D)	BB
842	Arboreta and botanical or zoological gardens -----	6	(D)	(D)	(D)	AA
7999 pt.	Roller skating rinks -----	17	4 983	1 506	377	215
7999 pt.	Ice skating rinks -----	13	8 619	2 154	524	148
7999 pt.	Other amusement and recreation services, n.e.c. -----	395	129 638	32 945	6 764	2 878

**Table 7a. Summary Statistics for Firms Subject to Federal Income Tax for Metropolitan Areas: 1992—Con.**

[Includes only establishments with payroll. For meaning of abbreviations and symbols, see introductory text. For explanation of terms and comparability of 1987 and 1992 censuses, see appendix A. For definitions of CMSA's, MSA's, and PMSA's, see appendix D]

SIC code	Geographic area and kind of business or operation	Establishments (number)	Receipts (\$1,000)	Annual payroll (\$1,000)	First-quarter payroll (\$1,000)	Paid employees for pay period including March 12 (number)
<b>BOSTON-WORCESTER-LAWRENCE, MA-NH-ME-CT CMSA—Con.</b>						
<b>80</b>	<b>Health services -----</b>	<b>9 768</b>	<b>7 070 978</b>	<b>3 255 550</b>	<b>733 509</b>	<b>115 133</b>
801	Offices and clinics of doctors of medicine -----	4 184	2 868 439	1 452 748	309 832	28 833
8011 pt.	Offices of doctors of medicine -----	4 094	2 784 234	1 409 556	299 654	27 980
8011 pt.	General medical clinics -----	90	84 205	43 192	10 178	853
802	Offices and clinics of dentists -----	2 717	922 888	341 472	77 674	14 516
8021 pt.	Offices of dentists -----	2 707	(D)	(D)	(D)	JJ
8021 pt.	Dental clinics -----	10	(D)	(D)	(D)	BB
803	Offices and clinics of doctors of osteopathy -----	35	11 030	4 633	1 018	149
8031 pt.	Offices of osteopathic physicians -----	35	11 030	4 633	1 018	149
8031 pt.	Osteopathic clinics -----	-	-	-	-	-
804	Offices and clinics of other health practitioners -----	1 543	431 994	145 359	31 800	6 071
8041	Offices and clinics of chiropractors -----	517	145 061	42 629	9 324	1 774
8042	Offices and clinics of optometrists -----	325	89 236	25 131	5 810	1 214
8043	Offices and clinics of podiatrists -----	186	40 066	11 959	2 700	549
8049	Offices and clinics of health practitioners, n.e.c. -----	515	157 631	65 640	13 966	2 534
805	Nursing and personal care facilities -----	481	1 439 395	754 877	184 286	40 904
8051	Skilled nursing care facilities -----	313	1 209 070	633 876	154 524	33 261
8052	Intermediate care facilities -----	118	186 776	102 485	25 095	6 251
8059	Nursing and personal care facilities, n.e.c. -----	50	43 549	18 516	4 667	1 392
806	Hospitals -----	25	415 499	192 059	45 590	7 220
8062	General medical and surgical hospitals -----	4	105 703	38 176	8 774	1 677
8063, 9	Specialty hospitals -----	21	309 796	153 883	36 816	5 543
8063	Psychiatric hospitals -----	12	124 691	54 436	12 600	2 168
8069	Specialty hospitals, except psychiatric -----	9	185 105	99 447	24 216	3 375
807, 8, 9	Other health services -----	783	981 733	364 402	83 309	17 440
807	Medical and dental laboratories -----	354	467 251	157 360	37 126	5 411
8071	Medical laboratories -----	217	431 594	141 833	33 424	4 717
8072	Dental laboratories -----	137	35 657	15 527	3 702	694
808	Home health care services -----	159	268 282	120 840	26 116	9 008
809	Miscellaneous health and allied services, n.e.c. -----	270	246 200	86 202	20 067	3 021
8092	Kidney dialysis centers -----	16	(D)	(D)	(D)	EE
8093	Specialty outpatient facilities, n.e.c. -----	167	150 654	55 778	13 168	2 079
8099	Health and allied services, n.e.c. -----	87	(D)	(D)	(D)	FF
<b>81</b>	<b>Legal services -----</b>	<b>4 046</b>	<b>3 207 343</b>	<b>1 175 539</b>	<b>253 486</b>	<b>27 191</b>
<b>823, 4, 9</b>	<b>Selected educational services -----</b>	<b>432</b>	<b>239 221</b>	<b>68 481</b>	<b>15 638</b>	<b>3 394</b>
823	Libraries -----	-	-	-	-	-
824	Vocational schools -----	116	70 104	25 570	6 480	1 017
8243	Data processing schools -----	49	35 383	11 692	3 003	379
8244	Business and secretarial schools -----	17	9 211	3 015	750	163
8249	Vocational schools, n.e.c. -----	50	25 510	10 863	2 727	475
829	Schools and educational services, n.e.c. -----	316	169 117	42 911	9 158	2 377
<b>83</b>	<b>Social services -----</b>	<b>1 246</b>	<b>308 373</b>	<b>147 527</b>	<b>34 292</b>	<b>11 281</b>
835	Child day care services -----	840	127 804	65 271	15 762	6 044
832, 3, 6, 9	Other social services -----	406	180 569	82 256	18 530	5 237
832	Individual and family social services -----	144	56 548	28 695	6 181	1 907
833	Job training and vocational rehabilitation services -----	44	38 561	17 965	4 006	919
836	Residential care -----	169	65 546	30 455	7 107	2 184
839	Social services, n.e.c. -----	49	19 914	5 141	1 236	227
<b>87 ex. 8733</b>	<b>Engineering, accounting, research, management, and related services (except noncommercial research organizations) -----</b>	<b>6 564</b>	<b>9 034 943</b>	<b>3 721 863</b>	<b>870 278</b>	<b>83 695</b>
871	Engineering, architectural, and surveying services -----	1 989	4 042 875	1 613 853	384 301	35 149
8711	Engineering services -----	1 264	3 444 345	1 377 439	330 031	28 815
8712	Architectural services -----	530	540 265	206 838	48 081	5 197
8713	Surveying services -----	195	58 265	29 576	6 189	1 137
872	Accounting, auditing, and bookkeeping services -----	1 689	1 097 931	457 224	108 131	13 982
873 ex. 8733	Research, development, and testing services (except noncommercial research organizations) -----	552	1 289 849	518 364	117 889	12 636
8731	Commercial physical and biological research -----	257	776 350	312 656	68 426	5 972
8731 pt.	Commercial physical research -----	145	321 304	155 886	34 142	2 909
8731 pt.	Commercial medical and biological research -----	112	455 046	156 770	34 284	3 063
8732	Commercial economic, sociological, and educational research -----	173	329 730	127 940	30 122	4 030
8734	Testing laboratories -----	122	183 769	77 768	19 341	2 634
874	Management and public relations services -----	2 334	2 604 288	1 132 422	259 957	21 928
8741	Management services -----	523	660 620	261 714	63 158	6 889
8742	Management consulting services -----	1 331	1 578 919	733 198	167 506	11 667
8743	Public relations services -----	133	87 801	33 700	7 433	778
8744	Facilities support management services -----	18	15 854	5 636	1 031	166
8748	Business consulting services, n.e.c. -----	329	261 094	98 174	20 829	2 428
<b>89</b>	<b>Services, n.e.c. -----</b>	<b>397</b>	<b>241 181</b>	<b>101 930</b>	<b>23 550</b>	<b>2 686</b>
8999 pt.	Scientific and related consulting services, except environmental -----	101	77 424	32 092	7 684	716
8999 pt.	Other services -----	296	163 757	69 838	15 866	1 970
8999 pt.	Environmental consulting -----	123	121 305	53 306	12 071	1 481
8999 pt.	Authors, composers, and other arts-related services -----	57	11 728	3 780	861	104
8999 pt.	Other services, n.e.c. -----	116	30 724	12 752	2 934	385

**CT-66 CONNECTICUT**

**SERVICE INDUSTRIES—GEOGRAPHIC AREA SERIES**

Table 7a. **Summary Statistics for Firms Subject to Federal Income Tax for Metropolitan Areas: 1992—Con.**

[Includes only establishments with payroll. For meaning of abbreviations and symbols, see introductory text. For explanation of terms and comparability of 1987 and 1992 censuses, see appendix A. For definitions of CMSA's, MSA's, and PMSA's, see appendix D]

SIC code	Geographic area and kind of business or operation	Establishments (number)	Receipts (\$1,000)	Annual payroll (\$1,000)	First-quarter payroll (\$1,000)	Paid employees for pay period including March 12 (number)
	<b>BOSTON-WORCESTER-LAWRENCE, MA-NH-ME-CT CMSA—Con.</b>					
	<b>Boston, MA-NH PMSA</b>					
	<b>Total</b> -----	<b>28 643</b>	<b>29 450 676</b>	<b>11 406 870</b>	<b>2 625 546</b>	<b>373 169</b>
	(See appropriate State for SIC detail.)					
	<b>Brockton, MA PMSA</b>					
	<b>Total</b> -----	<b>1 334</b>	<b>756 081</b>	<b>300 368</b>	<b>68 009</b>	<b>13 635</b>
	(See appropriate State for SIC detail.)					
	<b>Fitchburg-Leominster, MA PMSA</b>					
	<b>Total</b> -----	<b>773</b>	<b>291 369</b>	<b>112 568</b>	<b>25 890</b>	<b>5 809</b>
	(See appropriate State for SIC detail.)					
	<b>Lawrence, MA-NH PMSA</b>					
	<b>Total</b> -----	<b>2 307</b>	<b>1 623 564</b>	<b>597 810</b>	<b>138 787</b>	<b>24 182</b>
	(See appropriate State for SIC detail.)					
	<b>Lowell, MA-NH PMSA</b>					
	<b>Total</b> -----	<b>1 686</b>	<b>1 181 958</b>	<b>451 915</b>	<b>107 658</b>	<b>16 919</b>
	(See appropriate State for SIC detail.)					
	<b>Manchester, NH PMSA</b>					
	<b>Total</b> -----	<b>1 612</b>	<b>1 084 136</b>	<b>449 221</b>	<b>95 602</b>	<b>18 819</b>
	(See appropriate State for SIC detail.)					
	<b>Nashua, NH PMSA</b>					
	<b>Total</b> -----	<b>1 407</b>	<b>653 351</b>	<b>269 867</b>	<b>60 733</b>	<b>11 031</b>
	(See appropriate State for SIC detail.)					
	<b>New Bedford, MA PMSA</b>					
	<b>Total</b> -----	<b>1 033</b>	<b>413 777</b>	<b>167 741</b>	<b>37 272</b>	<b>8 343</b>
	(See appropriate State for SIC detail.)					
	<b>Portsmouth-Rochester, NH-ME PMSA</b>					
	<b>Total</b> -----	<b>1 894</b>	<b>908 608</b>	<b>377 340</b>	<b>81 865</b>	<b>18 750</b>
	(See appropriate State for SIC detail.)					

**Table 7a. Summary Statistics for Firms Subject to Federal Income Tax for Metropolitan Areas: 1992—Con.**

[Includes only establishments with payroll. For meaning of abbreviations and symbols, see introductory text. For explanation of terms and comparability of 1987 and 1992 censuses, see appendix A. For definitions of CMSA's, MSA's, and PMSA's, see appendix D]

SIC code	Geographic area and kind of business or operation	Establishments (number)	Receipts (\$1,000)	Annual payroll (\$1,000)	First-quarter payroll (\$1,000)	Paid employees for pay period including March 12 (number)
	<b>BOSTON-WORCESTER-LAWRENCE, MA-NH-ME-CT CMSA—Con.</b>					
	<b>Worcester, MA-CT PMSA</b>					
	<b>Total -----</b>	<b>3 044</b>	<b>1 866 029</b>	<b>738 691</b>	<b>170 757</b>	<b>33 302</b>
<b>70 ex. 704</b>	<b>Hotels, rooming houses, camps, and other lodging places (except membership lodging) -----</b>	<b>52</b>	<b>55 034</b>	<b>15 093</b>	<b>3 479</b>	<b>1 423</b>
7011	Hotels and motels -----	39	49 780	14 045	3 318	1 340
7011 pt.	Hotels -----	15	26 173	7 530	1 795	671
7011 pt.	Hotels, 25 guestrooms or more -----	11	25 384	7 403	1 770	660
7011 pt.	Hotels, less than 25 guestrooms -----	4	789	127	25	11
7011 pt.	Motels, motor hotels, and tourist courts -----	24	23 607	6 515	1 523	669
7011 pt.	Motels, tourist courts -----	16	7 405	2 180	515	212
7011 pt.	Motor hotels -----	8	16 202	4 335	1 008	457
702, 3	Other lodging places -----	13	5 254	1 048	161	83
702	Rooming and boarding houses -----	4	519	126	28	11
703	Camps and recreational vehicle parks -----	9	4 735	922	133	72
<b>72</b>	<b>Personal services -----</b>	<b>407</b>	<b>79 328</b>	<b>25 143</b>	<b>5 993</b>	<b>2 176</b>
721	Laundry, cleaning, and garment services -----	80	26 844	8 190	1 933	608
7211	Power laundries, family and commercial* -----	2	(D)	(D)	(D)	AA
7213	Linen supply* -----	1	(D)	(D)	(D)	CC
7215	Coin-operated laundries and drycleaning -----	20	1 972	355	93	61
7216	Drycleaning plants, except rug cleaning* -----	32	8 157	3 108	745	273
7217	Carpet and upholstery cleaning -----	8	872	157	41	22
7218	Industrial launderers* -----	3	(D)	(D)	(D)	BB
7212, 9	Other laundry, cleaning, and garment services* -----	14	2 297	401	87	32
7212	Garment pressing, and agents for laundries and drycleaners -----	7	1 821	302	64	22
7219	Laundry and garment services, n.e.c.* -----	7	476	99	23	10
722	Photographic studios, portrait -----	23	5 240	1 234	288	101
723, 4	Beauty and barber shops -----	234	23 425	9 393	2 195	868
723	Beauty shops -----	221	22 346	8 904	2 103	833
724	Barber shops -----	13	1 079	489	92	35
725	Shoe repair shops and shoeshine parlors -----	3	(D)	(D)	(D)	AA
726	Funeral service and crematories -----	41	16 127	3 607	718	115
729	Miscellaneous personal services -----	26	(D)	(D)	(D)	EE
7291	Tax return preparation services -----	9	2 102	1 212	531	358
7299	Miscellaneous personal services, n.e.c. -----	17	(D)	(D)	(D)	CC
<b>73</b>	<b>Business services -----</b>	<b>516</b>	<b>453 038</b>	<b>181 702</b>	<b>42 198</b>	<b>8 856</b>
731	Advertising -----	26	9 559	3 346	752	126
7311	Advertising agencies -----	23	7 101	2 061	467	85
7312	Outdoor advertising services -----	1	(D)	(D)	(D)	AA
7313	Radio, television, publishers' advertising representatives -----	1	(D)	(D)	(D)	BB
7319	Advertising, n.e.c. -----	1	(D)	(D)	(D)	AA
732	Consumer credit reporting agencies, mercantile reporting agencies, and adjustment and collection agencies -----	12	4 713	2 399	617	121
7322	Adjustment and collection services -----	12	4 713	2 399	617	121
7323	Credit reporting services -----	-	-	-	-	-
733	Mailing, reproduction, commercial art and photography, and stenographic services -----	37	9 606	3 137	719	174
7331	Direct mail advertising services -----	4	2 040	746	176	59
7334	Photocopying and duplicating services -----	3	879	103	24	7
7335, 6	Commercial photography, art, and graphics -----	18	4 478	1 198	259	60
7335	Commercial photography -----	6	1 033	224	22	13
7336	Commercial art and graphic design -----	12	3 445	974	237	47
7338	Secretarial and court reporting services -----	12	2 209	1 090	260	48
734	Services to dwellings and other buildings -----	113	22 530	9 710	2 307	1 001
7342	Disinfecting and pest control services -----	14	4 115	1 599	278	78
7349	Building cleaning and maintenance services, n.e.c. -----	99	18 415	8 111	2 029	923
735	Miscellaneous equipment rental and leasing -----	34	43 763	9 709	2 117	440
7352	Medical equipment rental and leasing -----	4	7 226	1 479	345	76
7353	Heavy construction equipment rental and leasing -----	5	2 079	411	76	21
7359	Equipment rental and leasing, n.e.c. -----	25	34 458	7 819	1 696	343
736	Personnel supply services -----	67	61 580	43 208	9 700	3 848
7361	Employment agencies -----	18	3 630	1 888	393	94
7363	Help supply services -----	49	57 950	41 320	9 307	3 754
7363 pt.	Temporary help supply -----	43	56 294	40 007	8 973	3 705
7363 pt.	Help supply, except temporary -----	6	1 656	1 313	334	49
737	Computer programming, data processing, and other computer related services -----	101	242 189	88 612	20 798	1 741
7371, 2, 3	Computer programming, prepackaged software, and integrated systems -----	64	188 824	71 159	16 667	1 311
7371	Computer programming services -----	38	22 620	10 500	2 375	210
7372	Prepackaged software -----	17	78 245	43 153	10 834	820
7373	Computer integrated systems -----	9	87 959	17 506	3 458	281
7374, 5, 6	Data processing services -----	8	(D)	(D)	(D)	CC
7374, 5	Computer processing, information retrieval -----	8	(D)	(D)	(D)	CC
7376	Computer facilities management services -----	-	-	-	-	-
7377, 8, 9	Computer rental and leasing, maintenance, and related services, n.e.c. -----	29	(D)	(D)	(D)	CC
7377	Computer rental and leasing -----	4	(D)	(D)	(D)	AA
7378	Computer maintenance and repair -----	7	2 548	769	247	29
7379	Computer related services, n.e.c. -----	18	(D)	(D)	(D)	CC

**Table 7a. Summary Statistics for Firms Subject to Federal Income Tax for Metropolitan Areas: 1992—Con.**

[Includes only establishments with payroll. For meaning of abbreviations and symbols, see introductory text. For explanation of terms and comparability of 1987 and 1992 censuses, see appendix A. For definitions of CMSA's, MSA's, and PMSA's, see appendix D]

SIC code	Geographic area and kind of business or operation	Establishments (number)	Receipts (\$1,000)	Annual payroll (\$1,000)	First-quarter payroll (\$1,000)	Paid employees for pay period including March 12 (number)
	<b>BOSTON-WORCESTER-LAWRENCE, MA-NH-ME-CT CMSA—Con.</b>					
	<b>Worcester, MA-CT PMSA —Con.</b>					
<b>73</b>	<b>Business services—Con.</b>					
738	Miscellaneous business services .....	126	59 098	21 581	5 188	1 405
7381, 2	Detective agencies and protective services .....	30	14 017	7 602	1 596	602
7381	Detective, guard, and armored car services .....	28	(D)	(D)	(D)	FF
7382	Security systems services .....	2	(D)	(D)	(D)	BB
7383	News syndicates .....	1	(D)	(D)	(D)	AA
7384	Photofinishing laboratories* .....	14	4 476	1 431	340	73
7389	Business services, n.e.c. ....	81	(D)	(D)	(D)	FF
7389 pt.	Sign painting shops .....	4	1 233	263	66	20
7389 pt.	Interior designing .....	4	(D)	(D)	(D)	AA
7389 pt.	Telephone answering services .....	6	1 298	594	137	48
7389 pt.	Other business services .....	67	35 545	11 220	2 929	642
<b>75</b>	<b>Automotive repair, services, and parking .....</b>	<b>326</b>	<b>182 047</b>	<b>35 645</b>	<b>8 710</b>	<b>1 621</b>
751	Automotive rental and leasing, without drivers .....	22	84 003	10 791	2 577	335
7513	Truck rental and leasing, without drivers .....	10	(D)	(D)	(D)	EE
7514, 5	Passenger car rental and leasing .....	10	(D)	(D)	(D)	BB
7514	Passenger car rental .....	9	(D)	(D)	(D)	BB
7515	Passenger car leasing .....	1	(D)	(D)	(D)	AA
7519	Utility trailer and recreational vehicle rental .....	2	(D)	(D)	(D)	AA
752	Automobile parking .....	16	6 249	1 364	370	108
753	Automotive repair shops .....	256	82 941	20 827	5 123	1 016
7532	Top, body, and upholstery repair shops and paint shops .....	90	32 423	8 472	2 063	404
7532 pt.	Top and body repair shops .....	87	31 937	8 332	2 025	397
7532 pt.	Paint shops .....	3	486	140	38	7
7538	General automotive repair shops .....	117	34 295	8 286	2 095	424
7538 pt.	General automotive repair shops, except diesel .....	104	30 652	7 306	1 837	375
7538 pt.	Diesel repair shops .....	13	3 643	980	258	49
7533, 4, 6, 7, 9	Other automotive repair shops .....	49	16 223	4 069	965	188
7533	Automotive exhaust system repair shops .....	7	2 797	697	164	31
7534	Tire retreading and repair shops .....	2	(D)	(D)	(D)	AA
7536	Automotive glass replacement shops .....	9	2 344	582	126	28
7537	Automotive transmission repair shops .....	13	3 484	1 184	291	59
7539	Automotive repair shops, n.e.c. ....	18	(D)	(D)	(D)	BB
7539 pt.	Radiator repair .....	7	2 138	530	100	21
7539 pt.	Brake, front end, and wheel alignment .....	7	4 078	818	219	31
7539 pt.	Automotive electrical and fuel system services .....	3	(D)	(D)	(D)	AA
7539 pt.	Other automotive repair shops, n.e.c. ....	1	(D)	(D)	(D)	AA
754	Automotive services, except repair .....	32	8 854	2 663	640	162
7542	Carwashes .....	18	3 275	1 153	268	49
7549	Automotive services, except repair and carwashes .....	14	5 579	1 510	372	113
<b>76</b>	<b>Miscellaneous repair services .....</b>	<b>120</b>	<b>45 326</b>	<b>13 775</b>	<b>3 169</b>	<b>552</b>
762	Electrical repair shops .....	31	14 981	5 216	1 278	216
7622	Radio and television repair shops .....	7	2 040	308	72	14
7623, 9	Other electrical and electronic repair shops .....	24	12 941	4 908	1 206	202
7623	Refrigeration and air-conditioning service and repair shops .....	6	3 939	597	135	23
7629	Electrical and electronic repair shops, n.e.c. ....	18	9 002	4 311	1 071	179
763	Watch, clock, and jewelry repair .....	3	(D)	(D)	(D)	AA
764	Reupholstery and furniture repair .....	5	(D)	(D)	(D)	AA
769	Miscellaneous repair and related services .....	81	29 483	8 322	1 833	315
7692	Welding repair .....	11	2 171	615	143	24
7694	Armature rewinding shops .....	5	3 732	1 342	346	55
7699	Repair shops and related services, n.e.c. ....	65	23 580	6 365	1 344	236
<b>78, 79, 84</b>	<b>Amusement and recreation services, including motion pictures and museums .....</b>	<b>165</b>	<b>64 293</b>	<b>15 777</b>	<b>3 754</b>	<b>2 188</b>
781, 2	Motion picture production, distribution, and services .....	4	(D)	(D)	(D)	BB
783	Motion picture theaters .....	11	7 318	1 195	273	126
7832	Motion picture theaters, except drive-in .....	9	(D)	(D)	(D)	CC
7833	Drive-in motion picture theaters .....	2	(D)	(D)	(D)	AA
784	Video tape rental .....	43	6 964	1 202	303	192
792	Theatrical producers (except motion picture), bands, orchestras, and entertainers .....	6	(D)	(D)	(D)	AA
7922	Theatrical producers (except motion picture) and miscellaneous theatrical services .....	3	(D)	(D)	(D)	AA
7929	Bands, orchestras, actors, and other entertainers and entertainment groups .....	3	(D)	(D)	(D)	AA
793	Bowling centers .....	9	4 013	1 267	278	123

**Table 7a. Summary Statistics for Firms Subject to Federal Income Tax for Metropolitan Areas: 1992—Con.**

[Includes only establishments with payroll. For meaning of abbreviations and symbols, see introductory text. For explanation of terms and comparability of 1987 and 1992 censuses, see appendix A. For definitions of CMSA's, MSA's, and PMSA's, see appendix D]

SIC code	Geographic area and kind of business or operation	Establishments (number)	Receipts (\$1,000)	Annual payroll (\$1,000)	First-quarter payroll (\$1,000)	Paid employees for pay period including March 12 (number)
	<b>BOSTON-WORCESTER-LAWRENCE, MA-NH-ME-CT CMSA—Con.</b>					
	<b>Worcester, MA-CT PMSA—Con.</b>					
<b>78, 79, 84</b>	<b>Amusement and recreation services, including motion pictures and museums—Con.</b>					
79 ex. 792, 3, 84	Commercial sports and other amusement and recreation services, including museums -----	92	43 427	11 344	2 722	1 702
794	Commercial sports -----	1	(D)	(D)	(D)	AA
7941	Professional sports clubs, managers, promoters -----	—	—	—	—	—
7948	Racing, including track operation -----	1	(D)	(D)	(D)	AA
79 ex. 792, 3, 4, 84	Other amusement and recreation services, including museums ----	91	(D)	(D)	(D)	GG
791	Dance studios, schools, and halls -----	14	2 143	801	204	85
7991	Physical fitness facilities -----	18	7 314	1 591	417	182
7992	Public golf courses -----	8	4 501	1 131	157	69
7993	Coin-operated amusement devices -----	5	984	148	28	18
7996	Amusement parks -----	—	—	—	—	—
7997	Membership sports and recreation clubs -----	18	11 952	3 691	518	213
7999, 84	Amusement and recreation services, including museums, n.e.c. -	28	(D)	(D)	(D)	GG
7999 pt.	Concession operators of amusement devices and rides -----	—	—	—	—	—
7999 pt., 84	Carnivals, circuses, and fairs -----	—	—	—	—	—
	Other recreation and amusements, including museums -----	28	(D)	(D)	(D)	GG
<b>80</b>	<b>Health services -----</b>	<b>742</b>	<b>619 360</b>	<b>302 524</b>	<b>68 399</b>	<b>11 036</b>
801	Offices and clinics of doctors of medicine -----	296	266 522	145 911	32 182	3 267
8011 pt.	Offices of doctors of medicine -----	288	260 836	142 544	31 522	3 220
8011 pt.	General medical clinics -----	8	5 686	3 367	660	47
802	Offices and clinics of dentists -----	206	68 394	26 254	5 776	1 137
803	Offices and clinics of doctors of osteopathy -----	4	(D)	(D)	(D)	BB
804	Offices and clinics of other health practitioners -----	116	27 284	8 587	1 962	419
8041	Offices and clinics of chiropractors -----	37	10 498	2 964	645	142
8042	Offices and clinics of optometrists -----	28	6 262	1 495	354	89
8043	Offices and clinics of podiatrists -----	17	3 448	1 199	317	65
8049	Offices and clinics of health practitioners, n.e.c. -----	34	7 076	2 929	646	123
805	Nursing and personal care facilities -----	53	146 148	77 170	18 826	4 361
8051	Skilled nursing care facilities -----	36	124 718	65 970	16 106	3 647
8052	Intermediate care facilities -----	6	15 451	8 248	1 936	470
8059	Nursing and personal care facilities, n.e.c. -----	11	5 979	2 952	784	244
806	Hospitals -----	2	(D)	(D)	(D)	FF
8062	General medical and surgical hospitals -----	—	—	—	—	—
8063, 9	Specialty hospitals -----	2	(D)	(D)	(D)	FF
807, 8, 9	Other health services -----	65	(D)	(D)	(D)	GG
807	Medical and dental laboratories -----	34	54 452	20 892	4 374	705
8071	Medical laboratories -----	22	51 266	19 359	3 964	630
8072	Dental laboratories -----	12	3 186	1 533	410	75
808	Home health care services -----	15	10 741	5 351	955	412
809	Miscellaneous health and allied services, n.e.c. -----	16	(D)	(D)	(D)	CC
8092	Kidney dialysis centers -----	7	—	—	—	—
8093	Specialty outpatient facilities, n.e.c. -----	7	9 209	2 637	577	85
8099	Health and allied services, n.e.c. -----	9	(D)	(D)	(D)	BB
<b>81</b>	<b>Legal services -----</b>	<b>265</b>	<b>134 578</b>	<b>47 171</b>	<b>10 494</b>	<b>1 466</b>
<b>823, 4, 9</b>	<b>Selected educational services -----</b>	<b>33</b>	<b>(D)</b>	<b>(D)</b>	<b>(D)</b>	<b>CC</b>
823	Libraries -----	—	—	—	—	—
824	Vocational schools -----	11	2 069	940	302	72
829	Schools and educational services, n.e.c. -----	22	(D)	(D)	(D)	CC
<b>83</b>	<b>Social services -----</b>	<b>76</b>	<b>20 008</b>	<b>9 258</b>	<b>2 087</b>	<b>650</b>
835	Child day care services -----	51	6 416	3 112	757	297
832, 3, 6, 9	Other social services -----	25	13 592	6 146	1 330	353
<b>87 ex. 8733</b>	<b>Engineering, accounting, research, management, and related services (except noncommercial research organizations) -----</b>	<b>321</b>	<b>196 810</b>	<b>87 166</b>	<b>20 567</b>	<b>2 958</b>
871	Engineering, architectural, and surveying services -----	100	51 375	20 460	4 699	555
8711	Engineering services -----	66	41 948	16 693	3 890	412
8712	Architectural services -----	18	5 916	1 892	431	66
8713	Surveying services -----	16	3 511	1 875	378	77
872	Accounting, auditing, and bookkeeping services -----	108	58 508	27 179	6 885	1 136
873 ex. 8733	Research, development, and testing services (except noncommercial research organizations) -----	23	25 677	11 123	2 523	390
8731	Commercial physical and biological research -----	5	(D)	(D)	(D)	BB
8732	Commercial economic, sociological, and educational research ----	1	(D)	(D)	(D)	AA
8734	Testing laboratories -----	17	18 562	7 666	1 734	309
874	Management and public relations services -----	90	61 250	28 404	6 460	877
8741	Management services -----	22	26 171	12 017	3 050	564
8742	Management consulting services -----	56	28 683	14 803	3 068	255
8743	Public relations services -----	3	(D)	(D)	(D)	AA
8744	Facilities support management services -----	—	—	—	—	—
8748	Business consulting services, n.e.c. -----	9	(D)	(D)	(D)	BB
<b>89</b>	<b>Services, n.e.c. -----</b>	<b>21</b>	<b>(D)</b>	<b>(D)</b>	<b>(D)</b>	<b>CC</b>

**CT-70 CONNECTICUT**

**SERVICE INDUSTRIES—GEOGRAPHIC AREA SERIES**

**Table 7a. Summary Statistics for Firms Subject to Federal Income Tax for Metropolitan Areas: 1992 — Con.**

[Includes only establishments with payroll. For meaning of abbreviations and symbols, see introductory text. For explanation of terms and comparability of 1987 and 1992 censuses, see appendix A. For definitions of CMSA's, MSA's, and PMSA's, see appendix D]

SIC code	Geographic area and kind of business or operation	Establishments (number)	Receipts (\$1,000)	Annual payroll (\$1,000)	First-quarter payroll (\$1,000)	Paid employees for pay period including March 12 (number)
<b>HARTFORD, CT MSA</b>						
	<b>Total -----</b>	<b>8 723</b>	<b>6 184 658</b>	<b>2 515 668</b>	<b>568 671</b>	<b>93 236</b>
<b>70 ex. 704</b>	<b>Hotels, rooming houses, camps, and other lodging places (except membership lodging) -----</b>	<b>112</b>	<b>127 702</b>	<b>42 972</b>	<b>9 952</b>	<b>3 088</b>
7011	Hotels and motels -----	89	123 986	42 147	9 846	3 052
7011 pt.	Hotels -----	34	97 550	35 499	8 262	2 362
7011 pt.	Hotels, 25 guestrooms or more -----	34	97 550	35 499	8 262	2 362
7011 pt.	Hotels, less than 25 guestrooms -----	—	—	—	—	—
7011 pt.	Motels, motor hotels, and tourist courts -----	55	26 436	6 648	1 584	690
7011 pt.	Motels, tourist courts -----	42	18 984	4 805	1 125	478
7011 pt.	Motor hotels -----	13	7 452	1 843	459	212
702, 3	Other lodging places -----	23	3 716	825	106	36
702	Rooming and boarding houses -----	8	610	244	53	19
703	Camps and recreational vehicle parks -----	15	3 106	581	53	17
<b>72</b>	<b>Personal services -----</b>	<b>1 147</b>	<b>242 631</b>	<b>84 863</b>	<b>20 323</b>	<b>6 501</b>
721	Laundry, cleaning, and garment services -----	247	90 182	29 180	6 786	1 886
7211	Power laundries, family and commercial* -----	9	5 809	2 692	594	180
7213	Linen supply* -----	8	14 803	6 287	1 505	322
7215	Coin-operated laundries and drycleaning -----	55	23 596	3 541	825	259
7216	Drycleaning plants, except rug cleaning* -----	105	26 957	10 237	2 416	735
7217	Carpet and upholstery cleaning -----	25	4 038	1 424	265	95
7218	Industrial laundriers* -----	5	(D)	(D)	(D)	CC
7212, 9	Other laundry, cleaning, and garment services* -----	40	(D)	(D)	(D)	CC
7212	Garment pressing, and agents for laundries and drycleaners -----	23	4 208	863	225	85
7219	Laundry and garment services, n.e.c.* -----	17	(D)	(D)	(D)	BB
722	Photographic studios, portrait -----	41	8 577	2 129	494	183
723, 4	Beauty and barber shops -----	680	76 578	32 910	7 788	2 621
723	Beauty shops -----	623	72 369	31 155	7 366	2 487
724	Barber shops -----	57	4 209	1 755	422	134
725	Shoe repair shops and shoeshine parlors -----	11	491	72	21	10
726	Funeral service and crematories -----	75	38 355	10 634	2 446	398
729	Miscellaneous personal services -----	93	28 448	9 938	2 788	1 403
7291	Tax return preparation services -----	26	5 398	2 265	1 002	680
7299	Miscellaneous personal services, n.e.c. -----	67	23 050	7 673	1 786	723
<b>73</b>	<b>Business services -----</b>	<b>1 482</b>	<b>1 374 084</b>	<b>574 250</b>	<b>129 513</b>	<b>24 056</b>
731	Advertising -----	93	57 714	22 797	5 093	567
7311	Advertising agencies -----	76	46 265	20 356	4 705	511
7312	Outdoor advertising services -----	7	(D)	(D)	(D)	BB
7313	Radio, television, publishers' advertising representatives -----	3	(D)	(D)	(D)	AA
7319	Advertising, n.e.c. -----	7	(D)	(D)	(D)	BB
732	Consumer credit reporting agencies, mercantile reporting agencies, and adjustment and collection agencies -----	27	14 138	5 948	1 258	241
7322	Adjustment and collection services -----	19	8 054	4 409	900	185
7323	Credit reporting services -----	8	6 084	1 539	358	56
733	Mailing, reproduction, commercial art and photography, and stenographic services -----	137	133 548	41 417	9 103	1 433
7331	Direct mail advertising services -----	22	91 451	27 554	5 769	908
7334	Photocopying and duplicating services -----	18	7 777	2 321	536	107
7335, 6	Commercial photography, art, and graphics -----	68	27 070	10 290	2 487	294
7335	Commercial photography -----	12	(D)	(D)	(D)	BB
7336	Commercial art and graphic design -----	56	(D)	(D)	(D)	EE
7338	Secretarial and court reporting services -----	29	7 250	1 252	311	124
734	Services to dwellings and other buildings -----	296	103 858	58 465	13 020	5 049
7342	Disinfecting and pest control services -----	43	9 273	4 068	818	162
7349	Building cleaning and maintenance services, n.e.c. -----	253	94 585	54 397	12 202	4 887
735	Miscellaneous equipment rental and leasing -----	77	79 680	22 569	5 317	916
7352	Medical equipment rental and leasing -----	9	18 574	4 999	1 229	228
7353	Heavy construction equipment rental and leasing -----	9	11 190	3 302	788	92
7359	Equipment rental and leasing, n.e.c. -----	59	49 916	14 268	3 300	596
736	Personnel supply services -----	155	172 147	130 189	27 531	5 955
7361	Employment agencies -----	72	21 734	10 754	2 287	415
7363	Help supply services -----	83	150 413	119 435	25 244	5 540
7363 pt.	Temporary help supply -----	77	(D)	(D)	(D)	HH
7363 pt.	Help supply, except temporary -----	6	(D)	(D)	(D)	FF
737	Computer programming, data processing, and other computer related services -----	371	575 008	200 781	46 105	5 159
7371, 2, 3	Computer programming, prepackaged software, and integrated systems -----	236	323 825	126 669	27 825	2 747
7371	Computer programming services -----	162	145 243	78 330	16 743	1 549
7372	Prepackaged software -----	41	114 930	27 195	6 173	591
7373	Computer integrated systems -----	33	63 652	21 144	4 909	607
7374, 5, 6	Data processing services -----	51	154 505	41 093	9 878	1 585
7374, 5	Computer processing, information retrieval -----	46	(D)	(D)	(D)	GG
7376	Computer facilities management services -----	5	(D)	(D)	(D)	AA
7377, 8, 9	Computer rental and leasing, maintenance, and related services, n.e.c. -----	84	96 678	33 019	8 402	827
7377	Computer rental and leasing -----	6	(D)	(D)	(D)	AA
7378	Computer maintenance and repair -----	31	(D)	(D)	(D)	EE
7379	Computer related services, n.e.c. -----	47	(D)	(D)	(D)	EE

**Table 7a. Summary Statistics for Firms Subject to Federal Income Tax for Metropolitan Areas: 1992 — Con.**

[Includes only establishments with payroll. For meaning of abbreviations and symbols, see introductory text. For explanation of terms and comparability of 1987 and 1992 censuses, see appendix A. For definitions of CMSA's, MSA's, and PMSA's, see appendix D]

SIC code	Geographic area and kind of business or operation	Establishments (number)	Receipts (\$1,000)	Annual payroll (\$1,000)	First-quarter payroll (\$1,000)	Paid employees for pay period including March 12 (number)
<b>HARTFORD, CT MSA — Con.</b>						
<b>73</b>	<b>Business services—Con.</b>					
738	Miscellaneous business services .....	326	237 991	92 084	22 086	4 736
7381, 2	Detective agencies and protective services .....	52	75 225	41 209	10 201	2 554
7381	Detective, guard, and armored car services .....	39	(D)	(D)	(D)	GG
7382	Security systems services .....	13	(D)	(D)	(D)	EE
7383	News syndicates .....	3	(D)	(D)	(D)	BB
7384	Photofinishing laboratories* .....	47	41 978	10 720	2 380	508
7389	Business services, n.e.c. ....	224	(D)	(D)	(D)	GG
7389 pt.	Sign painting shops .....	9	2 047	666	202	42
7389 pt.	Interior designing .....	17	12 626	4 160	1 041	100
7389 pt.	Telephone answering services .....	18	4 388	2 263	537	211
7389 pt.	Other business services .....	180	(D)	(D)	(D)	GG
<b>75</b>	<b>Automotive repair, services, and parking .....</b>	<b>802</b>	<b>438 706</b>	<b>93 066</b>	<b>22 436</b>	<b>4 477</b>
751	Automotive rental and leasing, without drivers .....	52	152 024	20 214	4 848	910
7513	Truck rental and leasing, without drivers .....	17	(D)	(D)	(D)	EE
7514, 5	Passenger car rental and leasing .....	33	85 802	11 576	2 737	603
7514	Passenger car rental .....	28	(D)	(D)	(D)	FF
7515	Passenger car leasing .....	5	(D)	(D)	(D)	BB
7519	Utility trailer and recreational vehicle rental .....	2	(D)	(D)	(D)	AA
752	Automobile parking .....	53	34 957	5 171	1 214	413
753	Automotive repair shops .....	593	217 286	58 394	14 063	2 493
7532	Top, body, and upholstery repair shops and paint shops .....	186	69 302	19 871	4 960	837
7532 pt.	Top and body repair shops .....	178	67 247	19 091	4 771	804
7532 pt.	Paint shops .....	8	2 055	780	189	33
7538	General automotive repair shops .....	288	100 165	25 940	6 142	1 146
7538 pt.	General automotive repair shops, except diesel .....	266	89 859	22 906	5 425	1 042
7538 pt.	Diesel repair shops .....	22	10 306	3 034	717	104
7533, 4, 6, 7, 9	Other automotive repair shops .....	119	47 819	12 583	2 961	510
7533	Automotive exhaust system repair shops .....	34	15 640	3 747	823	156
7534	Tire retreading and repair shops .....	4	(D)	(D)	(D)	BB
7536	Automotive glass replacement shops .....	27	12 229	2 691	673	112
7537	Automotive transmission repair shops .....	27	7 429	2 559	628	101
7539	Automotive repair shops, n.e.c. ....	27	(D)	(D)	(D)	CC
7539 pt.	Radiator repair .....	11	2 147	423	101	25
7539 pt.	Brake, front end, and wheel alignment .....	8	4 790	1 817	448	65
7539 pt.	Automotive electrical and fuel system services .....	8	(D)	(D)	(D)	BB
7539 pt.	Other automotive repair shops, n.e.c. ....	—	—	—	—	—
754	Automotive services, except repair .....	104	34 439	9 287	2 311	661
7542	Carwashes .....	56	16 983	3 741	987	279
7549	Automotive services, except repair and carwashes .....	48	17 456	5 546	1 324	382
<b>76</b>	<b>Miscellaneous repair services .....</b>	<b>315</b>	<b>132 120</b>	<b>47 698</b>	<b>11 588</b>	<b>1 712</b>
762	Electrical repair shops .....	100	47 727	16 443	4 058	658
7622	Radio and television repair shops .....	25	8 778	3 732	928	148
7623, 9	Other electrical and electronic repair shops .....	75	38 949	12 711	3 130	510
7623	Refrigeration and air-conditioning service and repair shops .....	15	(D)	(D)	(D)	CC
7629	Electrical and electronic repair shops, n.e.c. ....	60	(D)	(D)	(D)	EE
763	Watch, clock, and jewelry repair .....	7	991	418	105	19
764	Reupholstery and furniture repair .....	23	4 674	1 852	387	110
769	Miscellaneous repair and related services .....	185	78 728	28 985	7 038	925
7692	Welding repair .....	28	11 073	4 126	1 324	134
7694	Armature rewinding shops .....	11	11 031	6 064	1 283	112
7699	Repair shops and related services, n.e.c. ....	146	56 624	18 795	4 431	679
<b>78, 79, 84</b>	<b>Amusement and recreation services, including motion pictures and museums .....</b>	<b>453</b>	<b>195 938</b>	<b>59 617</b>	<b>14 624</b>	<b>4 739</b>
781, 2	Motion picture production, distribution, and services .....	27	14 028	3 216	704	91
783	Motion picture theaters .....	19	(D)	(D)	(D)	EE
7832	Motion picture theaters, except drive-in .....	17	(D)	(D)	(D)	EE
7833	Drive-in motion picture theaters .....	2	(D)	(D)	(D)	BB
784	Video tape rental .....	105	23 946	4 612	1 172	765
792	Theatrical producers (except motion picture), bands, orchestras, and entertainers .....	24	(D)	(D)	(D)	BB
7922	Theatrical producers (except motion picture) and miscellaneous theatrical services .....	10	(D)	(D)	(D)	BB
7929	Bands, orchestras, actors, and other entertainers and entertainment groups .....	14	(D)	(D)	(D)	BB
793	Bowling centers .....	22	(D)	(D)	(D)	EE
79 ex. 792, 3, 84	Commercial sports and other amusement and recreation services, including museums .....	256	115 796	42 807	10 840	3 107
794	Commercial sports .....	10	20 291	15 126	4 883	255
7941	Professional sports clubs, managers, promoters .....	7	(D)	(D)	(D)	CC
7948	Racing, including track operation .....	3	(D)	(D)	(D)	BB
79 ex. 792, 3, 4, 84	Other amusement and recreation services, including museums .....	246	95 505	27 681	5 957	2 852
791	Dance studios, schools, and halls .....	29	2 716	1 032	280	118
7991	Physical fitness facilities .....	50	(D)	(D)	(D)	FF
7992	Public golf courses .....	21	13 728	4 483	589	142
7993	Coin-operated amusement devices .....	11	8 291	1 552	362	108
7996	Amusement parks .....	1	(D)	(D)	(D)	AA
7997	Membership sports and recreation clubs .....	41	(D)	(D)	(D)	FF
7999, 84	Amusement and recreation services, including museums, n.e.c. ....	93	(D)	(D)	(D)	GG
7999 pt.	Concession operators of amusement devices and rides .....	2	(D)	(D)	(D)	AA
7999 pt.	Carnivals, circuses, and fairs .....	3	(D)	(D)	(D)	AA
7999 pt., 84	Other recreation and amusements, including museums .....	88	(D)	(D)	(D)	GG

**Table 7a. Summary Statistics for Firms Subject to Federal Income Tax for Metropolitan Areas: 1992 — Con.**

[Includes only establishments with payroll. For meaning of abbreviations and symbols, see introductory text. For explanation of terms and comparability of 1987 and 1992 censuses, see appendix A. For definitions of CMSA's, MSA's, and PMSA's, see appendix D]

SIC code	Geographic area and kind of business or operation	Establishments (number)	Receipts (\$1,000)	Annual payroll (\$1,000)	First-quarter payroll (\$1,000)	Paid employees for pay period including March 12 (number)
<b>HARTFORD, CT MSA — Con.</b>						
<b>80</b>	<b>Health services</b> .....	<b>2 269</b>	<b>1 759 812</b>	<b>849 678</b>	<b>187 702</b>	<b>27 312</b>
801	Offices and clinics of doctors of medicine .....	1 024	764 140	398 654	79 214	7 036
8011 pt.	Offices of doctors of medicine .....	1 002	(D)	(D)	(D)	II
8011 pt.	General medical clinics .....	22	(D)	(D)	(D)	EE
802	Offices and clinics of dentists .....	609	241 727	98 286	21 992	3 465
803	Offices and clinics of doctors of osteopathy .....	4	(D)	(D)	(D)	AA
804	Offices and clinics of other health practitioners .....	348	111 759	39 243	8 806	1 419
8041	Offices and clinics of chiropractors .....	103	29 933	7 093	1 664	327
8042	Offices and clinics of optometrists .....	78	24 434	5 156	1 222	286
8043	Offices and clinics of podiatrists .....	54	15 213	6 804	1 336	193
8049	Offices and clinics of health practitioners, n.e.c. ....	113	42 179	20 190	4 584	613
805	Nursing and personal care facilities .....	94	401 657	213 272	53 505	10 780
8051	Skilled nursing care facilities .....	78	374 313	199 048	49 980	10 009
8052	Intermediate care facilities .....	8	(D)	(D)	(D)	FF
8059	Nursing and personal care facilities, n.e.c. ....	8	(D)	(D)	(D)	EE
806	Hospitals .....	1	(D)	(D)	(D)	FF
8062	General medical and surgical hospitals .....	—	—	—	—	—
8063, 9	Specialty hospitals .....	1	(D)	(D)	(D)	FF
807, 8, 9	Other health services .....	189	(D)	(D)	(D)	HH
807	Medical and dental laboratories .....	107	100 655	34 773	8 258	1 223
8071	Medical laboratories .....	74	91 714	30 710	7 369	1 045
8072	Dental laboratories .....	33	8 941	4 063	889	178
808	Home health care services .....	30	49 484	27 136	6 293	1 908
809	Miscellaneous health and allied services, n.e.c. ....	52	(D)	(D)	(D)	FF
8092	Kidney dialysis centers .....	2	(D)	(D)	(D)	BB
8093	Specialty outpatient facilities, n.e.c. ....	31	18 646	9 017	2 280	361
8099	Health and allied services, n.e.c. ....	19	(D)	(D)	(D)	FF
<b>81</b>	<b>Legal services</b> .....	<b>763</b>	<b>599 718</b>	<b>235 913</b>	<b>51 116</b>	<b>5 823</b>
<b>823, 4, 9</b>	<b>Selected educational services</b> .....	<b>72</b>	<b>37 252</b>	<b>14 192</b>	<b>3 365</b>	<b>775</b>
823	Libraries .....	1	(D)	(D)	(D)	AA
824	Vocational schools .....	26	19 228	9 449	2 149	510
829	Schools and educational services, n.e.c. ....	45	(D)	(D)	(D)	EE
<b>83</b>	<b>Social services</b> .....	<b>252</b>	<b>51 364</b>	<b>24 935</b>	<b>6 328</b>	<b>2 348</b>
835	Child day care services .....	178	30 469	15 450	3 782	1 622
832, 3, 6, 9	Other social services .....	74	20 895	9 485	2 546	726
<b>87 ex. 8733</b>	<b>Engineering, accounting, research, management, and related services (except noncommercial research organizations)</b> .....	<b>992</b>	<b>1 179 436</b>	<b>470 071</b>	<b>107 805</b>	<b>11 967</b>
871	Engineering, architectural, and surveying services .....	328	595 035	242 976	54 475	5 014
8711	Engineering services .....	208	516 693	215 709	47 941	4 307
8712	Architectural services .....	72	70 524	23 970	5 879	562
8713	Surveying services .....	48	7 818	3 297	655	145
872	Accounting, auditing, and bookkeeping services .....	335	266 994	111 864	26 752	3 854
873 ex. 8733	Research, development, and testing services (except noncommercial research organizations) .....	55	83 710	29 547	7 101	943
8731	Commercial physical and biological research .....	12	(D)	(D)	(D)	EE
8732	Commercial economic, sociological, and educational research .....	21	(D)	(D)	(D)	EE
8734	Testing laboratories .....	22	(D)	(D)	(D)	EE
874	Management and public relations services .....	274	233 697	85 684	19 477	2 156
8741	Management services .....	77	72 126	27 200	5 790	618
8742	Management consulting services .....	128	114 608	48 429	11 789	1 272
8743	Public relations services .....	23	(D)	(D)	(D)	CC
8744	Facilities support management services .....	—	—	—	—	—
8748	Business consulting services, n.e.c. ....	46	(D)	(D)	(D)	CC
<b>89</b>	<b>Services, n.e.c.</b> .....	<b>64</b>	<b>45 895</b>	<b>18 413</b>	<b>3 919</b>	<b>438</b>
<b>NEW LONDON-NORWICH, CT-RI MSA</b>						
	<b>Total</b> .....	<b>1 978</b>	<b>1 296 562</b>	<b>521 761</b>	<b>110 943</b>	<b>22 083</b>
<b>70 ex. 704</b>	<b>Hotels, rooming houses, camps, and other lodging places (except membership lodging)</b> .....	<b>78</b>	<b>62 016</b>	<b>17 310</b>	<b>3 624</b>	<b>1 293</b>
7011	Hotels and motels .....	64	58 232	16 383	3 527	1 210
7011 pt.	Hotels .....	20	26 945	7 704	1 513	582
7011 pt.	Motels, motor hotels, and tourist courts .....	44	31 287	8 679	2 014	628
702, 3	Other lodging places .....	14	3 784	927	97	83

**Table 7a. Summary Statistics for Firms Subject to Federal Income Tax for Metropolitan Areas: 1992—Con.**

[Includes only establishments with payroll. For meaning of abbreviations and symbols, see introductory text. For explanation of terms and comparability of 1987 and 1992 censuses, see appendix A. For definitions of CMSA's, MSA's, and PMSA's, see appendix D]

SIC code	Geographic area and kind of business or operation	Establishments (number)	Receipts (\$1,000)	Annual payroll (\$1,000)	First-quarter payroll (\$1,000)	Paid employees for pay period including March 12 (number)
<b>NEW LONDON-NORWICH, CT-RI MSA—Con.</b>						
<b>72</b>	<b>Personal services -----</b>	<b>308</b>	<b>42 835</b>	<b>15 823</b>	<b>3 708</b>	<b>1 594</b>
721	Laundry, cleaning, and garment services -----	58	9 970	3 896	894	316
7211	Power laundries, family and commercial* -----	2	(D)	(D)	(D)	BB
7213	Linen supply* -----	1	(D)	(D)	(D)	AA
7215	Coin-operated laundries and drycleaning -----	24	2 600	493	116	73
7216	Drycleaning plants, except rug cleaning* -----	19	5 364	2 500	589	176
7217	Carpet and upholstery cleaning -----	5	668	259	59	14
7218	Industrial launderers* -----	1	(D)	(D)	(D)	AA
7212, 9	Other laundry, cleaning, and garment services* -----	6	338	86	15	12
722	Photographic studios, portrait -----	14	3 468	924	148	63
723, 4	Beauty and barber shops -----	180	18 048	7 546	1 743	728
723	Beauty shops -----	171	17 421	7 284	1 680	708
724	Barber shops -----	9	627	262	63	20
725	Shoe repair shops and shoeshine parlors -----	4	282	61	16	5
726	Funeral service and crematories -----	23	6 983	2 057	469	89
729	Miscellaneous personal services -----	29	4 084	1 339	438	393
<b>73</b>	<b>Business services -----</b>	<b>246</b>	<b>218 204</b>	<b>84 946</b>	<b>21 808</b>	<b>4 403</b>
731	Advertising -----	7	2 109	539	125	20
732	Consumer credit reporting agencies, mercantile reporting agencies, and adjustment and collection agencies -----	3	(D)	(D)	(D)	AA
733	Mailing, reproduction, commercial art and photography, and stenographic services -----	23	6 964	2 767	1 284	258
734	Services to dwellings and other buildings -----	65	17 420	8 694	2 150	673
735	Miscellaneous equipment rental and leasing -----	22	12 272	2 973	682	114
736	Personnel supply services -----	12	11 486	7 984	1 576	390
737	Computer programming, data processing, and other computer related services -----	46	103 447	39 755	10 527	1 502
7371, 2, 3	Computer programming, prepackaged software, and integrated systems -----	26	(D)	(D)	(D)	EE
7374, 5, 6	Data processing services -----	8	(D)	(D)	(D)	GG
7377, 8, 9	Computer rental and leasing, maintenance, and related services, n.e.c. -----	12	(D)	(D)	(D)	BB
738	Miscellaneous business services -----	68	(D)	(D)	(D)	GG
<b>75</b>	<b>Automotive repair, services, and parking -----</b>	<b>162</b>	<b>48 126</b>	<b>11 614</b>	<b>2 641</b>	<b>572</b>
751	Automotive rental and leasing, without drivers -----	11	5 129	1 046	213	43
752	Automobile parking -----	8	646	163	37	13
753	Automotive repair shops -----	122	37 422	8 964	2 091	423
7532	Top, body, and upholstery repair shops and paint shops -----	30	9 113	2 161	530	98
7538	General automotive repair shops -----	67	19 786	4 801	1 124	222
7533, 4, 6, 7, 9	Other automotive repair shops -----	25	8 523	2 002	437	103
754	Automotive services, except repair -----	21	4 929	1 441	300	93
<b>76</b>	<b>Miscellaneous repair services -----</b>	<b>63</b>	<b>19 848</b>	<b>6 044</b>	<b>1 434</b>	<b>247</b>
762	Electrical repair shops -----	17	7 157	2 442	612	99
7622	Radio and television repair shops -----	4	1 933	758	180	27
7623, 9	Other electrical and electronic repair shops -----	13	5 224	1 684	432	72
763	Watch, clock, and jewelry repair -----	—	—	—	—	—
764	Reupholstery and furniture repair -----	10	709	291	76	18
769	Miscellaneous repair and related services -----	36	11 982	3 311	746	130
<b>78, 79, 84</b>	<b>Amusement and recreation services, including motion pictures and museums -----</b>	<b>141</b>	<b>259 146</b>	<b>85 622</b>	<b>11 828</b>	<b>3 639</b>
781, 2	Motion picture production, distribution, and services -----	2	(D)	(D)	(D)	AA
783	Motion picture theaters -----	7	(D)	(D)	(D)	BB
784	Video tape rental -----	37	(D)	(D)	(D)	CC
792	Theatrical producers (except motion picture), bands, orchestras, and entertainers -----	10	(D)	(D)	(D)	BB
793	Bowling centers -----	6	5 257	1 374	357	139
79 ex. 792, 3, 84	Commercial sports and other amusement and recreation services, including museums -----	79	(D)	(D)	(D)	HH
<b>80</b>	<b>Health services -----</b>	<b>491</b>	<b>342 119</b>	<b>161 374</b>	<b>33 827</b>	<b>5 982</b>
801	Offices and clinics of doctors of medicine -----	232	138 999	69 406	12 531	1 403
802	Offices and clinics of dentists -----	123	51 946	22 178	4 712	795
803	Offices and clinics of doctors of osteopathy -----	1	(D)	(D)	(D)	AA
804	Offices and clinics of other health practitioners -----	74	22 431	6 492	1 360	278
805	Nursing and personal care facilities -----	29	107 584	52 251	12 756	2 827
806	Hospitals -----	—	—	—	—	—
807, 8, 9	Other health services -----	32	(D)	(D)	(D)	FF
<b>81</b>	<b>Legal services -----</b>	<b>155</b>	<b>72 203</b>	<b>31 798</b>	<b>7 280</b>	<b>941</b>
<b>823, 4, 9</b>	<b>Selected educational services -----</b>	<b>19</b>	<b>4 325</b>	<b>1 558</b>	<b>364</b>	<b>132</b>
<b>83</b>	<b>Social services -----</b>	<b>73</b>	<b>17 583</b>	<b>7 406</b>	<b>1 518</b>	<b>542</b>
835	Child day care services -----	45	5 142	2 650	630	302
832, 3, 6, 9	Other social services -----	28	12 441	4 756	888	240

**Table 7a. Summary Statistics for Firms Subject to Federal Income Tax for Metropolitan Areas: 1992 — Con.**

[Includes only establishments with payroll. For meaning of abbreviations and symbols, see introductory text. For explanation of terms and comparability of 1987 and 1992 censuses, see appendix A. For definitions of CMSA's, MSA's, and PMSA's, see appendix D]

SIC code	Geographic area and kind of business or operation	Establishments (number)	Receipts (\$1,000)	Annual payroll (\$1,000)	First-quarter payroll (\$1,000)	Paid employees for pay period including March 12 (number)
<b>NEW LONDON-NORWICH, CT-RI MSA — Con.</b>						
<b>87 ex. 8733</b>	<b>Engineering, accounting, research, management, and related services (except noncommercial research organizations) -----</b>	<b>230</b>	<b>206 494</b>	<b>96 693</b>	<b>22 603</b>	<b>2 706</b>
871	Engineering, architectural, and surveying services -----	102	161 823	77 478	18 442	1 981
872	Accounting, auditing, and bookkeeping services -----	72	(D)	(D)	(D)	EE
873 ex. 8733	Research, development, and testing services (except noncommercial research organizations) -----	8	(D)	(D)	(D)	BB
874	Management and public relations services -----	48	24 010	11 587	2 364	420
<b>89</b>	<b>Services, n.e.c. -----</b>	<b>12</b>	<b>3 663</b>	<b>1 573</b>	<b>308</b>	<b>32</b>
<b>NEW YORK-NORTHERN NEW JERSEY-LONG ISLAND, NY-NJ-CT-PA CMSA</b>						
<b>Total -----</b>		<b>166 296</b>	<b>134 365 983</b>	<b>49 918 113</b>	<b>11 332 560</b>	<b>1 660 996</b>
<b>70 ex. 704</b>	<b>Hotels, rooming houses, camps, and other lodging places (except membership lodging) -----</b>	<b>1 660</b>	<b>(D)</b>	<b>(D)</b>	<b>(D)</b>	<b>LL</b>
7011	Hotels and motels -----	1 376	3 948 321	1 254 462	292 600	71 375
7011 pt.	Hotels -----	708	3 532 511	1 137 388	266 102	62 343
7011 pt.	Hotels, 25 guestrooms or more -----	612	3 512 080	1 132 280	265 037	61 920
7011 pt.	Hotels, less than 25 guestrooms -----	96	20 431	5 108	1 065	423
7011 pt.	Motels, motor hotels, and tourist courts -----	668	415 810	117 074	26 498	9 032
7011 pt.	Motels, tourist courts -----	539	(D)	(D)	(D)	II
7011 pt.	Motor hotels -----	129	(D)	(D)	(D)	HH
702, 3	Other lodging places -----	284	(D)	(D)	(D)	GG
702	Rooming and boarding houses -----	169	(D)	(D)	(D)	FF
703	Camps and recreational vehicle parks -----	115	(D)	(D)	(D)	FF
7032	Sporting and recreational camps -----	69	35 449	7 825	769	391
7033	Recreational vehicle parks and campsites -----	46	(D)	(D)	(D)	CC
<b>72</b>	<b>Personal services -----</b>	<b>18 800</b>	<b>3 946 510</b>	<b>1 274 317</b>	<b>303 191</b>	<b>93 578</b>
721	Laundry, cleaning, and garment services -----	5 929	1 525 141	473 132	111 227	30 594
7211	Power laundries, family and commercial* -----	185	(D)	(D)	(D)	HH
7213	Linen supply* -----	161	247 371	85 980	21 507	4 157
7215	Coin-operated laundries and drycleaning -----	1 627	295 062	52 735	12 063	4 028
7215 pt.	Coin-operated laundries and drycleaning stores -----	1 536	153 486	31 149	7 198	3 301
7215 pt.	Coin-operated laundry routes -----	91	141 576	21 586	4 865	727
7216	Drycleaning plants, except rug cleaning* -----	2 719	470 722	148 734	35 586	11 373
7217	Carpet and upholstery cleaning -----	397	112 094	35 874	7 899	2 373
7218	Industrial launderers* -----	79	164 557	58 545	14 364	2 616
7212, 9	Other laundry, cleaning, and garment services* -----	761	(D)	(D)	(D)	HH
7212	Garment pressing, and agents for laundries and drycleaners -----	357	42 600	10 744	2 499	949
7219	Laundry and garment services, n.e.c.* -----	404	(D)	(D)	(D)	GG
722	Photographic studios, portrait -----	640	191 173	50 377	11 982	2 934
723, 4	Beauty and barber shops -----	9 248	984 153	397 213	94 104	34 695
723	Beauty shops -----	8 425	(D)	(D)	(D)	KK
724	Barber shops -----	823	(D)	(D)	(D)	GG
725	Shoe repair shops and shoeshine parlors -----	274	(D)	(D)	(D)	FF
726	Funeral service and crematories -----	1 151	655 119	159 384	35 559	5 311
729	Miscellaneous personal services -----	1 558	(D)	(D)	(D)	JJ
7291	Tax return preparation services -----	351	(D)	(D)	(D)	II
7299	Miscellaneous personal services, n.e.c. -----	1 207	(D)	(D)	(D)	JJ
7299 pt.	Massage parlors, tanning salons, and saunas -----	238	(D)	(D)	(D)	FF
7299 pt.	Other personal services -----	969	441 336	137 389	31 447	10 252
7299 pt.	Diet and weight reducing services -----	258	(D)	(D)	(D)	HH
7299 pt.	Formal wear rental -----	165	(D)	(D)	(D)	FF
7299 pt.	Other personal services, n.e.c. -----	546	(D)	(D)	(D)	II
<b>73</b>	<b>Business services -----</b>	<b>32 413</b>	<b>37 310 295</b>	<b>14 938 898</b>	<b>3 511 885</b>	<b>557 877</b>
731	Advertising -----	2 670	(D)	(D)	(D)	KK
7311	Advertising agencies -----	1 968	4 016 098	1 826 642	435 958	31 839
7312	Outdoor advertising services -----	84	(D)	(D)	(D)	FF
7313	Radio, television, publishers' advertising representatives -----	276	484 187	220 115	50 798	4 642
7313 pt.	Radio, television advertising representatives -----	96	242 129	137 009	31 541	2 627
7313 pt.	Publishers' advertising representatives -----	180	242 058	83 106	19 257	2 015
7319	Advertising, n.e.c. -----	342	(D)	(D)	(D)	II
732	Consumer credit reporting agencies, mercantile reporting agencies, and adjustment and collection agencies -----	627	(D)	(D)	(D)	II
7322	Adjustment and collection services -----	513	(D)	(D)	(D)	II
7323	Credit reporting services -----	114	(D)	(D)	(D)	GG
733	Mailing, reproduction, commercial art and photography, and stenographic services -----	4 390	3 661 122	1 104 147	251 962	35 210
7331	Direct mail advertising services -----	597	(D)	(D)	(D)	JJ
7331 pt.	Mailing list compilers, brokers, and managers -----	201	(D)	(D)	(D)	HH
7331 pt.	Direct mail advertising services, except mailing list services -----	396	(D)	(D)	(D)	JJ
7334	Photocopying and duplicating services -----	464	465 133	178 859	42 034	7 126
7334 pt.	Blueprinting and photocopying services -----	417	436 420	170 732	40 228	6 852
7334 pt.	Duplicating services, except printing and photocopying -----	47	28 713	8 127	1 806	274
7335, 6	Commercial photography, art, and graphics -----	2 833	(D)	(D)	(D)	JJ
7335	Commercial photography -----	733	(D)	(D)	(D)	HH
7336	Commercial art and graphic design -----	2 100	(D)	(D)	(D)	II
7336 pt.	Commercial art -----	408	(D)	(D)	(D)	GG
7336 pt.	Graphic arts and related design -----	1 692	(D)	(D)	(D)	II
7338	Secretarial and court reporting services -----	496	(D)	(D)	(D)	HH
734	Services to dwellings and other buildings -----	4 156	2 665 883	1 486 216	350 045	88 419
7342	Disinfecting and pest control services -----	770	(D)	(D)	(D)	HH
7349	Building cleaning and maintenance services, n.e.c. -----	3 386	(D)	(D)	(D)	LL

**Table 7a. Summary Statistics for Firms Subject to Federal Income Tax for Metropolitan Areas: 1992 – Con.**

[Includes only establishments with payroll. For meaning of abbreviations and symbols, see introductory text. For explanation of terms and comparability of 1987 and 1992 censuses, see appendix A. For definitions of CMSA's, MSA's, and PMSA's, see appendix D]

SIC code	Geographic area and kind of business or operation	Establishments (number)	Receipts (\$1,000)	Annual payroll (\$1,000)	First-quarter payroll (\$1,000)	Paid employees for pay period including March 12 (number)
<b>NEW YORK–NORTHERN NEW JERSEY–LONG ISLAND, NY–NJ–CT–PA CMSA—Con.</b>						
<b>73</b>	<b>Business services—Con.</b>					
735	Miscellaneous equipment rental and leasing -----	1 431	1 535 158	373 678	87 756	11 887
7352	Medical equipment rental and leasing -----	160	173 490	47 431	10 812	1 563
7353	Heavy construction equipment rental and leasing -----	234	313 815	100 640	21 647	2 348
7353 pt.	Rental and leasing of heavy construction equipment without operators -----	139	166 699	43 281	9 895	1 023
7353 pt.	Rental and leasing of heavy construction equipment with operators -----	95	147 116	57 359	11 752	1 325
7359	Equipment rental and leasing, n.e.c. -----	1 037	1 047 853	225 607	55 297	7 976
7359 pt.	Equipment rental -----	822	(D)	(D)	(D)	II
7359 pt.	Rent-to-own -----	88	(D)	(D)	(D)	EE
7359 pt.	Equipment rental, except rent-to-own -----	734	567 231	156 284	38 560	5 872
7359 pt.	Equipment leasing, except finance leasing -----	215	(D)	(D)	(D)	GG
736	Personnel supply services -----	3 557	3 927 466	2 572 176	584 229	150 415
7361	Employment agencies -----	2 083	(D)	(D)	(D)	JJ
7363	Help supply services -----	1 474	(D)	(D)	(D)	MM
7363 pt.	Temporary help supply -----	1 250	(D)	(D)	(D)	MM
7363 pt.	Help supply, except temporary -----	224	(D)	(D)	(D)	KK
7363 pt.	Employee leasing -----	117	579 622	431 451	105 969	20 934
7363 pt.	Other help supply services -----	107	(D)	(D)	(D)	II
737	Computer programming, data processing, and other computer related services -----	7 268	11 730 554	4 126 472	1 002 441	88 089
7371, 2, 3	Computer programming, prepackaged software, and integrated systems -----	4 294	(D)	(D)	(D)	KK
7371	Computer programming services -----	3 236	(D)	(D)	(D)	KK
7372	Prepackaged software -----	615	(D)	(D)	(D)	JJ
7373	Computer integrated systems -----	443	(D)	(D)	(D)	II
7374, 5, 6	Data processing services -----	935	3 696 090	1 108 307	284 212	28 881
7374, 5	Computer processing, information retrieval -----	879	3 190 996	970 514	254 911	26 759
7374	Computer processing and data preparation and processing services -----	779	(D)	(D)	(D)	JJ
7375	Information retrieval services -----	100	(D)	(D)	(D)	HH
7376	Computer facilities management services -----	56	505 094	137 793	29 301	2 122
7377, 8, 9	Computer rental and leasing, maintenance, and related services, n.e.c. -----	2 039	(D)	(D)	(D)	JJ
7377	Computer rental and leasing -----	108	371 877	51 143	13 120	965
7378	Computer maintenance and repair -----	438	894 708	233 491	56 320	5 515
7379	Computer related services, n.e.c. -----	1 493	(D)	(D)	(D)	II
7379 pt.	Computer consultants -----	1 296	(D)	(D)	(D)	II
7379 pt.	Miscellaneous computer services, n.e.c. -----	197	(D)	(D)	(D)	FF
738	Miscellaneous business services -----	8 314	(D)	(D)	(D)	MM
7381, 2	Detective agencies and protective services -----	1 538	(D)	(D)	(D)	LL
7381	Detective, guard, and armored car services -----	1 192	(D)	(D)	(D)	LL
7381 pt.	Detective agencies and guard services -----	1 148	1 162 912	773 633	185 391	57 730
7381 pt.	Armored car services -----	44	(D)	(D)	(D)	HH
7382	Security systems services -----	346	(D)	(D)	(D)	II
7383	News syndicates -----	106	(D)	(D)	(D)	HH
7384	Photofinishing laboratories* -----	878	418 123	137 229	31 912	6 201
7384 pt.	Photofinishing laboratories, except "one-hour" (mini) labs* -----	458	(D)	(D)	(D)	HH
7384 pt.	One-hour (mini) photofinishing* -----	420	(D)	(D)	(D)	GG
7389	Business services, n.e.c. -----	5 792	(D)	(D)	(D)	FF
7389 pt.	Sign painting shops -----	189	(D)	(D)	(D)	FF
7389 pt.	Interior designing -----	827	(D)	(D)	(D)	HH
7389 pt.	Telephone answering services -----	327	138 185	60 521	14 442	3 773
7389 pt.	Other business services -----	4 449	(D)	(D)	(D)	LL
7389 pt.	Water softening and conditioning services -----	82	(D)	(D)	(D)	FF
7389 pt.	Packaging and labeling services -----	318	547 347	185 947	39 434	11 024
7389 pt.	Trading stamp services -----	7	(D)	(D)	(D)	BB
7389 pt.	Miscellaneous business services -----	4 042	3 888 854	1 135 201	252 459	39 318
7389 pt.	Convention and trade show services -----	270	333 003	106 938	24 600	4 974
7389 pt.	Private mail centers -----	116	(D)	(D)	(D)	FF
7389 pt.	Miscellaneous business services, n.e.c. -----	3 656	(D)	(D)	(D)	KK
<b>75</b>	<b>Automotive repair, services, and parking -----</b>	<b>13 363</b>	<b>5 751 106</b>	<b>1 301 507</b>	<b>314 057</b>	<b>61 784</b>
751	Automotive rental and leasing, without drivers -----	865	(D)	(D)	(D)	II
7513	Truck rental and leasing, without drivers -----	308	(D)	(D)	(D)	HH
7513 pt.	Truck rental, without drivers -----	160	(D)	(D)	(D)	GG
7513 pt.	Truck leasing, except finance leasing -----	148	(D)	(D)	(D)	GG
7514, 5	Passenger car rental and leasing -----	539	(D)	(D)	(D)	II
7514	Passenger car rental -----	392	(D)	(D)	(D)	II
7515	Passenger car leasing -----	147	(D)	(D)	(D)	GG
7519	Utility trailer and recreational vehicle rental -----	18	(D)	(D)	(D)	CC
752	Automobile parking -----	1 321	701 361	162 866	40 984	9 285
7521 pt.	Parking lots -----	531	206 121	45 941	11 252	3 383
7521 pt.	Parking structures -----	790	495 240	116 925	29 732	5 902
753	Automotive repair shops -----	9 741	2 993 603	788 290	191 418	35 725
7532	Top, body, and upholstery repair shops and paint shops -----	2 970	1 044 403	302 261	74 414	13 073
7532 pt.	Top and body repair shops -----	2 842	1 004 105	289 706	71 400	12 513
7532 pt.	Paint shops -----	128	40 298	12 555	3 014	560
7538	General automotive repair shops -----	4 905	1 297 227	311 668	74 875	14 874
7538 pt.	General automotive repair shops, except diesel -----	4 513	(D)	(D)	(D)	JJ
7538 pt.	Diesel repair shops -----	392	(D)	(D)	(D)	GG
7533, 4, 6, 7, 9	Other automotive repair shops -----	1 866	651 973	174 361	42 129	7 778
7533	Automotive exhaust system repair shops -----	341	(D)	(D)	(D)	GG
7534	Tire retreading and repair shops -----	114	(D)	(D)	(D)	FF
7536	Automotive glass replacement shops -----	305	121 066	33 116	8 240	1 382
7537	Automotive transmission repair shops -----	510	(D)	(D)	(D)	GG

**Table 7a. Summary Statistics for Firms Subject to Federal Income Tax for Metropolitan Areas: 1992—Con.**

[Includes only establishments with payroll. For meaning of abbreviations and symbols, see introductory text. For explanation of terms and comparability of 1987 and 1992 censuses, see appendix A. For definitions of CMSA's, MSA's, and PMSA's, see appendix D]

SIC code	Geographic area and kind of business or operation	Establishments (number)	Receipts (\$1,000)	Annual payroll (\$1,000)	First-quarter payroll (\$1,000)	Paid employees for pay period including March 12 (number)
<b>NEW YORK—NORTHERN NEW JERSEY—LONG ISLAND, NY—NJ—CT—PA CMSA—Con.</b>						
<b>75</b>	<b>Automotive repair, services, and parking —Con.</b>					
753	Automotive repair shops —Con.					
7533, 4, 6, 7, 9	Other automotive repair shops —Con.					
7539	Automotive repair shops, n.e.c. -----	596	159 485	43 870	10 732	2 153
7539 pt.	Radiator repair -----	151	(D)	(D)	(D)	EE
7539 pt.	Brake, front end, and wheel alignment -----	235	(D)	(D)	(D)	FF
7539 pt.	Automotive electrical and fuel system services -----	149	33 828	10 714	2 634	547
7539 pt.	Carburetor repair shops -----	56	10 556	3 505	858	191
7539 pt.	Automotive electrical repair shops -----	93	23 272	7 209	1 776	356
7539 pt.	Other automotive repair shops, n.e.c. -----	61	(D)	(D)	(D)	CC
754	Automotive services, except repair -----	1 436	(D)	(D)	(D)	II
7542	Carwashes -----	792	(D)	(D)	(D)	HH
7549	Automotive services, except repair and carwashes -----	644	182 892	48 553	11 325	2 993
7549 pt.	Lubrication shops -----	193	(D)	(D)	(D)	GG
7549 pt.	Other automotive services -----	451	(D)	(D)	(D)	GG
7549 pt.	Towing services -----	347	82 883	23 786	5 430	1 225
7549 pt.	Other automotive services, n.e.c. -----	104	(D)	(D)	(D)	EE
<b>76</b>	<b>Miscellaneous repair services -----</b>	<b>5 288</b>	<b>2 365 746</b>	<b>778 309</b>	<b>185 526</b>	<b>28 963</b>
762	Electrical repair shops -----	1 734	(D)	(D)	(D)	JJ
7622	Radio and television repair shops -----	516	165 984	56 552	14 206	2 422
7623, 9	Other electrical and electronic repair shops -----	1 218	(D)	(D)	(D)	II
7623	Refrigeration and air-conditioning service and repair shops -----	381	197 425	59 041	14 538	1 900
7629	Electrical and electronic repair shops, n.e.c. -----	837	(D)	(D)	(D)	II
763	Watch, clock, and jewelry repair -----	139	(D)	(D)	(D)	FF
764	Reupholstery and furniture repair -----	488	93 880	35 024	8 278	1 794
769	Miscellaneous repair and related services -----	2 927	(D)	(D)	(D)	JJ
7692	Welding repair -----	244	(D)	(D)	(D)	GG
7694	Armature rewinding shops -----	121	93 260	30 275	6 782	952
7699	Repair shops and related services, n.e.c. -----	2 562	(D)	(D)	(D)	JJ
7699 pt.	Farm machinery and equipment repair -----	43	(D)	(D)	(D)	BB
7699 pt.	Lawnmower and other small gasoline engine repair -----	122	(D)	(D)	(D)	EE
7699 pt.	Sewer and septic tank cleaning services -----	264	137 670	43 944	10 198	1 595
7699 pt.	Other repair and related services, n.e.c. -----	2 133	(D)	(D)	(D)	JJ
<b>78, 79, 84</b>	<b>Amusement and recreation services, including motion pictures and museums -----</b>	<b>10 822</b>	<b>11 142 429</b>	<b>2 887 833</b>	<b>608 991</b>	<b>112 383</b>
781, 2	Motion picture production, distribution, and services -----	2 173	4 617 578	981 176	216 795	32 230
7812 pt.	Motion picture production, except for television -----	645	(D)	(D)	(D)	II
7812 pt.	Motion picture and tape production for television -----	591	(D)	(D)	(D)	HH
7819	Services allied to motion picture production -----	631	(D)	(D)	(D)	JJ
7822 pt.	Motion picture film and tape distributors -----	176	1 103 872	86 057	19 340	1 815
7822 pt.	Motion picture film exchanges -----	126	(D)	(D)	(D)	GG
7822 pt.	Video tape wholesalers -----	50	(D)	(D)	(D)	FF
7822 pt.	Film and tape distribution for television -----	86	(D)	(D)	(D)	GG
7829	Services allied to motion picture distribution -----	44	29 847	7 428	2 070	199
783	Motion picture theaters -----	458	570 238	87 359	20 616	8 509
7832	Motion picture theaters, except drive-in -----	449	(D)	(D)	(D)	II
7833	Drive-in motion picture theaters -----	9	(D)	(D)	(D)	CC
784	Video tape rental -----	1 420	358 126	65 802	16 220	6 730
792	Theatrical producers (except motion picture), bands, orchestras, and entertainers -----	2 104	(D)	(D)	(D)	JJ
7922	Theatrical producers (except motion picture) and miscellaneous theatrical services -----	1 042	(D)	(D)	(D)	JJ
7922 pt.	Producers of live theatrical productions -----	332	774 676	197 450	47 932	5 139
7922 pt.	Producers of radio and television shows, except tape producers -----	75	65 901	28 134	4 079	227
7922 pt.	Artists' and entertainers' managers or agents, concert bureaus, booking agents -----	359	319 532	135 601	27 567	2 517
7922 pt.	Other theatrical services -----	276	(D)	(D)	(D)	HH
7929	Bands, orchestras, actors, and other entertainers and entertainment groups -----	1 062	(D)	(D)	(D)	HH
7929 pt.	Dance groups and artists -----	28	26 840	16 266	1 455	136
7929 pt.	Symphony orchestras, opera companies, and chamber music organizations -----	23	(D)	(D)	(D)	CC
7929 pt.	Other music and entertainment presentations -----	1 011	(D)	(D)	(D)	HH
7929 pt.	Other music groups and artists -----	478	(D)	(D)	(D)	GG
7929 pt.	Other entertainers and entertainment groups -----	533	374 981	139 021	19 372	2 252
793	Bowling centers -----	288	(D)	(D)	(D)	II
79 ex. 792, 3, 84	Commercial sports and other amusement and recreation services, including museums -----	4 379	3 013 206	956 823	191 977	42 981
794	Commercial sports -----	338	987 087	415 677	83 511	6 606
7941	Professional sports clubs, managers, promoters -----	123	(D)	(D)	(D)	HH
7941 pt.	Baseball clubs -----	5	(D)	(D)	(D)	GG
7941 pt.	Football clubs -----	3	(D)	(D)	(D)	CC
7941 pt.	Other professional sports clubs -----	7	119 565	77 957	26 174	405
7941 pt.	Managers and promoters -----	108	320 748	83 716	17 332	1 396
7948	Racing, including track operation -----	215	(D)	(D)	(D)	HH
7948 pt.	Auto racetrack operation -----	13	8 145	1 403	208	168
7948 pt.	Horse racetrack operation -----	5	(D)	(D)	(D)	GG
7948 pt.	Dog racetrack operation -----	-	-	-	-	-
7948 pt.	Racing stables and racing, n.e.c. -----	197	(D)	(D)	(D)	GG

**Table 7a. Summary Statistics for Firms Subject to Federal Income Tax for Metropolitan Areas: 1992—Con.**

[Includes only establishments with payroll. For meaning of abbreviations and symbols, see introductory text. For explanation of terms and comparability of 1987 and 1992 censuses, see appendix A. For definitions of CMSA's, MSA's, and PMSA's, see appendix D]

SIC code	Geographic area and kind of business or operation	Establishments (number)	Receipts (\$1,000)	Annual payroll (\$1,000)	First-quarter payroll (\$1,000)	Paid employees for pay period including March 12 (number)
<b>NEW YORK-NORTHERN NEW JERSEY-LONG ISLAND, NY-NJ-CT-PA CMSA—Con.</b>						
<b>78, 79, 84</b>	<b>Amusement and recreation services, including motion pictures and museums—Con.</b>					
79 ex. 792, 3; 84	Commercial sports and other amusement and recreation services, including museums—Con.					
79 ex. 792, 3, 4; 84	Other amusement and recreation services, including museums ----	4 041	2 026 119	541 146	108 466	36 375
791	Dance studios, schools, and halls -----	537	(D)	(D)	(D)	GG
7991	Physical fitness facilities -----	844	(D)	(D)	(D)	JJ
7991 pt.	Physical fitness centers, except gymnasiums and athletic clubs -----	702	(D)	(D)	(D)	II
7991 pt.	Gymnasiums and athletic clubs -----	142	89 118	28 771	6 926	2 862
7992	Public golf courses -----	104	(D)	(D)	(D)	FF
7993	Coin-operated amusement devices -----	331	169 050	41 350	9 028	1 813
7996	Amusement parks -----	39	119 451	22 653	1 851	688
7997	Membership sports and recreation clubs -----	592	(D)	(D)	(D)	II
7999, 84	Amusement and recreation services, including museums, n.e.c. ----	1 594	(D)	(D)	(D)	JJ
7999 pt.	Concession operators of amusement devices and rides -----	80	(D)	(D)	(D)	CC
7999 pt.	Carnivals, circuses, and fairs -----	28	(D)	(D)	(D)	EE
7999 pt.	Carnivals and circuses -----	19	16 751	5 429	1 104	194
7999 pt.	Fairs -----	9	(D)	(D)	(D)	BB
7999 pt., 84	Other recreation and amusements, including museums -----	1 486	(D)	(D)	(D)	II
84	Museums, art galleries, and botanical and zoological gardens -----	27	7 794	1 917	328	102
841	Museums and art galleries -----	20	5 730	1 690	285	81
842	Arboreta and botanical or zoological gardens -----	7	2 064	227	43	21
7999 pt.	Roller skating rinks -----	52	19 646	5 778	1 271	625
7999 pt.	Ice skating rinks -----	17	18 585	4 086	1 068	428
7999 pt.	Other amusement and recreation services, n.e.c. -----	1 390	(D)	(D)	(D)	II
<b>80</b>	<b>Health services -----</b>	<b>40 598</b>	<b>26 115 229</b>	<b>10 923 851</b>	<b>2 348 439</b>	<b>333 550</b>
801	Offices and clinics of doctors of medicine -----	19 988	12 776 635	5 666 532	1 132 182	103 711
8011 pt.	Offices of doctors of medicine -----	19 764	(D)	(D)	(D)	LL
8011 pt.	General medical clinics -----	224	(D)	(D)	(D)	HH
802	Offices and clinics of dentists -----	10 503	3 560 746	1 175 686	265 536	46 789
8021 pt.	Offices of dentists -----	10 468	3 541 941	1 169 101	263 953	46 503
8021 pt.	Dental clinics -----	35	18 805	6 585	1 583	286
803	Offices and clinics of doctors of osteopathy -----	295	127 977	53 010	11 219	1 457
8031 pt.	Offices of osteopathic physicians -----	289	124 710	51 664	10 865	1 410
8031 pt.	Osteopathic clinics -----	6	3 267	1 346	354	47
804	Offices and clinics of other health practitioners -----	6 399	1 721 343	504 618	109 573	21 975
8041	Offices and clinics of chiropractors -----	2 555	649 378	161 866	35 617	7 807
8042	Offices and clinics of optometrists -----	1 047	(D)	(D)	(D)	HH
8043	Offices and clinics of podiatrists -----	1 159	275 619	70 445	15 067	3 228
8049	Offices and clinics of health practitioners, n.e.c. -----	1 638	(D)	(D)	(D)	II
805	Nursing and personal care facilities -----	566	3 071 642	1 460 537	345 524	67 484
8051	Skilled nursing care facilities -----	457	2 868 210	1 366 156	324 007	62 457
8052	Intermediate care facilities -----	59	94 389	45 207	11 161	2 675
8059	Nursing and personal care facilities, n.e.c. -----	50	109 043	49 174	10 356	2 352
806	Hospitals -----	28	912 509	420 510	105 323	13 493
8062	General medical and surgical hospitals -----	13	615 304	298 345	74 963	9 126
8063, 9	Specialty hospitals -----	15	297 205	122 165	30 360	4 367
8063	Psychiatric hospitals -----	10	217 821	98 542	25 097	3 449
8069	Specialty hospitals, except psychiatric -----	5	79 384	23 623	5 263	918
807, 8, 9	Other health services -----	2 819	3 944 377	1 642 958	379 082	78 641
807	Medical and dental laboratories -----	1 491	(D)	(D)	(D)	JJ
8071	Medical laboratories -----	829	1 611 800	522 565	123 139	15 625
8072	Dental laboratories -----	662	(D)	(D)	(D)	HH
808	Home health care services -----	596	1 301 206	727 120	169 998	49 515
809	Miscellaneous health and allied services, n.e.c. -----	732	(D)	(D)	(D)	II
8092	Kidney dialysis centers -----	39	126 309	42 213	9 769	1 331
8093	Specialty outpatient facilities, n.e.c. -----	420	(D)	(D)	(D)	HH
8099	Health and allied services, n.e.c. -----	273	(D)	(D)	(D)	HH
<b>81</b>	<b>Legal services -----</b>	<b>14 978</b>	<b>16 566 436</b>	<b>5 916 329</b>	<b>1 339 808</b>	<b>120 798</b>
<b>823, 4, 9</b>	<b>Selected educational services -----</b>	<b>1 606</b>	<b>1 034 377</b>	<b>340 455</b>	<b>79 898</b>	<b>18 794</b>
823	Libraries -----	10	(D)	(D)	(D)	CC
824	Vocational schools -----	482	462 621	164 321	39 572	6 685
8243	Data processing schools -----	173	134 137	46 319	10 636	1 589
8244	Business and secretarial schools -----	101	129 711	47 832	11 867	2 526
8249	Vocational schools, n.e.c. -----	208	198 773	70 170	17 069	2 570
829	Schools and educational services, n.e.c. -----	1 114	(D)	(D)	(D)	JJ
<b>83</b>	<b>Social services -----</b>	<b>2 705</b>	<b>973 343</b>	<b>387 988</b>	<b>89 574</b>	<b>26 911</b>
835	Child day care services -----	1 590	(D)	(D)	(D)	JJ
832, 3, 6, 9	Other social services -----	1 115	(D)	(D)	(D)	JJ
832	Individual and family social services -----	480	(D)	(D)	(D)	HH
833	Job training and vocational rehabilitation services -----	87	49 492	20 390	4 645	1 236
836	Residential care -----	367	348 108	119 711	27 187	7 112
839	Social services, n.e.c. -----	181	(D)	(D)	(D)	GG

**CT-78 CONNECTICUT**

**SERVICE INDUSTRIES—GEOGRAPHIC AREA SERIES**

**Table 7a. Summary Statistics for Firms Subject to Federal Income Tax for Metropolitan Areas: 1992—Con.**

[Includes only establishments with payroll. For meaning of abbreviations and symbols, see introductory text. For explanation of terms and comparability of 1987 and 1992 censuses, see appendix A. For definitions of CMSA's, MSA's, and PMSA's, see appendix D]

SIC code	Geographic area and kind of business or operation	Establishments (number)	Receipts (\$1,000)	Annual payroll (\$1,000)	First-quarter payroll (\$1,000)	Paid employees for pay period including March 12 (number)
<b>NEW YORK-NORTHERN NEW JERSEY-LONG ISLAND, NY-NJ-CT-PA CMSA—Con.</b>						
<b>87 ex. 8733</b>	<b>Engineering, accounting, research, management, and related services (except noncommercial research organizations) -----</b>	<b>22 342</b>	<b>24 165 181</b>	<b>9 533 364</b>	<b>2 173 996</b>	<b>226 093</b>
871	Engineering, architectural, and surveying services -----	5 233	6 946 212	2 822 059	656 378	61 047
8711	Engineering services -----	3 011	(D)	(D)	(D)	KK
8712	Architectural services -----	1 746	(D)	(D)	(D)	JJ
8713	Surveying services -----	476	(D)	(D)	(D)	GG
872	Accounting, auditing, and bookkeeping services -----	6 689	5 249 546	2 039 544	480 887	64 765
873 ex. 8733	Research, development, and testing services (except noncommercial research organizations) -----	1 509	2 909 348	1 130 206	266 631	28 490
8731	Commercial physical and biological research -----	323	(D)	(D)	(D)	II
8731 pt.	Commercial physical research -----	186	746 369	344 077	83 622	5 513
8731 pt.	Commercial medical and biological research -----	137	(D)	(D)	(D)	GG
8732	Commercial economic, sociological, and educational research -----	882	1 539 253	506 028	118 895	15 543
8734	Testing laboratories -----	304	(D)	(D)	(D)	HH
874	Management and public relations services -----	8 911	9 060 075	3 541 555	770 100	71 791
8741	Management services -----	2 097	(D)	(D)	(D)	JJ
8742	Management consulting services -----	4 453	4 517 206	1 867 032	388 248	32 991
8743	Public relations services -----	902	899 731	332 274	76 292	6 494
8744	Facilities support management services -----	46	(D)	(D)	(D)	GG
8748	Business consulting services, n.e.c. -----	1 413	(D)	(D)	(D)	II
<b>89</b>	<b>Services, n.e.c. -----</b>	<b>1 721</b>	<b>(D)</b>	<b>(D)</b>	<b>(D)</b>	<b>II</b>
8999 pt.	Scientific and related consulting services, except environmental -----	294	258 646	122 067	31 172	2 360
8999 pt.	Other services -----	1 427	(D)	(D)	(D)	II
8999 pt.	Environmental consulting -----	286	283 698	94 155	21 952	2 380
8999 pt.	Authors, composers, and other arts-related services -----	501	(D)	(D)	(D)	GG
8999 pt.	Other services, n.e.c. -----	640	(D)	(D)	(D)	GG
<b>Bergen-Passaic, NJ PMSA</b>						
<b>Total -----</b>		<b>13 299</b>	<b>9 140 713</b>	<b>3 439 831</b>	<b>774 241</b>	<b>118 815</b>
(See appropriate State for SIC detail.)						
<b>Bridgeport, CT PMSA</b>						
<b>Total -----</b>		<b>3 359</b>	<b>2 343 874</b>	<b>1 069 141</b>	<b>242 882</b>	<b>43 170</b>
<b>70 ex. 704</b>	<b>Hotels, rooming houses, camps, and other lodging places (except membership lodging) -----</b>	<b>34</b>	<b>55 065</b>	<b>16 675</b>	<b>3 989</b>	<b>1 136</b>
7011	Hotels and motels -----	31	(D)	(D)	(D)	GG
7011 pt.	Hotels -----	8	30 250	9 257	2 347	608
7011 pt.	Hotels, 25 guestrooms or more -----	8	30 250	9 257	2 347	608
7011 pt.	Hotels, less than 25 guestrooms -----	—	—	—	—	—
7011 pt.	Motels, motor hotels, and tourist courts -----	23	(D)	(D)	(D)	FF
7011 pt.	Motels, tourist courts -----	20	19 811	5 630	1 314	397
7011 pt.	Motor hotels -----	3	(D)	(D)	(D)	CC
702, 3	Other lodging places -----	3	(D)	(D)	(D)	AA
702	Rooming and boarding houses -----	2	(D)	(D)	(D)	AA
703	Camps and recreational vehicle parks -----	1	(D)	(D)	(D)	AA
<b>72</b>	<b>Personal services -----</b>	<b>425</b>	<b>98 417</b>	<b>35 517</b>	<b>8 545</b>	<b>2 620</b>
721	Laundry, cleaning, and garment services -----	94	33 759	12 248	2 942	743
7211	Power laundries, family and commercial* -----	5	2 856	1 408	339	81
7213	Linen supply* -----	4	8 500	2 886	725	157
7215	Coin-operated laundries and drycleaning -----	23	3 505	978	232	98
7216	Drycleaning plants, except rug cleaning* -----	40	9 010	3 487	803	236
7217	Carpet and upholstery cleaning -----	14	2 609	645	160	44
7218	Industrial laundries* -----	2	(D)	(D)	(D)	BB
7212, 9	Other laundry, cleaning, and garment services* -----	6	(D)	(D)	(D)	BB
7212	Garment pressing, and agents for laundries and drycleaners -----	3	(D)	(D)	(D)	BB
7219	Laundry and garment services, n.e.c.* -----	3	(D)	(D)	(D)	AA
722	Photographic studios, portrait -----	16	9 769	3 397	802	230
723, 4	Beauty and barber shops -----	245	26 751	11 487	2 717	958
723	Beauty shops -----	217	24 851	10 903	2 577	902
724	Barber shops -----	28	1 900	584	140	56
725	Shoe repair shops and shoeshine parlors -----	4	136	19	3	3
726	Funeral service and crematories -----	32	17 281	4 478	871	119
729	Miscellaneous personal services -----	34	10 721	3 888	1 210	567
7291	Tax return preparation services -----	9	2 176	1 060	402	304
7299	Miscellaneous personal services, n.e.c. -----	25	8 545	2 828	808	263

**Table 7a. Summary Statistics for Firms Subject to Federal Income Tax for Metropolitan Areas: 1992 — Con.**

[Includes only establishments with payroll. For meaning of abbreviations and symbols, see introductory text. For explanation of terms and comparability of 1987 and 1992 censuses, see appendix A. For definitions of CMSA's, MSA's, and PMSA's, see appendix D]

SIC code	Geographic area and kind of business or operation	Establishments (number)	Receipts (\$1,000)	Annual payroll (\$1,000)	First-quarter payroll (\$1,000)	Paid employees for pay period including March 12 (number)
<b>NEW YORK—NORTHERN NEW JERSEY—LONG ISLAND, NY—NJ—CT—PA CMSA—Con.</b>						
<b>Bridgeport, CT PMSA —Con.</b>						
<b>73</b>	<b>Business services -----</b>	<b>610</b>	<b>748 252</b>	<b>419 719</b>	<b>101 153</b>	<b>21 073</b>
731	Advertising -----	34	17 739	4 864	1 078	161
7311	Advertising agencies -----	26	11 742	3 338	678	109
7312	Outdoor advertising services -----	2	(D)	(D)	(D)	AA
7313	Radio, television, publishers' advertising representatives -----	1	(D)	(D)	(D)	AA
7319	Advertising, n.e.c. -----	5	(D)	(D)	(D)	BB
732	Consumer credit reporting agencies, mercantile reporting agencies, and adjustment and collection agencies -----	14	9 481	3 152	704	101
7322	Adjustment and collection services -----	13	(D)	(D)	(D)	BB
7323	Credit reporting services -----	1	(D)	(D)	(D)	AA
733	Mailing, reproduction, commercial art and photography, and stenographic services -----	74	41 884	13 235	2 784	416
7331	Direct mail advertising services -----	16	15 673	5 572	1 398	228
7334	Photocopying and duplicating services -----	7	2 266	749	207	45
7335, 6	Commercial photography, art, and graphics -----	45	23 169	6 759	1 133	128
7335	Commercial photography -----	3	(D)	(D)	(D)	AA
7336	Commercial art and graphic design -----	42	(D)	(D)	(D)	CC
7338	Secretarial and court reporting services -----	6	776	155	46	15
734	Services to dwellings and other buildings -----	95	29 345	15 608	3 373	1 551
7342	Disinfecting and pest control services -----	11	3 653	1 360	264	66
7349	Building cleaning and maintenance services, n.e.c. -----	84	25 692	14 248	3 109	1 485
735	Miscellaneous equipment rental and leasing -----	31	23 875	7 409	1 764	231
7352	Medical equipment rental and leasing -----	7	7 588	2 103	492	70
7353	Heavy construction equipment rental and leasing -----	5	7 663	3 214	717	61
7359	Equipment rental and leasing, n.e.c. -----	19	8 624	2 092	555	100
736	Personnel supply services -----	82	323 484	261 484	64 608	14 141
7361	Employment agencies -----	40	10 987	5 139	893	174
7363	Help supply services -----	42	312 497	256 345	63 715	13 967
7363 pt.	Temporary help supply -----	38	(D)	(D)	(D)	HH
7363 pt.	Help supply, except temporary -----	4	(D)	(D)	(D)	JJ
737	Computer programming, data processing, and other computer related services -----	145	193 203	68 145	15 467	1 701
7371, 2, 3	Computer programming, prepackaged software, and integrated systems -----	87	115 643	41 542	9 369	781
7371	Computer programming services -----	59	38 835	17 293	3 582	287
7372	Prepackaged software -----	18	34 179	12 523	2 654	258
7373	Computer integrated systems -----	10	42 629	11 726	3 133	236
7374, 5, 6	Data processing services -----	21	39 310	15 095	3 621	692
7374, 5	Computer processing, information retrieval -----	21	39 310	15 095	3 621	692
7376	Computer facilities management services -----	-	-	-	-	-
7377, 8, 9	Computer rental and leasing, maintenance, and related services, n.e.c. -----	37	38 250	11 508	2 477	228
7377	Computer rental and leasing -----	5	7 792	699	135	16
7378	Computer maintenance and repair -----	9	13 873	2 966	581	63
7379	Computer related services, n.e.c. -----	23	16 585	7 843	1 761	149
738	Miscellaneous business services -----	135	109 241	45 822	11 375	2 771
7381, 2	Detective agencies and protective services -----	24	43 601	24 125	6 324	1 489
7381	Detective, guard, and armored car services -----	13	25 398	18 291	4 435	1 263
7382	Security systems services -----	11	18 203	5 834	1 889	226
7383	News syndicates -----	2	(D)	(D)	(D)	AA
7384	Photofinishing laboratories* -----	19	5 091	1 434	345	87
7389	Business services, n.e.c. -----	90	(D)	(D)	(D)	GG
7389 pt.	Sign painting shops -----	3	(D)	(D)	(D)	AA
7389 pt.	Interior designing -----	6	2 035	634	137	41
7389 pt.	Telephone answering services -----	10	2 339	1 151	263	103
7389 pt.	Other business services -----	71	55 086	18 351	4 276	1 042
<b>75</b>	<b>Automotive repair, services, and parking -----</b>	<b>253</b>	<b>105 400</b>	<b>28 491</b>	<b>6 887</b>	<b>1 239</b>
751	Automotive rental and leasing, without drivers -----	10	7 646	1 147	262	57
7513	Truck rental and leasing, without drivers -----	3	(D)	(D)	(D)	AA
7514, 5	Passenger car rental and leasing -----	7	(D)	(D)	(D)	BB
7514	Passenger car rental -----	7	(D)	(D)	(D)	BB
7515	Passenger car leasing -----	-	-	-	-	-
7519	Utility trailer and recreational vehicle rental -----	-	-	-	-	-
752	Automobile parking -----	11	4 086	1 673	390	91
753	Automotive repair shops -----	201	87 145	23 663	5 751	923
7532	Top, body, and upholstery repair shops and paint shops -----	63	32 643	10 007	2 399	336
7532 pt.	Top and body repair shops -----	59	31 684	9 600	2 317	320
7532 pt.	Paint shops -----	4	959	407	82	16
7538	General automotive repair shops -----	91	35 591	8 701	2 132	374
7538 pt.	General automotive repair shops, except diesel -----	83	33 430	7 936	1 928	346
7538 pt.	Diesel repair shops -----	8	2 161	765	204	28
7533, 4, 6, 7, 9	Other automotive repair shops -----	47	18 911	4 955	1 220	213
7533	Automotive exhaust system repair shops -----	10	8 249	1 975	465	78
7534	Tire retreading and repair shops -----	1	(D)	(D)	(D)	AA
7536	Automotive glass replacement shops -----	9	3 168	629	151	32
7537	Automotive transmission repair shops -----	14	4 360	1 439	354	60
7539	Automotive repair shops, n.e.c. -----	13	(D)	(D)	(D)	BB
7539 pt.	Radiator repair -----	6	1 043	194	47	11
7539 pt.	Brake, front end, and wheel alignment -----	3	1 657	601	176	22
7539 pt.	Automotive electrical and fuel system services -----	3	(D)	(D)	(D)	AA
7539 pt.	Other automotive repair shops, n.e.c. -----	1	(D)	(D)	(D)	AA
754	Automotive services, except repair -----	31	6 523	2 008	484	168
7542	Carwashes -----	18	2 612	952	227	92
7549	Automotive services, except repair and carwashes -----	13	3 911	1 056	257	76

**Table 7a. Summary Statistics for Firms Subject to Federal Income Tax for Metropolitan Areas: 1992—Con.**

[Includes only establishments with payroll. For meaning of abbreviations and symbols, see introductory text. For explanation of terms and comparability of 1987 and 1992 censuses, see appendix A. For definitions of CMSA's, MSA's, and PMSA's, see appendix D]

SIC code	Geographic area and kind of business or operation	Establishments (number)	Receipts (\$1,000)	Annual payroll (\$1,000)	First-quarter payroll (\$1,000)	Paid employees for pay period including March 12 (number)
	<b>NEW YORK—NORTHERN NEW JERSEY—LONG ISLAND, NY—NJ—CT—PA CMSA—Con.</b>					
	<b>Bridgeport, CT PMSA—Con.</b>					
<b>76</b>	<b>Miscellaneous repair services -----</b>	<b>115</b>	<b>47 680</b>	<b>16 477</b>	<b>3 914</b>	<b>597</b>
762	Electrical repair shops -----	35	11 505	3 599	912	123
7622	Radio and television repair shops -----	7	1 636	632	158	28
7623, 9	Other electrical and electronic repair shops -----	28	9 869	2 967	754	95
7623	Refrigeration and air-conditioning service and repair shops -----	5	3 201	723	155	21
7629	Electrical and electronic repair shops, n.e.c. -----	23	6 668	2 244	599	74
763	Watch, clock, and jewelry repair -----	3	(D)	(D)	(D)	AA
764	Reupholstery and furniture repair -----	7	(D)	(D)	(D)	AA
769	Miscellaneous repair and related services -----	70	34 671	12 592	2 954	456
7692	Welding repair -----	10	2 319	1 152	251	34
7694	Armature rewinding shops -----	3	2 131	578	137	18
7699	Repair shops and related services, n.e.c. -----	57	30 221	10 862	2 566	404
<b>78, 79, 84</b>	<b>Amusement and recreation services, including motion pictures and museums -----</b>	<b>163</b>	<b>75 133</b>	<b>20 972</b>	<b>4 661</b>	<b>1 404</b>
781, 2	Motion picture production, distribution, and services -----	13	2 772	1 017	252	28
783	Motion picture theaters -----	7	9 253	1 058	251	106
7832	Motion picture theaters, except drive-in -----	7	9 253	1 058	251	106
7833	Drive-in motion picture theaters -----	—	—	—	—	—
784	Video tape rental -----	35	8 599	1 559	370	201
792	Theatrical producers (except motion picture), bands, orchestras, and entertainers -----	10	1 392	545	81	21
7922	Theatrical producers (except motion picture) and miscellaneous theatrical services -----	4	269	126	35	12
7929	Bands, orchestras, actors, and other entertainers and entertainment groups -----	6	1 123	419	46	9
793	Bowling centers -----	8	5 876	1 470	417	181
79 ex. 792, 3, 84	Commercial sports and other amusement and recreation services, including museums -----	90	47 241	15 323	3 290	867
794	Commercial sports -----	3	(D)	(D)	(D)	BB
7941	Professional sports clubs, managers, promoters -----	3	(D)	(D)	(D)	BB
7948	Racing, including track operation -----	—	—	—	—	—
79 ex. 792, 3, 4; 84	Other amusement and recreation services, including museums -----	87	(D)	(D)	(D)	FF
791	Dance studios, schools, and halls -----	14	1 293	325	72	59
7991	Physical fitness facilities -----	20	8 517	2 313	558	231
7992	Public golf courses -----	1	(D)	(D)	(D)	AA
7993	Coin-operated amusement devices -----	5	(D)	(D)	(D)	BB
7996	Amusement parks -----	—	—	—	—	—
7997	Membership sports and recreation clubs -----	12	6 882	1 599	267	86
7999, 84	Amusement and recreation services, including museums, n.e.c. -----	35	(D)	(D)	(D)	EE
7999 pt.	Concession operators of amusement devices and rides -----	1	(D)	(D)	(D)	AA
7999 pt.	Carnivals, circuses, and fairs -----	1	(D)	(D)	(D)	AA
7999 pt., 84	Other recreation and amusements, including museums -----	33	17 269	6 145	1 946	414
<b>80</b>	<b>Health services -----</b>	<b>888</b>	<b>697 373</b>	<b>322 426</b>	<b>68 832</b>	<b>9 463</b>
801	Offices and clinics of doctors of medicine -----	425	323 648	162 942	30 580	2 828
8011 pt.	Offices of doctors of medicine -----	419	315 504	160 470	30 034	2 705
8011 pt.	General medical clinics -----	6	8 144	2 472	546	123
802	Offices and clinics of dentists -----	232	86 911	29 433	6 729	1 245
803	Offices and clinics of doctors of osteopathy -----	—	—	—	—	—
804	Offices and clinics of other health practitioners -----	135	44 795	15 926	3 644	640
8041	Offices and clinics of chiropractors -----	49	16 025	5 015	1 080	190
8042	Offices and clinics of optometrists -----	31	9 590	2 471	580	120
8043	Offices and clinics of podiatrists -----	21	7 112	2 619	584	95
8049	Offices and clinics of health practitioners, n.e.c. -----	34	12 068	5 821	1 400	235
805	Nursing and personal care facilities -----	20	130 901	70 583	16 919	3 066
8051	Skilled nursing care facilities -----	15	(D)	(D)	(D)	HH
8052	Intermediate care facilities -----	4	3 814	2 051	444	102
8059	Nursing and personal care facilities, n.e.c. -----	1	(D)	(D)	(D)	CC
806	Hospitals -----	—	—	—	—	—
8062	General medical and surgical hospitals -----	—	—	—	—	—
8063, 9	Specialty hospitals -----	—	—	—	—	—
807, 8, 9	Other health services -----	76	111 118	43 542	10 960	1 684
807	Medical and dental laboratories -----	42	76 927	28 678	7 171	787
8071	Medical laboratories -----	27	71 560	26 285	6 617	686
8072	Dental laboratories -----	15	5 367	2 393	554	101
808	Home health care services -----	15	19 471	10 516	2 383	720
809	Miscellaneous health and allied services, n.e.c. -----	19	14 720	4 348	1 406	177
8092	Kidney dialysis centers -----	2	(D)	(D)	(D)	BB
8093	Specialty outpatient facilities, n.e.c. -----	14	6 529	2 220	630	93
8099	Health and allied services, n.e.c. -----	3	(D)	(D)	(D)	AA
<b>81</b>	<b>Legal services -----</b>	<b>309</b>	<b>189 893</b>	<b>75 353</b>	<b>14 565</b>	<b>1 813</b>
<b>823, 4, 9</b>	<b>Selected educational services -----</b>	<b>40</b>	<b>17 455</b>	<b>7 034</b>	<b>1 645</b>	<b>399</b>
823	Libraries -----	—	—	—	—	—
824	Vocational schools -----	12	13 008	5 688	1 335	317
829	Schools and educational services, n.e.c. -----	28	4 447	1 346	310	82

**Table 7a. Summary Statistics for Firms Subject to Federal Income Tax for Metropolitan Areas: 1992 — Con.**

[Includes only establishments with payroll. For meaning of abbreviations and symbols, see introductory text. For explanation of terms and comparability of 1987 and 1992 censuses, see appendix A. For definitions of CMSA's, MSA's, and PMSA's, see appendix D]

SIC code	Geographic area and kind of business or operation	Establishments (number)	Receipts (\$1,000)	Annual payroll (\$1,000)	First-quarter payroll (\$1,000)	Paid employees for pay period including March 12 (number)
	<b>NEW YORK—NORTHERN NEW JERSEY—LONG ISLAND, NY—NJ—CT—PA CMSA—Con.</b>					
	<b>Bridgeport, CT PMSA —Con.</b>					
<b>83</b>	<b>Social services .....</b>	<b>81</b>	<b>11 195</b>	<b>5 633</b>	<b>1 358</b>	<b>525</b>
835	Child day care services .....	71	9 041	4 700	1 125	412
832, 3, 6, 9	Other social services .....	10	2 154	933	233	113
<b>87 ex. 8733</b>	<b>Engineering, accounting, research, management, and related services (except noncommercial research organizations) .....</b>	<b>417</b>	<b>276 597</b>	<b>114 504</b>	<b>25 799</b>	<b>2 696</b>
871	Engineering, architectural, and surveying services .....	123	72 639	31 554	7 365	740
8711	Engineering services .....	79	47 067	20 909	4 822	447
8712	Architectural services .....	30	22 036	9 060	2 170	236
8713	Surveying services .....	14	3 536	1 585	373	57
872	Accounting, auditing, and bookkeeping services .....	119	67 031	32 659	6 047	869
873 ex. 8733	Research, development, and testing services (except noncommercial research organizations) .....	35	50 397	16 772	3 952	421
8731	Commercial physical and biological research .....	13	13 800	5 823	1 524	127
8732	Commercial economic, sociological, and educational research .....	14	27 958	6 872	1 503	172
8734	Testing laboratories .....	8	8 639	4 077	925	122
874	Management and public relations services .....	140	86 530	33 519	8 435	666
8741	Management services .....	32	25 231	12 971	3 856	250
8742	Management consulting services .....	76	53 198	17 834	4 061	333
8743	Public relations services .....	10	2 590	809	141	15
8744	Facilities support management services .....	—	—	—	—	—
8748	Business consulting services, n.e.c. ....	22	5 511	1 905	377	68
<b>89</b>	<b>Services, n.e.c. ....</b>	<b>24</b>	<b>21 414</b>	<b>6 340</b>	<b>1 534</b>	<b>205</b>
	<b>Danbury, CT PMSA</b>					
	<b>Total .....</b>	<b>1 793</b>	<b>963 750</b>	<b>395 874</b>	<b>86 705</b>	<b>13 282</b>
<b>70 ex. 704</b>	<b>Hotels, rooming houses, camps, and other lodging places (except membership lodging) .....</b>	<b>20</b>	<b>30 258</b>	<b>9 370</b>	<b>1 898</b>	<b>570</b>
7011	Hotels and motels .....	18	(D)	(D)	(D)	FF
7011 pt.	Hotels .....	10	25 343	8 265	1 671	494
7011 pt.	Motels, motor hotels, and tourist courts .....	8	(D)	(D)	(D)	BB
702, 3	Other lodging places .....	2	(D)	(D)	(D)	AA
<b>72</b>	<b>Personal services .....</b>	<b>214</b>	<b>40 619</b>	<b>14 248</b>	<b>3 277</b>	<b>1 218</b>
721	Laundry, cleaning, and garment services .....	53	11 904	3 691	746	267
7211	Power laundries, family and commercial* .....	2	(D)	(D)	(D)	BB
7213	Linen supply* .....	2	(D)	(D)	(D)	AA
7215	Coin-operated laundries and drycleaning .....	15	2 268	473	97	38
7216	Drycleaning plants, except rug cleaning* .....	23	5 197	1 378	320	110
7217	Carpet and upholstery cleaning .....	2	(D)	(D)	(D)	AA
7218	Industrial laundries* .....	1	(D)	(D)	(D)	AA
7212, 9	Other laundry, cleaning, and garment services* .....	8	(D)	(D)	(D)	BB
722	Photographic studios, portrait .....	8	2 247	546	116	35
723, 4	Beauty and barber shops .....	113	15 210	6 645	1 621	583
723	Beauty shops .....	111	(D)	(D)	(D)	FF
724	Barber shops .....	2	(D)	(D)	(D)	AA
725	Shoe repair shops and shoeshine parlors .....	—	—	—	—	—
726	Funeral service and crematories .....	12	5 146	1 254	237	32
729	Miscellaneous personal services .....	28	6 112	2 112	557	301
<b>73</b>	<b>Business services .....</b>	<b>354</b>	<b>263 241</b>	<b>105 042</b>	<b>22 442</b>	<b>3 226</b>
731	Advertising .....	19	13 756	4 312	846	96
732	Consumer credit reporting agencies, mercantile reporting agencies, and adjustment and collection agencies .....	3	1 353	551	121	25
733	Mailing, reproduction, commercial art and photography, and stenographic services .....	51	33 106	10 936	2 170	264
734	Services to dwellings and other buildings .....	48	11 169	4 908	917	384
735	Miscellaneous equipment rental and leasing .....	24	7 701	2 129	451	120
736	Personnel supply services .....	34	24 252	17 678	3 848	1 007
737	Computer programming, data processing, and other computer related services .....	85	48 581	17 499	4 604	439
7371, 2, 3	Computer programming, prepackaged software, and integrated systems .....	64	34 491	12 091	2 683	324
7374, 5, 6	Data processing services .....	5	(D)	(D)	(D)	BB
7377, 8, 9	Computer rental and leasing, maintenance, and related services, n.e.c. ....	16	(D)	(D)	(D)	BB
738	Miscellaneous business services .....	90	123 323	47 029	9 485	891
<b>75</b>	<b>Automotive repair, services, and parking .....</b>	<b>134</b>	<b>47 310</b>	<b>13 017</b>	<b>3 050</b>	<b>557</b>
751	Automotive rental and leasing, without drivers .....	11	3 487	910	181	38
752	Automobile parking .....	—	—	—	—	—
753	Automotive repair shops .....	100	39 727	10 940	2 595	431
7532	Top, body, and upholstery repair shops and paint shops .....	29	13 278	4 071	993	148
7538	General automotive repair shops .....	59	22 600	5 758	1 374	240
7533, 4, 6, 7, 9	Other automotive repair shops .....	12	3 849	1 111	228	43
754	Automotive services, except repair .....	23	4 096	1 167	274	88

**Table 7a. Summary Statistics for Firms Subject to Federal Income Tax for Metropolitan Areas: 1992—Con.**

[Includes only establishments with payroll. For meaning of abbreviations and symbols, see introductory text. For explanation of terms and comparability of 1987 and 1992 censuses, see appendix A. For definitions of CMSA's, MSA's, and PMSA's, see appendix D]

SIC code	Geographic area and kind of business or operation	Establishments (number)	Receipts (\$1,000)	Annual payroll (\$1,000)	First-quarter payroll (\$1,000)	Paid employees for pay period including March 12 (number)
	<b>NEW YORK—NORTHERN NEW JERSEY—LONG ISLAND, NY—NJ—CT—PA CMSA—Con.</b>					
	<b>Danbury, CT PMSA—Con.</b>					
<b>76</b>	<b>Miscellaneous repair services -----</b>	<b>61</b>	<b>17 938</b>	<b>5 044</b>	<b>997</b>	<b>213</b>
762	Electrical repair shops -----	16	8 439	2 692	560	112
7622	Radio and television repair shops -----	3	154	62	8	2
7623, 9	Other electrical and electronic repair shops -----	13	8 285	2 630	552	110
763	Watch, clock, and jewelry repair -----	—	—	—	—	—
764	Reupholstery and furniture repair -----	7	1 147	312	64	19
769	Miscellaneous repair and related services -----	38	8 352	2 040	373	82
<b>78, 79, 84</b>	<b>Amusement and recreation services, including motion pictures and museums -----</b>	<b>119</b>	<b>45 039</b>	<b>11 873</b>	<b>1 939</b>	<b>808</b>
781, 2	Motion picture production, distribution, and services -----	12	(D)	(D)	(D)	AA
783	Motion picture theaters -----	5	2 023	248	97	87
784	Video tape rental -----	27	5 544	870	213	112
792	Theatrical producers (except motion picture), bands, orchestras, and entertainers -----	13	13 033	3 975	442	77
793	Bowling centers -----	3	(D)	(D)	(D)	BB
79 ex. 792, 3, 84	Commercial sports and other amusement and recreation services, including museums -----	59	18 742	5 128	935	478
<b>80</b>	<b>Health services -----</b>	<b>383</b>	<b>287 388</b>	<b>146 525</b>	<b>32 527</b>	<b>3 886</b>
801	Offices and clinics of doctors of medicine -----	169	168 419	92 910	19 962	1 683
802	Offices and clinics of dentists -----	112	47 049	20 816	4 503	701
803	Offices and clinics of doctors of osteopathy -----	1	(D)	(D)	(D)	AA
804	Offices and clinics of other health practitioners -----	72	23 289	8 027	1 960	329
805	Nursing and personal care facilities -----	8	37 695	21 103	4 863	965
806	Hospitals -----	—	—	—	—	—
807, 8, 9	Other health services -----	21	(D)	(D)	(D)	CC
<b>81</b>	<b>Legal services -----</b>	<b>130</b>	<b>44 238</b>	<b>16 181</b>	<b>3 420</b>	<b>459</b>
<b>823, 4, 9</b>	<b>Selected educational services -----</b>	<b>15</b>	<b>11 669</b>	<b>2 565</b>	<b>660</b>	<b>120</b>
<b>83</b>	<b>Social services -----</b>	<b>58</b>	<b>10 650</b>	<b>5 011</b>	<b>1 181</b>	<b>462</b>
835	Child day care services -----	48	8 957	4 495	1 066	427
832, 3, 6, 9	Other social services -----	10	1 693	516	115	35
<b>87 ex. 8733</b>	<b>Engineering, accounting, research, management, and related services (except noncommercial research organizations) -----</b>	<b>279</b>	<b>157 599</b>	<b>64 425</b>	<b>14 835</b>	<b>1 711</b>
871	Engineering, architectural, and surveying services -----	67	54 091	24 511	5 973	652
872	Accounting, auditing, and bookkeeping services -----	81	18 698	6 784	1 621	297
873 ex. 8733	Research, development, and testing services (except noncommercial research organizations) -----	14	48 900	18 124	4 327	453
874	Management and public relations services -----	117	35 910	15 006	2 914	309
<b>89</b>	<b>Services, n.e.c. -----</b>	<b>26</b>	<b>7 801</b>	<b>2 573</b>	<b>479</b>	<b>52</b>
	<b>Dutchess County, NY PMSA</b>					
	<b>Total -----</b>	<b>1 824</b>	<b>812 283</b>	<b>288 801</b>	<b>67 175</b>	<b>13 258</b>
	(See appropriate State for SIC detail.)					
	<b>Jersey City, NJ PMSA</b>					
	<b>Total -----</b>	<b>3 083</b>	<b>2 257 943</b>	<b>803 491</b>	<b>185 130</b>	<b>32 292</b>
	(See appropriate State for SIC detail.)					
	<b>Middlesex—Somerset—Hunterdon, NJ PMSA</b>					
	<b>Total -----</b>	<b>8 805</b>	<b>7 529 278</b>	<b>2 918 953</b>	<b>671 123</b>	<b>100 534</b>
	(See appropriate State for SIC detail.)					
	<b>Monmouth—Ocean, NJ PMSA</b>					
	<b>Total -----</b>	<b>8 281</b>	<b>4 375 781</b>	<b>1 577 503</b>	<b>345 577</b>	<b>60 285</b>
	(See appropriate State for SIC detail.)					
	<b>Nassau—Suffolk, NY PMSA</b>					
	<b>Total -----</b>	<b>27 083</b>	<b>16 171 553</b>	<b>5 862 633</b>	<b>1 324 996</b>	<b>227 193</b>
	(See appropriate State for SIC detail.)					

**Table 7a. Summary Statistics for Firms Subject to Federal Income Tax for Metropolitan Areas: 1992—Con.**

[Includes only establishments with payroll. For meaning of abbreviations and symbols, see introductory text. For explanation of terms and comparability of 1987 and 1992 censuses, see appendix A. For definitions of CMSA's, MSA's, and PMSA's, see appendix D]

SIC code	Geographic area and kind of business or operation	Establishments (number)	Receipts (\$1,000)	Annual payroll (\$1,000)	First-quarter payroll (\$1,000)	Paid employees for pay period including March 12 (number)
	<b>NEW YORK—NORTHERN NEW JERSEY—LONG ISLAND, NY—NJ—CT—PA CMSA—Con.</b>					
	<b>New Haven—Meriden, CT PMSA</b>					
	<b>Total -----</b>	<b>4 386</b>	<b>2 374 458</b>	<b>973 155</b>	<b>215 014</b>	<b>37 631</b>
<b>70 ex. 704</b>	<b>Hotels, rooming houses, camps, and other lodging places (except membership lodging) -----</b>	<b>51</b>	<b>49 226</b>	<b>12 953</b>	<b>3 423</b>	<b>1 081</b>
7011	Hotels and motels -----	46	47 801	12 683	3 356	1 059
7011 pt.	Hotels -----	17	32 308	8 793	2 427	748
7011 pt.	Hotels, 25 guestrooms or more -----	14	31 899	8 627	2 422	744
7011 pt.	Hotels, less than 25 guestrooms -----	3	409	166	5	4
7011 pt.	Motels, motor hotels, and tourist courts -----	29	15 493	3 890	929	311
7011 pt.	Motels, tourist courts -----	26	13 143	3 109	741	250
7011 pt.	Motor hotels -----	3	2 350	781	188	61
702, 3	Other lodging places -----	5	1 425	270	67	22
702	Rooming and boarding houses -----	2	(D)	(D)	(D)	AA
703	Camps and recreational vehicle parks -----	3	(D)	(D)	(D)	AA
<b>72</b>	<b>Personal services -----</b>	<b>559</b>	<b>113 142</b>	<b>41 340</b>	<b>9 626</b>	<b>2 898</b>
721	Laundry, cleaning, and garment services -----	119	44 467	16 883	3 863	1 011
7211	Power laundries, family and commercial* -----	2	(D)	(D)	(D)	BB
7213	Linen supply* -----	2	(D)	(D)	(D)	CC
7215	Coin-operated laundries and drycleaning -----	31	4 795	701	172	86
7216	Drycleaning plants, except rug cleaning* -----	56	14 419	5 567	1 230	415
7217	Carpet and upholstery cleaning -----	14	3 002	1 075	263	59
7218	Industrial laundries* -----	4	13 013	5 765	1 326	251
7212, 9	Other laundry, cleaning, and garment services* -----	10	(D)	(D)	(D)	AA
7212	Garment pressing, and agents for laundries and drycleaners -----	2	(D)	(D)	(D)	AA
7219	Laundry and garment services, n.e.c.* -----	8	(D)	(D)	(D)	AA
722	Photographic studios, portrait -----	12	3 210	687	146	55
723, 4	Beauty and barber shops -----	344	36 826	15 144	3 640	1 259
723	Beauty shops -----	325	35 644	14 745	3 538	1 223
724	Barber shops -----	19	1 182	399	102	36
725	Shoe repair shops and shoeshine parlors -----	3	(D)	(D)	(D)	AA
726	Funeral service and crematories -----	41	20 201	5 550	1 255	168
729	Miscellaneous personal services -----	40	(D)	(D)	(D)	EE
7291	Tax return preparation services -----	7	1 354	722	284	236
7299	Miscellaneous personal services, n.e.c. -----	33	(D)	(D)	(D)	CC
<b>73</b>	<b>Business services -----</b>	<b>698</b>	<b>431 561</b>	<b>170 484</b>	<b>39 440</b>	<b>9 380</b>
731	Advertising -----	33	27 098	9 447	1 954	213
7311	Advertising agencies -----	26	18 085	6 819	1 349	143
7312	Outdoor advertising services -----	2	(D)	(D)	(D)	BB
7313	Radio, television, publishers' advertising representatives -----	2	(D)	(D)	(D)	AA
7319	Advertising, n.e.c. -----	3	(D)	(D)	(D)	AA
732	Consumer credit reporting agencies, mercantile reporting agencies, and adjustment and collection agencies -----	13	16 515	6 560	1 269	209
7322	Adjustment and collection services -----	9	5 672	2 026	443	74
7323	Credit reporting services -----	4	10 843	4 534	826	135
733	Mailing, reproduction, commercial art and photography, and stenographic services -----	87	45 583	16 529	3 062	727
7331	Direct mail advertising services -----	11	21 564	10 076	1 665	468
7334	Photocopying and duplicating services -----	18	6 388	1 992	455	104
7335, 6	Commercial photography, art, and graphics -----	44	13 232	3 277	719	111
7335	Commercial photography -----	10	1 799	428	113	16
7336	Commercial art and graphic design -----	34	11 433	2 849	606	95
7338	Secretarial and court reporting services -----	14	4 399	1 184	223	44
734	Services to dwellings and other buildings -----	148	39 717	18 734	4 334	1 754
7342	Disinfecting and pest control services -----	16	3 867	1 640	343	83
7349	Building cleaning and maintenance services, n.e.c. -----	132	35 850	17 094	3 991	1 671
735	Miscellaneous equipment rental and leasing -----	43	33 516	7 720	1 736	286
7352	Medical equipment rental and leasing -----	6	5 704	1 183	372	43
7353	Heavy construction equipment rental and leasing -----	3	2 301	958	148	23
7359	Equipment rental and leasing, n.e.c. -----	34	25 511	5 579	1 216	220
736	Personnel supply services -----	68	45 979	30 308	7 524	3 043
7361	Employment agencies -----	37	12 015	6 526	1 818	323
7363	Help supply services -----	31	33 964	23 782	5 706	2 720
7363 pt.	Temporary help supply -----	29	(D)	(D)	(D)	HH
7363 pt.	Help supply, except temporary -----	2	(D)	(D)	(D)	CC
737	Computer programming, data processing, and other computer related services -----	142	142 545	50 911	12 436	1 252
7371, 2, 3	Computer programming, prepackaged software, and integrated systems -----	82	48 175	21 579	4 960	490
7371	Computer programming services -----	60	19 765	11 179	2 497	255
7372	Prepackaged software -----	16	26 127	9 672	2 314	206
7373	Computer integrated systems -----	6	2 283	728	149	29
7374, 5, 6	Data processing services -----	17	24 073	9 653	2 326	394
7374, 5	Computer processing, information retrieval -----	17	24 073	9 653	2 326	394
7376	Computer facilities management services -----	-	-	-	-	-
7377, 8, 9	Computer rental and leasing, maintenance, and related services, n.e.c. -----	43	70 297	19 679	5 150	368
7377	Computer rental and leasing -----	2	(D)	(D)	(D)	AA
7378	Computer maintenance and repair -----	19	60 497	16 190	4 481	302
7379	Computer related services, n.e.c. -----	22	(D)	(D)	(D)	BB

**Table 7a. Summary Statistics for Firms Subject to Federal Income Tax for Metropolitan Areas: 1992—Con.**

[Includes only establishments with payroll. For meaning of abbreviations and symbols, see introductory text. For explanation of terms and comparability of 1987 and 1992 censuses, see appendix A. For definitions of CMSA's, MSA's, and PMSA's, see appendix D]

SIC code	Geographic area and kind of business or operation	Establishments (number)	Receipts (\$1,000)	Annual payroll (\$1,000)	First-quarter payroll (\$1,000)	Paid employees for pay period including March 12 (number)
	<b>NEW YORK—NORTHERN NEW JERSEY—LONG ISLAND, NY—NJ—CT—PA CMSA—Con.</b>					
	<b>New Haven—Meriden, CT PMSA —Con.</b>					
<b>73</b>	<b>Business services—Con.</b>					
738	Miscellaneous business services -----	164	80 608	30 275	7 125	1 896
7381, 2	Detective agencies and protective services -----	33	27 509	12 983	2 801	860
7381	Detective, guard, and armored car services -----	20	12 605	8 420	2 049	717
7382	Security systems services -----	13	14 904	4 563	752	143
7383	News syndicates -----	—	—	—	—	—
7384	Photofinishing laboratories* -----	17	3 419	961	273	68
7389	Business services, n.e.c. -----	114	49 680	16 331	4 051	968
7389 pt.	Sign painting shops -----	6	1 071	295	73	17
7389 pt.	Interior designing -----	13	3 258	717	197	45
7389 pt.	Telephone answering services -----	10	1 789	971	217	98
7389 pt.	Other business services -----	85	43 562	14 348	3 564	808
<b>75</b>	<b>Automotive repair, services, and parking -----</b>	<b>418</b>	<b>156 585</b>	<b>39 554</b>	<b>9 340</b>	<b>1 846</b>
751	Automotive rental and leasing, without drivers -----	33	26 638	5 295	1 131	189
7513	Truck rental and leasing, without drivers -----	11	14 470	3 135	668	86
7514, 5	Passenger car rental and leasing -----	22	12 168	2 160	463	103
7514	Passenger car rental -----	20	(D)	(D)	(D)	CC
7515	Passenger car leasing -----	2	(D)	(D)	(D)	AA
7519	Utility trailer and recreational vehicle rental -----	—	—	—	—	—
752	Automobile parking -----	30	19 412	4 373	1 123	210
753	Automotive repair shops -----	317	100 728	26 659	6 367	1 212
7532	Top, body, and upholstery repair shops and paint shops -----	86	28 070	8 342	2 043	368
7532 pt.	Top and body repair shops -----	82	27 431	8 155	2 007	360
7532 pt.	Paint shops -----	4	639	187	36	8
7538	General automotive repair shops -----	168	47 410	11 190	2 699	530
7538 pt.	General automotive repair shops, except diesel -----	160	45 649	10 295	2 484	493
7538 pt.	Diesel repair shops -----	8	1 761	895	215	37
7533, 4, 6, 7, 9	Other automotive repair shops -----	63	25 248	7 127	1 625	314
7533	Automotive exhaust system repair shops -----	13	5 796	1 605	370	70
7534	Tire retreading and repair shops -----	3	3 938	966	188	34
7536	Automotive glass replacement shops -----	11	5 683	1 597	383	69
7537	Automotive transmission repair shops -----	18	4 677	1 638	377	78
7539	Automotive repair shops, n.e.c. -----	18	5 154	1 321	307	63
7539 pt.	Radiator repair -----	8	1 662	369	89	19
7539 pt.	Brake, front end, and wheel alignment -----	6	2 565	680	151	31
7539 pt.	Automotive electrical and fuel system services -----	2	(D)	(D)	(D)	AA
7539 pt.	Other automotive repair shops, n.e.c. -----	2	(D)	(D)	(D)	AA
754	Automotive services, except repair -----	38	9 807	3 227	719	235
7542	Carwashes -----	16	1 803	483	106	37
7549	Automotive services, except repair and carwashes -----	22	8 004	2 744	613	198
<b>76</b>	<b>Miscellaneous repair services -----</b>	<b>167</b>	<b>92 361</b>	<b>29 674</b>	<b>6 391</b>	<b>989</b>
762	Electrical repair shops -----	48	23 301	13 031	2 744	398
7622	Radio and television repair shops -----	10	1 749	545	156	40
7623, 9	Other electrical and electronic repair shops -----	38	21 552	12 486	2 588	358
7623	Refrigeration and air-conditioning service and repair shops -----	13	4 232	1 524	362	50
7629	Electrical and electronic repair shops, n.e.c. -----	25	17 320	10 962	2 226	308
763	Watch, clock, and jewelry repair -----	5	770	213	54	20
764	Reupholstery and furniture repair -----	18	2 694	641	134	46
769	Miscellaneous repair and related services -----	96	65 596	15 789	3 459	525
7692	Welding repair -----	12	3 496	883	252	45
7694	Armature rewinding shops -----	5	10 562	3 372	837	107
7699	Repair shops and related services, n.e.c. -----	79	51 538	11 534	2 370	373
<b>78, 79, 84</b>	<b>Amusement and recreation services, including motion pictures and museums -----</b>	<b>200</b>	<b>87 686</b>	<b>22 203</b>	<b>5 177</b>	<b>1 620</b>
781, 2	Motion picture production, distribution, and services -----	20	2 988	1 193	260	78
783	Motion picture theaters -----	9	12 301	1 621	401	173
7832	Motion picture theaters, except drive-in -----	9	12 301	1 621	401	173
7833	Drive-in motion picture theaters -----	—	—	—	—	—
784	Video tape rental -----	46	11 214	2 639	623	233
792	Theatrical producers (except motion picture), bands, orchestras, and entertainers -----	15	8 781	1 990	532	89
7922	Theatrical producers (except motion picture) and miscellaneous theatrical services -----	6	4 106	1 290	381	41
7929	Bands, orchestras, actors, and other entertainers and entertainment groups -----	9	4 675	700	151	48
793	Bowling centers -----	11	6 504	1 637	412	181

**Table 7a. Summary Statistics for Firms Subject to Federal Income Tax for Metropolitan Areas: 1992—Con.**

[Includes only establishments with payroll. For meaning of abbreviations and symbols, see introductory text. For explanation of terms and comparability of 1987 and 1992 censuses, see appendix A. For definitions of CMSA's, MSA's, and PMSA's, see appendix D]

SIC code	Geographic area and kind of business or operation	Establishments (number)	Receipts (\$1,000)	Annual payroll (\$1,000)	First-quarter payroll (\$1,000)	Paid employees for pay period including March 12 (number)
	<b>NEW YORK—NORTHERN NEW JERSEY—LONG ISLAND, NY—NJ—CT—PA CMSA—Con.</b>					
	<b>New Haven—Meriden, CT PMSA —Con.</b>					
<b>78, 79, 84</b>	<b>Amusement and recreation services, including motion pictures and museums—Con.</b>					
79 ex. 792, 3, 84	Commercial sports and other amusement and recreation services, including museums .....	99	45 898	13 123	2 949	866
794	Commercial sports .....	2	(D)	(D)	(D)	BB
7941	Professional sports clubs, managers, promoters .....	2	(D)	(D)	(D)	BB
7948	Racing, including track operation .....	—	—	—	—	—
79 ex. 792, 3, 4; 84	Other amusement and recreation services, including museums .....	97	(D)	(D)	(D)	FF
791	Dance studios, schools, and halls .....	12	1 781	398	108	54
7991	Physical fitness facilities .....	25	10 779	3 829	955	367
7992	Public golf courses .....	5	3 999	1 677	273	79
7993	Coin-operated amusement devices .....	5	1 024	333	69	21
7996	Amusement parks .....	—	—	—	—	—
7997	Membership sports and recreation clubs .....	16	6 220	2 161	403	99
7999, 84	Amusement and recreation services, including museums, n.e.c. .....	34	(D)	(D)	(D)	CC
7999 pt.	Concession operators of amusement devices and rides .....	2	(D)	(D)	(D)	AA
7999 pt.	Carnivals, circuses, and fairs .....	1	(D)	(D)	(D)	AA
7999 pt., 84	Other recreation and amusements, including museums .....	31	(D)	(D)	(D)	CC
<b>80</b>	<b>Health services .....</b>	<b>1 071</b>	<b>787 677</b>	<b>380 871</b>	<b>81 579</b>	<b>11 627</b>
801	Offices and clinics of doctors of medicine .....	486	361 974	192 178	37 054	3 150
8011 pt.	Offices of doctors of medicine .....	481	356 048	188 252	36 145	3 004
8011 pt.	General medical clinics .....	5	5 926	3 926	909	146
802	Offices and clinics of dentists .....	272	102 894	40 129	8 797	1 449
803	Offices and clinics of doctors of osteopathy .....	2	(D)	(D)	(D)	AA
804	Offices and clinics of other health practitioners .....	176	57 892	18 642	3 977	706
8041	Offices and clinics of chiropractors .....	64	17 477	4 500	872	211
8042	Offices and clinics of optometrists .....	32	9 332	2 595	581	124
8043	Offices and clinics of podiatrists .....	27	9 864	2 575	546	87
8049	Offices and clinics of health practitioners, n.e.c. ....	53	21 219	8 972	1 978	284
805	Nursing and personal care facilities .....	44	175 621	93 311	23 598	4 557
8051	Skilled nursing care facilities .....	32	157 728	84 148	21 414	4 073
8052	Intermediate care facilities .....	11	(D)	(D)	(D)	EE
8059	Nursing and personal care facilities, n.e.c. ....	1	(D)	(D)	(D)	AA
806	Hospitals .....	—	—	—	—	—
8062	General medical and surgical hospitals .....	—	—	—	—	—
8063, 9	Specialty hospitals .....	—	—	—	—	—
807, 8, 9	Other health services .....	91	(D)	(D)	(D)	GG
807	Medical and dental laboratories .....	50	42 680	15 485	3 553	569
8071	Medical laboratories .....	36	37 152	12 968	3 003	483
8072	Dental laboratories .....	14	5 528	2 517	550	86
808	Home health care services .....	18	35 445	16 058	3 507	1 051
809	Miscellaneous health and allied services, n.e.c. ....	23	(D)	(D)	(D)	CC
8092	Kidney dialysis centers .....	—	—	—	—	—
8093	Specialty outpatient facilities, n.e.c. ....	17	8 739	4 302	934	121
8099	Health and allied services, n.e.c. ....	6	(D)	(D)	(D)	BB
<b>81</b>	<b>Legal services .....</b>	<b>455</b>	<b>254 536</b>	<b>105 138</b>	<b>22 778</b>	<b>2 584</b>
<b>823, 4, 9</b>	<b>Selected educational services .....</b>	<b>34</b>	<b>10 846</b>	<b>4 137</b>	<b>884</b>	<b>221</b>
823	Libraries .....	—	—	—	—	—
824	Vocational schools .....	12	6 001	2 481	541	113
829	Schools and educational services, n.e.c. ....	22	4 845	1 656	343	108
<b>83</b>	<b>Social services .....</b>	<b>133</b>	<b>44 728</b>	<b>19 817</b>	<b>4 769</b>	<b>1 582</b>
835	Child day care services .....	79	12 191	6 035	1 421	604
832, 3, 6, 9	Other social services .....	54	32 537	13 782	3 348	978
<b>87 ex. 8733</b>	<b>Engineering, accounting, research, management, and related services (except noncommercial research organizations) .....</b>	<b>568</b>	<b>335 310</b>	<b>142 684</b>	<b>30 747</b>	<b>3 695</b>
871	Engineering, architectural, and surveying services .....	191	137 785	58 418	12 451	1 460
8711	Engineering services .....	108	78 337	36 006	7 996	944
8712	Architectural services .....	69	57 076	21 525	4 228	470
8713	Surveying services .....	14	2 372	887	227	46
872	Accounting, auditing, and bookkeeping services .....	183	71 600	29 629	6 297	913
873 ex. 8733	Research, development, and testing services (except noncommercial research organizations) .....	37	25 171	10 494	2 161	298
8731	Commercial physical and biological research .....	9	10 202	4 714	966	83
8732	Commercial economic, sociological, and educational research .....	14	7 329	2 148	452	96
8734	Testing laboratories .....	14	7 640	3 632	743	119
874	Management and public relations services .....	157	100 754	44 143	9 838	1 024
8741	Management services .....	32	19 219	9 610	1 608	192
8742	Management consulting services .....	89	55 195	24 709	5 645	628
8743	Public relations services .....	7	2 436	1 051	306	43
8744	Facilities support management services .....	—	—	—	—	—
8748	Business consulting services, n.e.c. ....	29	23 904	8 773	2 279	161
<b>89</b>	<b>Services, n.e.c. ....</b>	<b>32</b>	<b>10 800</b>	<b>4 300</b>	<b>860</b>	<b>108</b>

**CT-86 CONNECTICUT**

**SERVICE INDUSTRIES—GEOGRAPHIC AREA SERIES**

**Table 7a. Summary Statistics for Firms Subject to Federal Income Tax for Metropolitan Areas: 1992—Con.**

[Includes only establishments with payroll. For meaning of abbreviations and symbols, see introductory text. For explanation of terms and comparability of 1987 and 1992 censuses, see appendix A. For definitions of CMSA's, MSA's, and PMSA's, see appendix D]

SIC code	Geographic area and kind of business or operation	Establishments (number)	Receipts (\$1,000)	Annual payroll (\$1,000)	First-quarter payroll (\$1,000)	Paid employees for pay period including March 12 (number)
	<b>NEW YORK—NORTHERN NEW JERSEY—LONG ISLAND, NY—NJ—CT—PA CMSA—Con.</b>					
	<b>New York, NY PMSA</b>					
	Total .....	65 644	66 270 312	24 404 268	5 585 157	736 600
	(See appropriate State for SIC detail.)					
	<b>Newark, NJ PMSA</b>					
	Total .....	17 342	13 398 368	4 996 614	1 121 605	172 227
	(See appropriate State for SIC detail.)					
	<b>Newburgh, NY—PA PMSA</b>					
	Total .....	2 174	895 214	323 522	71 768	15 111
	(See appropriate State for SIC detail.)					
	<b>Stamford—Norwalk, CT PMSA</b>					
	Total .....	4 845	4 823 786	1 629 680	364 134	43 545
70 ex. 704	<b>Hotels, rooming houses, camps, and other lodging places (except membership lodging) .....</b>	31	94 213	31 223	7 240	2 112
7011	Hotels and motels .....	29	(D)	(D)	(D)	GG
7011 pt.	Hotels .....	13	79 331	26 751	6 231	1 859
7011 pt.	Hotels, 25 guestrooms or more .....	12	(D)	(D)	(D)	GG
7011 pt.	Hotels, less than 25 guestrooms .....	1	(D)	(D)	(D)	AA
7011 pt.	Motels, motor hotels, and tourist courts .....	16	(D)	(D)	(D)	CC
7011 pt.	Motels, tourist courts .....	8	(D)	(D)	(D)	CC
7011 pt.	Motor hotels .....	8	9 060	2 850	577	144
702, 3	Other lodging places .....	2	(D)	(D)	(D)	AA
702	Rooming and boarding houses .....	2	(D)	(D)	(D)	AA
703	Camps and recreational vehicle parks .....	—	—	—	—	—
72	<b>Personal services .....</b>	385	104 562	39 649	9 103	2 161
721	Laundry, cleaning, and garment services .....	131	46 479	16 551	3 783	932
7211	Power laundries, family and commercial* .....	7	1 989	893	208	58
7213	Linen supply* .....	5	7 479	3 024	684	140
7215	Coin-operated laundries and drycleaning .....	10	2 426	252	57	31
7216	Drycleaning plants, except rug cleaning* .....	72	23 361	8 573	2 017	513
7217	Carpet and upholstery cleaning .....	11	6 039	2 325	515	96
7218	Industrial laundries* .....	—	—	—	—	—
7212, 9	Other laundry, cleaning, and garment services* .....	26	5 185	1 484	302	94
7212	Garment pressing, and agents for laundries and drycleaners .....	11	2 132	529	85	35
7219	Laundry and garment services, n.e.c.* .....	15	3 053	955	217	59
722	Photographic studios, portrait .....	7	979	251	58	12
723, 4	Beauty and barber shops .....	193	39 848	17 932	4 191	967
723	Beauty shops .....	175	38 027	17 257	4 021	929
724	Barber shops .....	18	1 821	675	170	38
725	Shoe repair shops and shoeshine parlors .....	5	372	97	23	7
726	Funeral service and crematories .....	18	10 439	3 030	739	86
729	Miscellaneous personal services .....	31	6 445	1 788	309	157
7291	Tax return preparation services .....	6	1 148	416	81	19
7299	Miscellaneous personal services, n.e.c. .....	25	5 297	1 372	228	138
73	<b>Business services .....</b>	1 277	1 821 099	535 961	124 270	16 888
731	Advertising .....	133	161 677	71 696	18 915	1 506
7311	Advertising agencies .....	105	95 056	39 862	9 176	776
7312	Outdoor advertising services .....	2	(D)	(D)	(D)	AA
7313	Radio, television, publishers' advertising representatives .....	14	17 405	6 562	1 575	168
7319	Advertising, n.e.c. .....	12	(D)	(D)	(D)	FF
732	Consumer credit reporting agencies, mercantile reporting agencies, and adjustment and collection agencies .....	9	6 825	3 651	844	72
7322	Adjustment and collection services .....	4	(D)	(D)	(D)	BB
7323	Credit reporting services .....	5	(D)	(D)	(D)	BB
733	Mailing, reproduction, commercial art and photography, and stenographic services .....	216	273 518	49 329	10 426	1 135
7331	Direct mail advertising services .....	37	193 985	20 684	3 722	405
7334	Photocopying and duplicating services .....	18	7 034	2 450	557	115
7335, 6	Commercial photography, art, and graphics .....	145	71 106	25 730	6 005	575
7335	Commercial photography .....	29	5 776	1 547	429	57
7336	Commercial art and graphic design .....	116	65 330	24 183	5 576	518
7338	Secretarial and court reporting services .....	16	1 393	465	142	40
734	Services to dwellings and other buildings .....	123	52 075	27 566	5 865	2 080
7342	Disinfecting and pest control services .....	8	2 598	1 552	241	47
7349	Building cleaning and maintenance services, n.e.c. .....	115	49 477	26 014	5 624	2 033
735	Miscellaneous equipment rental and leasing .....	50	58 134	13 758	2 616	317
7352	Medical equipment rental and leasing .....	—	—	—	—	—
7353	Heavy construction equipment rental and leasing .....	6	1 883	658	119	18
7359	Equipment rental and leasing, n.e.c. .....	44	56 251	13 100	2 497	299

**Table 7a. Summary Statistics for Firms Subject to Federal Income Tax for Metropolitan Areas: 1992 — Con.**

[Includes only establishments with payroll. For meaning of abbreviations and symbols, see introductory text. For explanation of terms and comparability of 1987 and 1992 censuses, see appendix A. For definitions of CMSA's, MSA's, and PMSA's, see appendix D]

SIC code	Geographic area and kind of business or operation	Establishments (number)	Receipts (\$1,000)	Annual payroll (\$1,000)	First-quarter payroll (\$1,000)	Paid employees for pay period including March 12 (number)
	<b>NEW YORK—NORTHERN NEW JERSEY—LONG ISLAND, NY—NJ—CT—PA CMSA—Con.</b>					
	<b>Stamford—Norwalk, CT PMSA —Con.</b>					
<b>73</b>	<b>Business services—Con.</b>					
736	Personnel supply services -----	166	126 222	76 485	17 690	4 029
7361	Employment agencies -----	114	63 373	31 305	6 584	697
7363	Help supply services -----	52	62 849	45 180	11 106	3 332
7363 pt.	Temporary help supply -----	49	(D)	(D)	(D)	HH
7363 pt.	Help supply, except temporary -----	3	(D)	(D)	(D)	BB
737	Computer programming, data processing, and other computer related services -----	279	403 877	146 247	33 683	2 708
7371, 2, 3	Computer programming, prepackaged software, and integrated systems -----	167	220 023	95 313	22 058	1 771
7371	Computer programming services -----	113	97 925	45 113	9 535	846
7372	Prepackaged software -----	36	87 063	38 937	9 739	627
7373	Computer integrated systems -----	18	35 035	11 263	2 784	298
7374, 5, 6	Data processing services -----	37	29 083	12 909	2 778	318
7374, 5	Computer processing, information retrieval -----	36	(D)	(D)	(D)	EE
7376	Computer facilities management services -----	1	(D)	(D)	(D)	AA
7377, 8, 9	Computer rental and leasing, maintenance, and related services, n.e.c. -----	75	154 771	38 025	8 847	619
7377	Computer rental and leasing -----	13	86 840	6 715	1 753	91
7378	Computer maintenance and repair -----	10	11 700	3 374	943	70
7379	Computer related services, n.e.c. -----	52	56 231	27 936	6 151	458
738	Miscellaneous business services -----	301	738 771	147 229	34 231	5 041
7381, 2	Detective agencies and protective services -----	33	50 924	24 637	5 840	1 325
7381	Detective, guard, and armored car services -----	21	22 664	14 898	2 880	1 079
7382	Security systems services -----	12	28 260	9 739	2 960	246
7383	News syndicates -----	2	(D)	(D)	(D)	BB
7384	Photofinishing laboratories* -----	27	(D)	(D)	(D)	CC
7389	Business services, n.e.c. -----	239	668 114	116 611	26 963	3 523
7389 pt.	Sign painting shops -----	7	1 011	321	60	13
7389 pt.	Interior designing -----	36	19 068	5 054	1 206	113
7389 pt.	Telephone answering services -----	15	3 361	1 467	309	129
7389 pt.	Other business services -----	181	644 674	109 769	25 388	3 268
<b>75</b>	<b>Automotive repair, services, and parking -----</b>	<b>238</b>	<b>116 740</b>	<b>25 307</b>	<b>5 987</b>	<b>1 012</b>
751	Automotive rental and leasing, without drivers -----	24	34 542	3 800	894	168
7513	Truck rental and leasing, without drivers -----	2	(D)	(D)	(D)	AA
7514, 5	Passenger car rental and leasing -----	22	(D)	(D)	(D)	CC
7514	Passenger car rental -----	18	(D)	(D)	(D)	CC
7515	Passenger car leasing -----	4	(D)	(D)	(D)	AA
7519	Utility trailer and recreational vehicle rental -----	-	-	-	-	-
752	Automobile parking -----	13	(D)	(D)	(D)	BB
753	Automotive repair shops -----	171	65 182	16 702	4 038	596
7532	Top, body, and upholstery repair shops and paint shops -----	54	26 266	7 747	1 941	237
7532 pt.	Top and body repair shops -----	54	26 266	7 747	1 941	237
7532 pt.	Paint shops -----	-	-	-	-	-
7538	General automotive repair shops -----	87	26 269	6 131	1 360	243
7538 pt.	General automotive repair shops, except diesel -----	80	24 119	5 820	1 291	229
7538 pt.	Diesel repair shops -----	7	2 150	311	69	14
7533, 4, 6, 7, 9	Other automotive repair shops -----	30	12 647	2 824	737	116
7533	Automotive exhaust system repair shops -----	6	3 135	774	179	27
7534	Tire retreading and repair shops -----	1	(D)	(D)	(D)	AA
7536	Automotive glass replacement shops -----	9	3 226	644	203	28
7537	Automotive transmission repair shops -----	7	2 880	627	153	26
7539	Automotive repair shops, n.e.c. -----	7	(D)	(D)	(D)	AA
7539 pt.	Radiator repair -----	1	(D)	(D)	(D)	AA
7539 pt.	Brake, front end, and wheel alignment -----	5	(D)	(D)	(D)	AA
7539 pt.	Automotive electrical and fuel system services -----	-	-	-	-	-
7539 pt.	Other automotive repair shops, n.e.c. -----	1	(D)	(D)	(D)	AA
754	Automotive services, except repair -----	30	(D)	(D)	(D)	CC
7542	Carwashes -----	17	(D)	(D)	(D)	BB
7549	Automotive services, except repair and carwashes -----	13	7 517	2 161	499	106
<b>76</b>	<b>Miscellaneous repair services -----</b>	<b>119</b>	<b>42 899</b>	<b>13 815</b>	<b>2 991</b>	<b>461</b>
762	Electrical repair shops -----	37	23 340	8 260	1 788	274
7622	Radio and television repair shops -----	11	6 768	2 290	574	87
7623, 9	Other electrical and electronic repair shops -----	26	16 572	5 970	1 214	187
7623	Refrigeration and air-conditioning service and repair shops -----	3	(D)	(D)	(D)	BB
7629	Electrical and electronic repair shops, n.e.c. -----	23	(D)	(D)	(D)	CC
763	Watch, clock, and jewelry repair -----	1	(D)	(D)	(D)	AA
764	Reupholstery and furniture repair -----	18	2 987	743	166	34
769	Miscellaneous repair and related services -----	63	(D)	(D)	(D)	CC
7692	Welding repair -----	9	1 361	304	86	14
7694	Armature rewinding shops -----	-	-	-	-	-
7699	Repair shops and related services, n.e.c. -----	54	(D)	(D)	(D)	CC

**Table 7a. Summary Statistics for Firms Subject to Federal Income Tax for Metropolitan Areas: 1992—Con.**

[Includes only establishments with payroll. For meaning of abbreviations and symbols, see introductory text. For explanation of terms and comparability of 1987 and 1992 censuses, see appendix A. For definitions of CMSA's, MSA's, and PMSA's, see appendix D.]

SIC code	Geographic area and kind of business or operation	Establishments (number)	Receipts (\$1,000)	Annual payroll (\$1,000)	First-quarter payroll (\$1,000)	Paid employees for pay period including March 12 (number)
	<b>NEW YORK—NORTHERN NEW JERSEY—LONG ISLAND, NY—NJ—CT—PA CMSA—Con.</b>					
	<b>Stamford—Norwalk, CT PMSA —Con.</b>					
<b>78, 79, 84</b>	<b>Amusement and recreation services, including motion pictures and museums</b> .....	<b>305</b>	<b>266 528</b>	<b>76 249</b>	<b>15 052</b>	<b>2 364</b>
781, 2	Motion picture production, distribution, and services .....	74	59 938	17 984	4 175	348
783	Motion picture theaters .....	15	(D)	(D)	(D)	CC
7832	Motion picture theaters, except drive-in .....	15	(D)	(D)	(D)	CC
7833	Drive-in motion picture theaters .....	—	—	—	—	—
784	Video tape rental .....	34	9 712	2 033	558	188
792	Theatrical producers (except motion picture), bands, orchestras, and entertainers .....	46	37 986	16 301	2 192	157
7922	Theatrical producers (except motion picture) and miscellaneous theatrical services .....	22	24 391	10 591	1 108	63
7929	Bands, orchestras, actors, and other entertainers and entertainment groups .....	24	13 595	5 710	1 084	94
793	Bowling centers .....	3	(D)	(D)	(D)	BB
79 ex. 792, 3; 84	Commercial sports and other amusement and recreation services, including museums .....	133	146 900	37 716	7 547	1 401
794	Commercial sports .....	14	92 896	20 587	3 760	336
7941	Professional sports clubs, managers, promoters .....	11	(D)	(D)	(D)	EE
7948	Racing, including track operation .....	3	(D)	(D)	(D)	AA
79 ex. 792, 3, 4; 84	Other amusement and recreation services, including museums .....	119	54 004	17 129	3 787	1 065
791	Dance studios, schools, and halls .....	12	1 981	803	129	36
7991	Physical fitness facilities .....	33	15 365	7 210	1 797	532
7992	Public golf courses .....	1	(D)	(D)	(D)	AA
7993	Coin-operated amusement devices .....	5	1 235	491	138	40
7996	Amusement parks .....	—	—	—	—	—
7997	Membership sports and recreation clubs .....	24	14 378	4 095	955	269
7999, 84	Amusement and recreation services, including museums, n.e.c. .....	44	(D)	(D)	(D)	CC
7999 pt.	Concession operators of amusement devices and rides .....	—	—	—	—	—
7999 pt.	Carnivals, circuses, and fairs .....	—	—	—	—	—
7999 pt., 84	Other recreation and amusements, including museums .....	44	(D)	(D)	(D)	CC
<b>80</b>	<b>Health services</b> .....	<b>854</b>	<b>561 521</b>	<b>260 635</b>	<b>54 532</b>	<b>6 404</b>
801	Offices and clinics of doctors of medicine .....	415	302 894	155 290	30 068	2 256
8011 pt.	Offices of doctors of medicine .....	412	(D)	(D)	(D)	GG
8011 pt.	General medical clinics .....	3	(D)	(D)	(D)	BB
802	Offices and clinics of dentists .....	246	87 892	32 293	7 229	1 006
803	Offices and clinics of doctors of osteopathy .....	4	1 102	582	115	7
804	Offices and clinics of other health practitioners .....	118	35 203	11 838	2 492	403
8041	Offices and clinics of chiropractors .....	40	10 956	2 914	625	113
8042	Offices and clinics of optometrists .....	20	8 130	2 280	515	82
8043	Offices and clinics of podiatrists .....	16	4 916	1 569	361	51
8049	Offices and clinics of health practitioners, n.e.c. .....	42	11 201	5 075	991	157
805	Nursing and personal care facilities .....	11	67 337	32 448	8 399	1 320
8051	Skilled nursing care facilities .....	9	(D)	(D)	(D)	GG
8052	Intermediate care facilities .....	1	(D)	(D)	(D)	CC
8059	Nursing and personal care facilities, n.e.c. .....	1	(D)	(D)	(D)	BB
806	Hospitals .....	—	—	—	—	—
8062	General medical and surgical hospitals .....	—	—	—	—	—
8063, 9	Specialty hospitals .....	—	—	—	—	—
807, 8, 9	Other health services .....	60	67 093	28 184	6 229	1 412
807	Medical and dental laboratories .....	25	18 175	7 504	1 431	188
8071	Medical laboratories .....	14	13 908	5 931	1 092	142
8072	Dental laboratories .....	11	4 267	1 573	339	46
808	Home health care services .....	18	27 658	12 581	2 951	954
809	Miscellaneous health and allied services, n.e.c. .....	17	21 280	8 099	1 847	270
8092	Kidney dialysis centers .....	1	(D)	(D)	(D)	AA
8093	Specialty outpatient facilities, n.e.c. .....	11	14 406	5 436	1 317	211
8099	Health and allied services, n.e.c. .....	5	(D)	(D)	(D)	BB
<b>81</b>	<b>Legal services</b> .....	<b>366</b>	<b>252 178</b>	<b>83 778</b>	<b>18 596</b>	<b>2 075</b>
<b>823, 4, 9</b>	<b>Selected educational services</b> .....	<b>58</b>	<b>68 477</b>	<b>14 568</b>	<b>4 009</b>	<b>457</b>
823	Libraries .....	—	—	—	—	—
824	Vocational schools .....	18	11 942	5 246	1 434	121
829	Schools and educational services, n.e.c. .....	40	56 535	9 322	2 575	336
<b>83</b>	<b>Social services</b> .....	<b>73</b>	<b>19 374</b>	<b>7 687</b>	<b>1 878</b>	<b>555</b>
835	Child day care services .....	50	5 979	2 843	746	282
832, 3, 6, 9	Other social services .....	23	13 395	4 844	1 132	273

**Table 7a. Summary Statistics for Firms Subject to Federal Income Tax for Metropolitan Areas: 1992—Con.**

[Includes only establishments with payroll. For meaning of abbreviations and symbols, see introductory text. For explanation of terms and comparability of 1987 and 1992 censuses, see appendix A. For definitions of CMSA's, MSA's, and PMSA's, see appendix D]

SIC code	Geographic area and kind of business or operation	Establishments (number)	Receipts (\$1,000)	Annual payroll (\$1,000)	First-quarter payroll (\$1,000)	Paid employees for pay period including March 12 (number)
	<b>NEW YORK—NORTHERN NEW JERSEY—LONG ISLAND, NY—NJ—CT—PA CMSA—Con.</b>					
	<b>Stamford—Norwalk, CT PMSA—Con.</b>					
<b>87 ex. 8733</b>	<b>Engineering, accounting, research, management, and related services (except noncommercial research organizations) -----</b>	<b>1 065</b>	<b>1 432 693</b>	<b>524 415</b>	<b>117 476</b>	<b>8 814</b>
871	Engineering, architectural, and surveying services -----	188	279 822	91 335	21 004	1 851
8711	Engineering services -----	110	254 098	80 273	18 637	1 566
8712	Architectural services -----	65	21 105	8 540	1 722	213
8713	Surveying services -----	13	4 619	2 522	645	72
872	Accounting, auditing, and bookkeeping services -----	172	199 363	69 867	17 575	1 829
<b>873 ex. 8733</b>	<b>Research, development, and testing services (except noncommercial research organizations) -----</b>	<b>99</b>	<b>204 885</b>	<b>63 222</b>	<b>14 508</b>	<b>1 255</b>
8731	Commercial physical and biological research -----	12	(D)	(D)	(D)	BB
8732	Commercial economic, sociological, and educational research -----	78	188 938	55 335	12 937	1 112
8734	Testing laboratories -----	9	(D)	(D)	(D)	BB
874	Management and public relations services -----	606	748 623	299 991	64 389	3 879
8741	Management services -----	97	92 842	38 344	8 554	524
8742	Management consulting services -----	399	595 825	236 266	49 850	2 908
8743	Public relations services -----	32	22 263	9 979	2 370	136
8744	Facilities support management services -----	—	—	—	—	—
8748	Business consulting services, n.e.c. -----	78	37 693	15 402	3 615	311
<b>89</b>	<b>Services, n.e.c. -----</b>	<b>74</b>	<b>43 502</b>	<b>16 393</b>	<b>3 000</b>	<b>242</b>
	<b>Trenton, NJ PMSA</b>					
	<b>Total -----</b>	<b>2 846</b>	<b>2 238 213</b>	<b>916 494</b>	<b>208 508</b>	<b>33 408</b>
	(See appropriate State for SIC detail.)					
	<b>Waterbury, CT PMSA</b>					
	<b>Total -----</b>	<b>1 532</b>	<b>770 457</b>	<b>318 153</b>	<b>68 545</b>	<b>13 645</b>
<b>70 ex. 704</b>	<b>Hotels, rooming houses, camps, and other lodging places (except membership lodging) -----</b>	<b>12</b>	<b>21 938</b>	<b>7 033</b>	<b>1 552</b>	<b>591</b>
7011	Hotels and motels -----	10	(D)	(D)	(D)	FF
7011 pt.	Hotels -----	3	16 440	5 186	1 114	392
7011 pt.	Motels, motor hotels, and tourist courts -----	7	(D)	(D)	(D)	CC
702, 3	Other lodging places -----	2	(D)	(D)	(D)	BB
<b>72</b>	<b>Personal services -----</b>	<b>227</b>	<b>41 028</b>	<b>13 898</b>	<b>3 255</b>	<b>1 107</b>
721	Laundry, cleaning, and garment services -----	44	15 283	4 925	1 162	324
7211	Power laundries, family and commercial* -----	—	—	—	—	—
7213	Linen supply* -----	2	(D)	(D)	(D)	AA
7215	Coin-operated laundries and drycleaning -----	12	1 828	407	116	55
7216	Drycleaning plants, except rug cleaning* -----	18	4 206	1 481	332	111
7217	Carpet and upholstery cleaning -----	3	412	63	10	10
7218	Industrial launderers* -----	1	(D)	(D)	(D)	CC
7212, 9	Other laundry, cleaning, and garment services* -----	8	(D)	(D)	(D)	BB
722	Photographic studios, portrait -----	8	1 653	317	76	39
723, 4	Beauty and barber shops -----	129	12 450	4 657	1 113	490
723	Beauty shops -----	119	11 517	4 431	1 059	463
724	Barber shops -----	10	933	226	54	27
725	Shoe repair shops and shoeshine parlors -----	1	(D)	(D)	(D)	AA
726	Funeral service and crematories -----	22	9 540	3 437	741	154
729	Miscellaneous personal services -----	23	(D)	(D)	(D)	CC
<b>73</b>	<b>Business services -----</b>	<b>227</b>	<b>118 181</b>	<b>45 082</b>	<b>10 637</b>	<b>2 886</b>
731	Advertising -----	10	3 539	905	205	34
732	Consumer credit reporting agencies, mercantile reporting agencies, and adjustment and collection agencies -----	7	2 126	1 010	175	24
733	Mailing, reproduction, commercial art and photography, and stenographic services -----	17	4 984	1 078	219	64
734	Services to dwellings and other buildings -----	63	14 000	6 204	1 532	816
735	Miscellaneous equipment rental and leasing -----	22	7 836	1 940	474	131
736	Personnel supply services -----	25	19 959	14 436	3 877	1 035
737	Computer programming, data processing, and other computer related services -----	38	38 706	9 866	1 889	226
7371, 2, 3	Computer programming, prepackaged software, and integrated systems -----	23	(D)	(D)	(D)	CC
7374, 5, 6	Data processing services -----	3	(D)	(D)	(D)	BB
7377, 8, 9	Computer rental and leasing, maintenance, and related services, n.e.c. -----	12	(D)	(D)	(D)	BB
738	Miscellaneous business services -----	45	27 031	9 643	2 266	556

**CT—90 CONNECTICUT**

**SERVICE INDUSTRIES—GEOGRAPHIC AREA SERIES**

**Table 7a. Summary Statistics for Firms Subject to Federal Income Tax for Metropolitan Areas: 1992—Con.**

[Includes only establishments with payroll. For meaning of abbreviations and symbols, see introductory text. For explanation of terms and comparability of 1987 and 1992 censuses, see appendix A. For definitions of CMSA's, MSA's, and PMSA's, see appendix D]

SIC code	Geographic area and kind of business or operation	Establishments (number)	Receipts (\$1,000)	Annual payroll (\$1,000)	First-quarter payroll (\$1,000)	Paid employees for pay period including March 12 (number)
	<b>NEW YORK—NORTHERN NEW JERSEY—LONG ISLAND, NY—NJ—CT—PA CMSA—Con.</b>					
	<b>Waterbury, CT PMSA—Con.</b>					
<b>75</b>	<b>Automotive repair, services, and parking -----</b>	<b>139</b>	<b>50 131</b>	<b>12 730</b>	<b>2 973</b>	<b>598</b>
751	Automotive rental and leasing, without drivers -----	9	5 752	982	201	41
752	Automobile parking -----	1	(D)	(D)	(D)	AA
753	Automotive repair shops -----	112	40 632	10 556	2 497	470
7532	Top, body, and upholstery repair shops and paint shops -----	31	12 202	3 308	823	158
7538	General automotive repair shops -----	52	14 566	3 433	812	159
7533, 4, 6, 7, 9	Other automotive repair shops -----	29	13 864	3 815	862	153
754	Automotive services, except repair -----	17	(D)	(D)	(D)	BB
<b>76</b>	<b>Miscellaneous repair services -----</b>	<b>46</b>	<b>17 758</b>	<b>6 034</b>	<b>1 420</b>	<b>227</b>
762	Electrical repair shops -----	13	2 356	682	165	39
7622	Radio and television repair shops -----	8	1 481	377	85	26
7623, 9	Other electrical and electronic repair shops -----	5	875	305	80	13
763	Watch, clock, and jewelry repair -----	1	(D)	(D)	(D)	AA
764	Reupholstery and furniture repair -----	3	(D)	(D)	(D)	AA
769	Miscellaneous repair and related services -----	29	(D)	(D)	(D)	CC
<b>78, 79, 84</b>	<b>Amusement and recreation services, including motion pictures and museums -----</b>	<b>95</b>	<b>33 006</b>	<b>8 628</b>	<b>1 613</b>	<b>615</b>
781, 2	Motion picture production, distribution, and services -----	2	(D)	(D)	(D)	BB
783	Motion picture theaters -----	2	(D)	(D)	(D)	BB
784	Video tape rental -----	29	5 194	1 187	274	160
792	Theatrical producers (except motion picture), bands, orchestras, and entertainers -----	4	2 825	912	136	27
793	Bowling centers -----	5	(D)	(D)	(D)	BB
79 ex. 792, 3; 84	Commercial sports and other amusement and recreation services, including museums -----	53	(D)	(D)	(D)	EE
<b>80</b>	<b>Health services -----</b>	<b>420</b>	<b>355 869</b>	<b>172 791</b>	<b>34 624</b>	<b>5 546</b>
801	Offices and clinics of doctors of medicine -----	183	158 227	83 890	14 433	1 343
802	Offices and clinics of dentists -----	91	33 704	11 609	2 444	479
803	Offices and clinics of doctors of osteopathy -----	1	(D)	(D)	(D)	AA
804	Offices and clinics of other health practitioners -----	81	28 087	8 343	1 795	373
805	Nursing and personal care facilities -----	29	106 818	56 114	13 287	2 747
806	Hospitals -----	1	(D)	(D)	(D)	AA
807, 8, 9	Other health services -----	34	(D)	(D)	(D)	FF
<b>81</b>	<b>Legal services -----</b>	<b>153</b>	<b>63 366</b>	<b>22 094</b>	<b>5 625</b>	<b>712</b>
<b>823, 4, 9</b>	<b>Selected educational services -----</b>	<b>11</b>	<b>2 217</b>	<b>874</b>	<b>189</b>	<b>82</b>
<b>83</b>	<b>Social services -----</b>	<b>59</b>	<b>11 196</b>	<b>5 839</b>	<b>1 380</b>	<b>500</b>
835	Child day care services -----	38	4 027	2 054	473	272
832, 3, 6, 9	Other social services -----	21	7 169	3 785	907	228
<b>87 ex. 8733</b>	<b>Engineering, accounting, research, management, and related services (except noncommercial research organizations) -----</b>	<b>137</b>	<b>53 932</b>	<b>22 913</b>	<b>5 231</b>	<b>770</b>
871	Engineering, architectural, and surveying services -----	46	22 230	8 624	1 904	229
872	Accounting, auditing, and bookkeeping services -----	47	15 520	5 226	1 287	194
873 ex. 8733	Research, development, and testing services (except noncommercial research organizations) -----	7	1 055	410	119	20
874	Management and public relations services -----	37	15 127	8 653	1 921	327
<b>89</b>	<b>Services, n.e.c. -----</b>	<b>6</b>	<b>1 835</b>	<b>237</b>	<b>46</b>	<b>11</b>

**Table 7b. Summary Statistics for Firms Exempt From Federal Income Tax for Metropolitan Areas: 1992**

[Includes only establishments with payroll. For meaning of abbreviations and symbols, see introductory text. For explanation of terms and comparability of 1987 and 1992 censuses, see appendix A. For definitions of CMSA's, MSA's, and PMSA's, see appendix D]

SIC code	Geographic area and kind of business or operation	Establishments (number)	Revenue (\$1,000)	Annual payroll (\$1,000)	First-quarter payroll (\$1,000)	Paid employees for pay period including March 12 (number)
<b>BOSTON-WORCESTER-LAWRENCE, MA-NH-ME-CT CMSA</b>						
	<b>Total</b>	<b>6 133</b>	<b>15 327 673</b>	<b>6 929 906</b>	<b>1 697 343</b>	<b>267 904</b>
<b>7032, 704</b>	<b>Camps and membership lodging</b>	<b>74</b>	<b>(D)</b>	<b>(D)</b>	<b>(D)</b>	<b>FF</b>
7032	Sporting and recreational camps	44	(D)	(D)	(D)	FF
704	Organization hotels and lodging houses, on membership basis	30	(D)	(D)	(D)	BB
<b>792, 7991 pt., 7997, 7999 pt., 84</b>	<b>Selected amusement, recreation, and related services</b>	<b>431</b>	<b>(D)</b>	<b>(D)</b>	<b>(D)</b>	<b>II</b>
792	Theatrical producers (except motion picture), bands, orchestras, and entertainers	78	(D)	(D)	(D)	GG
7922	Theatrical producers (except motion picture) and miscellaneous theatrical services	47	(D)	(D)	(D)	FF
7922 pt.	Producers of live theatrical productions	27	24 007	9 210	1 941	701
7922 pt.	Producers of radio and television shows, except tape	1	(D)	(D)	(D)	AA
7922 pt.	Artists' and entertainers' managers or agents, concert bureaus, booking agents	3	(D)	(D)	(D)	AA
7922 pt.	Other theatrical services	16	(D)	(D)	(D)	CC
7929	Bands, orchestras, actors, and other entertainers and entertainment groups	31	61 396	24 649	5 819	817
7929 pt.	Dance groups and artists	7	(D)	(D)	(D)	CC
7929 pt.	Symphony orchestras, opera companies, and chamber music organizations	16	(D)	(D)	(D)	FF
7929 pt.	Other music groups and artists	4	(D)	(D)	(D)	AA
7929 pt.	Other entertainers and entertainment groups	4	(D)	(D)	(D)	BB
7991 pt., 7997	Gymnasiums, athletic clubs, and membership sports and recreation clubs	215	(D)	(D)	(D)	HH
7991 pt.	Gymnasiums and athletic clubs	7	(D)	(D)	(D)	BB
7997	Membership sports and recreation clubs	208	(D)	(D)	(D)	HH
7999 pt.	Fairs	4	(D)	(D)	(D)	CC
84	Museums, art galleries, and botanical and zoological gardens	134	109 047	44 357	11 292	2 571
841	Museums and art galleries	130	(D)	(D)	(D)	GG
842	Arboreta and botanical or zoological gardens	4	(D)	(D)	(D)	CC
<b>8011 pt.; 8021 pt.; 805, 6, 8, 9</b>	<b>Selected health services</b>	<b>646</b>	<b>(D)</b>	<b>(D)</b>	<b>(D)</b>	<b>MM</b>
8011 pt., 8021 pt.	Clinics of doctors of medicine and dentists	100	(D)	(D)	(D)	JJ
8011 pt.	General medical clinics	100	(D)	(D)	(D)	JJ
8021 pt.	Dental clinics	-	-	-	-	-
805	Nursing and personal care facilities	144	(D)	(D)	(D)	JJ
8051	Skilled nursing care facilities	65	(D)	(D)	(D)	JJ
8052	Intermediate care facilities	72	(D)	(D)	(D)	GG
8059	Nursing and personal care facilities, n.e.c.	7	(D)	(D)	(D)	CC
806	Hospitals	117	(D)	(D)	(D)	MM
8062	General medical and surgical hospitals	81	(D)	(D)	(D)	MM
8062 pt.	General medical and surgical hospitals, nongovernment	69	6 278 245	2 794 463	679 196	99 198
8062 pt.	General medical and surgical hospitals, government	12	(D)	(D)	(D)	JJ
8063, 9	Specialty hospitals	36	1 525 283	825 819	202 820	26 051
8063	Psychiatric hospitals	15	492 401	312 517	77 148	9 768
8063 pt.	Psychiatric hospitals, nongovernment	4	(D)	(D)	(D)	GG
8063 pt.	Psychiatric hospitals, government	11	(D)	(D)	(D)	II
8069	Specialty hospitals, except psychiatric	21	1 032 882	513 302	125 672	16 283
8069 pt.	Specialty hospitals, except psychiatric; nongovernment	13	(D)	(D)	(D)	JJ
8069 pt.	Specialty hospitals, except psychiatric; government	8	(D)	(D)	(D)	HH
808, 9	Other health services	285	617 458	304 045	73 338	14 263
808	Home health care services	118	319 515	168 965	39 858	8 746
809	Miscellaneous health and allied services, n.e.c.	167	297 943	135 080	33 480	5 517
8092	Kidney dialysis centers	1	(D)	(D)	(D)	BB
8093	Specialty outpatient facilities, n.e.c.	131	190 386	102 379	25 640	4 329
8099	Health and allied services, n.e.c.	35	(D)	(D)	(D)	GG
<b>8111 pt.</b>	<b>Legal aid societies and similar legal services</b>	<b>33</b>	<b>(D)</b>	<b>(D)</b>	<b>(D)</b>	<b>FF</b>
<b>823, 4, 9</b>	<b>Selected educational services</b>	<b>249</b>	<b>(D)</b>	<b>(D)</b>	<b>(D)</b>	<b>HH</b>
823	Libraries	34	(D)	(D)	(D)	EE
824	Vocational schools	39	(D)	(D)	(D)	EE
8243	Data processing schools	-	-	-	-	-
8244	Business and secretarial schools	4	(D)	(D)	(D)	BB
8249	Vocational schools, n.e.c.	35	(D)	(D)	(D)	EE
829	Schools and educational services, n.e.c.	176	147 031	31 595	7 574	2 044
<b>83</b>	<b>Social services</b>	<b>2 933</b>	<b>1 879 817</b>	<b>792 562</b>	<b>189 767</b>	<b>50 870</b>
835	Child day care services	549	(D)	(D)	(D)	II
832, 3, 6, 9	Other social services	2 384	(D)	(D)	(D)	KK
832	Individual and family social services	828	(D)	(D)	(D)	JJ
833	Job training and vocational rehabilitation services	195	(D)	(D)	(D)	II
836	Residential care	874	(D)	(D)	(D)	JJ
839	Social services, n.e.c.	487	(D)	(D)	(D)	II
<b>861, 2, 4, 9</b>	<b>Selected membership organizations</b>	<b>1 518</b>	<b>710 647</b>	<b>227 325</b>	<b>53 023</b>	<b>13 533</b>
861	Business associations	281	(D)	(D)	(D)	GG
864	Civic, social, and fraternal associations	930	287 714	87 789	20 484	8 618
862, 9	Other membership organizations	307	(D)	(D)	(D)	HH
862	Professional membership organizations	111	(D)	(D)	(D)	GG
869	Membership organizations, n.e.c.	196	154 133	40 359	8 441	2 065

**CT-92 CONNECTICUT**

**SERVICE INDUSTRIES—GEOGRAPHIC AREA SERIES**

Table 7b. **Summary Statistics for Firms Exempt From Federal Income Tax for Metropolitan Areas: 1992—Con.**

[Includes only establishments with payroll. For meaning of abbreviations and symbols, see introductory text. For explanation of terms and comparability of 1987 and 1992 censuses, see appendix A. For definitions of CMSA's, MSA's, and PMSA's, see appendix D]

SIC code	Geographic area and kind of business or operation	Establishments (number)	Revenue (\$1,000)	Annual payroll (\$1,000)	First-quarter payroll (\$1,000)	Paid employees for pay period including March 12 (number)
<b>BOSTON-WORCESTER-LAWRENCE, MA-NH-ME-CT CMSA—Con.</b>						
873, 4 ex. 8744	Research, testing, and consulting services, except facilities support management services -----	249	(D)	(D)	(D)	JJ
873	Research, development, and testing services -----	178	(D)	(D)	(D)	JJ
8731	Commercial physical and biological research -----	20	(D)	(D)	(D)	II
8732	Commercial economic, sociological, and educational research -----	30	(D)	(D)	(D)	EE
8733	Noncommercial research organizations -----	125	(D)	(D)	(D)	HH
8734	Testing laboratories -----	3	(D)	(D)	(D)	CC
874 ex. 8744	Management and public relations services, except facilities support management services -----	71	(D)	(D)	(D)	GG
8741	Management services -----	22	34 887	16 897	4 081	315
8742	Management consulting services -----	20	65 435	19 428	4 500	493
8743	Public relations services -----	9	(D)	(D)	(D)	BB
8748	Business consulting services, n.e.c. -----	20	(D)	(D)	(D)	CC
<b>Boston, MA-NH PMSA</b>						
<b>Total -----</b>		<b>4 088</b>	<b>11 556 739</b>	<b>5 225 002</b>	<b>1 282 668</b>	<b>190 438</b>
(See appropriate State for SIC detail.)						
<b>Brockton, MA PMSA</b>						
<b>Total -----</b>		<b>175</b>	<b>437 734</b>	<b>215 862</b>	<b>53 114</b>	<b>9 048</b>
(See appropriate State for SIC detail.)						
<b>Fitchburg-Leominster, MA PMSA</b>						
<b>Total -----</b>		<b>176</b>	<b>207 738</b>	<b>94 431</b>	<b>22 634</b>	<b>5 436</b>
(See appropriate State for SIC detail.)						
<b>Lawrence, MA-NH PMSA</b>						
<b>Total -----</b>		<b>272</b>	<b>392 693</b>	<b>178 427</b>	<b>43 465</b>	<b>9 097</b>
(See appropriate State for SIC detail.)						
<b>Lowell, MA-NH PMSA</b>						
<b>Total -----</b>		<b>183</b>	<b>587 524</b>	<b>285 570</b>	<b>70 625</b>	<b>10 938</b>
(See appropriate State for SIC detail.)						
<b>Manchester, NH PMSA</b>						
<b>Total -----</b>		<b>199</b>	<b>410 162</b>	<b>165 467</b>	<b>39 934</b>	<b>6 589</b>
(See appropriate State for SIC detail.)						
<b>Nashua, NH PMSA</b>						
<b>Total -----</b>		<b>138</b>	<b>234 235</b>	<b>84 508</b>	<b>20 571</b>	<b>4 268</b>
(See appropriate State for SIC detail.)						
<b>New Bedford, MA PMSA</b>						
<b>Total -----</b>		<b>155</b>	<b>229 149</b>	<b>105 775</b>	<b>25 715</b>	<b>5 135</b>
(See appropriate State for SIC detail.)						
<b>Portsmouth-Rochester, NH-ME PMSA</b>						
<b>Total -----</b>		<b>247</b>	<b>248 232</b>	<b>105 434</b>	<b>24 047</b>	<b>5 582</b>
(See appropriate State for SIC detail.)						

**Table 7b. Summary Statistics for Firms Exempt From Federal Income Tax for Metropolitan Areas: 1992—Con.**

[Includes only establishments with payroll. For meaning of abbreviations and symbols, see introductory text. For explanation of terms and comparability of 1987 and 1992 censuses, see appendix A. For definitions of CMSA's, MSA's, and PMSA's, see appendix D]

SIC code	Geographic area and kind of business or operation	Establishments (number)	Revenue (\$1,000)	Annual payroll (\$1,000)	First-quarter payroll (\$1,000)	Paid employees for pay period including March 12 (number)
<b>BOSTON-WORCESTER-LAWRENCE, MA-NH-ME-CT CMSA—Con.</b>						
<b>Worcester, MA-CT PMSA</b>						
	<b>Total .....</b>	<b>500</b>	<b>1 023 467</b>	<b>469 430</b>	<b>114 570</b>	<b>21 373</b>
<b>7032, 704</b>	<b>Camps and membership lodging .....</b>	<b>5</b>	<b>(D)</b>	<b>(D)</b>	<b>(D)</b>	<b>AA</b>
<b>792, 7991 pt., 7997, 7999 pt., 84</b>	<b>Selected amusement, recreation, and related services .....</b>	<b>25</b>	<b>23 703</b>	<b>11 580</b>	<b>2 525</b>	<b>771</b>
<b>8011 pt.; 8021 pt.; 805, 6, 8, 9</b>	<b>Selected health services .....</b>	<b>56</b>	<b>769 706</b>	<b>355 268</b>	<b>87 450</b>	<b>14 032</b>
8011 pt., 8021 pt., 805	Clinics of doctors of medicine and dentists .....	6	16 982	8 315	2 116	280
	Nursing and personal care facilities .....	19	63 585	34 616	8 073	1 891
806	Hospitals .....	11	637 425	286 757	70 861	10 723
8062	General medical and surgical hospitals .....	7	551 957	239 210	58 986	8 923
8063, 9	Specialty hospitals .....	4	85 468	47 547	11 875	1 800
808, 9	Other health services .....	20	51 714	25 580	6 400	1 138
<b>8111 pt.</b>	<b>Legal aid societies and similar legal services .....</b>	<b>1</b>	<b>(D)</b>	<b>(D)</b>	<b>(D)</b>	<b>BB</b>
<b>823, 4, 9</b>	<b>Selected educational services .....</b>	<b>20</b>	<b>6 171</b>	<b>2 404</b>	<b>555</b>	<b>237</b>
<b>83</b>	<b>Social services .....</b>	<b>251</b>	<b>151 187</b>	<b>70 193</b>	<b>16 910</b>	<b>4 853</b>
835	Child day care services .....	32	9 994	5 365	1 238	361
832, 3, 6, 9	Other social services .....	219	141 193	64 828	15 672	4 492
832	Individual and family social services .....	72	42 108	18 935	4 614	1 242
833	Job training and vocational rehabilitation services .....	14	10 629	5 886	1 352	676
836	Residential care .....	95	44 123	25 929	6 605	1 587
839	Social services, n.e.c. ....	38	44 333	14 078	3 101	987
<b>861, 2, 4, 9</b>	<b>Selected membership organizations .....</b>	<b>121</b>	<b>37 089</b>	<b>11 793</b>	<b>2 769</b>	<b>1 032</b>
861	Business associations .....	20	8 064	2 066	392	73
864	Civic, social, and fraternal associations .....	78	19 567	6 955	1 721	801
862, 9	Other membership organizations .....	23	9 458	2 772	656	158
<b>873, 4 ex. 8744</b>	<b>Research, testing, and consulting services, except facilities support management services .....</b>	<b>21</b>	<b>32 296</b>	<b>16 709</b>	<b>4 074</b>	<b>402</b>
873	Research, development, and testing services .....	13	29 198	15 273	3 739	341
874 ex. 8744	Management and public relations services, except facilities support management services .....	8	3 098	1 436	335	61
<b>HARTFORD, CT MSA</b>						
	<b>Total .....</b>	<b>1 216</b>	<b>2 484 287</b>	<b>1 204 550</b>	<b>295 204</b>	<b>45 002</b>
<b>7032, 704</b>	<b>Camps and membership lodging .....</b>	<b>5</b>	<b>(D)</b>	<b>(D)</b>	<b>(D)</b>	<b>AA</b>
7032	Sporting and recreational camps .....	4	(D)	(D)	(D)	AA
704	Organization hotels and lodging houses, on membership basis .....	1	(D)	(D)	(D)	AA
<b>792, 7991 pt., 7997, 7999 pt., 84</b>	<b>Selected amusement, recreation, and related services .....</b>	<b>78</b>	<b>61 844</b>	<b>26 022</b>	<b>5 427</b>	<b>1 386</b>
792	Theatrical producers (except motion picture), bands, orchestras, and entertainers .....	15	(D)	(D)	(D)	EE
7922	Theatrical producers (except motion picture) and miscellaneous theatrical services .....	8	(D)	(D)	(D)	CC
7922 pt.	Producers of live theatrical productions .....	6	(D)	(D)	(D)	CC
7922 pt.	Producers of radio and television shows, except tape .....	1	(D)	(D)	(D)	AA
7922 pt.	Artists' and entertainers' managers or agents, concert bureaus, booking agents .....	1	(D)	(D)	(D)	AA
7922 pt. 7929	Other theatrical services .....	—	—	—	—	—
7929 pt.	Bands, orchestras, actors, and other entertainers and entertainment groups .....	7	(D)	(D)	(D)	CC
7929 pt.	Dance groups and artists .....	3	(D)	(D)	(D)	BB
7929 pt.	Symphony orchestras, opera companies, and chamber music organizations .....	2	(D)	(D)	(D)	BB
7929 pt.	Other music groups and artists .....	1	(D)	(D)	(D)	BB
7929 pt.	Other entertainers and entertainment groups .....	1	(D)	(D)	(D)	AA
7991 pt., 7997	Gymnasiums, athletic clubs, and membership sports and recreation clubs .....	35	35 745	15 126	2 633	603
7991 pt. 7997	Gymnasiums and athletic clubs .....	—	—	—	—	—
7997	Membership sports and recreation clubs .....	35	35 745	15 126	2 633	603
7999 pt.	Fairs .....	1	(D)	(D)	(D)	AA
84	Museums, art galleries, and botanical and zoological gardens .....	27	(D)	(D)	(D)	EE
841	Museums and art galleries .....	24	(D)	(D)	(D)	EE
842	Arboreta and botanical or zoological gardens .....	3	(D)	(D)	(D)	AA

**Table 7b. Summary Statistics for Firms Exempt From Federal Income Tax for Metropolitan Areas: 1992—Con.**

[Includes only establishments with payroll. For meaning of abbreviations and symbols, see introductory text. For explanation of terms and comparability of 1987 and 1992 censuses, see appendix A. For definitions of CMSA's, MSA's, and PMSA's, see appendix D]

SIC code	Geographic area and kind of business or operation	Establishments (number)	Revenue (\$1,000)	Annual payroll (\$1,000)	First-quarter payroll (\$1,000)	Paid employees for pay period including March 12 (number)
<b>HARTFORD, CT MSA—Con.</b>						
<b>8011 pt.; 8021 pt.; 805, 6, 8, 9</b>	<b>Selected health services</b> -----	<b>119</b>	<b>1 865 083</b>	<b>968 375</b>	<b>239 119</b>	<b>31 404</b>
8011 pt., 8021 pt.	Clinics of doctors of medicine and dentists -----	13	31 134	14 236	3 665	488
8011 pt.	General medical clinics -----	13	31 134	14 236	3 665	488
8021 pt.	Dental clinics -----	-	-	-	-	-
805	Nursing and personal care facilities -----	30	123 491	66 688	16 210	2 931
8051	Skilled nursing care facilities -----	16	(D)	(D)	(D)	HH
8052	Intermediate care facilities -----	11	(D)	(D)	(D)	CC
8059	Nursing and personal care facilities, n.e.c. -----	3	(D)	(D)	(D)	BB
806	Hospitals -----	26	1 613 795	831 691	205 728	25 286
8062	General medical and surgical hospitals -----	16	(D)	(D)	(D)	JJ
8062 pt.	General medical and surgical hospitals, nongovernment -----	14	1 236 680	609 801	151 222	19 447
8062 pt.	General medical and surgical hospitals, government -----	2	(D)	(D)	(D)	GG
8063, 9	Specialty hospitals -----	10	(D)	(D)	(D)	HH
8063 pt.	Psychiatric hospitals -----	7	(D)	(D)	(D)	GG
8063 pt.	Psychiatric hospitals, nongovernment -----	3	(D)	(D)	(D)	FF
8063 pt.	Psychiatric hospitals, government -----	4	(D)	(D)	(D)	GG
8069	Specialty hospitals, except psychiatric -----	3	(D)	(D)	(D)	GG
8069 pt.	Specialty hospitals, except psychiatric; nongovernment -----	2	(D)	(D)	(D)	GG
8069 pt.	Specialty hospitals, except psychiatric; government -----	1	(D)	(D)	(D)	FF
808, 9	Other health services -----	50	96 663	55 760	13 516	2 699
808	Home health care services -----	21	55 590	34 802	8 375	1 740
809	Miscellaneous health and allied services, n.e.c. -----	29	41 073	20 958	5 141	959
8092	Kidney dialysis centers -----	-	-	-	-	-
8093	Specialty outpatient facilities, n.e.c. -----	27	(D)	(D)	(D)	FF
8099	Health and allied services, n.e.c. -----	2	(D)	(D)	(D)	AA
<b>8111 pt.</b>	<b>Legal aid societies and similar legal services</b> -----	<b>10</b>	<b>(D)</b>	<b>(D)</b>	<b>(D)</b>	<b>CC</b>
<b>823, 4, 9</b>	<b>Selected educational services</b> -----	<b>56</b>	<b>13 105</b>	<b>6 520</b>	<b>1 560</b>	<b>538</b>
823	Libraries -----	31	6 720	3 502	879	269
824	Vocational schools -----	2	(D)	(D)	(D)	AA
8243	Data processing schools -----	-	-	-	-	-
8244	Business and secretarial schools -----	-	-	-	-	-
8249	Vocational schools, n.e.c. -----	2	(D)	(D)	(D)	AA
829	Schools and educational services, n.e.c. -----	23	(D)	(D)	(D)	EE
<b>83</b>	<b>Social services</b> -----	<b>520</b>	<b>340 785</b>	<b>136 782</b>	<b>32 846</b>	<b>7 801</b>
835	Child day care services -----	130	20 527	12 034	2 896	1 080
832, 3, 6, 9	Other social services -----	390	320 258	124 748	29 950	6 721
832	Individual and family social services -----	142	85 185	38 687	9 316	2 110
833	Job training and vocational rehabilitation services -----	46	29 025	15 312	3 766	1 090
836	Residential care -----	110	92 709	42 273	10 062	2 122
839	Social services, n.e.c. -----	92	113 339	28 476	6 806	1 399
<b>861, 2, 4, 9</b>	<b>Selected membership organizations</b> -----	<b>417</b>	<b>176 055</b>	<b>57 658</b>	<b>14 046</b>	<b>3 588</b>
861	Business associations -----	57	51 521	21 420	5 316	603
864	Civic, social, and fraternal associations -----	265	72 793	21 365	5 138	2 217
862, 9	Other membership organizations -----	95	51 741	14 873	3 592	768
862	Professional membership organizations -----	39	18 069	4 941	1 190	204
869	Membership organizations, n.e.c. -----	56	33 672	9 932	2 402	564
<b>873, 4 ex. 8744</b>	<b>Research, testing, and consulting services, except facilities support management services</b> -----	<b>11</b>	<b>11 258</b>	<b>4 340</b>	<b>1 084</b>	<b>139</b>
873	Research, development, and testing services -----	8	(D)	(D)	(D)	BB
8731	Commercial physical and biological research -----	-	-	-	-	-
8732	Commercial economic, sociological, and educational research -----	4	(D)	(D)	(D)	BB
8733	Noncommercial research organizations -----	3	(D)	(D)	(D)	BB
8734	Testing laboratories -----	1	(D)	(D)	(D)	AA
874 ex. 8744	Management and public relations services, except facilities support management services -----	3	(D)	(D)	(D)	BB
8741	Management services -----	-	-	-	-	-
8742	Management consulting services -----	1	(D)	(D)	(D)	BB
8743	Public relations services -----	1	(D)	(D)	(D)	AA
8748	Business consulting services, n.e.c. -----	1	(D)	(D)	(D)	AA
<b>NEW LONDON-NORWICH, CT-RI MSA</b>						
<b>Total</b> -----		<b>315</b>	<b>462 920</b>	<b>218 339</b>	<b>53 505</b>	<b>9 096</b>
<b>7032, 704</b>	<b>Camps and membership lodging</b> -----	<b>1</b>	<b>(D)</b>	<b>(D)</b>	<b>(D)</b>	<b>AA</b>
<b>792, 7991 pt., 7997, 7999 pt., 84</b>	<b>Selected amusement, recreation, and related services</b> -----	<b>31</b>	<b>29 145</b>	<b>12 713</b>	<b>3 217</b>	<b>741</b>
<b>8011 pt.; 8021 pt.; 805, 6, 8, 9</b>	<b>Selected health services</b> -----	<b>27</b>	<b>330 221</b>	<b>167 039</b>	<b>41 032</b>	<b>5 660</b>
<b>8111 pt.</b>	<b>Legal aid societies and similar legal services</b> -----	<b>1</b>	<b>(D)</b>	<b>(D)</b>	<b>(D)</b>	<b>AA</b>
<b>823, 4, 9</b>	<b>Selected educational services</b> -----	<b>22</b>	<b>9 588</b>	<b>2 820</b>	<b>664</b>	<b>210</b>
<b>83</b>	<b>Social services</b> -----	<b>112</b>	<b>69 731</b>	<b>28 490</b>	<b>6 966</b>	<b>1 823</b>
835	Child day care services -----	13	1 170	726	197	98
832, 3, 6, 9	Other social services -----	99	68 561	27 764	6 769	1 725

**Table 7b. Summary Statistics for Firms Exempt From Federal Income Tax for Metropolitan Areas: 1992—Con.**

[Includes only establishments with payroll. For meaning of abbreviations and symbols, see introductory text. For explanation of terms and comparability of 1987 and 1992 censuses, see appendix A. For definitions of CMSA's, MSA's, and PMSA's, see appendix D]

SIC code	Geographic area and kind of business or operation	Establishments (number)	Revenue (\$1,000)	Annual payroll (\$1,000)	First-quarter payroll (\$1,000)	Paid employees for pay period including March 12 (number)
<b>NEW LONDON-NORWICH, CT-RI MSA—Con.</b>						
861, 2, 4, 9	<b>Selected membership organizations</b> -----	<b>116</b>	<b>22 270</b>	<b>6 363</b>	<b>1 399</b>	<b>619</b>
873, 4 ex. 8744	<b>Research, testing, and consulting services, except facilities support management services</b> -----	<b>5</b>	<b>(D)</b>	<b>(D)</b>	<b>(D)</b>	<b>BB</b>
<b>NEW YORK-NORTHERN NEW JERSEY-LONG ISLAND, NY-NJ-CT-PA CMSA</b>						
	<b>Total</b> -----	<b>15 008</b>	<b>52 822 858</b>	<b>24 483 198</b>	<b>5 941 670</b>	<b>869 864</b>
7032, 704	<b>Camps and membership lodging</b> -----	<b>83</b>	<b>(D)</b>	<b>(D)</b>	<b>(D)</b>	<b>FF</b>
7032	Sporting and recreational camps -----	58	34 499	10 326	1 250	348
704	Organization hotels and lodging houses, on membership basis -----	25	(D)	(D)	(D)	EE
792, 7991 pt., 7997, 7999 pt., 84	<b>Selected amusement, recreation, and related services</b> -----	<b>1 250</b>	<b>(D)</b>	<b>(D)</b>	<b>(D)</b>	<b>KK</b>
792	Theatrical producers (except motion picture), bands, orchestras, and entertainers -----	376	572 523	249 194	67 659	12 680
7922	Theatrical producers (except motion picture) and miscellaneous theatrical services -----	208	(D)	(D)	(D)	II
7922 pt.	Producers of live theatrical productions -----	155	127 592	50 562	12 943	3 498
7922 pt.	Producers of radio and television shows, except tape -----	7	(D)	(D)	(D)	BB
7922 pt.	Artists' and entertainers' managers or agents, concert bureaus, booking agents -----	13	5 920	1 075	226	41
7922 pt.	Other theatrical services -----	33	165 543	66 407	14 934	2 316
7929	Bands, orchestras, actors, and other entertainers and entertainment groups -----	168	(D)	(D)	(D)	II
7929 pt.	Dance groups and artists -----	59	60 578	25 268	7 257	1 209
7929 pt.	Symphony orchestras, opera companies, and chamber music organizations -----	70	194 699	100 900	31 156	5 333
7929 pt.	Other music groups and artists -----	28	(D)	(D)	(D)	CC
7929 pt.	Other entertainers and entertainment groups -----	11	(D)	(D)	(D)	BB
7991 pt., 7997	Gymnasiums, athletic clubs, and membership sports and recreation clubs -----	602	704 681	281 326	48 220	11 827
7991 pt.	Gymnasiums and athletic clubs -----	15	41 200	16 151	4 112	884
7997	Membership sports and recreation clubs -----	587	663 481	265 175	44 108	10 943
7999 pt.	Fairs -----	7	(D)	(D)	(D)	BB
84	Museums, art galleries, and botanical and zoological gardens -----	265	581 287	239 994	55 932	11 634
841	Museums and art galleries -----	229	(D)	(D)	(D)	II
842	Arboreta and botanical or zoological gardens -----	36	(D)	(D)	(D)	GG
8011 pt.; 8021 pt.; 805, 6, 8, 9	<b>Selected health services</b> -----	<b>1 622</b>	<b>36 495 160</b>	<b>18 903 968</b>	<b>4 627 883</b>	<b>598 867</b>
8011 pt., 8021 pt.	Clinics of doctors of medicine and dentists -----	137	(D)	(D)	(D)	JJ
8011 pt.	General medical clinics -----	132	(D)	(D)	(D)	JJ
8021 pt.	Dental clinics -----	5	1 803	1 303	236	44
805	Nursing and personal care facilities -----	533	(D)	(D)	(D)	LL
8051	Skilled nursing care facilities -----	202	2 118 874	1 107 119	265 372	45 032
8052	Intermediate care facilities -----	304	340 987	182 425	46 288	10 779
8059	Nursing and personal care facilities, n.e.c. -----	27	(D)	(D)	(D)	FF
806	Hospitals -----	282	(D)	(D)	(D)	MM
8062	General medical and surgical hospitals -----	210	27 449 248	13 745 244	3 381 961	400 654
8062 pt.	General medical and surgical hospitals, nongovernment -----	180	22 098 635	10 793 708	2 634 410	322 507
8062 pt.	General medical and surgical hospitals, government -----	30	5 350 613	2 951 536	747 551	78 147
8063, 9	Specialty hospitals -----	72	(D)	(D)	(D)	LL
8063	Psychiatric hospitals -----	44	1 715 523	1 246 341	307 075	36 883
8063 pt.	Psychiatric hospitals, nongovernment -----	13	(D)	(D)	(D)	II
8063 pt.	Psychiatric hospitals, government -----	31	(D)	(D)	(D)	KK
8069	Specialty hospitals, except psychiatric -----	28	(D)	(D)	(D)	JJ
8069 pt.	Specialty hospitals, except psychiatric; nongovernment -----	21	(D)	(D)	(D)	JJ
8069 pt.	Specialty hospitals, except psychiatric; government -----	7	(D)	(D)	(D)	II
808, 9	Other health services -----	670	(D)	(D)	(D)	LL
808	Home health care services -----	190	(D)	(D)	(D)	LL
809	Miscellaneous health and allied services, n.e.c. -----	480	(D)	(D)	(D)	JJ
8092	Kidney dialysis centers -----	8	(D)	(D)	(D)	EE
8093	Specialty outpatient facilities, n.e.c. -----	415	541 828	283 822	69 101	12 875
8099	Health and allied services, n.e.c. -----	57	(D)	(D)	(D)	HH
8111 pt.	<b>Legal aid societies and similar legal services</b> -----	<b>135</b>	<b>243 198</b>	<b>151 783</b>	<b>36 884</b>	<b>3 956</b>
823, 4, 9	<b>Selected educational services</b> -----	<b>686</b>	<b>606 536</b>	<b>201 432</b>	<b>48 269</b>	<b>11 918</b>
823	Libraries -----	248	(D)	(D)	(D)	II
824	Vocational schools -----	77	(D)	(D)	(D)	FF
8243	Data processing schools -----	1	(D)	(D)	(D)	BB
8244	Business and secretarial schools -----	8	(D)	(D)	(D)	BB
8249	Vocational schools, n.e.c. -----	68	35 315	12 231	3 064	638
829	Schools and educational services, n.e.c. -----	361	(D)	(D)	(D)	II
83	<b>Social services</b> -----	<b>6 597</b>	<b>7 989 246</b>	<b>2 715 349</b>	<b>644 292</b>	<b>151 571</b>
835	Child day care services -----	1 410	(D)	(D)	(D)	JJ
832, 3, 6, 9	Other social services -----	5 187	(D)	(D)	(D)	MM
832	Individual and family social services -----	2 292	(D)	(D)	(D)	LL
833	Job training and vocational rehabilitation services -----	386	(D)	(D)	(D)	JJ
836	Residential care -----	1 094	(D)	(D)	(D)	KK
839	Social services, n.e.c. -----	1 415	3 140 520	650 983	147 624	27 708

Table 7b. **Summary Statistics for Firms Exempt From Federal Income Tax for Metropolitan Areas: 1992—Con.**

[Includes only establishments with payroll. For meaning of abbreviations and symbols, see introductory text. For explanation of terms and comparability of 1987 and 1992 censuses, see appendix A. For definitions of CMSA's, MSA's, and PMSA's, see appendix D]

SIC code	Geographic area and kind of business or operation	Establishments (number)	Revenue (\$1,000)	Annual payroll (\$1,000)	First-quarter payroll (\$1,000)	Paid employees for pay period including March 12 (number)
	<b>NEW YORK—NORTHERN NEW JERSEY—LONG ISLAND, NY—NJ—CT—PA CMSA—Con.</b>					
861, 2, 4, 9	<b>Selected membership organizations</b> .....	<b>4 108</b>	<b>3 631 428</b>	<b>1 027 974</b>	<b>245 920</b>	<b>45 390</b>
861	Business associations .....	832	(D)	(D)	(D)	II
864	Civic, social, and fraternal associations .....	2 210	(D)	(D)	(D)	KK
862, 9	Other membership organizations .....	1 066	(D)	(D)	(D)	JJ
862	Professional membership organizations .....	431	(D)	(D)	(D)	HH
869	Membership organizations, n.e.c. ....	635	(D)	(D)	(D)	II
873, 4 ex. 8744	<b>Research, testing, and consulting services, except facilities support management services</b> .....	<b>527</b>	<b>1 939 599</b>	<b>694 581</b>	<b>163 804</b>	<b>21 246</b>
873	Research, development, and testing services .....	394	1 254 851	520 236	123 301	16 649
8731	Commercial physical and biological research .....	30	337 097	183 749	44 743	4 037
8732	Commercial economic, sociological, and educational research .....	52	(D)	(D)	(D)	EE
8733	Noncommercial research organizations .....	304	843 075	298 471	69 428	11 321
8734	Testing laboratories .....	8	(D)	(D)	(D)	FF
874 ex. 8744	Management and public relations services, except facilities support management services .....	133	684 748	174 345	40 503	4 597
8741	Management services .....	33	(D)	(D)	(D)	FF
8742	Management consulting services .....	37	31 797	12 958	2 322	206
8743	Public relations services .....	11	3 187	1 098	280	36
8748	Business consulting services, n.e.c. ....	52	(D)	(D)	(D)	HH
	<b>Bergen—Passaic, NJ PMSA</b>					
	<b>Total</b> .....	<b>685</b>	<b>1 999 677</b>	<b>929 709</b>	<b>230 330</b>	<b>34 902</b>
	(See appropriate State for SIC detail.)					
	<b>Bridgeport, CT PMSA</b>					
	<b>Total</b> .....	<b>323</b>	<b>741 732</b>	<b>352 807</b>	<b>87 728</b>	<b>14 109</b>
7032, 704	<b>Camps and membership lodging</b> .....	<b>—</b>	<b>—</b>	<b>—</b>	<b>—</b>	<b>—</b>
792, 7991 pt., 7997, 7999 pt., 84	<b>Selected amusement, recreation, and related services</b> .....	<b>27</b>	<b>22 485</b>	<b>8 737</b>	<b>1 626</b>	<b>400</b>
8011 pt.; 8021 pt.; 805, 6, 8, 9	<b>Selected health services</b> .....	<b>45</b>	<b>563 239</b>	<b>279 883</b>	<b>70 742</b>	<b>10 024</b>
8111 pt.	<b>Legal aid societies and similar legal services</b> .....	<b>2</b>	<b>(D)</b>	<b>(D)</b>	<b>(D)</b>	<b>BB</b>
823, 4, 9	<b>Selected educational services</b> .....	<b>6</b>	<b>(D)</b>	<b>(D)</b>	<b>(D)</b>	<b>BB</b>
83	<b>Social services</b> .....	<b>130</b>	<b>124 088</b>	<b>51 606</b>	<b>12 378</b>	<b>2 667</b>
835	Child day care services .....	21	12 526	5 485	1 320	423
832, 3, 6, 9	Other social services .....	109	111 562	46 121	11 058	2 244
861, 2, 4, 9	<b>Selected membership organizations</b> .....	<b>108</b>	<b>26 839</b>	<b>10 139</b>	<b>2 398</b>	<b>909</b>
873, 4 ex. 8744	<b>Research, testing, and consulting services, except facilities support management services</b> .....	<b>5</b>	<b>2 099</b>	<b>869</b>	<b>209</b>	<b>23</b>
	<b>Danbury, CT PMSA</b>					
	<b>Total</b> .....	<b>186</b>	<b>375 171</b>	<b>180 997</b>	<b>44 425</b>	<b>7 048</b>
7032, 704	<b>Camps and membership lodging</b> .....	<b>1</b>	<b>(D)</b>	<b>(D)</b>	<b>(D)</b>	<b>AA</b>
792, 7991 pt., 7997, 7999 pt., 84	<b>Selected amusement, recreation, and related services</b> .....	<b>18</b>	<b>10 805</b>	<b>4 176</b>	<b>836</b>	<b>192</b>
8011 pt.; 8021 pt.; 805, 6, 8, 9	<b>Selected health services</b> .....	<b>14</b>	<b>288 644</b>	<b>146 377</b>	<b>35 971</b>	<b>4 887</b>
8111 pt.	<b>Legal aid societies and similar legal services</b> .....	<b>1</b>	<b>(D)</b>	<b>(D)</b>	<b>(D)</b>	<b>AA</b>
823, 4, 9	<b>Selected educational services</b> .....	<b>13</b>	<b>2 789</b>	<b>1 172</b>	<b>256</b>	<b>97</b>
83	<b>Social services</b> .....	<b>79</b>	<b>55 564</b>	<b>24 887</b>	<b>6 367</b>	<b>1 650</b>
835	Child day care services .....	22	4 675	2 400	604	210
832, 3, 6, 9	Other social services .....	57	50 889	22 487	5 763	1 440
861, 2, 4, 9	<b>Selected membership organizations</b> .....	<b>58</b>	<b>16 623</b>	<b>3 805</b>	<b>873</b>	<b>196</b>
873, 4 ex. 8744	<b>Research, testing, and consulting services, except facilities support management services</b> .....	<b>2</b>	<b>(D)</b>	<b>(D)</b>	<b>(D)</b>	<b>BB</b>
	<b>Dutchess County, NY PMSA</b>					
	<b>Total</b> .....	<b>298</b>	<b>572 268</b>	<b>280 423</b>	<b>68 755</b>	<b>11 729</b>
	(See appropriate State for SIC detail.)					

**Table 7b. Summary Statistics for Firms Exempt From Federal Income Tax for Metropolitan Areas: 1992—Con.**

[Includes only establishments with payroll. For meaning of abbreviations and symbols, see introductory text. For explanation of terms and comparability of 1987 and 1992 censuses, see appendix A. For definitions of CMSA's, MSA's, and PMSA's, see appendix D]

SIC code	Geographic area and kind of business or operation	Establishments (number)	Revenue (\$1,000)	Annual payroll (\$1,000)	First-quarter payroll (\$1,000)	Paid employees for pay period including March 12 (number)
	<b>NEW YORK—NORTHERN NEW JERSEY—LONG ISLAND, NY—NJ—CT—PA CMSA—Con.</b>					
	<b>Jersey City, NJ PMSA</b>					
	Total .....	212	812 704	381 990	94 501	15 166
	(See appropriate State for SIC detail.)					
	<b>Middlesex—Somerset—Hunterdon, NJ PMSA</b>					
	Total .....	567	1 551 538	737 797	178 974	29 341
	(See appropriate State for SIC detail.)					
	<b>Monmouth—Ocean, NJ PMSA</b>					
	Total .....	529	1 364 999	614 238	146 074	25 658
	(See appropriate State for SIC detail.)					
	<b>Nassau—Suffolk, NY PMSA</b>					
	Total .....	1 620	5 103 659	2 571 649	628 329	88 859
	(See appropriate State for SIC detail.)					
	<b>New Haven—Meriden, CT PMSA</b>					
	Total .....	565	1 541 483	664 102	161 321	24 852
7032, 704	Camps and membership lodging .....	3	(D)	(D)	(D)	BB
792, 7991 pt., 7997, 7999 pt., 84	Selected amusement, recreation, and related services .....	42	44 021	14 616	2 799	970
8011 pt.; 8021 pt.; 805, 6, 8, 9	Selected health services .....	58	1 073 895	531 666	130 204	17 620
8011 pt., 8021 pt., 805	Clinics of doctors of medicine and dentists .....	10	(D)	(D)	(D)	FF
806	Nursing and personal care facilities .....	15	81 700	45 503	11 163	2 066
8062	Hospitals .....	8	856 196	437 938	107 339	13 666
8063, 9	General medical and surgical hospitals .....	4	785 723	400 234	98 192	12 583
	Specialty hospitals .....	4	70 473	37 704	9 147	1 083
808, 9	Other health services .....	25	(D)	(D)	(D)	GG
8111 pt.	Legal aid societies and similar legal services .....	4	(D)	(D)	(D)	BB
823, 4, 9	Selected educational services .....	35	10 619	5 165	1 290	397
83	Social services .....	227	203 072	67 525	16 419	3 800
835	Child day care services .....	45	6 670	4 601	1 209	388
832, 3, 6, 9	Other social services .....	182	196 402	62 924	15 210	3 412
832	Individual and family social services .....	76	53 065	22 913	5 579	1 501
833	Job training and vocational rehabilitation services .....	12	22 480	7 140	1 756	416
836	Residential care .....	46	33 872	19 095	4 583	976
839	Social services, n.e.c. ....	48	86 985	13 776	3 292	519
861, 2, 4, 9	Selected membership organizations .....	175	167 552	28 690	6 927	1 577
861	Business associations .....	31	11 073	3 921	1 029	133
864	Civic, social, and fraternal associations .....	98	127 214	15 175	3 578	1 037
862, 9	Other membership organizations .....	46	29 265	9 594	2 320	407
873, 4 ex. 8744	Research, testing, and consulting services, except facilities support management services .....	21	35 782	13 103	2 896	360
873	Research, development, and testing services .....	14	32 443	11 839	2 683	305
874 ex. 8744	Management and public relations services, except facilities support management services .....	7	3 339	1 264	213	55
	<b>New York, NY PMSA</b>					
	Total .....	7 358	31 445 645	14 523 610	3 517 255	495 837
	(See appropriate State for SIC detail.)					
	<b>Newark, NJ PMSA</b>					
	Total .....	1 356	4 321 336	1 966 664	476 404	73 496
	(See appropriate State for SIC detail.)					
	<b>Newburgh, NY—PA PMSA</b>					
	Total .....	252	385 680	191 808	46 036	7 715
	(See appropriate State for SIC detail.)					

**CT—98 CONNECTICUT**

**SERVICE INDUSTRIES—GEOGRAPHIC AREA SERIES**

**Table 7b. Summary Statistics for Firms Exempt From Federal Income Tax for Metropolitan Areas: 1992—Con.**

[Includes only establishments with payroll. For meaning of abbreviations and symbols, see introductory text. For explanation of terms and comparability of 1987 and 1992 censuses, see appendix A. For definitions of CMSA's, MSA's, and PMSA's, see appendix D]

SIC code	Geographic area and kind of business or operation	Establishments (number)	Revenue (\$1,000)	Annual payroll (\$1,000)	First-quarter payroll (\$1,000)	Paid employees for pay period including March 12 (number)
	<b>NEW YORK—NORTHERN NEW JERSEY—LONG ISLAND, NY—NJ—CT—PA CMSA—Con.</b>					
	<b>Stamford—Norwalk, CT PMSA</b>					
	<b>Total -----</b>	<b>488</b>	<b>864 802</b>	<b>382 697</b>	<b>90 154</b>	<b>14 124</b>
7032, 704	Camps and membership lodging -----	—	—	—	—	—
792, 7991 pt., 7997, 7999 pt., 84	Selected amusement, recreation, and related services -----	80	93 638	38 613	6 940	1 869
8011 pt.; 8021 pt.; 805, 6, 8, 9	Selected health services -----	36	466 104	238 711	58 057	7 207
8011 pt., 8021 pt., 805	Clinics of doctors of medicine and dentists -----	2	(D)	(D)	(D)	BB
	Nursing and personal care facilities -----	8	26 228	14 003	3 453	578
806	Hospitals -----	6	419 829	214 096	52 058	6 185
8062	General medical and surgical hospitals -----	4	(D)	(D)	(D)	II
8063, 9	Specialty hospitals -----	2	(D)	(D)	(D)	FF
808, 9	Other health services -----	20	(D)	(D)	(D)	EE
8111 pt.	Legal aid societies and similar legal services -----	2	(D)	(D)	(D)	AA
823, 4, 9	Selected educational services -----	14	11 332	5 862	1 486	307
83	Social services -----	196	194 666	60 351	14 630	2 967
835	Child day care services -----	45	18 170	10 447	2 738	729
832, 3, 6, 9	Other social services -----	151	176 496	49 904	11 892	2 238
832	Individual and family social services -----	74	26 795	14 205	3 375	836
833	Job training and vocational rehabilitation services -----	11	12 083	5 796	1 384	280
836	Residential care -----	21	27 073	11 926	2 809	573
839	Social services, n.e.c. -----	45	110 545	17 977	4 324	549
861, 2, 4, 9	Selected membership organizations -----	143	89 410	35 650	8 340	1 719
861	Business associations -----	18	22 076	6 077	1 478	161
864	Civic, social, and fraternal associations -----	95	38 248	14 836	3 445	1 245
862, 9	Other membership organizations -----	30	29 086	14 737	3 417	313
873, 4 ex. 8744	Research, testing, and consulting services, except facilities support management services -----	17	(D)	(D)	(D)	BB
873	Research, development, and testing services -----	13	3 402	886	208	26
874 ex. 8744	Management and public relations services, except facilities support management services -----	4	(D)	(D)	(D)	AA
	<b>Trenton, NJ PMSA</b>					
	<b>Total -----</b>	<b>421</b>	<b>1 360 553</b>	<b>525 432</b>	<b>126 799</b>	<b>20 197</b>
	(See appropriate State for SIC detail.)					
	<b>Waterbury, CT PMSA</b>					
	<b>Total -----</b>	<b>148</b>	<b>381 611</b>	<b>179 275</b>	<b>44 585</b>	<b>6 831</b>
7032, 704	Camps and membership lodging -----	—	—	—	—	—
792, 7991 pt., 7997, 7999 pt., 84	Selected amusement, recreation, and related services -----	8	3 704	1 411	299	144
8011 pt.; 8021 pt.; 805, 6, 8, 9	Selected health services -----	21	309 904	149 961	37 069	4 594
8111 pt.	Legal aid societies and similar legal services -----	1	(D)	(D)	(D)	AA
823, 4, 9	Selected educational services -----	7	(D)	(D)	(D)	BB
83	Social services -----	68	52 435	21 698	5 770	1 737
835	Child day care services -----	4	(D)	(D)	(D)	EE
832, 3, 6, 9	Other social services -----	64	(D)	(D)	(D)	GG
861, 2, 4, 9	Selected membership organizations -----	42	13 542	5 113	1 178	296
873, 4 ex. 8744	Research, testing, and consulting services, except facilities support management services -----	1	(D)	(D)	(D)	AA

**Table 8a. Summary Statistics for Firms Subject to Federal Income Tax for the Area Outside Metropolitan Areas: 1992**

[Includes only establishments with payroll. For meaning of abbreviations and symbols, see introductory text. For explanation of terms and comparability of 1987 and 1992 censuses, see appendix A. For definitions of CMSA's, MSA's, and PMSA's, see appendix D]

SIC code	Kind of business or operation	Establishments (number)	Receipts (\$1,000)	Annual payroll (\$1,000)	First-quarter payroll (\$1,000)	Paid employees for pay period including March 12 (number)
	<b>Total</b> .....	<b>1 054</b>	<b>425 487</b>	<b>153 947</b>	<b>32 915</b>	<b>7 178</b>
<b>70 ex. 704</b>	<b>Hotels, rooming houses, camps, and other lodging places (except membership lodging)</b> .....	<b>30</b>	<b>(D)</b>	<b>(D)</b>	<b>(D)</b>	<b>EE</b>
7011	Hotels and motels .....	19	(D)	(D)	(D)	EE
7011 pt.	Hotels .....	10	(D)	(D)	(D)	EE
7011 pt.	Motels, motor hotels, and tourist courts .....	9	(D)	(D)	(D)	BB
702, 3	Other lodging places .....	11	(D)	(D)	(D)	BB
<b>72</b>	<b>Personal services</b> .....	<b>117</b>	<b>(D)</b>	<b>(D)</b>	<b>(D)</b>	<b>EE</b>
721	Laundry, cleaning, and garment services .....	27	4 625	1 518	368	145
7211	Power laundries, family and commercial* .....	1	(D)	(D)	(D)	AA
7213	Linen supply* .....	—	—	—	—	—
7215	Coin-operated laundries and drycleaning .....	10	(D)	(D)	(D)	BB
7216	Drycleaning plants, except rug cleaning* .....	11	2 480	851	205	71
7217	Carpet and upholstery cleaning .....	3	(D)	(D)	(D)	AA
7218	Industrial laundriers* .....	1	(D)	(D)	(D)	AA
7212, 9	Other laundry, cleaning, and garment services* .....	1	(D)	(D)	(D)	AA
722	Photographic studios, portrait .....	5	(D)	(D)	(D)	AA
723, 4	Beauty and barber shops .....	65	(D)	(D)	(D)	EE
723	Beauty shops .....	65	(D)	(D)	(D)	EE
724	Barber shops .....	—	—	—	—	—
725	Shoe repair shops and shoeshine parlors .....	1	(D)	(D)	(D)	AA
726	Funeral service and crematories .....	13	(D)	(D)	(D)	BB
729	Miscellaneous personal services .....	6	(D)	(D)	(D)	BB
<b>73</b>	<b>Business services</b> .....	<b>156</b>	<b>(D)</b>	<b>(D)</b>	<b>(D)</b>	<b>GG</b>
731	Advertising .....	10	(D)	(D)	(D)	BB
732	Consumer credit reporting agencies, mercantile reporting agencies, and adjustment and collection agencies .....	4	(D)	(D)	(D)	BB
733	Mailing, reproduction, commercial art and photography, and stenographic services .....	23	(D)	(D)	(D)	BB
734	Services to dwellings and other buildings .....	43	(D)	(D)	(D)	EE
735	Miscellaneous equipment rental and leasing .....	8	(D)	(D)	(D)	BB
736	Personnel supply services .....	10	6 102	4 460	837	524
737	Computer programming, data processing, and other computer related services .....	16	(D)	(D)	(D)	CC
7371, 2, 3	Computer programming, prepackaged software, and integrated systems .....	13	(D)	(D)	(D)	CC
7374, 5, 6	Data processing services .....	1	(D)	(D)	(D)	AA
7377, 8, 9	Computer rental and leasing, maintenance, and related services, n.e.c. .....	2	(D)	(D)	(D)	AA
738	Miscellaneous business services .....	42	(D)	(D)	(D)	CC
<b>75</b>	<b>Automotive repair, services, and parking</b> .....	<b>93</b>	<b>31 103</b>	<b>6 917</b>	<b>1 595</b>	<b>300</b>
751	Automotive rental and leasing, without drivers .....	7	(D)	(D)	(D)	AA
752	Automobile parking .....	—	—	—	—	—
753	Automotive repair shops .....	80	(D)	(D)	(D)	EE
7532	Top, body, and upholstery repair shops and paint shops .....	27	(D)	(D)	(D)	BB
7538	General automotive repair shops .....	40	(D)	(D)	(D)	CC
7533, 4, 6, 7, 9	Other automotive repair shops .....	13	(D)	(D)	(D)	BB
754	Automotive services, except repair .....	6	(D)	(D)	(D)	AA
<b>76</b>	<b>Miscellaneous repair services</b> .....	<b>42</b>	<b>11 302</b>	<b>3 296</b>	<b>685</b>	<b>139</b>
762	Electrical repair shops .....	12	(D)	(D)	(D)	BB
7622	Radio and television repair shops .....	3	279	61	11	2
7623, 9	Other electrical and electronic repair shops .....	9	(D)	(D)	(D)	BB
763	Watch, clock, and jewelry repair .....	—	—	—	—	—
764	Reupholstery and furniture repair .....	8	(D)	(D)	(D)	AA
769	Miscellaneous repair and related services .....	22	(D)	(D)	(D)	BB
<b>78, 79, 84</b>	<b>Amusement and recreation services, including motion pictures and museums</b> .....	<b>75</b>	<b>(D)</b>	<b>(D)</b>	<b>(D)</b>	<b>FF</b>
781, 2	Motion picture production, distribution, and services .....	4	(D)	(D)	(D)	AA
783	Motion picture theaters .....	4	(D)	(D)	(D)	BB
784	Video tape rental .....	19	(D)	(D)	(D)	CC
792	Theatrical producers (except motion picture), bands, orchestras, and entertainers .....	7	(D)	(D)	(D)	AA
793	Bowling centers .....	2	(D)	(D)	(D)	BB
79 ex. 792, 3, 84	Commercial sports and other amusement and recreation services, including museums .....	39	(D)	(D)	(D)	EE
<b>80</b>	<b>Health services</b> .....	<b>279</b>	<b>(D)</b>	<b>(D)</b>	<b>(D)</b>	<b>HH</b>
801	Offices and clinics of doctors of medicine .....	130	59 719	24 695	5 112	641
802	Offices and clinics of dentists .....	69	(D)	(D)	(D)	EE
803	Offices and clinics of doctors of osteopathy .....	2	(D)	(D)	(D)	AA
804	Offices and clinics of other health practitioners .....	44	(D)	(D)	(D)	CC
805	Nursing and personal care facilities .....	19	48 899	25 662	6 255	1 357
806	Hospitals .....	1	(D)	(D)	(D)	BB
807, 8, 9	Other health services .....	14	(D)	(D)	(D)	CC
<b>81</b>	<b>Legal services</b> .....	<b>77</b>	<b>(D)</b>	<b>(D)</b>	<b>(D)</b>	<b>EE</b>
<b>823, 4, 9</b>	<b>Selected educational services</b> .....	<b>8</b>	<b>(D)</b>	<b>(D)</b>	<b>(D)</b>	<b>BB</b>

**Table 8a. Summary Statistics for Firms Subject to Federal Income Tax for the Area Outside Metropolitan Areas: 1992 – Con.**

[Includes only establishments with payroll. For meaning of abbreviations and symbols, see introductory text. For explanation of terms and comparability of 1987 and 1992 censuses, see appendix A. For definitions of CMSA's, MSA's, and PMSA's, see appendix D]

SIC code	Kind of business or operation	Establishments (number)	Receipts (\$1,000)	Annual payroll (\$1,000)	First-quarter payroll (\$1,000)	Paid employees for pay period including March 12 (number)
<b>83</b>	<b>Social services</b> .....	<b>44</b>	<b>6 945</b>	<b>3 079</b>	<b>761</b>	<b>289</b>
835	Child day care services .....	29	(D)	(D)	(D)	CC
832, 3, 6, 9	Other social services .....	15	(D)	(D)	(D)	CC
<b>87 ex. 8733</b>	<b>Engineering, accounting, research, management, and related services (except noncommercial research organizations)</b> .....	<b>115</b>	<b>(D)</b>	<b>(D)</b>	<b>(D)</b>	<b>EE</b>
871	Engineering, architectural, and surveying services .....	44	20 253	6 501	1 488	200
872	Accounting, auditing, and bookkeeping services .....	37	(D)	(D)	(D)	CC
873 ex. 8733	Research, development, and testing services (except noncommercial research organizations) .....	5	(D)	(D)	(D)	AA
874	Management and public relations services .....	29	11 638	4 052	1 010	101
<b>89</b>	<b>Services, n.e.c.</b> .....	<b>18</b>	<b>3 539</b>	<b>1 531</b>	<b>355</b>	<b>68</b>

**Table 8b. Summary Statistics for Firms Exempt From Federal Income Tax for the Area Outside Metropolitan Areas: 1992**

[Includes only establishments with payroll. For meaning of abbreviations and symbols, see introductory text. For explanation of terms and comparability of 1987 and 1992 censuses, see appendix A. For definitions of CMSA's, MSA's, and PMSA's, see appendix D]

SIC code	Kind of business or operation	Establishments (number)	Revenue (\$1,000)	Annual payroll (\$1,000)	First-quarter payroll (\$1,000)	Paid employees for pay period including March 12 (number)
	<b>Total</b> .....	<b>200</b>	<b>245 923</b>	<b>120 431</b>	<b>29 403</b>	<b>5 351</b>
<b>7032, 704</b>	<b>Camps and membership lodging</b> .....	<b>11</b>	<b>(D)</b>	<b>(D)</b>	<b>(D)</b>	<b>CC</b>
<b>792, 7991 pt., 7997, 7999 pt., 84</b>	<b>Selected amusement, recreation, and related services</b> .....	<b>16</b>	<b>(D)</b>	<b>(D)</b>	<b>(D)</b>	<b>BB</b>
<b>8011 pt.; 8021 pt.; 805, 6, 8, 9</b>	<b>Selected health services</b> .....	<b>27</b>	<b>(D)</b>	<b>(D)</b>	<b>(D)</b>	<b>HH</b>
<b>8111 pt.</b>	<b>Legal aid societies and similar legal services</b> .....	<b>2</b>	<b>(D)</b>	<b>(D)</b>	<b>(D)</b>	<b>AA</b>
<b>823, 4, 9</b>	<b>Selected educational services</b> .....	<b>20</b>	<b>(D)</b>	<b>(D)</b>	<b>(D)</b>	<b>CC</b>
<b>83</b>	<b>Social services</b> .....	<b>81</b>	<b>55 820</b>	<b>27 702</b>	<b>6 731</b>	<b>1 493</b>
835	Child day care services .....	15	(D)	(D)	(D)	BB
832, 3, 6, 9	Other social services .....	66	(D)	(D)	(D)	GG
<b>861, 2, 4, 9</b>	<b>Selected membership organizations</b> .....	<b>41</b>	<b>(D)</b>	<b>(D)</b>	<b>(D)</b>	<b>EE</b>
<b>873, 4 ex. 8744</b>	<b>Research, testing, and consulting services, except facilities support management services</b> .....	<b>2</b>	<b>(D)</b>	<b>(D)</b>	<b>(D)</b>	<b>AA</b>

**Table 9. Places With 2,500 Inhabitants or More Ranked by Volume of Receipts of Firms Subject to Federal Income Tax: 1992**

[Includes only establishments with payroll. For meaning of abbreviations and symbols, see introductory text. For explanation of terms and comparability of 1987 and 1992 censuses, see appendix A. For information on geographic areas followed by ▲, see appendix F]

Geographic area	Receipts		Cumulative receipts		Geographic area	Receipts		Cumulative receipts	
	Rank <sup>1</sup>	Amount (\$1,000)	Amount (\$1,000)	Percent of State total		Rank <sup>1</sup>	Amount (\$1,000)	Amount (\$1,000)	Percent of State total
<b>Connecticut</b> -----	<b>(X)</b>	<b>19 102 117</b>	<b>19 102 117</b>	<b>100.0</b>	<b>Connecticut—Con.</b>				
Stamford -----	1	2 356 871	2 356 871	12.3	Southington town -----	46	98 675	15 895 111	83.2
Hartford -----	2	1 504 511	3 861 382	20.2	Cheshire town -----	47	96 411	15 991 522	83.7
New Haven -----	3	845 216	4 706 598	24.6	Groton town balance ▲ -----	48	94 362	16 085 884	84.2
Greenwich town -----	4	841 392	5 547 990	29.0	Waterford town -----	49	93 413	16 179 297	84.7
Norwalk -----	5	674 794	6 222 784	32.6	South Windsor town -----	50	92 822	16 272 119	85.2
Bridgeport -----	6	597 842	6 820 626	35.7	Stonington town -----	51	81 274	16 353 393	85.6
Windsor town -----	7	540 817	7 361 443	38.5	Simsbury town -----	52	80 294	16 433 687	86.0
Milford city ▲ -----	8	523 300	7 884 743	41.3	Guilford town -----	53	78 378	16 512 065	86.4
Waterbury -----	9	507 584	8 392 327	43.9	East Windsor town -----	54	68 664	16 580 729	86.8
Westport town -----	10	505 566	8 897 893	46.6	Madison town -----	55	66 835	16 647 564	87.2
Danbury -----	11	447 647	9 345 540	48.9	Orange town -----	56	62 840	16 710 404	87.5
Fairfield town -----	12	368 953	9 714 493	50.9	Windham town -----	57	62 466	16 772 870	87.8
Farmington town -----	13	312 499	10 026 992	52.5	Plainville town -----	58	62 014	16 834 884	88.1
West Hartford town -----	14	298 399	10 325 391	54.1	Brookfield town -----	59	61 887	16 896 771	88.5
Glastonbury town -----	15	281 630	10 607 021	55.5	Cromwell town -----	60	59 576	16 956 347	88.8
New Britain -----	16	280 484	10 887 505	57.0	Berlin town -----	61	57 655	17 014 002	89.1
East Hartford town -----	17	270 879	11 158 384	58.4	Groton ▲ -----	62	56 452	17 070 454	89.4
Hamden town -----	18	267 192	11 425 576	59.8	Bethel town -----	63	53 143	17 123 597	89.6
Stratford town -----	19	238 719	11 664 295	61.1	Southbury town -----	64	52 838	17 176 435	89.9
Shelton -----	20	233 639	11 897 934	62.3	Monroe town -----	65	52 097	17 228 532	90.2
Wallingford town -----	21	233 102	12 131 036	63.5	Naugatuck -----	66	49 676	17 278 208	90.5
Norwich -----	22	224 358	12 355 394	64.7	East Lyme town -----	67	48 634	17 326 842	90.7
Bloomfield town -----	23	217 641	12 573 035	65.8	Derby -----	68	47 943	17 374 785	91.0
Manchester town -----	24	213 273	12 786 308	66.9	East Haven town -----	69	46 570	17 421 355	91.2
Trumbull town -----	25	198 519	12 984 827	68.0	Newtown town -----	70	45 477	17 466 832	91.4
New London -----	26	198 462	13 183 289	69.0	Watertown town -----	71	43 082	17 509 914	91.7
Ridgefield town -----	27	182 167	13 365 456	70.0	Ansonia -----	72	39 803	17 549 717	91.9
Meriden -----	28	179 795	13 545 251	70.9	Colchester town ▲ -----	73	33 124	17 582 841	92.0
Middletown -----	29	174 333	13 719 584	71.8	Plainfield town -----	74	30 409	17 613 250	92.2
Wilton town -----	30	164 770	13 884 354	72.7	Tolland town -----	75	30 247	17 643 497	92.4
Newington town -----	31	160 409	14 044 763	73.5	Clinton town -----	76	28 710	17 672 207	92.5
Avon town -----	32	155 903	14 200 666	74.3	Wolcott town -----	77	27 826	17 700 033	92.7
Branford town -----	33	145 699	14 346 365	75.1	Suffield town -----	78	26 077	17 726 110	92.8
Wethersfield town -----	34	143 209	14 489 574	75.9	Mansfield town -----	79	25 799	17 751 909	92.9
Bristol -----	35	141 855	14 631 429	76.6	New Fairfield town -----	80	25 074	17 776 983	93.1
Darien town -----	36	141 226	14 772 655	77.3	Danielson ▲ -----	81	19 386	17 796 369	93.2
North Haven town -----	37	140 267	14 912 922	78.1	Seymour town -----	82	17 317	17 813 686	93.3
Torrington -----	38	122 500	15 035 422	78.7	Winchester town -----	83	17 269	17 830 955	93.3
Enfield town -----	39	119 188	15 154 610	79.3	Ellington town -----	84	17 108	17 848 063	93.4
Windsor Locks town -----	40	112 632	15 267 242	79.9	Montville town -----	85	14 296	17 862 359	93.5
Rocky Hill town -----	41	111 620	15 378 862	80.5	North Branford town -----	86	13 543	17 875 902	93.6
West Haven -----	42	109 226	15 488 088	81.1	Plymouth town -----	87	11 077	17 886 979	93.6
New Canaan town -----	43	107 604	15 595 692	81.6	Killingly town balance ▲ -----	88	11 034	17 898 013	93.7
Vernon town -----	44	101 921	15 697 613	82.2	Stafford town ▲ -----	89	10 786	17 908 799	93.8
New Milford town -----	45	98 823	15 796 436	82.7	East Hampton town -----	90	9 953	17 918 752	93.8
					Coventry town -----	91	6 349	17 925 101	93.8
					Jewett City -----	92	5 012	17 930 113	93.9
					Ledyard town -----	(X)	(D)	(X)	(X)

<sup>1</sup>Places with suppressed receipts (if applicable) are listed at end of table rather than by rank to avoid disclosing data for individual companies.

**Table 10. Counties Ranked by Volume of Receipts of Firms Subject to Federal Income Tax: 1992**

[Includes only establishments with payroll. For meaning of abbreviations and symbols, see introductory text. For explanation of terms and comparability of 1987 and 1992 censuses, see appendix A. For information on geographic areas followed by ▲, see appendix F]

Geographic area	Receipts		Cumulative receipts		Geographic area	Receipts		Cumulative receipts	
	Rank <sup>1</sup>	Amount (\$1,000)	Amount (\$1,000)	Percent of State total		Rank <sup>1</sup>	Amount (\$1,000)	Amount (\$1,000)	Percent of State total
<b>Connecticut</b> -----	<b>(X)</b>	<b>19 102 117</b>	<b>19 102 117</b>	<b>100.0</b>	<b>Connecticut—Con.</b>				
Fairfield -----	1	7 363 549	7 363 549	38.5	Middlesex -----	5	506 267	18 188 595	95.2
Hartford -----	2	5 483 764	12 847 313	67.3	Litchfield -----	6	494 312	18 682 907	97.8
New Haven -----	3	3 675 768	16 523 081	86.5	Tolland -----	7	232 380	18 915 287	99.0
New London -----	4	1 159 247	17 682 328	92.6	Windham -----	8	186 830	19 102 117	100.0

<sup>1</sup>Counties with suppressed receipts (if applicable) are listed at end of table rather than by rank to avoid disclosing data for individual companies.

# Appendix A.

## General Explanation

### CENSUS COVERAGE AND METHODOLOGY

**Structure and method of enumeration.** Firms in the 1992 Census of Service Industries were divided into the nonmail universe and mail universe. The coverage and the method of obtaining census information from each follow:

1. The nonmail universe consisted of firms which were not required to file a regular census return and included:

- a. All taxable nonemployers, i.e., all firms subject to Federal income tax with no paid employees during 1992. Receipts information for these firms was obtained from administrative records of other Federal agencies. Although consisting of many firms, nonemployers accounted for less than 10 percent of total receipts of all establishments covered in the census.

The census included only those service nonemployer firms which reported a receipts volume of \$1,000 or more during 1992. Establishments exempt from Federal income tax with no paid employees were excluded as in previous censuses.

Data for nonemployers are not included in this report but are provided in a subsequent Non-employer Statistics report (SC92-N-1).

- b. Selected small employers, i.e., single-establishment firms with payroll below a specified cutoff. (The term "employers" refers to firms with one or more paid employees at any time during 1992 as shown in the active administrative records of other Federal agencies.) Although the payroll cutoff varied by kind of business, small employers generally included firms with less than 10 employees and represented about 10 percent of total receipts of establishments covered in the census.

Data on receipts, payroll, and employment for employer firms below the payroll cutoff were derived or estimated from administrative records of other Federal agencies, except for a sample of small employer firms in classifications for which specialized data requirements precluded reliance solely on administrative records sources. This sample was included in the mail universe.

2. The mail universe consisted of firms for which information was obtained by means of a mail canvass and included:

- a. Large employers, i.e., all multiestablishment firms, and all employer firms above the payroll size cutoff referred to in section 1b. Within this category, a report of company organization was conducted periodically to identify establishment locations of firms which operated at more than one location and to obtain information on payroll and mid-March employment at each location. The 1991 Report of Company Organization was used as a coverage check in the census. In the 1992 census, all multi-establishment firms were asked to notify the Census Bureau of any establishments for which a form was not received. Report forms were subsequently provided to the firms for these establishments.
- b. A sample of small employer firms in classifications for which specialized data precluded reliance solely on administrative records sources. These firms were sent the census mailing packages containing the appropriate 1992 questionnaire.

**Method of classifying kinds of business.** The service industries classifications for all establishments were based on the *Standard Industrial Classification Manual: 1987*<sup>1</sup> (SIC). However, the method of assigning these classifications, and the level of detail at which establishments were classified, differed between the nonmail and mail universes as follows:

1. The nonmail universe

- a. Nonemployers were classified on the basis of information obtained from administrative records of other Federal agencies.
- b. Selected small employers were classified on the basis of the most current census kind-of-business classification available from one of the Census Bureau's current sample surveys or the 1987 census. Otherwise, the classification was obtained from administrative records of other Federal agencies.

If the census or administrative record classifications proved inadequate (none corresponded to a 1992 census classification in the detail required for

<sup>1</sup>*Standard Industrial Classification Manual: 1987*. For sale by Superintendent of Documents, U.S. Government Printing Office, Washington, DC 20402. Stock No. 041-001-00314-2.

employers), the firm was sent a brief inquiry requesting information necessary to assign a 1992 census kind-of-business code.

- Establishments in the mail universe were classified on the basis of their self-designation, answers to questions on receipts by type of service provided, and other special inquiries.

**Method of assigning tax status.** For kind-of-business classifications<sup>2</sup> where there were substantial numbers of taxable and tax-exempt establishments, establishments were classified based on the Federal income tax filing requirement for the establishment or organization. This classification was based primarily on the response to an inquiry on the census questionnaire. Establishments that indicated that all or part of their income was exempt from Federal income tax under provisions of section 501 of the IRS code were classified as tax-exempt; establishments indicating no such exemption were classified as taxable. All government-operated hospitals were classified as tax-exempt. For establishments in the nonmail universe, the tax status classification was based upon the type of tax return filed by the firm or organization.

For selected kind-of-business classifications<sup>3</sup> comprised primarily of tax-exempt establishments, all establishments in those classifications were defined as tax-exempt. All establishments in the remaining kind-of-business classifications (comprised primarily of taxable establishments) were defined as taxable.

## COMPARABILITY OF THE 1987 AND 1992 CENSUSES

The 1987 and 1992 censuses were conducted under similar conditions and procedures except for the following:

**Geographic areas.** The boundaries of a number of areas for which data are shown in the 1992 census are not the same as in the 1987 census because of annexations; other boundary changes; and redefinitions of metropolitan statistical areas (MSA's), primary metropolitan statistical areas (PMSA's), and consolidated metropolitan statistical areas (CMSA's).<sup>4</sup> In addition, data for consolidated cities are included in the 1992 census.

Data for special economic urban areas (SEUA's) with 10,000 inhabitants or more in Michigan, Minnesota, New York, and Wisconsin qualified for publication in the 1992 census. This included townships in Michigan and Minnesota and towns in New York and Wisconsin. However, Minnesota did not have any townships that met the population criteria.

<sup>2</sup>SIC's 7032, 792, 7991 pt., 7997, 7999 pt., 8011 pt., 8021 pt., 805, 806, 808, 809, 82, 83, 84 pt., 873 ex. 8733, 874 ex. 8744.

<sup>3</sup>SIC's 7041, 8111 pt., 84 pt., 86, 8733.

<sup>4</sup>Newly defined metropolitan areas (MA's) were announced by the Office of Management and Budget (OMB) effective June 30, 1993.

**Nonemployer firms.** In 1987, data for nonemployer firms were published for the United States, States, metropolitan areas, counties, and places in four regional reports in the Nonemployer Statistics Series (SC87-N-1 to -4).

For 1992, data for nonemployers by kind of business are presented in one *Nonemployer Statistics* report (SC92-N-1) for the United States, States, and metropolitan areas. Nonemployer data for counties and places are available on compact disc-read only memory (CD-ROM).

**Employment.** In 1987, employment data withheld to avoid disclosing data for individual companies were represented with the symbol "(D)." In 1992, withheld employment data are represented with symbols that denote employment size ranges. These symbols are defined in the introductory text.

**Sources of receipts/revenue.** In 1987, data on sources of receipts/revenue for selected industries were published with other industry-specific data in the *Miscellaneous Subjects* report (SC87-S-4) of the Subject Series. In 1992, sources of receipts/revenue data are presented separately in the *Sources of Receipts or Revenue* report (SC92-S-4) of the Subject Series.

**Legal form of organization.** In 1987, data on the number of individual proprietorships/partnerships were published in the Geographic Area Series. In 1992, individual proprietorship/partnership data are published in the *Establishment and Firm Size* report (SC87-S-1) and in the *Nonemployer Statistics* report (SC87-N-1).

## EXPLANATION OF TERMS

**Establishments.** An establishment is a single physical location at which business is conducted. It is not necessarily identical with a company or enterprise, which may consist of one establishment or more. Statistics for service industries represent a summary of reports for individual establishments rather than companies. For cases where a census report was received, separate information was obtained for each location where business was conducted. When administrative records of other Federal agencies were used instead of a census report, no information was available on the number of locations operated. Estimates of this number were derived from a sample and are provided in the service industries report, *Miscellaneous Subjects* (SC92-S-5). Each census report was tabulated according to the physical location at which the business was conducted. The count of establishments represents those in business at any time during 1992. Appendix G provides a comparison of the number of establishments active any time during the year versus the number in business at the end of the year.

When two activities or more were carried on at a single location under a single ownership, all activities generally were grouped together as a single establishment. The

entire establishment was classified on the basis of its major activity and all data for it were included in that classification. However, when distinct and separate economic activities (for which different industry classification codes were appropriate) were conducted at a single location under a single ownership, and when conditions prescribed by the SIC manual for recognizing the existence of more than one establishment were met, separate establishment reports for each of the different activities were obtained in the census.

Leased service departments (separately owned businesses operated as departments or concessions of other service establishments or of retail businesses, such as a separately owned shoeshine parlor in a barber shop, or a beauty shop in a department store) are treated as separate service establishments for census purposes. Leased retail departments located in service establishments (e.g., a gift shop located in a hotel) are considered separate retail establishments.

**Firms.** A firm is a business organization or entity consisting of one domestic establishment (location) or more under common ownership or control. All establishments of subsidiary firms are included as part of the controlling firm. For the economic census, the terms "firm" and "company" are synonymous.

**Receipts (Basic dollar volume measure for service establishments of firms subject to Federal income tax).** Includes receipts from customers or clients for services rendered, from the use of facilities, and from merchandise sold during 1992 whether or not payment was received in 1992, except for health practitioners and legal, architectural, engineering, and surveying services, which reported on a cash basis (payments received in 1992 regardless of when services were rendered). Excise taxes on gasoline, liquor, tobacco, etc., which are paid by the manufacturer or wholesaler and passed on in the cost of goods purchased by the service establishment, are also included. Receipts from leasing of vehicles, equipment, etc., marketed under operating leases are included in receipts figures as well as the fair sales value of merchandise marketed in 1992 under capital, finance, or "full payout" leases. Receipts also include the total value of service contracts, amounts received for work subcontracted to others, and dues and assessments from members and affiliates.

Receipts are net after deductions for refunds and allowances for merchandise returned by customers. Receipts do not include sales, occupancy, admissions, or other taxes collected from customers and remitted directly by the firm to a local, State, or Federal tax agency, nor do they include income from such sources as contributions, gifts, and grants; dividends, interest, and investments; or sale or rental of real estate. Also excluded are rents from and receipts (gross as well as the establishment's share) of departments and concessions which are operated by others; sales of used equipment rented or leased to

customers; commissions from vending machine operators; and other nonoperating income such as royalties, franchise fees, etc.

Receipts in this report do not include service receipts of manufacturers, wholesalers, retail establishments, or other businesses whose primary activity is other than service. They do, however, include receipts other than from services rendered (e.g., sale of merchandise to individuals or other businesses) by establishments primarily engaged in performing services and classified in the service industries.

**Revenue (Basic dollar volume measure for firms exempt from Federal income tax).** Includes revenue from customers or clients for services rendered and merchandise sold during 1992, whether or not payment was received in 1992. Also included are income from interest, dividends, gross contributions, gifts, grants (whether or not restricted for use in operations), rents, royalties, dues and assessments from members and affiliates, and receipts from fundraising activities. Receipts from taxable business activities of firms exempt from Federal income tax (Unrelated Business Income) are also included in revenue.

Revenue does not include sales, admissions, or other taxes collected by the organization from customers or clients and paid directly to a local, State, or Federal tax agency; income from the sale of real estate, investments, or other assets (except inventory held for resale); gross receipts of departments, concessions, etc., that are operated by others; and amounts transferred to operating funds from capital or reserve funds.

**Expenses.** Expenses include payroll, employee benefits, interest, rent, payroll taxes, cost of supplies used for operation, depreciation expenses, fundraising expenses, contracted or purchased services, and other expenses charged to operations during 1992.

Expenses in this report exclude outlays for the purchase of real estate; construction and all other capital improvements; funds invested; assessments or dues paid to the parent or other chapters of the same organization; and, for fundraising organizations, funds transferred to charities and other organizations.

**Annual payroll.** Payroll includes all forms of compensation, such as salaries, wages, commissions, bonuses, vacation allowances, sick-leave pay, employee contributions to qualified pension plans, and the value of payments in kind (e.g., free meals and lodgings) paid during the year to all employees. Tips and gratuities received by employees from patrons and reported to employers are included. For corporations, payroll includes amounts paid to officers and executives; for unincorporated businesses, it does not include profit or other compensation of proprietors or partners. Payroll is reported before deductions for social security, income tax, insurance, union dues, etc. This definition of payroll is the same as that used by the Internal Revenue Service (IRS) on form 941.

**First-quarter payroll.** This item consists of payroll, as defined above, paid to persons employed at any time during the quarter January to March 1992.

**Paid employees for pay period including March 12.** Paid employees consist of the full- and part-time employees, including salaried officers and executives of corporations, who were on the payroll during the pay period including March 12. Included are employees on paid sick leave, paid holidays, and paid vacations; not included are proprietors and partners of unincorporated businesses. The definition of paid employees is the same as that used on IRS form 941.

**Auxiliary establishments.** Each company included in this census was asked to identify and separately report auxiliary locations whose primary functions were to manage, administer, service, or support the activities of the other establishments of the company. Data presented in this report do not include auxiliary establishments. Data for auxiliaries are presented in a subsequent report issued as part of the *1992 Enterprise Statistics* reports.

## KIND-OF-BUSINESS CLASSIFICATIONS

Services, as defined in Division I of the 1987 Standard Industrial Classification (SIC) manual, includes establishments primarily engaged in rendering a wide variety of services to individuals, business and government establishments, and other organizations.

Establishments covered by the census were assigned kind-of-business classifications according to the industry classifications defined in the 1987 SIC manual. When a more detailed classification than defined in the SIC manual was needed, additional kinds of business were identified within an SIC industry.

The basis for a kind-of-business classification is described above in Method of Classifying Kinds of Business. Descriptions of those kinds of business for which data are provided in this report follow.

### Hotels, Rooming Houses, Camps, and Other Lodging Places (SIC Major Group 70)

This group includes establishments engaged in providing lodging, or lodging and meals, and camping facilities. Hotels which provide accommodations for permanent residents (e.g., apartment hotels) and residential mobile home parks are classified in Real Estate, Major Group 65.

**Hotels and motels (SIC 7011).** Commercial establishments, known to the public as hotels, motor hotels, motels, or tourist courts, primarily engaged in providing lodging, or lodging and meals.

For large geographic areas, data are presented for the following subdivisions of this classification:

1. Hotels, 25 guestrooms or more.
2. Hotels, less than 25 guestrooms.
3. Motels, tourist courts.
4. Motor hotels.

The classification of individual establishments into hotels, motor hotels, and motels and tourist courts was based primarily on the respondents' self-designation.

**Rooming and boarding houses (SIC 702).** Establishments renting rooms, with or without board, on a fee basis. Homes for the elderly, for children, and for the handicapped that provide additional services, other than nursing care, are classified in Industry 8361, and homes that provide nursing and/or health-related care are classified in Industry Group 805. Rooming and boarding houses operated by membership organizations for their members only are classified in Industry 7041.

**Sporting and recreational camps (SIC 7032).** Sporting and recreational camps providing lodging and meals, or lodging only. Included are children's camps, fishing camps, hunting camps, and dude ranches. Day camps and sports instructional camps, such as baseball, basketball, or football camps, are classified in Industry 7999.

**Recreational vehicle parks and campsites (SIC 7033).** Establishments providing overnight or short-term sites for recreational vehicles, trailers, campers, or tents. Residential trailer and mobile home parks are classified in Real Estate, Major Group 65.

**Organization hotels and lodging houses, on membership basis (SIC 704).** Lodging houses and hotels operated by membership organizations for the benefit of their members and guests, and not open to the general public. Hotels operated by such organizations but open to the public are classified in Industry 7011. Residential homes for the elderly and others in need of residential, social, and personal care are classified in Industry 8361.

### Personal Services (SIC Major Group 72)

This group includes establishments primarily engaged in providing services generally to individuals, such as barber and beauty shops, drycleaning plants, laundries, and photographic studios. For establishments classified in Industry Group 721, collecting and distributing units (branch outlets, pickup stations, terminals, or depots) owned and operated by a firm which does its own laundry work are not classified as separate establishments. Data for these units are merged with data for the plant where the work is done.

**Power laundries, family and commercial (SIC 7211).**

Establishments primarily engaged in operating mechanical laundries with steam or other power. Excluded are establishments which have power laundry equipment but which are primarily engaged in a specialty, such as industrial laundering, linen rental, or diaper service. These establishments are classified in other categories within Industry Group 721. Independently owned agencies for laundry plants are classified in Industry 7212. Laundries using small power equipment of household type are classified in Industry 7219.

**Garment pressing, and agents for laundries and dry-cleaners (SIC 7212).**

Establishments primarily engaged in providing laundry and drycleaning services but which have the laundry and/or drycleaning work done by others. Establishments in this industry may do their own pressing or finishing work. Independently owned collecting and distributing agencies serving drycleaning plants or power laundries are included in this classification.

**Linen supply (SIC 7213).**

Establishments primarily engaged in supplying, on a rental basis, such laundered items as uniforms, aprons, table covers, bed linens, and towels. Establishments included in this classification may or may not operate their own laundry facilities.

**Coin-operated laundries and drycleaning (SIC 7215).**

Establishments primarily engaged in the operation of coin-operated or similar self-service laundry and/or drycleaning equipment. Included are establishments known as laundromats, launderettes, self-service drycleaners, etc. Establishments which operate such machinery in apartment houses, dormitories, and similar locations are included. Establishments which rent such machinery (e.g., to apartment houses) are classified in Industry 7359.

For large geographic areas, data are presented for the following subdivisions of this classification:

1. Coin-operated laundries and drycleaning stores.
2. Coin-operated laundry routes.

**Drycleaning plants, except rug cleaning (SIC 7216).**

Establishments primarily engaged in drycleaning or dyeing apparel and household fabrics other than rugs. Establishments primarily engaged in cleaning rugs are classified in Industry 7217. Independently owned agencies for cleaning plants are classified in Industry 7212. Establishments known as "tailor shops" or "cleaners" are included in this classification only if they do their own cleaning. Establishments primarily engaged in dyeing fabrics for the trade are classified in Manufacturing, Major Group 22.

**Carpet and upholstery cleaning (SIC 7217).**

Establishments primarily engaged in cleaning carpets and upholstered furniture. Establishments primarily engaged in rug repair are classified in Industry 7699, those primarily

engaged in reupholstering and repairing furniture are classified in Industry 7641, and those primarily engaged in building cleaning are classified in Industry 7349.

**Industrial launderers (SIC 7218).**

Establishments primarily engaged in supplying laundered or drycleaned work uniforms, wiping towels, protective apparel (gloves, flame resistant clothing, etc.), dust control items (treated mats or rugs, mops, cloths, etc.), and similar items to industrial, commercial, and government users. These items may belong to the industrial launderers and be supplied to users on a rental basis, or they may belong to the customers. Establishments included in this industry may or may not operate their own laundry or drycleaning facilities.

**Laundry and garment services, n.e.c. (SIC 7219).**

Establishments primarily engaged in furnishing other laundry services, including repair, alteration, and storage of clothes for individuals; diaper service; and hand laundries. Custom tailors, dressmakers, and fur shops making fur apparel to custom order are classified in Retail Trade.

**Photographic studios, portrait (SIC 722).**

Establishments primarily engaged in still or video portrait photography for the general public. Included in this classification are school, home, and transient portrait photographers. Establishments primarily engaged in commercial photography are classified in Industry 7335; those primarily engaged in video tape production other than portrait are classified in Industry 7812; and those primarily engaged in film developing and/or print processing for the trade or for the general public are classified in Industry 7384.

**Beauty shops (SIC 723).**

Establishments primarily engaged in providing beauty services or both beauty and barber services. Beauty and cosmetology schools are also included. Beauty shop concessions (owned and operated by concessionaires) in hotels, department stores, etc., are classified in this industry and treated as separate establishments. However, beauty shops owned by and operated as part of other businesses (e.g., hotels, department stores) are considered part of the main establishment.

**Barber shops (SIC 724).**

Establishments primarily engaged in providing barber and men's hair styling services. Barber colleges are also included. Barber shop concessions (owned and operated by concessionaires) in hotels, department stores, etc., are classified in this industry and treated as separate establishments. However, barber shops owned by and operated as part of other businesses (e.g., hotels, department stores) are considered part of the main establishment.

**Shoe repair shops and shoeshine parlors (SIC 725).**

Establishments primarily engaged in repairing footwear or shining shoes. Also included are establishments engaged in cleaning and blocking hats. Shoe repair and shoeshine departments (owned and operated by concessionaires) in

hotels, department stores, etc., are classified in this industry and treated as separate establishments. However, shoe repair shops and shoeshine parlors owned and operated as part of other businesses (e.g., hotels, department stores) are considered part of the main establishment.

**Funeral service and crematories (SIC 726).** Establishments primarily engaged in preparing the dead for burial, conducting funerals, and cremating the dead. Receipts include sales of funeral merchandise, such as caskets and burial clothing, and other services provided directly by the establishments. Also included in the receipts are reimbursements for cash advances made to other establishments for funeral-related merchandise sales and services, such as flowers. Cemeteries, and crematories operated in conjunction with cemeteries, are classified in Real Estate, Industry 6553; crematories and burial services for pets are classified in Agriculture, Industry 0752.

**Tax return preparation services (SIC 7291).** Establishments primarily engaged in providing tax return preparation services without also providing accounting, auditing, or bookkeeping services. Establishments providing tax return preparation services which also provide accounting, auditing, or bookkeeping services are classified in Industry 8721. Tax return preparation services (owned and operated by concessionaires) in department stores, etc., are classified in this industry and treated as separate establishments. However, tax return preparation services owned and operated as part of other businesses are considered part of the main establishment.

**Miscellaneous personal services, n.e.c. (SIC 7299).** Establishments primarily engaged in providing personal services, not elsewhere classified, such as saunas; steam and Turkish baths; costume and formal wear rental; operation of coin-operated personal service machines, such as weighing machines, public lockers (except cold storage), pay toilets, etc.; checkroom concessions; dating service; diet or weight reducing workshops; and tanning salons. Establishments operating coin-operated amusement machines, such as pinball machines and juke boxes, are classified in Industry 7993. The operation of physical fitness facilities, including health fitness spas and reducing salons, is classified in Major Group 70 if lodging is also provided and in Industry 7991 if lodging is not provided.

For large geographic areas, data are presented for the following subdivisions of this classification:

1. Massage parlors, tanning salons, and saunas.
2. Diet and weight reducing services.
3. Formal wear rental.
4. Other personal services, n.e.c.

### **Business Services (SIC Major Group 73)**

This group includes establishments primarily engaged in providing services, not elsewhere classified, to business establishments on a contract or fee basis.

**Advertising agencies (SIC 7311).** Establishments primarily engaged in preparing advertising (writing copy, artwork, graphics, and other creative work) and placing such advertising in periodicals, newspapers, radio, television, or other advertising media for clients on a contract or fee basis. Establishments which place advertising with media but perform no creative services (media buying services) are classified in Industry 7319. Establishments which write advertising copy but do not place the advertising with media are classified in Industry 8999. Establishments which provide commercial art, graphics, or other creative advertising services but do not place the advertising with media are classified in Industry Group 733. Establishments which solicit advertising for nonaffiliated radio, television, newspapers, or magazines are classified in Industry 7313.

**Outdoor advertising services (SIC 7312).** Establishments primarily engaged in the preparation of poster displays and painted and electric displays on billboards, panels, bulletins, and frames, principally outdoors. Such establishments may (as incidental services) construct, repair, and maintain display boards and may post advertisements. Sign painting shops are classified in Industry 7389. Shops which make neon signs to order are classified in Manufacturing. Establishments primarily engaged in erecting signs are classified in Construction.

**Radio, television, and publishers' advertising representatives (SIC 7313).** Establishments primarily engaged in soliciting advertising on a contract or fee basis for (nonaffiliated) newspapers, magazines, and other publications, or for radio and television stations. Advertising sales offices operated by the media are classified as auxiliaries.

For large geographic areas, data are presented for the following subdivisions of this classification:

1. Radio and television advertising representatives.
2. Publishers' advertising representatives.

**Advertising, n.e.c. (SIC 7319).** Establishments primarily engaged in furnishing advertising services, not elsewhere classified, such as handbill distribution, distribution of samples, and transit advertising. Establishments which provide commercial art, graphics, or other creative advertising services but do not place the advertising with the media, are classified in Industry Group 733. Establishments primarily engaged in direct mail advertising, compiling and selling mailing lists, and related services are classified in Industry 7331.

**Adjustment and collection services (SIC 7322).** Establishments primarily engaged in the collection or adjustment of claims other than insurance. Establishments providing insurance adjustment services are classified in Insurance, Major Group 64. Establishments providing debt counseling or adjustment services for individuals are classified in Industry 7299. Centralized charge services are classified in Finance, Major Group 61.

**Credit reporting services (SIC 7323).** Establishments primarily engaged in providing mercantile and consumer credit reporting services. Establishments primarily engaged in conducting personal investigations (background) and preparing reports for insurance companies and other business firms are classified in Industry 7389.

**Direct mail advertising services (SIC 7331).** Establishments primarily engaged in furnishing direct mail advertising services, such as creating, producing, and mailing direct mail advertising. This industry also includes establishments primarily engaged in compiling and selling mailing lists. Establishments primarily engaged in reproducing direct mail copy to order but also providing other direct mail advertising services are classified in Manufacturing if they print the copy, and in Industry 7334 if they duplicate the copy by photocopying or similar reproduction methods.

For large geographic areas, data are presented for the following subdivisions of this classification:

1. Mailing list compilers, brokers, and managers.
2. Direct mail advertising services, except mailing list services.

**Photocopying and duplicating services (SIC 7334).** Establishments primarily engaged in reproducing text, drawings, plans, maps, or other copy by blueprinting, photocopying, mimeographing, or other methods of duplication other than printing or microfilming. Printing, including "quick printing," is classified in Manufacturing, and microfilming is classified in Industry 7389.

For large geographic areas, data are presented for the following subdivisions of this classification:

1. Blueprinting and photocopying services.
2. Duplicating services, except printing and photocopying.

**Commercial photography (SIC 7335).** Establishments engaged in providing commercial photography services for advertising agencies, publishers, and other business and industrial users. Establishments engaged in still and video portrait photography are classified in Industry 7221, and those primarily engaged in mapmaking are classified in Industry 7389. Establishments primarily engaged in medical photography are classified in Industry 8099. Establishments primarily engaged in producing commercial video tape or films are classified in Industry 7812.

**Commercial art and graphic design (SIC 7336).** Establishments primarily engaged in providing commercial art or graphic design services for advertising agencies, publishers, and other business and industrial users. Producers of still and slide films are classified here. Establishments primarily engaged in art, except commercial and medical art, are classified in Industry 8999; those engaged in medical art are classified in Industry 8099; and those providing drafting services are classified in Industry 7389.

For large geographic areas, data are presented for the following subdivisions of this classification:

1. Commercial art.
2. Graphic arts and related design.

**Secretarial and court reporting services (SIC 7338).** Establishments primarily engaged in furnishing secretarial, typing, word processing, resume writing, and court reporting services.

**Disinfecting and pest control services (SIC 7342).** Establishments primarily engaged in providing disinfection and termite, insect, rodent, and other pest control generally in dwellings or other buildings. Establishments primarily engaged in pest control for lawns or agricultural production are classified in Agriculture.

**Building cleaning and maintenance services, n.e.c. (SIC 7349).** Establishments primarily engaged in furnishing building cleaning and maintenance services, not elsewhere classified, such as window cleaning, janitorial services, floor waxing, and office cleaning. General contractors and special trade contractors primarily engaged in building repair work, cleaning building exteriors by sand or steam blasting, or cleaning up after construction are classified in Construction.

**Medical equipment rental and leasing (SIC 7352).** Establishments primarily engaged in renting or leasing (except finance leasing) medical equipment. These establishments may also sell medical supplies, but establishments primarily engaged in selling medical supplies are classified in Wholesale or Retail Trade. Establishments primarily engaged in finance leasing are classified in Finance, Industry 6159.

**Heavy construction equipment rental and leasing (SIC 7353).** Establishments primarily engaged in renting or leasing (except finance leasing) heavy construction equipment, with or without operators. Establishments primarily engaged in finance leasing are classified in Finance, Industry 6159.

For large geographic areas, data are presented for the following subdivisions of this classification:

1. Rental and leasing of heavy construction equipment without operators.
2. Rental and leasing of heavy construction equipment with operators.

**Equipment rental and leasing, n.e.c. (SIC 7359).** Establishments primarily engaged in renting or leasing (except finance leasing) equipment, not elsewhere classified, such as tools, furniture, industrial equipment (except heavy construction), televisions, appliances, party supplies, etc. Establishments primarily engaged in finance leasing are classified in Finance, Industry 6159.

Establishments renting or leasing automobiles and trucks without drivers are classified in Industry Group 751; those renting with drivers, in Transportation. Establishments renting (or leasing) medical equipment are classified in Industry 7352; video tapes and cassettes, in Industry 7841; amusement and recreation items, such as bicycles, beach chairs, etc., in Industry 7999; personal items, such as formal wear, lockers (other than refrigerated), and pillows, in Industry 7299; commercial boats, in Water Transportation, Major Group 44. Direct leasing of machinery or equipment by the manufacturer is classified in Manufacturing or Wholesale Trade. Establishments primarily leasing computer time, including time-sharing services, are classified in Industry 7374; and those renting or leasing computers or data processing equipment, in Industry 7377.

For large geographic areas, data are presented for the following subdivisions of this classification:

1. Equipment rental, except rent-to-own.
2. Equipment leasing, except finance leasing.
3. Rent-to-own.

**Employment agencies (SIC 7361).** Establishments primarily engaged in providing placement and employment services for employers or those seeking employment. Modeling agencies and nurses' registries are included. Theatrical employment agencies are classified in Industry 7922; motion picture casting bureaus, in Industry 7819; and establishments engaged in furnishing help to other businesses, in Industry 7363.

**Help supply services (SIC 7363).** Establishments primarily engaged in supplying temporary or continuing help (except agricultural) to other businesses on a contract or fee basis. The help supplied is on the payroll of the supplying establishment but is under the direct or general supervision of the business to whom the help is furnished. Establishments primarily engaged in providing placement and employment services are classified in Industry 7361. Establishments which provide both management and staff to operate a business are classified according to the type of activity of the business. Establishments primarily engaged in furnishing personnel to perform a range of services in support of the operation of other establishments are classified in Industry 8744. Farm labor supply is classified in Agriculture, Industry 0761.

For large geographic areas, data are presented for the following subdivisions of this classification:

1. Temporary help supply.
2. Employee leasing.
3. Other help supply services.

**Computer programming services (SIC 7371).** Establishments primarily engaged in providing custom computer programming services on a contract or fee basis. These

establishments often perform a variety of additional services, such as computer software design and analysis, modification of existing software, and training in the use of custom software. Establishments primarily engaged in the development and marketing of prepackaged software are classified in Industry 7372. Computer processing services are classified in Industry 7374.

**Prepackaged software (SIC 7372).** Establishments primarily engaged in designing and developing prepackaged software, including operating, utility, and applications programs. These establishments may also prepare software documentation for the user, install software for the user, and train the user in the use of the software. Establishments primarily engaged in buying and selling prepackaged software are classified in Wholesale or Retail Trade. Custom computer software services, including computer code authors, are classified in Industry 7371.

**Computer integrated systems (SIC 7373).** Establishments primarily engaged in developing or modifying computer software and packaging or bundling the software with hardware (computers and peripheral equipment) to create an integrated system for specific application. These establishments are involved in all phases of systems development, from design through installation. Establishments primarily engaged in buying and selling computer software and/or hardware are classified in Wholesale or Retail Trade, and establishments primarily engaged in manufacturing computers and/or peripheral equipment are classified in Manufacturing.

**Computer processing and data preparation and processing services (SIC 7374).** Establishments primarily engaged in providing computer processing and data preparation services. Service may consist of complete processing and preparation of reports from data supplied by the customer, or it may be specialized, such as data entry or making data processing equipment available on an hourly or time-sharing basis.

**Information retrieval services (SIC 7375).** Establishments primarily engaged in providing on-line information retrieval services on a contract or fee basis. The information generally involves a range of subjects and is taken from other primary sources. Establishments which collect and originate the data are classified in the industry associated with that activity.

**Computer facilities management services (SIC 7376).** Establishments primarily engaged in providing on-site management and operation of computer and data processing facilities on a contract or fee basis. Establishments primarily engaged in providing computer and data processing at their own facilities are classified in Industry 7374.

**Computer rental and leasing (SIC 7377).** Establishments primarily engaged in renting or leasing (except finance) computers and related data processing equipment on the

customers' site, whether or not also providing maintenance or support services. Establishments primarily engaged in both manufacturing and leasing computers and related data processing equipment are classified in Division D, Manufacturing, and separate establishments owned by the manufacturer and primarily engaged in leasing are classified in Wholesale Trade. Establishments primarily engaged in finance leasing of computers and related data processing equipment are classified in Finance, Industry 6159, and those primarily engaged in leasing computer time are classified in Industry 7374.

**Computer maintenance and repair (SIC 7378).** Establishments primarily engaged in the maintenance and repair of computers and computer peripheral equipment.

**Computer related services, n.e.c. (SIC 7379).** Establishments primarily engaged in providing computer related services, not elsewhere classified, such as computer consulting, disk and diskette conversion, and tape recertification.

For large geographic areas, data are presented for the following subdivisions of this classification:

1. Computer consultants.
2. Miscellaneous computer services, n.e.c.

**Detective, guard, and armored car services (SIC 7381).** Establishments primarily engaged in providing detective, guard, and armored car services. Fingerprint service, polygraph service, and rental of dogs for protective service are included in this classification.

For large geographic areas, data are presented for the following subdivisions of this classification:

1. Detective agencies and guard services.
2. Armored car services.

**Security systems services (SIC 7382).** Establishments primarily engaged in monitoring and maintaining security systems devices, such as burglar and fire alarms. These establishments may also sell, lease, and/or install the security systems which they monitor and maintain. Establishments primarily engaged in the sales and installation, or installation only, of such devices are classified in Construction, Industry 1731.

**News syndicates (SIC 7383).** Establishments primarily engaged in providing news, pictures, features, and news reporting services to newspapers and periodicals. Separate establishments of newspaper and periodical publishers which are engaged in gathering news are classified as auxiliaries.

**Photofinishing laboratories (SIC 7384).** Establishments primarily engaged in developing film and photographic prints and enlargements. Data for retail outlets (kiosks),

which are owned and operated by photofinishing laboratories for the pickup and delivery of film, are merged with data for the laboratory which owns them and are not treated as separate establishments. Establishments primarily engaged in processing motion picture and video film for the motion picture and television industries are classified in Industry 7819.

For large geographic areas, data are presented for the following subdivisions of this classification:

1. Photofinishing laboratories, except "one-hour" (mini) labs.
2. "One-hour" (mini) photofinishing.

**Business services, n.e.c. (SIC 7389).** Establishments primarily engaged in furnishing business services, not elsewhere classified, such as auctioneers' establishments (service only), business brokers, drafting service, independent lecture bureaus, inspection service, printing brokers, notaries public, and shop window decoration or trimming, on a commission or fee basis.

For large geographic areas, data are presented for the following subdivisions of this classification:

1. Sign painting shops. Establishments primarily engaged in making signs to individual order or in doing office door and window lettering. Establishments primarily engaged in making signs other than on a custom basis and neon sign manufacturers are classified in Manufacturing.
2. Interior designing. Establishments primarily engaged in advising clients on the selection of furniture, draperies, rugs, and other interior decorations on a commission or fee basis. Establishments providing interior designing service but primarily engaged in the sale of merchandise, are not included. Painting and papering contractors who frequently call themselves "interior decorators" are classified in Construction.
3. Telephone answering services. Establishments primarily engaged in transmitting telephone messages to their clients. Paging services are classified in Communications.
4. Water softening and conditioning services. Establishments primarily engaged in softening water by chemical treatment or other methods.
5. Packaging and labeling services. Establishments primarily engaged in packaging and labeling products, on a contract or fee basis, in packages or other containers normally intended for retail distribution. Companies primarily engaged in packing, crating, and otherwise preparing goods for shipping are classified in Transportation.
6. Trading stamp services. Establishments primarily engaged in selling trading stamps or merchandise coupons to merchants. The redemption stores of trading stamp companies are classified as auxiliary to this industry.

7. Convention and trade show services. Establishments primarily engaged in providing a variety of services to conventions and trade shows on a contract or fee basis, including decoration services, registration services, promotion, and other administrative functions.
8. Private mail centers. Establishments primarily engaged in providing mailbox rental and other postal and mailing (except advertising) services. In addition, establishments may provide typing, photocopying, and FAX services, and may sell office supplies.
9. Miscellaneous business services, n.e.c. Establishments primarily engaged in furnishing business services, not elsewhere classified.

### **Automotive Repair, Services, and Parking (SIC Major Group 75)**

This group includes establishments primarily engaged in furnishing automotive repair, rental, leasing, parking, and other services. Similar facilities owned and operated by concerns for their own use and not available to the general public are treated as auxiliary establishments of those concerns and are not included here. Automotive repair shops operated by establishments engaged in the sale of new automobiles are classified in Retail Trade, as are those operated by gasoline service stations (where sales of merchandise (including fuel) exceed repair receipts). Automobile driving instruction is classified in Industry 8299.

#### **Truck rental and leasing, without drivers (SIC 7513).**

Establishments primarily engaged in short-term rental or extended-term leasing (with or without maintenance) of trucks, truck tractors, or semitrailers without drivers. Establishments primarily engaged in renting or leasing, except finance leasing, of industrial trucks are classified in Industry 7359; those renting or leasing trucks with drivers are classified in Transportation, Industry Group 421; and those renting or leasing heavy construction and earth moving equipment are classified in Industry 7353. Establishments primarily engaged in finance leasing are classified in Finance, Major Group 61.

For large geographic areas, data are presented for the following subdivisions of this classification:

1. Truck rental, without drivers.
2. Truck leasing, except finance leasing.

**Passenger car rental (SIC 7514).** Establishments primarily engaged in short-term rental of passenger cars without drivers. Data for separate automotive rental offices or concessions (e.g., airport locations) in the same metropolitan area, for which a common fleet of cars is maintained, are merged and not considered as separate establishments. Establishments primarily engaged in renting automobiles with drivers are classified in Transportation, Industry 4119.

**Passenger car leasing (SIC 7515).** Establishments primarily engaged in extended-term leasing of passenger cars without drivers. These establishments may or may not provide maintenance of vehicles as part of the lease contract. Establishments primarily engaged in renting automobiles with drivers are classified in Transportation, Industry 4119. Establishments primarily engaged in finance leasing are classified in Finance, Major Group 61.

**Utility trailer and recreational vehicle rental (SIC 7519).** Establishments primarily engaged in daily or extended-term rental of utility trailers and recreational vehicles. Establishments primarily engaged in renting motorcycles, bicycles, golf carts, gocarts, or recreational boats are classified in Industry 7999, and those engaged in renting airplanes are classified in Industry 7359. Establishments primarily engaged in the rental of mobile homes on site are classified in Real Estate, Industry 6515.

**Automobile parking (SIC 7521).** Establishments primarily engaged in the temporary parking of automobiles usually on an hourly, daily, or monthly contract or fee basis. Excluded are municipal parking lots and lots operated by establishments or institutions primarily engaged in other activities (e.g., department stores, hospitals, restaurants). Valet parking is classified in Industry 7299. Establishments primarily engaged in extended or dead storage of automobiles are classified in Transportation, Industry 4226.

For large geographic areas, data are presented for the following subdivisions of this classification:

1. Parking lots.
2. Parking structures.

**Top, body, and upholstery repair shops and paint shops (SIC 7532).** Establishments primarily engaged in the repair of automotive tops, bodies, and interiors, or automotive painting and refinishing. Also included in the industry are establishments primarily engaged in customizing automobiles, trucks, and vans, except on a factory basis. Those engaged in customizing automobiles, trucks, and vans on a factory basis are classified in Manufacturing, Industry Group 371.

For large geographic areas, data are presented for the following subdivisions of this classification:

1. Top and body repair shops.
2. Paint shops.

**Automotive exhaust system repair shops (SIC 7533).** Establishments primarily engaged in the installation, repair, or sale and installation of automotive exhaust systems. The sale of mufflers, tailpipes, and catalytic converters is considered to be incidental to the installation of these products.

**Tire retreading and repair shops (SIC 7534).** Establishments primarily engaged in repairing and retreading automotive tires. Establishments classified here may either retread customers' tires or retread tires for sale or exchange to the user or the trade.

**Automotive glass replacement shops (SIC 7536).** Establishments primarily engaged in the installation, repair, or sale and installation of automotive glass. The sale of the glass is considered incidental to the replacement.

**Automotive transmission repair shops (SIC 7537).** Establishments primarily engaged in the installation, repair, or sale and installation of automotive transmissions. The sale of transmissions and related parts is considered incidental to transmission installation or repair.

**General automotive repair shops (SIC 7538).** Establishments primarily engaged in general automotive repair, such as engine repair shops (except industrial truck engines), general repair and service garages, and diesel engine repair shops. Establishments primarily engaged in specialized repair of individual engine components, not elsewhere classified, are classified in Industry 7539. Establishments primarily engaged in repair of motorcycles are classified in Industry 7699.

For large geographic areas, data are presented for the following subdivisions of this classification:

1. General automotive repair shops, except diesel.
2. Diesel repair shops.

**Automotive repair shops, n.e.c. (SIC 7539).** Establishments primarily engaged in specialized automotive repair, not elsewhere classified, such as fuel service (carburetor repair), brake relining, front-end and wheel alignment, and radiator repair. Establishments primarily engaged in automotive welding are classified in Industry 7692.

For large geographic areas, data are presented for the following subdivisions of this classification:

1. Radiator repair.
2. Brake, front end, and wheel alignment.
3. Carburetor repair shops.
4. Automotive electrical repair shops.
5. Other automotive repair shops, n.e.c. Establishments primarily engaged in specialized automotive repairs, not elsewhere classified, such as frame repair, piston ring service and repair, speedometer repair, and heater and air-conditioning repair.

**Carwashes (SIC 7542).** Establishments primarily engaged in washing, waxing, and polishing motor vehicles or furnishing facilities for the self-service washing of motor vehicles.

**Automotive services, except repair and carwashes (SIC 7549).** Establishments primarily engaged in furnishing automotive services, except repair and carwashes, such as lubricating service, towing service, diagnostic service, undercoating service, and inspection service.

For large geographic areas, data are presented for the following subdivisions of this classification:

1. Lubrication shops.
2. Towing services.
3. Other automotive services, n.e.c.

### **Miscellaneous Repair Services (SIC Major Group 76)**

This group includes establishments primarily engaged in miscellaneous repair services, not elsewhere classified. Repair departments of retail dealers or manufacturers are not included unless operated as separate establishments and reported as such. This group does not include some repair services of which the more important are: repair to structures (classified in Construction); garment and shoe repair (classified in Major Group 72); automotive repair services (classified in Major Group 75); electronic computer and computer peripheral equipment repair services (classified in Industry 7378); ship and boat repair (classified in Manufacturing); and railroad repair (classified in Manufacturing).

**Radio and television repair shops (SIC 7622).** Establishments primarily engaged in repairing radios, televisions, phonographs, stereo equipment, and tape recorders. Also included are establishments engaged in installing and repairing television, amateur, and citizens' band antennas, and those engaged in installing and servicing similar equipment in homes, offices, boats, automobiles, or other vehicles. Establishments primarily engaged in installation, repair, or maintenance of radio and television broadcast transmitting antennas and towers are classified in Construction. Repair departments of radio and television dealers are not included here unless operated and reported as separate establishments.

**Refrigeration and air-conditioning service and repair shops (SIC 7623).** Establishments primarily engaged in servicing and repairing household and commercial electrical refrigerators and air-conditioning and refrigeration equipment. Establishments primarily engaged in servicing and repairing gas refrigeration equipment are classified in Industry 7699, and those repairing automotive air-conditioning equipment are classified in Industry 7539. Establishments primarily engaged in installing refrigeration and air-conditioning systems are classified in Construction.

**Electrical and electronic repair shops, n.e.c. (SIC 7629).** Establishments primarily engaged in servicing and repairing electrical and electronic equipment, not elsewhere classified, such as electrical household appliances (washing machines, vacuum cleaners, irons, toasters, etc.) and electrical and electronic industrial equipment. Electrical contractors and electrical shops engaged primarily in house wiring are included in Construction, Industry 1731. The repair of electric motors is classified in Industry 7694. Repair of electronic computers and computer peripheral equipment is classified in Industry 7378.

**Watch, clock, and jewelry repair (SIC 763).** Establishments primarily engaged in the repair of watches, clocks, or jewelry. Establishments primarily engaged in assembling watches from purchased parts are classified in Manufacturing, Industry 3873.

**Reupholstery and furniture repair (SIC 764).** Establishments primarily engaged in furniture reupholstery and repair. Establishments primarily engaged in selling upholstery materials, making slipcovers and draperies to order, or in upholstering new frames to individual order are classified in Retail Trade, as are establishments making furniture and cabinets on a custom basis.

**Welding repair (SIC 7692).** Establishments primarily engaged in repair work by welding, including automotive welding. Welding in connection with the manufacture of a product is classified in Manufacturing. Welding contractors doing welding work at construction sites are classified in Construction, Industry 1799.

**Armature rewinding shops (SIC 7694).** Establishments primarily engaged in rewinding armatures and rebuilding or repairing electric motors. Establishments classified here may either repair customers' equipment or repair their own equipment for sale or exchange to users or to the trade. Establishments primarily engaged in the repair of electrical appliances are classified in Industry 7629.

**Repair shops and related services, n.e.c. (SIC 7699).** Establishments primarily engaged in specialized repair services, not elsewhere classified, such as farm machinery and equipment repair; lawnmower, saw, knife, and tool sharpening and repair; bicycle repair; lock and gun repair; musical instrument repair; and the repair of typewriters. Repair services which involve primarily electrical or electronic equipment or components are classified in Industry 7629; however, primarily mechanical repair of electrically powered equipment, such as electric sewing machine repair, is included here.

For large geographic areas, data are presented for the following subdivisions of this classification:

1. Farm machinery and equipment repair.
2. Lawnmower and other small gasoline engine repair. Establishments primarily engaged in saw, knife, and tool sharpening are also included here.
3. Sewer and septic tank cleaning services. Establishments primarily engaged in cleaning or repairing sewers and septic tanks. Establishments which install septic tanks are classified in Construction.
4. Other repair and related services, n.e.c. Establishments primarily engaged in specialized repair services, not elsewhere classified, such as aircraft flight instrument repair (except electrical), blacksmith shops, bicycle repair, boiler repair, photographic equipment repair,

dental instrument repair, furnace and chimney cleaning, gunsmith shops, key duplicating shops, motorcycle repair, musical instrument tuning and repair, taxidermists, typewriter repair, umbrella repair, and venetian blind repair.

### **Motion Pictures (SIC Major Group 78)**

This group includes establishments producing and distributing motion pictures, exhibiting motion pictures in commercially operated theaters, and furnishing services to the motion picture industry. The term "motion pictures" includes similar productions for television or other media using film, tape, or other means.

**Motion picture and video tape production (SIC 7812).** Establishments primarily engaged in the production of theatrical and nontheatrical motion pictures and video tapes for exhibition or sale. Establishments engaged in both production and distribution of motion pictures are included here, as well as those engaged in the production of educational, industrial, and religious films. Establishments primarily engaged in motion picture and video tape reproduction are classified in Industry 7819.

For large geographic areas, data are presented for the following subdivisions of this classification:

1. Motion picture production, except for television.
2. Motion picture and tape production for television.

**Services allied to motion picture production (SIC 7819).** Establishments primarily engaged in performing auxiliary services to motion picture production, such as motion picture film processing, editing, and titling. Also included are casting bureaus, wardrobe and studio property rental, rental and repair of cameras and other motion picture equipment, stock footage film libraries, and television tape services (editing, transfers, etc.).

**Motion picture and video tape distribution (SIC 7822).** Establishments primarily engaged in the distribution (rental or sale) of theatrical and nontheatrical motion picture films or in the distribution of video tapes and disks, except to the general public. Establishments engaged in both distribution and production are classified in Industry 7812. Establishments primarily engaged in renting video tapes and disks to the general public are classified in Industry 7841, and those engaged in the sale of video tape and disks to individuals for personal or household use are classified in Retail Trade, Industry 5735.

For large geographic areas, data are presented for the following subdivisions of this classification:

1. Motion picture film exchanges.
2. Film and tape distribution for television.
3. Video tape wholesalers.

**Services allied to motion picture distribution (SIC 7829).** Establishments primarily engaged in performing auxiliary services to motion picture distribution, such as film delivery service, film purchasing and booking agencies, and film libraries.

**Motion picture theaters, except drive-in (SIC 7832).** Commercially operated theaters primarily engaged in the indoor exhibition of motion pictures.

**Drive-in motion picture theaters (SIC 7833).** Commercially operated theaters, commonly known as drive-in theaters, primarily engaged in the outdoor exhibition of motion pictures.

**Video tape rental (SIC 7841).** Establishments primarily engaged in renting recorded video tapes and disks to the general public for personal or household use. Establishments primarily engaged in renting video recorders and players are classified in Industry 7359. Establishments primarily engaged in selling recorded video tapes and disks to the general public are classified in Retail Trade, Industry 5735, and those engaged in the wholesale distribution of recorded video tapes and disks are classified in Industry 7822.

### **Amusement and Recreation Services, Except Motion Pictures (SIC Major Group 79)**

This group includes establishments primarily engaged in providing amusement, recreation, or entertainment services, not elsewhere classified. Gambling businesses, where legal, are also included in this Major Group; however, combined gambling and lodging facilities with 25 guestrooms or more are classified in Industry 7011. Establishments primarily engaged in operating museums, art galleries, arboreta, and botanical and zoological gardens are classified in Major Group 84.

**Dance studios, schools, and halls (SIC 791).** Establishments primarily engaged in operating public dance halls or ballrooms, dance studios, and dance schools. Establishments primarily engaged in renting facilities used as dance halls or ballrooms are classified in Real Estate, Industry 6512.

**Theatrical producers (except motion picture) and miscellaneous theatrical services (SIC 7922).** Establishments primarily engaged in providing live theatrical presentations, such as road companies and summer theaters. This industry also includes services allied with theatrical presentations, such as casting agencies; booking agencies for plays, artists, and concerts; scenery, lighting, and other equipment services; and theatrical ticket agencies. Also included in this industry are producers of live and taped radio programs and commercials and producers of live television programs.

For large geographic areas, data are presented for the following subdivisions of this classification:

1. Producers of live theatrical productions. Stock or repertory companies, whether or not operating their own theaters, are included here. Establishments primarily engaged in producing shows for dinner theaters but not operating the food service are also included here. Dinner theaters operating food service are classified in Retail Trade, Industry 5812.
2. Producers of radio and television shows, except tape producers. Establishments primarily engaged in producing shows for live presentation on radio and television. Producers of motion picture and television tape are classified in Industry 7812 and producers of radio tape in the subgroup Other theatrical services.
3. Artists' and entertainers' managers or agents, concert bureaus, and booking agents.
4. Other theatrical services. Establishments engaged in theatrical services, not elsewhere classified, such as ticket agencies; theatrical, television, and radio employment agencies; theatrical equipment rental and design; and lighting. Radio show tape producers are included here.

**Bands, orchestras, actors, and other entertainers and entertainment groups (SIC 7929).** Establishments primarily engaged in providing entertainment other than live theatrical presentations. These establishments include bands, orchestras, and entertainers.

For large geographic areas, data are presented for the following subdivisions of this classification:

1. Dance groups and artists.
2. Symphony orchestras, opera companies, and chamber music organizations.
3. Other music groups and artists. Dance and stage bands, orchestras (except symphony or chamber), combos, quintets, soloists, and similar musical organizations, groups, and artists.
4. Other entertainers and entertainment groups. Entertainers other than dance bands, symphony orchestras, dance groups, or similar musical and dance organizations.

**Bowling centers (SIC 7933).** Establishments primarily engaged in providing facilities for bowling.

**Professional sports clubs and promoters (SIC 7941).** Operators and promoters of professional and semiprofessional athletic clubs, promoters of athletic events, and managers of individual professional athletes. Receipts from radio or television broadcasts, from sales of players, from concession operators, and from noncustomer sources are not included in the total receipts for the activities

classified here. Establishments primarily engaged in renting stadiums and athletic fields to sports promoters and clubs are classified in Real Estate, Industry Group 651.

For large geographic areas, data are presented for the following subdivisions of this classification:

1. Baseball clubs.
2. Football clubs.
3. Other professional sports clubs.
4. Managers and promoters.

**Racing, including track operation (SIC 7948).** Promoters and participants in racing activities, including racetrack operators, operators of racing stables, jockeys, racehorse trainers, and race car owners and operators. Establishments which own racetracks but do not engage in promotion of racing events, are classified in Real Estate, Industry Group 651. Stables and kennels primarily engaged in breeding or boarding horses and dogs are classified in Agriculture, Industry 0752.

For large geographic areas, data are presented for the following subdivisions of this classification:

1. Auto racetrack operation.
2. Horse racetrack operation.
3. Dog racetrack operation.
4. Racing stables and racing, n.e.c.

**Physical fitness facilities (SIC 7991).** Establishments primarily engaged in operating reducing and other health clubs, spas, and similar facilities featuring exercise and other active physical fitness conditioning, whether or not on a membership basis. Establishments providing aerobic dance and exercise classes are also included here. Sports and recreation clubs are classified in Industry 7997 if operated on a membership basis, and in Industry 7992 or 7999 if open to the general public. Health resorts and spas providing lodging are classified in Major Group 70. Establishments that promote physical fitness through diet control are classified in Industry 7299.

For large geographic areas, data are presented for the following subdivisions of this classification:

1. Physical fitness centers, except gymnasiums and athletic clubs.
2. Gymnasiums and athletic clubs.

**Public golf courses (SIC 7992).** Privately operated establishments primarily engaged in the operation of golf courses open to the general public on a fee basis. Municipally owned and operated golf courses are not included. Membership golf and country clubs are classified in Industry 7997. Miniature golf courses and golf driving ranges are classified in Industry 7999.

**Coin-operated amusement devices (SIC 7993).** Establishments primarily engaged in operating coin-operated amusement devices either in their own or in other places of business. Such amusement devices include juke boxes, pinball machines, mechanical games, video games, slot machines (where legal), and similar types of amusement equipment. The amusement devices may also be operated by bills. Amusement arcades and parlors are also included. Establishments primarily engaged in rental of such devices are classified in Industry 7359.

**Amusement parks (SIC 7996).** Establishments known as amusement parks, theme parks, kiddie parks, etc., which group together a number of attractions, such as mechanical rides, amusement devices, refreshment stands, and picnic grounds. Individual ride operators or concessionaires operating within the park are classified in Industry 7999, as are carnivals operating without a fixed exhibition site. Owners of the park grounds (who do not operate the amusement parks) are classified in Real Estate, Industry Group 651.

**Membership sports and recreation clubs (SIC 7997).** Sports and recreation clubs which maintain facilities for use only by members and their guests, such as country, golf, tennis, yacht, and swimming clubs. Such establishments are classified here regardless of the proportion of receipts derived from food or liquor sales. Membership organizations engaged in civic, social, or fraternal activities are classified in Industry 864. Physical fitness facilities are classified in Industry 7991.

**Amusement and recreation services, n.e.c. (SIC 7999).** Establishments primarily engaged in the operation of sports, amusement, and recreation services, not elsewhere classified, such as bathing beaches, swimming pools, and riding academies and schools. Membership sports and recreation clubs not open to the general public are classified in Industry 7997.

For large geographic areas, data are presented for the following subdivisions of this classification:

1. Concession operators of amusement devices and rides. Concession operators of mechanical rides or of amusement devices in amusement parks, carnivals, circuses, or fairs; or operators of independently operated rides or devices of this type.
2. Carnivals and circuses. Establishments operating a group of amusement, service, and/or retail units, generally known as carnivals, which do not have any fixed exhibition site; or companies engaged in the operation of circuses having acrobatic and animal shows and individual circus acts. Side shows are included here. Individual performers in circuses are classified in Other entertainers and entertainment groups, a subgroup of Industry 7929.
3. Fairs. Establishments primarily engaged in arranging and operating the exhibitions and related activities

usually associated with county, State, or similar fairs. Carnivals and side shows which are part of the fairs but which are independently owned and operated are included in the subgroup Carnivals and circuses. Other independently owned and operated amusement device and ride concessions are included in the subgroup Concession operators of amusement devices and rides.

4. Roller skating rinks.
5. Ice skating rinks.
6. Other amusement and recreation services, n.e.c. Establishments primarily engaged in the commercial operation of sports, amusement, and recreation services, not elsewhere classified. Included are establishments engaged in instruction of sports or recreational activities, such as baseball, bridge, golf, judo, karate, skiing, swimming, and tennis. Also included are establishments renting articles for amusement and recreation, such as beach chairs and accessories, bicycles, golf carts, small boats and canoes, and saddle horses.

Other establishments in this classification include commercially operated bathing beaches, gambling establishments (where legal), golf driving ranges, miniature golf courses, riding academies and stables, shooting galleries, slot-car tracks, ski lifts, day camps, and establishments engaged in the commercial operation of swimming pools open to the general public for a fee. Municipally operated golf courses and swimming pools are excluded from this census. Privately owned tourist attractions, such as natural wonders or manmade exhibits, are included here. Museums, art galleries, and botanical and zoological gardens are included in Major Group 84.

### Health Services (SIC Major Group 80)

This group includes establishments primarily engaged in furnishing medical, surgical, and other health services to persons. Associations or groups, such as Health Maintenance Organizations (HMO's), primarily engaged in providing medical or other health services to members are included but those which only provide insurance covering hospitalization or medical costs are classified in Insurance, Major Group 63. Hospices providing medical services are also included in this Major Group and are classified according to the primary service provided. Health care facilities were primarily coded based on self-designation. Where multiple levels of care were indicated but were not apparently separate operations, the facility was generally classified based on the highest level of care provided. Veterinarians are classified in Agriculture, Industry Group 074.

**Offices and clinics of doctors of medicine (SIC 801).** Establishments of licensed practitioners having the degree of M.D. and engaged in the practice of general or specialized medicine and surgery. General medical clinics (staffed by licensed practitioners having M.D. degree) are also classified here.

Associations of physicians formed solely for sharing expenses (including payroll) are also included here. Receipts are not applicable for these associations since their operations are funded by reimbursements from member firms, and these funds are not considered operating receipts for medical services provided. However, their payroll and employment data are included in statistics presented for this category.

For large geographic areas, data are presented for the following subdivisions of this classification:

1. Offices of doctors of medicine. Includes offices as well as group clinics owned and operated by physicians for the purpose of carrying on their profession.
2. General medical clinics. Includes clinics not owned and operated by physicians associated for the purpose of carrying on their profession.

**Offices and clinics of dentists (SIC 802).** Establishments of licensed practitioners having the degree of D.D.S. (or D.D. Sc.) or D.M.D. and engaged in the practice of general or specialized dentistry, including dental surgery. Dental clinics are also classified here.

For large geographic areas, data are presented for the following subdivisions of this classification:

1. Offices of dentists. Includes offices as well as group clinics owned and operated by dentists associated for the purpose of carrying on their profession.
2. Dental clinics. Includes clinics not owned and operated by dentists associated for the purpose of carrying on their profession.

**Offices and clinics of doctors of osteopathy (SIC 803).** Establishments of licensed practitioners having the degree of D.O. and engaged in the practice of general or specialized osteopathic medicine and surgery.

For large geographic areas, data are presented for the following subdivisions of this classification:

1. Offices of osteopathic physicians.
2. Osteopathic clinics.

**Offices and clinics of chiropractors (SIC 8041).** Establishments of licensed practitioners having the degree of D.C. and engaged in the practice of chiropractic medicine.

**Offices and clinics of optometrists (SIC 8042).** Establishments of licensed practitioners having the degree of O.D. and engaged in the practice of optometry. Establishments where receipts are primarily from the sale of optical goods prescribed as a result of eye examinations performed at another establishment are classified in Retail Trade, Industry 5999.

**Offices and clinics of podiatrists (SIC 8043).** Establishments of licensed practitioners having the degree of D.P. and engaged in the practice of podiatry.

**Offices and clinics of health practitioners, n.e.c. (SIC 8049).** Establishments of health practitioners engaged in practice in health fields, not elsewhere classified, such as acupuncturists, midwives, nutritionists, physical and occupational therapists, and psychologists.

**Skilled nursing care facilities (SIC 8051).** Establishments primarily engaged in providing inpatient nursing and rehabilitative services to patients who require continuous health care but not hospital services. Care must be ordered by and under the direction of a physician. The staff must include a licensed nurse on duty continuously with a minimum of one full-time registered nurse on duty during each day shift. Included are establishments certified to deliver skilled nursing care under the Medicare and Medicaid programs.

**Intermediate care facilities (SIC 8052).** Establishments primarily engaged in providing inpatient nursing and rehabilitative services but not on a continuous basis. Staffing must include 24-hour per day personnel with a licensed nurse on duty full-time during each day shift. At least once a week, consultation with a registered nurse on the delivery of care is required. Included are facilities certified to deliver intermediate care under the Medicaid program.

**Nursing and personal care facilities, n.e.c. (SIC 8059).** Establishments primarily engaged in providing some nursing and/or health-related care to patients who do not require the degree of care and treatment that a skilled or intermediate care facility is designed to provide. Included are rest homes, convalescent homes, and other institutions where health care is a major element. Residential facilities, such as homes for the retarded and the elderly which provide personal care but where health care is incidental, are classified in Industry 8361.

**General medical and surgical hospitals (SIC 8062).** Establishments primarily engaged in providing general medical and surgical services and other hospital services. Specialty hospitals are classified in Industries 8063 and 8069.

**Psychiatric hospitals (SIC 8063).** Establishments primarily engaged in providing diagnostic medical services and inpatient treatment for the mentally ill. Establishments known as hospitals and primarily engaged in providing health care for the mentally retarded are classified in Industry 8051.

**Specialty hospitals, except psychiatric (SIC 8069).** Establishments primarily engaged in providing diagnostic services, treatment, and other hospital services for specialized categories of patients, except for the mentally ill.

**Medical laboratories (SIC 8071).** Establishments primarily engaged in providing professional analytic or diagnostic services to the medical profession or to the patient as

prescribed by a physician. Laboratories engaged in the manufacture of medical or pharmaceutical products are classified in Manufacturing. Laboratories engaged in commercial medical research are classified in Industry 8731, and those engaged in noncommercial medical research are classified in Industry 8733.

**Dental laboratories (SIC 8072).** Establishments primarily engaged in making dentures, artificial teeth, and orthodontic appliances to order for the dental profession. The manufacture of teeth other than to order is classified in Manufacturing. Establishments providing dental X-ray laboratory services are classified in Industry 8071.

**Home health care services (SIC 8082).** Establishments primarily engaged in providing skilled nursing or medical care in the home under supervision of a medical doctor. Establishments of registered or practical nurses engaged in the independent practice of their profession are classified in Industry 8049, and nurses' registries are classified in Industry 7361. Establishments primarily engaged in selling health care products for personal or household consumption are classified in Retail Trade, and those engaged in renting or leasing products for health care are classified in Industry 7352.

**Kidney dialysis centers (SIC 8092).** Establishments primarily engaged in providing kidney or renal dialysis services.

**Specialty outpatient facilities, n.e.c. (SIC 8093).** Establishments primarily engaged in outpatient care of a specialized nature, such as alcohol and drug treatment, birth control/family planning, etc., with permanent facilities and with medical staff to provide diagnosis, treatment, or both for patients who are ambulatory but do not require inpatient care.

**Health and allied services, n.e.c. (SIC 8099).** Establishments primarily engaged in providing health and allied services, n.e.c., such as blood banks, blood donor stations, childbirth preparation classes, medical photography and art, and oxygen tent services. Establishments of registered or practical nurses in independent practice are classified in Industry 8049. Ambulance services are classified in Transportation, Industry 4119.

## **Legal Services (SIC Major Group 81)**

This group includes establishments which are headed by members of the bar and are engaged in offering legal advice or legal services. Nonprofit legal services (including legal aid societies) are classified here. Associations of lawyers formed solely for the sharing of expenses (including payroll) and not for the purpose of jointly practicing their profession are also included. Receipts are not applicable for these associations since their operations are funded by reimbursements from member firms, and these

funds are not considered operating receipts for legal services provided. However, their payroll and employment data are included in statistics presented for this category.

### **Selected Educational Services (SIC's 823, 824, 829)**

This group includes libraries as well as establishments furnishing formal courses through correspondence, commercial, and trade schools. Elementary and secondary schools (Industry 8211); colleges, universities, and professional schools (Industry 8221); and junior colleges and technical institutes (Industry 8222) are out of scope of the census.

**Libraries (SIC 823).** Establishments primarily engaged in providing library services, including the circulation of books and other materials for reading, study, and reference.

**Data processing schools (SIC 8243).** Establishments primarily engaged in offering training in data processing (including data keying), computer programming, and in computer and peripheral equipment operation, maintenance, and repair.

**Business and secretarial schools (SIC 8244).** Establishments primarily engaged in offering courses in business machine operation, office procedures, and secretarial and stenographic skills.

**Vocational schools, n.e.c. (SIC 8249).** Establishments primarily engaged in offering specialized vocational courses, not elsewhere classified but not academic training. This industry includes apprentice training, aviation schools, commercial art schools, and practical nursing schools. Schools for the instruction of beauticians are classified in Industry 7231, and barber schools are classified in Industry 7241. Establishments primarily engaged in offering educational courses by mail are included here.

**Schools and educational services, n.e.c. (SIC 829).** Establishments primarily engaged in offering specialized educational courses and services, not elsewhere classified, such as music schools, drama schools, language schools, student exchange programs, and civil service and other short-term examination preparatory schools. Vocational counseling (excluding rehabilitation) is also included here. Educational testing is included in Industry 8748. Establishments primarily engaged in operating dance schools are classified in Industry 7911; those providing rehabilitation counseling are classified in Industry 8331; and those providing sports instruction in Industry 7999.

### **Social Services (SIC Major Group 83)**

This group includes establishments providing social services and rehabilitation services to those persons with social or personal problems requiring special services and to the physically challenged and the disadvantaged. Also

included are organizations soliciting funds to be used directly for these and related services, as well as community development and planning agencies. Government offices involved with the delivery of such services are out of scope of the census.

**Individual and family social services (SIC 832).** Establishments primarily engaged in providing one or more of a variety of individual and family social, counseling, welfare, or referral services, including refugee, disaster, and temporary relief services.

**Job training and vocational rehabilitation services (SIC 833).** Establishments primarily engaged in providing training, work experience, and vocational rehabilitation services for the unemployed, the underemployed, the physically challenged, and to persons who have a job market disadvantage because of lack of education or experience, skill obsolescence, or personal characteristics or problems. Included are upgrading and job development services, skill training, world-of-work orientation, and vocational rehabilitation counseling. Union apprentice training schools are classified in Industry 8249.

**Child day care services (SIC 835).** Establishments primarily engaged in care of infants or children, or in providing prekindergarten education, where medical care or delinquency correction is not a major element. These establishments may or may not have substantial educational programs and may care for older children when they are not in school. Establishments providing babysitting services are classified in Industry 7299. Head start centers operating in conjunction with elementary schools are classified in Industry 8211.

**Residential care (SIC 836).** Establishments primarily engaged in the provision of residential social and personal care for children, the elderly, and special categories of persons with some limits on ability for self-care but where medical care is not a major element. Included here are group foster homes; halfway group homes; homes for the retarded, the elderly, the deaf, and the blind; juvenile correctional homes; rehabilitation (residential) centers; and children's boarding homes. Boarding schools providing elementary and secondary education are classified in Industry 8211.

**Social services, n.e.c. (SIC 839).** Establishments primarily engaged in providing social services, not elsewhere classified, including community improvement, social change, and neighborhood development. Also included are organizations primarily engaged in soliciting contributions on their own account and administering appropriations and allocating funds among other agencies engaged in social welfare services; establishments primarily engaged in the prevention of criminal or antisocial behavior; and regional social service planning agencies. Establishments which raise funds on a contract basis are classified in Industry 7389. Civic, social, fraternal, and political organizations are included

in Major Group 86. Industrial development consulting and planning is classified in Industry 8748. Philanthropic trusts and foundations which are not actually engaged in providing social welfare services are classified in Finance, Industry 6732.

### **Museums, Art Galleries, and Botanical and Zoological Gardens (SIC Major Group 84)**

This major group includes commercial and noncommercial museums, art galleries, arboreta, and botanical and zoological gardens.

**Museums and art galleries (SIC 8412).** Establishments primarily engaged in the commercial or noncommercial operation of museums and art galleries. Historical, cultural, and educational societies whose functions are primarily providing attractions for the public are included here. Art galleries or art dealers primarily selling to the general public are classified in Retail Trade, Industry 5999.

**Arboreta and botanical or zoological gardens (SIC 8422).** Establishments primarily engaged in the commercial or noncommercial operation of arboreta and botanical and zoological gardens.

### **Selected Membership Organizations (SIC's 861, 862, 864, 869)**

This group includes organizations operating on a membership basis for the promotion of the interests of their members. Also included are organizations which are not operated on a membership basis but which promote the interests of a constituency or group of supporters. This group does not include business establishments operated by membership organizations, such as hotels open to the general public, golf and country clubs, fraternity and sorority houses, and credit unions. Such establishments are classified according to their primary activity.

Establishments of religious organizations operated for worship or for promotion of religious activities, such as churches, convents, and religious schools and missions, are classified in Industry 8661 and are out of scope of the census. Also excluded are Labor unions and similar labor organizations (Industry 8631) and Political organizations (Industry 8651).

**Business associations (SIC 861).** Membership organizations engaged in promoting business interests of their members, such as better business bureaus, boards of trade, chambers of commerce, industrial standards committees, merchants' associations, real estate boards, and trade associations. Membership organizations formed to carry out a specific business function, such as common marketing of crops or joint advertising, are classified according to the function performed.

**Professional membership organizations (SIC 862).** Membership organizations of professional persons formed for the advancement of the interests of their profession, such as bar associations, engineering associations, and scientific membership organizations.

### **Civic, social, and fraternal associations (SIC 864).**

Membership organizations engaged in civic, social, or fraternal activities, such as alumni associations, citizens' associations, fraternities, scout organizations, singing societies, university clubs, veterans' organizations, youth associations, and consumer education and public advocacy groups (except organizations primarily engaged in research). Bars and restaurants owned and operated by organizations for use by members and guests only are also classified here. Hotels and lodging houses operated by organizations for use by members and their guests only, including fraternity and sorority houses, are classified in Industry 7041. Membership sports and recreation clubs are classified in Industry 7997. Homeowner, tenant, and condominium associations primarily engaged in managing real estate are classified in Real Estate, Industry 6531.

**Membership organizations, n.e.c. (SIC 869).** Membership organizations, not elsewhere classified, such as athletic regulatory associations, automobile owners' associations, farm bureaus, historical clubs, and humane societies.

### **Engineering, Accounting, Research, Management, and Related Services (SIC Major Group 87)**

This group includes establishments primarily engaged in providing engineering, architectural, and surveying services; accounting, auditing, and bookkeeping services; research, development, and testing services; and management and public relations services.

**Engineering services (SIC 8711).** Establishments primarily engaged in providing professional engineering services. Establishments primarily providing and supervising their own engineering staff on temporary contract to other firms are included here. Establishments providing engineering but not supervisory, personnel are classified in Industry 7363. Photogrammetric engineering services are classified in Industry 8713.

**Architectural services (SIC 8712).** Establishments primarily engaged in providing professional architectural services. Landscape architectural services are classified in Agriculture, Industry 0781. Establishments primarily engaged in providing graphic arts and related design services are classified in Industry 7336, and those providing drafting services are classified in Industry 7389.

**Surveying services (SIC 8713).** Establishments primarily engaged in providing professional land, water, and aerial surveying services.

**Accounting, auditing, and bookkeeping services (SIC 8721).** Establishments primarily engaged in furnishing accounting, bookkeeping, and related auditing services. These establishments may use data processing and tabulating techniques as part of providing their services. However,

establishments primarily engaged in providing data processing and tabulating services are classified in Industry 7374. Establishments providing income tax return preparation services, without also furnishing accounting, auditing, or bookkeeping services, are classified in Industry 7291.

**Commercial physical and biological research (SIC 8731).**

Establishments primarily engaged in physical and biological research and development on a contract or fee basis. Noncommercial research establishments (funded by endowments, grants, or contributions) are classified in Industry 8733. Separate establishments of aircraft, guided missile, or spacecraft manufacturers primarily engaged in research and development on these products are classified in Manufacturing, Major Group 37.

For large geographic areas, data are presented for the following subdivisions of this classification:

1. Commercial physical research.
2. Commercial medical and biological research.

**Commercial economic, sociological, and educational research (SIC 8732).**

Establishments primarily engaged in performing business, marketing, opinion, and other economic, sociological, and educational research on a contract or fee basis. Noncommercial research establishments (funded by endowments, grants, or contributions) are classified in Industry 8733.

**Noncommercial research organizations (SIC 8733).** Establishments primarily engaged in performing research into and dissemination of information for public health, education, or general welfare. These establishments primarily operate on funds from endowments, contributions, and grants. Establishments which fund such research, although the actual research may be contracted out to other establishments, are also classified here.

**Testing laboratories (SIC 8734).** Establishments primarily engaged in providing testing services. Establishments performing clinical laboratory testing for the medical profession are classified in Industry 8071.

**Management services (SIC 8741).** Establishments primarily engaged in furnishing general or specialized management services on a day to day basis and on a contract or fee basis. Establishments classified here do not provide operating staff. Management and operation of a business, where operating staff as well as management is provided, is classified according to the activity of the establishment managed. Construction management services are classified here.

**Management consulting services (SIC 8742).** Establishments primarily engaged in furnishing operating counsel and assistance to managements of private, nonprofit, and public organizations. These establishments generally perform a variety of activities, such as strategic and organizational planning; financial planning and budgeting; marketing objectives and policies planning; information systems

planning, evaluation, and selection; human resources policies and practices planning; and production scheduling and control planning.

**Public relations services (SIC 8743).** Establishments primarily engaged in the preparation of materials, written or spoken, which are designed to promote the interests of their clients by attempting to influence the general public or other groups.

**Facilities support management services (SIC 8744).**

Establishments primarily engaged in furnishing personnel to perform a range of services in support of the operations of other establishments, or those engaged in providing a number of different continuing services, on a contract or fee basis, within other establishments. Establishments which provide management and staff to operate a business are classified according to the type of activity of the business. Establishments primarily providing one specialized service are classified in the specialized industry. Establishments primarily supplying temporary or continuing help (except agricultural) are classified in Industry 7363. Establishments which provide management services only (except agricultural) are classified in Industry 8741. Computer facilities management is classified in Industry 7376.

**Business consulting services, n.e.c. (SIC 8748).** Establishments primarily engaged in furnishing business consulting services, not elsewhere classified, on a contract or fee basis. Included are agricultural, economic, educational, and systems engineering consultants as well as city planners and testing services (educational or personnel).

**Services, Not Elsewhere Classified (SIC Major Group 89)**

Establishments primarily providing services, not elsewhere classified, such as artists (excluding commercial and medical artists), authors, scientific consultants (working on their own account), inventors, lecturers, music arrangers, newspaper columnists, radio commentators, song writers, weather forecasters, and writers.

There is evidence that among small employer establishments (for which kind-of-business information is obtained from administrative records), many service establishments are classified incorrectly in this industry because there is insufficient information to determine the correct kind-of-business classification. Therefore, the published data probably overstate the number of establishments and level of activity for this category.

For large geographic areas, data are presented for the following subdivisions of this classification:

1. Scientific and related consulting services, except environmental.
2. Environmental consulting.
3. Authors, composers, and other arts-related services.
4. Other services, n.e.c.

## Appendix B. **Sample Report Form and Instructions**

---

The sample report form and instructions are shown on the following pages.



# Appendix C.

## Kind-of-Business Titles and Reporting-Form Numbers

[Listed below are service industries kind-of-business titles and their corresponding reporting-form numbers. Requests for copies of any of these forms, including the inquiries used to classify establishments by kind of business, should be directed to the Services Division, Bureau of the Census, Washington, DC 20233]

SIC code	Title	Reporting form CB-	SIC code	Title	Reporting form CB-
<b>70</b>	<b>HOTELS, ROOMING HOUSES, CAMPS, AND OTHER LODGING PLACES</b>		<b>73</b>	<b>BUSINESS SERVICES—Con.</b>	
7011 pt.	Hotels, 25 guestrooms or more .....	7001	7377	Computer rental and leasing .....	7307
7011 pt.	Hotels, less than 25 guestrooms .....	7001	7378	Computer maintenance and repair .....	7307
7011 pt.	Motels, tourist courts .....	7001	7379 pt.	Computer consultants .....	7307
7011 pt.	Motor hotels .....	7001	7379 pt.	Miscellaneous computer services, n.e.c. ....	7307
702	Rooming and boarding houses .....	7002	7381 pt.	Detective agencies and guard services .....	7308
7032	Sporting and recreational camps .....	7002	7381 pt.	Armored car services .....	7308
7033	Recreational vehicle parks and campsites .....	7002	7382	Security systems services .....	7308
704	Organization hotels and lodging houses, on membership basis. ....	7002	7383	News syndicates .....	7308
			7384 pt.	Photofinishing laboratories, except "one-hour" (mini) labs .....	7303
			7384 pt.	"One-hour" (mini) photofinishing .....	7303
			7389 pt.	Sign painting shops .....	7308
			7389 pt.	Interior designing .....	7308
			7389 pt.	Telephone answering services .....	7308
			7389 pt.	Water softening and conditioning services .....	7308
			7389 pt.	Packaging and labeling services .....	7308
<b>72</b>	<b>PERSONAL SERVICES</b>				
7211	Power laundries, family and commercial .....	7201	7389 pt.	Trading stamp services .....	7308
7212	Garment pressing, and agents for laundries and drycleaners .....	7201	7389 pt.	Convention and trade show services .....	7308
7213	Linen supply .....	7201	7389 pt.	Private mail centers .....	7308
7215 pt.	Coin-operated laundries and drycleaning stores .....	7201	7389 pt.	Miscellaneous business services, n.e.c. ....	7308
7215 pt.	Coin-operated laundry routes .....	7201			
7216	Drycleaning plants, except rug cleaning .....	7201	<b>75</b>	<b>AUTOMOTIVE REPAIR, SERVICES, AND PARKING</b>	
7217	Carpet and upholstery cleaning .....	7201	7513 pt.	Truck rental, without drivers .....	7501
7218	Industrial launderers .....	7201	7513 pt.	Truck leasing, except finance leasing .....	7501
7219	Laundry and garment services, n.e.c. ....	7201	7514	Passenger car rental .....	7501
722	Photographic studios, portrait .....	7303	7515	Passenger car leasing .....	7501
723	Beauty shops .....	7202	7519	Utility trailer and recreational vehicle rental .....	7501
724	Barber shops .....	7202	7521 pt.	Parking lots .....	7502
725	Shoe repair shops and shoeshine parlors .....	7202	7521 pt.	Parking structures .....	7502
726	Funeral service and crematories .....	7202	7532 pt.	Top and body repair shops .....	7503
7291	Tax return preparation services .....	7202	7532 pt.	Paint shops .....	7503
7299 pt.	Massage parlors, tanning salons, and saunas .....	7202	7533	Automotive exhaust system repair shops .....	7503
7299 pt.	Diet and weight reducing services .....	7202	7534	Tire retreading and repair shops .....	7503
7299 pt.	Formal wear rental .....	7202	7536	Automotive glass replacement shops .....	7503
7299 pt.	Other personal services, n.e.c. ....	7202	7537	Automotive transmission repair shops .....	7503
			7538 pt.	General automotive repair shops, except diesel .....	7503
			7538 pt.	Diesel repair shops .....	7503
<b>73</b>	<b>BUSINESS SERVICES</b>		7539 pt.	Radiator repair .....	7503
7311	Advertising agencies .....	7301	7539 pt.	Brake, front end, and wheel alignment .....	7503
7312	Outdoor advertising services .....	7301	7539 pt.	Carburetor repair shops .....	7503
7313 pt.	Radio and television advertising representatives .....	7301	7539 pt.	Automotive electrical repair shops .....	7503
7313 pt.	Publishers' advertising representatives .....	7301	7539 pt.	Other automotive repair shops, n.e.c. ....	7503
7319	Advertising, n.e.c. ....	7301	7542	Carwashes .....	7503
7322	Adjustment and collection services .....	7302	7549 pt.	Lubrication shops .....	7503
7323	Credit reporting services .....	7302	7549 pt.	Towing services .....	7503
7331 pt.	Mailing list compilers, brokers, and managers .....	7303	7549 pt.	Other automotive services, n.e.c. ....	7503
7331 pt.	Direct mail advertising services, except mailing list services .....	7303			
7334 pt.	Blueprinting and photocopying services .....	7303	<b>76</b>	<b>MISCELLANEOUS REPAIR SERVICES</b>	
7334 pt.	Duplicating services, except printing and photocopying .....	7303	7622	Radio and television repair shops .....	7600
7335	Commercial photography .....	7303	7623	Refrigeration and air-conditioning service and repair shops .....	7600
7336 pt.	Commercial art .....	7303	7629	Electrical and electronic repair shops, n.e.c. ....	7600
7336 pt.	Graphic arts and related design .....	7303	763	Watch, clock, and jewelry repair .....	7600
7338	Secretarial and court reporting services .....	7303	764	Reupholstery and furniture repair .....	7600
7342	Disinfecting and pest control services .....	7304	7692	Welding repair .....	7600
7349	Building cleaning and maintenance services, n.e.c. ....	7304	7694	Armature rewinding shops .....	7600
7352	Medical equipment rental and leasing .....	7305	7699 pt.	Farm machinery and equipment repair .....	7600
7353 pt.	Rental and leasing of heavy construction equipment without operators .....	7305	7699 pt.	Lawnmower and other small gasoline engine repair .....	7600
7353 pt.	Rental and leasing of heavy construction equipment with operators .....	7305	7699 pt.	Sewer and septic tank cleaning services .....	7600
7359 pt.	Equipment rental, except rent-to-own .....	7305	7699 pt.	Other repair and related services, n.e.c. ....	7600
7359 pt.	Equipment leasing, except finance leasing .....	7305			
7359 pt.	Rent-to-own .....	7305	<b>78</b>	<b>MOTION PICTURES</b>	
7361	Employment agencies .....	7306	7812 pt.	Motion picture production, except for television .....	7801
7363 pt.	Temporary help supply .....	7306	7812 pt.	Motion picture and tape production for television .....	7801
7363 pt.	Employee leasing .....	7306	7819	Services allied to motion picture production .....	7801
7363 pt.	Other help supply services .....	7306	7822 pt.	Motion picture film exchanges .....	7801
7371	Computer programming services .....	7307	7822 pt.	Film and tape distribution for television .....	7801
7372	Prepackaged software .....	7307	7822 pt.	Video tape wholesalers .....	7801
7373	Computer integrated systems .....	7307	7829	Services allied to motion picture distribution .....	7801
7374	Computer processing and data preparation and processing services .....	7307	7832	Motion picture theaters, except drive-in .....	7802
7375	Information retrieval services .....	7307	7833	Drive-in motion picture theaters .....	7802
7376	Computer facilities management services .....	7307	7841	Video tape rental .....	7803

SIC code	Title	Reporting form CB-	SIC code	Title	Reporting form CB-
<b>79</b>	<b>AMUSEMENT AND RECREATION SERVICES, EXCEPT MOTION PICTURES AND MUSEUMS</b>		<b>81</b>	<b>LEGAL SERVICES</b>	
791	Dance studios, schools, and halls .....	7903	81 pt.	Offices of lawyers .....	8100
7922 pt.	Producers of live theatrical productions .....	7901	81 pt.	Legal aid societies and similar legal services .....	8100
7922 pt.	Producers of radio and television shows, except tape producers .....	7901	<b>823, 4,</b>	<b>SELECTED EDUCATIONAL SERVICES</b>	
7922 pt.	Artists' and entertainers' managers or agents, concert bureaus, and booking agents .....	7901	<b>9</b>		
7922 pt.	Other theatrical services .....	7901	823	Libraries .....	8200
7929 pt.	Dance groups and artists .....	7901	8243	Data processing schools .....	8200
7929 pt.	Symphony orchestras, opera companies, and chamber music organizations .....	7901	8244	Business and secretarial schools .....	8200
7929 pt.	Other music groups and artists .....	7901	8249	Vocational schools, n.e.c. ....	8200
7929 pt.	Other entertainers and entertainment groups .....	7901	829	Schools and educational services, n.e.c. ....	8200
7933	Bowling centers .....	7902	<b>83</b>	<b>SOCIAL SERVICES</b>	
7941 pt.	Baseball clubs .....	7902			
7941 pt.	Football clubs .....	7902	832	Individual and family social services .....	8300
7941 pt.	Other professional sports clubs .....	7902	833	Job training and vocational rehabilitation services .....	8300
7941 pt.	Managers and promoters .....	7902	835	Child day care services .....	8300
7948 pt.	Auto racetrack operation .....	7902	836	Residential care .....	8300
7948 pt.	Horse racetrack operation .....	7902	839	Social services, n.e.c. ....	8300
7948 pt.	Dog racetrack operation .....	7902	<b>84</b>	<b>MUSEUMS, ART GALLERIES, AND BOTANICAL AND ZOOLOGICAL GARDENS</b>	
7948 pt.	Racing stables and racing, n.e.c. ....	7902			
7991 pt.	Physical fitness centers, except gymnasiums and athletic clubs .....	7903	8412	Museums and art galleries .....	8400
7991 pt.	Gymnasiums and athletic clubs .....	7903	8422	Arboreta and botanical or zoological gardens .....	8400
7992	Public golf courses .....	7903	<b>86</b>	<b>SELECTED MEMBERSHIP ORGANIZATIONS</b>	
7993	Coin-operated amusement devices .....	7903			
7996	Amusement parks .....	7902	861	Business associations .....	8600
7997	Membership sports and recreation clubs .....	7903	862	Professional membership organizations .....	8600
7999 pt.	Concession operators of amusement devices and rides .....	7903	864	Civic, social, and fraternal associations .....	8600
7999 pt.	Carnivals and circuses .....	7903	869	Membership organizations, n.e.c. ....	8600
7999 pt.	Fairs .....	7903	<b>87</b>	<b>ENGINEERING, ACCOUNTING, RESEARCH, MANAGEMENT, AND RELATED SERVICES</b>	
7999 pt.	Roller skating rinks .....	7903			
7999 pt.	Ice skating rinks .....	7903	8711	Engineering services .....	8701
7999 pt.	Other amusement and recreation services, n.e.c. ....	7903	8712	Architectural services .....	8701
			8713	Surveying services .....	8701
<b>80</b>	<b>HEALTH SERVICES</b>		8721	Accounting, auditing, and bookkeeping services .....	8702
			8731 pt.	Commercial physical research .....	8703
801 pt.	Offices of doctors of medicine .....	8001	8731 pt.	Commercial medical and biological research .....	8703
801 pt.	General medical clinics .....	8001	8732	Commercial economic, sociological, and educational research .....	8703
802 pt.	Offices of dentists .....	8002	8733	Noncommercial research organizations .....	8703
802 pt.	Dental clinics .....	8002	8734	Testing laboratories .....	8703
803 pt.	Offices of osteopathic physicians .....	8001	8741	Management services .....	8704
803 pt.	Osteopathic clinics .....	8001			
8041	Offices and clinics of chiropractors .....	8001	8742	Management consulting services .....	8704
8042	Offices and clinics of optometrists .....	8001	8743	Public relations services .....	8704
8043	Offices and clinics of podiatrists .....	8001	8744	Facilities support management services .....	8704
8049	Offices and clinics of health practitioners, n.e.c. ....	8001	8748	Business consulting services, n.e.c. ....	8704
8051	Skilled nursing care facilities .....	8003	<b>89</b>	<b>SERVICES, N.E.C.</b>	
8052	Intermediate care facilities .....	8003			
8059	Nursing and personal care facilities, n.e.c. ....	8003	8999 pt.	Scientific and related consulting services, except environmental .....	8900
8062	General medical and surgical hospitals .....	8004	8999 pt.	Environmental consulting .....	8900
8063	Psychiatric hospitals .....	8004	8999 pt.	Authors, composers, and other arts-related services .....	8900
8069	Specialty hospitals, except psychiatric .....	8004	8999 pt.	Other services, n.e.c. ....	8900
8071	Medical laboratories .....	8005			
8072	Dental laboratories .....	8005			
8082	Home health care services .....	8006			
8092	Kidney dialysis centers .....	8006			
8093	Specialty outpatient facilities, n.e.c. ....	8006			
8099	Health and allied services, n.e.c. ....	8006			

## Appendix D. Metropolitan Areas

(Titles and definitions shown for MSA's, CMSA's, and PMSA's are those established by the Office of Management and Budget, as of June 30, 1993)

### CONNECTICUT

#### Boston-Worcester-Lawrence, MA-NH-ME-CT CMSA

Boston, MA-NH PMSA  
 Bristol County, MA (part)  
 Berkley town, MA  
 Dighton town, MA  
 Mansfield town, MA  
 Norton town, MA  
 Taunton city, MA

#### Essex County, MA (part)

Amesbury town, MA  
 Beverly city, MA  
 Danvers town, MA  
 Essex town, MA  
 Gloucester city, MA  
 Hamilton town, MA  
 Ipswich town, MA  
 Lynn city, MA  
 Lynnfield town, MA  
 Manchester town, MA  
 Marblehead town, MA  
 Middleton town, MA  
 Nahant town, MA  
 Newbury town, MA  
 Newburyport city, MA  
 Peabody city, MA  
 Rockport town, MA  
 Rowley town, MA  
 Salem city, MA  
 Salisbury town, MA  
 Saugus town, MA  
 Swampscott town, MA  
 Topsfield town, MA  
 Wenham town, MA

#### Middlesex County, MA (part)

Acton town, MA  
 Arlington town, MA  
 Ashland town, MA  
 Ayer town, MA  
 Bedford town, MA  
 Belmont town, MA  
 Boxborough town, MA

#### Boston-Worcester-Lawrence, MA-NH-ME-CT CMSA—Con.

Boston, MA-NH PMSA—Con.

#### Middlesex County, MA (part)—Con.

Burlington town, MA  
 Cambridge city, MA  
 Carlisle town, MA  
 Concord town, MA  
 Everett city, MA  
 Framingham town, MA  
 Holliston town, MA  
 Hopkinton town, MA  
 Hudson town, MA  
 Lexington town, MA  
 Lincoln town, MA  
 Littleton town, MA  
 Malden city, MA  
 Marlborough city, MA  
 Maynard town, MA  
 Medford city, MA  
 Melrose city, MA  
 Natick town, MA  
 Newton city, MA  
 North Reading town, MA  
 Reading town, MA  
 Sherborn town, MA  
 Shirley town, MA  
 Somerville city, MA  
 Stoneham town, MA  
 Stow town, MA  
 Sudbury town, MA  
 Townsend town, MA  
 Wakefield town, MA  
 Waltham city, MA  
 Watertown city, MA  
 Wayland town, MA  
 Weston town, MA  
 Wilmington town, MA  
 Winchester town, MA  
 Woburn city, MA

#### Norfolk County, MA (part)

Bellingham town, MA  
 Braintree town, MA  
 Brookline town, MA

**Boston-Worcester-Lawrence, MA-NH-ME-CT CMSA —Con.**

Boston, MA-NH PMSA—Con.

Norfolk County, MA (part)—Con.

- Canton town, MA
- Cohasset town, MA
- Dedham town, MA
- Dover town, MA
- Foxborough town, MA
- Franklin city, MA
- Holbrook town, MA
- Medfield town, MA
- Medway town, MA
- Millis town, MA
- Milton town, MA
- Needham town, MA
- Norfolk town, MA
- Norwood town, MA
- Plainville town, MA
- Quincy city, MA
- Randolph town, MA
- Sharon town, MA
- Stoughton town, MA
- Walpole town, MA
- Wellesley town, MA
- Westwood town, MA
- Weymouth town, MA
- Wrentham town, MA

Plymouth County, MA (part)

- Carver town, MA
- Duxbury town, MA
- Hanover town, MA
- Hingham town, MA
- Hull town, MA
- Kingston town, MA
- Marshfield town, MA
- Norwell town, MA
- Pembroke town, MA
- Plymouth town, MA
- Rockland town, MA
- Scituate town, MA
- Wareham town, MA

Suffolk County, MA

- Boston city, MA
- Chelsea city, MA
- Revere city, MA
- Winthrop town, MA

Worcester County, MA (part)

- Berlin town, MA
- Blackstone town, MA
- Bolton town, MA
- Harvard town, MA
- Hopedale town, MA
- Lancaster town, MA
- Mendon town, MA
- Milford town, MA
- Millville town, MA

**Boston-Worcester-Lawrence, MA-NH-ME-CT CMSA —Con.**

Boston, MA-NH PMSA—Con.

Worcester County, MA (part)—Con.

- Southborough town, MA
- Upton town, MA

Rockingham County, NH (part)

- Seabrook town, NH
- South Hampton town, NH

Brockton, MA PMSA

- Bristol County, MA (part)
- Easton town, MA
- Raynham town, MA

Norfolk County, MA (part)

- Avon town, MA

Plymouth County, MA (part)

- Abington town, MA
- Bridgewater town, MA
- Brockton city, MA
- East Bridgewater town, MA
- Halifax town, MA
- Hanson town, MA
- Lakeville town, MA
- Middleborough town, MA
- Plympton town, MA
- West Bridgewater town, MA
- Whitman town, MA

Fitchburg-Leominster, MA PMSA

- Middlesex County, MA (part)
- Ashby town, MA

Worcester County, MA (part)

- Ashburnham town, MA
- Fitchburg city, MA
- Gardner city, MA
- Leominster city, MA
- Lunenburg town, MA
- Templeton town, MA
- Westminster town, MA
- Winchendon town, MA

Lawrence, MA-NH PMSA

Essex County, MA (part)

- Andover town, MA
- Boxford town, MA
- Georgetown town, MA
- Groveland town, MA
- Haverhill city, MA
- Lawrence city, MA
- Merrimac town, MA
- Methuen city, MA
- North Andover town, MA
- West Newbury town, MA

Rockingham County, NH (part)

- Atkinson town, NH
- Chester town, NH
- Danville town, NH
- Derry town, NH

**Boston-Worcester-Lawrence, MA-NH-ME-CT CMSA —Con.**

Boston, MA-NH PMSA—Con.

Rockingham County, NH (part)—Con.

- Fremont town, NH
- Hampstead town, NH
- Kingston town, NH
- Newton town, NH
- Plaistow town, NH
- Raymond town, NH
- Salem town, NH
- Sandown town, NH
- Windham town, NH

Lowell, MA-NH PMSA

- Middlesex County, MA (part)
- Billerica town, MA
- Chelmsford town, MA
- Dracut town, MA
- Dunstable town, MA
- Groton town, MA
- Lowell city, MA
- Pepperell town, MA
- Tewksbury town, MA
- Tyngsborough town, MA
- Westford town, MA

Hillsborough County, NH (part)

- Pelham town, NH

Manchester, NH PMSA

Hillsborough County, NH (part)

- Bedford town, NH
- Goffstown town, NH
- Manchester city, NH
- Weare town, NH

Merrimack County, NH (part)

- Allenstown town, NH
- Hooksett town, NH

Rockingham County, NH (part)

- Auburn town, NH
- Candia town, NH
- Londonderry town, NH

Nashua, NH PMSA

Hillsborough County, NH (part)

- Amherst town, NH
- Brookline town, NH
- Greenville town, NH
- Hollis town, NH
- Hudson town, NH
- Litchfield town, NH
- Mason town, NH
- Merrimack town, NH
- Milford town, NH
- Mont Vernon town, NH
- Nashua city, NH
- New Ipswich town, NH
- Wilton town, NH

**Boston-Worcester-Lawrence, MA-NH-ME-CT CMSA —Con.**

New Bedford, MA PMSA

Bristol County, MA (part)

- Acushnet town, MA
- Dartmouth town, MA
- Fairhaven town, MA
- Freetown town, MA
- New Bedford city, MA

Plymouth County, MA (part)

- Marion town, MA
- Mattapoisett town, MA
- Rochester town, MA

Portsmouth-Rochester, NH-ME PMSA

York County, ME (part)

- Berwick town, ME
- Eliot town, ME
- Kittery town, ME
- South Berwick town, ME
- York town, ME

Rockingham County, NH (part)

- Brentwood town, NH
- East Kingston town, NH
- Epping town, NH
- Exeter town, NH
- Greenland town, NH
- Hampton town, NH
- Hampton Falls town, NH
- Kensington town, NH
- New Castle town, NH
- Newfields town, NH
- Newington town, NH
- Newmarket town, NH
- North Hampton town, NH
- Portsmouth city, NH
- Rye town, NH
- Stratham town, NH

Strafford County, NH (part)

- Barrington town, NH
- Dover city, NH
- Durham town, NH
- Farmington town, NH
- Lee town, NH
- Madbury town, NH
- Milton town, NH
- Rochester city, NH
- Rollinsford town, NH
- Somersworth city, NH

Worcester, MA-CT PMSA (part)

Windham County, CT (part)

- Thompson town, CT

Hampden County, MA (part)

- Holland town, MA

**Boston-Worcester-Lawrence, MA-NH-ME-CT CMSA—Con.**

Worcester, MA-CT PMSA (part)—Con.

- Worcester County, MA (part)
  - Auburn town, MA
  - Barre town, MA
  - Boylston town, MA
  - Brookfield town, MA
  - Charlton town, MA
  - Clinton town, MA
  - Douglas town, MA
  - Dudley town, MA
  - East Brookfield town, MA
  - Grafton town, MA
  - Holden town, MA
  - Leicester town, MA
  - Millbury town, MA
  - Northborough town, MA
  - Northbridge town, MA
  - North Brookfield town, MA
  - Oakham town, MA
  - Oxford town, MA
  - Paxton town, MA
  - Princeton town, MA
  - Rutland town, MA
  - Shrewsbury town, MA
  - Southbridge town, MA
  - Spencer town, MA
  - Sterling town, MA
  - Sturbridge town, MA
  - Sutton town, MA
  - Uxbridge town, MA
  - Webster town, MA
  - Westborough town, MA
  - West Boylston town, MA
  - West Brookfield town, MA
  - Worcester city, MA

**Bridgeport, CT PMSA—see New York-Northern New Jersey-Long Island, NY-NJ-CT-PA CMSA**

**Danbury, CT PMSA—see New York-Northern New Jersey-Long Island, NY-NJ-CT-PA CMSA**

**Hartford, CT MSA**

- Hartford County, CT (part)
  - Avon town, CT
  - Berlin town, CT
  - Bloomfield town, CT
  - Bristol city, CT
  - Burlington town, CT
  - Canton town, CT
  - East Granby town, CT
  - East Hartford town, CT
  - East Windsor town, CT
  - Enfield town, CT
  - Farmington town, CT
  - Glastonbury town, CT
  - Granby town, CT

**Hartford, CT MSA—Con.**

Hartford County, CT (part)—Con.

- Hartford city, CT
- Manchester town, CT
- Marlborough town, CT
- New Britain city, CT
- Newington town, CT
- Plainville town, CT
- Rocky Hill town, CT
- Simsbury town, CT
- Southington town, CT
- South Windsor town, CT
- Suffield town, CT
- West Hartford town, CT
- Wethersfield town, CT
- Windsor town, CT
- Windsor Locks town, CT

Litchfield County, CT (part)

- Barkhamsted town, CT
- Harwinton town, CT
- New Hartford town, CT
- Plymouth town, CT
- Winchester town, CT

Middlesex County, CT (part)

- Cromwell town, CT
- Durham town, CT
- East Haddam town, CT
- East Hampton town, CT
- Haddam town, CT
- Middlefield town, CT
- Middletown city, CT
- Portland town, CT

New London County, CT (part)

- Colchester town, CT
- Lebanon town, CT

Tolland County, CT (part)

- Andover town, CT
- Bolton town, CT
- Columbia town, CT
- Coventry town, CT
- Ellington town, CT
- Hebron town, CT
- Mansfield town, CT
- Somers town, CT
- Stafford town, CT
- Tolland town, CT
- Vernon town, CT
- Willington town, CT

Windham County, CT (part)

- Ashford town, CT
- Chaplin town, CT
- Windham town, CT

**New Haven-Meriden, CT PMSA—see New York-Northern New Jersey-Long Island, NY-NJ-CT-PA CMSA**

**New London-Norwich, CT-RI MSA**

Middlesex County, CT (part)  
 Fenwick borough, CT  
 Old Saybrook town, CT

New London County, CT (part)  
 Bozrah town, CT  
 East Lyme town, CT  
 Franklin town, CT  
 Griswold town balance, CT  
 Groton city, CT  
 Groton town balance, CT  
 Groton Long Point borough, CT  
 Jewett City borough, CT  
 Ledyard town, CT  
 Lisbon town, CT  
 Montville town, CT  
 New London city, CT  
 North Stonington town, CT  
 Norwich city, CT  
 Old Lyme town, CT  
 Preston town, CT  
 Salem town, CT  
 Sprague town, CT  
 Stonington borough, CT  
 Stonington town, CT  
 Waterford town, CT

Windham County, CT (part)  
 Canterbury town, CT  
 Plainfield town, CT

Washington County, RI (part)  
 Hopkinton town, RI  
 Westerly town, RI

**New York-Northern New Jersey-Long Island, NY-NJ-CT-PA CMSA**

Bergen-Passaic, NJ PMSA  
 Bergen County, NJ  
 Passaic County, NJ

Bridgeport, CT PMSA  
 Fairfield County, CT (part)  
 Bridgeport city, CT  
 Easton town, CT  
 Fairfield town, CT  
 Monroe town, CT  
 Shelton city, CT  
 Stratford town, CT  
 Trumbull town, CT

New Haven County, CT (part)  
 Ansonia city, CT  
 Beacon Falls town, CT  
 Derby city, CT  
 Milford city (balance), CT  
 Oxford town, CT  
 Seymour town, CT  
 Woodmont borough, CT

**New York-Northern New Jersey-Long Island, NY-NJ-CT-PA CMSA—Con.**

Danbury, CT PMSA  
 Fairfield County, CT (part)  
 Bethel town, CT  
 Brookfield town, CT  
 Danbury city, CT  
 New Fairfield town, CT  
 Newtown borough, CT  
 Newtown town, CT  
 Redding town, CT  
 Ridgefield town, CT  
 Sherman town, CT

Litchfield County, CT (part)  
 Bridgewater town, CT  
 New Milford town, CT  
 Roxbury town, CT  
 Washington town, CT

Dutchess County, NY PMSA  
 Dutchess County, NY

Jersey City, NJ PMSA  
 Hudson County, NJ

Middlesex-Somerset-Hunterdon, NJ PMSA  
 Hunterdon County, NJ  
 Middlesex County, NJ  
 Somerset County, NJ

Monmouth-Ocean, NJ PMSA  
 Monmouth County, NJ  
 Ocean County, NJ

Nassau-Suffolk, NY PMSA  
 Nassau County, NY  
 Suffolk County, NY

New Haven-Meriden, CT PMSA  
 Middlesex County, CT (part)  
 Clinton town, CT  
 Killingworth town, CT

New Haven County, CT (part)  
 Bethany town, CT  
 Branford town, CT  
 Cheshire town, CT  
 East Haven town, CT  
 Guilford town, CT  
 Hamden town, CT  
 Madison town, CT  
 Meriden city, CT  
 New Haven city, CT  
 North Branford town, CT  
 North Haven town, CT  
 Orange town, CT  
 Wallingford town, CT  
 West Haven city, CT  
 Woodbridge town, CT

New York, NY PMSA  
 Bronx County, NY  
 Kings County, NY  
 New York County, NY  
 Putnam County, NY

**New York-Northern New Jersey-Long Island, NY-NJ-CT-PA CMSA—Con.**

New York, NY PMSA—Con.

Queens County, NY

Richmond County, NY

Rockland County, NY

Westchester County, NY

Newark, NJ PMSA

Essex County, NJ

Morris County, NJ

Sussex County, NJ

Union County, NJ

Warren County, NJ

Newburgh, NY-PA PMSA

Orange County, NY

Pike County, PA

Stamford-Norwalk, CT PMSA

Fairfield County, CT (part)

Darien town, CT

Greenwich town, CT

New Canaan town, CT

Norwalk city, CT

Stamford city, CT

Weston town, CT

Westport town, CT

Wilton town, CT

**New York-Northern New Jersey-Long Island, NY-NJ-CT-PA CMSA—Con.**

Trenton, NJ PMSA

Mercer County, NJ

Waterbury, CT PMSA

Litchfield County, CT (part)

Bethlehem town, CT

Thomaston town, CT

Watertown town, CT

Woodbury town, CT

New Haven County, CT (part)

Middlebury town, CT

Naugatuck borough, CT

Prospect town, CT

Southbury town, CT

Waterbury city, CT

Wolcott town, CT

**Stamford-Norwalk, CT PMSA—see New York-Northern New Jersey-Long Island, NY-NJ-CT-PA CMSA**

**Waterbury, CT PMSA—see New York-Northern New Jersey-Long Island, NY-NJ-CT-PA CMSA**

**Worcester, MA-CT PMSA—see Boston-Worcester-Lawrence, MA-NH-ME-CT CMSA**

# Appendix E.

## Percent of Receipts/Revenue Based on Administrative Records and Estimation for the State: 1992

**Table E-1. Firms Subject to Federal Income Tax**

[Includes only establishments with payroll. For meaning of abbreviations and symbols, and for more information on reliability of data, see introductory text. For explanation of terms and comparability of 1987 and 1992 censuses, see appendix A]

SIC code	Kind of business or operation	Percent of receipts —		SIC code	Kind of business or operation	Percent of receipts —	
		From administrative records <sup>1</sup>	Estimated <sup>2</sup>			From administrative records <sup>1</sup>	Estimated <sup>2</sup>
	<b>Total</b> .....	<b>18.1</b>	<b>8.6</b>	<b>73</b>	<b>Business services—Con.</b>		
<b>70 ex. 704</b>	<b>Hotels, rooming houses, camps, and other lodging places (except membership lodging)</b> .....	<b>7.7</b>	<b>13.0</b>				
	Hotels and motels .....	7.0	12.9	736	Personnel supply services .....	8.0	5.9
	Hotels .....	3.0	15.5	7361	Employment agencies .....	39.0	14.0
7011	Hotels, 25 guestrooms or more .....	2.5	15.8	7363	Help supply services .....	2.0	4.3
7011 pt.	Hotels, less than 25 guestrooms .....	26.9	1.6	7363 pt.	Temporary help supply .....	3.6	7.9
7011 pt.	Motels, motor hotels, and tourist courts .....	17.2	6.1	7363 pt.	Help supply, except temporary .....	.4	.5
7011 pt.	Motels, tourist courts .....	18.1	8.3	737	Computer programming, data processing, and other computer related services .....	5.9	6.4
7011 pt.	Motor hotels .....	15.2	1.6	7371, 2, 3	Computer programming, prepackaged software, and integrated systems .....	6.6	7.9
702, 3	Other lodging places .....	25.9	16.3	7371	Computer programming services .....	8.7	8.8
702	Rooming and boarding houses .....	24.9	18.5	7372	Prepackaged software .....	5.2	10.3
703	Camps and recreational vehicle parks .....	26.1	15.9	7373	Computer integrated systems .....	4.9	2.0
				7374, 5, 6	Data processing services .....	3.9	3.3
<b>72</b>	<b>Personal services</b> .....	<b>28.2</b>	<b>10.5</b>	7374, 5	Computer processing, information retrieval .....	3.9	3.2
	Laundry, cleaning, and garment services .....	19.3	12.1	7376	Computer facilities management services .....	.6	17.7
721	Power laundries, family and commercial* .....	12.9	5.4	7377, 8, 9	Computer rental and leasing, maintenance, and related services, n.e.c. ....	6.3	6.0
7211	Linen supply* .....	4.6	—	7377	Computer rental and leasing .....	.9	7.5
7213	Coin-operated laundries and drycleaning .....	18.5	6.1	7378	Computer maintenance and repair .....	2.2	7.2
7215	Drycleaning plants, except rug cleaning* .....	29.2	8.0	7379	Computer related services, n.e.c. ....	15.7	3.4
7216	Carpet and upholstery cleaning .....	32.5	33.4				
7217	Industrial launderers* .....	5.4	38.4	738	Miscellaneous business services .....	10.4	8.9
7218	Other laundry, cleaning, and garment services* ..	23.6	6.6	7381, 2	Detective agencies and protective services .....	10.4	16.2
7212, 9	Garment pressing, and agents for laundries and drycleaners .....	25.5	11.9	7381	Detective, guard, and armored car services .....	7.3	10.0
7212	Laundry and garment services, n.e.c.* .....	21.8	1.8	7382	Security systems services .....	15.1	25.5
7219				7383	News syndicates .....	6.3	36.9
				7384	Photofinishing laboratories* .....	5.0	11.9
722	Photographic studios, portrait .....	12.0	24.6	7389	Business services, n.e.c. ....	10.9	6.8
				7389 pt.	Sign painting shops .....	26.6	8.9
723, 4	Beauty and barber shops .....	38.1	7.3	7389 pt.	Interior designing .....	24.8	4.2
723	Beauty shops .....	37.1	7.6	7389 pt.	Telephone answering services .....	26.8	13.5
724	Barber shops .....	59.3	1.0	7389 pt.	Other business services .....	9.9	6.8
725	Shoe repair shops and shoeshine parlors .....	51.0	9.3	<b>75</b>	<b>Automotive repair, services, and parking</b> .....	<b>20.2</b>	<b>5.6</b>
726	Funeral service and crematories .....	26.3	6.4				
				751	Automotive rental and leasing, without drivers .....	1.4	1.6
729	Miscellaneous personal services .....	37.5	15.9	7513	Truck rental and leasing, without drivers .....	(D)	(D)
7291	Tax return preparation services .....	34.7	2.2	7514, 5	Passenger car rental and leasing .....	2.3	1.5
7299	Miscellaneous personal services, n.e.c. ....	38.2	19.5	7514	Passenger car rental .....	2.2	1.5
				7515	Passenger car leasing .....	2.8	1.5
<b>73</b>	<b>Business services</b> .....	<b>10.5</b>	<b>8.4</b>	7519	Utility trailer and recreational vehicle rental .....	(D)	(D)
	Advertising .....	15.0	8.0				
731	Advertising agencies .....	17.5	7.5	752	Automobile parking .....	6.0	20.2
7311	Outdoor advertising services .....	14.5	8.4				
7312	Radio, television, publishers' advertising representatives .....	5.6	32.0	753	Automotive repair shops .....	28.8	5.5
7313	Advertising, n.e.c. ....	10.2	2.4	7532	Top, body, and upholstery repair shops and paint shops .....	31.9	5.1
				7532 pt.	Top and body repair shops .....	31.9	5.2
732	Consumer credit reporting agencies, mercantile reporting agencies, and adjustment and collection agencies .....	10.8	2.8	7532 pt.	Paint shops .....	31.3	1.6
7322	Adjustment and collection services .....	15.0	4.1	7538	General automotive repair shops .....	29.9	5.4
7323	Credit reporting services .....	4.1	.9	7538 pt.	General automotive repair shops, except diesel .....	30.3	5.4
				7538 pt.	Diesel repair shops .....	25.7	5.4
733	Mailing, reproduction, commercial art and photography, and stenographic services .....	15.5	3.0	7533, 4, 6, 7, 9	Other automotive repair shops .....	21.9	6.4
7331	Direct mail advertising services .....	11.8	1.9	7533	Automotive exhaust system repair shops .....	27.2	4.1
7334	Photocopying and duplicating services .....	19.5	7.0	7534	Tire retreading and repair shops .....	8.9	—
7335, 6	Commercial photography, art, and graphics .....	22.3	4.2	7536	Automotive glass replacement shops .....	12.7	20.5
7335	Commercial photography .....	19.7	3.2	7537	Automotive transmission repair shops .....	23.8	.7
7336	Commercial art and graphic design .....	22.5	4.4	7539	Automotive repair shops, n.e.c. ....	29.2	4.0
7338	Secretarial and court reporting services .....	20.1	10.3	7539 pt.	Radiator repair .....	43.8	1.8
				7539 pt.	Brake, front end, and wheel alignment .....	21.1	3.0
734	Services to dwellings and other buildings .....	31.3	21.7	7539 pt.	Automotive electrical and fuel system services .....	41.4	7.4
7342	Disinfecting and pest control services .....	21.1	3.8	7539 pt.	Other automotive repair shops, n.e.c. ....	9.5	22.1
7349	Building cleaning and maintenance services, n.e.c. ....	32.4	23.6				
				754	Automotive services, except repair .....	22.1	6.7
735	Miscellaneous equipment rental and leasing .....	7.7	25.0	7542	Carwashes .....	33.9	8.0
7352	Medical equipment rental and leasing .....	5.1	5.6	7549	Automotive services, except repair and carwashes .....	14.3	5.8
7353	Heavy construction equipment rental and leasing ..	9.1	13.6				
7359	Equipment rental and leasing, n.e.c. ....	8.0	31.7				

See footnotes at end of table.

**Table E-1. Firms Subject to Federal Income Tax – Con.**

[Includes only establishments with payroll. For meaning of abbreviations and symbols, and for more information on reliability of data, see introductory text. For explanation of terms and comparability of 1987 and 1992 censuses, see appendix A]

SIC code	Kind of business or operation	Percent of receipts –		SIC code	Kind of business or operation	Percent of receipts –	
		From administrative records <sup>1</sup>	Estimated <sup>2</sup>			From administrative records <sup>1</sup>	Estimated <sup>2</sup>
<b>76</b>	<b>Miscellaneous repair services</b> -----	<b>29.6</b>	<b>3.8</b>	<b>80</b>	<b>Health services</b> -----	<b>22.4</b>	<b>8.7</b>
762	Electrical repair shops -----	30.3	4.5	801	Offices and clinics of doctors of medicine -----	29.6	6.0
7622	Radio and television repair shops -----	38.3	4.8	8011 pt.	Offices of doctors of medicine -----	30.5	5.9
7623, 9	Other electrical and electronic repair shops -----	28.5	4.4	8011 pt.	General medical clinics -----	.7	10.4
7623	Refrigeration and air-conditioning service and repair shops -----	31.4	1.7	802	Offices and clinics of dentists -----	32.4	4.4
7629	Electrical and electronic repair shops, n.e.c. ---	27.4	5.4	803	Offices and clinics of doctors of osteopathy -----	(D)	(D)
763	Watch, clock, and jewelry repair -----	55.9	7.2	804	Offices and clinics of other health practitioners ----	29.1	7.6
764	Reupholstery and furniture repair -----	44.8	5.0	8041	Offices and clinics of chiropractors -----	38.3	3.9
				8042	Offices and clinics of optometrists -----	30.6	12.2
769	Miscellaneous repair and related services -----	28.0	3.3	8043	Offices and clinics of podiatrists -----	28.1	3.2
7692	Welding repair -----	43.7	3.2	8049	Offices and clinics of health practitioners, n.e.c. --	20.0	9.8
7694	Armature rewinding shops -----	26.1	—	805	Nursing and personal care facilities -----	2.9	13.0
7699	Repair shops and related services, n.e.c. -----	26.1	3.7	8051	Skilled nursing care facilities -----	1.7	13.1
				8052	Intermediate care facilities -----	9.7	8.1
				8059	Nursing and personal care facilities, n.e.c. -----	23.7	21.7
				806	Hospitals -----	(D)	(D)
<b>78, 79, 84</b>	<b>Amusement and recreation services, including motion pictures and museums</b> -----	<b>12.2</b>	<b>5.9</b>	8062	General medical and surgical hospitals -----	—	—
				8063, 9	Specialty hospitals -----	(D)	(D)
781, 2	Motion picture production, distribution, and services --	5.0	13.1	807, 8, 9	Other health services -----	15.1	17.2
				807	Medical and dental laboratories -----	13.1	19.5
				8071	Medical laboratories -----	11.9	21.3
783	Motion picture theaters -----	1.0	7.9	8072	Dental laboratories -----	23.4	3.7
7832	Motion picture theaters, except drive-in -----	(D)	(D)	808	Home health care services -----	14.6	18.8
7833	Drive-in motion picture theaters -----	(D)	(D)	809	Miscellaneous health and allied services, n.e.c. ---	20.1	9.9
				8092	Kidney dialysis centers -----	—	—
				8093	Specialty outpatient facilities, n.e.c. -----	31.9	13.0
				8099	Health and allied services, n.e.c. -----	12.7	9.2
				<b>81</b>	<b>Legal services</b> -----	<b>33.5</b>	<b>6.3</b>
784	Video tape rental -----	17.8	5.3	<b>823, 4, 9</b>	<b>Selected educational services</b> -----	<b>13.4</b>	<b>8.3</b>
				823	Libraries -----	—	16.6
792	Theatrical producers (except motion picture), bands, orchestras, and entertainers -----	11.7	5.5	824	Vocational schools -----	10.6	11.5
7922	Theatrical producers (except motion picture) and miscellaneous theatrical services -----	8.8	3.7	829	Schools and educational services, n.e.c. -----	15.4	6.1
7929	Bands, orchestras, actors, and other entertainers and entertainment groups -----	13.8	6.9	<b>83</b>	<b>Social services</b> -----	<b>25.1</b>	<b>18.9</b>
				835	Child day care services -----	26.5	9.4
793	Bowling centers -----	9.4	11.8	832, 3, 6, 9	Other social services -----	23.9	26.9
				<b>87 ex. 8733</b>	<b>Engineering, accounting, research, management, and related services (except noncommercial research organizations)</b> -----	<b>15.6</b>	<b>10.0</b>
79 ex. 792, 3; 84	Commercial sports and other amusement and recreation services, including museums -----	13.9	4.5	871	Engineering, architectural, and surveying services --	12.9	6.4
794	Commercial sports -----	1.0	1.0	8711	Engineering services -----	11.4	7.1
7941	Professional sports clubs, managers, promoters -----	.9	.9	8712	Architectural services -----	19.4	2.8
7948	Racing, including track operation -----	2.1	1.4	8713	Surveying services -----	25.0	6.6
79 ex. 792, 3, 4; 84	Other amusement and recreation services, including museums -----	17.5	5.6	872	Accounting, auditing, and bookkeeping services ----	18.3	8.3
791	Dance studios, schools, and halls -----	(D)	(D)	873 ex. 8733	Research, development, and testing services (except noncommercial research organizations) ---	4.5	17.3
7991	Physical fitness facilities -----	21.6	6.7	8731	Commercial physical and biological research -----	3.5	23.9
7992	Public golf courses -----	26.3	3.5	8732	Commercial economic, sociological, and educational research -----	6.0	14.6
7993	Coin-operated amusement devices -----	11.7	4.5	8734	Testing laboratories -----	.6	16.6
7996	Amusement parks -----	(D)	(D)	874	Management and public relations services -----	20.9	12.2
7997	Membership sports and recreation clubs -----	43.6	9.2	8741	Management services -----	18.8	15.9
7999, 84	Amusement and recreation services, including museums, n.e.c. -----	11.3	4.6	8742	Management consulting services -----	17.3	10.6
7999 pt.	Concession operators of amusement devices and rides -----	11.2	6.5	8743	Public relations services -----	(D)	(D)
7999 pt., 84	Carnivals, circuses, and fairs -----	—	—	8744	Facilities support management services -----	(D)	(D)
	Other recreation and amusements, including museums -----	11.5	4.6	8748	Business consulting services, n.e.c. -----	21.8	20.5
				<b>89</b>	<b>Services, n.e.c.</b> -----	<b>23.9</b>	<b>18.9</b>

<sup>1</sup>Includes receipts information obtained from administrative records of other Federal agencies.

<sup>2</sup>Includes receipts information which was imputed based on historic company ratios or administrative records or on industry averages.

## Table E-2. Firms Exempt From Federal Income Tax

[Includes only establishments with payroll. For meaning of abbreviations and symbols, and for more information on reliability of data, see introductory text. For explanation of terms and comparability of 1987 and 1992 censuses, see appendix A]

SIC code	Kind of business or operation	Percent of revenue —		SIC code	Kind of business or operation	Percent of revenue —	
		From administrative records <sup>1</sup>	Estimated <sup>2</sup>			From administrative records <sup>1</sup>	Estimated <sup>2</sup>
	<b>Total</b> .....	<b>5.7</b>	<b>4.4</b>	<b>823, 4, 9</b>	<b>Selected educational services</b> .....	<b>23.3</b>	<b>12.6</b>
7032, 704	Camps and membership lodging .....	5.1	5.4	83	<b>Social services</b> .....	<b>15.4</b>	<b>11.6</b>
792, 7991 pt., 7997, 7999 pt., 84	<b>Selected amusement, recreation, and related services</b> .....	<b>14.1</b>	<b>5.7</b>	835	Child day care services .....	18.2	26.2
8011 pt.; 8021 pt.; 805, 6, 8, 9	<b>Selected health services</b> .....	<b>1.4</b>	<b>1.2</b>	832, 3, 6, 9	Other social services .....	15.2	10.6
8011 pt., 8021 pt., 805	Clinics of doctors of medicine and dentists .....	3.4	12.9	832	Individual and family social services .....	15.8	10.8
806	Hospitals .....	.9	.1	833	Job training and vocational rehabilitation services .....	12.8	15.8
8062	General medical and surgical hospitals .....	—	—	836	Residential care .....	12.2	13.1
8063, 9	Specialty hospitals .....	8.3	.7	839	Social services, n.e.c. ....	17.2	7.5
808, 9	Other health services .....	8.6	6.4	<b>861, 2, 4, 9</b>	<b>Selected membership organizations</b> .....	<b>19.8</b>	<b>14.6</b>
8111 pt.	<b>Legal aid societies and similar legal services</b> .....	<b>1.8</b>	<b>2.8</b>	861	Business associations .....	20.1	9.7
				864	Civic, social, and fraternal associations .....	17.3	18.1
				862, 9	Other membership organizations .....	25.3	10.8
				<b>873, 4 ex.</b>	<b>Research, testing, and consulting services, except facilities support management services</b> .....	<b>11.2</b>	<b>39.1</b>
				<b>8744</b>			
				873	Research, development, and testing services .....	10.2	36.6
				874 ex.	Management and public relations services, except facilities support management services .....	13.7	45.2
				8744			

<sup>1</sup>Includes revenue information obtained from administrative records of other Federal agencies.

<sup>2</sup>Includes revenue information which was imputed based on historic company ratios or administrative records or on industry averages.

## Appendix F. Geographic Notes

---

### CONNECTICUT

**Colchester** special economic urban area includes Colchester borough, which disincorporated in July 1990.

**Danielson.** See "Killingly town balance."

**Groton.** See "Groton town balance."

**Groton town balance.** The term "balance" after the town refers to the residual portion of a town which contains an incorporated place recognized for the 1992 Economic Census. Groton town balance contains all of Groton town except the incorporated place of Groton.

**Killingly town balance.** The term "balance" after the town refers to the residual portion of a town which contains an incorporated place recognized for the 1992 Economic Census. Killingly town balance contains all of Killingly town except the incorporated place of Danielson.

**Milford city (balance).** See "Milford consolidated city."

**Milford consolidated city** is coextensive with Milford town. It includes the borough of Woodmont, which is not populous enough for separate tabulation. Therefore, "Milford city (balance)," which is a place equivalent, refers to the whole consolidated city.

**Stafford** special economic urban area includes Stafford Springs, which disincorporated in November 1991.

# Appendix G.

## Establishments in Business Any Time During Year and Establishments in Business at End of Year for the State: 1992 and 1987

**Table G-1. Firms Subject to Federal Income Tax**

[Includes only establishments with payroll. For meaning of abbreviations and symbols, see introductory text. For explanation of terms and comparability of 1987 and 1992 censuses, see appendix A]

SIC code	Kind of business or operation	Establishments in business —			
		Any time during year		At end of year	
		1992	1987	1992	1987
	<b>Total</b> .....	<b>27 447</b>	<b>25 756</b>	<b>25 655</b>	<b>24 253</b>
<b>70 ex. 704</b>	<b>Hotels, rooming houses, camps, and other lodging places (except membership lodging)</b> .....	<b>348</b>	<b>372</b>	<b>324</b>	<b>348</b>
	Hotels and motels .....	289	301	271	278
7011	Hotels .....	109	137	99	130
7011 pt.	Hotels, 25 guestrooms or more .....	93	118	84	115
7011 pt.	Hotels, less than 25 guestrooms .....	16	19	15	15
7011 pt.	Motels, motor hotels, and tourist courts .....	180	164	172	148
7011 pt.	Motels, tourist courts .....	137	125	131	112
7011 pt.	Motor hotels .....	43	39	41	36
702, 3	Other lodging places .....	59	71	53	70
702	Rooming and boarding houses .....	16	27	13	27
703	Camps and recreational vehicle parks .....	43	44	40	43
<b>72</b>	<b>Personal services</b> .....	<b>3 351</b>	<b>3 232</b>	<b>3 123</b>	<b>3 040</b>
721	Laundry, cleaning, and garment services .....	765	741	726	691
7211	Power laundries, family and commercial* .....	28	25	25	22
7213	Linen supply* .....	24	16	23	15
7215	Coin-operated laundries and drycleaning .....	179	172	170	161
7216	Drycleaning plants, except rug cleaning* .....	340	345	323	329
7217	Carpet and upholstery cleaning .....	76	66	72	58
7218	Industrial launderers* .....	14	17	14	17
7212, 9	Other laundry, cleaning, and garment services* .....	104	100	99	89
722	Photographic studios, portrait .....	110	115	102	110
723, 4	Beauty and barber shops .....	1 935	1 865	1 793	1 756
723	Beauty shops .....	1 793	1 684	1 662	1 588
724	Barber shops .....	142	181	131	168
725	Shoe repair shops and shoeshine parlors .....	28	25	26	25
726	Funeral service and crematories .....	233	231	224	226
729	Miscellaneous personal services .....	280	255	252	232
7291	Tax return preparation services .....	80	66	75	59
7299	Miscellaneous personal services, n.e.c. .....	200	189	177	173
<b>73</b>	<b>Business services</b> .....	<b>5 033</b>	<b>4 601</b>	<b>4 634</b>	<b>4 314</b>
731	Advertising .....	338	359	307	340
7311	Advertising agencies .....	265	282	240	266
7312	Outdoor advertising services .....	15	17	14	17
7313	Radio, television, publishers' advertising representatives .....	24	20	21	18
7319	Advertising, n.e.c. .....	34	40	32	39
732	Consumer credit reporting agencies, mercantile reporting agencies, and adjustment and collection agencies .....	80	91	78	87
7322	Adjustment and collection services .....	61	65	59	63
7323	Credit reporting services .....	19	26	19	24
733	Mailing, reproduction, commercial art and photography, and stenographic services .....	626	598	581	563
7331	Direct mail advertising services .....	108	86	101	78
7334	Photocopying and duplicating services .....	72	74	68	69
7335, 6	Commercial photography, art, and graphics .....	362	364	335	352
7335	Commercial photography .....	59	72	53	68
7336	Commercial art and graphic design .....	303	292	282	284
7338	Secretarial and court reporting services .....	84	74	77	64
734	Services to dwellings and other buildings .....	876	772	794	710
7342	Disinfecting and pest control services .....	100	75	95	69
7349	Building cleaning and maintenance services, n.e.c. .....	776	697	699	641
735	Miscellaneous equipment rental and leasing .....	276	273	266	251
7352	Medical equipment rental and leasing .....	32	21	31	19
7353	Heavy construction equipment rental and leasing .....	32	42	30	37
7359	Equipment rental and leasing, n.e.c. .....	212	210	205	195
736	Personnel supply services .....	552	599	501	569
7361	Employment agencies .....	303	361	270	341
7363	Help supply services .....	249	238	231	228

See footnotes at end of table.

**Table G-1. Firms Subject to Federal Income Tax – Con.**

[Includes only establishments with payroll. For meaning of abbreviations and symbols, see introductory text. For explanation of terms and comparability of 1987 and 1992 censuses, see appendix A]

SIC code	Kind of business or operation	Establishments in business –			
		Any time during year		At end of year	
		1992	1987	1992	1987
<b>73</b>	<b>Business services – Con.</b>				
737	Computer programming, data processing, and other computer related services -----	1 121	860	1 045	812
7371, 2, 3	Computer programming, prepackaged software, and integrated systems -----	698	457	659	431
7371	Computer programming services -----	471	306	445	287
7372	Prepackaged software -----	138	81	131	77
7373	Computer integrated systems -----	89	70	83	67
7374, 5, 6	Data processing services -----	143	150	137	142
7374, 5	Computer processing, information retrieval -----	136	138	131	131
7376	Computer facilities management services -----	7	12	6	11
7377, 8, 9	Computer rental and leasing, maintenance, and related services, n.e.c. -----	280	253	249	239
7377	Computer rental and leasing -----	29	43	27	38
7378	Computer maintenance and repair -----	82	69	74	64
7379	Computer related services, n.e.c. -----	169	141	148	137
738	Miscellaneous business services -----	1 164	1 049	1 062	982
7381, 2	Detective agencies and protective services -----	183	185	170	174
7381	Detective, guard, and armored car services -----	125	130	116	121
7382	Security systems services -----	58	55	54	53
7383	News syndicates -----	8	8	6	8
7384	Photofinishing laboratories* -----	136	92	127	90
7389	Business services, n.e.c. -----	837	764	759	710
7389 pt.	Sign painting shops -----	32	33	30	32
7389 pt.	Interior designing -----	93	79	86	72
7389 pt.	Telephone answering services -----	71	85	66	76
7389 pt.	Other business services -----	641	567	577	530
<b>75</b>	<b>Automotive repair, services, and parking -----</b>	<b>2 218</b>	<b>2 074</b>	<b>2 064</b>	<b>1 951</b>
751	Automotive rental and leasing, without drivers -----	156	156	145	148
7513	Truck rental and leasing, without drivers -----	43	52	43	49
7514, 5	Passenger car rental and leasing -----	110	102	99	97
7519	Utility trailer and recreational vehicle rental -----	3	2	3	2
752	Automobile parking -----	114	102	99	90
753	Automotive repair shops -----	1 682	1 595	1 575	1 509
7532	Top, body, and upholstery repair shops and paint shops -----	503	517	471	492
7532 pt.	Top and body repair shops -----	481	494	451	472
7532 pt.	Paint shops -----	22	23	20	20
7538	General automotive repair shops -----	844	716	790	672
7538 pt.	General automotive repair shops, except diesel -----	784	680	735	637
7538 pt.	Diesel repair shops -----	60	36	55	35
7533, 4, 6, 7, 9	Other automotive repair shops -----	335	362	314	345
7533	Automotive exhaust system repair shops -----	82	77	78	76
7534	Tire retreading and repair shops -----	13	20	13	18
7536	Automotive glass replacement shops -----	68	47	65	44
7537	Automotive transmission repair shops -----	86	102	79	97
7539	Automotive repair shops, n.e.c. -----	86	116	79	110
7539 pt.	Radiator repair -----	28	41	26	38
7539 pt.	Brake, front end, and wheel alignment -----	34	38	31	36
7539 pt.	Automotive electrical and fuel system services -----	19	27	19	26
7539 pt.	Other automotive repair shops, n.e.c. -----	5	10	3	10
754	Automotive services, except repair -----	266	221	245	204
7542	Carwashes -----	141	144	126	130
7549	Automotive services, except repair and carwashes -----	125	77	119	74
<b>76</b>	<b>Miscellaneous repair services -----</b>	<b>919</b>	<b>921</b>	<b>866</b>	<b>858</b>
762	Electrical repair shops -----	277	252	263	236
7622	Radio and television repair shops -----	71	81	66	71
7623, 9	Other electrical and electronic repair shops -----	206	171	197	165
7623	Refrigeration and air-conditioning service and repair shops -----	44	49	41	47
7629	Electrical and electronic repair shops, n.e.c. -----	162	122	156	118
763	Watch, clock, and jewelry repair -----	17	21	15	20
764	Reupholstery and furniture repair -----	92	117	90	111
769	Miscellaneous repair and related services -----	533	531	498	491
7692	Welding repair -----	79	103	69	90
7694	Armature rewinding shops -----	26	29	23	28
7699	Repair shops and related services, n.e.c. -----	428	399	406	373
<b>78, 79, 84</b>	<b>Amusement and recreation services, including motion pictures and museums -----</b>	<b>1 526</b>	<b>1 368</b>	<b>1 394</b>	<b>1 255</b>
781, 2	Motion picture production, distribution, and services -----	155	109	144	96
783	Motion picture theaters -----	67	91	64	87
7832	Motion picture theaters, except drive-in -----	65	82	62	79
7833	Drive-in motion picture theaters -----	2	9	2	8
784	Video tape rental -----	330	267	290	248
792	Theatrical producers (except motion picture), bands, orchestras, and entertainers -----	128	98	118	89
7922	Theatrical producers (except motion picture) and miscellaneous theatrical services -----	53	53	48	48
7929	Bands, orchestras, actors, and other entertainers and entertainment groups -----	75	45	70	41
793	Bowling centers -----	59	73	56	64

See footnotes at end of table.

**G-2 APPENDIX G**

**SERVICE INDUSTRIES—GEOGRAPHIC AREA SERIES**

**Table G-1. Firms Subject to Federal Income Tax – Con.**

[Includes only establishments with payroll. For meaning of abbreviations and symbols, see introductory text. For explanation of terms and comparability of 1987 and 1992 censuses, see appendix A]

SIC code	Kind of business or operation	Establishments in business –			
		Any time during year		At end of year	
		1992	1987	1992	1987
<b>78, 79, 84</b>	<b>Amusement and recreation services, including motion pictures and museums—Con.</b>				
79 ex. 792, 3, 84	Commercial sports and other amusement and recreation services, including museums .....	787	730	722	671
794	Commercial sports .....	39	31	36	26
7941	Professional sports clubs, managers, promoters .....	25	15	23	15
7948	Racing, including track operation .....	14	16	13	11
79 ex. 792, 3, 4; 84	Other amusement and recreation services, including museums .....	748	699	686	645
791	Dance studios, schools, and halls .....	83	74	78	67
7991	Physical fitness facilities .....	174	177	152	161
7992	Public golf courses .....	40	37	39	36
7993	Coin-operated amusement devices .....	35	35	33	35
7996	Amusement parks .....	2	3	1	3
7997	Membership sports and recreation clubs .....	125	137	121	127
7999, 84	Amusement and recreation services, including museums, n.e.c. ....	289	236	262	216
<b>80</b>	<b>Health services .....</b>	<b>6 596</b>	<b>6 063</b>	<b>6 328</b>	<b>5 815</b>
801	Offices and clinics of doctors of medicine .....	3 039	2 952	2 913	2 844
8011 pt.	Offices of doctors of medicine .....	2 996	2 908	2 874	2 804
8011 pt.	General medical clinics .....	43	44	39	40
802	Offices and clinics of dentists .....	1 740	1 668	1 681	1 611
803	Offices and clinics of doctors of osteopathy .....	14	6	12	6
804	Offices and clinics of other health practitioners .....	1 039	762	999	732
8041	Offices and clinics of chiropractors .....	347	219	336	209
8042	Offices and clinics of optometrists .....	228	206	217	198
8043	Offices and clinics of podiatrists .....	152	136	144	134
8049	Offices and clinics of health practitioners, n.e.c. ....	312	201	302	191
805	Nursing and personal care facilities .....	247	230	233	212
8051	Skilled nursing care facilities .....	191	182	179	172
8052	Intermediate care facilities .....	39	35	39	29
8059	Nursing and personal care facilities, n.e.c. ....	17	13	15	11
806	Hospitals .....	3	2	3	2
807, 8, 9	Other health services .....	514	443	487	408
807	Medical and dental laboratories .....	282	270	270	253
8071	Medical laboratories .....	195	159	187	151
8072	Dental laboratories .....	87	111	83	102
808	Home health care services .....	103	77	97	67
809	Miscellaneous health and allied services, n.e.c. ....	129	96	120	88
8092	Kidney dialysis centers .....	5	2	4	2
8093	Specialty outpatient facilities, n.e.c. ....	85	58	78	55
8099	Health and allied services, n.e.c. ....	39	36	38	31
<b>81</b>	<b>Legal services .....</b>	<b>2 388</b>	<b>2 137</b>	<b>2 247</b>	<b>2 012</b>
<b>823, 4, 9</b>	<b>Selected educational services .....</b>	<b>256</b>	<b>217</b>	<b>238</b>	<b>199</b>
823	Libraries .....	5	3	5	3
824	Vocational schools .....	82	69	76	63
829	Schools and educational services, n.e.c. ....	169	145	157	133
<b>83</b>	<b>Social services .....</b>	<b>769</b>	<b>614</b>	<b>701</b>	<b>573</b>
835	Child day care services .....	537	407	490	376
832, 3, 6, 9	Other social services .....	232	207	211	197
<b>87 ex. 8733</b>	<b>Engineering, accounting, research, management, and related services (except noncommercial research organizations) .....</b>	<b>3 787</b>	<b>3 649</b>	<b>3 513</b>	<b>3 441</b>
871	Engineering, architectural, and surveying services .....	1 082	1 146	1 021	1 096
8711	Engineering services .....	671	660	629	631
8712	Architectural services .....	282	333	270	318
8713	Surveying services .....	129	153	122	147
872	Accounting, auditing, and bookkeeping services .....	1 038	882	968	840
873 ex. 8733	Research, development, and testing services (except noncommercial research organizations) .....	260	260	250	244
8731	Commercial physical and biological research .....	58	63	56	59
8732	Commercial economic, sociological, and educational research .....	140	141	134	131
8734	Testing laboratories .....	62	56	60	54
874	Management and public relations services .....	1 407	1 361	1 274	1 261
8741	Management services .....	281	310	256	290
8742	Management consulting services .....	833	734	753	678
8743	Public relations services .....	82	101	77	95
8744	Facilities support management services .....	1	2	1	2
8748	Business consulting services, n.e.c. ....	210	214	187	196
<b>89</b>	<b>Services, n.e.c. ....</b>	<b>256</b>	<b>508</b>	<b>223</b>	<b>447</b>

## Table G-2. Firms Exempt From Federal Income Tax

[Includes only establishments with payroll. For meaning of abbreviations and symbols, see introductory text. For explanation of terms and comparability of 1987 and 1992 censuses, see appendix A]

SIC code	Kind of business or operation	Establishments in business —			
		Any time during year		At end of year	
		1992	1987	1992	1987
	<b>Total .....</b>	<b>3 413</b>	<b>2 824</b>	<b>3 264</b>	<b>2 740</b>
<b>7032, 704</b>	<b>Camps and membership lodging .....</b>	<b>21</b>	<b>30</b>	<b>19</b>	<b>29</b>
<b>792, 7991 pt., 7997, 7999 pt., 84</b>	<b>Selected amusement, recreation, and related services .....</b>	<b>297</b>	<b>271</b>	<b>292</b>	<b>265</b>
792	Theatrical producers (except motion picture), bands, orchestras, and entertainers .....	57	42	57	40
7991 pt., 7997	Gymnasiums, athletic clubs, and membership sports and recreation clubs .....	161	146	158	144
7999 pt. 84	Fairs .....	4	6	4	6
	Museums, art galleries, and botanical and zoological gardens .....	75	77	73	75
<b>8011 pt.; 8021 pt.; 805, 6, 8, 9</b>	<b>Selected health services .....</b>	<b>345</b>	<b>297</b>	<b>334</b>	<b>287</b>
8011 pt., 8021 pt.	Clinics of doctors of medicine and dentists .....	34	24	33	24
805	Nursing and personal care facilities .....	83	49	82	44
806	Hospitals .....	63	62	61	62
808, 9	Other health services .....	165	162	158	157
808	Home health care services .....	64	65	58	63
809	Miscellaneous health and allied services, n.e.c. ....	101	97	100	94
<b>8111 pt.</b>	<b>Legal aid societies and similar legal services .....</b>	<b>23</b>	<b>22</b>	<b>23</b>	<b>22</b>
<b>823, 4, 9</b>	<b>Selected educational services .....</b>	<b>169</b>	<b>136</b>	<b>163</b>	<b>135</b>
<b>83</b>	<b>Social services .....</b>	<b>1 404</b>	<b>1 017</b>	<b>1 342</b>	<b>989</b>
835	Child day care services .....	293	243	273	237
832, 3, 6, 9	Other social services .....	1 111	774	1 069	752
<b>861, 2, 4, 9</b>	<b>Selected membership organizations .....</b>	<b>1 090</b>	<b>988</b>	<b>1 030</b>	<b>952</b>
861	Business associations .....	149	130	140	128
864	Civic, social, and fraternal associations .....	697	650	659	625
862, 9	Other membership organizations .....	244	208	231	199
<b>873, 4 ex. 8744</b>	<b>Research, testing, and consulting services, except facilities support management services .....</b>	<b>64</b>	<b>63</b>	<b>61</b>	<b>61</b>
873	Research, development, and testing services .....	44	43	42	41
8731	Commercial physical and biological research .....	3	6	2	6
8732	Commercial economic, sociological, and educational research .....	6	2	6	2
8733	Noncommercial research organizations .....	33	33	32	31
8734	Testing laboratories .....	2	2	2	2
874 ex. 8744	Management and public relations services, except facilities support management services .....	20	20	19	20

# Publication Program

## 1992 CENSUS OF SERVICE INDUSTRIES

Publications of the 1992 Census of Service Industries containing data on service industries establishments in the United States are described below. Publication order forms for specific reports may be obtained from any Department of Commerce district office or from Data User Services Division, Customer Services, Bureau of the Census, Washington, DC 20233-8300. The first results were issued in press releases. Final detailed statistics are issued in separate paperbound reports and compact disc-read only memory (CD-ROM).

### Final Reports

#### Geographic area series—52 reports (SC92-A-1 to -52)

A separate paperbound report containing data for establishments with payroll is published for each State, the District of Columbia, and the United States. For establishments of firms subject to Federal income tax, each State report presents general statistics on number of establishments, receipts, payroll, and employment, by varied service classifications, for the State, metropolitan areas (MA's), counties, and places with 350 service establishments or more, by kind of business. Greater kind-of-business detail is shown for larger areas. In addition, for places with 2,500 inhabitants or more and for all counties, statistics are provided on number of establishments and receipts for 10 major kind-of-business groups. For establishments of firms exempt from Federal income tax, each State report presents statistics on number of establishments, revenue, payroll, and employment by varied service classifications, for the State and MA's. Greater kind-of-business detail is shown for larger areas.

The United States Summary report presents data for the United States as a whole for establishments with payroll of firms subject to Federal income tax, as well as those exempt from Federal income tax, for detailed kind-of-business classifications. Statistics on number of establishments and receipts/revenue are also shown for States and MA's by kind of business.

For each State, the District of Columbia, and the United States, 1992 data are provided on receipts/revenue and employees per establishment and on receipts/revenue and payroll per employee. Comparative statistics showing percent changes in receipts/expenses and payroll between 1987 and 1992 also are shown.

#### Nonemployer statistics series—1 report (SC92-N-1)

This report includes data by kind of business for all establishments, establishments with payroll, and establishments without payroll for the United States and States. Also presented are statistics for establishments without payroll including number of establishments and receipts/revenue by varied service classifications for MA's.

Similar data for counties and places with 2,500 inhabitants or more are available on electronic media only.

#### Subject series—5 reports (SC92-S-1 to -5)

The *Establishment and Firm Size* report (SC92-S-1) presents data for establishments with payroll, based on size of establishment, size of company or firm, and legal form of organization. Establishment statistics are presented by receipts/revenue size and by employment size; statistics for firms, by receipts/revenue size (including concentration by largest firms), by employment size, and by number of establishments operated (single units and multiunits). Statistics are presented by kind of business on the number of establishments, receipts/revenue, payroll, and employment for the United States.

The *Capital Expenditures, Depreciable Assets, and Operating Expenses* report (SC92-S-2) presents data for firms with payroll for the United States by major kind of business. Operating expenses include annual payroll, supplemental labor costs, purchased services, etc. Receipts data also are provided.

Three other reports (*Hotels, Motels, and Other Lodging Places* (SC92-S-3), *Sources of Receipts or Revenue* (SC92-S-4), and *Miscellaneous Subjects* (SC92-S-5)) present data for the United States as a whole and, where feasible, for States and MA's.

### Electronic Media

All data included in the printed reports are available on CD-ROM. The CD-ROM's provide the same information found in the final reports as well as additional information not published in the final reports, such as ZIP Code statistics available from series SC92-Z, and nonemployer data for counties and places from series SC92-N. Electronic media products are available for users who wish to summarize, rearrange, or process large amounts of data. These products, with corresponding technical documentation, are sold by Data User Services Division, Customer Services, Bureau of the Census, Washington, DC 20233-8300.

## OTHER ECONOMIC CENSUS REPORTS

Data on retail trade, wholesale trade, financial, insurance, real estate, construction industries, manufactures, mineral industries, transportation, communications, utilities, enterprise statistics, minority-owned business enterprises, and women-owned businesses also are available from the 1992 Economic Census. A separate series of reports covers the census of outlying areas—Puerto Rico, Virgin Islands of the United States, Guam, and the Northern Marianas. Separate announcements describing these reports are available free of charge from Data User Services Division, Customer Services, Bureau of the Census, Washington, DC 20233-8300.