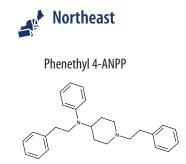




June 2020

Newly Reported Drugs: The following drugs were reported to NFLIS-Drug for the first time between **April 1, 2020, and June 30, 2020, and** were submitted to a NFLIS participating laboratory on or after April 1, 2019.



4-Anilino-1-Boc-piperidine

ADB-BUTINACA

2-Fluoro viminol

MMB-4en-PINACA

epines

10,796

963

832

195

81

65

Snapshot of Drug Reports Received by NFLIS-Drug

The tables on the right present the top five drug reports in each category received by NFLIS-Drug between April 1, 2020, and June 30, 2020, that were submitted to a NFLIS participating laboratory on or after April 1, 2019.

 1 BMDP = 3,4-Methylenedioxy-N-benzylcathinone.

Top 5 Reported Drugs	257,376
Methamphetamine	115,410
Cannabis/THC	54,601
Cocaine	39,891
Heroin	25,263
Fentanyl	22,211

Synthetic Cannabinoids	4,237
Fluoro-MDMB-PICA ²	1,884
Fluoro-MDMB-BINACA ²	633
MDMB-4en-PINACA	445
Fluoro-ADB ²	98
FIIR-AMR	96

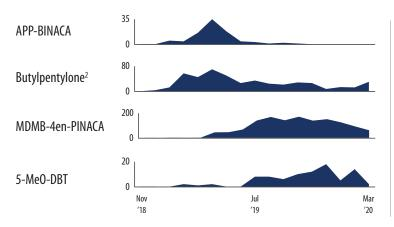
Selected Benzodiaze
Flualprazolam
Etizolam
Clonazolam
Flubromazolam
Adinazolam

Narcotic Analgesics	16,953
Oxycodone	4,820
Buprenorphine	4,780
Hydrocodone	3,085
Tramadol	1,721
Morphine	760

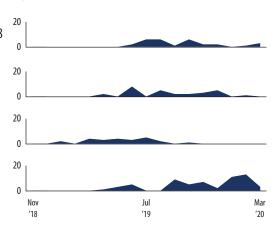
Other Selected Drugs	4,507
MDMA	1,478
Gabapentin	968
Lysergic acid diethylamide (LSD)	957
Psilocin	825
Yulazine	270

Emerging Drug Trends

The charts below depict the number of reports (y axis) for selected emerging drugs that were submitted to a NFLIS participating laboratory from November 2018 through March 2020 and received by NFLIS-Drug by June 30, 2020.







Data Disclaimer: Substances identified by Federal, State, and local laboratories are included in the raw counts of drug reports received by NFLIS-Drug. Raw counts have not undergone any adjustments to account for laboratory nonresponse. Data for this publication were exported from the NFLIS-Drug database in July 2020 and include drug reports received by NFLIS-Drug through the end of June 2020. Because of the time it takes for a laboratory to analyze seized material and transfer the data to the NFLIS database, the data in this publication—unlike those reported in an Annual or Midyear Report—are not comprehensive and do not reflect total counts of drugs analyzed over the period. More information on NFLIS data limitations can be found in the NFLIS Questions and Answers guide: https://www.nflis.deadiversion.usdoj.gov/DesktopModules/Reports/2k17NFLISQA.pdf. NFLIS reports are available at https://www.nflis.deadiversion.usdoj.gov/Reports.aspx. Questions and comments: https://www.nflis.deadiversion.usdoj.gov/Reports.aspx. Questions and comments: DEANFLIS@rti.org



² Includes all positional and nonspecified isomers as reported by participating laboratories.