

National Family Caregiver Support Program: Services Overview

Program Overview

The National Family Caregiver Support Program (NFCSP) was established in 2000 to fund support programs to assist informal caregivers in caring for a recipient in the home.

The NFCSP provides grants to states and territories for five types of services: (i) informational resources to caregivers about available services; (ii) assistance to caregivers in accessing services; (iii) individual counseling, support groups, and caregiver training; (iv) respite care; and (v) supplemental services on a limited basis.

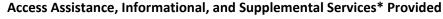
In 2018, ACL completed a two-part process and outcome evaluation of the NFCSP. The evaluation investigated how services were being provided, and the impacts those services had on caregivers' wellbeing and ability to provide care.

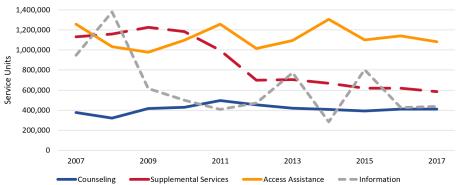
■ Non-relative

Child

Spouse

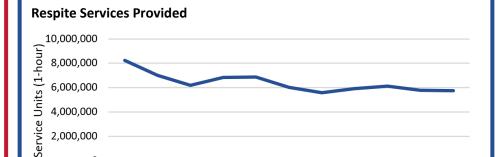
Other relative





Source: SPR data. Data can be found in the Service Units category underneath the Caregivers – Additional Data filter on the Aging Integrated Database (AGID)

*Supplemental service data from two states were removed as outliers – service reports from these years were inconsistent with other annual reports and reflected service provision equaling that of all other states combined.

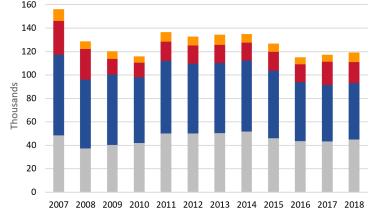


Source: SPR data. Data can be found in the Service Units category underneath the Caregivers – Additional Data filter on the Aging Integrated Database (AGID).

2011

2009

Caregiver Relationship to Individual Served* 160 140 120



0

2007

*This chart does not include data on grandparents taking care of grandchildren. Those data are tracked separately by states.

Source: SPR data. Data can be found in the Caregiver Relationship category underneath the Caregivers – Characteristics by Age filter on the Aging Integrated Database (AGID)

What Caregivers Say about NFCSP Services

2015

2017

"It's so very important that you have help. It really is. I don't think there is a person in this world that could do it alone."

"I think for caregivers, I think they need more of that [support] because they really do feel like they're out there by themselves."

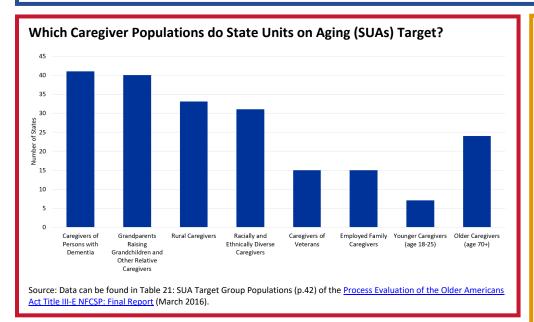
Source: Responses collected from the NFCSP report on bereaved caregivers, From Caregiver to Caregiver: The Wisdom and Insights of Former NFCSP Caregivers (Oct 2018).

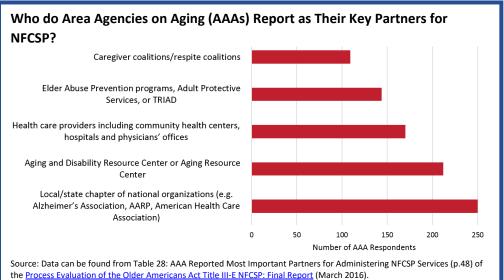
Note: All service provision data figures include the District of Columbia, Puerto Rico, and Guam. Figures do not include data from the U.S. Virgin Islands, American Samoa, or the Northern Marianas, as data were only available for these regions in 2015.

Updated April 2020 1

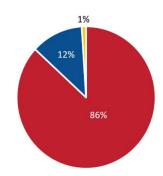


National Family Caregiver Support Program: Services Overview





How Helpful Are Respite Services to Caregivers?



- Very Helpful (86%)
- Somewhat Helpful (12%)
- Somewhat Unhelpful (1%)

The outcomes evaluation indicated that 98% of caregivers found respite services very helpful or somewhat helpful.

Respite care provides opportunities for family caregivers to rest or attend to their own needs by providing trained caregivers to support individuals. Through the NFCSP program, caregivers work with their local AAA to identify respite caregivers.

Source: Data can be found in Section 5.1.10 of the <u>Outcome Evaluation of the NFCSP: Final</u>
<u>Report</u> (December 2018).

What Caregivers Say about NFCSP Services

"It was respite for me to be able to get out and go do what needed to be done and know that he was taken care of."

"I probably would have gone through the State and put [my husband] in a home towards the end. But they helped me so much, I'm so thankful I didn't have to do that."

Source: Responses collected from the NFCSP report on bereaved caregivers, <u>From Caregiver to Caregiver: The Wisdom and Insights of Former NFCSP Caregivers</u> (Oct 2018).

In 2017,



535,012 caregivers received access assistance,



over **19 million** caregivers received information services, and



over 100,000 received counseling.

Source: SPR data. Data can be found in the Clients Served category underneath the Caregivers – Additional Data filter on the Aging Integrated Database (AGID).

Note: All service provision data figures include the District of Columbia, Puerto Rico, and Guam. Figures do not include data from the U.S. Virgin Islands, American Samoa, or the Northern Marianas, as data were only available for these regions in 2015.

Updated April 2020 2