







### Infection: Don't Pass It On (IDPIO)

Infection: Don't Pass It On Campaign

VHA National Center for Health Promotion and Disease Prevention

Veterans Health Administration

### **Campaign Contributing Team**

National Center for Health Promotion and Disease Prevention (lead office)



**Occupational Health Services** 

**Patient Care Services** 

**Women Veterans Health Services** 

**Employee Education System** 

**National Infectious Diseases Service** 

Office of Nursing Services

**VA National Center for Patient Safety** 

**Facility Health Care Professionals** 



We all want to stay healthy. And, we all want our friends and loved ones to be healthy too. Preventing infection is a good start. The first step is knowing how infections are spread. The second is learning how to prevent infection.

The VHA National Center for Health Promotion and Disease Prevention along with the *Infection: Don't Pass It On* Campaign are pleased to provide *Men's Health: A Guide to Preventing Infections*. This guide provides an overview of infections ranging from the common cold to sexually transmitted infections. This information has been customized to address the health concerns and issues specific to men. I hope you will use this guide to learn how to reduce your risk of getting sick, which will also help stop the spread of illness to those around you.

### Each section has information on:

- ▶ How the infection is spread.
- ▶ What the signs of infection are.
- ▶ How the infection is treated.
- ▶ How to avoid infection.
- What you should do if you are infected.
- Links to more online information.

If you have specific concerns or think you have an infection, talk with your health care provider. He or she will be able to advise you on tests and treatments and develop a plan to keep you healthy and free from infection.

Remember that we all play a role in stopping the spread of infection. I hope this guide is a useful resource on infections and how you can take steps to prevent them.



Jane Kim, MD, MPH
Chief Consultant for Preventive Medicine
VA National Center for Health Promotion
and Disease Prevention

# Acknowledgements

This book would not be possible without the commitment and determination of the *Infection: Don't Pass It On* (IDPIO) campaign members. Special acknowledgement goes to Jim Schneider, Mick Gillis, and Jonna Brenton. From concept, they have worked months to collect and assemble the content and organize it into this guide – while maintaining care and services to Veterans.

My sincere thanks goes to other members of IDPIO whose edits have diversified and strengthened the educational value of the guide. Special recognition goes to these and other colleagues within the Veterans Health Administration who made contributions, small and large alike, and supported development of this guide and made it a reality.

- ▶ Lorraine Bem, EdD, MSHA, MSN, FACHE; National Project Manager/ANCC Nurse Planner, Birmingham Employee Education Resource Center
- Jonna Brenton, RN, MN, CNL; Women Veteran Program Manager, VA Montana Health Care System
- Maggie Chartier, PysD, MPH; Deputy Director; HIV, Hepatitis and Related Conditions; Office of Specialty Care Services, VA Central Office
- Marla Clifton, RN, MSN, CIC; Clinical Programs Coordinator, National Infectious Diseases Service, VA Central Office
- Kathleen De Roos, APRN, MSN, CIC; Clinical Programs Coordinator, Healthcare Associated Infections (HAI), National Infectious Diseases Service, VA Central Office
- **Cynthia L Gibert**, MD, MSc, Professor of Medicine, George Washington University Medical Center, Director of Special Projects Medical Service, Washington DC VA Medical Center
- Mary "Micki" Gillis, RN, MSN, CIC; Infection Control Coordinator, Boise VA Medical Center
- **John Goldizen**, MSN, RN, CCRN; VHA-CM, Deputy Associate Director, Nursing and Patient Care Services, Charleston VA Medical Center
- ▶ Pamela Hirsch, NP-C, BS, MEd, MS; Director of Employee Occupational Health, Occupational Health Services; VA Central Office
- **Jane Kim**, MD; Chief Consultant for Preventive Medicine; VHA National Center for Health Promotion and Disease Prevention; VA Central Office
- **Stephen M. Kralovic**, MD, MPH, Hospital Epidemiologist, Cincinnati VA Medical Center and Medical Epidemiologist, National Infectious Diseases Service, VA Central Office
- **Darren R. Linkin**, MD, MSCE; Hospital Epidemiologist, Philadelphia VA Medical Center, Assistant Professor, University of Pennsylvania (lead clinical advisor)
- Vicki Macks, RN, BSN, CIC; MDRO Prevention Coordinator, Memphis VA Medical Center
- **Scott E. Mambourg**, PharmD, BCPS, AAHIVP; Associate Chief, Clinical Pharmacy and Education Programs, Sierra Nevada Health Care System
- **Lorenzo McFarland**, DHA, MPH, MSW, PMP; Senior Program Manager; HIV, Hepatitis and Related Conditions; Office of Specialty Care Services
- Dore Mobley, Communications Specialist, Patient Care Services; VA Central Office
- Kristin L. Nichol, MD, MPH, MBA, Chief of Medicine and Director; Primary and Subspecialty Medicine Service Line, Minneapolis VA Healthcare System

- Jacqueline Parker, RN, MS, MPH; Patient Safety Officer, VISN3-NY/NJ HCS
- **Eli Perencevich**, MD, MS, Director, Center for Comprehensive Access and Delivery Research & Evaluation (CADRE), VA Iowa City Health Care System
- ▶ Kathleen Pittman, RN, MPH; National Program Manager for HPDP Programs; VHA National Center for Health Promotion and Disease Prevention; VA Central Office
- > Sherri Pruett, RN, BSN; Occupational Health Services, Salisbury VA Medical Center
- ▶ **Heather Reisinger**, Ph.D., Associate Director for Research, Center for Comprehensive Access and Delivery Research & Evaluation (CADRE), VA Iowa City Health Care System
- ▶ Amy Sanchez, MD; Preventive Medicine Resident; VHA National Center for Health Promotion and Disease Prevention; VA Central Office
- Alex (Jim) Schneider, PharmD; Pharmacoeconomist, VA Nebraska Western Iowa HCS
- Jay Shiffler, Communication Specialist; VHA National Center for Health Promotion and Disease Prevention; VA Central Office
- ▶ Cynthia Wilson, RN; Cardiac Cath/Electrophysiology Lab Manager, Palo Alto VA Medical Center

Troy Knighton, LPC, EdS, MEd



National Seasonal Flu & IDPIO Program Manager

VHA National Center for Health Promotion & Disease Prevention (NCP)

VA Central Office

810 Vermont Ave, NW | Washington, DC 20240

### Infection: Don't Pass It On

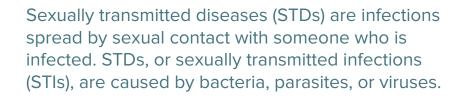
Infection: Don't Pass It On (IDPIO) is an ongoing public health campaign to involve VA staff, Veterans, their families and visitors in preventing the transmission of infection. The campaign develops and <u>distributes education and communication materials for the VA community that promote:</u>

- ▶ Hand hygiene and respiratory etiquette.
- ▶ Annual seasonal influenza vaccination.
- ▶ Correct and appropriate use of personal protective equipment.
- ▶ Pandemic influenza preparedness and response.
- ▶ Basic public health measures to prevent transmission of infection.



Sexually Transmitted Diseases (STDs)	•	3
• Chlamydia		7
• Genital Herpes		11
• Genital Warts		15
• Gonorrhea		19
<ul><li>Human Immunodeficiency Virus (HIV)</li></ul>		. 23
• Human Papillomavirus (HPV)		. 29
• Syphilis		. 33
• Trichomoniasis		37
Hepatitis		. 39
• Hepatitis A		41
• Hepatitis B		. 45
• Hepatitis C		51
Genital Yeast Infections		. 57
Urinary Tract Infections (UTIs)		. 59

Epididymitis
Shingles
Safer Sex
Colds
Influenza (Flu)
Pneumonia
Vaccines
Food and Water Safety
Clean Hands
Contact Lens Safety
Definition of Terms



# Sexually Transmitted Diseases (STDs)

There are about 20 million new STD infections each year in the United States. There are 20 types of infections spread by sexual contact. These often show different signs of infection or no signs at all. You can have an STD and not know it.

### Bacterial STDs can be treated and cured with antibiotics. These include:

- ▶ Chlamydia.
- Gonorrhea.
- Syphilis.

### Viral STDs that can be managed with treatment. These include:

- Hepatitis.
- Herpes.
- HIV.
- PV.

The only way to know if you have an STD is by a medical exam and testing from your health care provider.

### How do you know if you have an STD?

Your health care provider (HCP) can examine and test you for STDs. Some men are at a higher risk for getting STDs. They should have regular exams and testing. Higher risk men include those who:

- ▶ Have had a previous STD.
- ▶ Have new or multiple sexual partners.
- Men who have sex with men (MSM).
- Use condoms only some of the time.
- ▶ Have sex for drugs or money.
- Use needles for illegal drugs.

If you have an STD, tell current and recent sex partners of the infection



### How can men avoid STDs?

- Avoid sexual contact.
  - This includes vaginal, anal, oral sex, or genital touching.
  - This is the only way to be absolutely sure of avoiding STDs.
- ▶ Have safer sex:
  - Reduce the number of sexual partners.
  - Always use condoms and use correctly.
  - Have sex with only one partner who does not have sex with others and does not have an STD.
  - Limit or stop drug and alcohol use before and during sex.



### The Role of Circumcision

#### What Is circumcision?

Male circumcision is the surgical removal of some or the entire foreskin covering the tip of the penis. Germs can grow under the foreskin and create hygiene problems.

### Why do men get circumcised?

- ▶ Parents made the decision when they were an infant.
- ▶ Religious, social, or cultural reasons.
- Medical reasons (to prevent infections or fix tight foreskin).

#### Benefits of circumcision

Research studies have shown that male circumcision lowers the risk of:

- Acquiring HIV, genital herpes, human papilloma virus and syphilis.
- Penile cancer over a lifetime.
- Cervical cancer in sex partners.
- Urinary tract infections in the first year of life.

Uncircumcised men can speak with their health care provider about:

- ▶ How circumcision may impact disease and infections.
- How circumcision may impact sexual sensitivity.
- ▶ Benefits and risks of the procedure.
- Who will perform the procedure.

### Learn more:

Centers for Disease Control and Prevention (CDC):

STD Prevention Today

www.cdcnpin.org/scripts/std/prevent.asp

Condom Fact Sheet In Brief

www.cdc.gov/condomeffectiveness/brief.html

#### STD Fact Sheet for MSM

https://npin.cdc.gov/resource/cdc-fact-sheet-what-gay-bisexual-and-other-men-who-have-sex-men-need-know-about-sexually

#### **HIV/AIDS & STDS**

http://www.cdc.gov/std/hiv/default.htm

#### Circumcision

https://www.cdc.gov/nchhstp/newsroom/docs/factsheets/mc-factsheet-508.pdf

#### HIV Risk Reduction: Male Circumcision

https://wwwn.cdc.gov/hivrisk/decreased risk/male circumcision.html

### U.S. Department of Health and Human Services (HHS), Office on Women's Health:

#### Sexually transmitted infections (STI) fact sheet

http://www.womenshealth.gov/mens-health/sexual-health-for-men/sexually-transmitted-infections.htm

### National Center for Health Promotion and Disease Prevention

http://www.prevention.va.gov/Healthy\_Living/Be\_Safe\_Sexually\_Transmitted\_Infections.asp

### American Academy of Pediatrics

https://www.aap.org/en-us/about-the-aap/aap-press-room/Pages/New-Benefits-Point-to-Greater-Benefits-of-Infant-Circumcision-But-Final-Say-is-Still-Up-to-parents-Says-AAP.aspx#sthash.eb9qeZJA.dpuf

http://pediatrics.aappublications.org/content/130/3/585



# Chlamydia

### How is it spread?

Men get chlamydia through vaginal, oral, or anal sex (or sexual contact) with an infected partner.

### What are signs of chlamydia in men?

There may be no signs or symptoms of infection. Symptoms may not appear until several weeks after exposure and can include:

- ▶ Pain/burning with urination.
- ▶ Watery/mucus discharge from penis.
- Redness, swelling or itching at the tip of the penis.

- ▶ Hard to start urination.
- ▶ Blood in semen or urine.
- Discomfort during sex.
- Rectal pain, bleeding, or discharge.
- Testicular pain, tenderness and swelling (less common).

See your health care provider to be tested if you have signs of chlamydia.

### How do you know if you have chlamydia?

The only way to know if you have chlamydia is by a medical exam. Many men with chlamydia do not have any signs of infection and routine testing is not recommended. Get tested if you:

- ▶ Have an oral, anal or vaginal sex partner who has been recently diagnosed with an STD.
- Are sexually active and have signs as listed above.
- Are having sex with someone who might be having sex with others.

### How is it treated?

Chlamydia can be treated and cured with antibiotics. Always finish antibiotic treatment, even if signs of chlamydia go away. Do not have sex until after treatment and signs of it are gone. See your health care provider if your signs do not go away after treatment.

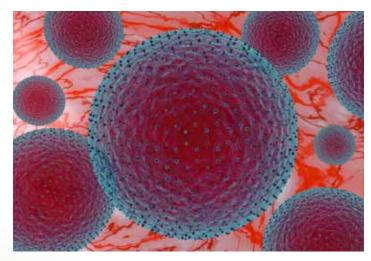
People who have had chlamydia and have been treated may get infected again if they have sexual contact with a person infected with chlamydia.

## What can happen if you have chlamydia for a long time?

- ▶ Swelling in the anus.
- Eye and joint redness and pain.
- Inflammation of the liver capsule resulting in right sided abdominal pain.
- More likely to get HIV from a partner who is infected with HIV.

### If you have chlamydia:

- ▶ Always finish all antibiotic treatment.
- Do not have sex with someone who has chlamydia or has not finished treatment (to prevent re-infection).
- Tell current and recent sex partners of the infection so they can get checked.
- Now that it can increase the risk of getting and spreading HIV.



Chlamydia trachomatis microscopy

### How can you avoid chlamydia?

- Avoid sexual contact.
- Have safer sex:
  - Reduce the number of sexual partners.
  - Condoms, when used correctly, can reduce the risk of getting chlamydia. Each time you have sex use a condom:
    - During vaginal sex.
    - During anal sex.
    - During oral sex.
  - Have sex with only one partner who does not have sex with others and does not have chlamydia.



### Learn more:

Veterans Health Library:

Chlamydia

http://www.veteranshealthlibrary.org/DiseasesConditions/InfectiousDiseases/142,85081\_VA

Centers for Disease Control and Prevention (CDC):

Chlamydia - CDC Fact Sheet

www.cdc.gov/std/chlamydia/stdfact-chlamydia.htm

U.S. National Library of Medicine:

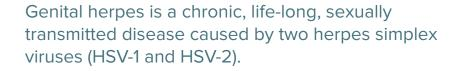
Chlamydia infections in men

http://www.nlm.nih.gov/medlineplus/ency/article/000659.htm

U.S. Preventive Services Task Force:

Gonorrhea and Chlamydia: Screening, September 2014

https://www.uspreventiveservicestaskforce.org/Page/Document/RecommendationStatementFinal/chlamydia-and-gonorrhea-screening#Pod2



## Genital Herpes

- ▶ HSV-2 causes most genital herpes.
- ► HSV-1 can also cause genital herpes. More often it causes blisters of the mouth and lips (e.g., cold sores or fever blisters).

The U.S. Centers for Disease Control and Prevention (CDC) estimates that over 50 million persons, or about 1 out of 6 people ages 14 to 49 in the U.S. have genital herpes. It occurs in about 1 in 8 men. Many people with herpes have no signs of infection and do not know they have it. They can still pass it to others.

Herpes is more easily spread from men to women than from women to men.

### How is it spread?

The herpes virus is spread by skin-to-skin contact with a person who has it:

- Most often, from herpes sores or blisters.
- Less often, from normal looking skin where the virus first entered the body.
- During vaginal, anal, or oral sexual contact, or skin-to-skin contact. This may happen even without visible sores.
- The herpes virus gets into the body from:
  - The lining of the mouth.
  - Regular skin that has small cracks or cuts.

Those who don't know they have herpes can still spread the virus to others.

Those with a weak immune system can get herpes infection more easily. A weak immune system is caused by some diseases (e.g., cancer, HIV/AIDS) and by some medicines used to treat serious diseases.

See your health care provider (HCP) to be tested if you have signs of herpes.

### What are signs of genital herpes in men?

Men who have the herpes virus may have no outbreaks or signs of infection. Many do not know they have the virus. Once you are infected, the virus stays in your nerve cells for life. When the virus is not active, there is no sign of infection. When the virus becomes active, a herpes outbreak occurs. Some men may:

- Not have any outbreaks.
- ▶ Have only one outbreak.
- ▶ Have multiple outbreaks.

### **First Outbreak**

The first herpes outbreak often occurs within two weeks after sexual contact with an infected person. Sometimes the first outbreak will not occur until months or years after the first infection. The first signs may include:

- Itching, tingling, or burning feeling in the genital area.
- ▶ Flu-like symptoms, including fever.
- ▶ Swollen glands.
- Pain or tingling in the legs, buttocks, or anal area.
- ▶ Headache.
- A feeling of pressure in the area below the stomach.

After a few days, painful sores, blisters, or ulcers may appear where the virus entered the body. These areas include:

- Genital or anal area.
- The mouth.
- In the urinary tract.
- On the buttocks or thighs.
- On other parts of your body where the virus has entered.

### **Other Outbreaks**

After the first outbreak, you may have more outbreaks. For most, these occur less often over time. The signs of herpes infection are mostly milder than during the first outbreak, and they go away faster.

For those with a weak immune system, outbreaks can be severe and long-lasting.



### How do you know if you have genital herpes?

The only way to know if you have genital herpes is by a medical exam. Your HCP can examine you and test for it. Lab samples are taken from a sore, blister, or blood. Your HCP may ask to test you for other infections at the same time.

Tell past and current sex partners of your herpes infection.

### How is it treated?

Genital herpes can be treated, but it cannot be cured. Antiviral drugs may be used during an outbreak to help to make it:

- Shorter.
- Less severe.
- Less frequent.

Antivirals can also be taken daily to reduce outbreaks. Living with genital herpes causes some to:

- Feel embarrassed or ashamed.
- Worry about infecting a sexual partner.
- Worry that having herpes will affect relationships with sexual partners.
- Avoid dating or sexual relationships.

Most people with herpes are able to live with the virus and manage outbreaks. Talking to trusted HCPs and friends can help. Discuss treatment options with your HCP. Also talk about ways to reduce passing the virus to others.

Drugs can help lower the chance that you will pass the virus to others.

### During outbreaks of genital herpes, you should:

- Keep the infected area clean and dry.
- Avoid touching the sores or blisters.
- ▶ Clean hands after contact with the infected area.
- Avoid skin-to-skin contact from the time you first notice signs of herpes until the sores have healed.
- Avoid sexual activity.

### How can you avoid genital herpes?

Most men get genital herpes from sexual contact with a person who has herpes. You can get the virus without having sex. To avoid it:

- Do not have vaginal, oral, or anal sex.
- Avoid skin-to-skin and sexual contact.
- If you do have sex, practice safe sex:
  - Reduce the number of sexual partners.
  - Use condoms correctly. Condoms can reduce the risk of getting genital herpes. But, condoms may not cover all infected areas. Each time you have sex use a condom (male or female type):
    - During vaginal sex.
    - During anal sex.
    - During oral sex.
  - Have sex with only one partner who does not have sex with others and does not have herpes.





### **Learn more:**

Veterans Health Library:

Herpes

http://www.veteranshealthlibrary.org/Encyclopedia/142,85089\_VA

Department of Veterans Affairs (VA):

Herpes simplex virus

www.hiv.va.gov/patient/diagnosis/OI-herpes-simplex.asp

Centers for Disease Control and Prevention (CDC):

Genital Herpes - CDC Fact Sheet

www.cdc.gov/std/Herpes/STDFact-Herpes.htm

Sexually Transmitted Diseases Treatment Guidelines, 2015

http://www.cdc.gov/mmwr/pdf/rr/rr6403.pdf

National Institute of Allergy and Infectious Diseases (NIAID/NIH):

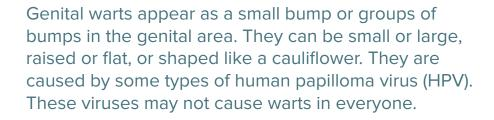
Genital Herpes

www.niaid.nih.gov/topics/genitalherpes/pages/default.aspx

U.S. Department of Health and Human Services (HHS), Office on Women's Health:

Genital herpes fact sheet

https://www.womenshealth.gov/publications/our-publications/fact-sheet/genital-herpes.html



## Genital Warts

### How are they spread?

Men can get genital warts from sexual contact with someone who has HPV. Genital warts are spread by skin-to-skin contact, usually from contact with the warts. It can be spread by vaginal, anal, oral, or handgenital sexual contact. Genital warts will spread HPV while visible and after recent treatment. Long-term sexual partners usually have the same type of wart-causing HPV.

### What are signs of genital warts in men?

Genital warts can grow anywhere in the genital area:

- On the groin.
- Under the foreskin of the uncircumcised penis.
- On the shaft of the circumcised penis.
- In or around the anus.
- In the mouth or throat (rare).

### Genital warts:

- Can be any size from so small they can't be seen, to big clusters and lumps.
- Can be smooth with a "mosaic" pattern or bumpy like a cauliflower.
- Are soft, moist and flesh-colored.
- Can cause itching, burning or pain.

Not all HPV infections cause genital warts. HPV infections often do not have any signs that you can see or feel. Some HPV infections can be more serious, see **HPV and Men**, page 30.

Even if you see no visible genital warts, you could still have HPV infection.

#### How is it treated?

See your health care provider (HCP) to discuss treatment. Even when genital warts are treated, the HPV infection may remain. Warts may also return after treatment. Over-the-counter treatments for other types of warts should not be used. Treatments include:

- Medicines (creams, ointments, solutions or gels) applied directly to the warts.
- Burning off the warts.
- Freezing off the warts.
- ▶ Cutting the warts out.
- Using special lights or lasers to destroy the warts.

Condoms may not fully protect against HPV since HPV can infect areas not covered by a condom.

## What can happen if you have genital warts for a long time?

The immune system fights HPV infection. The types of HPV that cause genital warts do not cause cancer. Without any treatment, genital warts may:

- Go away.
- ▶ Remain unchanged.
- Increase in size or number.

### If you have genital warts:

- ▶ Talk with your HCP about treatment.
- ▶ Know that you may never know when you got HPV or who you got it from.
- Now that partners who have been together for a while can have the same HPV types, even if both have no signs.

### How can you avoid genital warts?

- Get the HPV vaccine.
  - Certain types of HPV vaccines protect against the low-risk HPV that causes 90% of genital warts.
  - HPV vaccine can be given to males aged 9 to 21 years old.
  - The Centers for Disease Control and Prevention (CDC) recommends all 11-12 year old males get the HPV vaccine (in 3 doses).
  - Young men can get vaccinated through age 21.
  - Men who have sex with men and men with compromised immune systems (including HIV) can be vaccinated through age 26.

- Avoid sexual contact.
- ▶ Have safer sex:
  - Reduce the number of sexual partners.
  - Condoms, when used correctly, can reduce the risk of getting HPV. But, condoms may not cover all infected areas. Each time you have sex use a condom:
    - During vaginal sex.
    - During anal sex.
    - During oral sex.
  - Have sex with only one partner who does not have sex with others and does not have HPV.



### Learn more:

Veterans Health Library:

http://www.veteranshealthlibrary.org/Encyclopedia/142,85095\_VA

Centers for Disease Control and Prevention (CDC):

**Human Papillomavirus (HPV)** 

www.cdc.gov/hpv/index.html

Genital HPV Infection - Fact Sheet

www.cdc.gov/std/HPV/STDFact-HPV.htm

**HPV Vaccination** 

www.cdc.gov/vaccines/vpd-vac/hpv/default.htm

https://www.cdc.gov/mmwr/preview/mmwrhtml/mm6411g3.htm

Morbidity and Mortality Weekly Report (MMWR) — Human Papillomavirus Vaccination:

Recommendations of the Advisory Committee on Immunization Practices

http://www.cdc.gov/mmwr/preview/mmwrhtml/rr6305a1.htm

Use of a 2-Dose Schedule for Human Papillomavirus Vaccination – Updated Recommendations of the Advisory Committee on Immunization Practices

https://www.cdc.gov/mmwr/volumes/65/wr/mm6549a5.htm

National Institute of Allergy and Infectious Diseases (NIAID/NIH):

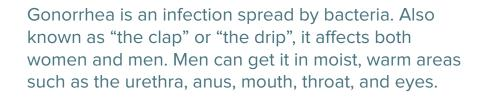
Human Papillomavirus (HPV) and Genital Warts

https://www.niaid.nih.gov/diseases-conditions/std-research

U.S. Department of Health and Human Services (HHS), Office on Women's Health:

Human papillomavirus (HPV) and genital warts fact sheet

https://www.womenshealth.gov/files/assets/docs/fact-sheets/genital-warts-factsheet.pdf



## Gonorrhea

### How is it spread?

Men get gonorrhea from sexual contact with someone who is infected. Anyone who has gonorrhea can spread it to others. Gonorrhea can be spread through oral, vaginal, and anal contact between:

- Men and women.
- Men and men.

Men can get or spread HIV more easily if they have gonorrhea.

### What are signs of gonorrhea in men?

Some women and men can have gonorrhea without any signs. For men, signs include:

- ▶ Painful or burning urination.
- White, yellow or green discharge from penis.
- ▶ Testicular/scrotal pain.
- Anal discharge, pain/itching, bleeding or painful bowel movements.
- Fever, abdominal pain, rashes, and swelling or pain in joints over time.
- Sore throat.
- Red or itchy eyes.
- Eye discharge.

See your HCP to be tested if you have signs of gonorrhea.



### How do you know if you have gonorrhea?

The only way to know if you have gonorrhea is by a medical exam. Your health care provider (HCP) can examine you and test for it. Lab samples may be taken from the bladder, bowels, throat, urine, or eyes. Your HCP may ask to test you for other infections at the same time. See your HCP to be tested for gonorrhea if you:

- ▶ Have any sign of gonorrhea.
- ▶ Have new or multiple sex partners.
- Do not practice safe sex.
- Are having sex with someone who might be having sex with others.
- Are having sex with a partner who has a sexually transmitted disease (STD).
- Are exchanging sex for money or drugs.

### How is it treated?

Gonorrhea can be treated and cured with antibiotics. Always finish antibiotic treatment, even if signs of gonorrhea go away. Do not have sex until after treatment and signs of it are gone. See your HCP if your signs do not go away after treatment.

### What can happen if you have it for a long time?

Gonorrhea can lead to swelling in the testes but rarely results in infertility.

### If you have gonorrhea:

- Always finish all antibiotic treatment.
- Wait seven days after finishing treatment before having sex.
- ▶ Do not have sex with someone who has gonorrhea or has not finished treatment (to prevent re-infection).
- ▶ Tell current and recent sex partners of the infection so they can get checked.
- Know that it can raise the risk of getting and spreading HIV.
- ▶ People with gonorrhea should be tested for other STDs.

Tell current and recent sex partners of the infection.

### How can you avoid gonorrhea?

- Avoid sexual contact.
- Have safer sex:
  - Reduce the number of sexual partners.
  - Condoms, when used correctly, can reduce the risk of getting gonorrhea. Each time you have sex use a condom (male or female type):
    - During vaginal sex.
    - During anal sex.
    - During oral sex.
  - Have sex with only one partner who does not have sex with others and does not have gonorrhea.



### **Learn more:**

Veterans Health Library:

http://www.veteranshealthlibrary.org/Encyclopedia/142,85087\_VA

Centers for Disease Control and Prevention (CDC):

Gonorrhea - CDC Fact Sheet

www.cdc.gov/std/gonorrheg/stdfact-gonorrheg.htm

National Institute of Allergy and Infectious Diseases (NIAID/NIH):

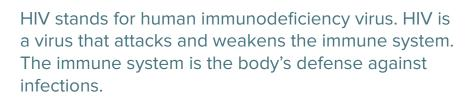
Gonorrhea

www.niaid.nih.aov/topics/aonorrhea/Paaes/default.aspx

U.S. National Library of Medicine:

Gonorrhea

www.nlm.nih.gov/medlineplus/gonorrhea.html



## Human Immunodeficiency Virus (HIV)

If you are infected with HIV, you are said to be "HIV-positive." Over time as HIV weakens your immune system, you are more likely to get other infections. The late stage of HIV infection is known as Acquired Immune Deficiency Syndrome (AIDS). With medicines, the virus can be controlled so AIDS may not occur.



### How is it spread?

Each year in the U.S. about 50,000 people get infected with HIV. More than 1.2 million people in the U.S. are living with HIV infection and approximately 13% are not aware they are infected. Men account for 76% of all adults and adolescents living with HIV. The HIV virus is found only in certain body fluids:

- ▶ Blood.
- Vaginal fluid.
- Semen.
- Breast milk.

You can't tell if a person is HIV infected by looking at them.

Contact with infected body fluids can spread HIV by:

- Sexual contact.
  - Vaginal and anal sex.
  - Sharing unclean sex toys.
  - Oral sex, very rarely.
  - Body fluids with HIV can enter tiny breaks or rips in the linings of the rectum or mouth. Rips and tears may not be seen or felt.
- Needle sharing:
  - Used or unclean needles.
  - During illegal drug use.
- ▶ Breast feeding:
  - HIV can be spread to babies and others who drink breast milk from a woman who is HIV positive.
- ▶ Pregnancy and birth:
  - HIV-positive women can spread the virus to their babies during pregnancy and birth.

HIV is rarely spread from a blood transfusion because:

- All donated blood is tested for HIV.
- ▶ There is no risk of getting HIV when donating blood.

### What are signs of HIV?

Most people with HIV will not show signs of HIV until years after getting the virus. Those who have been infected with HIV may have:

- Fever.
- Chills.
- Night sweats.
- ▶ Headache.
- Sore throat.
- Swollen lymph nodes, mainly on the neck.
- Tiredness.
- Rash.
- Sores or infections in the mouth.
- ▶ Body aches.

### How do you know if you have HIV?

The only way to know you have HIV is by getting an HIV test. Routine HIV testing is recommended for all adults. HIV tests are offered by health care providers (HCP) in doctor's offices, hospitals, local public health departments, and in local clinics. Most HIV tests use either blood or saliva. HIV tests are very accurate but may not show HIV from a recent infection. Always discuss your test result and retesting with your test provider.

VA offers HIV testing and treatment to all enrolled Veterans.

### How is it treated?

There is no cure for HIV. But there are medicines to help your body fight HIV. Your HCP can help you choose which to take and when to start. Treatment is lifelong. It can:

- Reduce the amount of virus in your body.
- ▶ Reduce the spread of HIV to others.
- Help most people with HIV live longer and healthier lives.

The sooner you know if you have HIV, the sooner your HCP can know when you will need treatment.



### What can happen if you have HIV for a long time?

If HIV is not diagnosed and treated, it can progress into AIDS. AIDS stands for acquired immunodeficiency syndrome. AIDS is the late stage of HIV infection. When you have AIDS, the virus has greatly weakened your immune system. If HIV is not treated, other infections can occur that can be life threatening. The only way to know if you have AIDS is through a medical exam and testing by your HCP. Signs of AIDS are:

- ▶ Rapid weight loss.
- Fevers.
- Night sweats.
- Extreme tiredness.
- Swelling of the lymph nodes in the armpits, groin, or neck which doesn't go away.
- Diarrhea that lasts for more than a week.
- ▶ Sores of the mouth, anus, or genitals.
- Infections such as pneumonia, tuberculosis, and certain cancers.
- ▶ Red, brown, pink, or purplish blotches on or under the skin or inside the mouth, nose, or eyelids.
- Depression.
- Memory loss and other brain or nerve problems.

### If you have HIV:

- ▶ See a HCP regularly.
- ▶ Take medicines as prescribed.
- Tell current and recent sex partners that you have HIV.
- Avoid spreading HIV to others by:
  - Using condoms during all sexual contact.
  - Not sharing used or unclean needles and sex toys.

### How can you avoid HIV?

The best ways to avoid HIV are:

- Not having sexual contact.
- Using condoms during all sexual contact.
- Not using or injecting illegal drugs. If you do, use a new sterile needle and drug equipment each time to prep and inject drugs.

Other ways to avoid HIV are:

- ▶ Having less sex partners.
- ▶ Have sex with only one partner:
  - Who does not have HIV.
  - Who does not have sex with others.
    - For more information, see Safer Sex on page 71

- Not reusing or sharing needles or drug equipment (works).
- If unused (new) needles and sterile works are not used:
  - Boil in water, or
  - Clean with bleach water and rinse with water before each use

Ask your sex partners to test for HIV and other STDs

### Pre-Exposure Prophylaxis (PrEP)

- ▶ PrEP is medicine taken daily. When used with safer sex practices it prevents HIV infection.
- ▶ Truvada® is the pill that is used for PrEP. It is more than 90% effective if taken as prescribed.
- Discuss PrEP with your health care provider if you:
  - Are sexually active.
  - Are an injection drug user.
  - Have one or more of these risk factors for HIV:
    - Inconsistent condom use.
    - High number of sex partners.
    - HIV-positive sex partner.
    - A recent STD, such as gonorrhea, chlamydia, or syphilis.
    - An HIV-positive injecting partner.
    - Sharing of injection equipment.
    - Commercial sex work.



### Learn more:

Veterans Health Library:

http://www.veteranshealthlibrary.org/Encyclopedia/142,82145\_VA

Department of Veterans Affairs (VA):

VA National HIV/AIDS Website; for Veterans and the Public www.hiv.va.gov/patient/

U.S. Department of Health and Human Services (HHS):

**HIV/AIDS Basics** 

www.aids.gov/hiv-aids-basics/

Centers for Disease Control and Prevention (CDC):

HIV Among Men in the United States

https://www.cdc.gov/hiv/group/gender/men/index.html

**HIV/AIDS Basics** 

https://www.cdc.gov/hiv/basics/index.html

Oral Sex and HIV Risk

https://www.cdc.gov/hiv/risk/oralsex.html

**HIV Transmission** 

https://www.cdc.gov/hiv/basics/transmission.html

National Institute of Allergy and Infectious Diseases (NIAID/NIH):

What are HIV and AIDS?

www.niaid.nih.gov/topics/HIVAIDS/Understanding/Pages/whatAreHIVAIDS.aspx

Office on Women's Health, U.S. Department of Health and Human Services:

https://www.womenshealth.gov/mens-health/top-health-concerns-for-men/hiv-aids.html



Human papilloma virus or HPV is the most common sexually transmitted disease (STD) in the United States. About 79 million Americans have HPV. The Centers for Disease Control and Prevention (CDC) says one in two sexually active people will have HPV at some point in their life.

# Human Papillomavirus

### There are over 100 known types of HPV.

About 40 types can infect female and male genital areas.

Genital HPV is grouped into two types:

- Low-risk types can cause genital warts or may be harmless.
- ▶ High-risk types can raise the chances for cancer of the penis and anus.

Most sexually active men and women get genital HPV at some time in their lives.

### How is it spread?

HPV is spread by skin-to-skin contact. Men get HPV from sexual contact with someone who has it. HPV can be spread by vaginal, anal, oral or hand-genital sexual contact. Some may have no signs of HPV but can still spread it to others. People can have more than one type of HPV. Long-term sex partners with HPV often have the same HPV types.

Risk of having HPV rise if you:

- Have been sexually active at an earlier age.
- Have multiple sex partners.
- Smoke.
- Have a weak immune system due to:
  - A medical condition (cancer or HIV).
  - Medicines.

### What are signs of HPV in men?

If you have HPV, you may not be able to see or feel it. You can have HPV even if years since your last sexual contact with an infected person. You may never know which sex partner gave you HPV. HPV infection may cause:

- Genital warts (low-risk HPV).
  - See *Genital Warts* (page 17) for more information.
- ▶ Cancer (high-risk HPV).
  - Cancer of the penis (more common).
  - Cancers of the anus, throat, tongue or tonsils (less common).

### How do you know if you have HPV?

Most men with HPV have no signs or signs go away on their own. Right now, there is no approved test for HPV in men. Testing before having signs is not recommended. Some providers may offer anal Papanicolaou or "PAP" tests to men who are at high risk for anal cancer (men with HIV or those who receive anal sex).

#### How is it treated?

Genital HPV infections are very common but:

- Most show no signs.
- Most go away with no treatment within a few years.

If HPV does not go away, treatments are not the same for low risk HPV and high-risk HPV:

- Low-Risk HPV (Genital warts) Even when treated, virus may remain. Warts can also come back after treatment. Over-the-counter medicines for other types of warts should not be used. Treatments include:
  - Watch and wait to see if the warts stay the same, get bigger, or go away.
  - Medicines put on the warts.
  - Burning off the warts.
  - Freezing off the warts.
  - Cutting the warts out.
  - Using special lights or lasers to destroy the warts.

▶ High-Risk HPV – cancers from HPV are more treatable if found and treated promptly.

### What can happen if you have HPV for a long time?

Some types of low-risk HPV can cause genital warts. If not treated, genital warts may:

- Go away.
- ▶ Remain unchanged.
- Increase in size or number.

See Genital Warts (page 17) for more information.

High-risk HPV can cause cancer. See your provider if you have strange growths, lumps or sores on your penis, scrotum, anus, mouth, or throat.

### If you have HPV:

- ▶ Talk to your health care provider (HCP).
- Know that long time sex partners often share the same HPV types, even if both have no signs.



### How can you avoid HPV?

- Get the vaccine for HPV.
  - One type of HPV vaccine can protect against the low-risk HPV that causes 90% of genital warts.
  - It is for all males 11 or 12 years old up to 26 years of age for men with weak immune systems and men who have sex with men.
  - The Centers for Disease Control and Prevention (CDC) recommends all 11-12 year old girls and boys get the HPV vaccine.
- Avoid sexual contact.
- Have safer sex:
  - Reduce the number of sexual partners.
  - Condoms, when used correctly, can reduce the risk of getting HPV. But, condoms may not cover all infected areas. Each time you have sex use a condom (male or female type):
    - During vaginal sex.
    - During anal sex.
    - During oral sex.
- Have sex with only one partner who does not have sex with others and does not have HPV.

Condoms may not fully protect against HPV since HPV can infect areas not covered by a condom.





#### Learn more:

Veterans Health Library:

HPV and Genital Warts: Understanding Your Diagnosis

http://www.veteranshealthlibrary.org/Encyclopedia/142,87539\_VA

Centers for Disease Control and Prevention (CDC):

HPV and Genital Warts: Understanding Your Diagnosis

HPV and Men - Fact Sheet

Genital HPV Infection - Fact Sheet

www.cdc.gov/std/HPV/STDFact-HPV.htm

**HPV Vaccination** 

National Cancer Institute (NCI/NIH):

Vaccine Reduces HPV Infections in Young Men



### How is it spread?

Men get syphilis from sexual contact with someone who has it. Anyone with syphilis can spread it to others. Those who have it may not show signs or know they have it. Syphilis can be spread by contact with a syphilis sore which occurs on external genitals, vagina, anus, or in the rectum. Syphilis can be spread between:

- Men and women.
- Men and men.

### What are signs of syphilis in men?

There are four stages of syphilis. Each is defined by how long the person has had it. Signs vary in each stage.

1. Primary Stage: The first sign of syphilis is often a small, round, firm sore. These appear at the place where it entered the body such as the penis, tongue, or lips. Most do not cause pain. There can also be more than one sore. Signs often go away in about 3 to 6 weeks even without treatment. If not treated in this stage, it will progress into the other stages.

- 2. Secondary Stage: This stage can start with a rash over one or more areas of the body. These appear mostly on the palms of the hands and the bottoms of the feet. Other signs may be:
  - Sores in the mouth or anus.
  - Sore throat.
  - Swollen glands.
  - Large, raised gray/white lesions in mouth, underarm, or groin area.
  - Fever.
  - Hair loss in patches.
  - Head and muscle aches.
  - Weight loss.
  - Tiredness.

If not treated in this stage, signs will still go away. However, the syphilis bacteria are still in the body. The infection will progress into the latent stage.

- **3. Latent Stage:** This stage is also called the hidden stage. It can last many years. Syphilis remains in the body with no signs of infection. Without treatment, syphilis can pass to the Late Stage. This can take 10 to 20 years.
- **4. Late Stage:** Syphilis in this stage can cause:
  - Numbness.
  - Problems with blood vessels.
  - Damage to bones and joints.
  - Difficulty walking.
  - Blindness.
  - Paralysis.
  - Brain damage.
  - Dementia.
  - Heart disease.
  - Death.



Syphilis Bacterium

### How do you know if you have syphilis?

Your health care provider (HCP) can examine and test you for syphilis. Blood or fluid from a sore can be tested.

#### How is it treated?

Syphilis can be cured with antibiotics in all stages of the disease. Always finish treatment. Do not have sex until after treatment and signs of it are gone. See your HCP if your signs do not go away after treatment. Some damage to your body caused by the disease may remain.

### If you have syphilis:

- ▶ Always finish all antibiotic treatment.
- Do not have sex with someone who has syphilis or has not finished treatment (to prevent re-infection).
- ▶ Tell current and recent sex partners of the infection so they can get checked.
- Now that it can raise the risk of getting and spreading HIV.
- Get tested again after 6 and 12 months. Only a HCP can tell you when you no longer have it.

### How can you avoid syphilis?

- Avoid sexual contact.
- Have safer sex:
  - Reduce the number of sexual partners.
  - Condoms, when used correctly, can reduce the risk of getting syphilis. Each time you have sex use a condom (male or female type):
    - During vaginal sex.
    - During anal sex.
    - During oral sex.
  - Have sex with only one partner who does not have sex with others and does not have syphilis.
- Know that other forms of birth control do not protect against syphilis.



#### **Learn more:**

Veterans Health Library:

**Syphilis** 

http://www.veteranshealthlibrary.org/Encyclopedia/142,85083\_VA

Centers for Disease Control and Prevention (CDC):

Syphilis - CDC Fact Sheet

www.cdc.gov/std/Svphilis/STDFact-svphilis.htm

National Institute of Allergy and Infectious Diseases (NIAID/NIH):

**Syphilis** 

www.niaid.nih.gov/topics/syphilis/Pages/default.aspx

U.S. Department of Health and Human Services (HHS), Office on Women's Health:

Men's Health: Sexually Transmitted Infections (STIs)

http://www.womenshealth.gov/mens-health/sexual-health-for-men/sexually-transmitted-infections.html



## Trichomoniasis

### How is it spread?

Men get trichomoniasis from sexual contact. Anyone who has it can spread it to others. It can be spread between:

- Men and women.
- Men and men.

### What are signs in men?

Most men show no signs of "trich". Others have signs that include:

- Itching and irritation inside the penis.
- ▶ Burning after urination or ejaculation.
- Discharge from penis.
- Painful intercourse.

Most infected men have no signs of trichomoniasis. Even so, "trich" can still be spread.

### How do you know if you have "trich"?

The only way to know if you have "trich" is by a medical exam. Your health care provider (HCP) can take a sample for testing. Your HCP may also ask to test for other infections at the same time.

### How is it treated?

"Trich" can be treated and cured with prescribed medicines that kill the parasite. Always finish treatment. See your HCP if your signs do not go away after treatment.

### If you have trichomoniasis:

- ▶ Always finish treatment.
- Do not have sex with someone who has "trich" or has not finished treatment (to prevent re-infection).
- ▶ Tell current and recent sex partners of the infection so they can get checked.



### How can you avoid "trich"?

- Avoid sexual contact.
- Have safer sex:
  - Reduce the number of sexual partners.
  - Condoms, when used correctly, can reduce the risk of getting trichomoniasis. Each time you have sex use a condom (male or female type):
    - During vaginal sex.
    - During anal sex.
    - During oral sex.
  - Have sex with only one partner who does not have sex with others and does not have trichomoniasis.



### **Learn more:**

Centers for Disease Control and Prevention (CDC):

Trichomoniasis - CDC Fact Sheet

www.cdc.gov/std/trichomonas/STDFact-Trichomoniasis.htm



### Three common types are caused by viruses:

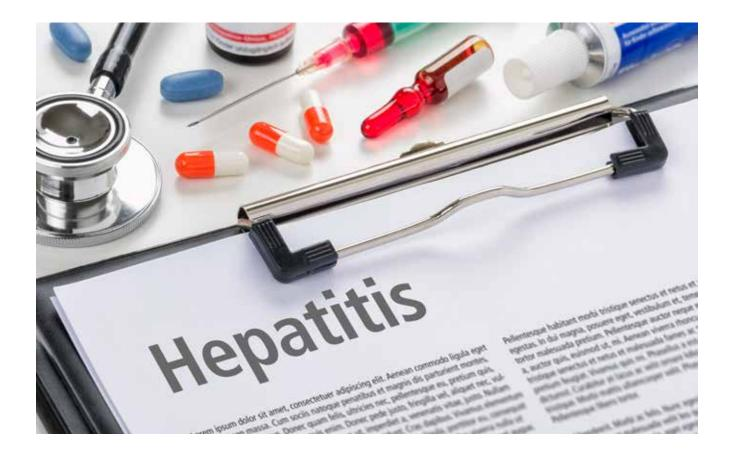
- ▶ Hepatitis A virus causes hepatitis A.
- ▶ Hepatitis B virus causes hepatitis B.
- ▶ Hepatitis C virus causes hepatitis C.

These three can be **acute**. Hepatitis B and C can become **chronic**.

### Acute viral hepatitis:

- Is caused by hepatitis A, B, and C viruses.
- Usually occurs within a few weeks after you have the virus.
- Can be mild, severe or even life-threatening.
- ▶ Hepatitis B or C may lead to long-term (chronic) infection.

Chronic hepatitis B and C are serious health problems.



### **Chronic viral hepatitis:**

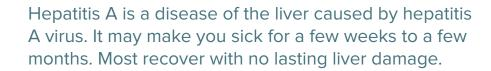
- May be lifelong.
- Can cause liver damage, cirrhosis (scarring of the liver), and liver cancer.
- Often is caused only by hepatitis B and C viruses.

There are safe and effective vaccines for hepatitis A and B.

### What are the signs of hepatitis?

You may not have any sign of hepatitis. Or, you may have:

- Yellow skin or eyes (jaundice).
- Tiredness.
- Fever.
- Nausea.
- Vomiting.
- Loss of appetite.
- Stomach pain.
- Light stools.
- Dark urine.



# Hepatitis A

### How is it spread?

Hepatitis A is spread by contact with the hepatitis A virus. This includes:

- Contact with any person infected with the hepatitis A virus
- Oral-anal sexual contact with an infected person.
- ▶ Touching contaminated surfaces and then placing your hands near or in your mouth.
- Sharing forks, spoons, knives, and other utensils that have virus on them.

Those with hepatitis A can spread it to others a few weeks before they begin to feel bad.

- ▶ Eating food or drinking water that has been contaminated by feces that contain the virus. These can include:
  - Fruits.
  - Vegetables.
  - Shellfish.
  - Ice.
  - Water.

In the United States, chlorine in water kills hepatitis A virus. But infected food workers can still spread it directly to food. This occurs when hands are not washed or cleaned and food is handled.

### Who is at risk of hepatitis A?

In the U.S., you are at a higher risk if you:

- ▶ Have not been vaccinated for hepatitis A.
- Use illegal drugs, whether injected or not.
- Live with someone who has hepatitis A.
- ▶ Have bleeding problems and take certain medicines for blood clotting.
- Have oral-anal sexual contact with someone who has hepatitis A.
- Travel to areas that have high rates of hepatitis A.

Travel to Africa, Asia, Eastern Europe, or Central and South America, including Mexico, increases the risk of getting hepatitis A.

### What are signs of hepatitis A?

Hepatitis A does not always cause you to feel bad. It may make you sick for a few weeks to a few months. Older people can get sicker when they have it. Young children usually do not show any signs. Signs include:

- Yellow skin or eyes (jaundice).
- ▶ Tiredness.
- **F**ever
- Nausea.
- Vomiting.
- Loss of appetite.
- Stomach pain.
- Light stools.
- Dark urine.
- Diarrhea.

Symptoms can show 2 to 6 weeks after contact with the virus.



### How do you know if you have hepatitis A?

The only way to know if you have it is by seeing a health care provider (HCP). S/he may take a sample of your blood to test.

#### How is it treated?

There are no medicines for treating hepatitis A. If you have been recently exposed to the virus, tell your HCP. Most people recover by resting and drinking plenty of fluids. A few people will need to be hospitalized.

### What can happen if you have hepatitis A for a long time?

Most people improve without treatment and have no lasting liver damage. Signs usually last less than 2 months. Some can be ill for as long as 6 months. The virus can cause liver failure and death mostly in:

- People 50 years of age or older.
- People with other liver diseases, such as hepatitis B or C.

### If you have hepatitis A:

- ▶ Get plenty of rest.
- ▶ Eat healthy foods.
- Drink plenty of fluids.
- Avoid drinking any alcohol.
- ▶ Check with your HCP before taking:
  - Medicines.
  - Supplements.
  - Over-the-counter drugs.

- Clean hands often, especially after using the bathroom.
- Avoid preparing food, while you are sick.
- Talk to those below so they can learn more to protect themselves:
  - Household contacts.
  - Sexual contacts.
  - Playmates/attendees at childcare centers.
  - Persons sharing illegal drugs.
  - Persons sharing food or drink.
  - Coworkers and/or restaurant patrons where there is an infected food worker.





### How can you avoid hepatitis A?

**The best way to prevent hepatitis A is to be vaccinated.** People with certain risk factors and health problems need this vaccine. Ask your doctor if the vaccine is right for you. You cannot get hepatitis A from the vaccine. The vaccine is for:

- ▶ All children at age 1 year.
- Those who use injection and non-injection illegal drugs.
- Those with chronic (lifelong) liver diseases, such as hepatitis B or hepatitis C.
- ▶ Those who take medicines for blood clotting.
- People whose work has a risk such as:
  - Sanitation workers.
  - Plumbers.
- Those who live in areas with high rates of hepatitis A infection.
- Travelers to countries that have high rates of hepatitis

  A. These include:
  - Africa.
  - Asia.
  - Latin America.
  - South America.
  - Eastern Europe.

Learn more at the CDC's Travelers' Health site wwwnc.cdc.gov/travel/yellowbook/2012/chapter-3infectious-diseases-related-to-travel/hepatitis-a.htm.

### Other ways to avoid hepatitis A, especially if you have not been vaccinated:

- Consider boiling water or drinking bottled water if you live in a place with untreated water.
- ▶ Eat cooked foods and fruits that you can peel.
- Avoid eating uncooked vegetables or fruits that could have been washed with dirty water, such as lettuce.
- Avoid eating raw or steamed shellfish such as oysters. Shellfish may live in dirty water.
- Use condoms correctly and every time you have sex.
- Clean hands often.

Getting vaccinated is the best way to prevent hepatitis A.

### Learn more:

Department of Veterans Affairs (VA):

Hepatitis A Basics

https://www.henatitis.va.gov/patient/hay/index.asp

Centers for Disease Control and Prevention (CDC):

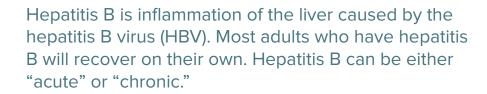
Hepatitis A Information for the Public

www.cdc.gov/hepatitis/A/

National Institute for Allergy and Infectious Diseases (NIAID/NIH):

Hepatitis A

www.niaid.nih.gov/topics/hepatitis/hepatitisg/Pages/Default.asp.



# Hepatitis B

**Acute Hepatitis B virus infection** is a short-term illness that occurs within the first 6 months after exposure to the Hepatitis B virus. Acute infection can — but does not always — lead to chronic infection.

**Chronic Hepatitis B virus infection** is a long-term illness that occurs when the Hepatitis B virus remains in a person's body.

### How is it spread?

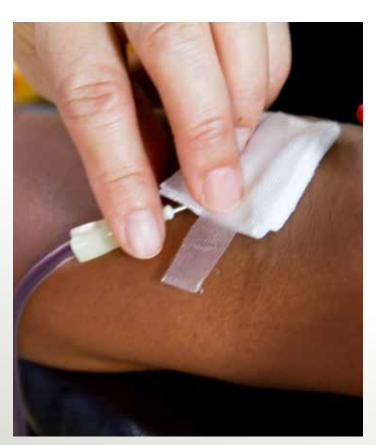
Hepatitis B virus is spread by contact with body fluids that carry the virus, such as:

- ▶ Blood
- Semen.
- Vaginal fluids.
- Other body fluids.

Contact with infected body fluids can spread hepatitis B. It is mostly spread by:

- Sexual contact: (This is the most common way it is spread in the U.S.).
  - Vaginal and anal sex.
  - Sharing unclean sex toys.
  - Body fluids with hepatitis B can enter tiny breaks or rips in the linings of the vagina, vulva, rectum, or mouth. Rips and tears in these areas can be common and often unnoticed.
- Needle sharing:
  - Used or unclean needles.
  - During illegal drug or drug equipment use.

- Contact with blood:
  - Open sores of an infected person.
  - Sharing items such as razors or toothbrushes with an infected person.
  - Being tattooed or pierced with tools that were not properly cleaned.
  - During occupational exposures to needles, splashes of blood, and body fluids.
  - During blood transfusions given before 1975 (since then all blood is screened).
- You may have hepatitis B from before you were born:
  - Hepatitis B can spread to babies during pregnancy, birth, and during breastfeeding.
- There is no risk of getting hepatitis B when **donating** or **giving** blood.



Men are 6 times more likely to become chronic carriers

### Who is at risk of hepatitis B?

Anyone can get hepatitis B. However, in the U.S., you may be at a higher risk if you:

- Have not been vaccinated for hepatitis B.
- ▶ Have sex partners that have hepatitis B.
- ▶ Have HIV or hepatitis C.
- Share needles, syringes, or other drug-injection equipment.
- Live with someone who has hepatitis B.
- ▶ Have a weak immune system.
- Have diabetes.
- Work in health care or public safety and are exposed to blood or body fluids on the job.
- Are an infant born to an infected mother.
- Travel to areas that have moderate to high rates of hepatitis B (see: wwwnc.cdc.gov/travel/ yellowbook/2010/chapter-2/hepatitis-b.aspx#363).
- Are a man who has sex with men.

### What are signs of hepatitis B?

When you first get hepatitis B, it is called **acute** hepatitis B. Most adults who have it will recover on their own. However, children and some adults can develop **chronic** (lifelong) hepatitis B.

**Acute hepatitis B:** Signs of acute hepatitis B can appear within 3 months after you get the virus. These signs may last from several weeks to 6 months. Most adults have signs of acute hepatitis B virus infection. Many young children do not show any signs. Signs include:

- ▶ Yellow skin or eyes (jaundice).
- Tiredness.
- Fever.
- Nausea.
- Vomiting.
- Loss of appetite.
- Stomach pain.
- Light stools.
- Dark urine.
- Joint pain.

**Chronic hepatitis B:** Hepatitis B is chronic when the body can't get rid of the virus. Children, mostly infants, are more likely to get chronic hepatitis B than adults. People with chronic hepatitis B may have no signs for as long as 20 or 30 years. Signs may be the same as acute hepatitis B. There may also be signs of liver damage and cirrhosis such as:

- Weakness.
- Weight loss.
- ▶ Small, red, spider-like blood vessels on the skin.
- ▶ Confusion or problems thinking.
- Loss of interest in sex.
- Swollen stomach or ankles.
- A longer than normal amount of time for bleeding to stop.

### How do you know if you have hepatitis B?

The only way to know if you have hepatitis B is by seeing a health care provider (HCP). S/he may take a sample of your blood. There are several blood tests to see:

- If it is an acute or a chronic infection.
- If you have recovered from infection.
- If you are immune to hepatitis B.
- If you could benefit from vaccination.

#### How is it treated?

**Acute hepatitis B:** Your HCP may suggest rest, good nutrition, and fluids. S/he may give you a type of protein that may help fight the virus. Some people may need to go to the hospital.

**Chronic hepatitis B:** People with chronic hepatitis B should seek care from a HCP experienced in treating hepatitis B. These can be:

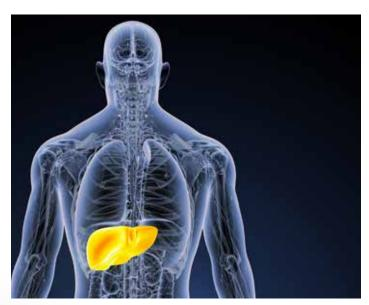
- Some primary care providers.
- Infection specialists.
- Gastroenterologists (digestive system specialists).
- ▶ Hepatologists (liver specialists).

If you have chronic hepatitis B, get checked regularly for signs of liver damage. Talk with your HCP about treatment. Not every person with chronic hepatitis B needs treatment. If you show no signs of liver damage, your provider will continue to check for liver problems.

### What can happen if **chronic** hepatitis B is not treated?

Chronic hepatitis B is a serious disease that can result in long-term health problems. Up to 1 in 4 people with it have serious liver problems. These include:

- Liver damage and scarring (cirrhosis).
- Liver failure.
- Liver cancer.
- Death.



Human Liver

### If you have hepatitis B:

- See your health care provider regularly.
- Tell current and recent sex partners that you have hepatitis B.
- Get plenty of rest.
- ▶ Eat healthy foods.
- Drink plenty of fluids.
- Avoid drinking any alcohol. There are ways to help you stop drinking alcohol at: www.hepatitis. va.gov/patient/alcohol/what-you-can-do. asp or https://www.mentalhealth.va.gov/res-vatreatmentprograms.asp.

- ▶ Check with your HCP before taking:
  - Prescription medicines.
  - Vitamins or supplements.
  - Over-the-counter drugs.
- Avoid spreading hepatitis B to others by:
  - Having safer sex and using condoms during all sexual contact.
  - Not sharing used or unclean needles and sex toys.
  - Not donating blood, blood products, or organs.
  - Cleaning all blood spills even those that have already dried. Use a mixture of bleach and water (one part household bleach to 10 parts water).
     Even dried blood is a risk to others.
  - Not sharing personal care items like razors, toothbrushes, nail clippers or earrings.
  - Not sharing glucose-monitoring equipment.
  - Asking sexual partner(s) and people living in close contact with you to be tested and vaccinated.



### How can you avoid hepatitis B?

**Getting the vaccine for hepatitis B is the best way to prevent it.** The vaccine is safe and effective. It can take 3-4 shots over a 6-month period. You will not get hepatitis B from the vaccine. Ask your HCP if you should get this vaccine. It is recommended for adults if you:

- Have sex with or live in the same house as a person with hepatitis B virus infection.
- Have sex with more than one partner.
- Seek care in a clinic for sexually transmitted diseases, HIV testing or treatment, or drug treatment.
- Are a man who has sex with other men.
- Inject drugs.

- Have a job that involves contact with human blood.
- Are on the staff of, or a client in, a facility for the developmentally disabled.
- Are a hemodialysis patient or have end-stage renal disease
- ▶ Have HIV infection.
- Are a dialysis patient.
- ▶ Have chronic liver disease.
- Have diabetes and are under age 60.
- Seek care in a clinic for sexually transmitted diseases, HIV testing, or drug treatment.
- Live or travel for more than 6 months a year in countries where hepatitis B is common (see **wwwnc. cdc.gov/travel/yellowbook/2010/chapter-2/hepatitis-b.aspx#363**).

#### Travelers at increased risk for infection include:

- Adventure travelers.
- ▶ Peace Corps volunteers.
- Missionaries.
- Military personnel.


### Theses may raise the risk for hepatitis B for travelers:

- An injury or illness that breaks the skin such as shots, fluids in the vein, transfusion, stitches, and surgery.
- Dental treatment.
- ▶ Unprotected sexual contact.
- ▶ Sharing syringes or drug injection equipment.
- ▶ Tattooing, ear piercing, or acupuncture that break the skin.
- Manicures and pedicures which may break the skin.
- Sharing certain items such as earrings, razors, toothbrushes and nail clippers.

### Other ways to avoid hepatitis B:

- Avoid sexual contact.
- Have safer sex:
  - Reduce the number of sexual partners.
  - Condoms, when used correctly, can reduce the risk of getting hepatitis B. Each time you have sex use a condom (male or female type):
    - During vaginal sex.
    - During anal sex.
    - During oral sex.
  - Have sex with only one partner who does not have sex with others and does not have hepatitis B.
- Know that other forms of birth control do not protect against hepatitis B.
- Not using or injecting drugs.
- Not reusing or sharing syringes or drug equipment.
- Wear gloves if you have to touch another person's blood.
- Do not use another person's toothbrush, razor, nail clippers or any other item that might have even a tiny bit of blood on it.
- Make sure any tattoos or body piercings are done under good conditions, using:
  - Sterile tools.
  - Clean hands and single use gloves.
  - Disinfected work surfaces.

The hepatitis B vaccine is the best way to prevent hepatitis B.



### **Learn more:**

Department of Veterans Affairs (VA):

Hepatitis B Basics

www.hepatitis.va.gov/patient/basics/hepatitisB-index.asp

Centers for Disease Control and Prevention (CDC):

Hepatitis B Information for the Public

www.cdc.gov/hepatitis/B/

Infectious Diseases Related to Travel; Hepatitis B

wwwnc.cac.gov/travei/yeiiowbook/2010/cnapter-2/nepatitis-b.aspx#363/

Protect Your Baby for Life; When a Pregnant Woman Has Hepatitis B

www.cdc.gov/hepatitis/HBV/PDFs/HepBPerinatal-ProtectWhenPregnant-BW.pdf

National Institute of Allergy and Infectious Diseases (NIAID/NIH):

Hepatitis B

www.niaid.nih.gov/topics/hepatitis/hepatitisb/Pages/Default.aspx

National Institute of Diabetes and Digestive and Kidney Diseases (NIDDK/NIH):

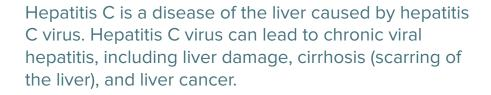
What I need to know about Hepatitis B

diaestive.niddk.nih.aov/ddiseases/pubs/hepb\_ez/

U.S. National Library of Medicine:

**Cirrhosis** 

www.ncbi.nlm.nih.gov/pubmedhealth/PMH0001301/



# Hepatitis C

### How is it spread?

Hepatitis C is mostly spread by blood from an infected person from:

- ▶ Sharing needles or other equipment to inject drugs.
- Needle sticks with unclean needles.
- ▶ Sharing items that may have come in contact with blood, such as razors, nail clippers, pierced earrings and toothbrushes.
- ▶ Being tattooed or pierced with uncleaned tools that were used on an infected person.
- Having sexual contact with a person who has the hepatitis C virus. The risk of getting it from sexual contact is thought to be low.

Hepatitis C is rarely spread from a blood transfusion because:

- Hepatitis C tests are done on all donated blood since 1992.
- There is no risk of getting hepatitis C when donating blood.

Hepatitis C is not spread by kissing, hugging, coughing, or sharing food and eating utensils.

### Who is at risk of hepatitis C?

Anyone can get hepatitis C. Those at high risk should be tested and treated. In the U.S., you are at a higher risk if you:

- Were born between 1945 and 1965.
- Have ever used a needle to inject drugs, even if once and long ago.
- ▶ Had a blood transfusion or organ transplant before 1992.
- ▶ Have ever been on kidney dialysis.
- Were born of a mother who had hepatitis C at the time.
- Are a Vietnam-era Veteran.
- ▶ Had contact with hepatitis-C-positive blood to nonintact skin or to mucous membranes.
- Received tattoos or body piercings in non-regulated settings.
- Have ever snorted drugs or shared equipment.
- Have liver disease.
- ▶ Have abnormal liver tests.
- ▶ Have a history of alcohol abuse.
- ▶ Have hemophilia and received medicine for blood clotting before 1987.
- ▶ Have had a sexual partner with hepatitis C, now or in the past.
- Have had 10 or more lifetime sexual partners.
- Have HIV.

The only way to know if you have Hepatitis C is to be tested. See your health care provider.

### What are signs of hepatitis C?

When you first get hepatitis C, it is called **acute** hepatitis C. About 15% of people who have **acute** hepatitis C infection clear the virus from their bodies. The other 85% of people develop a **chronic** (lifelong) hepatitis C infection. New medications to treat hepatitis C have a very high cure rate.



Hepatitis Virus

**Acute hepatitis C:** Most people with acute hepatitis C do not show signs. If signs occur, the average time is 6–7 weeks after exposure, but can be less or more. Some people can have mild to severe signs like:

- Yellow skin or eyes (jaundice).
- Tiredness.
- Fever.
- Nausea.
- Vomiting.
- Loss of appetite.
- Stomach pain.
- Light stools.
- Dark urine.

Chronic hepatitis C: Millions of people in the United States have chronic hepatitis C infection. Most do not know they are infected. They don't look or feel sick until the virus causes liver damage. This can take 10 years or more to happen. Signs may be the same as acute hepatitis C. There may also be signs of liver damage and cirrhosis such as:

- Weakness.
- Weight loss.
- ▶ Small, red, spider-like blood vessels on the skin.
- ▶ Confusion or problems thinking.
- Loss of interest in sex.
- Swollen stomach or ankles.
- A longer than normal amount of time for bleeding to stop.

### How do you know if you have hepatitis C?

The only way to know if you have hepatitis C is by a medical exam. Blood tests can tell you:

- If it is acute or chronic infection.
- If you have recovered from infection.
- If you could benefit from vaccination for hepatitis A and B.

In some cases, your health care provider (HCP) may take a liver biopsy. A needle is used to remove a tiny piece of liver. This will help to know the degree of liver damage.

### How is it treated?

Chronic Hepatitis C is curable. If you have chronic hepatitis C infection, your HCP will examine you for liver problems. Talk to your HCP about treatment that can:

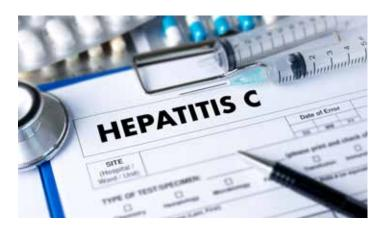
- ▶ Clear the virus from the body.
- ▶ Slow down or prevent liver damage.
- Lower the chance of getting cirrhosis and liver cancer.

Talk with your HCP about all options before treatment. Treatment may not be for everyone. Some patients might not need it. Others might not be able to be treated due to other medical problems.

### What can happen if hepatitis C is not treated?

Of every 100 persons infected with HCV, approximately:

- ▶ 75–85 will go on to develop chronic infection.
- ▶ 60–70 will go on to develop chronic liver disease.
- ▶ 5–20 will go on to develop cirrhosis over a period of 20–30 years.



1–5 will die from the consequences of chronic infection (liver cancer or cirrhosis) Chronic hepatitis C infection is the leading cause of liver cancer and cirrhosis in the U.S. Cirrhosis is scarring of the liver which causes it to not work well. Both liver cancer and cirrhosis can be fatal. A liver transplant may be needed if chronic hepatitis C causes the liver to fail.

### If you have hepatitis C:

- See your HCP regularly.
- ▶ Tell current and recent sex partners.
- Get vaccinated against hepatitis A and B.
- Get plenty of rest.
- ▶ Eat healthy foods.
- Drink plenty of fluids.

- Avoid drinking any alcohol. There are ways to help you stop drinking alcohol at: www.hepatitis. va.gov/patient/alcohol/what-you-can-do. asp or https://www.mentalhealth.va.gov/resvatreatmentprograms.asp.
- ▶ Check with your HCP before taking:
  - Prescription drugs.
  - Vitamins and supplements.
  - Over-the-counter drugs.
- Avoid spreading hepatitis C to others by:
  - Having safer sex and using condoms during all sexual contact.
  - Not sharing used or unclean needles and sex toys.
  - Not donating blood, blood products, or organs.
  - Cleaning all blood spills even those that have already dried. Use a mixture of bleach and water (one part household bleach to 10 parts water).
     Even dried blood is a risk to others.
  - Not sharing personal care items like razors, toothbrushes, nail clippers or earrings.
  - Not sharing glucose-monitoring equipment.
  - Asking your sexual partner(s) to be tested for hepatitis C (and perhaps other infections).

If you have hepatitis C, you can prevent liver damage by not drinking alcohol. Get vaccinated for hepatitis A and B.

### How can you avoid hepatitis C?

Right now there is no vaccine to protect you against hepatitis C. You can take steps to protect yourself:

- Never share needles, syringes, water, or "works" for intravenous drug use, to inject steroids, or cosmetic substances
- Get vaccinated against hepatitis A and B if you use drugs.
- Consider VA substance use and recovery services if you use drugs.
- ▶ Handle needles and other sharp objects safely.
- Do not use personal items that may have come into contact with an infected person's blood.

- Do not get tattoos or body piercings from an unlicensed facility or in an informal setting.
- Wear gloves if you have to touch another person's blood. Always clean hands after removing gloves.
- ► Have safer sex. Each time you have sex use a condom.



#### Learn more:

Department of Veterans Affairs (VA):

Hepatitis C Basics

www.hepatitis.va.gov/patient/basics/hepatitisC-index.asp

Hepatitis C medications: A review and update for patients

National Institute of Allergy and Infectious Diseases (NIAID/NIH):

Hepatitis C

www.niaid.nih.gov/topics/hepatitis/hepatitisC/Pages/Default.aspx

Centers for Disease Control and Prevention (CDC):

Hepatitis C Information for the Public

www.cdc.aov/hepatitis/C/

National Institute of Diabetes and Digestive and Kidney Diseases (NIDDK/NIH):

What I need to know about Hepatitis C

diaestive.niddk.nih.gov/ddiseases/pubs/hepc\_ez/



A genital yeast infection is caused by a fungus called candida. Although more common in women, men can get yeast infections.

## Genital Yeast Infection

### How is it spread?

A yeast infection is not a sexually transmitted disease. Men can get a genital yeast infection from unprotected sex with a partner who has a yeast infection. It is easier to get a yeast infection if:

- You use antibiotics.
- You have diabetes.
- ▶ Your immune system is weak.

### What are signs of yeast infection?

• Redness, itching or burning at the tip of the penis.

### How do you know if you have it?

Your health care provider (HCP) can examine you. S/he will look for signs of infection and may collect samples for lab tests.



#### How is it treated?

Yeast infections in men are treated with over-thecounter antifungals. See your HCP if signs don't go away or they reoccur.

### What can happen if you don't get treated?

Signs of infection may get worse. It can lead to balanitis — inflammation of the head of the penis.

### How can you avoid a yeast infection?

Refrain from sexual contact until all signs of the infection are gone. Ask your sex partner(s) to see an HCP for an exam.

### **Learn more:**

The Mayo Clinic:

Male Yeast Infections: Can I get it from my girlfriend? http://www.mayoclinic.org/male-yeast-infection/expert-answers/faq-20058464?FLUSHCACHE=0

National Institutes of Health:

Yeasts and Circumcision in the Male https://www.ncbi.nlm.nih.gov/pmc/articles/PMC1045367/



# Urinary Tract Infection (UTI)

The organs that can be infected include:

- ▶ Bladder (common) Stores urine.
- ▶ Urethra (common) The tube that carries urine from the bladder out of the body.
- ▶ Kidneys Collect waste from blood to make urine.
- ▶ Ureters Move urine from the kidneys to the bladder.

UTIs cannot be spread between people.

### How is it spread?

The foreskin of the uncircumcised penis makes it easier for germs to get trapped and enter your urinary tract. Besides age, your risk for UTIs can be increased by:

- Sexual intercourse, especially anal sex.
- When urine stays in the bladder too long.
- Problems emptying the bladder fully.
- Diabetes.
- ▶ Kidney Stones.
- ▶ Having a tube that drains urine from the bladder.
- Obesity.
- ▶ An enlarged prostate gland or an infected prostate (prostatitis).



### What are signs of UTIs in men?

### UTIs in the bladder and urethra may cause:

- Urge to urinate often, but not much urine comes out.
- ▶ Burning, stinging or pain with urination.
- Discharge/fluid seeping from the penis.
- ▶ Heavy feeling in the lower belly.
- Waking in the night to urinate.

### Other signs of UTI may include:

- Pain or pressure in the lower back or sides.
- Rectal Pain.
- Urine that smells bad or looks dark, cloudy, or red.
- Tiredness, fever and chills.

### How do you know if you have a UTI?

A health care provider (HCP) can examine you for UTIs. A urine sample will be tested. Other tests may be done if your HCP thinks it has spread, or if you have had many UTIs. You may be asked about:

- ▶ Signs of your UTI.
- Past UTIs
- Sexual Contact.
- Other health conditions, such as diabetes.

Men who are uncircumcised are at higher risk for UTIs. Bacteria can build up easily in the folds of the extra skin on the penis. Also, men who engage in anal sex are more at risk.

### How is it treated?

UTIs are treated and cured with antibiotics. Always finish treatment. If treated quickly, most UTIs do not cause serious problems. You may need longer treatment or a different antibiotic if you:

- Have UTIs often.
- Have diabetes.
- ▶ Have a UTI that has spread to your kidneys.

### If you have a UTI:

- Always finish antibiotic treatment.
- Return to your health care provider if:
  - Signs don't go away.
  - Signs come back.
  - Signs get worse.
  - You have more or different signs of UTI.

UTIs in the bladder and urethra that are not treated can spread to the kidneys and cause serious illness.

### How can you avoid UTIs?

- Urinate when you have the urge.
- Don't hold in urine for a long time.
- Urinate before and after having sex.
- Drink plenty of fluids.
- Clean your genital area every day, especially after having sex.
- Use barriers such as condoms during sex.

To reduce UTIs, some HCPs suggest showers instead of baths

### **Learn more:**

National Institute of Diabetes and Digestive and Kidney Diseases (NIDDK/NIH):

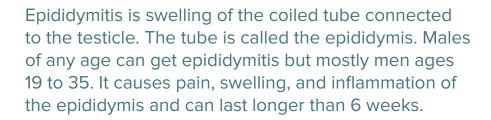
**Urinary Tract Infections in Adults** 

www.kidnev.niddk.nih.gov/kudisegses/pubs/utigdult/

U.S. National Library of Medicine:

Urinary tract infection - adults

www.nim.nin.gov/meaiinepius/ency/article/000521.ntm



# Epididymitis

#### What causes it?

- A bacterial infection from the urethra, the prostate, or the bladder.
- ▶ Gonorrhea and chlamydia infections.
- **E. coli** and similar bacteria (mostly in elderly men and children).
- ▶ Some medicines such as amiodarone.
- Trauma to the groin.

In older men, acute epididymitis may be due to a recent prostate biopsy or urinary tract procedure or surgery. It can also be due to sexual contact and from a weak immune system.

# What increases your risk?

- ▶ History of prostate or urinary tract infections.
- ▶ Enlarged prostate.
- ▶ Being uncircumcised.
- Recent surgery.
- Past structural problems with your urinary tract.
- Regular use of a urethral catheter.
- Sexual intercourse with more than one partner while not using condoms.



# What are signs?

- ▶ Epididymitis may start with a low fever, chills and a heavy feeling in the testicle area:
  - The area will get more sensitive to pressure and become painful as it progresses.
  - This infection can easily spread to the testicles.

#### Other Signs:

- ▶ Blood in the semen.
- Discharge from the penis.
- Pain or discomfort in the lower abdomen or pelvis.
- ▶ Enlarged lymph nodes in the groin.
- ▶ Fever (less common).
- Lump on testicle.
- Pain during sex.
- Pain or burning during ejaculation and urination.
- ▶ Swelling of the scrotum.
- ▶ Tender, swollen, and painful groin area.
- Testicle pain.

# How do you know if you have it?

The only way to know if you have epididymitis is by getting a medical exam. Your health care provider (HCP) may:

- examine you for signs of infection.
- do an ultrasound or nuclear scan of the testicles.
- run lab tests for bacteria.

If caused by sexually transmitted bacteria, partners of men with epididymitis will need treatment.



## How is it treated?

- Antibiotics.
- ▶ Pain or anti-inflammatory medications.
- Lying down with your scrotum elevated.
- Applying ice packs to the painful area.
- Wearing an athletic supporter.
- Avoiding lifting heavy objects.
- Avoiding sex until your infection has cleared.

Follow-up with your health care provider to make sure it is gone, especially if the signs fail to improve within 72 hours of starting treatment.

# If it gets worse

Most often, Epididymitis improves with antibiotic treatment and does not cause other health problems. However, it may return and cause:

- An abscess in the scrotum.
- Infected testicles.
- Chronic epididymitis.
- Opening on the skin of the scrotum.
- Death of the testicular tissue due to lack of blood flow.
- Infertility (rare).

# If you have it:

- Always finish antibiotic treatment, even if the signs of it go away. Know that it may take several weeks for the tenderness to disappear.
- ▶ Talk to sex partners about getting treatment if you got it from sexual contact.
- Sudden and severe pain in the scrotum is a medical emergency. You need to be seen by your provider right away.



# How can you avoid it?

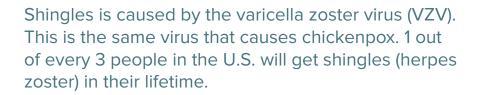
- Avoid sexual contact.
- Have safer sex.
  - Reduce the number of sexual partners.
  - Condoms, when used correctly, can reduce the risk of getting and spreading STDs, bacteria, and viruses. However, condoms may not cover all infected areas. Each time you have sex use a condom (male or female type):
    - During vaginal sex.
    - During anal sex.
    - During oral sex.
  - Have sex with only one partner who does not have sex with others.



## Learn more:

Epididymitis - CDC 2015 Sexually Transmitted Diseases Treatment Guidelines Sheet http://www.cdc.gov/std/tg2015/epididymitis.htm

Epididymitis - Medline Plus - U.S. Library of Medicine http://www.nlm.nih.gov/medlineplus/ency/article/001279.htm



# Shingles (Herpes Zoster)

If you have had chickenpox, you can get shingles. Even children can get shingles. For some people over age 60, shingles will cause severe pain which can last for months, even years.

#### Who is at risk?

You have a high risk of getting shingles if:

- Your immune system doesn't work well.
- You have human immunodeficiency virus (HIV).
- You take drugs that suppress your immune system.

Most people have just one outbreak of shingles in their lifetime, but some can have more.

There are about 1 million cases of shingles every year in the U.S.

# What are signs of shingles?

- Most get a painful rash or blisters on one side of the body. These scab over in 7-10 days and clear in 2-4 weeks.
- There can be pain, itching or tingling in the rash/blister area. This can happen 1-5 days before it can be seen.
- ▶ The rash/blister can occur:
  - in a single patch or a stripe around the left side of the body.
  - in a single patch or a stripe around the right side of the body.
  - on one side of the face.
- In rare cases, the rash can look like chickenpox.

# What can happen if you have it for a long time?

- Shingles that occurs on the face or scalp can affect the eye and cause a loss of vision.
- Rarely, it can lead to pneumonia, hearing problems, brain inflammation, and even death.

Shingles is less contagious than chickenpox. The chance of spread is very low if the rash/blister is covered.

#### Other signs that are not always present may include:

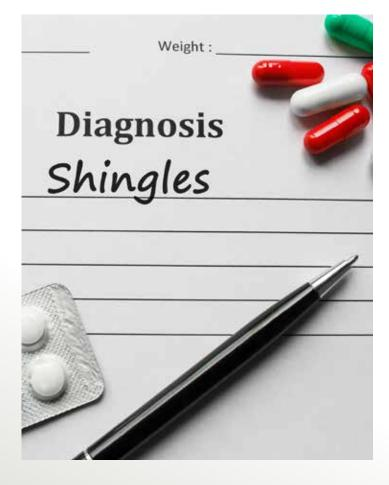
- Fever.
- Headache.
- General ill feeling.
- Joint pain.
- Muscle weakness.

# Can I give it to someone else?

The virus that causes shingles can be spread from a person with active shingles to a person who has never had chickenpox. The person exposed may get chickenpox but not shingles.

The virus is spread by direct contact with fluid from the blisters caused by shingles.

- Shingles does not spread before the blisters appear.
- When the blisters dry up (crust over) the person can no longer spread the virus.



# If you have shingles:

- Keep the rash/blisters covered.
- Avoid touching or scratching the rash/blisters.
- Wash your hands often to prevent the spread of the zoster virus.
- Avoid contact with these people until the rash/blisters is crusted:
  - Pregnant women who have never had chickenpox or the chickenpox vaccine.
  - Children under the age of one.
  - Old children who have not been vaccinated for chickenpox.
  - Premature or low birth weight infants.
  - Those with weak immune systems.
  - Those undergoing chemotherapy.
  - Those who have had an organ transplant.
  - Those with human immunodeficiency virus (HIV) infection.

# Can shingles be prevented?

Talk with your healthcare provider (HCP) about the shingles zoster vaccine.

#### What is the treatment?

Antiviral medicines such as acyclovir, valacyclovir, and famciclovir can reduce the length and severity of shingles. For best effect, these must be started as soon as possible after the rash/blister appears. Contact your HCP as soon as possible.

#### Other treatments:

- Medicines for pain.
- Antihistamines for itching.
- Wet compresses, Calamine Lotion, and Colloidal oatmeal baths for itching.

Shingles usually clears in 2-3 weeks.

## **Learn more:**

Department of Veterans Affairs (VA):

My HealtheVet Veterans Health Library – Health Encyclopedia http://www.veteranshealthlibrary.org/Encyclopedia/142,89203\_VA

Centers for Disease Control and Prevention (CDC):

Shingles (Herpes Zoster)

http://www.cdc.gov/shingles/index.html

Fact Sheet on Shingles

http://www.cdc.gov/vaccines/hcp/patient-ed/adults/downloads/fs-shingles.pdf

National Institute of Health-Senior Health:

About Shingles

http://nihseniorhealth.gov/shingles/aboutshingles/01.html

U.S. National Library of Medicine – Medline Plus:

Shingles

http://www.nlm.nih.gov/medlineplus/ency/article/000858.htm



# Why have safer sex?

Safer sex can reduce your exposure to sexually transmitted diseases (STDs). STDs are spread by sexual contact with an infected person. This occurs through vaginal, anal or oral sex, and genital touching. Having safer sex is one of the best ways to protect yourself from STDs. The only way sure way of avoiding STDs is to not have any sexual contact.

#### How are barriers used?

- Use each time you have sex. They can be made of plastic or latex and protect against viral and bacterial STDs. Use for:
  - Vaginal sex.
  - Anal sex.
  - Oral sex.
- ▶ Talk to your partner about using barriers before sex.
- Know that alcohol and drugs can alter how you think about if, when, or how to use barriers.
- Agree what type to use: male or female condoms, dental dams or other barriers.
  - Make sure to have these on hand if there is any chance you may have sex.

#### Male Condoms

- Use for oral, anal or vaginal sex.
- ▶ Choose lubricated latex condoms:
  - "Lambskin" condoms do not block HIV or other STDs.
  - If you have allergies to latex, choose polyurethane (plastic) condoms.
- Use before date expires.
- ▶ Store in a cool, dry place.
- Use a new condom for each sex act, from start to finish.
- Make sure there are no holes in the package.
- Check the condom for rips or signs of damage like brittleness or stickiness.
- ▶ Place the condom only on the erect penis.
- ▶ Hold onto the tip as you unroll it down the penis shaft.
- ▶ Use a water-soluble lubricant (e.g., ID Glide, K-Y Jelly, Slippery Stuff, Foreplay, Wet, and Astroglide) after it is on. This prevents the condom from breaking.
  - Do not use petroleum jelly, massage oils, mineral oil, cooking oil, body lotions, butter, Crisco, Vaseline, or hand creams as lubricant. These can weaken condoms.
- Remove the condom after ejaculation, but before the penis gets soft. Avoid spilling ejaculate.
- If it breaks, remove it. Put on a new one.
- Use on sex toys such as dildos or vibrators that are shared:
  - Use new ones for each partner.
  - Clean sex toys after each use.

Condoms kept in a wallet, stored somewhere warm, or that have been washed in the washer should not be used.

#### **Female Condoms**

- Use during vaginal sex.
- Note its shape is not like the male condom.
- ▶ Made of a plastic called polyurethane.
- Use before the expiration date.
- Store in a cool, dry place.
- Use a new one for each sex act, from start to finish.
- Make sure there are no holes in the package.
- Check the condom for rips or signs of damage like brittleness or stickiness.
- Put on lubricant before inserting the condom.
  - Female condoms are already lubricated.
  - Water or oil-based lubes can be used.
  - Put lube on the inside and outside of the condom.
- Put it in the vagina no more than eight hours before having sex and before the start of any sexual contact.
- Squeeze the ring of the closed end and insert into the back of the vagina. Keep the open end outside of the vagina, covering the lip area.
- If the outer ring slips into the vagina, or if the penis goes outside of the condom pouch, remove and replace it.
- After sex, remove it by twisting the outside ring to trap any fluid before standing up. Throw it in the trash.



Both male and female condoms can be found without co-pay at the VA pharmacy.

#### **Dental Dams**

Dental dams are a square piece of latex (rubber) found at surgical supply stores. Use dental dams for vaginal or anal contact during oral sex.

#### **Other Barriers**

Other barriers listed below can also be used to make oral sex safer. These work by reducing contact between blood or fluids and the mouth. Place over the opening to the vagina or anus During oral sex.

- A natural latex sheet.
- A "cut open" male condom.
- Plastic cling wrap (may be safe but has not been proven).

#### Learn more:

Veterans Health Library:

Safer Sex

http://www.veteranshealthlibrary.org/Search/142,41502\_VA

Centers for Disease Control and Prevention (CDC):

Condom Fact Sheet In Brief

www.cdc.gov/condomeffectiveness/brief.html

U.S. Department of Health and Human Services (HHS), Office on Women's Health:

Sexually transmitted infections (STI) fact sheet

https://www.womenshealth.gov/mens-health/sexual-health-for-men/sexually-transmitted-infections.html

U.S. National Library of Medicine:

Safer Sex

https://medlineplus.gov/ency/article/001949.htm



A cold is an infection of the nose, sinuses, and/or throat. There are more than 200 types of viruses that can cause a cold. A virus is a type of germ that causes infections. In the U.S., most colds occur in the Fall and Winter.

# How is it spread?

Most people get a cold from a person who has a cold. A cold virus spreads easily. For example: when a person with a cold sneezes, coughs, talks, or laughs, the virus can spread into the air as droplets. These droplets can spread to people as they breathe and to surfaces up to 6 feet away. Cold viruses can spread to your hands if you touch anything that has the virus on it. If you then touch your eyes, nose, or mouth, you can get the cold virus.

# What are signs of a cold?

- ▶ Stuffy or runny nose.
- ▶ Sneezing.
- Sore throat.
- Doughing.
- ▶ Headache (mild).
- Muscle aches and pains (mild).
- ▶ Chest discomfort (sometimes).
- ▶ Tiredness (sometimes).
- Fever (rare).

Flu vs. Cold: Know the Difference

Symptoms	Flu	Cold
Fever	Usual – 100°F or higher	Rare
Chills	Common	Uncommon
Body or muscle aches	Common – can be severe	Uncommon or mild
Headache	Common – can be severe	Uncommon
Feeling tired and weak	Common – can be severe	Sometimes – usually mild: you don't feel tired
Cough	Common – can last 2-3 weeks	Common – mild to moderate hacking
Sneezing	Sometimes	Common
Runny or stuffy nose	Sometimes	Common
Sore throat	ore throat Sometimes Common	
Chest discomfort	Common – can be severe	Sometimes – can be mild to moderate

# How can you feel better if you have a cold?

- Get plenty of rest.
- Consider the use of over-the-counter drugs. Note: not all over-the-counter drugs are safe for children. Find more on drugs safe to give children at: <a href="https://www.cdc.gov/getsmart/antibiotic-use/symptom-relief.html#d">www.cdc.gov/getsmart/antibiotic-use/symptom-relief.html#d</a>.
- Use a clean humidifier to help relieve congestion.
- Soothe a sore throat with ice chips, throat spray, or lozenges (do not give lozenges to young children).
- ▶ Gargle with warm salt water.
- Do not smoke.
- Avoid second-hand smoke.

# If you have a cold?

- Clean hands often with soap and water or alcohol hand cleaner.
- Cough or sneeze into a tissue or into your sleeve.
- Don't share eating or drinking utensils, hand towels or toothpaste.
- ▶ Stay at home if possible.
- Drink plenty of non-caffeinated fluids, such as water, teas, broths, and sports drinks.
- ▶ See your health care provider if your:
  - Temperature goes over 100.4°F.
  - Symptoms last over 10 days.





# How can you avoid a cold?

- Limit or avoid people who are at risk.
- ▶ Clean hands often.
- ▶ Eat the right foods and get enough sleep to stay healthy.

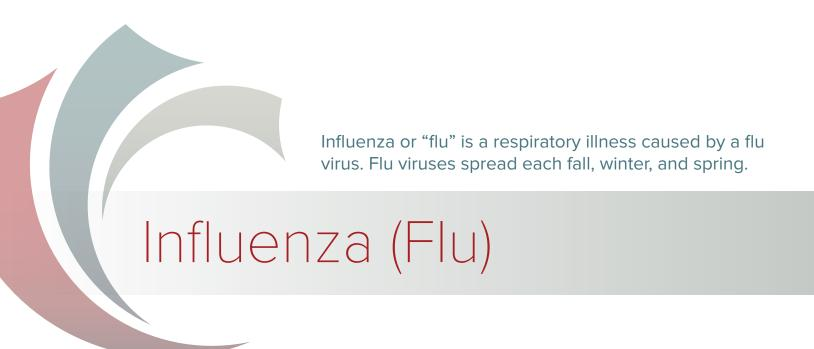
# **Learn more:**

Centers for Disease Control and Prevention (CDC):

Common Cold and Runny Nose

www.cdc.gov/getsmart/antibiotic-use/URI/colds.html

Get Smart: Know When Antibiotics Work – Symptom Relief



Young (infants) and the very old are most at risk for severe illness from seasonal flu. In the U.S., about 3,000 to 49,000 people die yearly from seasonal flu. The Centers for Disease Control and Prevention (CDC) recommends that everyone age 6 months and older get a flu shot each year.

The flu virus can live on some surfaces, such as countertops and door knobs, for up to 48 hours.

Seasonal flu is contagious from 1 day before any signs appear to up to 5 days after you get sick.

# How is it spread?

The flu virus spreads easily. For example, when a person with the flu sneezes, coughs, talks, or laughs, the flu virus can spread into the air as droplets. These droplets can spread to people and surfaces up to 6 feet away.

The flu virus can spread to your hands if you touch anything that has the virus on it. If you then touch your eyes, nose, or mouth, you can get the flu.

Flu spreads easily between people and can live for up to 2 days on some surfaces such as doorknobs, tabletops, and counters.

Flu vs. Cold: Know the Difference

Symptoms	Flu	Cold
Fever	Usual – 100°F or higher	Rare
Chills	Common	Uncommon
Body or muscle aches	Common – can be severe	Uncommon or mild
Headache	Common – can be severe	Uncommon
Feeling tired and weak	Common – can be severe	Sometimes – usually mild: you don't feel tired
Cough	Common – can last 2-3 weeks	Common – mild to moderate hacking
Sneezing	Sometimes	Common
Runny or stuffy nose	Sometimes	Common
Sore throat	Sometimes	Common
Chest discomfort	Common – can be severe	Sometimes — can be mild to moderate

# What are signs of flu?

- Fever (100°F or higher).
- ▶ Body or muscle aches.
- ▶ Headache.
- Feeling tired or weak.
- ▶ Cough.
- Sore throat.
- Runny or stuffy nose.
- ▶ Stomach symptoms (mostly in children).

# How do you know if you have the flu?

Your health care provider (HCP) can examine and test you for the flu virus.

#### How is it treated?

Your HCP may treat you with antiviral drugs. Antiviral drugs are most effective if taken within the first two days of being sick.

# If you have the flu, how can you feel better?

- Stay home.
- Rest.
- Drink fluids.
- Take medicines for fever such as acetaminophen (e.g. Tylenol®) or ibuprofen (e.g. Advil® or Motrin®).
- Call your healthcare team within 48 hours for advice about what to do next
  - Antiviral medicines may reduce flu symptoms if started within 48 hours of your first symptoms.

# What can happen if the flu gets worse?

Most people with the flu will not need medical care or antiviral drugs. Most will recover in less than two weeks. Even healthy people can have severe illness from the flu. Adults should get medical help right away if they have:

- In Shortness or breath or wheezing.
- ▶ Coughing up blood.
- ▶ Pain or pressure in your chest when breathing.
- Chest pain, especially if you have heart disease like angina or congestive heart failure.
- Trouble with balance, walking or sitting up, or becoming confused.

#### Over time, flu can lead to:

- Pneumonia.
- Bronchitis.
- ▶ Sinus and ear infections.

Flu can also make other health problems worse. Those with asthma may have more asthma attacks. Those with heart problems may also get worse. Flu can cause severe illness and even death in:

- ▶ Children under 5, more so those under age 2.
- Adults 65 years of age or older.
- Pregnant women.
- Those who have medical conditions such as:
  - Asthma.
  - Diseases of the brain or muscles such as brain injury, muscular dystrophy, cerebral palsy and stroke.
  - Chronic lung disease, such as emphysema (COPD) and cystic fibrosis.
  - Heart disease.
  - Blood diseases such as sickle cell disease.
  - Gland diseases such as diabetes.
  - Kidney diseases.
  - Liver diseases.
  - Weak immune system due to disease or medicines, such as people with HIV/AIDS, cancer, or those on chronic steroids.

- People younger than 19 years of age who are taking aspirin pills long-term.
- Those who are obese.
- American Indians and Alaskan Natives.

These people should alert their HCP if they get signs of the flu. They may need early treatment.

Use this flow-chart to help decide how to best handle the flu: www.publichealth.va.gov/docs/flu/flu\_selfassess\_flowchart.pdf.

People who are more likely to have severe illness from the flu should talk to their HCP about taking antiviral drugs if they get the flu.





# If you have the flu:

- Clean your hands often with soap and water or alcohol hand cleaner.
- Cough or sneeze into a tissue or into your sleeve.
- Do not share eating or drinking utensils, hand towels or toothpaste.
- Stay home until 24 hours after their fever is gone except to get medical care.
- Avoid contact with others.
- Drink plenty of fluids, such as water, herbal teas, broths, and sports drinks.
- Do not smoke.

Learn more:

Avoid second-hand smoke.

# How can you avoid the flu?

- ▶ GET A FLU SHOT each year. Everyone 6 months of age and older should get a flu shot each year because flu virus can change from one year to the next.
- Dean hands and surfaces often.
- Limit or avoid contact with people who are sick.

The best way to avoid the flu is to get a flu shot each year.

# Department of Veterans Affairs (VA): Seasonal Flu www.publichealth.va.gov/flu Centers for Disease Control and Prevention (CDC): Seasonal Influenza (Flu) www.cdc.gov/flu U.S. Department of Health and Human Services (HHS): What You Should Know about Flu Antiviral Drugs www.flu.gov/news/blogs/blog20110211.html National Institute of Allergy and Infectious Diseases (NIAID/NIH): Flu (Influenza) https://www.niaid.nih.gov/diseases-conditions/influenza



# Pneumonia

# Pneumonia may be caused by:

- ▶ Bacteria. Pneumococcus, a type of bacteria, causes pneumococcal pneumonia, the most common type of bacterial pneumonia.
- Viruses. Influenza (flu) virus is one of the most common causes of viral pneumonia.
- Fungi (rare).
- Parasites (rare).

# How is it spread?

- When a person with pneumonia sneezes, coughs, talks, or laughs, germs can spread into the air.
- ▶ The germs can spread to people and surfaces up to 6 feet away.
- Germs can spread to your hands if you touch anything that has the germs on it.
- If you then touch your eyes, nose or mouth before cleaning your hands, the germs can get into your body and you might get pneumonia.
- Can occur after contact with germs in your community or during a stay in a healthcare facility.

#### Who is at risk?

- ▶ Adults age 65 years or older.
- ▶ Persons with certain chronic illnesses or conditions including asthma, diabetes or heart disease.
- Persons with a weakened immune system.
- Smokers.
- ▶ Children younger than 5 years of age.

# What are signs of pneumonia?

- Cough (sometimes with thick, creamy, or bloody mucus).
- Fever.
- Chills.
- Tiredness.
- Confusion.
- ▶ Rapid breathing or shortness of breath.
- ▶ Chest pain.
- Loss of appetite.
- ▶ Headache.
- Nausea and vomiting.

# How do you know if you have pneumonia?

A health care provider can look for pneumonia by:

- Asking questions about your symptoms.
- Listening to your lungs.
- ▶ Taking a chest X-ray.
- ▶ Taking a blood or mucus sample.

More tests may be done if it gets worse or if you have other health problems.



## How is it treated?

- **Bacterial pneumonia** is treated with antibiotics.
- Viral pneumonia can be treated with antiviral drugs.

Mild cases of pneumonia can be treated at home with medicine and rest. Most severe cases are treated in a hospital. In addition to medicine, oxygen and other methods may be used to support breathing and body functions.

# What can happen if pneumonia gets worse?

- ▶ The lungs cannot send enough oxygen to the body.
- ▶ Pus pockets and fluid can form around the lung.
- Infection can spread to other areas of the body.
- In severe cases, pneumonia can cause death.

Pneumonia causes about 1 million hospitalizations and about 50,000 deaths a year.

# If you have pneumonia:

- ▶ Always finish treatment.
- Clean your hands often with soap and water or alcohol hand rub.
- Cough or sneeze into a tissue or into your sleeve.
- ▶ Do not share eating or drinking utensils, hand towels or toothpaste.
- Do not smoke.
- Clean surfaces often such as:
  - Countertops.
  - Refigerator and freezer handels.
  - Doorknobs.
  - Light switches.



# How can you avoid pneumonia?

- Get vaccinated. Discuss pneumococcal vaccine options with your health care provider.
- Keep your hands clean with soap and water or alcohol hand rub.
- Limit or avoid contact with people who are sick.
- Keep healthy. Eat the right foods and get enough sleep.

#### Learn more:

Centers for Disease Control and Prevention (CDC):

Pneumonia Can Be Prevented - Vaccines Can Help www.cdc.gov/Features/Pneumonia/

Pneumococcal Vaccination

www.cdc.gov/vaccines/vpd-vac/pneumo/default.htm

Podcasts at CDC: Preventing Pneumonia

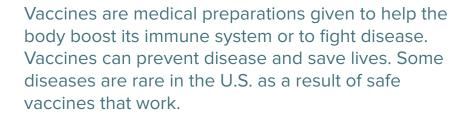
www2c.cdc.gov/podcasts/player.asp?f=268703

U.S. National Library of Medicine:

Pneumonia

www.nlm.nih.gov/medlineplus/ency/article/000145.htm

Men's Health: A Guide to Preventing Infections



# Vaccines

# What types of vaccines are available?

- ▶ Chicken Pox (Varicella).
- Influenza (Seasonal Flu).
- ▶ Hepatitis A.
- ▶ Hepatitis B.
- ▶ Haemophilus influenza Type B (Hib).
- ▶ Human Papillomavirus (HPV).
- ▶ Measles/Mumps/Rubella.
- Meningococcal.
- Pertussis (whooping cough).
- Polio.
- ▶ Shingles.
- Pneumococcal.
- ▶ Tetanus/Diphtheria.

Your health care provider (HCP) can help you decide which vaccines to receive. Read more about vaccines in the *Immunization Schedules for Adults*.

In the 19th and early 20th century illnesses such as whooping cough (pertussis), measles, mumps and German measles struck hundreds of thousands of people in the United States, mostly children. Tens of thousands of people died.

#### Are vaccines safe?

Vaccines are some of the safest medical products. Before approved by the U.S. Food and Drug Administration (FDA), vaccines are tested many times by scientists. Their goal is to ensure that vaccines are effective and safe. Vaccines are the best defense we have against diseases; however, no vaccine is 100% safe or effective for everyone. People don't react to vaccines the same way. Talk to your health care provider (HCP) about vaccines. Talk about any possible side effects. Vaccines are held to the highest standard of safety. The benefits of getting a vaccine far outweigh the risks.

#### In the U.S.:

- Vaccine supplies are the safest, most effective in history.
- ▶ Vaccines are tracked for safety and effectiveness.
- Vaccines are tested over and over.
- Vaccine makers use strict production standards.
- The Department of Health and Human Services (HHS) and three federal agencies work on vaccine safety:
  - Centers for Disease Control and Prevention (CDC).
  - National Institutes of Health (NIH).
  - Food and Drug Administration (FDA).
- Scientists from FDA and CDC work closely to track reports of vaccine side effects (adverse events). The Veterans Health Administration tracks side effects in its facilities as well.
- A Vaccine Information Statement (VIS) is given to those who get a vaccine. It:
  - Explains vaccine benefits and risks.
  - Is handed out before each dose of certain vaccines.
  - Is available in Spanish and other languages at http://www.cdc.gov/vaccines/hcp/vis/index.html.

Vaccines are the most effective tool we have to prevent some diseases.

#### Are vaccines effective?

Most childhood vaccines build immunity about 90 - 100% of the time. None are perfect. Each vaccine has its own degree of effectiveness. History shows that disease drops when a new vaccine released. Vaccines work best when most members of a community get it—the more people vaccinated, the lower the risk of exposure to disease.

Immunity is when your body can avoid infection or disease.

# How do vaccines work with your immune system?

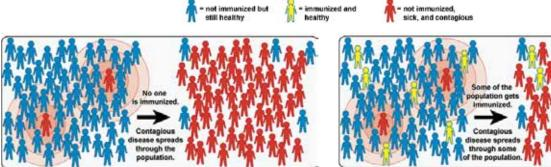
- When germs, such as bacteria or viruses, invade the body, they attack and multiply. This is called an infection. Infection can cause illness and disease.
- Vaccines help your body's immune system (natural defenses) prepare to fight germs and infection.
- When vaccinated, your immune system attacks the harmless vaccine and prepares for future infections.
- When the infection comes along, your body will quickly know how to stop it. You may never feel sick. Or you may have a milder illness than you would have if you hadn't been vaccinated.

# How do vaccines protect you and your community?

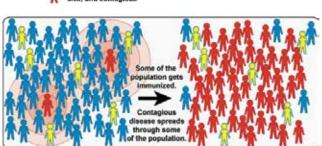
Vaccines can prevent disease and save lives. If enough people get vaccinated, large outbreaks of disease can be avoided. This is known as "community" or "herd" immunity. Herd immunity helps protect people who cannot be vaccinated. These include infants and people with certain types of weakened immune systems. Herd immunity is found for many conditions, such as:

- Influenza.
- Measles.
- Mumps.
- ▶ Rotavirus (stomach and intestinal).
- ▶ Pneumococcal disease.
- Pertussis (whooping cough).
- Polio.
- ▶ Rubella (German measles).

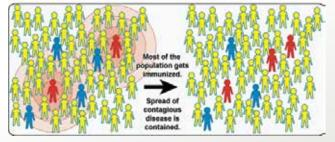
Your HCP should have a record of all the vaccines have been given. You should also keep a record.



A community in which no one is immunized and an outbreak occurs.



Some are immunized but not enough for herd immunity.



Herd immunity – enough people are immunized, protecting most in the community.

Image Source: The National Institute of Allergy and Infectious Diseases (NIAID) at: www.vaccines.gov



#### **Learn more:**

Centers for Disease Control and Prevention (CDC):

Key Facts about Seasonal Flu Vaccine

www.cdc.gov/flu/protect/keyfacts.htm

Vaccines & Preventable Diseases

http://www.cdc.gov/vaccines/vpd-vac/vaccines-list.htm

Vaccines and Immunizations Safety

http://www.cdc.gov/vaccines/vac-gen/safety/default.htm

Immunization Schedules

http://www.cdc.gov/vaccines/schedules/index.html

Immunizations for Infants and Toddlers

www.cdc.gov/vaccines/parents/infants-toddlers.html

**Pregnant Women and Vaccines** 

http://www.cdc.gov/vaccines/adults/rec-vac/preanant.html

U.S. Department of Health and Human Services (HHS):

Preventing Seasonal Flu with Vaccination

https://www.cdc.gov/flu/protect/vgccine/index.htm

Vaccines, Who & When: Adults

www.vaccines.gov/who\_and\_when/adults/index.htm

U.S. National Library of Medicine:

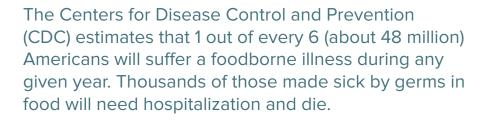
Medline Plus - Vaccines (immunizations) - overview

http://www.nlm.nih.gov/medlineplus/ency/article/002024.htm

Department of Veterans Affairs (VA): Public Health:

Vaccines and Immunization

http://www.publichealth.va.gov/vaccines.asp



# Food & Water Safety

# What are the signs of illness from food?

- Diarrhea.
- Fever.
- Vomiting.
- ▶ Abdominal cramps.
- Dehydration.

# How is food handled safely?

- ▶ Be smart when buying groceries (see section on next page).
- ▶ Keep hands, surfaces, and foods clean.
- ▶ Store foods in the right containers.
- ▶ Store foods at the right temperature.

- ▶ Thaw and prepare frozen foods as recommended.
- ▶ Follow specific preparation techniques.
- ▶ Recognize serving principles.
- Use good judgement when eating out.

#### Tips for the outdoorsman:

- Field dress, butcher, and store wild game using clean processes.
- Learn to how to safely select, clean, and store fish and shell fish.
- Select and clean wild produce with care. Discard any damaged or insect infested fruits, vegetables or game.

You can't see, smell, or taste harmful bacteria that may cause illness.

# When buying groceries:

- Visit the refrigerated or frozen section last.
- Keep raw meat, poultry, fish and shellfish separate from fruits and vegetables while shopping.
- ▶ Keep raw foods separate from ready-to-eat foods.
- Do not buy food if the package is torn, damaged or leaking.
- Do not buy foods after the "Sell-By" or "Use-By" dates.
- Use insulated coolers if traveling or delaying your trip home.

# When hunting and gathering:

- Do not gather, handle or eat wild game that seems ill or abnormal. Do not take any part of their body, including antlers.
- Wash hands and wear gloves while cleaning wild game.
- Do not eat or drink while gathering or cleaning game.
- Discard the entire carcass if the chest or abdomen is abnormal.
- Quickly take out intestines to prevent leakage. Game meat with leakage should be cut away. Meat touched by leakage should not be eaten by people or pets.

The American Veterinary Association provides information for hunters at: <a href="https://www.avma.org/public/Health/Pages/Disease-Precautions-for-Hunters.aspx#protecting">https://www.avma.org/public/Health/Pages/Disease-Precautions-for-Hunters.aspx#protecting</a>.

Check the temperature of your refrigerator and freezer with an appliance thermometer. The refrigerator should be at 40 °F or below and the freezer at 0 °F or below.

# Clean hands, surfaces, and foods

- ▶ Keep hands clean.
- Wash hands using hot soapy water after contact with raw meat, poultry, seafood, or unwashed fruits or vegetables.
- Wash hands before and after handling food.
- Clean hands *after* using the bathroom, changing diapers, or handling pets.
- Use separate cutting boards and knives for meats and vegetables. This avoids the spread of germs.
- Keep cutting boards, dishes, counters, utensils, and hands clean.
- Clean cutting boards and work surfaces with warm soapy water (with one tablespoon of bleach added).
- Wash fruits and vegetables before eating.





# When storing foods you should:

- ▶ Refrigerate perishable food within two hours (one hour when above 90°F).
- Store meats on the bottom shelves to avoid dripping on other foods.
- Keep meat in the original package and wrap with foil or plastic wrap before freezing.
- Remember: freezing meat does not always protect against disease.
- Cook beef, veal, lamb, or pork within three to five days.
- ▶ Cook or freeze fresh poultry, fish, ground meats, and other meats within two days.
- ▶ Store cans in a cool, clean, dry place.
- Discard dented, leaking, bulging, or rusted cans.
- Do not store food beyond expiration dates.

#### For hunters and gatherers:

- Promptly freeze, preserve, refrigerate or properly dispose of uncooked game.
- Keep uncooked wild game separate from cooked or ready-to-eat foods to avoid the spread of germs.

The Food and Safety Inspection Service, U.S.

Department of Agriculture has recommendations and information on refrigerator and freezer food storage.


Visit: www.fsis.usda.gov/factsheets/basics\_for\_handling\_food\_safely/.

# When thawing food:

- ▶ Thaw in the refrigerator.
  - Make sure thawing meat and poultry are covered.
  - Keep juices from dripping into or touching other food.
  - Refrigerator-thawed meat and poultry may be refrozen before or after cooking.
- Use cold water for quick thawing if needed.
  - Place food in a leak-proof plastic bag.
  - Submerge in cold tap water.
  - Change the water every 30 minutes.
  - Cook right away.
- Use a microwave to thaw as needed.
  - Cook food right away.

Always cook any wild game until juices are clear – follow cooking directions on all packaged meat and poultry.

The Danger Zone is the temperature that germs can grow in food. Keep food *below* 40° or *above* 140°F (4° and 60°C).



**Table 1: Safe Minimum Cooking Temperatures** 

Category	Food	Temperature (°F)	Rest Time
Cround Most 9 Most Mixtures	Beef, Pork, Veal & Lamb	160	None
Ground Meat & Meat Mixtures	Turkey & Chicken	165	None
Fresh Beef, Veal & Lamb	Steaks, Roasts & Chops	145	3 Minutes
	Chicken & Turkey (whole)	165	None
	Poultry Breasts & Roasts	165	None
Poultry	Poultry thighs, Legs & Wings	165	None
	Duck & Goose	165	None
	Stuffing (cooked alone or in bird)	165	None
	Fresh Pork	145	3 Minutes
Pork & Ham	Fresh Ham (raw)	145	3 Minutes
	Precooked Ham (to reheat)	140	None
Face 9 Face Diabase	Eggs	Cook until yolk & white are firm.	None
Egg & Egg Dishes	Egg Dishes	160	None
Laffaciana & Casasaralas	Leftovers	165	None
Leftovers & Casseroles	Casseroles	165	None
	Fin Fish	145 or cook until flesh is opaque & separates easily with a fork.	None
Seafood	Shrimp, Lobster & Crabs	Cook until flesh is pearly & opaque.	None
	Clams, Oysters & Mussels	Cook until shells open during cooking.	None
	Scallops	Cook until flesh is milky white or opaque & firm.	None

<sup>\*</sup> Table from: Safe Minimum Cooking Temperatures, www.foodsafety.gov/keep/charts/mintemp.html

# When preparing food:

- Clean your hands before and after.
  - Keep cutting boards, utensils, and countertops clean. Use hot, soapy water and mix with liquid chlorine bleach (1 tablespoon per 1 gallon of water).
  - Separate raw meat, poultry, and seafood from ready-to-eat foods.
  - Use at least two cutting boards.
  - One for raw meat, poultry, and seafood.
  - One for fresh fruits and vegetables.
  - Don't let "juice" from foods and packaging touch other foods, utensils, or surfaces.
- Use a clean plate or bowl for cooked food.
- Never use the same plate or bowl that held the uncooked or raw food. Germs from the raw food could get into the cooked food. Marinate meat and poultry in a covered dish in the refrigerator.

# When using a thermometer:

- Use a food thermometer to check that meat, poultry, and egg dishes reach a safe temperature. Refer to the chart in Table 1 or visit: <a href="https://www.fsis.usda.gov/ls\_lt\_">www.fsis.usda.gov/ls\_lt\_</a>
  <a href="mailto:Done\_Yet/Brochure\_Text/index.asp#SMIT">Done\_Yet/Brochure\_Text/index.asp#SMIT</a>.
- ▶ Follow the instructions for your food thermometer.
- Place thermometer in the thickest part of the food, not touching bone, fat, or gristle.
- Check at the end of the cooking time, but before the food is expected to be "done".
- Check the temperature in several places to make sure the food is evenly heated.
- ▶ Clean your food thermometer with hot, soapy water before and after each use.
- Large-dial oven-safe or oven-probe thermometers may be used during cooking.

Leftover food should be used within 4 days. Reheat leftovers to 165 °F.

- After cooking, allow food to "rest" before cutting or eating. "Rest" times are in Table 1.
- During the rest time, the temperature of the food will stay the same or rise. This will help destroy harmful germs.

# When serving foods:

- Keep hot food at 140°F or warmer.
- ▶ Keep cold food at 40°F or colder.
- Keep food hot with chafing dishes, slow cookers, and warming trays during parties.
- ▶ Keep food cold by nesting dishes in bowls of ice or use small serving trays. Replace them often.
- Don't leave perishable foods out for more than 2 hours at room temperature (1 hour when the temperature is above 90°F).

2 Hour Rule: Keep hot food hot and cold food cold. If food that has been left out is not eaten within 2 hours, discard it.

# When eating out:

- ▶ Choose a clean restaurant. Look for health department reports online or posted in the restaurant.
- Look around you *before* you sit down. If it's not clean think about eating somewhere else.
- Clean your hands with soap and warm water before eating. If soap and water aren't available, use alcohol hand rub to clean your hands.
- Pay close attention to the type of food and how it's prepared harmful germs can be hidden in some foods.
- Request that your food be cooked completely through especially meat, poultry, fish, and eggs.
- Make sure your hot food is piping hot and completely cooked. If lukewarm, send it back.

- Now that raw or undercooked finfish or shellfish (including oysters, clams, and mussels) are more likely to contain parasites or bacteria than foods made from cooked fish.
- Refrigerate take-out and "leftover" food within 2 hours after being served. If you will not be home within 2 hours, don't take the leftovers home with you.
- Bring take-out and "leftover" food directly home after eating out and put your leftovers in the refrigerator as soon as you arrive.
- Eat delivery food within two hours after it arrives. This prevents the growth of harmful germs.

If the food is not going to be eaten within two hours, you can keep it hot in the oven—but the temperature must be set at or above 200°F (93°C). Side dishes, like stuffing, must also be kept hot in the oven. Covering food will help keep it moist while you keep it warm. Check with a food thermometer to make sure that the inside of the food is held at a temperature 140°F (60°C).



# **Water Safety**

The U.S. has one of the safest water systems in the world. The quality and safety of tap water can vary based on the water source. Water at your home or work may come from a private well or spring, or community system. The Centers for Disease Control and Prevention (CDC) receive reports of illnesses related to drinking water such as:

- ▶ Chemicals and minerals (arsenic).
- Viruses.
- ▶ Bacteria.
- Parasites.
- Pesticide use.
- Industrial waster.

Water sources can also be made unusable by a failed septic system or from natural or man-made disasters. All U.S. public water systems follow the standards set by the U.S. Environmental Protection Agency (EPA). All water requires regular testing and disinfection. The EPA does not oversee private wells or springs. Owners using these should test their own water from time to time. Check with your local public/water works office or local health department to learn more about water testing such as:

- What to test for.
- Where to send tests.
- ▶ How often to test.
- ▶ What to do if your water is contaminated.

## Reasons to test your water:

- ongoing "stomach" problems, nausea, diarrhea.
- old pipes that might be lead or are corroded.
- water that smells or tastes odd, "smells like gasoline".
- water that is cloudy, frothy, or colored.

### Learn more:

### Department of Veterans Affairs (VA):

#### What Should I Know About Food Safety?

https://www.hiv.va.gov/patient/daily/diet/food-safety.asp

#### U.S. Department of Agriculture (USDA), Food and Safety Inspection Service:

#### Food Safety While Hiking, Camping & Boating

https://www.fsis.usda.gov/wps/wcm/connect/82318e67-8c96-47ac-8615-747f4c403816/Food\_Safety\_ While\_Hiking\_Camping\_Boating.pdf?MOD=AJPERES

#### Kitchen Companion; Your Safe Food Handbook

https://www.fsis.usda.gov/wps/portal/fsis/topics/food-safety-education/get-answers/food-safety-fact-sheets/safe-food-handling/kitchen-companion-your-safe-food-handbook/ct\_index

#### Safe Food Handling

https://www.fsis.usda.gov/wps/portal/fsis/topics/food-safety-education/get-answers/food-safety-fact-sheets

#### Cooking Meat? Check the New Recommended Temperatures

www.foodsafety.gov/blog/meat\_temperatures.html

#### At Risk Populations

https://www.fsis.usda.gov/wps/portal/fsis/topics/food-safety-education/get-answers/food-safety-fact-sheets/at-risk-populations

#### Centers for Disease Control and Prevention (CDC)

http://www.cdc.gov/healthywater/drinking/public/index.html

http://www.cdc.gov/healthywater/drinking/private/index.html

http://www.cdc.gov/healthywater/pdf/drinking/Backcountry\_Water\_Treatment.pdf

#### Environmental Protection Agency (EPA)

https://www.epa.gov/privatewells/protect-vour-homes-water

#### Camping

http://www.dhhr.wv.gov/campsafety/campers/Pages/water-safety.aspx



Keeping your hands clean is one of the best ways to prevent the spread of germs and infection.

# Clean Hands

Germs can be spread from hands to high-touch items such as doorknobs, grocery carts, handrails, phones and computer keyboards. When you handle these items, then touch their eyes, nose, or mouth, germs can spread. This is just one way that germs spread. Keeping your hands clean helps you:

- Avoid getting sick.
- Avoid spreading germs to others.
- ▶ Keep your family.
- ▶ Be a healthy role model for others.

## When should you clean your hands?

#### **Before:**

- ▶ Preparing or eating food.
- Caring for someone who is sick.
- ▶ Treating a cut or would.
- ▶ Putting in contact lenses.



#### After:

- Going to the bathroom.
- Contact with body fluids such as blood, vomit, or feces.
- ▶ Changing diapers or helping someone with toileting.
- ▶ Caring for someone who is sick.
- ▶ Blowing your nose.
- ▶ Coughing or sneezing.
- ▶ Touching an animal or handling their toys or waste.
- ▶ Handling garbage, trash cans, or drains.
- ▶ Treating a cut or wound.
- ▶ Handling raw meat.

Simply put: Clean your hands often, whether they look dirty or not.

### How should you clean your hands?

You can clean your hands using soap and water. Or, you can use an alcohol hand cleaner.

#### With soap and water:

- 1. Wet your hands with clean running water.
- **2.** Add soap to make suds and scrub all over your hands and wrists.
- **3.** Rub:
  - Palms.
  - Back of hands.
  - Between the fingers.
  - Fingers.
  - Wrists.
- 4. Continue rubbing hands for at least 20 seconds.
- 5. Rinse hands well under running water.
- **6.** Dry your hands using a clean paper towelor air dryer. If possible, use your paper towel to turn off the water and to open the door when leaving the restroom.

Need a hand washing timer? Sing "Happy Birthday" through twice in your head!

#### With alcohol hand cleaner:

- **1.** Apply product to the plam of one hand (see product label for directions/enough to use on BOTH hands.)
- **2.** Rub:
  - Palms.
  - Back of hands.
  - Between the fingers.
  - Fingers.
  - Wrists.
- 3. Keep rubbing until hands are dry, at least 30 seconds

#### Use soap and water instead of alcohol hand cleaner:

- When your hands are visibly dirty.
- ▶ Before eating or preparing food.
- After handling raw meat.
- ▶ After handling animal waste.
- After going to the bathroom.
- After changing a diaper.
- After assisting someone with toileting.

Most alcohol hand cleaners from grocery or drug stores contain alcohol to reduce or kill most germs and viruses. They come in all sizes – even ones that fit in a child's pocket.

# How can you help others to clean their hands?

- Lead by example and clean your own hands often.
- ▶ Teach your friends and family when and how to keep their hands clean.
- Keep alcohol hand cleaner handy. Place it near you at work, each room at home, and in your car. Teach your family and friends to do the same.
- ▶ Teach your children good hand cleaning habits, like cleaning their hands before touching their eyes, nose or mouth.

One way to remind everyone of when to clean hands is to put a bottle of alcohol hand cleaner next to each box of tissues in your home.

Don't be afraid to ask anyone, including health care providers, to clean their hands before touching a patient.

# If you are a patient or a visitor in a hospital or medical facility:

- Clean your hands and ask your family to do the same:
  - Before entering a patient room or touching a patient.
  - After leaving a patient room or touching a patient.
- See that staff put on gloves before touching broken skin or open wounds.
- Use alcohol hand cleaners in halls or in patient rooms.
- Ask staff about the steps the hospital is taking to help staff keep their hands clean.
- Ask or remind hospital staff to clean their hands before and after touching a patient.

#### **Learn more:**

Department of Veterans Affairs (VA):

Infection: Don't Pass It On

https://www.publichealth.va.gov/infectiondontpassiton/index.asp

Hand Hygiene Video

http://www.publichealth.va.gov/flu/materials/videos.asp

Centers for Disease Control and Prevention (CDC):

CDC TV: Put Your Hands Together

www.cdc.gov/CDCTV/HandsTogether/

Hand Hygiene Saves Lives

www.cdc.gov/Features/HandHygiene/

Wash Your Hands

www.cdc.gov/Features/HandWashing/

An Ounce of Prevention Keeps the Germs Away; Seven Keys to a Safer Healthier Home www.cdc.gov/ounceofprevention/docs/oop\_brochure\_eng.pdf



Eye infections can cause:

- Pain.
- Blurred vision.
- Blindness.

# How should you clean and store your contact lenses?

Safely cleaning and storing your contact lenses is the best way to prevent eye infections. Follow your eye care provider's and the maker's instructions.

- **1.** Always clean hands before touching your eyes and contact lenses.
- 2. Remove the lens and place in the palm of your hand.
- **3**. Rub the contact lens with solution for 5 to 10 seconds on each side.

- **4.** Rinse the lens with a stream of solution. This helps to remove bacteria and deposits.
- **5.** Store lenses in the proper storage case with fresh solution.
- **6.** Rinse the empty case with fresh solution and allow to air dry. Never use tap water.
- **7.** Replace your contact lens storage case at least once every 3 months.

Replace contact storage cases at least once every 3 months.

### When should you wear contact lenses?

Most types of lenses are only worn while awake. Contact lenses should **not** be worn when:

- ▶ Sleeping (some can be worn overnight\*).
- ▶ Showering.
- ▶ Swimming.
- Using a hot tub.

\*Some types of extended wear lenses can be worn when sleeping. Talk to your eye care provider about when to remove your contact lenses.



### If you wear contact lenses:

#### Always:

- ▶ See your eye care provider:
  - For regular exams.
  - To ask what products and solutions to use.
  - To ask when to replace your lenses.
  - If you have any problems with your eyes, vision, or lenses.
- Clean hands before touching your eyes and lenses.
- Use fresh, sterile solutions to clean and store lenses.

#### Never:

- ▶ Re-use lens solutions to clean or store lenses. Discard all solutions after use. Used solutions may have germs that can cause eye infections.
- ▶ Expose your lenses to water, including distilled, bottled, tap, lake, or ocean water. Water can contain germs that cause eye infections.
- Use saliva to wet your lenses.
- ▶ Transfer sterile contact lens solution to another container for later use.



### What are signs of an eye infection?

- Discomfort.
- Excessive tearing or mucus.
- ▶ Unusual sensitivity to light.
- ltching.
- ▶ Burning.
- "Gritty" feeling.
- Unusual redness.
- ▶ Blurred vision.
- ▶ Swelling.
- Pain.

See your eye care provider right away if you have signs of an eye infection. Allergies can cause some of the same signs as an eye infection. Allergies usually affect both eyes equally. Some infections may affect only one eye.

See your eye care provider right away if you have signs of an eye infection.

#### Learn more:

Centers for Disease Control and Prevention (CDC):

Parasites - Acanthamoeba; Contact Wearers

http://www.cdc.gov/parasites/acanthamoeba/microbial-keratitis.htm.

Food and Drug Administration (FDA):

Focusing on Contact Lens Safety

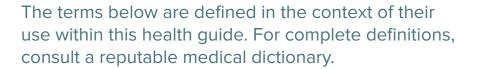
www.fda.gov/forconsumers/consumerupdates/ucm048893.htm

Video on Contact Lens Safety

www.accessdata.fda.gov/videos/cdrh/contactlens.wmv

**Ensuring Safe Use of Contact Lens Solution** 

www.fda.gov/forconsumers/consumerupdates/ucm164197.htm



# Definition of Terms

 Acute infection
 A short-term illness caused by a germ.

 AIDS (acquired immunodeficiency syndrome)
 The late stage of HIV infection. When you have AIDS, your immune system is very weak.

 Alcohol hand cleaner
 A liquid, foam, or gel used to clean hands. It contains alcohol to kill germs.

 Antibiotics
 A type of medicine used to treat bacterial infections. Antibiotics do not work on viral infections.

 Antiviral drugs
 A type of medicine used for viral infections such as influenza (flu) and HIV.

 Bacteria
 A type of germ that may cause infection. Not all bacteria are harmful or cause infection. Most bacterial infections are treated with antibiotics.

 Biopsy
 The removal of a small piece of an organ or tissue to look for signs of disease or damage.

 Bladder
 The organ in the urinary tract that stores urine.

 Chronic infection
 A long-term illness caused by a germ.

Chlamydia	An infectioncaused by bacteria. It is the most common STD in the U.S.
Circumcision	The surgical removal of some or the entire foreskin covering the tip of the penis.
Cirrhosis	Scarring of the liver.
Cold	An infection of the nose, sinuses, or throat caused by a virus.
"Community" or "Herd" Immunity	Immunity that occurs when most people have been vaccinated against or have had an infection. This stops the spread of a contagious disease to protect even those not vaccinated to avoid large outbreaks of disease.
Condom, female	A plastic barrier inserted into the vagina before intercourse to reduce the risk of sexually transmitted diseases (STDs) and pregnancy.
Condom, male	A latex, "lambskin", or plastic barrier used to cover the penis during vaginal, anal or oral sex to reduce the risk of sexually transmitted diseases (STDs) and pregnancy.
Contagious	The spread of germs from one person (or other living organism) to another.
Dental dam	A square piece of latex (rubber) or silicone used as a barrier during oral sex to reduce the risk of sexually transmitted diseases (STDs).
Fungus (fungi)	A type of organism that may cause infection. Fungi can cause vaginal yeast infections and severe diseases like pneumonia in people with poor immune systems.
Genital warts	Small bumps or groups of bumps in the genital area caused by human papillomavirus (HPV).
Genital yeast infection	More common in women, an infection caused by a fungus called candida.
Gonorrhea	A sexually transmitted disease (STD) caused by bacteria. Also known as "the clap" or "the drips". It affects both men and women.
Hepatitis	A swollen (inflamed) liver that can be caused by viral infections, drugs, diseases, alcohol, and/or toxins.
Herpes	A sexually transmitted disease (STD) caused by two types of herpes simplex viruses.
HIV (human immunodeficiency virus)	A virus that attacks and weakens the immune system.
Human papillomavirus (HPV)	The most common sexually transmitted disease (STD) in the United States. There are over 40 types of HPV viruses that can infect genital, mouth or throat areas. Some can lead to genital warts and others increase the risk for cancer.
Immune system	Parts of the body that protect against germs and diseases.
Immunity	The ability of your body to avoid an infection or disease.
Influenza (flu)	A respiratory illness caused by a flu virus.

Kidneys	Organs in the urinary tract that collect waste from blood to make urine.
Lymph nodes	. Small organs within the immune system spread throughout the body that help fight infection.
Parasite	. An organism that can cause infection. Parasites may cause infections such as trichomoniasis.
Pneumonia	An infection of the lungs that can be caused by bacteria, virus, fungi, or parasites.
Safer sex	The use of barriers such as condoms during vaginal, anal or oral sex to prevent and control the spread of sexually transmitted diseases (STD) and other infections.
Sexually transmitted disease (STD)	Infection spread by vaginal, anal or oral sex, and genital touching. STDs can be caused by bacteria, parasites, or viruses. Common STDs include chlamydia, HPV, and herpes.
Sexually transmitted infection (STI)	. See sexually transmitted disease (STD).
Syphilis	A sexually transmitted disease (STD) caused by bacteria that can produce sores on the genitals, vagina, anus, rectum, and even on the lips and in the mouth.
Trichomoniasis	A sexually transmitted disease (STD) caused by a small parasite. It Affects both men and women. It is known as "trich".
Ureters	. Tubes of the urinary tract that move urine from the kidneys to the bladder.
Urethra	. The tube within the urinary tract that carries urine from the bladder out of the body.
Urinary tract	The body system that makes, stores, and carries urine out of the body. Includes the kidneys, ureters, bladder, and urethra.
Urinary tract infection (UTI)	. An infection that occurs when bacteria grow in the urinary tract.
Vaccine	A medical preparation given to help the body produce immunity or to fight disease.
Virus	A type of germ that causes infections and disease. Influenza (flu), HIV, and herpes are caused by viruses. Antiviral drugs are used to treat viral infections.
Yeast	. A type of fungus that can lead to infection.

## Infection: Don't Pass It On A Campaign For Public Health



**Veterans Health Administration** 

**U.S. Department of Veterans Affairs** 

VHA National Center for Health Promotion and Disease Prevention (10P4N)

810 Vermont Ave, NW

Washington, DC 20420

