

# NORTH TEXAS SOFTBALL

Communications Assistant (Softball contact): Josh Yonis

Phone: (817) 899-6499 • Email: josh.yonis@unt.edu

Website: MeanGreenSports.com • Facebook: Faceb

### **GAMES 44-46**

# 2018 SCHEDULE

Overall: 22-21 • C-USA: 8-7

DATE	OPPONENT	TIME/RESULT
2/8	UL Monroe!	L, 12-10
2/8	Central Arkansas!	L, 5-4
2/9	TennMartin!	W, 5-2
2/16	Bowling Green #	L, 3-2 (9)
2/16	Rhode Island #	W, 7-5
2/17	Mount St. Mary's #	W, 6-2
2/18	Elon #	L, 6-1
2/24	Prairie View A&M %	W, 7-0
2/24	Grambling %	W, 3-1
2/25	Grambling %	W, 14-3 (5)
2/25	Prairie View A&M %	W, 3-2
3/2	Tulsa ^	L, 4-3 (8)
3/3	UT Arlington ^	L, 10-0 (6)
3/3	Nicholls ^	L, 6-1
3/4	Nicholls ^	L, 10-7
3/4	UT Arlington ^	W, 9-8 (8)
3/10	Charlotte *	W, 1-0/L, 7-4
3/11	Charlotte *	L, 4-0
3/13	Pacific	L, 10-4
3/13	UConn	L, 2-1
3/14	Iowa State	L, 7-3/W, 9-6
3/17	UT San Antonio *	W, 4-2/L, 9-6
3/18	UT San Antonio *	W, 2-1
3/20	#12 Baylor	L, 2-0
3/24	LA Tech *	W, 6-2/W, 4-3
3/25	LA Tech *	W, 9-7
3/28	Texas Southern	W, 7-0
3/30		/, 1-0/L, 12-4 (6)
3/31 <b>4/4</b>	FAU *	W, 2-1
	Sam Houston State	L, 4-3
4/7 4/8	Mississippi Valley Stat	
4/0 <b>4/11</b>	Mississippi Valley Stat Houston Baptist	W, 9-5
4/11	UTEP *	L, 11-8/L, 11-5
4/14	UTEP *	L, 11-6/L, 11-3 L, 4-3
4/13 4/18	Abilene Christian	L, 4-5 L, 3-1
4/21	Florida International	
4/22	Florida International	
4/25	Oklahoma	6:00 p.m.
4/28	Southern Mississippi	
4/29	Southern Mississippi	
5/5	UAB *	1/3:00 p.m.
5/6	UAB *	Noon
5/10	Conference USA Tour	
5/10	Comerciace Contribut	Deginis

### **Bold denotes home game**

- \* Conference USA game
- ! Mardi Gras Classic
- # Elon Softball Classic
- % Schutt Invitational
- ^ North Texas Invitational

ALL GAME TIMES ARE CENTRAL

### @MeanGreenSB







### North Texas vs. Florida International



#### vs. Florida International

Date April 21 | 1 p.m.
April 22 | Noon
Series FIU leads 33-14
Venue Lovelace Stadium
Location Denton, Texas
Broadcast C-USA TV
Live Stats MeanGreenSB



### **PREVIEW**

North Texas continues a five-game homestand with a three-game series against Florida International, beginning with a double-header at 1 and 3 p.m. Saturday.

The Mean Green look to end a four-game skid after falling to Abilene Christian 3-1 on Wednesday evening at home. North Texas left eight runners on base in the loss.

Starting pitcher Hope Trautwein tossed her 11th complete game and allowed just two hits, but couldn't get any offensive help. The Mean Green scored their lone run on a bases-loaded walk by Nicole Ochotnicki.

UNT is 14-33 all-time against FIU and 3-9 since coach Tracey Kee took over in 2014. The Mean Green have lost six straight to FIU.

### NORTH TEXAS STORYLINES

### CHICKS DIG THE LONG BALL

Through 43 games, North Texas has hit 49 home runs and is tied for 11th in Division I with 1.14 home runs per game.

The squad is currently on pace for 60 home runs, which would break the previous program record of 52.

The Mean Green were held without a home run against Abilene Christian, snapping a six-game streak with at least one.

Nicole Ochotnicki's second-inning home run in the series finale against UTEP gave North Texas 49 on the year, which is tied for second-most in a season in program history.

FIU ace Shannon Saile allows just 0.59 home runs per seven innings.

#### **PIVOTAL SERIES**

The Mean Green's weekend slate with FIU has huge implications in the C-USA standings as the two schools are tied for fourth place overall at 8-7.

Each team has nine conference games remaining and six against teams within its respective division.

	North Texas	FIU
4/21-22	vs. FIU	at North Texas
4/28-29	at Southen Miss	vs. Charlotte
5/5-6	vs. UAB	at Western Ky.

#### **CONFERENCE LEADERS**

The Mean Green top Conference USA in multiple offensive statistical categories including home runs (49), total bases (534) and slugging percentage (.469).

### BY THE NUMBERS

### 1.14

With 49 home runs through 43 games, North Texas is tied for 11th in Division I in home runs per game.

## 49

Nicole Ochotnicki's second-inning home run in the series finale against UTEP gave North Texas 49 on the year, which is tied for second-most in a season in program history.

### 2

North Texas is two wins away from the 400th victory in program history. The Mean Green are 398-570-1all-time in 19 seasons.

## .469

The Mean Green rank 39th in the nation in slugging percentage at .469. The team is slugging .518 over its last eight games.

## 15

Sophomore Katie Clark has reached base safely in 15 straight games with 12 runs and a .446 on-base percentage in that span.

## 4

Four different players in the North Texas lineup have streaks of reaching base safely of at least 10 games.

## 6

The Mean Green pitching staff has thrown six shutouts, which is tied for second in single-season program history.

### WE'RE GOING STREAKING

Four different players in the North Texas lineup have streaks of reaching base safely of at least 10 games: Katie Clark (15), Camille Grahmann (10), Nicole Ochotnicki (10) and Sam Rea (10).

#### FRESHMAN PHENOM

Freshman ace Hope Trautwein ranks in the top-five among freshman in program history in multiple pitching statistical categories:

	Trautwein	Rank
SHO	3	1st
Saves	2	t-1st
ERA	2.49	2nd
Wins	12	2nd
K	131	3rd
CG	11	t-3rd
IP	140.2	5th

### CLIMBING THE LADDER

In a 7-4 victory over Mississippi Valley State, head coach Tracey Kee became the 32nd active Division I coach to reach 800 wins. In 2018, the Mean Green will face off against nine coaches in the top 60 for active wins.

### PRESEASON HONOR

Sophomore Lacy Gregory was named one of 16 players on Conference USA's Preseason All-Conference Team.

Gregory earned C-USA All-Freshman honors in 2017, batting .317 with 53 hits, seven home runs and team highs in doubles (11) and RBI (34).

It marks the second year in a row that a North Texas softball player has garnered preseason all-conference honors after former Mean Green star Kelli Schkade was named Preseason All-C-USA in 2017.

Florida Atlantic's Emily Lochten was named the Preseason Player of the Year and Florida International's Shannon Saile was named the Preseason Pitcher of the Year.

### **EIGHT IS GREAT**

North Texas was picked to finish eighth in the league standings, behind Western Kentucky and just ahead of Southern Mississippi. Louisiana Tech, the reigning conference tournament champion, was selected as the preseason favorite with four first-place votes.

#### 2018 Preseason Poll

- 1. Louisiana Tech (4)
- 2. FIU (7)
- 3. Florida Atlantic
- 4. Charlotte
- 5. Marshall
- 6. UAB
- 7. WKU
- 8. North Texas
- 9. Southern Miss
- 10. UTSA
- 11. Middle Tennessee
- 12. UTEP

### NEW KIDS ON THE BLOCK

North Texas' 2018 roster features nine new faces, including six signees, two junior college transfers and one Division I transfer.

#### FRESHMEN

Miranda Holguin, Utility Ally Lindsey, Pitcher Maria Priest, Infield/Pitcher Hope Trautwein, Pitcher Briana Valdez, Infield Kourtney Williams, Utility

### TRANSFERS

Katie Clark, Outfield (Stephen F. Austin) Sally Gastelo, Outfield (Arizona Western) Sam Rea, First Base (Phoenix College)

### **TOURNAMENT TEAMS**

Head coach Tracey Kee is a firm believer in building a program through a tough schedule and the 2018 slate epitomizes that belief.

The Mean Green will face the two-time defending national champion Oklahoma Sooners on April 25, and has games scheduled versus three other NCAA tournament teams from a year ago: Baylor, Louisiana Tech and Tulsa.

### **LOOKING FORWARD**

- The homestand concludes next Wednesday against No. 2 Oklahoma with a 6 p.m. tilt against the two-time reigning Women's College World Series champions.
- North Texas hits the road for a three-game series against Southern Mississippi on April 28 & 29 in Hattiesburg, Miss.
- The Mean Green wrap up the season with a three-game series against UAB on May 5 & 6 at home.

#### **NORTH TEXAS MEDIA SERVICES**

Who to contact:

**Josh Yonis:** 940-369-8329 (Office) 817-899-6499 (Cell)

E-mail: josh.yonis@unt.edu

Eric Capper: 940-565-2476 (Office)

940-367-0727 (Cell) E-mail: eric.capper@unt.edu

#### **Practice Coverage**

Media must contact Josh Yonis 24 hours prior to view, film or photograph practices.

#### **Credentials For Media**

Those wishing to cover North Texas must contact Josh Yonis for credentials for home and away games.

#### Post-Practice Interviews

There are no interviews following practice. Special exemptions may be granted to those who make a request more than 24 hours in advance.

All out of town media with request for coach Kee, assistant coaches or players must contact Josh Yonis.

#### **Post-Game Interviews**

The North Texas locker room is closed to all members of the media. Head coach Tracey Kee and requested players will be available for interviews following a brief cooling off period. Postgame interviews at Lovelace Stadium will be held at the field.

#### **GOOD COMPANY**

Coach Kee rounded out her 2018 coaching staff with the hiring of former Stephen F. Austin head coach Gay McNutt as a volunteer assistant coach.

McNutt served as a Division I head coach for 22 seasons between Northwestern State, Southern Mississippi and SFA, compiling a 565-649 record (.465).

Between Kee and McNutt, the Mean Green coaching staff has combined for 1,366 wins at the Division I level.

### **REUNITED**

Sophomores Hanna Rebar and Katie Clark are reuniting in Denton after both transferred in from Stephen F. Austin. Rebar came in as a mid-year transfer in 2017, and Clark joins the Mean Green as a mid-year transfer for 2018.

The two were roommates in Nacogdoches and are once again living together in Denton. The duo was recruited by volunteer assistant coach Gay McNutt, who coached the Lady Jacks from 2008-16.

#### **REWRITING HISTORY**

The Mean Green are looking to avoid a fourth-straight losing season for the first time since 2006-09, when the team went 97-135 (.418).

With a 22-20 record and at least 12 games remaining on the schedule, North Texas would have to win six more games to secure a winning season.

NORTH TEXAS QUICK FACTS
LOCATION DENTON, TEXAS
FOUNDED 1890
PRESIDENT DR. NEAL SMATRESK
ENROLLMENT 37,973
FOUNDED
ATHLETIC DIRECTOR WREN BAKER
NICKNAME MEAN GREEN
COLORSGREEN AND WHITE
HOME ARENA LOVELACE STADIUM
CAPACITY
FIRST YEAR OF SOFTBALL IN NEW ERA 2004
CONFERENCE USA
HEAD COACHTRACEY KEE
OVERALL RECORD 801-500-1 (20 seasons)
RECORD AT NORTH TEXAS119-139 (4 seasons)

### MEAN GREEN TEAM RECORD

BEST SINGLE SEASON RECORD	31-22
NEW ERA	361-468-1
OVERALL	398-604-1

#### **CURRENT TEAM STREAKS**

WINS	C
HOME WINS	0
AWAY WINS	C
NEUTRAL WINS	2
C-USA WINS	C
C-USA LOSSES	3
HOME LOSSES	
AWAY LOSSES	
NEUTRAL LOSSES	C
NON-CONFERENCE WINS	0
NON-CONFERENCE LOSSES	1

#### **THE MEAN GREEN**

ALL NORTH TEXAS ATHLETIC TEAMS ARE REFERRED TO AS "NORTH TEXAS" AND THE "MEAN GREEN." DO NOT USE THE TERMS "UNT," "NORTH TEXAS STATE," OR "EAGLES", TO DESCRIBE A NORTH TEXAS ATHLETIC TEAM.

### NORTH TEXAS SOFTBALL



## Tracey Kee

### **Head Coach**

### Fifth Year → East Carolina '90

Tracey Kee is entering her fifth season at North Texas as one of the

winningest active coaches in NCAA Division I, boasting a career record of 781-479-1. Hired in August 2013, she became the fourth Mean Green softball head coach in the current era. In her four years, Kee has led the program to record heights and several program records and firsts.

The 2017 squad rebounded after a disappointing 2016 campaign, securing 25 wins with the 10th-toughest non-conference schedule in the nation and the 36th-toughest overall schedule. The Mean Green tallied 11 conference wins, good for the No. 7 seed in the Conference USA Championship tournament, its third under Kee. Three players garnered all-conference honors as Kelli Schkade was named to the first team, while Lindsay and Lacy Gregory were named to the All-Freshman squad. Schkade went on to become the program's first All-American.

The 2016 team set a program record for steals in a season (81) and matched the highest batting average mark (.279). The 81 steals was good for an average of 1.47 a game, the 47th best mark in Division 1.

In three of Kee's four seasons at North Texas, the team's defense has been ranked in the top-50 nationally, peaking at No. 5 in the 2015 season (.978).

In 2014, Kee took the Mean Green to the most wins in the program's 12-year history with 31 victories. In 2015, North Texas upset No. 7 Baylor on the road in Waco, the highest ranked team that the Mean Green have defeated in program history and just their second-ever top-25 win. And then, in 2016, North Texas received votes in one of the national polls for the first time in school history after knocking off No. 21 Baylor two times in Waco. The Mean Green knocked-off a nationally-ranked Baylor yet again in 2017, securing a 3-2 extra-inning victory in Waco.

Under Kee, North Texas has had first-team All-Conference USA selections in four straight years and six all-conference selections overall in three years, including Kat Strunk, a two-time honoree and the 2014 C-USA Newcomer of the Year, the first specialty award in program history. Schkade also garnered first-team honors in 2016-17.

In 2015, Taylor Schoblocher earned Amateur Softball Association/USA Softball National Player of the Week honors, the program's first national award.

As a team, under Kee, the Mean Green have set several records, including the most conference wins (14, 2014), most runs scored (272, 2014), most RBI (242, 2014), highest batting average (.279, 2014, '16), highest fielding percentage (.978, 2015) and fewest errors committed (30, 2015).

In 2014, Ashley Kirk broke the single-season wins record with 22 victories and single-season strikeout record with 214. In 2015, Schoblocher set the single-season marks for on-base percentage (.477), slugging percentage (.833) and finished with the second-best single-season batting average (.389), second-most home runs (17) and total bases (120).

Off the field, North Texas softball graduates Lauren Poole and Madison Thompson were awarded the Jim Castaneda Postgraduate Scholarship in consecutive years, the first and second North Texas athletes to receive the honor in school's first two years of conference membership.

Kee has also coached six National Fastpitch Coaches Association All-America Scholar Athletes at North Texas (Sarah Barker, Mackenzie Grimes, Jami Schkade, Kelli Schkade, Shelbie Smith and Madison Thompson).

Prior to North Texas, Kee compiled a 684-362 record in 16 seasons as the East Carolina head coach, and guided the Pirates to four NCAA Tournament appearances including three in her last five years. Kee and her staff were also named a NFCA Mideast Region Coaching Staff of the Year honoree twice.

She also captured nine league championships, with back-to-back C-USA Tournament titles in 2010 and 2011. From 2009 to 2011, no Conference USA program won more games than East Carolina's 125.

Kee played her high school ball at Saint Gertrude in Richmond, Va., from 1983-86 before a stellar career for East Carolina from 1987-1990. In 2009, she was inducted into the St. Gertrude Athletic Hall of Fame. In 2014, she was inducted into the Central Virginia Amateur Softball Association Hall of Fame.

She graduated from ECU in May 1990 with a bachelor's degree in physical education and, in 1995, earned her master's degree from ECU in exercise and sport science with a concentration in physical education.

### The Kee File

Hometown: Richmond, Virginia

**High School:** Saint Gertrude (Va.) H.S.

Alma Mater

East Carolina University, 1990 (B.S.) East Carolina University, 1995 (M.E.)

### **Coaching Career**

Overall Record: 801-500-1 (20 years)
At North Texas: 119-139 (Four years)

### **Coaching Experience**

**2013-present:** University of North Texas, Head Coach

Head Coach

**1997-2012:** East Carolina University, Head Coach

1991-96: East Carolina University,

Assistant Coach

### Championships Won

1997 - Big South Regular Season

1998 - Big South Regular Season

1999 - Big South Regular Season Big South Tournament

2000 - East Coast Athletic Conference Tournament

2001 - East Coast Athletic Conference Tournament

2010 - Conference USA Regular Season Conference USA Tournament

2011 - Conference USA Tournament

### Coaching Awards

2010 & 2011- NCAA Mideast Coaching Staff of the Year

2005, 2009 & 2010 - Conference USA Coach of the Year

**1997 -** Big South Conference Coach of the Year

### Collegiate Experience

1987-1990: East Carolina

\* Four-year starter at catcher or third base, two-time captain, recipient of the Texas Gulf Outstanding Female Scholar-Athlete Award

### **Accolades**

\* Inducted into the Saint Gertrude High School Athletic Hall of Fame in Richmond, Virgina

\* Inducted into into the Central Virginia ASA Hall of Fame

\* Won three USSSA All-World titles in slow-pitch

#GMG 4 @MeanGreenSB © # r

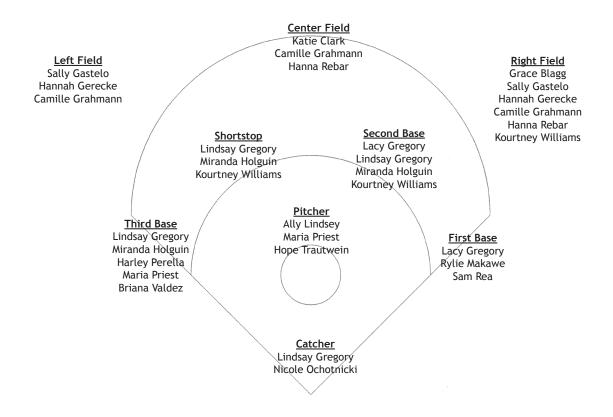
## 2018 Roster

### **→** ALPHABETICAL ROSTER

No.	Player	Ht.	Cl.	Pos.	B/T	Hometown (Last School)
16	Grace Blagg	5-3	Sr.	OF	L/R	Denton, TX (North Central Texas College)
4	Katie Clark	5-3	So.	OF	L/L	Katy, TX (Katy HS)
10	Lauren Craine	5-7	Jr.	P	R/R	Aledo, TX (Aledo HS)
5	Sally Gastelo	5-5	Jr.	OF	R/R	Yuma, AZ (Arizona Western College)
14	Hannah Gerecke	5-7	Jr.	OF	R/R	La Grange, TX (La Grange HS)
00	Camille Grahmann	5-2	So.	OF	L/R	Hallettsville, TX (Hallettsville HS)
6	Lacy Gregory	5-5	So.	IF	R/R	Kingwood, TX (Kingwood HS)
2	Lindsay Gregory	5-5	So.	UT	R/R	Kingwood, TX (Kingwood HS)
9	Miranda Holguin	5-1	Fr.	UT	R/R	Cibolo, TX (Steele HS)
12	Ally Lindsey	5-9	Fr.	P	R/R	Flower Mound, TX (Marcus HS)
21	Rhylie Makawe	5-5.5	5 Jr.	IF	R/R	Aledo, TX (Aledo HS)
11	Nicole Ochotnicki	5-8	So.	C	R/R	Cedar Park, TX (Vista Ridge HS)
3	Harley Perella	5-5	Jr	IF	R/R	Frisco, TX (Heritage HS)
20	Maria Priest	5-9	Fr.	IF/P	R/R	Stonewall, OK (Latta HS)
18	Sam Rea	5-6	Jr.	1B	L/L	Scottsdale, AZ (Phoenix College)
8	Hanna Rebar	5-8	So.	OF	R/R	San Antonio, TX (Stephen F. Austin)
7	Hope Trautwein	5-11	Fr.	P	R/R	Pflugerville, TX (Hendrickson HS)
17	Briana Valdez	5-4	Fr.	IF	R/R	El Paso, TX (Eastlake HS)
15	Kourtney Williams	5-3	Fr.	UT	R/R	Keller, TX (Keller HS)

Head Coach: Tracey Kee

Associate Head Coach: Natalie Kozlowski Assistant Coach: Christina Merrida Volunteer Assistant: Gay McNutt



## **Overall Statistics**

Record: 22-21 Home: 12-11 Away: 7-8 Neutral: 3-2 C-USA: 8-7

Player	avg	gp-gs	ab	r	h	2b	3b	hr	rbi	tb	slg%	bb	hp	so	gdp	ob%	sf	sh	sb-att	ро	а	е	fld%
4 CLARK, Katie	.369	39-38	130	29	48	3	1	6	17	71	.546	9	0	9	0	.401	3	3	16-17	42	1	1	.977
8 REBAR, Hanna	.315	42-42	108	22	34	2	1	10	28	68	.630	19	0	21	1	.414	1	2	4-4	50	0	2	.962
6 GREGORY, Lacy	.310	42-42	126	23	39	8	2	7	33	72	.571	13	2	12	1	.380	1	5	2-2	59	42	4	.962
11 OCHOTNICKI, Nicole	.297	43-43	128	13	38	4	0	5	21	57	.445	11	2	24	2	.357	2	10	5-5	220	25	7	.972
2 GREGORY, Lindsay	.295	41-41	112	16	33	9	2	0	19	46	.411	14	2	16	0	.380	1	13	4-6	78	62	12	.921
21 MAKAWE, Rhylie	.289	40-37	97	21	28	5	1	3	19	44	.454	11	7	13	0	.400	0	4	2-2	194	16	8	.963
5 GASTELO, Sally	.267	33-19	75	13	20	6	0	4	13	38	.507	2	1	10	0	.295	0	1	2-2	12	0	3	.800
15 WILLIAMS, Kourtney	.262	27-11	42	12	11	0	0	1	5	14	.333	3	1	6	0	.319	1	2	4-4	12	14	3	.897
0 GRAHMANN, Camille	.250	31-20	52	16	13	0	2	0	0	17	.327	9	0	10	0	.361	0	5	7-10	18	0	1	.947
18 REA, Sam	.241	34-28	83	9	20	1	0	9	20	48	.578	5	1	18	0	.292	0	0	2-2	84	4	3	.967
14 GERECKE, Hannah	.237	37-23	59	9	14	4	0	1	3	21	.356	4	1	8	0	.297	0	2	1-2	39	1	1	.976
3 PERELLA, Harley	.229	35-32	83	10	19	1	1	3	8	31	.373	3	2	15	0	.273	0	4	6-8	28	47	12	.862
9 HOLGUIN, Miranda	.167	27-6	18	4	3	0	0	0	2	3	.167	2	0	5	0	.250	0	0	2-2	25	25	4	.926
17 VALDEZ, Briana	.118	14-4	17	6	2	0	0	0	0	2	.118	3	1	4	0	.286	0	0	0-0	1	7	2	.800
16 BLAGG, Grace	.222	19-1	9	2	2	0	0	0	2	2	.222	4	0	1	0	.462	0	1	0-0	1	0	0	1.000
Totals	.284	43	1139	205	324	43	10	49	190	534	.469	112	20	172	4	.356	9	52	57-66	870	323	64	.949
Opponents	.280	43	1183	196	331	71	8	26	176	496	.419	105	22	200	0	.348	5	36	28-37	854	325	57	.954

LOB - Team (278), Opp (290). DPs turned - Team (9), Opp (8). CI - Team (1), Ochotnicki 1, Opp (1). IBB - Team (0), Opp (2).

### (All games Sorted by Earned run avg)

Player	era	w-l	app gs	cg	sho	sv	ip	h	r	er	bb	so	2b	3b	hr	b/avg	wp	hp	bk s	fa	sha_
7 TRAUTWEIN, Hope	2.49	12-8	33 22	11	3/1	2	140.2	131	63	50	47	131	30	4	8	.244	6	11	0	2	16
20 PRIEST, Maria	4.34	10-12	27 18	7	2/1	2	124.1	165	104	77	40	56	33	3	15	.308	6	7	0	2	17
12 LINDSEY, Ally	6.62	0-1	13 3	0	0/0	0	24.1	35	29	23	18	12	8	1	3	.324	4	4	0	1	3
	ı																				
8 REBAR, Hanna	0.00	0-0	2 0	0	0/0	0	0.2	0	0	0	0	1	0	0	0	.000	1	0	0	0	0
Totals	3.62	22-21	43 43	18	6/1	4	290.0	331	196	150	105	200	71	8	26	.280	17	22	0	5	36
Opponents	4.08	21-22	43 43	13	3/0	4	284.2	324	205	166	112	172	43	10	49	.284	12	20	1	9	52

PB - Team (5), Ochotnicki 5, Opp (3). Pickoffs - Team (1), Ochotnicki 1. SBA/ATT - Ochotnicki (28-37), Priest (13-16), Trautwein (12-15), Lindsey (3-6).

#GMG @MeanGreenSB ®® n

## **Conference USA Statistics**

Record: 8-7 Home: 4-2 Away: 4-5 C-USA: 8-7

Player	avg	gp-gs	ab	r	h	2b	3b	hr	rbi	tb	slg%	bb	hp	so	gdp	ob%	sf	sh	sb-att	ро	а	е	fld%
6 GREGORY, Lacy	.375	15-15	48	6	18	2	0	2	8	26	.542	3	1	7	1	.423	0	1	0-0	18	12	0	1.000
18 REA, Sam	.303	13-11	33	5	10	0	0	5	12	25	.758	3	0	6	0	.361	0	0	0-0	15	2	0	1.000
4 CLARK, Katie	.300	15-15	50	8	15	3	0	2	8	24	.480	7	0	3	0	.373	2	1	4-4	20	1	1	.955
21 MAKAWE, Rhylie	.289	15-15	38	8	11	1	0	1	8	15	.395	3	4	5	0	.400	0	2	1-1	71	8	5	.940
8 REBAR, Hanna	.282	15-15	39	7	11	1	0	1	3	15	.385	7	0	11	1	.391	0	1	0-0	24	0	1	.960
11 OCHOTNICKI, Nicole	.279	15-15	43	4	12	1	0	2	8	19	.442	4	0	9	1	.327	2	3	0-0	72	10	3	.965
5 GASTELO, Sally	.278	9-5	18	2	5	1	0	0	1	6	.333	1	0	2	0	.316	0	0	0-0	8	0	1	.889
14 GERECKE, Hannah	.263	13-7	19	2	5	2	0	0	0	7	.368	2	1	2	0	.364	0	0	0-0	16	1	1	.944
2 GREGORY, Lindsay	.209	15-15	43	5	9	3	0	0	5	12	.279	7	1	6	0	.333	0	7	0-1	24	20	5	.898
3 PERELLA, Harley	.207	11-11	29	2	6	1	0	1	3	10	.345	1	1	4	0	.258	0	2	0-1	10	16	6	.813
0 GRAHMANN, Camille	.375	10-4	8	4	3	0	0	0	0	3	.375	3	0	3	0	.545	0	0	0-0	5	0	0	1.000
17 VALDEZ, Briana	.167	5-2	6	3	1	0	0	0	0	1	.167	0	1	0	0	.286	0	0	0-0	0	3	1	.750
9 HOLGUIN, Miranda	.125	11-4	8	1	1	0	0	0	0	1	.125	1	0	2	0	.222	0	0	0-0	15	6	0	1.000
15 WILLIAMS, Kourtney	.000	7-1	5	1	0	0	0	0	0	0	.000	0	1	1	0	.167	0	1	0-0	0	2	1	.667
16 BLAGG, Grace	.000	3-0	0	1	0	0	0	0	0	0	.000	1	0	0	0	1.000	0	0	0-0	0	0	0	.000
Totals	.276	15	387	59	107	15	0	14	56	164	.424	43	10	61	3	.360	4	18	5-7	299	101	25	.941
Opponents	.300	15	414	74	124	28	2	12	65	192	.464	44	6	58	0	.375	0	15	16-19	300	110	13	.969

LOB - Team (104), Opp (106). DPs turned - Team (3), Opp (4). CI - Team (0), Opp (1). IBB - Team (0), Opp (1).

### (C-USA games only Sorted by Earned run avg)

Player	era	w-l	app gs	сg	sho	sv	ip	h	r	er	bb	so	2b	3b	hr	b/avg	wp	hp	bk s	sfa :	<u>sha</u>
7 TRAUTWEIN, Hope	2.00	6-2	13 10	6	2/0	1	56.0	57	25	16	22	42	13	0	3	.263	2	3	0	0	8
20 PRIEST, Maria	6.28	2-4	8 5	1	0/0	0	35.2	53	38	32	16	13	11	2	8	.340	1	2	0	0	6
12 LINDSEY, Ally	8.22	0-1	5 0	0	0/0	0	7.2	14	11	9	6	3	4	0	1	.350	1	1	0	0	1
8 REBAR, Hanna	0.00	0-0	1 0	0	0/0	0	0.1	0	0	0	0	0	0	0	0	.000	0	0	0	0	0
Totals	4.00	8-7	15 15	7	2/0	1	99.2	124	74	57	44	58	28	2	12	.300	4	6	0	0	15
Opponents	3.57	7-8	15 15	7	1/0	1	100.0	107	59	51	43	61	15	0	14	.276	1	10	0	4	18

PB - Team (3), Ochotnicki 3, Opp (2). SBA/ATT - Ochotnicki (16-19), Priest (8-10), Trautwein (7-8), Lindsey (1-1).

### **2018 CONFERENCE USA STANDINGS**

		C-USA	Games			Overa	11			
<u>West</u>	$\underline{\mathbf{W}}$	<u>L</u>	<u>T</u>	<u>PCT</u>	$\underline{\mathbf{W}}$	<u>L</u>	<u>T</u>	<u>PCT</u>	<u>L10</u>	<u>ST</u>
LA Tech	13	5	0	.722	28	17	0	.622	10-0	W12
UAB	10	4	1	.700	18	26	1	.411	5-5	W3
North Texas	8	7	0	.533	22	21	0	.512	5-5	L4
UTEP	7	11	0	.389	18	26	0	.409	6-4	W4
UTSA	5	10	0	.333	17	22	0	.436	3-7	W1
Southern Miss	5	10	0	.333	16	30	0	.348	2-8	L1
<u>East</u>										
FAU	9	6	0	.600	22	22	0	.500	4-6	L2
Marshall	10	7	1	.583	22	22	1	.500	7-3	W3
FIU	8	7	0	.533	24	23	0	.511	7-3	W2
Middle Tennessee	7	8	0	.467	29	17	0	.630	5-5	W1
WKU	7	8	0	.467	24	19	0	.558	3-7	L4
Charlotte	6	12	0	.333	15	29	0	.341	4-6	L1

### **Team Leaders**

## 

RBI......33, Lacy Gregory Triples.....2, Lindsay Gregory/Lacy Gregory/Camille Grahmann 

Fielding ...... 1.000, Maria Priest

### **Conference Leaders**

Runs....... 39, Precious Birdsong (Middle Tennessee) Walks......37, Jordan Thomas (WKU) Stolen Bases... 39, Madisyn Palmer (FAU)/Elicia D'Orazio (Marshall) ERA .......0.00, Sarah Pinkston (Middle Tennessee) IP......169.0, Haley Wiseman (Charlotte) K......224, Shannon Saile (FIU) 

#GMG @MeanGreenSB

## **GAME SUMMARY**

Opponent	ab	Г	h	rbi	2b	3b	hr	tb	bb	ibb	ab	C8	hbp	sac	əf	gdp	k	ро	а	0	lob	avg
CHARLOTTE	30	4	9	4	2	0	0	11	0	0	1	0	0	0	0	1	3	21	8	2	5	.273
CHARLOTTE	25	0		0	2	0	0	7	2	0	0	0	0	1	0	0	4	21	8	0	7	.270
PACIFIC	30	4	13	4	0	0	0	13	4	0	4	1	0	1	1	0	6	21	13	1	11	.279
UCONN	23	1	3	1	0	0	1	6	1	0	0	0	0	1	0	0	5	21	6	1	3	.273
IOWA STATE	25	3	6	3	1	0	1	10	1	0	0	0	0	3	0	0	7	21	5	0	5	.271
IOWA STATE	28	9	12	9	1	0	3	22	2	0	2	0	0	3	0	0	3	21	14	5	6	.279
at UTSA	30	4	8	4	3	0	2	17	2	0	0	0	0	0	0	0	5	21	3	0	7	.278
at UTSA	27	6	8	5	0	0	2	14	1	0	0	0	0	1	1	0	3	18	5	1	3	.279
at UTSA	25	2	5	2	0	0	1	8	4	0	1	0	0	1	0	0	4	21	4	2	7	.276
at Baylor	23	0	2	0	0	0	0	2	0	0	0	1	1	0	0	0	10	18	5	1	3	.270
LA TECH	24	6	- 11	5	2	0	2	19	- 1	0	0	1	- 1	3	0	0	5	21	4	3	5	.276
LA TECH	22	4	6	4	1	0	1	10	3	0	0	0	3	1	1	1	4	21	13	1	8	.276
LA TECH	30	9	13	9	4	0	2	23	1	0	0	0	2	1	0	0	3	21	9	3	7	.282
TEXAS SOUTHERN	29	7	7	5	1	0	1	11	2	0	3	0	1	0	0	0	4	21	10	1	7	.280
at Florida Atlantic	100	- 1	5	- 1	0	0	0	5	2	0	0	1	0	3	1	0	3	24	6	1	6	.278
		4	6	3	0	0	0	6	3	0	0	0	2	0	0	0	2	14	4	1	7	.279
	25	2		2	0	0	1	9	2	0	1	0	2	2	0	1	1		7	1	8	.277
	28	3	-	3	0	0	1	10	2	0	1	0	0	1	0	0	2	No. of Concession, Name of Street, or other party of the Concession, Name of Street, or other party of Street, or othe	13	3	7	.277
				- 0	2	1	0		5	0	7	0	0	2	0	0	1	117	4	1	10	.281
00000000000000000000000000000000000000			12		NO.	2	1	-	1	0	8	0	0	1	0	0	- 3	100	6	1	- 100	.284
The state of the s						1	1		3		4	10.00	0	1	1	_	3	1,4	- 17	7/1	77	.286
					3	-	3		1	0	1	10000	1	0	Trong.	- 76	1	-	-		00000	.290
		0.130		- 57	1	100	1		- 177	0	1		- 33	1		- 33	6	773157		5		.290
			- 0	- 5	- 35	UM SSS	1				0	10000	- 50	2	rich is	- 50	7		14/10	1		.289
		3		3	- 27		1	97	5	-	1		- 74	1		0	- 5			10070	7.0	.288
ABILENE CHRISTIAN		205		400		10000	_		1	_		1000		-	1	1				-		.284
	1139	205	324	190	43	10	49	534	112	U	5/	9	20	52	9	4	1//	8/0	323	64	2/8	.284
Opponent		ip	h	r	өг	bb	80					wp	bk			dp	ibb	score			8V	91
				959	777			4				-				25	1		- 6		- 10	3.66
and the second second			-		-		- 13	- 1			000	- 70	- 33			000	Track.	CONTRACTOR OF THE PARTY OF THE	-		- 22	3.68
					0.00			1	- 9		130	33					100		0.00		17.	4.00
			W. (1)						- 3		0	0		(	)	0.700	HISTORY				100	3.90
			10000	-							1	1		- 8					- 10.7			4.00
			8	2000				- 17			0393	1	- 10	- 1		1000	50/345	100000000			-1	4.00
			1	-	10.7	0		- 17	- 177		100	1	- 7			-	100			10.70	1	3.91
			-00	- 350	000	1		- 6		100		- E6	- 3	- 2			0.00	and the same				4.10
				- 1							7.0		- 77			1.7					10.7	3.94
THE RESERVE AND ADDRESS OF THE PARTY OF THE					-	- 500			- 25		1	- 200	- 8				10000					3.81
			-10									7				376	200 PM					3.68
											1000					-	000 100				1000	3.62
																	7797					3.70
			1000		200	-65		100			1000				1	1000	1000				1000	3.58
			- 1		700	- 50										77	1021				2/2	3.45
						-05				0							0.900				- 67	3.75
at Florida Atlantic		0.0	4	1	0	1	7	1			0	0	0	(		1	0	2-1		-16	3	3.64
SAM HOUSTON STATE	1	.0	7	4	2	1	2	2			0	1	0	(		0	0	3-4		-17	3	3.59
					0	- 1	10	0	0		0	0	0	(		0	0	11-0	19	-17	3	3.51
at Mississippi Valley	5	0.0	0	0				-	28.2													
at Mississippi Valley at Mississippi Valley	5	0.6	2	0	0	3	4	1	0		0	0	0	(		0	0	9-0	20	-17	3	3.43
at Mississippi Valley at Mississippi Valley at Mississippi Valley	5 6	0.0	2 7	0	0 2	1	9	1	- 1		0	1	0	(	)	0	0	7-4	20	-17	3	3.39
at Mississippi Valley at Mississippi Valley at Mississippi Valley HOUSTON BAPTIST	5 6 7	0.0	2 7 9	0 4 5	0 2 5	1 5	9	1	1	)	0 2	1 0	0	(	)	0	0	7-4 9-5	20 21 22	-17 2-17	3 4	3.39 3.43
at MississippiValley at MississippiValley at MississippiValley HOUSTON BAPTIST at UTEP	5 6 7 7	0.0	2 7 9 12	0 4 5	0 2 5	1 5 2	9 5 5	2	0	)	0 2 0	0 0	0	(	)	0 0	0 0	7-4 9-5 8-11	20 21 22 22	2-17 2-18	3 4 4	3.39 3.43 3.56
at Mississippi Valley at Mississippi Valley at Mississippi Valley HOUSTON BAPTIST at UTEP at UTEP	5 7 7 6	0.0 0.0 0.0 0.0	2 7 9 12 12	0 4 5 11	0 2 5 8 8	1 5 2 6	9 5 5 3	2	0 0		0 2 0 1	1 0 0 1	0 0 0	(		0 0 0	0 0 0 0	7-4 9-5 8-11 5-11	20 21 22 22 22	2-17 2-18 2-19	3 4 4 4	3.39 3.43 3.56 3.69
at MississippiValley at MississippiValley at MississippiValley HOUSTON BAPTIST at UTEP	5 7 7 6 6	0.0	2 7 9 12	0 4 5	0 2 5	1 5 2	9 5 5	2	0 0	  )    	0 2 0	0 0	0	(	)	0 0	0 0	7-4 9-5 8-11	20 21 22 22 22 22	2-17 2-18	3 4 4	3.39 3.43 3.56
	CHARLOTTE PACIFIC UCONN IOWA STATE IOWA STATE at UTSA at UTSA at UTSA at UTSA at Baylor LA TECH LA TECH LA TECH TEXAS SOUTHERN at Florida Atlantic at Florida Atlantic at Florida Atlantic at Mississippi Valley at Mississippi Valley at Mississippi Valley at UTEP at UTEP at UTEP at UTEP ABILENE CHRISTIAN  Opponent CHARLOTTE CHARLOTTE PACIFIC UCONN IOWA STATE IOWA STATE IOWA STATE at UTSA	CHARLOTTE         25           PACIFIC         30           UCONN         23           IOWA STATE         25           IOWA STATE         28           at UTSA         30           at UTSA         27           at UTSA         25           at Baylor         23           LA TECH         24           LA TECH         22           LA TECH         20           at Florida Atlantic         25           at Florida Atlantic         25           at Florida Atlantic         25           at Mississippi Valley         31           at Mississippi Valley         32           at Mississippi Valley         32           HOUSTON BAPTIST         30           at UTEP         29           at UTEP         29           at UTEP         29           at UTEP         29           at UTEP         25           ABILENE CHRISTIAN         23           1139         1139           Opponent         CHARLOTTE         7           CHARLOTTE         7           PACIFIC         7           UCONN         7 <td>CHARLOTTE         25         0           PACIFIC         30         4           UCONN         23         1           IOWA STATE         25         3           IOWA STATE         28         9           at UTSA         30         4           at UTSA         27         6           at UTSA         25         2           at Baylor         23         0           LA TECH         24         6           LA TECH         24         6           LA TECH         20         4           At Florida Atlantic         25         1           at Florida Atlantic         25         2           At Mississispipi Valley         31         9           at Mississippi Valley         32         7           HOUSTON BAPTIST         30         9           at UTEP         29         <td< td=""><td>CHARLOTTE         25         0         5           PACIFIC         30         4         13           UCONN         23         1         3           IOWA STATE         25         3         6           IOWA STATE         28         9         12           at UTSA         30         4         8           at UTSA         27         6         8           at UTSA         25         2         5           at Baylor         23         0         2           LA TECH         24         6         11           LA TECH         24         6         11           LA TECH         30         9         13           TEXAS SOUTHERN         29         7         7           at Florida Atlantic         25         1         5           at Florida Atlantic         3         7         11           at Mississippi Valley         31         9         12</td><td>CHARLOTTE         25         0         5         0           PACIFIC         30         4         13         4           UCONN         23         1         3         1           IOWA STATE         25         3         6         3           IOWA STATE         28         9         12         9           at UTSA         30         4         8         4           at UTSA         27         6         8         5           at UTSA         25         2         5         2           at Baylor         23         0         2         0           LA TECH         24         6         11         5           LA TECH         24         6         11         5           AT FLORIDA         29         7         7         5           at Florida Atlantic         25         2         6         2           SAM HOUSTON STATE         28         3</td></td<><td>CHARLOTTE         25         0         5         0         2           PACIFIC         30         4         13         4         0           UCONN         23         1         3         1         0           IOWA STATE         25         3         6         3         1           IOWA STATE         28         9         12         9         1           at UTSA         30         4         8         4         3           at UTSA         27         6         8         5         0           at UTSA         25         2         5         2         0           at UTSA         25         2         5         2         0           at UTSA         25         2         5         2         0           at Baylor         23         0         2         0         0           LA TECH         24         6         11         5         2           LA TECH         24         6         11         5         2           LA TECH         22         4         6         4         1           LA TECH         22         4</td><td>  CHARLOTTE</td><td>CHARLOTTE</td><td>CHARLOTTE</td><td>CHARLOTTE</td><td>  CHARLOTTE</td><td>  CHARLOTTE</td><td>  CHARLOTTE</td><td>CHARLOTTE 25 0 5 0 2 0 0 7 2 0 0 0 0 0 0 0 0 0 0 0 0 0 0</td><td>CHARLOTTE 25 0 5 0 2 0 0 7 2 0 0 0 0 0 1 PACIFIC 30 4 13 4 0 0 0 13 4 0 4 1 0 1 UCONN 23 1 3 1 0 0 1 1 6 1 0 0 0 0 3 IOWA STATE 25 3 6 3 1 0 1 10 1 0 1 0 0 0 0 3 IOWA STATE 28 9 12 9 1 0 3 22 2 0 2 0 0 0 3 at UTSA 30 4 8 4 3 0 2 17 2 0 0 0 0 0 0 at UTSA 27 6 8 5 0 0 2 14 1 0 0 0 0 1 at UTSA 27 6 8 5 0 0 2 14 1 0 0 0 0 1 at UTSA 25 2 5 2 0 0 1 8 4 0 1 0 0 1 at Baylor 23 0 2 0 0 0 0 0 2 0 0 0 1 1 0 0 LA TECH 24 6 11 5 2 0 2 19 1 0 0 1 1 0 LA TECH 24 6 4 1 0 1 10 3 0 0 0 3 LA TECH 30 9 13 9 4 0 2 23 1 0 0 0 1 1 3 LA TECH 30 9 13 9 4 0 2 23 1 0 0 0 0 2 1 TEXAS SOUTHERN 29 7 7 5 1 0 1 11 2 0 3 0 1 0 at Florida Atlantic 25 1 5 1 0 0 0 5 2 0 0 1 0 2 0 at Mississippi Valley 31 9 12 8 2 2 1 21 1 0 8 0 0 1 at Mississippi Valley 31 9 12 8 2 2 1 21 1 0 8 0 0 1 at UTEP 29 5 7 5 0 0 1 10 2 0 1 0 0 1 at UTEP 29 5 7 5 0 0 1 10 2 0 0 0 0 0 2 at UTEP 25 3 6 3 0 0 0 1 0 0 0 0 0 0 0 0 0 0 0 0 0 0 0</td><td>CHARLOTTE 25 0 5 0 2 0 0 7 2 0 0 0 0 0 1 0 PACIFIC 30 4 13 4 0 0 0 13 4 0 4 1 0 1 1 UCONN 23 1 3 1 0 0 1 1 6 1 0 0 0 0 0 1 1 1 UCONN 23 1 3 1 0 0 1 1 6 1 0 0 0 0 0 1 1 0 IOWA STATE 25 3 6 3 1 1 0 1 1 10 1 0 0 0 0 0 3 0 0 IOWA STATE 28 9 12 9 1 0 3 22 2 0 0 2 0 0 3 0 0 ITSA 4 UTSA 27 6 8 5 0 0 2 14 1 0 0 0 0 0 1 0 0 1 0 1 ITSA 27 6 8 5 0 0 2 14 1 0 0 0 0 0 1 0 0 1 0 1 ITSA 27 6 8 5 0 0 0 2 14 1 0 0 0 0 0 1 0 0 1 0 0 1 ITSA 27 6 8 5 0 0 0 2 14 1 0 0 0 0 1 1 0 0 1 0 0 1 0 0 1 1 0 0 0 0 1 1 0 0 0 1 1 0 0 0 0 1 1 0 0 0 0 1 1 0 0 0 0 1 1 0 0 0 0 1 1 0 0 0 0 1 1 0 0 0 0 1 1 0 0 0 0 1 1 0 0 0 0 1 1 0 0 0 0 1 1 0 0 0 0 1 1 0 0 0 0 1 1 0 0 0 0 1 1 0 0 0 0 1 1 0 0 0 0 1 1 0 0 0 0 1 1 0 0 0 0 1 1 0</td><td>CHARLOTTE</td><td>  CHARLOTTE</td><td>  CHARLOTTE</td><td>  CHARLOTTE</td><td>  CHARLOTTE</td><td>  CHARLOTTE</td></td>	CHARLOTTE         25         0           PACIFIC         30         4           UCONN         23         1           IOWA STATE         25         3           IOWA STATE         28         9           at UTSA         30         4           at UTSA         27         6           at UTSA         25         2           at Baylor         23         0           LA TECH         24         6           LA TECH         24         6           LA TECH         20         4           At Florida Atlantic         25         1           at Florida Atlantic         25         2           At Mississispipi Valley         31         9           at Mississippi Valley         32         7           HOUSTON BAPTIST         30         9           at UTEP         29 <td< td=""><td>CHARLOTTE         25         0         5           PACIFIC         30         4         13           UCONN         23         1         3           IOWA STATE         25         3         6           IOWA STATE         28         9         12           at UTSA         30         4         8           at UTSA         27         6         8           at UTSA         25         2         5           at Baylor         23         0         2           LA TECH         24         6         11           LA TECH         24         6         11           LA TECH         30         9         13           TEXAS SOUTHERN         29         7         7           at Florida Atlantic         25         1         5           at Florida Atlantic         3         7         11           at Mississippi Valley         31         9         12</td><td>CHARLOTTE         25         0         5         0           PACIFIC         30         4         13         4           UCONN         23         1         3         1           IOWA STATE         25         3         6         3           IOWA STATE         28         9         12         9           at UTSA         30         4         8         4           at UTSA         27         6         8         5           at UTSA         25         2         5         2           at Baylor         23         0         2         0           LA TECH         24         6         11         5           LA TECH         24         6         11         5           AT FLORIDA         29         7         7         5           at Florida Atlantic         25         2         6         2           SAM HOUSTON STATE         28         3</td></td<> <td>CHARLOTTE         25         0         5         0         2           PACIFIC         30         4         13         4         0           UCONN         23         1         3         1         0           IOWA STATE         25         3         6         3         1           IOWA STATE         28         9         12         9         1           at UTSA         30         4         8         4         3           at UTSA         27         6         8         5         0           at UTSA         25         2         5         2         0           at UTSA         25         2         5         2         0           at UTSA         25         2         5         2         0           at Baylor         23         0         2         0         0           LA TECH         24         6         11         5         2           LA TECH         24         6         11         5         2           LA TECH         22         4         6         4         1           LA TECH         22         4</td> <td>  CHARLOTTE</td> <td>CHARLOTTE</td> <td>CHARLOTTE</td> <td>CHARLOTTE</td> <td>  CHARLOTTE</td> <td>  CHARLOTTE</td> <td>  CHARLOTTE</td> <td>CHARLOTTE 25 0 5 0 2 0 0 7 2 0 0 0 0 0 0 0 0 0 0 0 0 0 0</td> <td>CHARLOTTE 25 0 5 0 2 0 0 7 2 0 0 0 0 0 1 PACIFIC 30 4 13 4 0 0 0 13 4 0 4 1 0 1 UCONN 23 1 3 1 0 0 1 1 6 1 0 0 0 0 3 IOWA STATE 25 3 6 3 1 0 1 10 1 0 1 0 0 0 0 3 IOWA STATE 28 9 12 9 1 0 3 22 2 0 2 0 0 0 3 at UTSA 30 4 8 4 3 0 2 17 2 0 0 0 0 0 0 at UTSA 27 6 8 5 0 0 2 14 1 0 0 0 0 1 at UTSA 27 6 8 5 0 0 2 14 1 0 0 0 0 1 at UTSA 25 2 5 2 0 0 1 8 4 0 1 0 0 1 at Baylor 23 0 2 0 0 0 0 0 2 0 0 0 1 1 0 0 LA TECH 24 6 11 5 2 0 2 19 1 0 0 1 1 0 LA TECH 24 6 4 1 0 1 10 3 0 0 0 3 LA TECH 30 9 13 9 4 0 2 23 1 0 0 0 1 1 3 LA TECH 30 9 13 9 4 0 2 23 1 0 0 0 0 2 1 TEXAS SOUTHERN 29 7 7 5 1 0 1 11 2 0 3 0 1 0 at Florida Atlantic 25 1 5 1 0 0 0 5 2 0 0 1 0 2 0 at Mississippi Valley 31 9 12 8 2 2 1 21 1 0 8 0 0 1 at Mississippi Valley 31 9 12 8 2 2 1 21 1 0 8 0 0 1 at UTEP 29 5 7 5 0 0 1 10 2 0 1 0 0 1 at UTEP 29 5 7 5 0 0 1 10 2 0 0 0 0 0 2 at UTEP 25 3 6 3 0 0 0 1 0 0 0 0 0 0 0 0 0 0 0 0 0 0 0</td> <td>CHARLOTTE 25 0 5 0 2 0 0 7 2 0 0 0 0 0 1 0 PACIFIC 30 4 13 4 0 0 0 13 4 0 4 1 0 1 1 UCONN 23 1 3 1 0 0 1 1 6 1 0 0 0 0 0 1 1 1 UCONN 23 1 3 1 0 0 1 1 6 1 0 0 0 0 0 1 1 0 IOWA STATE 25 3 6 3 1 1 0 1 1 10 1 0 0 0 0 0 3 0 0 IOWA STATE 28 9 12 9 1 0 3 22 2 0 0 2 0 0 3 0 0 ITSA 4 UTSA 27 6 8 5 0 0 2 14 1 0 0 0 0 0 1 0 0 1 0 1 ITSA 27 6 8 5 0 0 2 14 1 0 0 0 0 0 1 0 0 1 0 1 ITSA 27 6 8 5 0 0 0 2 14 1 0 0 0 0 0 1 0 0 1 0 0 1 ITSA 27 6 8 5 0 0 0 2 14 1 0 0 0 0 1 1 0 0 1 0 0 1 0 0 1 1 0 0 0 0 1 1 0 0 0 1 1 0 0 0 0 1 1 0 0 0 0 1 1 0 0 0 0 1 1 0 0 0 0 1 1 0 0 0 0 1 1 0 0 0 0 1 1 0 0 0 0 1 1 0 0 0 0 1 1 0 0 0 0 1 1 0 0 0 0 1 1 0 0 0 0 1 1 0 0 0 0 1 1 0 0 0 0 1 1 0 0 0 0 1 1 0 0 0 0 1 1 0 0 0 0 1 1 0</td> <td>CHARLOTTE</td> <td>  CHARLOTTE</td> <td>  CHARLOTTE</td> <td>  CHARLOTTE</td> <td>  CHARLOTTE</td> <td>  CHARLOTTE</td>	CHARLOTTE         25         0         5           PACIFIC         30         4         13           UCONN         23         1         3           IOWA STATE         25         3         6           IOWA STATE         28         9         12           at UTSA         30         4         8           at UTSA         27         6         8           at UTSA         25         2         5           at Baylor         23         0         2           LA TECH         24         6         11           LA TECH         24         6         11           LA TECH         30         9         13           TEXAS SOUTHERN         29         7         7           at Florida Atlantic         25         1         5           at Florida Atlantic         3         7         11           at Mississippi Valley         31         9         12	CHARLOTTE         25         0         5         0           PACIFIC         30         4         13         4           UCONN         23         1         3         1           IOWA STATE         25         3         6         3           IOWA STATE         28         9         12         9           at UTSA         30         4         8         4           at UTSA         27         6         8         5           at UTSA         25         2         5         2           at Baylor         23         0         2         0           LA TECH         24         6         11         5           LA TECH         24         6         11         5           AT FLORIDA         29         7         7         5           at Florida Atlantic         25         2         6         2           SAM HOUSTON STATE         28         3	CHARLOTTE         25         0         5         0         2           PACIFIC         30         4         13         4         0           UCONN         23         1         3         1         0           IOWA STATE         25         3         6         3         1           IOWA STATE         28         9         12         9         1           at UTSA         30         4         8         4         3           at UTSA         27         6         8         5         0           at UTSA         25         2         5         2         0           at UTSA         25         2         5         2         0           at UTSA         25         2         5         2         0           at Baylor         23         0         2         0         0           LA TECH         24         6         11         5         2           LA TECH         24         6         11         5         2           LA TECH         22         4         6         4         1           LA TECH         22         4	CHARLOTTE	CHARLOTTE	CHARLOTTE	CHARLOTTE	CHARLOTTE	CHARLOTTE	CHARLOTTE	CHARLOTTE 25 0 5 0 2 0 0 7 2 0 0 0 0 0 0 0 0 0 0 0 0 0 0	CHARLOTTE 25 0 5 0 2 0 0 7 2 0 0 0 0 0 1 PACIFIC 30 4 13 4 0 0 0 13 4 0 4 1 0 1 UCONN 23 1 3 1 0 0 1 1 6 1 0 0 0 0 3 IOWA STATE 25 3 6 3 1 0 1 10 1 0 1 0 0 0 0 3 IOWA STATE 28 9 12 9 1 0 3 22 2 0 2 0 0 0 3 at UTSA 30 4 8 4 3 0 2 17 2 0 0 0 0 0 0 at UTSA 27 6 8 5 0 0 2 14 1 0 0 0 0 1 at UTSA 27 6 8 5 0 0 2 14 1 0 0 0 0 1 at UTSA 25 2 5 2 0 0 1 8 4 0 1 0 0 1 at Baylor 23 0 2 0 0 0 0 0 2 0 0 0 1 1 0 0 LA TECH 24 6 11 5 2 0 2 19 1 0 0 1 1 0 LA TECH 24 6 4 1 0 1 10 3 0 0 0 3 LA TECH 30 9 13 9 4 0 2 23 1 0 0 0 1 1 3 LA TECH 30 9 13 9 4 0 2 23 1 0 0 0 0 2 1 TEXAS SOUTHERN 29 7 7 5 1 0 1 11 2 0 3 0 1 0 at Florida Atlantic 25 1 5 1 0 0 0 5 2 0 0 1 0 2 0 at Mississippi Valley 31 9 12 8 2 2 1 21 1 0 8 0 0 1 at Mississippi Valley 31 9 12 8 2 2 1 21 1 0 8 0 0 1 at UTEP 29 5 7 5 0 0 1 10 2 0 1 0 0 1 at UTEP 29 5 7 5 0 0 1 10 2 0 0 0 0 0 2 at UTEP 25 3 6 3 0 0 0 1 0 0 0 0 0 0 0 0 0 0 0 0 0 0 0	CHARLOTTE 25 0 5 0 2 0 0 7 2 0 0 0 0 0 1 0 PACIFIC 30 4 13 4 0 0 0 13 4 0 4 1 0 1 1 UCONN 23 1 3 1 0 0 1 1 6 1 0 0 0 0 0 1 1 1 UCONN 23 1 3 1 0 0 1 1 6 1 0 0 0 0 0 1 1 0 IOWA STATE 25 3 6 3 1 1 0 1 1 10 1 0 0 0 0 0 3 0 0 IOWA STATE 28 9 12 9 1 0 3 22 2 0 0 2 0 0 3 0 0 ITSA 4 UTSA 27 6 8 5 0 0 2 14 1 0 0 0 0 0 1 0 0 1 0 1 ITSA 27 6 8 5 0 0 2 14 1 0 0 0 0 0 1 0 0 1 0 1 ITSA 27 6 8 5 0 0 0 2 14 1 0 0 0 0 0 1 0 0 1 0 0 1 ITSA 27 6 8 5 0 0 0 2 14 1 0 0 0 0 1 1 0 0 1 0 0 1 0 0 1 1 0 0 0 0 1 1 0 0 0 1 1 0 0 0 0 1 1 0 0 0 0 1 1 0 0 0 0 1 1 0 0 0 0 1 1 0 0 0 0 1 1 0 0 0 0 1 1 0 0 0 0 1 1 0 0 0 0 1 1 0 0 0 0 1 1 0 0 0 0 1 1 0 0 0 0 1 1 0 0 0 0 1 1 0 0 0 0 1 1 0 0 0 0 1 1 0 0 0 0 1 1 0 0 0 0 1 1 0	CHARLOTTE	CHARLOTTE	CHARLOTTE	CHARLOTTE	CHARLOTTE	CHARLOTTE

## **BROADCAST BIOS**



**CAMILLE GRAHMANN** CAREER GAME HIGHS

GRAH-MIN
SO • Outfield • 5-2
Hallettsville, Texas
Hallettsville HS

CAREER GAME HIGHS
Runs, 3, at Texas Tech (3/5/17)
Hits: 3, at Texas Tech (3/5/17)
HR: 0

RBI: 2 at LA Tech (4/30/17) TB: 4, last at MVSU (4/8/18) 2018 SEASON GAME HIGHS Runs: 2, at MVSU (4/8/18) Hits: 2, vs. Houston Baptist (4/11/18) HR: 0

RBI: 0

TB: 4, at MVSU (4/8/18)



7

LINDSAY GREGORY

SO • Infield • 5-5 Kingwood, Texas Kingwood HS CAREER GAME HIGHS

Runs: 2, last vs. Iowa State (3/14/18) Hits: 4, vs. Southern Miss (4/9/17) HR: 2, at Texas Tech (3/4/17) RBI: 3, last at MVSU (4/8/18) TB: 9, at Texas Tech (3/4/17) 2018 SEASON GAME HIGHS

Runs: 2, last vs. Iowa State (3/14/18) Hits: 2, last at MVSU (4/8/18)

HR: 0

RBI: 3, last at MVSU (4/8/18) TB: 4, last at MVSU (4/8/18)



3

**HARLEY PERELLA** 

PUH-REL-LA JR • Infield • 5-5 Frisco, Texas Heritage HS **CAREER GAME HIGHS** 

Runs: 3, last vs. Wichita State (3/4/17) Hits: 4 vs. Georgia Tech (4/10/16) HR: 1, last vs. LA Tech (3/24/18) RBI: 4, last vs. UTEP (3/11/17) TB: 6, last vs. UMBC (2/25/17) 2018 SEASON GAME HIGHS

Runs: 2, last vs. Grambling (2/25/18) Hits: 2, last vs. Nicholls (3/4/18) HR: 1, last vs. LA Tech (3/24/18) RBI: 2, vs. Mount St. Mary's (2/17/18) TB: 5, vs. Nicholls (3/4/18)



4

KATIE CLARK
SO • Outfield • 5-3

Katy, Texas Stephen F. Austin **CAREER GAME HIGHS** 

Runs: 2, last vs. Houston Baptist (4/11/18) Hits: 4, vs. LA Tech (3/24/18) HR: 2, at UTSA (3/17/18) RBI: 2, last vs. Houston Baptist (4/11/18) TB: 8, at UTSA (3/17/18) 2018 SEASON GAME HIGHS

Runs: 2, last vs. Houston Baptist (4/11/18) Hits: 4, vs. LA Tech (3/24/18) HR: 2, at UTSA (3/17/18) RBI: 2, last vs. Houston Baptist (4/11/18) TB: 8, at UTSA (3/17/18)



5

SALLY GASTELO

JR • Outfield • 5-5 Yuma, Ariz. Arizona Western CAREER GAME HIGHS\*

Runs: 4, at Eastern Arizona (4/29/17) Hits: 4, last at Eastern Arizona (4/29/17) HR: 2, vs. UT Arlington (3/4/18) RBI: 7, at Chandler-Gilbert (3/21/17) TB: 8, vs. UT Arlington (3/4/18)

\* - some statistics from junior college

2018 SEASON GAME HIGHS

Runs: 2, vs. UT Arlington (3/4/18) Hits: 2, last at UTEP (4/14/18) HR: 2, vs. UT Arlington (3/4/18) RBI: 4, vs. UT Arlington (3/4/18) TB: 8, vs. UT Arlington (3/4/18)



6

**LACY GREGORY** 

SO • Infield • 5-5 Kingwood, Texas Kingwood HS CAREER GAME HIGHS

Runs: 3, last vs. LA Tech (3/25/18) Hits: 4, at ULM (2/8/18) HR: 2, at ULM (2/8/18) RBI: 8, at ULM (2/8/18) TB: 11, at ULM (2/8/18) 2018 SEASON GAME HIGHS

Runs: 3, last vs. LA Tech (3/25/18) Hits: 4, at ULM (2/8/18) HR: 2, at ULM (2/8/18) RBI: 8, at ULM (2/8/18) TB: 11, at ULM (2/8/18)



7

**HOPE TRAUTWEIN** 

TROUT-WINE
FR • Pitcher • 5-11
Pflugerville, Texas
Hendrickson HS

CAREER GAME HIGHS IP: 8.0, last at FAU (3/30/18) K: 13, vs. Grambling (2/24/18) 2018 SEASON GAME HIGHS IP: 8.0, last at FAU (3/30/18) K: 13, vs. Grambling (2/24/18)

## **BROADCAST BIOS**



8

HANNA REBAR
SO • Outfield • 5-8
San Antonio, Texas
Stephen F. Austin

CAREER GAME HIGHS
Runs: 2, vs. Houston Baptist (4/11/18)
Hits: 3, last vs. Iowa State (3/14/18)
HR: 1, last vs. LA Tech (3/24/18)
RBI: 4, vs. Nicholls (3/4/18)
TB: 6, vs. Iowa State (3/14/18)

IP: 0.1, last vs. Iowa State (3/14/18)

2018 SEASON GAME HIGHS Runs: 2, vs. Houston Baptist (4/11/18) Hits: 3, last vs. Iowa State (3/14/18) HR: 1, last vs. LA Tech (3/24/18) RBI: 4, vs. Nicholls (3/4/18) TB: 6, vs. Iowa State (3/14/18)

IP: 0.1, last vs. Iowa State (3/14/18)



9

**MIRANDA HOLGUIN** 

OL-GEEN
FR • Utility • 5-0
Cibolo, Texas
Steele HS

CAREER GAME HIGHS Runs: 2, at MVSU (4/7/18) Hits: 1, last at UTEP (4/15/18) HR: N/A RBI: 1, last at MVSU (4/8/18)

RBI: 1, last at MVSU (4/8/18) Hits: 1, last at UTEP (4/15/18) 2018 SEASON GAME HIGHS Runs: 2, at MVSU (4/7/18) Hits: 1, last at UTEP (4/15/18) HR: N/A RBI: 1, last at MVSU (4/8/18)

Hits: 1, last at UTEP (4/15/18)



10

**LAUREN CRAINE** 

JR • Pitcher • 5-7 Aledo, Texas Aledo HS CAREER GAME HIGHS
IP: 7, last vs. UTSA (3/25/17)
K: 6, vs. Appalachian State (2/25/17)

2017 SEASON GAME HIGHS IP: 7, last vs. UTSA (3/25/17) K: 6, vs. Appalachian State (2/25/17)



11

**NICOLE OCHOTNICKI** 

OHCH-OTT-NICKI SO • Catcher • 5-8 Cedar Park, Texas Vista Ridge HS CAREER GAME HIGHS

Runs: 2, vs. Iowa State (3/14/18) Hits: 3, last vs. Iowa State (3/14/18) HR: 1, last at UTEP (4/15/18) RBI: 3, at UTEP (4/15/18) TB: 5, vs. Rhode Island (2/16/18) 2018 SEASON GAME HIGHS Runs: 2, vs. Iowa State (3/14/18) Hits: 3, last vs. Iowa State (3/14/18) HR: 1, last at UTEP (4/15/18) RBI: 3, at UTEP (4/15/18) TB: 5, vs. Rhode Island (2/16/18)



12

ALLY LINDSEY FR • Pitcher • 5-9

FR ● Pitcher ● 5-9 Flower Mound, Texas Marcus HS CAREER GAME HIGHS IP: 4.0, last at MVSU (4/8/18) K: 3, last at MVSU (4/8/18) 2018 SEASON GAME HIGHS IP: 4.0, last at MVSU (4/8/18) K: 3, last at MVSU (4/8/18)



14

HANNAH GERECKE

GER-KEY
JR • Outfield • 5-7
La Grange, Texas
La Grange HS

CAREER GAME HIGHS

Runs: 2, vs. Wichita State (3/4/17) Hits: 3 vs. FIU (4/3/16) HR: 1, last vs. Prairie View (2/25/18) RBI: 2, vs. Southern Miss (4/9/17) TB: 6, at Texas Tech (3/5/17) 2018 SEASON GAME HIGHS Runs: 1, last vs. Tulsa (3/2/18) Hits: 2, last vs. LA Tech (3/24/18) HR: 1, vs. Prairie View (2/25/18) RBI: 1, last at MVSU (4/8/18) TB: 5, vs. Prairie View (2/25/18)



15

**KOURTNEY WILLIAMS** 

FR • Utility • 5-2 Keller, Texas Keller HS CAREER GAME HIGHS

Runs: 2, last at MVSU (4/8/18) Hits: 2, last at MVSU (4/8/18) HR: 1, vs. Prairie View (2/24/18) RBI: 1, last at MVSU (4/8/18) TB: 5, vs. Prairie View (2/24/18) 2018 SEASON GAME HIGHS Runs: 2, last at MVSU (4/8/18) Hits: 2, last at MVSU (4/8/18) HR: 1, vs. Prairie View (2/24/18) RBI: 1, last at MVSU (4/8/18)

TB: 5, vs. Prairie View (2/24/18)

## **BROADCAST BIOS**



16

GRACE BLAGG
SR • Outfield • 5-3
Denton, Texas
NCTC

CAREER GAME HIGHS Runs: 1, last at MVSU (4/8/18) Hits: 2, at MVSU (4/7/18) HR: 0

RBI: 2, at MVSU (4/7/18) TB: 2, at MVSU (4/7/18) 2018 SEASON GAME HIGHS Runs: 1, last at UTEP (4/14/18) Hits: 2, at MVSU (4/7/18) HR: 0

RBI: 2, at MVSU (4/7/18) TB: 2, at MVSU (4/7/18)



**17** 

BRIANA VALDEZ
FR • Infield • 5-4
El Paso, Texas
Eastlake HS

CAREER GAME HIGHS Runs: 2, vs. Rhode Island (2/16/18) Hits: 1, last at UTSA (3/17/18) HR: N/A RBI: N/A

TB: 1, last at UTSA (3/17/18)

2018 SEASON GAME HIGHS Runs: 2, vs. Rhode Island (2/16/18) Hits: 1, last at UTSA (3/17/18) HR: N/A RBI: N/A

TB: 1, last at UTSA (3/17/18)



18

SAM REA

RAY

JR • First Base • 5-6

Scottsdale, Ariz.

Phoenix College

CAREER GAME HIGHS\*
Runs: 4, vs. Central Arizona (2/23/16)
Hits: 3, last vs. Chandler-Gilbert (4/23/17)
HR: 2, at UTSA (3/17/18)

RBI: 5, last vs. LA Tech (3/25/18)
TB: 8, last at UTSA (3/17/18)

\* - some statistics from junior college

2018 SEASON GAME HIGHS Runs: 2, at UTSA (3/17/18) Hits: 2, last at UTEP (4/14/18) HR: 2, at UTSA (3/17/18) RBI: 5, vs. LA Tech (3/25/18) TB: 8, at UTSA (3/17/18)



20

MARIA PRIEST
FR • Infield/Pitcher • 5-9
Stonewall, Okla.
Latta HS

CAREER GAME HIGHS
IP: 8.0, vs. UT Arlington (3/4/18)
K: 6, vs. Prairie View (2/24/18)

2018 SEASON GAME HIGHS IP: 8.0, vs. UT Arlington (3/4/18) K: 6, vs. Prairie View (2/24/18)



21

MA-KA-WEE

JR • Infield • 5-5.5

Aledo, Texas

Aledo HS

CAREER GAME HIGHS Runs: 2, last at MVSU (4/8/18) Hits: 3, at Texas Tech (3/5/17) HR: 1, last at UTEP (4/14/18) RBI: 3, last at UTEP (4/14/18) TB: 6, (two times) 2018 SEASON GAME HIGHS Runs: 2, last at MVSU (4/8/18) Hits: 2, last at MVSU (4/8/18) HR: 1, last at UTEP (4/14/18) RBI: 3, at UTEP (4/14/18) TB: 4, last at UTEP (4/14/18)

#GMG 12 @MeanGreenSB © # F



Grace Blagg

Outfield

Sr. → 5-3 → L/R Denton, TX → (NCTC)

- Collected her first hits & RBI in a UNT uniform in the series opener at MVSU
- Made her third career start and first of the season in RF against MVSU
- Appeared in 19 games this season as a pinch runner or pinch hitter

Date	Opponent	Pos	AB	R	Н	RBI	2B	3B	HR	BB	SB	CS	HBP S	SAC	SF	GDP	K	PO	A	E	Avg
Feb 08	at UL Monroe	pr	0	0	0	0	0	0	0	0	0	0	0	0	0	0	0	0	0	0	.000
Feb 09	vs UT Martin	pr	0	0	0	0	0	0	0	0	0	0	0	0	0	0	0	0	0	0	.000
Feb 16	vs Bowling Green	pr	0	0	0	0	0	0	0	0	0	0	0	0	0	0	0	0	0	0	.000
Feb 16	vs Rhode Island	pr	0	0	0	0	0	0	0	0	0	0	0	0	0	0	0	0	0	0	.000
Feb 17	vs Mount St. Mary's	ph/of	0	0	0	0	0	0	0	1	0	0	0	0	0	0	0	1	0	0	.000
Feb 18	at Elon	ph	1	0	0	0	0	0	0	0	0	0	0	0	0	0	0	0	0	0	.000
Feb 24	PRAIRIE VIEW A&M	of	1	0	0	0	0	0	0	0	0	0	0	0	0	0	0	0	0	0	.000
Feb 25	GRAMBLING	ph	1	0	0	0	0	0	0	0	0	0	0	0	0	0	0	0	0	0	.000
Feb 25	PRAIRIE VIEW A&M	Ċ	0	0	0	0	0	0	0	0	0	0	0	0	0	0	0	0	0	0	.000
Mar 03	UT ARLINGTON	ph	1	0	0	0	0	0	0	0	0	0	0	0	0	0	0	0	0	0	.000
Mar 04	NICHOLLS	pr	0	0	0	0	0	0	0	0	0	0	0	0	0	0	0	0	0	0	.000
Mar 10	CHARLOTTE-2	of	0	0	0	0	0	0	0	0	0	0	0	0	0	0	0	0	0	0	.000
Mar 13	PACIFIC	pr	0	0	0	0	0	0	0	0	0	0	0	0	0	0	0	0	0	0	.000
Mar 14	IOWA STATE-1	of	0	0	0	0	0	0	0	0	0	0	0	0	0	0	0	0	0	0	.000
Mar 28	TEXAS SOUTHERN-1	of	1	0	0	0	0	0	0	0	0	0	0	0	0	0	1	0	0	0	.000
Mar 30	at Florida Atlantic-2	ph	0	0	0	0	0	0	0	1	0	0	0	0	0	0	0	0	0	0	.000
Apr 07	at Mississippi Valley	of	3	0	2	2	0	0	0	0	0	0	0	0	0	0	0	0	0	0	.250
Apr 08	at Mississippi Valley-2	*of	1	1	0	0	0	0	0	2	0	0	0	1	0	0	0	0	0	0	.222
Apr 14	at UTEP-1	pr	0	1	0	0	0	0	0	0	0	0	0	0	0	0	0	0	0	0	.222
Totals		1gs	9	2	2	2	0	0	0	4	0	0	0	1	0	0	1	1	0	0	.222

On base pct. .462 • Slugging pct. .222

Year	avg	gp-ga	ab	г	h	2b	3b	hr	rbi	tb	alg%	bb	hbp	80	gdp	ob%	af	ah	ab-aff	po	а	. 0	fid%
2017	.000	24-2	12	5	0	0	0	0	0	0	.000	0	0	7	0	.000	0	0	1-3	3	0	0	1.000
2018	.222	19-1	9	2	2	0	0	0	2	2	.222	4	0	1	0	.462	0	1	0-0	1	0	0	1.000
TOTAL	.095	43-3	21	7	2	0	0	0	2	2	.095	4	0	8	0	.240	0	1	1-3	4	0	0	1.000



## Katie Clark

### Outfield

So. ► 5-3 ► L/L Katy, TX ► (Stephen F. Austin)

- Leads the team in BA (.369), runs (29), hits (48), sac flies (3) and stolen bases (16)
- Reached base safely in 15 straight games; .446 OBP in that span

Date	Opponent	Pos	AB	R	H	RBI	2B	3B	HR	ВВ	SB		HBP SA			GDP	K	PO	A	E	Avg
Feb 16	vs Bowling Green	ph	1	0	1	0	0	0	0	0	0	0		0	0	0	0	0	0	0	1.000
Feb 16	vs Rhode Island	*of	3	1	1	0	0	0	0	0	1	0	0	1	0	0	0	1	0	0	.500
Feb 17	vs Mount St. Mary's	*of	4	1	1	1	0	0	0	0	2	0	0	0	0	0	2	0	0	0	.375
Feb 18	at Elon	*of	3	1	1	1	0	0	1	0	0	0	0	0	0	0	1	0	0	0	.364
Feb 24	PRAIRIE VIEW A&M	*of	4	1	3	0	0	0	0	0	2	0	0	0	0	0	0	1	0	0	.467
Feb 24	GRAMBLING	*of	3	0	0	0	0	0	0	0	0	0	0	0	0	0	0	1	0	0	.389
Feb 25	GRAMBLING	*of	3	2	3	2	0	0	0	0	1	0	0	0	1	0	0	0	0	0	.476
Feb 25	PRAIRIE VIEW A&M	*of	4	1	2	0	0	1	0	0	0	0	0	0	0	0	0	0	0	0	.480
Mar 02	UNIVERSITY OF TULS	*of	4	1	2	1	0	0	1	0	0	0	0	0	0	0	0	2	0	0	.483
Mar 03	UT ARLINGTON	*of	3	0	1	0	0	0	0	0	0	0	0	0	0	0	1	0	0	0	.469
Mar 03	NICHOLLS	*of	3	0	1	0	0	0	0	0	0	0	0	0	0	0	0	1	0	0	.457
Mar 04	NICHOLLS	*of	4	2	2	0	Ō	Õ	Õ	Ö	1	0	Ö	Ō	0	0	0	1	Õ	0	.462
Mar 04	UT ARLINGTON	*of	4	1	2	1	ŏ	ŏ	Õ	Õ	0	Õ	Ŏ	1	Õ	Õ	ŏ	2	Õ	Õ	.465
Mar 10	CHARLOTTE-1	*of	3	Ó	ō	1	Ö	Õ	Õ	Ŏ	Õ	0	-	Ó	1	Õ	0	3	Õ	ŏ	.435
Mar 10	CHARLOTTE-2	*of	ă	ŏ	1	Ó	ŏ	ő	ŏ	Õ	1	Õ	ŏ	ŏ	Ó	Õ	1	1	ŏ	ŏ	420
Mar 11	CHARLOTTE	*of	4	Ö	1	Õ	1	ő	ő	Ö	Ó	0	ő	Ö	ŏ	Õ	Ó	ó	ő	ŏ	407
Mar 13	PACIFIC	*of	Ā	2	3	ŏ	ó	ŏ	ŏ	ŏ	ŏ	1	ŏ	ŏ	ŏ	ŏ	ŏ	1	ŏ	ŏ	431
Mar 13	UCONN	*of	3	ō	ő	ŏ	ŏ	ŏ	ŏ	ŏ	ŏ	Ó	ŏ	Ö	ŏ	ŏ	1	ó	ŏ	ŏ	410
Mar 14	IOWA STATE-1	*of	Ä	ő	1	0	ő	ő	ŏ	ő	0	0	ő	Ö	ŏ	0	4	4	ő	0	400
Mar 14	IOWA STATE-2	*of	7	2	- 1	0	0	ŏ	ő	Ö	0	0	ő	0	ŏ	0	ó	1	Ö	Ö	.391
Mar 17	at UTSA-1	*of	7	2	2	2	0	ő	2	0	0	0	ő	0	0	ő	0	2	0	0	.397
Mar 17	at UTSA-2	*of	7	0	0	0	0	ő	0	ŏ	0	0	ő	0	ŏ	0	0	2	ő	ŏ	.377
Mar 18	at UTSA		2	ŏ	4	4	0	ő	ŏ	2	1	0	ő	0	0	0	ő	4	ŏ	Ö	
		*of	_		- 0	1		7				_		_	_			1		_	.380
Mar 20	at Baylor	*of	3	0	0	0	0	0	0	0	0	0	0	0	0	0	0	1	0	0	.366
Mar 24	LA TÉCH-1	*of	4	1	4		1	0	0	0	0	0	0	0	0	0	0	2	0	0	.395
Mar 24	LA TECH-2	*of	2		0		0	0	0	1	0	0	0	0	1	0	1	3	1	0	.386
Mar 25	LA TECH	*of	4	1	2	1	1	0	0	0	0	0	0	0	0	0	1	2	0	0	.391
Mar 28	TEXAS SOUTHERN-1	*of	4	2	2	1	0	0	1	0	1	0	0	0	0	0	0	0	0	0	.396
Mar 30	at Florida Atlantic-1	*of	4	0	1	0	0	0	0	0	0	0	0	0	0	0	0	1	0	0	.390
Mar 30	at Florida Atlantic-2	*of	3	1	1	0	0	0	0	0	0	0	0	0	0	0	0	0	0	0	.388
Mar 31	at Florida Atlantic	*of	3	0	1	0	0	0	0	0	1	0	0	1	0	0	0	0	0	0	.387
Apr 04	SAM HOUSTON STAT	*of	3	- 1	1	0	0	0	0	1	1	0	_	0	0	0	0	0	0	0	.385
Apr 07	at Mississippi Valley	*of	0	1	0	0	0	0	0	1	1	0	0	0	0	0	0	0	0	0	.385
Apr 08	at Mississippi Valley-2	*of	4	0	1	0	0	0	0	0	1	0	0	0	0	0	0	2	0	0	.381
Apr 11	HOUSTON BAPTIST	*of	4	2	2	2	0	0	1	0	1	0	0	0	0	0	0	1	0	0	.385
Apr 14	at UTEP-1	*of	2	1	0	0	0	0	0	3	1	0	0	0	0	0	0	1	0	1	.378
Apr 14	at UTEP-2	*of	4	1	1	1	0	0	0	0	0	0	0	0	0	0	0	1	0	0	.374
Apr 15	at UTEP	*of	3	0	0	0	0	0	0	1	0	0	0	0	0	0	0	1	0	0	.365
Apr 18	ABILENE CHRISTIAN	*of	4	0	2	0	0	0	0	0	0	0	0	Ō	0	0	0	3	0	0	.369
Totals		38gs	130	29	48	17	3	1	6	9	16	1	0	3	3	0	9	42	1	1	.369
		9					-			-	3.5		-		-	100	-	-	100		

On base pct. .401 . Slugging pct. .546

Year	avg	gp-ga	ab	r	h	2b	3b	hr	rbi	tb	alg%	bb	hbp	80	gdp	ob%	af	ah	ab-aft	ро	а	0	fid%
2018	.369	39-38	130	29	48	3	1	6	17	71	.546	9	0	9	0	.401	3	3	16-17	42	1	1	.977
TOTAL	.369	39-38	130	29	48	3	1	6	17	71	.546	9	0	9	0	.401	3	3	16-17	42	1	1	.977

#GMG @MeanGreenSB @ w 1



## Lauren Craine

## Pitcher

Jr. ▶ 5-7 ▶ R/R Aledo, TX ▶ (Aledo HS)

- Redshirting in 2018 due to injury
- Team's only returning pitcher
- Career highs in wins (5), IP (81.2) and K (34) in 2017

								CRA	NE,	Lau	ren													
Year	avg	gp-ga	ab	r	h	2b	3b	hr	rbi	tb	alg%	bb	hbp	80	gdp	ob%	af	ah	ab-att		ро	а	9	fid%
2016	.000	0-0	0	0	0	0	0	0	0	0	.000	0	0	0	0	.000	0	0	0-0		0	14	0	1.000
2017	.000	0-0	0	0	0	0	0	0	0	0	.000	0	0	0	0	.000	0	0	0-0		3	4	0	1.000
TOTAL	.000	0-0	0	0	0	0	0	0	0	0	.000	0	0	0	0	.000	0	0	0-0		3	18	0	1.000
Year	era	W-I	арр	ga	cg	aho	8V	ip	h	9	r er	bb	80	20	3b	hr	1 3	bf	bavg	wp	hbp	bk	af	a sha
2016	6.54	1-6	28	5	0	0/0	1	63.1	99	5	46	16	16	18	2	14	3	08	.349	2	3	1	17	2 3
2017	8.16	5-6	27	12	3	2/0	0	81.2	108	80	74	36	34	25	2	16	3	98	.314	3	8	0	3	2 8
TOTAL	7.45	6-12	55	17	3	2/0	1	145.0	207	131	1 120	52	50	43	4	30	7	06	.330	5	11	1		4 11



## Sally Gastelo

### Outfield

Jr. → 5-5 → R/R Yuma, AZ → (Arizona Western)

- Recorded four-straight multi-hit games from April 8-14; 8-for-14 (.571), four runs, two RBI in that span
- Started in 19 of 43 games for the Mean Green this season

		_ (																			
Date	Opponent	Pos	AB	R	Н	7.7.7	2B	3B	HR	ВВ	SB	70.00	HBP	7.7		GDP	K	PO	A	E	Avg
Feb 08	at UL Monroe	pr/of	1	]	1	1	1	0	0	0	0	0	0	0	0	0	0	1	0	0	1.000
Feb 08	vs Central Arkansas	*of	4	1	1	0	1	0	0	U	0	0	0	0	0	0	0	1	0	U	.400
Feb 09	vs UT Martin	*of	3	1	1	0	0	0	0	0	0	0	0	0	0	0	0	0	0	1	.375
Feb 16	vs Bowling Green	*of	4	0	1	1	0	0	0	0	0	0	0	0	0	0	1	0	0	0	.333
Feb 16	vs Rhode Island	*dh	4	1	- 1	2	0	0	1	0	0	0	0	0	0	0	0	0	0	0	.312
Feb 17	vs Mount St. Mary's	*dh	2	- 1	0	1	0	0	0	0	0	0	1	0	0	0	0	0	0	0	.278
Feb 18	at Elon	ph	1	0	0	0	0	0	0	0	0	0	0	0	0	0	0	0	0	0	.263
Feb 24	PRAIRIE VIEW A&M	*of/dh	3	1	1	1	1	0	0	0	0	0	0	0	0	0	0	0	0	0	.273
Feb 25	GRAMBLING	*of	3	1	- 1	0	0	0	0	0	2	0	0	0	0	0	1	0	0	0	.280
Feb 25	PRAIRIE VIEW A&M	ph	1	0	0	0	0	0	0	0	0	0	0	0	0	0	0	0	0	0	.269
Mar 02	UNIVERSITY OF TULS	*dh	2	0	0	0	0	0	0	0	0	0	0	0	0	0	2	0	0	0	.250
Mar 03	NICHOLLS	*dh	3	0	0	0	0	0	0	0	0	0	Ō	Ō	0	0	1	0	Ö	0	.226
Mar 04	NICHOLLS	ph	1	0	0	0	0	0	O.	Ō	0	0	0	0	0	0	0	0	Ō	0	.219
Mar 04	UT ARLINGTON	*dh	3	2	2	Ā	Õ	0	2	Ō	ñ	Õ	Õ	1	ñ	ñ	O.	Ö	Ŏ	ñ	.257
Mar 10	CHARLOTTE-1	ph/of	1	ō	ō	0	Õ	ŏ	ō	ŏ	ñ	ŏ	ŏ	ó	ŏ	ñ	ŏ	2	ŏ	ŏ	.250
Mar 10	CHARLOTTE-2	*of	2	ŏ	ñ	ñ	Õ	ŏ	ŏ	ň	ň	ň	ŏ	ŏ	ñ	ñ	1	ō	ŏ	0	.237
Mar 11	CHARLOTTE	ph	1	ň	1	ň	ň	ň	ŏ	ŏ	ñ	ň	ŏ	ň	ŏ	ň	ó	ŏ	ŏ	ŏ	.256
Mar 13	PACIFIC	ph/of	2	ŏ	Ó	ň	ő	ŏ	ŏ	ŏ	ň	ň	ŏ	ŏ	ň	ň	1	ŏ	ŏ	ň	.244
Mar 13	UCONN	*of	2	0	ŏ	0	0	0	ŏ	ŏ	0	0	ŏ	ň	ň	0	0	1	ŏ	1	.227
Mar 14	IOWA STATE-1		1	0	0	0	0	0	ŏ	0	0	0	0	ŏ	0	0	1	0	ŏ	0	.222
	at UTSA-2	ph	1	Ü	0	0	0	0	V	0	0	0	Ů,	V	0	0	0	0	0	0	217
Mar 17		ph		V	0	U	0	U	V	ų,	0	0	0	U	V	0	4	Ų.	U	V	
Mar 18	at UTSA	*of	4	Ŭ	U	Ü	U	0	Ü	1	U	Ü	0	U	Ų	Ü	1	5	U	U	.208
Mar 20	at Baylor	ph	1	0	0	U	0	0	0	0	0	0	0	0	0	U	1	0	0	0	.204
Mar 28	TEXAS SOUTHERN-1	dh	2	0	1	1	1	0	0	0	0	0	0	0	0	0	0	0	0	0	.216
Mar 30	at Florida Atlantic-2	of	1	0	0	0	0	0	0	0	0	0	0	0	0	0	0	0	0	0	.212
Apr 04	SAM HOUSTON STAT	*dh	3	0	1	0	0	0	0	0	0	0	0	0	0	0	0	0	0	0	.218
Apr 07	at Mississippi Valley	dh	2	0	0	0	0	0	0	1	0	0	0	0	0	0	0	0	0	0	.211
Apr 08	at Mississippi Valley-2	*of	4	- 1	2	0	1	0	0	0	0	0	0	0	0	0	0	0	0	0	.230
Apr 11	HOUSTON BAPTIST	*of	3	1	2	1	0	0	1	0	0	0	0	0	0	0	0	1	0	0	.250
Apr 14	at UTEP-1	*dh	4	- 1	2	1	1	0	0	0	0	0	0	0	0	0	0	0	0	0	.265
Apr 14	at UTEP-2	*of	3	1	2	0	0	0	0	0	0	0	0	0	0	0	0	0	0	1	.282
Apr 15	at UTEP	*of	3	0	0	0	0	0	0	0	0	0	0	0	0	0	0	1	0	0	.270
Apr 18	ABILENE CHRISTIAN	ph	1	0	0	0	0	0	0	0	0	0	0	0	0	0	0	0	0	0	.267
Totals	NAME OF TAXABLE PARTY.	19gs	75	13	20	13	6	0	4	2	2	0	1	1	0	0	10	12	0	3	.267

On base pct. .295 . Slugging pct. .507

Year	avg	gp-ga	ab	r	h	2b	3b	hr	rbi	tb	alg%	bb	hbp	80	gdp	ob%	af	sh	ab-att	po	а		fid%
2018	.267	33-19	75	13	20	6	0	4	13	38	.507	2	1	10	0	.295	0	1	2-2	12	0	3	.800
TOTAL	.267	33-19	75	13	20	6	0	4	13	38	.507	2	1	10	0	.295	0	1	2-2	12	0	3	.800

#GMG @MeanGreenSB ® • If



## Hannah Gerecke

### Outfield

Jr. ▶ 5-7 ▶ R/R La Grange, TX ▶ (La Grange HS)

- Recorded her first RBI in 22 games with an RBI double vs. MVSU
- Started in 23 of 43 games for the Mean Green this season
- Just one error in 32 apearances in the outfield (.978 fielding %)

Date	Opponent	Pos	AB	R	Н	RBI	2B	3B	HR	ВВ	SB	CS	HBP SAC	SF	GDP	K	PO	Α	E	Avg
Feb 08	at UL Monroe	*of	3	1	1	0	1	0	0	0	1	0	0 0	0	0	1	0	0	0	.333
Feb 08	vs Central Arkansas	*of	3	0	1	0	0	0	0	0	0	1	0 0	0	0	0	0	0	0	.333
Feb 09	vs UT Martin	*of	2	0	0	0	0	0	0	0	0	0	0 0	0	0	2	1	0	0	.250
Feb 16	vs Bowling Green	pr	0	1	0	0	0	0	0	0	0	0	0 0	0	0	0	0	0	0	.250
Feb 16	vs Rhode Island	*of	2	1	1	0	0	0	0	0	0	0	0 1	0	0	0	2	0	0	.300
Feb 17	vs Mount St. Marv's	ph/of	0	0	0	1	0	0	0	1	0	0	0 0	0	0	0	0	0	0	.300
Feb 18	at Elon	*of	2	0	0	0	0	0	0	0	0	0	0 0	0	0	0	0	0	0	.250
Feb 24	PRAIRIE VIEW A&M	*of	2	0	Ō	0	0	Ō	Ō	0	0	0	0 0	0	0	0	Ö	Ō	0	214
Feb 24	GRAMBLING	pr	õ	1	Õ	ñ	ŏ	Õ	Õ	Õ	Õ	ŏ	0 0	Õ	Õ	Õ	ő	ŏ	ŏ	214
Feb 25	PRAIRIE VIEW A&M	*of/of	3	1	2	1	Õ	Ŏ	ĭ	Ŏ	0	Õ	0 0	Ö	Õ	0	1	ŏ	ŏ	294
Mar 02	UNIVERSITY OF TULS	*of	3	1	ō	Ó	ŏ	ŏ	ó	ő	ŏ	ŏ	0 0	ŏ	ŏ	1	5	ŏ	ŏ	.250
Mar 03	UT ARLINGTON	*of	ž	Ó	ŏ	ŏ	ŏ	ő	ŏ	ŏ	ŏ	ŏ	0 0	ő	ŏ	ó	2	ŏ	ő	227
Mar 04	NICHOLLS	*of	2	ő	1	0	ŏ	ň	ŏ	ŏ	ő	ŏ	0 0	ő	ő	1	3	ŏ	ő	240
Mar 04	UT ARLINGTON	of	1	ő	0	ő	0	ő	0	ŏ	ő	0	0 0	ŏ	Ö	0	ň	ŏ	ŏ	.231
Mar 10	CHARLOTTE-2	of	1	0	1	ő	0	ő	ő	ŏ	ő	ő	0 0	ŏ	0	ő	1	ŏ	ŏ	.259
Mar 11	CHARLOTTE	*of	2	Ö	0	0	0	ő	0	1	0	0	0 0	ŏ	0	2	4	ŏ	ő	.241
Mar 13	PACIFIC		4	ő	1	0	ő	ő	ő	ó	ő	ő	0 0	Ö	0	0	0	ŏ	ő	267
	UCONN	ph	,	0	0	0	Ö	0	ő	ő	0	-	0 0	10700	_	0	1	0	ő	.267
Mar 13		Of tof	0	0	0	0	0	0		V	0	0	0 0	0	0	4	1		0	
Mar 14	IOWA STATE-1	*of	2		U	-	-	0	0	0		0		0		1	1	0	~	.250
Mar 14	IOWA STATE-2	of	Ü	0	0	0	0	0	0	0	0	0	0 0	0	0	0	0	0	0	.250
Mar 17	at UTSA-1	ph/of	2	0	0	0	0	0	0	0	0	0	0 0	0	0	0	3	0	0	.235
Mar 17	at UTSA-2	*of	2	0	0	0	0	0	0	0	0	0	0 0	0	0	0	4	0	0	.222
Mar 20	at Baylor	*of	1	0	0	0	0	0	0	0	0	0	0 0	0	0	0	3	0	0	.216
Mar 24	LA TÉCH-1	*of	2	2	2	0	1	0	0	1	0	0	0 0	0	0	0	5	1	1	.256
Mar 24	LA TECH-2	*of	2	0	1	0	1	0	0	0	0	0	1 0	0	0	0	1	0	0	.268
Mar 25	LA TECH	*of	3	0	1	0	0	0	0	0	0	0	0 0	0	0	0	0	0	0	.273
Mar 28	TEXAS SOUTHERN-1	*of	1	0	0	0	0	0	0	0	0	0	0 0	0	0	0	1	0	0	.267
Mar 30	at Florida Atlantic-1	*of	2	0	0	0	0	0	0	0	0	0	0 0	0	0	0	1	0	0	.255
Mar 30	at Florida Atlantic-2	*of/of	1	0	0	0	0	0	0	0	0	0	0 0	0	0	0	0	0	0	.250
Mar 31	at Florida Atlantic	pr/of	0	0	0	0	0	0	0	0	0	0	0 0	0	0	0	0	0	0	.250
Apr 07	at Mississippi Valley	*of	4	0	1	0	0	0	0	0	0	0	0 0	0	0	0	1	0	0	.250
Apr 08	at Mississippi Valley-1	*of	2	1	1	1	1	0	0	0	0	0	0 1	0	0	0	0	0	0	.259
Apr 08	at Mississippi Valley-2	ph/of	1	0	0	0	0	0	0	0	0	0	0 0	0	0	0	1	0	0	.255
Apr 14	at UTEP-1	ph	1	0	0	0	0	0	0	0	0	0	0 0	0	0	0	0	0	0	.250
Apr 14	at UTEP-2	of	0	0	0	0	0	0	0	0	0	0	0 0	0	0	0	0	0	0	.250
Apr 15	at UTEP	ph	1	0	0	0	0	0	0	0	0	0	0 0	0	0	0	0	0	0	.246
Apr 18	ABILENE CHRISTIAN	*of	2	0	0	0	Ö	0	Ō	1	0	0	0 0	0	0	0	1	0	Ō	.237
Totals		23gs	59	9	14	3	4	0	1	4	1	1	1 2	Ő	0	8	39	1	1	.237

On base pct. .297 • Slugging pct. .356

Year	avq	qp-qa	ab	г	h	2b	3b	hr	rbi	tb	alq%	bb	hbp	80	qdp	ob%	af	sh	ab-att	ро	a	8	fid%
2016	.227	35-16	44	6	10	3	0	0	1	13	.295	7	0	9	0	.333	0	4	3-4	26	3	2	.935
2017	.223	51-46	121	14	27	4	0	3	14	40	.331	14	2	29	0	.312	1	2	6-6	68	1	0	1.000
2018	.237	37-23	59	9	14	4	0	1	3	21	.356	4	1	8	0	.297	0	2	1-2	39	1	1	.976
TOTAL	.228	123-85	224	29	51	11	0	4	18	74	.330	25	3	46	0	.312	1	8	10-12	133	5	3	.979



## Camille Grahmann

## **Outfield**

So. ► 5-2 ► L/R Hallettsville, TX ► (Hallettsville HS)

- Started in 20 of 43 games for the Mean Green this season
- Tied with the Gregory twins for the team lead in triples (2)
- Reached base safely in 10 straight games (.440 OBP, 10 R in streak)

Date Feb 08	Opponent at UL Monroe	Pos *of	AB	R	H 0	RBI 0	<b>2B</b> 0	3B 0	HR 0	ВВ	SB 0	CS 0	HBP S	SAC	SF 0	GDP 0	K	PO 2	A 0	E 0	Avg .000
Feb 08	vs Central Arkansas	*dh	3	1	Ö	0	0	ő	ő	- 1	0	1	Ŏ	0	ő	Ö	0	0	ŏ	ő	.000
Feb 16	vs Bowling Green	*of	3	Ó	ŏ	ŏ	ő	ň	ŏ	ò	ŏ	0	ő	1	ň	ŏ	1	1	ŏ	ŏ	.000
Feb 17	vs Mount St. Mary's	*of	3	ň	ŏ	ŏ	Ö	ñ	ŏ	ŏ	0	0	ň	Ó	ŏ	ő	- 1	0	ŏ	ŏ	.000
Feb 24	PRAIRIE VIEW A&M	pr/of	1	ň	ŏ	ő	ŏ	0	ň	ŏ	ő	ő	ő	ŏ	ŏ	ő	ó	ň	ŏ	ň	.000
Feb 24	GRAMBLING	*of	3	ň	ŏ	ő.	ő	ň	ŏ	ŏ	o.	ñ	ň	ŏ	ŏ	ŏ	1	ň	ŏ	ň	.000
Feb 25	PRAIRIE VIEW A&M	*of/dh	3	ň	2	ŏ	ő	ň	ŏ	ŏ	1	1	0	ŏ	ň	ő	ó	1	ŏ	ň	.118
Mar 03	UT ARLINGTON	*dh	2	ň	1	o o	Ö	ň	ň	ŏ	Ó	ó	ň	ŏ	ŏ	ő	Ö	0	ŏ	ŏ	.158
Mar 03	NICHOLLS	*of	2	ň	ò	ŏ	ŏ	0	ŏ	ŏ	0	ň	0	ŏ	ň	ŏ	1	ň	ŏ	ň	.136
Mar 04	NICHOLLS	*dh	ň	1	ŏ	Ö	0	ň	ň	3	1	ň	Ö	ő	ŏ	ő	Ó	ő	ŏ	ň	.136
Mar 04	UT ARLINGTON	*of	2	4	1	0	0	0	0	0	0	ň	0	1	ŏ	0	0	4	0	ŏ	.167
Mar 10	CHARLOTTE-1	*of	1	0	0	0	0	0	0	1	0	0	0	0	0	0	1	2	ŏ	0	.160
Mar 11	CHARLOTTE		0	0	0	0	ő	0	0	0	0	0	0	ŏ	0	0	0	6	ŏ	0	.160
Mar 13	PACIFIC	pr *of	1	4	0	0	0	0	0	4	1	Ů	0	ő	0	0	1	0	ŏ	0	.154
Mar 14	IOWA STATE-1	70	- 1		V	0	0	0	V	ó		, o	0	0	V	0	0	0	ő	V	
	IOWA STATE-1	pr *of	0	0	0	0	-	0	0		0	U	0	1	0	0	0	0	_	4	.154
Mar 14	at UTSA-1		4	0	0	0	0	0	V	0	0	V	0	_	0	0	4	- 1	0	0	
Mar 17 Mar 17	at UTSA-1	*of	1	4	U	0		0	0	0	0	U	0	0	U	0	1	1	_	U	.138
		pr	0	,	0	0	0	0	Ü	0	0	0	0	0	0	0	0	0	0	U	.138
Mar 18	at UTSA	pr	0	0	0	0	0	0	0	0	0	U	0	0	0	0	0	0	0	0	.138
Mar 20	at Baylor	ph	1	0	- 0	0	0	0	0	0	0	0	0	0	0	0	1	0	0	0	.133
Mar 28	TEXAS SOUTHERN-1	of	2	1	1	0	0	0	U	0	1	0	0	0	0	0	0	1	0	0	.156
Mar 30	at Florida Atlantic-1	ph	1	1	1	0	0	0	0	0	0	0	0	0	0	0	0	0	0	0	.182
Mar 31	at Florida Atlantic	*of	3	0	2	0	0	0	0	0	0	0	0	0	0	0	0	2	0	0	.222
Apr 04	SAM HOUSTON STAT	*of	3	1	0	0	0	0	0	0	0	0	0	0	0	0	0	2	0	0	.205
Apr 07	at Mississippi Valley	of	2	1	1	0	0	1	0	0	0	0	0	1	0	0	0	0	0	0	.220
Apr 08	at Mississippi Valley-1	*of	4	2	2	0	0	1	0	0	2	0	0	0	0	0	0	0	0	0	.244
Apr 08	at Mississippi Valley-2	*dh	2	1	0	0	0	0	0	0	1	0	0	0	0	0	0	0	0	0	.234
Apr 11	HOUSTON BAPTIST	*of	3	1	2	0	0	0	0	0	0	- 1	0	0	0	0	0	1	0	0	.260
Apr 14	at UTEP-1	*of	1	1	0	0	0	0	0	2	0	0	0	0	0	0	1	0	0	0	.255
Apr 14	at UTEP-2	ph	1	1	0	0	0	0	0	0	0	0	0	0	0	0	0	0	0	0	.250
Apr 15	at UTEP	pr	0	0	0	0	0	0	0	0	0	0	0	0	0	0	0	0	0	0	.250
Totals		20gs	52	16	13	0	0	2	0	9	7	3	0	5	0	0	10	18	0	1	.250

On base pct. .361 • Slugging pct. .327

Year	avg	gp-ga	ab	г	h	2b	3b	hr	rbi	tb	alg%	bb	hbp	80	gdp	ob%	af	ah	ab-aft	po	3	0	fld%
2017	.240	47-31	100	16	24	0	2	0	3	28	.280	6	2	23	1	.296	0	0	10-12	19	0	0	1.000
2018	.250	31-20	52	16	13	0	2	0	0	17	.327	9	0	10	0	.361	0	5	7-10	18	0	1	.947
TOTAL	.243	78-51	152	32	37	0	4	0	3	45	.296	15	2	33	1	.320	0	5	17-22	37	0	1	.974

#GMG @MeanGreenSB ® • II



## Lacy Gregory

### Infield

So. ► 5-5 ► R/R Kingwood, TX ► (Kingwood HS)

- Leads the team in RBI (33), triples (2) and total bases (72) and ranks second in runs (23), hits (39) and doubles (8)
- Will make 100th start and appearance on Saturday against FIU

Date	Opponent	Pos	AB	R	н	RBI	2B	3B	HR	ВВ	SB		HBP S			GDP	K	PO	A	E	Avg
Feb 08	at UL Monroe	*2b	4	2	4	8	1	0	2	0	0	0	0	0	0	0	0	0	2	0	1.000
Feb 08	vs Central Arkansas	*2b	3	0	- 1	2	1	0	0	1	0	0	0	0	0	0	0	1	1	0	.714
Feb 09	vs UT Martin	*dh	3	0	2	2	0	0	0	0	0	0	0	0	0	0	0	0	0	0	.700
Feb 16	vs Bowling Green	*2b	3	0	0	0	0	0	0	1	0	0	0	0	0	0	0	4	0	0	.538
Feb 16	vs Rhode Island	*2b	3	- 1	1	2	0	0	0	1	0	0	0	0	0	0	0	1	0	0	.500
Feb 17	vs Mount St. Mary's	*2b	3	0	0	0	0	0	0	1	0	0	0	0	0	0	0	1	3	0	.421
Feb 18	at Elon	*2b	3	0	0	0	0	0	0	0	0	0	0	0	0	0	0	2	0	0	.364
Feb 24	PRAIRIE VIEW A&M	*1b	1	2	0	0	0	0	0	2	1	0	0	1	0	0	0	12	0	0	.348
Feb 24	GRAMBLING	*dh	3	1	1	Ō	Õ	0	0	0	0	Õ	Õ	0	0	O.	Õ	0	0	0	.346
Feb 25	GRAMBLING	*dh	3	3	2	3	Õ	1	1	1	0	Ö	Ö	0	0	Ö	Õ	Ō	0	0	.379
Feb 25	PRAIRIE VIEW A&M	*2b/ss	3	1	1	Õ	1	Ó	Ó	0	ŏ	ŏ	ŏ	1	Õ	ŏ	ŏ	1	3	Õ	.375
Mar 02	UNIVERSITY OF TULS	*2b	4	Ö	0	Ö	Ó	ŏ	ő	ő	ő	ŏ	ő	0	0	ő	ŏ	0	3	Õ	.333
Mar 03	UT ARLINGTON	*1b	3	ŏ	1	ŏ	1	ŏ	ŏ	ŏ	ŏ	ŏ	ŏ	ŏ	ŏ	ŏ	ŏ	4	ŏ	ŏ	.333
Mar 03	NICHOLLS	*2b	3	0	ó	0	ó	ő	0	0	0	0	0	ő	Ö	ő	ő	4	1	ő	.310
Mar 04	NICHOLLS	*2b	3	1	ő	1	ŏ	ő	0	1	ő	ő	0	0	Ö	ŏ	ŏ	1	2	ő	.289
	UT ARLINGTON	*2b	4		0	0	0	_	0		0	Ö	0	0		_	0	1	1	2	.265
Mar 04			4	0		0	-	0	0.70	0	_		_	1	0	0	Ų	3			
Mar 10	CHARLOTTE-1	*dh	1	0	0	0	0	0	0	1	0	0	0		0	0	1	0	0	0	.260
Mar 10	CHARLOTTE-2	*dh	3	1	- 1	1	0	0	0	0	0	0	0	0	0	0	0	0	0	0	.264
Mar 11	CHARLOTTE	*dh	3	0	1	0	0	0	0	0	0	0	0	0	0	0	0	0	0	0	.268
Mar 13	PACIFIC	*dh/2b	3	0	- 1	1	0	0	0	0	0	0	0	0	1	0	- 1	0	0	0	.271
Mar 13	UCONN	*2b	3	0	1	0	0	0	0	0	0	0	0	0	0	0	1	1	1	0	.274
Mar 14	IOWA STATE-1	*2b	2	1	- 1	0	1	0	0	1	0	0	0	0	0	0	0	2	0	0	.281
Mar 14	IOWA STATE-2	*2b	3	1	1	3	0	0	1	0	0	0	0	1	0	0	0	0	4	0	.284
Mar 17	at UTSA-1	*2b	4	0	2	1	1	0	0	0	0	0	0	0	0	0	0	1	2	0	.296
Mar 17	at UTSA-2	*2b	4	0	1	0	0	0	0	0	0	0	0	0	0	0	0	1	3	0	.293
Mar 18	at UTSA	*2b	4	0	- 1	0	0	0	0	0	0	0	0	0	0	0	1	1	0	0	.291
Mar 20	at Baylor	*2b	3	0	0	0	0	0	0	0	0	0	0	0	0	0	1	2	1	0	.280
Mar 24	LA TÉCH-1	*2b	3	0	0	0	0	0	0	0	0	0	0	0	0	0	2	1	0	0	.271
Mar 24	LA TECH-2	*dh	3	1	2	1	0	0	1	0	0	0	0	0	0	0	0	0	0	0	.284
Mar 25	LA TECH	*2b	4	3	3	1	1	0	- 1	0	0	0	0	0	0	0	0	1	0	0	.304
Mar 28	TEXAS SOUTHERN-1	*2b	1	1	0	0	Ó	0	0	0	0	0	1	0	0	0	0	Ó	0	0	.301
Mar 30	at Florida Atlantic-1	*2b	4	0	0	0	0	0	0	0	0	0	0	0	0	0	1	2	4	0	.289
Mar 30	at Florida Atlantic-2	*2b/dh	2	0	2	1	ŏ	Õ	0	Õ	Õ	ŏ	Õ	Õ	0	ŏ	ó	1	1	Õ	.303
Mar 31	at Florida Atlantic	*2b	3	ő	ō	Ó	ŏ	ŏ	ŏ	Õ	Ö	ő	ĭ	ő	ő	1	ŏ	4	1	ő	294
Apr 04	SAM HOUSTON STAT	*2b/ss	3	ŏ	ŏ	ŏ	ŏ	ŏ	ő	ŏ	ŏ	ŏ	ò	1	ŏ	ó	1	1	5	ő	286
Apr 07	at Mississippi Valley	*2b	ő	1	ő	0	ŏ	ŏ	Ö	1	0	0	ŏ	Ó	ő	0	ó	Ó	ŏ	Ő.	.286
Apr 08	at Mississippi Valley-2	*2b	4	4	2	1	ő	ő	1	0	1	ő	ő	ő	Ö	ő	ŏ	2	0	1	.294
Apr 11	HOUSTON BAPTIST	*2b	4	- 1	2	2	1	1	ó	0	ó	0	0	0	0	ő	ő	2	3	1	.301
Apr 11		*2b	4	0	1		ó	ó	0	0	Ö	ŏ	0	0	0	ő	4	3	0	0	.299
Apr 14	at UTEP-1		4	_		2		_	_	-	_		_	_	_	_	1			-	
Apr 14	at UTEP-2	*2b	4	1	2	1	0	0	0	0	0	0	0	0	0	0	1	3	1	0	.306
Apr 15	at UTEP	*dh	2	0	2	0	0	0	0	2	0	0	0	0	0	0	0	0	0	0	.317
Apr 18	ABILENE CHRISTIAN	*dh	3	0	0	0	0	Ú	0	0	0	0	0	0	0	0	10	0	0	0	.310
Totals		42gs	126	23	39	33	8	2	1	13	2	0	2	5	1	1	12	59	42	4	.310

On base pct. .380 • Slugging pct. .571

Year	avq	qp-qa	ab	r	h	2b	3b	hr	rbi	tb	siq%	bb	hbp	80	qdp	ob%	af	ah	ab-att	ро	а	0	fid%
2017	.317	56-56	167	22	53	11	1	7	34	87	.521	16	4	27	2	.386	2	5	4-4	100	28	4	.970
2018	.310	42-42	126	23	39	8	2	7	33	72	.571	13	2	12	1	.380	1	5	2-2	59	42	4	.962
TOTAL	.314	98-98	293	45	92	19	3	14	67	159	.543	29	6	39	3	.384	3	10	6-6	159	70	8	.966



## Lindsay Gregory

## Utility

So. ► 5-5 ► R/R Kingwood, TX ► (Kingwood HS)

- Leads the team in doubles (9) and sac hits (13) and tied for team lead in triples (2)
- Her 13 sac hits are tied for fourth-most in a season in program history

Date	Opponent	Pos	AB	R	Н	RBI	2B	3B	HR	ВВ	SB		HBP SAC		GDP	K	РО	Α	E	Avg
Feb 08	at UL Monroe	*SS	3	2	1	0	0	0	0	1	0	0	0 0	0	0	0	3	1	2	.333
Feb 08	vs Central Arkansas	*SS	4	1	1	0	0	0	0	0	0	0	0 0	0	0	0	1	4	0	.286
Feb 09	vs UT Martin	*SS	1	0	0	0	0	0	0	0	0	0	0 2	0	0	0	2	3	0	.250
Feb 16	vs Rhode Island	*SS	3	0	0	1	0	0	0	0	0	0	0 0	1	0	1	3	0	1	.182
Feb 18	at Elon	*SS	2	0	0	0	0	0	0	0	0	0	0 0	0	0	1	5	0	0	.154
Feb 24	PRAIRIE VIEW A&M	*SS	3	0	- 1	0	0	0	0	0	0	1	0 0	0	0	0	0	3	0	.188
Feb 24	GRAMBLING	*SS	2	0	2	0	1	0	0	0	2	0	0 0	0	0	0	2	0	0	.278
Feb 25	GRAMBLING	*ss/dh	3	1	1	3	0	1	0	0	0	0	0 0	0	0	1	1	2	0	.286
Feb 25	PRAIRIE VIEW A&M	*SS	1	0	0	0	0	0	0	1	0	0	0 0	0	0	1	2	1	0	.273
Mar 02	UNIVERSITY OF TULS	*SS	3	0	0	0	0	0	0	0	0	0	0 0	0	0	1	1	1	0	.240
Mar 03	UT ARLINGTON	*SS	2	0	1	Õ	Õ	Õ	0	0	Õ	Õ	0 0	Ō	Õ	Ó	1	1	0	.259
Mar 03	NICHOLLS	*SS	ī	Õ	Ó	Ŏ	ŏ	Õ	ő	0	Ö	Õ	0 1	Õ	Ö	ŏ	2	3	0	.250
Mar 04	NICHOLLS	*SS	3	1	2	ŏ	2	ŏ	ŏ	1	ŏ	ŏ	ŏ o	ŏ	ŏ	ŏ	3	2	ŏ	.290
Mar 04	UT ARLINGTON	*SS	4	1	2	1	1	ő	Ö	- 1	ő	ŏ	0 0	ő	ő	ŏ	1	2	1	.314
Mar 10	CHARLOTTE-1	*SS	2	Ó	ő	o	ò	ő	0	2	ŏ	ŏ	0 0	ő	ő	1	ó	1	0	297
Mar 10	CHARLOTTE-2	*SS	4	1	2	ő	1	ő	ő	0	ŏ	ő	0 0	0	ŏ	Ó	1	2	0	317
Mar 11	CHARLOTTE CHARLOTTE	*SS	3	0	0	ŏ	ò	ő	0	0	ŏ	ŏ	0 0	0	ő	4	4	2	Õ	.295
			_	_	_	_	_	_	_	_	_	_		_	_	1	1		_	
Mar 13	PACIFIC	*SS	2	1	2	1	0	0	0	1	1	0		0	0	0	0	3	0	.326
Mar 13	UCONN	*SS	3	0	1	0	0	0	0	0	0	0	0 0	0	0	0	3	3	0	.327
Mar 14	IOWA STATE-1	*SS	3	0	0	0	0	0	0	0	0	0	0 1	0	0	1	4	1	0	.308
Mar 14	IOWA STATE-2	*SS	2	2	1	0	0	0	0	1	0	0	0 1	0	0	0	4	4	2	.315
Mar 17	at UTSA-1	*SS	4	1	1	0	1	0	0	0	0	0	0 0	0	0	1	1	0	0	.310
Mar 17	at UTSA-2	*SS	3	1	1	0	0	0	0	1	0	0	0 0	0	0	0	0	1	0	.311
Mar 18	at UTSA	*SS	4	0	0	0	0	0	0	0	0	0	0 0	0	0	1	1	1	0	.292
Mar 20	at Baylor	*SS	2	0	1	0	0	0	0	0	0	0	1 0	0	0	1	3	0	0	.299
Mar 24	LA TÉCH-1	*SS	3	0	2	2	0	0	0	0	0	1	0 1	0	0	0	5	1	0	.314
Mar 24	LA TECH-2	*SS	2	0	0	0	0	0	0	0	0	0	1 1	0	0	0	2	3	0	.306
Mar 25	LA TECH	*SS	4	0	1	1	1	0	0	0	0	0	0 0	0	0	0	4	0	2	.303
Mar 28	TEXAS SOUTHERN-1	*SS	2	0	0	0	0	0	0	0	0	0	0 0	0	0	1	0	1	0	.295
Mar 30	at Florida Atlantic-1	*SS	2	0	1	0	0	0	0	1	0	0	0 1	0	0	0	1	- 1	1	.300
Mar 30	at Florida Atlantic-2	*SS	1	1	0	0	0	0	0	1	0	0	0 0	0	0	0	2	0	0	.296
Mar 31	at Florida Atlantic	*SS	3	1	0	0	0	0	0	1	0	0	0 0	0	0	0	0	2	0	.286
Apr 04	SAM HOUSTON STAT	*ss/2b	4	0	2	2	0	0	0	0	0	0	0 0	0	0	0	0	4	1	.295
Apr 07	at Mississippi Valley	*SS	1	1	1	ō	Ō	Ō	0	0	1	Õ	0 0	0	0	ō	0	0	0	303
Apr 08	at Mississippi Valley-1	*c	4	0	1	3	1	Õ	Õ	0	Ó	ŏ	0 0	Õ	Õ	2	5	Õ	Ö	.301
Apr 08	at Mississippi Valley-2	*SS	4	1	2	3	Ó	1	Ö	0	Ö	Õ	0 0	Ö	Ö	ō	4	1	0	.309
Apr 11	HOUSTON BAPTIST	*SS	4	Ó	1	ŏ	1	Ó	ő	ŏ	ŏ	ŏ	0 0	ŏ	ŏ	ŏ	2	1	Õ	307
Apr 14	at UTEP-1	*SS	3	Ö	1	2	ó	ő	Ö	1	ő	ŏ	0 1	ő	ŏ	ő	2	4	1	.308
Apr 14	at UTEP-2	*SS	2	0	0	ő	ő	ŏ	0	0	ŏ	Ö	0 2	0	ő	1	3	1	0	.302
Apr 15	at UTEP	*SS	3	0	0	0	0	ő	0	0	Ö	0	0 1	0	0	4	1	- 1	1	.302
Apr 15	ABILENE CHRISTIAN		3	0	1	0	0	Ö	0	1	ő	0	0 0		Ö	0	2	-	0	
Apr 18 Totals	ADILENE CHRISTIAN	*SS	112	16	33	19	9	2	0	14	4	2	2 13	0	0	16	78	62	12	.295
TOTALS		41gs	112	10	33	19	9	4	U	14	4	2	2 13		U	10	18	02	12	.290

On base pct. 380 . Slugging pct. 411

Year	avg	gp-ga	ab	г	h	2b	3b	hr	rbi	tb	alg%	bb	hbp	80	gdp	ob%	af	sh	ab-aft	po	а	. 0	fid%
2017	.307	55-54	163	19	50	10	0	3	22	69	.423	13	5	24	0	.374	1	11	9-10	123	65	7	.964
2018	.295	41-41	112	16	33	9	2	0	19	46	.411	14	2	16	0	.380	1	13	4-6	78	62	12	.921
TOTAL	.302	96-95	275	35	83	19	2	3	41	115	.418	27	7	40	0	.376	2	24	13-16	201	127	19	.945

#GMG 20 @MeanGreenSB @ w 1



## Miranda Holguin

## Utility

Fr. → 5-0 → R/R Cibolo, TX → (Steele HS)

- Scored a career-high two runs in the series opener against MVSU
- Appeared in 267of the Mean Green's 42 games
- Batting 2-for-5 (.400) in her last three games

Date	Opponent	Pos	AB	R	Н	RBI	2B	3B	HR	ВВ	SB	CS	HBP SAG		F G		K	PO	A	E	Avg
Feb 08	at UL Monroe	2b	0	0	0	0	0	0	0	0	0	0	0 (	)	0	0	0	1	0	0	.000
Feb 08	vs Central Arkansas	SS	0	0	0	0	0	0	0	0	0	0	0 (	)	0	0	0	0	0	2	.000
Feb 16	vs Bowling Green	*SS	3	0	0	0	0	0	0	0	0	0	0 (	)	0	0	1	2	5	1	.000
Feb 16	vs Rhode Island	2b	0	0	0	0	0	0	0	0	0	0	0 (	)	0	0	0	0	0	0	.000
Feb 17	vs Mount St. Mary's	2b	0	0	0	0	0	0	0	0	0	0	0 (	)	0	0	0	0	3	0	.000
Feb 25	GRAMBLING	pr/2b	0	0	0	0	0	0	0	0	0	0	0 (	)	0	0	0	0	0	0	.000
Feb 25	PRAIRIE VIEW A&M	2b	0	0	0	0	0	0	0	0	0	0	0 (	)	0	0	0	0	0	0	.000
Mar 04	UT ARLINGTON	2b	0	0	0	0	0	0	0	0	0	0	0 (	)	0	0	0	0	1	0	.000
Mar 10	CHARLOTTE-1	*2b	3	0	0	0	0	0	0	0	0	0	0 (	)	0	0	1	2	1	0	.000
Mar 10	CHARLOTTE-2	*2b	2	0	0	0	0	0	0	0	0	0	0 (	)	0	0	0	3	1	0	.000
Mar 11	CHARLOTTE	*2b	1	0	0	Õ	0	0	Ō	Ō	0	0	0	)	ō	Õ	0	5	2	0	.000
Mar 13	UCONN	2b	0	0	0	Õ.	Õ	0	0	Ō	ñ	Õ	0 (	)	ñ	Õ.	0	1	ō	Õ	.000
Mar 14	IOWA STATE-1	2b	Õ	Õ	Õ	ŏ	0	0	ŏ	0	Õ	Õ	0	1	Õ	Õ	Õ	0	1	ŏ	.000
Mar 14	IOWA STATE-2	2b	Õ	0	ŏ	ŏ	0	0	ŏ	ŏ	ñ	0	0 (	1	ň	ñ	ñ	o o	1	ŏ	.000
Mar 18	at UTSA	pr/2b	ŏ	ň	ň	ň	ñ	0	ŏ	ň	ñ	ñ	ŏ i	1	ň	0	ň	1	ó	ŏ	.000
Mar 24	LA TECH-1	2b	ň	ñ	ŏ	ŏ	0	0	ň	o o	ŏ	0	0	1	ň	0	ñ	0	ň	ŏ	.000
Mar 24	LA TECH-2	2b	ŏ	0	0	ň	0	0	ň	0	ň	0	0	1	ň	0	ň	1	1	ŏ	.000
Mar 25	LA TECH		0	0	o o	ŏ	0	0	ŏ	ŏ	0	ŏ	0	1	ň	0	0	0	0	ŏ	.000
Mar 28	TEXAS SOUTHERN-1	pr	2	1	4	1	0	0	0	0	0	0	0	1	0	0	0	2	2	, o	.000
		SS 2b	2	0	1	1	0	0	- V	Ů,	0	0	0		0	0	0	2	3	0	
Mar 30	at Florida Atlantic-1		0	0	0	0	0	0	U	0	0	0	0	4	0	0	0	0	0	0	.091
Mar 30	at Florida Atlantic-2	ph/ss	0	1	U	U	Ü	U	U	1	U	Ü	0		U	U	U	0	U	U	.091
Mar 31	at Florida Atlantic	2b	0	0	0	0	0	0	0	0	0	0	0 1		0	0	0	0	0	0	.091
Apr 04	SAM HOUSTON STAT	SS	0	0	0	0	0	0	0	0	0	0	0 (	)	0	0	0	0	2	0	.091
Apr 07	at Mississippi Valley	SS	2	2	0	0	0	0	0	1	1	0	0 (	)	0	0	0	0	- 1	0	.077
Apr 08	at Mississippi Valley-1	*SS	3	0	1.	1	0	0	0	0	1	0	0 (	)	0	0	2	2	1	1	.125
Apr 11	HOUSTON BAPTIST	2b	0	0	0	0	0	0	0	0	0	0	0 (	)	0	0	0	2	1	0	.125
Apr 15	at UTEP	*2b	2	0	1	0	0	0	0	0	0	0	0 (	)	0	0	1	3	1	0	.167
Totals		6gs	18	4	3	2	0	0	0	2	2	0	0 (	)	0	0	5	25	25	4	.167

On base pct. .250 • Slugging pct. .167

Year	avg	gp-gs	ab	г	h	2b	3b	hr	rbi	tb	alg%	bb	hbp	80	gdp	ob%	af	ah	ab-att	ро	3	.0	fid%
2018	.167	27-6	18	4	3	0	0	0	2	3	.167	2	0	5	0	.250	0	0	2-2	25	25	4	.926
TOTAL	.167	27-6	18	4	3	0	0	0	2	3	.167	2	0	5	0	.250	0	0	2-2	25	25	4	.926



# Ally Lindsey

### Pitcher


Fr. ▶ 5-9 ▶ R/R Flower Mound, TX ▶ (Marcus HS)

- Tied her career high with four innings pitched and three strikeouts against MVSU on April 8
- District 5-6A Pitcher of the Year in 2017

Date	Opponent	GS	IP	Н	R	ER	ВВ	SO	2B	3B	HR	WP	BK	НВР	IBB	Score	W-L	Sv	ERA	NP
Feb 16	vs Rhode Island		1.0	0	2	2	2	0	0	0	0	0	0	1	0	7-5	0-0	0	14.00	24
Feb 18	at Elon		0.0	1	0	0	1	0	0	0	0	0	0	1	0	1-6	0-0	0	14.00	7
Feb 25	GRAMBLING		1.0	1	0	0	0	0.	0	0	0	1	0	0	0	14-3	0-0	0	7.00	12
Feb 25	PRAIRIE VIEW A&M	*	4.0	1	0	0	2	2	1	0	0	0	0	1	0	3-2	0-0	0	2.33	51
Mar 03	UT ARLINGTON		1.2	7	7	5	1	1	1	0	1	1	0	0	0	0-10	0-0	0	6.39	56
Mar 04	NICHOLLS	*	2.0	3	3	3	3	0	1	0	1	0	0	0	0	7-10	0-0	0	7.24	37
Mar 10	CHARLOTTE-2		0.0	1	0	0	1	0	1	0	0	1	0	1	0	4-7	0-0	0	7.24	7
Mar 13	PACIFIC		3.0	1	2	2	3	3	0	0	0	0	0	0	0	4-10	0-0	0	6.63	65
Mar 17	at UTSA-2		0.2	1	0	0	0	0	1	0	0	0	0	0	0	6-9	0-0	0	6.30	10
Mar 25	LA TECH		0.1	1	2	2	2	0	0	0	1	0	0	0	0	9-7	0-0	0	7.17	21
Mar 30	at Florida Atlantic-2		4.0	8	4	4	2	3	2	0	0	0	0	0	0	4-12	0-0	0	7.13	87
Apr 08	at Mississippi Valley-2	*	4.0	7	4	2	0	3	1	1	0	1	0	0	0	7-4	0-0	0	6.46	63
Apr 14	at UTEP-1		2.2	3	- 5	3	1	0	0	0	0	0	0	0	0	8-11	0-1	0	6.62	39
Totals		3	24.1	35	29	23	18	12	8	1	3	4	0	4	0	74-96	0-1	0	6.62	18-

Year	era	W-I	app	ga	cg	aho	87	ip	h	г	91	bb	80	2b	3b	hr	bf	bavg	wp	hbp	bk	afa	aha
2018	6.62	0-1	13	3	0	0/0	0	24.1	35	29	23	18	12	8	1	3	134	.324	4	4	0	1	3
TOTAL	6.62	0-1	13	3	0	0/0	0	24.1	35	29	23	18	12	8	1	3	134	.324	4	4	0	1	3

#GMG 22 @MeanGreenSB @ w 1



## Rhylie Makawe

### Infield

Jr. → 5-5.5 → R/R Aledo, TX → (Aledo HS)

- Leads the team in hit-by-pitches (7)
- Recorded a career-high 3 RBI with a three-run HR vs. UTEP on April 14
- Started four of last five games at 3B; three starts at 3B in first 35 games

Date	Opponent	Pos	AB	R	Н		2B	3B	HR	ВВ	SB		нвр :			GDP	K	PO	A	E	Avg
Feb 08	at UL Monroe	*1b	3	0	0	0	0	0	0	0	0	0	0	0	0	0	0	5	0	1	.000
Feb 08	vs Central Arkansas	*1b	2	0	1	1	0	0	0	1	0	0	0	0	0	0	0	8	0	0	.200
Feb 09	vs UT Martin	*3b	2	0	0	0	0	0	0	0	0	0	0	0	0	0	1	1	0	0	.143
Feb 16	vs Bowling Green	ph	1	0	1	1	0	0	0	0	0	0	0	0	0	0	0	0	0	0	.250
Feb 16	vs Rhode Island	*1b	4	0	1	0	1	0	0	0	0	0	0	0	0	0	1	5	0	0	.250
Feb 17	vs Mount St. Mary's	*1b	2	1	0	0	0	0	0	1	0	0	0	1	0	0	0	14	0	0	.214
Feb 18	at Elon	*1b	0	0	0	0	0	0	0	1	0	0	1	0	0	0	0	3	0	0	.214
Feb 24	GRAMBLING	*3b	3	0	0	0	0	0	0	0	0	0	0	0	0	0	0	1	0	0	.176
Feb 25	GRAMBLING	*1b	2	2	2	1	1	0	0	1	0	0	0	0	0	0	0	8	0	0	.263
Mar 02	UNIVERSITY OF TULS	*1b	3	0	0	0	0	0	0	0	0	0	0	0	0	0	3	7	0	1	.227
Mar 03	UT ARLINGTON	1b	0	0	0	Ō	0	0	0	0	0	0	0	Ō	0	0	0	1	0	0	227
Mar 04	NICHOLLS	*1b	4	0	1	0	Ō	0	0	Ö	Ō	Ö	0	0	Ō	0	Ö	6	0	Õ	.231
Mar 04	UT ARLINGTON	*1b	3	2	2	ŏ	1	0	Õ	Õ	Õ	Õ	1	Õ	Õ	Õ	ŏ	10	2	Õ	.276
Mar 10	CHARLOTTE-1	*1b	2	1	ō	Ő.	Ó	Õ	0	1	Õ	ŏ	Ó	0	Ö	Õ	2	6	ō	0	.258
Mar 10	CHARLOTTE-2	*1b	3	0	2	2	ŏ	ŏ	ŏ	0	ŏ	ŏ	ŏ	ŏ	ŏ	ŏ	ō	7	1	ŏ	294
Mar 11	CHARLOTTE	*1b	3	ő	1	ō	ŏ	ŏ	ő	ő	ŏ	ŏ	ŏ	ő	ŏ	ŏ	ŏ	8	2	ő	.297
Mar 13	PACIFIC	*1b	2	ő	0	ő	ŏ	0	ő	1	ŏ	ő	ő	ő	ŏ	ŏ	ő	11	1	ő	.282
Mar 13	UCONN	*1b	2	0	ő	0	ő	0	0	0	0	0	ő	0	0	0	ő	4	ó	0	.268
	IOWA STATE-1	*1b	2	1	2	1	ŏ	ő	Õ	ő	ŏ	ő	ő	4	0	ŏ	ő	6	ő	ő	.302
Mar 14	IOWA STATE-1	*1b	3	1	1	1	0	_	_	1	_	0	_	0	_	_	_	12	0	0	.304
Mar 14				1				0	1		0		0	0	0	0	1			0	
Mar 17	at UTSA-1	*1b	3	1	2	0	0	_	_	0	_	0	0	0	0	_	0	5	0	_	.327
Mar 17	at UTSA-2	*1b	3	1	2	1	0	0	0	0	0	0	0	0	0	0	0	6	0	0	.346
Mar 18	at UTSA	*1b	3	0	0	0	0	0	0	0	0	0	0	0	0	0	1	3	1	1	.327
Mar 20	at Baylor	*1b	2	0	0	0	0	0	0	0	0	0	0	0	0	0	2	5	0	0	.316
Mar 24	LA TÉCH-1	*1b	2	1	0	0	0	0	0	0	0	0	1	0	0	0	0	3	0	0	.305
Mar 24	LA TECH-2	*1b	3	0	0	0	0	0	0	0	0	0	0	0	0	0	0	9	1	0	.290
Mar 25	LA TECH	*1b	2	1	1	0	1	0	0	0	0	0	1	1	0	0	0	8	0	0	.297
Mar 28	TEXAS SOUTHERN-1	*1b/dh	1	1	0	1	0	0	0	1	0	0	0	0	0	0	0	2	0	0	.292
Mar 30	at Florida Atlantic-1	*1b	1	0	0	0	0	0	0	1	0	0	0	1	0	0	1	6	0	0	.288
Mar 30	at Florida Atlantic-2	*1b	2	0	2	2	0	0	0	0	0	0	1	0	0	0	0	6	0	0	.309
Mar 31	at Florida Atlantic	*1b	2	0	0	0	0	0	0	0	0	0	1	0	0	0	0	3	1	0	.300
Apr 04	SAM HOUSTON STAT	*3b	3	0	1	0	0	0	0	0	0	0	0	0	0	0	0	1	1	0	.301
Apr 07	at Mississippi Valley	*1b	4	1	2	0	1	0	0	0	1	0	0	0	0	0	0	4	0	0	.312
Apr 08	at Mississippi Valley-1	*1b	4	2	1	2	0	0	1	0	0	0	0	0	0	0	0	7	1	0	.309
Apr 08	at Mississippi Valley-2	dh/3b	1	1	1	2	0	0	0	1	0	0	0	0	0	0	0	0	0	0	.317
Apr 11	HOUSTON BAPTIST	*3b	3	1	1	1	0	1	0	0	0	0	1	0	0	0	0	1	1	1	.318
Apr 14	at UTEP-1	*3b	2	1	0	Ó	0	0	0	1	0	0	0	0	0	Ō	0	1	2	3	.310
Apr 14	at UTEP-2	*dh	4	1	ĭ	3	ŏ	Õ	1	Ó	Õ	ŏ	Ö	0	Ö	Õ	ĭ	Ó	ō	0	.308
Apr 15	at UTEP	*3b	3	1	0	ŏ	ŏ	ŏ	0	ő	1	ŏ	ŏ	ŏ	ŏ	ŏ	ó	ŏ	ŏ	1	.298
Apr 18	ABILENE CHRISTIAN	*3b	3	0	ő	ŏ	ŏ	ő	ő	ő	Ó	ŏ	ŏ	ő	ő	ŏ	ő	1	2	0	.289
Totals	ABILLINE OFFICIOTIAN	37gs	97	21	28	19	5	1	3	11	2	0	7	4	ŏ	ŏ	13	194	16	8	289
TOUR		0.90	01	21	20	10	0				-	0			~		10	104	10		.200

On base pct. .400 • Slugging pct. .454

Year	avg	gp-gs	ab	r	h	2b	3b	hr	rbi	tb	alg%	bb	hbp	80	gdp	ob%	af	ah	ab-att	ро	а	0	fid%
2016	.280	54-54	143	17	40	8	0	6	25	66	.462	19	10	29	1	.397	2	8	4-5	330	17	7	.980
2017	.152	43-42	99	11	15	0	0	0	6	15	.152	16	10	26	1	.328	0	4	1-2	249	17	3	.989
2018	.289	40-37	97	21	28	5	1	3	19	44	.454	11	7	13	0	.400	0	4	2-2	194	16	8	.963
TOTAL	.245	137-133	339	49	83	13	1	9	50	125	.369	46	27	68	2	.377	2	16	7-9	773	50	18	.979



## Nicole Ochotnicki

### Catcher

So. ▶ 5-8 ▶ R/R Cedar Park, TX ▶ (Vista Ridge HS)

- Recorded a career-high three RBI with three-run HR vs. UTEP on 4/15
- Only player to start all 43 games this season
- Reached base safely in 10-straight games with nine RBI

Date	Opponent	Pos	AB	R	Н	RBI	2B	3B	HR	ВВ	SB	CS	HBP SAC	SF	GDP	K	PO	A	E	Avg
Feb 08	at UL Monroe	*C	4	0	3	0	0	0	0	0	0	0	0 0	0	0	0	2	0	2	.750
Feb 08	vs Central Arkansas	*c	3	0	1	0	0	0	0	0	0	0	0 0	0	0	1	6	1	0	.571
Feb 09	vs UT Martin	*c	2	0	0	0	0	0	0	0	0	0	0 1	0	0	1	6	1	0	444
Feb 16	vs Bowling Green	*C	3	0	1	0	0	0	0	0	0	0	0 1	0	0	0	10	0	0	417
Feb 16	vs Rhode Island	*c	ă.	1	2	1	Õ	Õ	1	Õ	Õ	ŏ	0 0			2	9	0	Õ	.438
Feb 17	vs Mount St. Mary's	*c	3	- 1	1	Ó	ŏ	ő	0	1	ŏ	ŏ	0 0		_	1	3	Õ	Õ	421
Feb 18	at Elon	*c	3	ń	ó	ő	ő	ŏ	ő	ó	ŏ	ő	0 0			ó	5	ő	0	364
Feb 24	PRAIRIE VIEW A&M	*c	3	4	1	2	ŏ	ő	1	0	ő	ŏ	0 0		_	ŏ	6	1	0	.360
				,	0	0				Ų		-				~	14	100	0	
Feb 24	GRAMBLING	*c	0	0		_	0	0	0	- 1	0	0	0 2		-	0		0	-	.360
Feb 25	GRAMBLING	*c	2	1	1	2	0	0	1	0	0	0	1 (			0	3	2	0	.370
Feb 25	PRAIRIE VIEW A&M	*C	1	0	1	1	0	0	0	2	0	0	0 1	0	_	0	5	1	0	.393
Mar 02	UNIVERSITY OF TULS	*C	3	0	0	0	0	0	0	0	0	0	0 0			1	7	0	0	.355
Mar 03	UT ARLINGTON	*C	2	0	1	0	0	0	0	0	0	0	0 1	_	-	0	5	0	0	.364
Mar 03	NICHOLLS	*C	3	0	1	0	1	0	0	0	0	0	0 0		0	0	4	0	0	.361
Mar 04	NICHOLLS	*C	4	0	0	0	0	0	0	0	0	0	0 0	0	0	2	6	1	0	.325
Mar 04	UT ARLINGTON	*C	4	0	2	1	0	0	0	0	0	0	1 (	0	0	1	2	0	0	.341
Mar 10	CHARLOTTE-1	*c	3	0	3	0	0	0	0	0	0	0	0 0	0	0	0	6	1	0	.383
Mar 10	CHARLOTTE-2	*C	4	1	0	0	0	0	0	0	0	0	0 0	0	1	1	5	1	1	.353
Mar 11	CHARLOTTE	*c	2	0	1	0	1	0	0	1	0	0	0 0	0	0	0	4	1	0	.358
Mar 13	PACIFIC	*c	4	0	- 1	0	Ó	0	0	0	1	ō	0 0	0	0	Ō	4	1	0	.351
Mar 13	UCONN	*c	3	Õ	0	Õ	ŏ	Õ	0	Õ	0	ŏ	0 0			1	6	1	Õ	.333
Mar 14	IOWA STATE-1	*c	3	Õ	1	Ö	Ö	Ő	Õ	Ö	Ő.	Ö	0 0	_		2	2	0	Õ	.333
Mar 14	IOWA STATE-2	*c	4	2	3	2	1	ŏ	ŏ	ŏ	1	ŏ	0 0			ō	1	ŏ	ŏ	.358
Mar 17	at UTSA-1	*c	3	ō	ő	ō	Ó	ő	Ö	1	Ó	ŏ	0 0		_	ŏ	7	ő	Õ	.343
Mar 17	at UTSA-2	*c	2	0	1	1	ő	ŏ	0	ó	ő	ő	0 0		ő	ő	2	ő	0	.347
			2	0	0	0	0	ő	0	0	ő	ő	0 1			0	6	0	0	.338
Mar 18	at UTSA	*C		10/700		_	_				_	_	_	100		0		U	0	
Mar 20	at Baylor	*c	3	0	0	0	0	0	0	0	0	0	0 0	_	_	1	2	1	-	.325
Mar 24	LA TÉCH-1	*c	2	0	1	0	0	0	0	0	0	0	0 1			0	3	100	1	.329
Mar 24	LA TECH-2	*c	4	0	2	1	0	0	0	0	0	0	0 0		_	2	3	1	0	.337
Mar 25	LA TECH	*c	4	1	1	0	0	0	0	0	0	0	0 (		_	1	3	0	0	.333
Mar 28	TEXAS SOUTHERN-1	*C	4	1	1	0	0	0	0	0	0	0	0 (	_		0	8	2	0	.330
Mar 30	at Florida Atlantic-1	*c	2	0	0	1	0	0	0	0	0	0	0 1		_	0	9	0	0	.323
Mar 30	at Florida Atlantic-2	*C	2	0	0	0	0	0	0	0	0	0	0 0	0	0	1	2	1	0	.316
Mar 31	at Florida Atlantic	*c	4	1	1	2	0	0	1	0	0	0	0 0	0	0	0	8	1	1	.313
Apr 04	SAM HOUSTON STAT	*c	3	0	1	0	0	0	0	1	0	0	0 0	0	0	0	3	0	1	.314
Apr 07	at Mississippi Valley	*c	3	0	1	2	0	0	0	0	0	0	0 1	0	0	1	10	0	0	.314
Apr 08	at Mississippi Valley-1	*dh	4	1	2	0	0	0	0	0	2	0	0 0	0	0	0	0	0	0	.321
Apr 08	at Mississippi Valley-2	*c	4	0	1	1	1	0	0	0	1	0	0 0	0	0	0	9	2	0	.319
Apr 11	HOUSTON BAPTIST	*c	3	1	0	0	Ó	0	0	1	Ó	0	0 0	0	0	0	6	0	0	.310
Apr 14	at UTEP-1	*c	4	0	1	0	0	0	0	1	0	Ō	0 0	0	0	2	5	0	0	.308
Apr 14	at UTEP-2	*c	2	Õ	0	ŏ	ŏ	ő	Õ	1	ŏ	ŏ	ŏ č	00 007		1	6	3	Õ	.303
Apr 15	at UTEP	*c	3	1	1	3	Ŏ	0	1	Ó	Ŏ	ŏ	0 0		-	1	3	Ő.	0	.304
Apr 18	ABILENE CHRISTIAN	*c	3	ó	ó	1	ŏ	ŏ	ó	1	ŏ	ŏ	0 0	0.00		1	4	1	ŏ	.297
Totals	TOTAL OF HIGH WIT	43gs	128	13	38	21	4	0	5	11	5	ŏ	2 10		2	24	220	25	7	.297
1 Overe		1090	120	10	00		88	0				0	2 10	-	-	24	220	20	-	.201

On base pct. .357 . Slugging pct. .445

Year	avg	gp-gs	ab	T <sub>S</sub>	h	2b	3b	hr	rbi	tb	alg%	bb	hbp	80	gdp	ob%	əf	sh	ab-att	ро	3	0	fid%
2017	.202	49-46	119	5	24	7	0	1	7	34	.286	8	5	36	- 1	.280	0	5	0-1	167	24	4	.979
2018	.297	43-43	128	13	38	4	0	5	21	57	.445	11	2	24	2	.357	2	10	5-5	220	25	7	.972
TOTAL	.251	92-89	247	18	62	11	0	6	28	91	.368	19	7	60	3	.320	2	15	5-6	387	49	11	.975

#GMG 24 @MeanGreenSB ® > •



## Harley Perella

### Infield


Jr. → 5-5 → R/R Frisco, TX → (Heritage HS)

- One hit from reaching 100 in her career
- Missed the last five games with an injury to her left leg
- Has one error in last seven games; five in previous seven games

Date CO	Opponent	Pos	AB	R	H	RBI	2B	3B 0	HR	ВВ	SB		HBP S	_		GDP	K	PO	A	E	Avg
Feb 08	at UL Monroe	*3b	200	2		0	0		0	0	0	0	0	0	0	0	0	2	1		.250
Feb 08	vs Central Arkansas	*3b	2	0	0	0	0	0	0	0	0	0	0	0	0	0	0	0	0	0	.167
Feb 09	vs UT Martin	3b	1	U	U	0	0	0	0	U	0	0	0	0	0	0	0	1	1	1	.143
Feb 16	vs Bowling Green	*3b	2	0	0	0	0	0	0	0	0	0	1	0	0	0	0	0	3	0	.111
Feb 16	vs Rhode Island	3b	0	0	0	0	0	0	0	0	0	0	0	0	0	0	0	0	0	0	.111
Feb 17	vs Mount St. Mary's	*3b	2	1	2	2	0	0	0	1	1	0	0	0	0	0	0	0	2	0	.273
Feb 18	at Elon	*3b	1	0	0	0	0	0	0	0	1	0	0	1	0	0	0	0	1	0	.250
Feb 24	PRAIRIE VIEW A&M	*3b	2	0	0	0	0	0	0	0	0	0	0	0	0	0	0	0	2	1	.214
Feb 25	GRAMBLING	*3b	3	2	2	1	0	0	0	0	1	0	0	0	0	0	0	1	2	0	.294
Feb 25	PRAIRIE VIEW A&M	*3b	3	0	1	0	0	1	0	0	0	0	0	0	0	0	0	1	1	0	.300
Mar 02	UNIVERSITY OF TULS	*3b	3	1	1	1	0	0	1	0	0	0	0	0	0	0	2	2	1	0	.304
Mar 03	UT ARLINGTON	*3b	2	0	0	0	0	0	0	0	0	0	0	0	0	0	1	3	3	0	.280
Mar 03	NICHOLLS	*3b	3	0	1	0	0	0	0	0	0	0	0	0	0	0	1	1	4	0	.286
Mar 04	NICHOLLS	*3b	4	1	2	1	Õ	0	1	0	0	Õ	0	0	O.	Õ	2	0	1	Õ	.312
Mar 04	UT ARLINGTON	*3b	4	1	1	ó	Õ	0	Ó	Õ	0	Õ	Õ	Õ	ŏ	ŏ	1	2	1	1	.306
Mar 10	CHARLOTTE-1	*3b	2	Ó	0	0	Õ	0	Õ	1	0	Õ	ñ	0	ŏ	0	Ó	ō	2	1	.289
Mar 10	CHARLOTTE-2	*3b	3	0	1	ŏ	ŏ	0	ŏ	0	ň	ŏ	Õ	ň	ŏ	ŏ	ő	1	1	1	.293
Mar 11	CHARLOTTE	*3b	2	ő	Ó	Ő.	ŏ	0	ŏ	ŏ	Ő.	ő	ñ	1	ň	ő	ŏ	o	Ó	Ó	279
Mar 13	PACIFIC	*3b	2	ŏ	1	Ŏ	ő	0	ŏ	0	1	ő	0	ó	ň	ň	1	2	4	ŏ	.283
Mar 13	UCONN	*3b	2	Õ	0	0	ő	0	ŏ	1	0	ő	ŏ	0	ŏ	0	- 1	1	ō	0	.271
Mar 14	IOWA STATE-1	*3b	2	0	0	0	ő	0	ő	0	0	0	0	1	0	0	0	1	1	0	260
Mar 14		*3b	2	0	V	0	0	0	0	0	0	0	0		V	0	1	- 1	4	2	
	IOWA STATE-2		3	V	4	U	0	0		0	0	0	0	0	0	0	1	1		2	.245
Mar 17	at UTSA-1	*3b	3	U	1	1	1	0	0	0	0	_	U	U	U	0	1	U	1	0	.250
Mar 17	at UTSA-2	*3b	2	0	U	U	0	0	0	0	0	0	0	1	0	0		U		1	.241
Mar 20	at Baylor	*3b	2	U		0	0	0	U	U	0	1	0	0	U	0	1	U	1	0	.250
Mar 24	LA TÉCH-1	*3b	3	1	- 1	1	0	0	1	0	0	0	0	0	0	0	0	2	1	1	.254
Mar 24	LA TECH-2	*3b	2	1	1	1	0	0	0	0	0	0	1	0	0	0	1	1	3	0	.262
Mar 25	LA TECH	*3b	3	0	1	0	0	0	0	0	0	0	0	0	0	0	0	2	3	1	.265
Mar 28	TEXAS SOUTHERN-1	*3b	2	0	0	0	0	0	0	0	1	0	0	0	0	0	0	0	0	0	.257
Mar 30	at Florida Atlantic-1	*3b	3	0	1	0	0	0	0	0	0	1	0	0	0	0	0	1	1	0	.260
Mar 30	at Florida Atlantic-2	*3b	3	0	0	0	0	0	0	0	0	0	0	0	0	0	0	1	1	1	.250
Mar 31	at Florida Atlantic	*3b	3	0	0	0	0	0	0	0	0	0	0	0	0	0	1	2	2	0	.241
Apr 04	SAM HOUSTON STAT	pr	0	0	0	0	0	0	0	0	0	0	0	0	0	0	0	0	0	0	.241
Apr 07	at Mississippi Valley	*3b	1	0	0	0	0	0	0	0	0	0	0	0	0	0	0	0	0	0	.237
Apr 08	at Mississippi Valley-1	*3b	3	0	0	0	0	0	0	0	1	0	0	0	0	0	0	0	1	0	.229
Totals		32gs	83	10	19	8	1	1	3	3	6	2	2	4	0	0	15	28	47	12	.229

On base pct. .273 • Slugging pct. .373

Year	avg	gp-ga	ab	r:	h	2b	3b	hr	rbi	tb	alg%	bb	hbp	80	gdp	ob%	af	ah	ab-att	ро	а	8	fid%
2016	.292	54-53	161	20	47	10	0	5	28	72	.447	7	7	35	0	.347	1	2	6-9	40	72	6	.949
2017	.234	55-51	141	16	33	9	1	4	23	56	.397	9	9	38	0	.317	2	2	6-8	54	94	11	.931
2018	.229	35-32	83	10	19	1	1	3	8	31	.373	3	2	15	0	.273	0	4	6-8	28	47	12	.862
TOTAL	.257	144-136	385	46	99	20	2	12	59	159	.413	19	18	88	0	.320	3	8	18-25	122	213	29	.920



Maria Priest

Pitcher/Infield

Fr. → 5-9 → R/R Stonewall, OK → (Latta HS)

- Leads the team in saves (2), games finished (9) and HR allowed (15)
- Made 18 starts and nine relief appearances for the Mean Green
- Tied for the most saves by a freshman pitcher in program history

Date Feb 08	Opponent at UL Monroe	GS	IP 2.0	H 10	R 9	ER 3	BB	SO 0	2B 3	3B 0	HR 0	WP 0	BK 0	нвр	IBB 0	Score 10-12	W-L 0-1	Sv	ERA 10,50	NP
Feb 08	vs Central Arkansas		3.2	5	3	4	1	2	0	, o	ő	ő	Ö	ő	ő	4-5	0-2	0	4.94	
				0	0	0	,	0	0	V	ő	v		U	- 5	5-2		4		7
Feb 09	vs UT Martin		2.1	3	~	U	0	0	U	U	0	0	0	U	0		0-2		3.50	
Feb 16	vs Bowling Green		3.2	- 2	2	0	0	3	0	0	0	0	0	0	0	2-3	0-3	1	2.40	
Feb 16	vs Rhode Island		3.0	4	2	2	3	5	0	0	0	1	0	0	0	7-5	0-3	1	2.86	
Feb 17	vs Mount St. Mary's	*	7.0	7	2	2	2	3	1	1	0	0	0	2	0	6-2	1-3	1	2.58	
Feb 24	PRAIRIE VIEW A&M	*	7.0	4	0	0	0	6	1	0	0	0	0	0	0	7-0	2-3	1	1.95	100
Feb 25	GRAMBLING	*	4.0	7	3	2	1	3	0	0	- 1	0	0	1	0	14-3	3-3	1	2.14	59
Feb 25	PRAIRIE VIEW A&M		1.0	0	0	0	0	1	0	0	0	0	0	0	0	3-2	4-3	1	2.08	12
Mar 02	UNIVERSITY OF TULS	*	7.1	7	4	2	1	4	4	0	0	1	0	0	0	3-4	4-4	1	2.05	
Mar 03	NICHOLLS	*	6.1	9	5	5	Ó	0	4	Õ	Ō	Ó	0	0	Õ	1-6	4-5	1	2.51	70
Mar 04	NICHOLLS		1.1	4	5	5	1	1	0	ō	1	1	0	0	Õ	7-10	4-6	1	3.16	
Mar 04	UT ARLINGTON	*	8.0	10	8	4	1	2	1	ŏ	1	Ó	Õ	1	Õ	9-8	5-6	1	3.21	132
Mar 10	CHARLOTTE-2	*	6.0	7	5	5	- 1	3	2	ň	2	ň	ŏ	0	ő	4-7	5-7	1	3.46	
Mar 11	CHARLOTTE		4.0	5	ĭ	1	2	1	1	ŏ	ñ	ň	ŏ	ň	ő	0-4	5-7	- 1	3.36	
Mar 13	PACIFIC		4.0	13	8	o	1	- 1	- 1	0	2	ŏ	ŏ	0	0	4-10	5-8	- 1	3.96	
Mar 14	IOWA STATE-2			8	6	0	2	4	2	V	ő	4	0	4	0	9-6	6-8	- 1	3.97	119
			7.0			4	3	- 1	0	U		1	U	1	0			- 1		
Mar 17	at UTSA-2	170	5.1	9	8	1	1	2	2	U	2	Ü	0	1	0	6-9	6-9	1	4.30	
Mar 24	LA TECH-1	323	1.0	Ū.	0	0	0	0	0	U	U	0	0	0	0	6-2	6-9		4.25	
Mar 24	LA TECH-2	*	6.0	7	3	2	2	1	2	1	0	0	0	0	0	4-3	7-9	1	4.12	
Mar 25	LA TECH		6.2	6	2	1	3	3	1	0	1	0	0	0	0	9-7	8-9	1	3.91	106
Mar 28	TEXAS SOUTHERN-1		3.0	1	0	0	0	2	0	0	0	0	0	0	0	7-0	8-9	2	3.79	
Mar 30	at Florida Atlantic-2	*	0.2	7	8	8	1	0	0	0	2	0	0	0	0	4-12	8-10	2	4.33	34
Apr 04	SAM HOUSTON STAT	*	7.0	7	4	2	1	2	2	0	0	1	0	0	0	3-4	8-11	2	4.17	99
Apr 08	at Mississippi Valley-1	*	6.0	2	0	0	3	4	1	0	0	0	0	0	0	9-0	9-11	2	3.95	90
Apr 11	HOUSTON BAPTIST	*	5.0	9	5	5	4	2	1	0	2	0	0	0	0	9-5	10-11	2	4.08	
Apr 14	at UTEP-2	*	6.0	12	11	8	6	3	3	1	1	1	Ö	1	0	5-11	10-12	2	4.34	
Totals		18	124.1	165	104	77	40	56	33	3	15	6	0	7	Ö	157-142		2	4.34	

Year	ега	W-I	app	ga.	cg	aho	87	ip	h	г	er	bb	80	2b	3b	hr	bf	bavg	wp	hbp	bk	afa	aha
2018	4.34	10-12	27	18	7	2/1	2	124.1	165	104	77	40	56	33	3	15	603	.308	6	7	0	2	17
TOTAL	4.34	10-12	27	18	7	2/1	2	124.1	165	104	77	40	56	33	3	15	603	.308	6	7	0	2	17

#GMG @MeanGreenSB @ w 1



Sam Rea

### First Base

Jr. ▶ 5-6 ▶ L/L Scottsdale, AZ ▶ (Phoenix College)

- Second to Hanna Rebar on the team with nine home runs
- Reached base safely in 10 straight games with a .400 OBP
- Started 12 of the last 13 games for the Mean Green at DH/1B

Date Feb 08	Opponent at UL Monroe	Pos *dh	AB	R	<b>H</b> 0	RBI 0	2B 0	3B 0	HR 0	BB 0	SB 0	cs 0	HBP SA	C :	SF 0	GDP	K	PO 0	A 0	E 0	Avg .000
Feb 09	vs UT Martin	*1b	3	1	1	2	Ö	ŏ	1	0	ŏ	ŏ	0	0	0	0	4	9	Ö	0	.143
Feb 16		*1b	3	0	0	6	Ö	ŏ	0	4	ő	ŏ	0	0	0	ŏ	2	10	0	0	.100
	vs Bowling Green		3	_	_	-	_	_		- 0	_		0	0	_		4			0	.091
Feb 16	vs Rhode Island	ph	1	0	0	0	0	0	0	0	0	0	0	0	0	0	0	0	0	0	.083
Feb 17	vs Mount St. Mary's	ph *dh	1		_	_	_			_	_	_	_	_	_	_	4			0	
Feb 18	at Elon		3	0	0	0	0	0	0	0	0	0	0	0	0	0	1	0	0	_	.067
Feb 24	GRAMBLING	*1b	2	0	0	0	0	0	0	U	0	0	0	0	0	0	0	0	0	0	.059
Feb 25	PRAIRIE VIEW A&M	*1b	3	0	0	0	0	0	0	0	0	0	0	0	0	0	0	9	0	0	.050
Mar 03	UT ARLINGTON	ph	1	0	0	0	0	0	0	0	0	0	0	0	0	0	0	0	0	0	.048
Mar 03	NICHOLLS	*1b	2	0	0	0	0	0	0	0	0	0	1	0	0	0	- 1	11	0	0	.043
Mar 11	CHARLOTTE	ph	1	0	0	0	0	0	0	0	0	0	0	0	0	0	1	0	0	0	.042
Mar 13	PACIFIC	ph/dh	2	0	1	0	0	0	0	0	0	0	0	0	0	0	0	0	0	0	.077
Mar 13	UCONN	*dh	1	1	1	1	0	0	1	0	0	0	0	0	0	0	0	0	0	0	.111
Mar 14	IOWA STATE-1	*dh	3	1	1	2	0	0	1	0	0	0	0	0	0	0	0	0	0	0	.133
Mar 14	IOWA STATE-2	*dh	3	0	2	1	0	0	0	0	1.	0	0	0	0	0	0	0	0	0	.182
Mar 17	at UTSA-1	*dh	3	0	0	0	0	0	0	0	0	0	0	0	0	0	0	0	0	0	.167
Mar 17	at UTSA-2	*dh	3	2	2	3	0	0	2	0	0	0	0	0	0	0	1	0	0	0	.205
Mar 18	at UTSA	*dh	2	1	1	1	0	0	1	1	0	0	0	0	0	0	0	0	0	0	.220
Mar 20	at Baylor	*dh	2	0	0	0	0	0	0	0	0	0	0	0	0	0	2	0	0	0	.209
Mar 24	LA TÉCH-1	*dh	2	0	0	0	0	0	0	0	0	0	0	0	0	0	2	0	0	0	.200
Mar 24	LA TECH-2	ph	1	0	0	0	0	0	0	0	0	0	0	0	0	0	0	0	0	0	.196
Mar 25	LA TECH	*dh	4	1	2	5	0	0	1	0	0	0	0	0	0	0	1	0	0	0	.220
Mar 28	TEXAS SOUTHERN-1	*dh/1b	3	0	0	0	0	0	0	0	0	0	0	0	0	0	1	6	0	1	.208
Mar 30	at Florida Atlantic-1	*dh	3	0	0	Ö	Õ	0	0	0	0	Õ	Õ	Ō	0	Ō	1	0	0	0	.196
Mar 30	at Florida Atlantic-2	*dh	2	0	1	Õ	Õ	0	0	Õ	Õ	ŏ	Õ	Õ	0	Õ	Ó	Õ	0	0	.207
Mar 31	at Florida Atlantic	*dh	2	0	0	Õ	Õ	Õ	0	1	Ő.	ŏ	Õ	Ŏ	0	Õ	ŏ	Õ	0	0	.200
Apr 04	SAM HOUSTON STAT	*1b	3	1	1	1	Õ	ő	1	0	Õ	ŏ	ŏ	ŏ	0	ŏ	ŏ	11	Õ	1	.206
Apr 07	at Mississippi Valley	*dh	1	0	1	Ó	0	ő	Ó	0	1	Õ	ő	ŏ	0	Õ	ŏ	0	Õ	0	.219
Apr 08	at Mississippi Valley-2	*1b	4	ŏ	1	ŏ	ŏ	ŏ	ő	ŏ	ò	ŏ	ŏ	ŏ	Ö	ŏ	2	2	1	1	.221
Apr 11	HOUSTON BAPTIST	*1b	3	ŏ	1	1	1	ŏ	ŏ	ő	ŏ	ŏ	ő	ŏ	0	ŏ	ō	5	1	0	.225
Apr 14	at UTEP-1	*1b	4	1	2	3	ò	ő	1	0	ő	ŏ	ŏ	ŏ	Ö	ő	ŏ	6	4	0	240
Apr 14	at UTEP-2	*1b	2	0	1	ő	0	ŏ	Ó	1	0	ő	0	Õ	0	Ö	Ő	4	1	0	247
Apr 14	at UTEP	*1b	4	0	4	ŏ	Ö	ő	0	0	ő	ŏ	0	0	0	ŏ	V	5	0	0	247
Apr 15		*1b	4	0		0	0	0	0	1	0	0	0	0	0	0	0		0	0	
Apr 18 Totals	ABILENE CHRISTIAN	28gs	83	9	20	20	1	0	9	5	2	0	1	0	0	0	18	84	4	3	.241
I Oldio		2090	00	0	20	20	1	U	9		2		100		U	0	10	04	7.0	U	.441

On base pct. .292 . Slugging pct. .578

Year	avg	gp-gs	ab	r	h	2b	3b	hr	rbi	tb	aig%	bb	hbp	80	gdp	ob%	8f	ah	ab-att	ро	а	8	fid%
2018	.241	34-28	83	9	20	1	0	9	20	48	.578	5	1	18	0	.292	0	0	2-2	84	4	3	.967
TOTAL	.241	34-28	83	9	20	1	0	9	20	48	.578	5	1	18	0	.292	0	0	2-2	84	4	3	.967

## **Player Profiles**

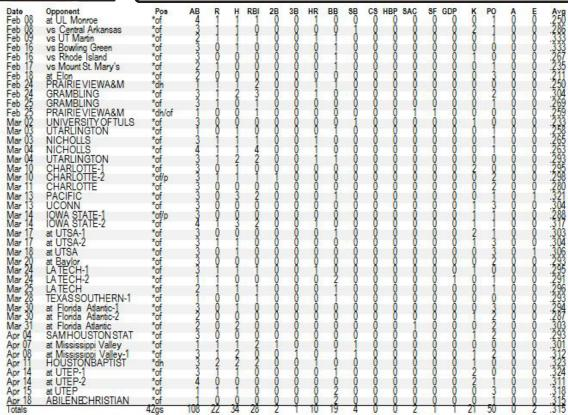


## Hanna Rebar

### Outfield

So. ▶ 5-8 ▶ R/R San Antonio HS → (Stephen F. Austin)

- Leads the team in slugging percentage (.630), on-base percentage (.414), home runs (10) and walks (19)
- Batting .438 (7-16) with a .591 OBP and six runs in her last seven




On base pct. .414 . Slugging pct. .630

#8 REBAR, Hanna - 2 appearances (All games)

	Mar 10 Mar 14	CHA	ARLOTTE A STATE	-2 -1	G	3	0.1 0.1	H 8	ER 0	BB	so 1	2B 3	В Н 0	8 WB	8K 0 0	HBP 0	IBB \$co 0 4- 0 3-	7°	8-0 0-0	5 V	0.0 0.0	00 NB			
	Totals					)	0.2	0 0	U	U		U	U	) 1	0	U	0 /-1	4	0-0	0	0.0				
Year		avg	gp-ga	ab	г	h	2b	3b	hr	rbi	tb	sig%	bb	hbp	80	gdp	ob%	8f	ah	ab-aft		ро	а	0	fid%
2017		.213	51-46	122	19	26	3	0	5	20	44	.361	21	2	36	0	.338	0	3	3-5		55	0	2	.965
2018		.315	42-42	108	22	34	2	1	10	28	68	.630	19	0	21	1	.414	1	2	4.4		50	0	2	.962
TOTAL		.261	93-88	230	41	60	5	1	15	48	112	.487	40	2	57	1	.374	1	5	7-9		105	0	4	.963
Year		era	w-l	арр	ga	cg	aho	8V	- 3	ip	h	г ө	r b	b 80	2	b 3	b hr	- 1	bf	bavg	wp	hbp	bk	afa	sha
2018		0.00	0-0	2	0	0	0/0	0	0	2	0	0 (	0	0 1	i i	0	0 0		3	.000	1	0	0	0	0
TOTAL		0.00	0-0	2	0	0	0/0	0	0	2	0	0 (	0	0 1		0	0 0		3	.000	1	0	0	0	0

#GMG @MeanGreenSB 28



## Hope Trautwein

### Pitcher

Fr. ▶ 5-11 ▶ R/R
Pflugerville, TX ▶ (Hendrickson HS)

- Leads the team in ERA (2.49), opposing BA (.244) and wins (12)
- Had 29 inning streak of not allowing an earned run snapped at UTEP
- Her 131 strikeouts are the 3rd most by a freshman in program history

Feb 08 at UL Monroe	Date	Opponent	GS	IP	Н	R	ER	ВВ	SO	2B	3B	HR	WP	BK		IBB	Score	W-L	Sv	ERA	NP
Feb 09 vs UT Martin	Feb 08	at UL Monroe		4.0	2	3	3	4	1	0	0	0	1	0	0	0	10-12	0-0	0	5.25	- 78
Feb 16         vs Bowling Green         *         5.1         5         1         1         0         7         3         0         0         0         0         2-3         1-0         0         3.0         88           Feb 18         at Elon         *         6.0         9         6         6         1         4         2         1         0         0         0         7.5         2-0         0         2.85         71           Feb 24         GRAMBLING         *         7.0         2         1         1         1         0         0         0         3-1         3-1         0         3.21         98           Feb 25         PRAIRIE VIEW A&M         2.0         2         2         2         3         2         0         0         1         0         0         3-1         3-1         0         3.43         51           Mar 02         UNIVERSITY OF TULS         0.2         0         0         0         0         0         0         3-2         3-1         0         3.43         51           Mar 03         NICHOLLS         0.2         2         1         1         0         0					4	2	2	0	3	2	1	0	0	0	1						-
Feb 16   vs Rhode   sland			*		4	2	2		5	1	0	1	0	0		_			_		1.5
Feb 18 at Elon		vs Bowling Green	*			- 1	1	0	7	3	0	0	0	0		_			0		
Feb 24         GRAMBLING         *         7.0         2         1         1         13         0         0         1         0         0         0         3-1         3-1         0         32.1         98           Feb 25         PRAIRIE VIEW A&M         2.0         2         2         2         0         0         1         0         0         3-1         0         3.43         3.61           Mar 03         UNIVERSITY OF TULS         0.2         0         0         0         0         0         0         0         0         0         0         3.43         3.71         14           Mar 03         UT ARLINGTON         *         4.1         7         3         3         0         4         0         1         0         0         0.1         0         0         0         0         3.53         10         3.66         69           Mar 10         CHARLOTTE-1         *         7.0         6         0         0         1         5         2         0         0         0         0         1-0         4-2         0         3.66         69           Mar 10         CHARLOTTE-1         *		vs Rhode Island			3	1	0	2	4	2	0	0	0	0	0	0	7-5		0	2.85	
Feb 25 PRAIRIE VIEW A&M 20 2 2 2 3 2 0 0 1 0 0 0 3-2 3-1 0 3.43 51 Mar 02 UNIVERSITY OF TULS 0.2 0 0 0 0 2 0 0 0 1 0 0 0 3-4 3-1 0 3.37 14 Mar 03 UT ARLINGTON 4.1 7 3 3 0 4 0 1 0 1 0 1 0 0 0 3-4 3-1 0 3.53 100 Mar 03 NICHOLLS 0.2 1 1 1 1 0 2 0 0 1 0 0 0 0 1-6 3-2 0 3.64 12 Mar 04 NICHOLLS 3.2 5 2 2 0 5 2 0 0 0 0 0 1 0 7-10 3-2 0 3.66 69 Mar 10 CHARLOTTE-1 7.0 6 0 0 1 5 2 0 0 0 0 0 1 0 7-10 3-2 0 3.66 69 Mar 10 CHARLOTTE-2 0.2 2 2 1 1 0 0 1 0 0 0 0 0 1 4-7 4-2 0 3.61 614 Mar 11 CHARLOTTE 7.0 6 0 0 1 5 2 0 0 0 0 0 0 1 4-7 4-2 0 3.25 15 Mar 11 CHARLOTTE 8 3.0 6 3 3 3 3 1 0 0 0 0 0 0 0 1 4-7 4-2 0 3.25 15 Mar 11 CHARLOTTE 9 0.2 2 2 1 1 0 0 1 0 0 0 0 0 0 1 4-7 4-2 0 3.25 15 Mar 11 CHARLOTTE 1 6.2 12 7 6 2 2 3 1 1 0 0 1 0 0 0 0 0 1 2-2 4-4 0 3.29 127 Mar 14 IOWA STATE-1 6 2 12 7 6 2 2 3 1 1 0 0 1 0 3-7 4-5 0 3.59 125 Mar 17 at UTSA-1 7 7.0 7 2 2 0 5 3 0 0 1 0 1 0 4-2 5-5 0 3.44 101 Mar 17 at UTSA-1 7 7.0 3 1 0 5 5 0 0 0 0 0 0 0 0 2-1 6-5 0 3.53 130 Mar 20 at Baylor 6 6.0 7 2 0 3 2 1 0 0 0 0 0 0 0 0 4-3 7-6 1 2.79 17 Mar 25 LA TECH-1 8 6.0 7 2 0 3 3 2 1 0 0 0 0 0 0 0 0 0 0 4-3 7-6 1 2.79 17 Mar 24 LA TECH-1 8 6.0 7 2 0 3 3 2 1 0 0 0 0 0 0 0 0 0 0 0 0 0 0 0 0 0 0	Feb 18	at Elon	*	6.0	9	6	6	1		2	1	0	1	0	2	0	1-6		0	3.82	
Mar 02 UNIVERSITY OF TULS	Feb 24		*	7.0	2	1	1	1	13	0	0	1	0	0	0	0	3-1	3-1	0	3.21	98
Mar 02 UNIVERSITY OF TULS	Feb 25	PRAIRIE VIEW A&M		2.0	2	2	2	3	2	0	0	1	0	0	0	0	3-2	3-1	0	3.43	51
Mar 03 UT ARLINGTON	Mar 02									0	0	0	1	0	0	0	3-4	3-1	0	3.37	14
Mar 03 NICHOLLS	Mar 03	UT ARLINGTON	*		7	3	3	0	4	0	1	0	1	0	1	0			0		100
Mar 04 NICHOLLS	Mar 03				1	1	1		2	0	0	1	Ó		0	0	1-6				
Mar 10 CHARLOTTE-1					5	2	2	0		2	0	Ó	0	0	1	0	7-10		0		69
Mar 10 CHARLOTTE			*				0	1	5	2	0	0			0	0					
Mar 11 CHARLOTTE					2	2	1	- 1	0	1	0	0	0	0	0	1	4-7		0	3.25	15
Mar 13 UCONN			*				3	3	1	0	0				Ō	0	0-4		0		
Mar 14 IOWA STATE-1			*		7				5	0	0	0	0	0	0	0	1-2	4-4	0		
Mar 17         at UTSA-1         *         7.0         7         2         2         0         5         3         0         0         1         0         4-2         5-5         0         3.44         101           Mar 17         at UTSA-2         0.0         1         1         0         0         0         0         0         0         6-9         5-5         0         3.53         1           Mar 18         at UTSA         *         7.0         3         1         0         5         5         0         0         0         0         0         2-1         6-5         0         3.23         130           Mar 20         at Baylor         *         6.0         7         2         0         3         2         1         0         0         0         0         1         0-2         6-6         0         3.01         100           Mar 24         LA TECH-1         *         6.0         7         2         0         3         3         0         0         0         0         0         0         0         0         0         0         0         0         0         0         <		IOWA STATE-1	*		12	7		2		3	1	1	0	0	1	0	3-7	4-5	0	3.59	125
Mar 17 at UTSA-2	Mar 17	at UTSA-1	*		7	2	2		5	3	0	0	1	0	1	0	4-2	5-5	0	3.44	101
Mar 18 at UTSA	Mar 17	at UTSA-2		0.0	1	1	1	0	0	0	0	1	0	0	0	0	6-9	5-5	0		1
Mar 24 LA TÉCH-1		at UTSA	*	7.0	3	- 1	0	5	5	0	0	0	0	0	0	0	2-1	6-5	0	3.23	130
Mar 24 LA TÉCH-1	Mar 20	at Baylor	*	6.0	7	2	0	3	2	1	0	0	0	0	0	1	0-2	6-6	0	3.01	100
Mar 24 LA TECH-2	Mar 24	LA TÉCH-1	*	6.0	7	2	0	3	3	2	0	0	1	0	1	0	6-2	7-6	0	2.82	114
Mar 25 LA TECH		LA TECH-2			1	0	0	1	0	0	0	0	0	0	0	0	4-3	7-6	1	2.79	17
Mar 28 TEXAS SOUTHERN-1		LA TECH	*	0.0	2	3	3	0	0	1	0	1	0	0	1	0	9-7	7-6	1	3.01	14
Mar 30 at Florida Atlantic-1	Mar 28	TEXAS SOUTHERN-1	*			0		1	7	0	0	0	0	0	1	0	7-0	8-6	1	2.89	78
Mar 31       at Florida Atlantic       *       7.0       4       1       0       1       7       1       0       0       0       0       0       0       2-1       10-6       1       2.51       80         Apr 07       at Mississippi Valley       *       5.0       0       0       0       1       10       0       0       0       0       0       0       11-6       1       2.41       60         Apr 08       at Mississippi Valley-2       3.0       0       0       0       1       6       0       0       0       0       0       0       0       7-4       12-6       1       2.35       44         Apr 11       HOUSTON BAPTIST       2.0       0       0       0       1       3       0       0       0       0       0       0       0       0       9-5       12-6       2       2.31       37         Apr 14       at UTEP-1       *       3.1       9       6       5       1       5       2       0       0       0       0       0       0       8-11       12-6       2       2.52       76         Apr 15       at			*	8.0		0	0	5	9	0	0	0	0	0	0	0	1-0		1		
Apr 07       at Mississippi Valley       *       5.0       0       0       1       10       0 <t< td=""><td>Mar 31</td><td>at Florida Atlantic</td><td>*</td><td></td><td>4</td><td>1</td><td>0</td><td>1</td><td>7</td><td>1</td><td>0</td><td>0</td><td>0</td><td>0</td><td>0</td><td>0</td><td>2-1</td><td>10-6</td><td>1</td><td></td><td>80</td></t<>	Mar 31	at Florida Atlantic	*		4	1	0	1	7	1	0	0	0	0	0	0	2-1	10-6	1		80
Apr 08       at Mississippi Valley-2       3.0       0       0       1       6       0       <	Apr 07	at Mississippi Valley	*		0	0	0	1	10	0	0	0	0	0	0	0	11-0	11-6	- 1		60
Apr 11       HOUSTON BAPTIST       2.0       0       0       1       3       0 <td>Apr 08</td> <td></td> <td></td> <td></td> <td>0</td> <td>0</td> <td>0</td> <td>1</td> <td></td> <td>0</td> <td>0</td> <td>0</td> <td>0</td> <td>0</td> <td>0</td> <td>0</td> <td>7-4</td> <td>12-6</td> <td>1</td> <td></td> <td></td>	Apr 08				0	0	0	1		0	0	0	0	0	0	0	7-4	12-6	1		
Apr 14 at UTEP-1 * 3.1 9 6 5 1 5 2 0 0 0 0 0 0 8-11 12-6 2 2.52 76 Apr 15 at UTEP * 6.0 6 4 1 1 2 1 0 1 0 0 0 3-4 12-7 2 2.46 87 Apr 18 ABILENE CHRISTIAN * 7.0 2 3 3 1 2 1 0 0 0 0 1 0 1-3 12-8 2 2.49 83	Apr 11			2.0	0	0	0	1	3	0	0	0	0	0	0	0	9-5		2		
Apr 15 at UTEP * 6.0 6 4 1 1 2 1 0 1 0 0 0 3-4 12-7 2 2.46 87 Apr 18 ABILENE CHRISTIAN * 7.0 2 3 3 1 2 1 0 0 0 0 1 0 1-3 12-8 2 2.49 83	Apr 14		*		9	6	5	1	5	2	0	0	0	0	0	0			2	2.52	
Apr 18 ABILENE CHRISTIAN * 7.0 2 3 3 1 2 1 0 0 0 0 1 0 1-3 12-8 2 2.49 83	Apr 15	at UTEP	*	6.0	6	4	1	1	2	1	0	1	0	0	0	0	3-4		2	2.46	87
Totals 22 140.2 131 63 50 47 131 30 4 8 6 0 11 2135-140 12-8 2 2.49 -	Apr 18	ABILENE CHRISTIAN	*		2	3		1	2	1	0	0	0	0	1	0	1-3	12-8	2	2.49	83
	Totals		22	140.2	131	63	50	47	131	30	4	8	6	0	11	2	135-140	12-8	2	2.49	-

Year	era	w-I	app	ga	cg	aho	84	ip	h	r	өг	bb	80	2b	3b	hr	bf	bavg	wp	hbp	bk	afa	sha
2018	2.49	12-8	33	22	11	3/1	2	140.2	131	63	50	47	131	30	4	8	612	.244	6	11	0	2	16
TOTAL	2.49	12-8	33	22	11	3/1	2	140.2	131	63	50	47	131	30	4	8	612	.244	6	11	0	2	16



## Briana Valdez

### Infield

Fr. ▶ 5-4 ▶ R/R El Paso, TX ▶ (Eastlake HS)

- Recorded her first collegiate hit against Rhode Island on Feb. 16
- District 2-5A Co-MVP in 2017 and the District 2-5A Pitcher of the Year in 2016

Date	Opponent	Pos	AB	R	Н	RBI	2B	3B	HR	ВВ	SB	CS	HBP	SAC	SF	GDP	K	PO	A	E	Avg
Feb 08	vs Central Arkansas	pr/3b	1	0	0	0	0	0	0	0	0	0	0	0	0	0	0	0	0	0	.000
Feb 16	vs Rhode Island	*3b	2	2	1	0	0	0	0	1	0	0	0	0	0	0	0	0	2	0	.333
Feb 18	at Elon	ph	0	0	0	0	0	0	0	1	0	0	0	0	0	0	0	0	0	0	.333
Feb 24	PRAIRIE VIEW A&M	3b	1	0	0	0	0	0	0	0	0	0	0	0	0	0	0	0	0	0	.250
Mar 03	UT ARLINGTON	ph	1	0	0	0	0	0	0	0	0	0	0	0	0	0	1	0	0	0	.200
Mar 13	PACIFIC	ph	1	0	0	0	0	0	0	0	0	0	0	0	0	0	1	0	0	0	.167
Mar 18	at UTSA	*3b	3	1	1	0	0	0	0	0	0	0	0	0	0	0	0	0	1	0	.222
Mar 28	TEXAS SOUTHERN-1	3b	1	0	0	0	0	0	0	0	0	0	0	0	0	0	- 1	0	1	0	.200
Mar 30	at Florida Atlantic-2	ph	0	1	0	0	0	0	0	0	0	0	1	0	0	0	0	0	0	0	.200
Apr 07	at Mississippi Valley	ph 3b	2	1	0	0	0	0	0	1	0	0	0	0	0	0	0	0	0	1	.167
Apr 08	at Mississippi Valley-2	*3b	2	0	0	0	0	0	0	0	0	0	0	0	0	0	1	1	1	0	.143
Apr 14	at UTEP-1	3b	1	1	0	0	0	0	0	0	0	0	0	0	0	0	0	0	1	0	.133
Apr 14	at UTEP-2	*3b	2	0	0	0	0	0	0	0	0	0	0	0	0	0	0	0	0	0	.118
Apr 15	at UTEP	3b	0	0	0	0	0	0	0	0	0	0	0	0	0	0	0	0	1	1	.118
Totals	T T MARK	4qs	17	6	2	0	0	0	0	3	0	0	1	0	0	0	4	1	7	2	.118

On base pct. .286 • Slugging pct. .118

Year	avg	gp-ga	ab	r	h	2b	3b	hr	rbi	tb	alg%	bb	hbp	80	gdp	ob%	af	8h	ab-aff	po	3	0	fid%
2018	.118	14-4	17	6	2	0	0	0	0	2	.118	3	1	4	0	.286	0	0	0-0	1	7	2	.800
TOTAL	.118	14-4	17	6	2	0	0	0	0	2	.118	3	1	4	0	.286	0	0	0-0	1	7	2	.800



## Kourtney Williams

## Utility

Fr. ▶ 5-2 ▶ R/R Keller, TX ▶ (Keller HS)

- Set or tied career single-game highs in hits (2), runs (2) and RBI (1) on two occasions vs. MVSU
- Went 5-for-8 (.625) with five runs, two RBI and two SB vs. MVSU

Date Feb 08	Opponent at UL Monroe	Pos	AB	R	H	RBI	2B 0	3B 0	HR 0	ВВ	SB 0	CS	нвр	SAC	SF 0	GDP 0	<b>K</b>	<b>PO</b> 0	A	E	Avg .000
Feb 09	vs UT Martin	ph *2b	2	2	1	0	0	0	ő	1	0	0	0	0	0	Ů,	0	ő	1	Ö	.333
Feb 16		*dh	-	4	0	0	0	0	, o	^	0	0	0	ŏ	0	0	2	0	0	0	.125
	vs Bowling Green		0	- 0	4	1	, o	0	Ü	0	Ů.	0	0	ŭ	Ů,	Ů,	2	1	0	0	
Feb 17	vs Mount St. Mary's	*SS	3	0	- 1	1	Ü	0	U	0	0	Ü	0	Ů,	0	0	0	1	3	0	.182
Feb 18	at Elon	ph	1	U	1	U	Ü	U	U	U	U	U	0	U	U	0	U	U	Ų	U	.250
Feb 24	PRAIRIE VIEW A&M	*2b	3	1	2	1	0	0	1	0	1	0	0	0	0	0	0	2	1	0	.333
Feb 24	GRAMBLING	*2b	3	0	0	0	0	0	0	0	0	0	0	0	0	0	0	1	0	0	.278
Feb 25	GRAMBLING	*2b/ss	3	1	0	1	0	0	0	0	0	0	0	0	0	0	0	1	2	1	.238
Mar 02	UNIVERSITY OF TULS	ph	0	0	0	0	0	0	0	1	1	0	0	0	0	0	0	0	0	0	.238
Mar 03	UT ARLINGTON	*2b	2	0	0	0	0	0	0	0	0	0	0	0	0	0	0	1	0	1	.217
Mar 04	NICHOLLS	ph	1	0	0	0	0	0	0	0	0	0	0	0	0	0	1	0	0	0	.208
Mar 10	CHARLOTTE-2	ph/2b	1	0	0	0	0	0	0	0	0	0	0	0	0	0	0	0	0	0	.200
Mar 13	PACIFIC	*2b	2	0	0	0	0	0	0	0	0	0	0	0	0	0	1	2	1	0	.185
Mar 13	UCONN	ph	0	0	0	0	0	0	0	0	0	0	0	1	0	0	0	0	0	0	.185
Mar 20	at Baylor	pr	0	0	0	0	0	0	0	0	0	0	0	0	0	0	0	0	0	0	.185
Mar 24	LA TÉCH-1	ph	0	0	0	0	0	0	0	0	0	0	0	- 1	0	0	0	0	0	0	.185
Mar 24	LA TECH-2	*2b	2	0	Õ	Õ	Õ	0	0	0	Õ	Õ	Õ	0	Õ	Õ	Õ	0	2	1	.172
Mar 25	LA TECH	ph	ō	1	0	Õ	Õ	0	0	0	Ů.	0	1	Õ	0	Õ	0	0	ō	Ó	.172
Mar 28	TEXAS SOUTHERN-1	2b	2	0	1	Õ	Õ	0	ŏ	Õ	Õ	Õ	Ó	ŏ	Õ	Õ	0	1	1	Õ	.194
Mar 30	at Florida Atlantic-2	pr/2b	1	o o	Ó	ñ	ñ	0	ñ	Õ	ñ	ñ	ñ	ñ	Õ	ñ	ñ	Ó	Ó	Õ	.188
Apr 04	SAM HOUSTON STAT	pr	Ó	ő	ŏ	ŏ	ŏ	0	ň	ŏ	Õ	ñ	ő	ŏ	0	ŏ	ň	0	ň	0	.188
Apr 07	at Mississippi Valley	2b	3	2	2	1	ň	0	ŏ	Ö	1	ñ	ñ	ŏ	ň	ň	ñ	ñ	1	ŏ	.229
Apr 08	at Mississippi Valley	*2b	4	5	5	1	0	0	ň	0	1	0	0	ŏ	0	0	1	1	4	0	.256
Apr 00	at Mississippi Valley-1		4	- 1	4	0	0	0	0	0	0	0	0	0	1	Ů.	0	0	^	0	.275
Apr 08	at Mississippi Valley-2	ph/dh	1	,	- 1	0	0	0	V	0	0	0	0	V	0	V	4	0	0	0	
Apr 14	at UTEP-2	ph		U	U	0	Ü	U	U	U	0	U	0	Ü	U	0	1	U	U	U	.268
Apr 15	at UTEP	pr	U	U	0	U	0	U	U	0	0	0	U	Ü	0	U	0	U	Ų	0	.268
Apr 18	ABILENE CHRISTIAN	*2b	1	1	0	0	0	0	0	1	0	0	Ú	0	0	0	0	2	1	0	.262
Totals		11gs	42	12	11	5	0	0	1	3	4	0	-1	2	1	0	6	12	14	3	.262

On base pct. .319 • Slugging pct. .333

Year	avg	gp-ga	ab	Г	h	2b	3b	hr	rbi	tb	alg%	bb	hbp	80	gdp	ob%	af	sh	ab-att	po	a	8	fid%
2018	.262	27-11	42	12	11	0	0	1	5	14	.333	3	1	6	0	.319	1	2	4.4	12	14	3	.897
TOTAL	.262	27-11	42	12	11	0	0	1	5	14	.333	3	1	6	0	.319	1	2	4-4	12	14	3	.897

## SITUATION RECORDS

Score by innings	1	2	3	4	5	6	7	8	9	Total
North Texas	32	34	24	32	35	34	9	5	0	205
Opponents	26	19	30	25	35	30	26	4	1	196

Record when			
Overall	22-21	After 4 leading	14-3
Conference	8-7	trailing	2-12
Non-Conference	14-14	tied	6-6
Home games	12-11	After 5 leading	17-3
Away games	7-8	trailing	1-15
Neutral site	3-2	tied	2-2
Day games	19-16	After 6 leading	18-2
Night games	3-5	trailing	0-16
vs Left starter	1-1	tied	1-1
vs Right starter	21-20		
1-Run games	7-6	Hit 0 home runs	4-9
2-Run games	4-3	1 home run	8-8
5+Run games	5-6	2+ home runs	10-4
Extra innings	2-2		
Shutouts	6-3	Opponent 0 home runs	15-11
		1 home run	5-5
Scoring 0-2 runs	4-8	2+ HRs	2-5
3-5 runs	5-9		
6-9 runs	11-3	Made 0 errors	4-6
10+ runs	2-1	1 error	10-9
0	14.2	2+ errors	8-6
Opponent 0-2 runs	14-2	0	<i>c</i> 0
3-5 runs	5-7	Opp. made 0 errors	6-9
6-9 runs	3-5	1 error	7-6
10+ runs	0-7	2+ errors	9-6
Scored in 1st inning	10-4	Out-hit opponent	18-1
Opp. scored in 1st	5-5	Out-hit by opponent	4-17
Scores first	14-7	Hits are tied	0-3
Opp. scores first	8-14	The are alea	0 3
3 pp. 200.00 11100	~ - '		

### **Record when team scores:**

Runs	0	1	2	3	4	5	6	7	8	9	10+
W-L	0-3	2-4	2-1	2-4	2-4	1-1	2-1	4-1	0-1	5-0	2-1

### **Record when opponent scores:**

Runs			4	5	6	7	8	9	10+
W-L									

### Record when leading after:

ınn.	1	2	3	4	5	6
W-L	9-1	12-3	12-4	14-3	17-3	18-2

### Record when trailing after:

Inn.	1	2	3	4	5	6
W-L	4-5	5-7	3-10	2-12	1-15	0-16

### Record when tied after:

Inn.	1	2	3	4	5	6
W-L	9-15	5-11	7-7	6-6	2-2	1-1

Current losing streak: 4 Longest winning streak: 5 Longest losing streak: 5

Home attendance : 4730 ( 23 dates avg = 205 ) Away attendance : 3357 ( 17 dates avg = 197 ) Total attendance: 8087 ( 40 dates avg = 202 )

#GMG @MeanGreenSB ®® n

# **TEAM ANALYSIS**

1			vs left	,	right	٧	w/runners	w/	bases	empty	w/b	aseslo	aded		asle	adoff	fly	gnd	fly/
Player	h	ab	avg	h ab	avg	h a	ab av			avg	h	ab	avg	rch (	ops	pct	out	out	gnd
6 BLAGG, Grace	0	0	.000	2 9	.222	2	6 .33	0	3	.000	1	1	1.000	0	2	.000	2	4	0.5
4 CLARK, Katie	3	6	.500	45 124	.363		45 .37		85	.365	1	5	.200	27	60	.450	32	39	0.8
5 GASTELO, Sally	ŏ	2	.000	20 73	.274		42 .23		33	303	Ó	3	.000	5	13	.385	18	24	0.8
4 GERECKE, Hannah	1	2	.500	13 57	.228		32 .15		27	.333	0	3	.000	2	8	.250	21	16	1.3
GRAHMANN, Camille	0	2	.000	13 50	.260		21 .14:		31	.323	0	1	.000	16	23	.696	9	20	0.4
6 GREGORY, Lacy	2	6	.333	37 120	.308		67 .37		59	.237	2	7	.286	13	26	.500	39	38	1.0
2 GREGORY, Lindsay	2	7	.286	31 105	. 295	17 5	51 .33:	16	61	.262	2	3	.667	7	22	.318	44	31	1.4
9 HOLGUIN, Miranda	0	1	.000	3 17	.176	3	8 .37	0	10	.000	0	1	.000	2	5	.400	4	2	2.0
1 MAKAWE, Rhylie	1	4	.250	27 93	.290		53 .35		44	.205	2	6	.333	11	29	.379	28	29	1.0
1OCHOTNICKI, Nicole	2	8	.250	36 120	.300		69 .30		59	.288	1	5	.200	8	18	444	31	43	0.7
3 PERELLA, Harley	2	4	.500	17 79	.215		45 .15		38	.316	1	5	.200	6	15	400	23	28	0.8
8 REA, Sam	2	5	.400	18 78	.231		45 .26		38	.211	1	2	.500	5	16	.313	20	23	0.9
REBAR, Hanna	0	3	.000	34 105	.324		51 .37		57	.263	2	6	.333	15	28	.536	34	19	1.8
7 VALDEZ, Briana	0	0	.000	2 17	.118	1	7 .14:		10	.100	0	2	.000	3	6	.500	5	5	1.0
5 WILLIAMS, Kourtney	0	3	.000	11 39	. 282	1 2	27 .25	4	15	.267	0	5	.000	5	12	.417	13	14	0.9
otals	15	53	.283	309 1086	.285	168 5	69 .29	156	570	274	13	55	.236	125	283	.442	323	335	1.0
pponents	0	0	.000	331 1183	.280	171 5	96 .28	160	587	.273	13	31	.419	98	288	.340	311	334	0.9
Ĩ				w/ru	ınners	w/run	neron3rd	ı				suc	ccess	2-	rnrs				
4	r	oinch	nitting	inscori	napos		dLT2 ou		with	2 outs		advrur	nners	out	adv	rnrs	rch	rch	
Player	h	ab	avg	h ab	avg	rbi op		3 23	100	avg	adv		pct		v/out	lob	err	fc	kl
6 BLAGG, Grace	Ö	3	.000	2 6	.333	1	1 1.00	1	4	.250	6	9	.667	1	4	4	1	0	1
4 CLARK, Katie	1	1	1.000	12 28	.429	5	8 .62		32	.406	31	54	.574	5	10	22	6	7	3
	- 1																		3
GASTELO, Sally	- !	10	.100	6 26	.231	2	7 .28		30	.267	17	44	.386	5	2	13	3	4	
4 GERECKE, Hannah	1	5	.200	2 21	.095	- 1	5 .200		24	.167	15	38	.395	1	2	24	2	3	5
GRAHMANN, Camille	1	3	.333	2 15	.133	0	1 .00		19	.105	9	27	.333	0	6	20	4	1	5
6 GREGORY, Lacy	0	0	.000	19 50	.380	5	9 .55	13	55	.236	39	76	.513	14	11	37	5	3	3
2 GREGORY, Lindsay	0	0	.000	12 35	.343	5 1	11 .45	10	27	.370	34	66	.515	7	17	14	2	3	6
9 HOLGUIN, Miranda	0	0	.000	2 6	.333	1	4 .25	2	5	.400	4	8	.500	1	0	2	4	0	3
1 MAKAWE, Rhylie	1	1	1.000	13 33	.394	5	9 .55	9	33	.273	33	63	.524	6	6	29	3	5	4
10CHOTNICKI, Nicole	0	0	.000	14 42	.333		13 .46		39	.308	47	85	.553	8	20	14	4	7	3
3 PERELLA, Harley	ŏ	ŏ	.000	6 33	.182	ŏ	3 .00		30	.233	19	50	.380	4	10	27	1	5	2
		6			.320				28			48	.438			21	2	5	7
8 REA, Sam	1		.167			2				.214	21			4	3		2	2	
8 REBAR, Hanna	0	0	.000	15 36	.417		11 .54:		39	.282	26	56	.464	4	4	23	3		6
7 VALDEZ, Briana	0	2	.000	0 4	.000	0	3 .00		1	.000	3	9	.333	0	0	2	1	1	1
5 WILLIAMS, Kourtney	2	6	.333	6 21	. 286	3	6 .50	3	13	.231	17	31	.548	2	6	19	1	4	1
otals	8	37	.216	119 381	.312		94 .44		379	266	321	664	.483	62	101	278	42	49	51
pponents	7	32	.219	119 412	.289	39	81 48	110	403	.273	323	674	.479	81	99	290	46	35	55
			vs left		vsright	1	w/runner	w/	bases	empty		vslea	adoff		with 2	outs	fly	gnd f	ly/
	1				-	h a	ab av		ab	avg	rch (	ps	pct	h		avg	out	out gr	nd gd
Player	h	ab		h ab	avg	11 0				2007	10	23	.435	15	39	.385	29	28 1	.0
Player 12LINDSEY, Ally	h 10		435	h ab 25 85	.294	23	63 .36	12	45	.267	10		.430	10					
12LINDSEY, Ally	10	23	.435	25 85	.294	23 (	63 .36										99	207 (	1.5
12LINDSEY, Ally 20 PRIEST, Maria	10 43	23 147	.435	25 85 122 389	.294	23 ( 85 2)	63 .36 82 .30	80	254	.315	46	123	.374	46 1	77	.260	99	207 (	
12LINDSEY, Ally 20 PRIEST, Maria 8 REBAR, Hanna	10 43 0	23 147 0	.435 .293 .000	25 85 122 389 0 3	.294 .314 .000	23 ( 85 2) 0	63 .36 82 .30 3 .00	80	254 0	.315	46 0	123	.374	46 1	77 3	.260	0	2 (	0.0
12LINDSEY, Ally 20 PRIEST, Maria 8 REBAR, Hanna 7 TRAUTWEIN, Hope	10 43 0 55	23 147 0 170	.435 .293 .000 .324	25 85 122 389 0 3 76 366	.294 .314 .000 .208	23 ( 85 2) 0 63 2	63 .36 82 .30 3 .00 48 .25	80 0 0 4 68	254 0 288	.315 .000 .236	46 0 42	123 0 142	.374 .000 .296	46 1 0 49 1	77 3 84	.260 .000 .266	0 183	2 ( 97 1	0.0
12LINDSEY, Ally 20 PRIEST, Maria 8 REBAR, Hanna 7 TRAUTWEIN, Hope Totals	10 43 0 55	23 147 0 170 340	.435 .293 .000 .324	25 85 122 389 0 3 76 366 223 843	.294 .314 .000 .208	23 ( 85 2) 0 63 2/	63 .36: 82 .30 3 .00: 48 .25:	80 0 0 4 68 7 160	254 0 288 587	.315 .000 .236 .273	46 0 42 98	123 0 142 288	.374 .000 .296	46 1 0 49 1	77 3 84 403	.260 .000 .266	0 183 311	97 1 334	0.0
12LINDSEY, Ally 20 PRIEST, Maria 8 REBAR, Hanna 7 TRAUTWEIN, Hope	10 43 0 55	23 147 0 170 340	.435 .293 .000 .324	25 85 122 389 0 3 76 366 223 843	.294 .314 .000 .208	23 ( 85 2) 0 63 2	63 .36: 82 .30 3 .00: 48 .25:	80 0 0 4 68 7 160	254 0 288	.315 .000 .236	46 0 42 98	123 0 142	.374 .000 .296	46 1 0 49 1	77 3 84 403	.260 .000 .266	0 183	97 1 334	0.9
12LINDSEY, Ally 20 PRIEST, Maria 8 REBAR, Hanna 7 TRAUTWEIN, Hope Totals Opponents Player aj	10 43 0 55 108 44	23 147 0 170 340 183 ip/a	.435 .293 .000 .324 .318 .240	25 85 122 389 0 3 76 366 223 843 280 956	.294 .314 .000 .208 .265 .293	23 ( 85 2) 0 63 24 171 5 168 5	63 .36 82 .30 3 .00 48 .25 96 .28 669 .29	80 0 0 4 68 7 160 5 156	254 0 288 587 570 *3b/g	.315 .000 .236 .273 .274 *hr/g	46 0 42 98 125	123 0 142 288 283 *go/g	.374 .000 .296 .340 .442	46 1 0 49 1 110 4 101 s	77 3 84 403 379 att	.260 .000 .266 .273 .266 pct	0 183 311	97 1 334	0.0
12LINDSEY, Ally 20 PRIEST, Maria 8 REBAR, Hanna 7 TRAUTWEIN, Hope Totals Copponents Player 12LINDSEY, Ally 13	10 43 0 55 108 44 p gs	23 147 0 170 340 183 ip/a	.435 .293 .000 .324 .s18 .240 hpp *h	25 85 122 389 0 3 76 366 223 843 280 956 /g *r/g 9	.294 .314 .000 .208 .265 .293 *er/g *b 6.62 5	23 ( 85 2) 0 63 24 171 5 168 5 b/g *so 5.18 3.	63 .36 82 .30 3 .00 48 .25 96 .28 69 .29 h/g k/bb	80 0 0 4 68 7 160 5 156 *2b/g 2.30	254 0 288 587 570 *3b/g 0.29	.315 .000 .236 .273 .274 *hr/g 0.86	46 0 42 98 125 *fo/g 8.34	123 0 142 288 283 *go/g 8.05	.374 .000 .296 .340 .442 .442	46 1 0 49 1 110 4 101 3	77 3 84 403 379 att	.260 .000 .266 .273 .266 pct	0 183 311	97 1 334	0.0
12LINDSEY, Ally 20 PRIEST, Maria 8 REBAR, Hanna 7 TRAUTWEIN, Hope Totals Copponents  Player 12LINDSEY, Ally 20 PRIEST, Maria 21	10 43 0 55 108 44 p gs 3 3 7 18	23 147 0 170 340 183 ip/a	.435 .293 .000 .324 .318 .240 .240 .87 10.160 9.26	25 85 122 389 0 3 76 366 223 843 280 956 /g *r/g 97 07 8.34 29 5.86	.294 .314 .000 .208 .265 .293 *er/g *b 6.62 5 4.34 2	23 ( 85 2) 0 63 2/ 171 5 168 5 b/g *so 5.18 3.2.25 3.	63 .36 82 .30 3 .00 48 .25 86 .28 869 .29 8/g k/bb 45 0.7 15 1.4	80 0 0 4 68 7 160 156 *2b/g 2.30 1.86	254 0 288 587 570 *3b/g 0.29 0.17	.315 .000 .236 .273 .274 *hr/g 0.86 0.84	46 0 42 98 125 *fo/g 8.34 5.57	123 0 142 288 283 *go/g 11.65	.374 .000 .296 .340 .442 .442 .456/g .38.55 .533.95	46 1 0 49 1 110 101 sba 3 13	77 3 84 403 379 att	.260 .000 .266 .273 .266 .500 .813	0 183 311	97 1 334	0.9
12LINDSEY, Ally 20 PRIEST, Maria 8 REBAR, Hanna 7 TRAUTWEIN, Hope Totals Opponents  Player 12LINDSEY, Ally 20 PRIEST, Maria 8 REBAR, Hanna	10 43 0 55 108 44 p gs 3 3 7 18 2 0	23 147 0 170 340 183 ip/a 1 4	.435 .293 .000 .324 .518 .240 .240 .87 10.1.60 9.1.33 0.1.33	25 85 122 389 0 3 76 366 223 843 280 956 /g *r/g 5 07 8.34 29 5.86 00 0.00	294 .314 .000 .208 .265 .293 *er/g *b .6.62 .5 4.34 .2 0.00 .0	23 ( 85 2) 0 63 2/ 171 5 168 5 168 5 0.18 3.0.25 3.0.00 10.0	63 .36. 82 .30 3 .00. 48 .25. 896 .28 869 .29 8/g k/bb 45 0.7 15 1.4 50 99.0	80 0 0 4 68 7 160 5 156 *2b/g 2.30 1.86 0.00	254 0 288 587 570 *3b/g 0.29 0.17 0.00	315 .000 .236 .273 .274 *hr/g 0.86 0.84 0.00	46 0 42 98 125 *fo/g 8.34 5.57 0.00	123 0 142 288 283 *go/g 8.05 11.65 21.00	.374 .000 .296 .340 .442 .442 .442 .38.55 .33.95 .31.50	46 1 0 49 1 110 4 101 3 sba 3 13 0	77 3 84 403 379 att 6 16 0	.260 .000 .266 .273 .266 .500 .813 .000	0 183 311	97 1 334	0.0
12LINDSEY, Ally 20 PRIEST, Maria 8 REBAR, Hanna 7 TRAUTWEIN, Hope Totals Opponents  Player 12LINDSEY, Ally 20 PRIEST, Maria 21	10 43 0 55 108 44 p gs 3 3 7 18 2 0	23 147 0 170 340 183 ip/a 1 4	.435 .293 .000 .324 .318 .240 .240 .87 10.0 .60 9.0 .33 0.0 .26 6.0	25 85 122 389 0 3 76 366 223 843 280 956 07 8.34 29 5.86 00 0.00 52 3.14	.294 .314 .000 .208 .265 .293 *er/g *b 6.62 5 4.34 2 0.00 0 2.49 2	23 ( 85 2) 0 63 2/ 171 5 168 5 168 5 1.18 3.2.25 3.0.00 10.2.34 6.2.25	63 .36. 82 .30 3 .00. 48 .25. 896 .28 869 .29 8/g k/bb 45 0.7 15 1.4 50 99.0	80 0 0 4 68 7 160 5 156 *2b/g 2.30 1.86 0.00	254 0 288 587 570 *3b/g 0.29 0.17	315 .000 .236 .273 .274 *hr/g 0.86 0.84 0.00	46 0 42 98 125 *fo/g 8.34 5.57	123 0 142 288 283 *go/g 8.05 11.65 21.00	.374 .000 .296 .340 .442 .442 .456/g .38.55 .533.95	46 1 0 49 1 110 4 101 3 sba 3 13 0	77 3 84 403 379 att 6 16 0	.260 .000 .266 .273 .266 .500 .813	0 183 311	97 1 334	0.0
12LINDSEY, Ally 20 PRIEST, Maria 8 REBAR, Hanna 7 TRAUTWEIN, Hope Totals Opponents  Player 12LINDSEY, Ally 20 PRIEST, Maria 8 REBAR, Hanna 7 TRAUTWEIN, Hope 33	10 43 0 55 108 44 p gs 3 3 7 18 2 0	23 147 0 170 340 183 ip/a 1 4 0	.435 .293 .000 .324 .518 .240 .240 .87 10.1.60 9.1.33 0.1.33	25 85 122 389 0 3 76 366 223 843 280 956 07 8.34 29 5.86 00 0.00 52 3.14	.294 .314 .000 .208 .265 .293 *er/g *b 6.62 5 4.34 2 0.00 0 2.49 2	23 ( 85 2) 0 63 2/ 171 5 168 5 168 5 168 3. 2.25 3. 0.00 10. 2.34 6.	63 .36. 82 .30 3 .00. 48 .25. 896 .28 869 .29 8/g k/bb 45 0.7 15 1.4 50 99.0	80 0 0 1 68 7 160 156 *2b/g 2.30 1.86 0.00 1.49	254 0 288 587 570 *3b/g 0.29 0.17 0.00	315 .000 .236 .273 .274 *hr/g 0.86 0.84 0.00 0.40	46 0 42 98 125 *fo/g 8.34 5.57 0.00	123 0 142 288 283 *go/g 8.05 11.65 21.00 4.83	.374 .000 .296 .340 .442 .442 .442 .38.55 .33.95 .31.50	46 1 0 49 1 110 4 101 3 sba 3 13 0 12	77 3 84 403 379 att 6 16 0 15	.260 .000 .266 .273 .266 .500 .813 .000	0 183 311	97 1 334	0.0

# **MISCELLANEOUS STATS**

Longest Winning Streak......11 games February 9-23, 2014 Longest Losing Streak ......14 games (twice) Feb. 16-March 6, 2007 April 13-May 7, 2016 Largest Margin of Victory......18 runs vs. Prairie View A&M, 18-0 Largest Margin of Defeat ......14 runs vs. Middle Tennessee (4/18/2004) Longest Game Played (innings) ...... 13 vs. Trov (5/9/08) Home Runs In One Inning......3 last vs. Iowa State (3/14/18) in the fourth inning Most Hits In A Doubleheader ...... 31 vs. Northwestern State (4/2/08) Most Doubles In A Doubleheader ...... 10 vs. Northwestern State (4/2/08) Back-to-Back Triples In a Single Game Middle Tennessee (4/14/06)

Home Run in First Hit of Season

Susan Waters vs. Texas A&M (2/4/04)

Jessica Lynn vs. UTA (3/17/09)

Caitlin Grimes vs. Sam Houston (2/11/12)

Sarah McGann vs. Memphis (2/9/13)

Taylor Schoblocher vs. Texas Southern (2/6/15)

Kelli Schkade at Arizona (2/12/16)

Hanna Rebar vs. UMass Lowell (2/12/17)

Hanna Rebar at Louisiana Monroe (2/8/18)

#### Most Home Runs In A Single Game

4; vs. James Madison; Feb. 7, 2014

4; vs. Austin Peay; March 3, 2012

4; at Western Kentucky; April 19, 2009 4; at Middle Tennessee; Apr 16, 2005

4; vs Louisiana-Monroe; Feb 24, 2006

4; at Florida Atlantic; Mar 25, 2007

4; Northern Colorado; Mar 27, 2004

#### Lead-off Game with Home Run

Katya Muller, five times

Mariza Martinez vs. Texas State (2/10/08)

Mariza Martinez vs. FIU (3/29/09)

Brooke Foster vs. Baylor (2/24/13)

Brooke Foster at Texas Tech (3/28/14)

Brooke Foster at UTEP (3/30/14)

Kelli Schkade vs. Southern Miss (3/14/15)

Kat Strunk vs. UTEP (5/3/15)

Kelli Schkade, seven times

Katie Clark at UTSA (3/17/18)

#### **Inside The Park Home Run**

Stephanie Cranmer vs. New Mexico State (4/30/05) at Denia Park Stephanie Cranmer vs. Western Kentucky (5/8/05) at Denia Park Karly Williams vs. Troy (3/16/13) at Lovelace Stadium

#### Pinch-Hit Home Run

Christen Jonse vs. Louisiana-Monroe (3/11/07)

Christen Jonse vs. Central Arkansas (3/21/07)

Jessica Lynn vs. UTA (3/17/09)

Caitlin Grimes vs. FIU (3/28/09)

Taylor Schoblocher vs. Troy (3/16/13)

Jackie Miller vs. Middle Tennessee (4/20/13)

#### No Hitter

Kristina Fowler vs. Louisiana Monroe (3/1/06)

Ashley Lail vs. South Alabama (3/13/09)

Ashley Lail vs. Troy (4/11/09)

Ashley Kirk/Lauren Poole vs. Troy (4/11)

Ashley Kirk vs. ULM (4/27/13)

Ashley Kirk vs. ULM (4/29/13)

Hope Trautwein at Mississippi Valley (4/7/18)

#### Grand Slams

Katya Muller vs. Sam Houston State (2/12/06)

Rebecca Waters vs. UTSA (3/19/08)

Lisa Johnson vs. Baylor (3/31/09)

Rebecca Waters vs. Colorado State (2/20/10)

Rebecca Waters vs. Troy (4/17/10)

Mallory Cantler vs. Baylor (3/16/11)

Lisa Johnson vs. Austin Peay (3/3/12)

Dani Hoff vs. Middle Tennessee (3/18/12)

Jordan Terry vs. WKU (3/23/13)

Brooke Foster vs. Middle Tennessee (4/21/13)

Taylor Schoblocher vs. UTA (4/30/13)

Brooke Foster vs. Tulsa (5/4/14)

Kat Strunk at Marshall (4/4/15)

Brooke Foster vs. UTEP (5/3/15)

Hanna Rebar vs. Nicholls (3/4/18)

#### Two Home Runs In A Single Game

Christen Jonse vs. Central Arkansas (3/21/07)

Katya Muller, three times

Kelei Walker, twice

Susan Waters, eight times

Jonna Williams vs. St. Mary's College (3/31/06)

Jennifer Smith vs. ULL (4/26/09)

Mallory Cantler, twice

Maddelyn Fraley vs. UTSA (2/25/11)

Mariza Martinez vs. FAU (4/9/11)

Caitlin Grimes, twice

Ashley McCarroll, twice

Brooke Foster vs. FIU (3/25/12)

Taylor Schoblocher vs. Troy (3/17/13)

Jordan Terry vs. WKU (3/23/13)

Kat Strunk vs. UTSA (3/15/14)

Kelli Schkade vs. Nebraska-Omaha (2/12/16)

Lindsay Gregory at Texas Tech (3/5/17)

Lacy Gregory at Louisiana Monroe (2/8/18)

Sally Gastelo vs. UT Arlington (3/4/18)

Katie Clark at UTSA (3/17/18)

Sam Rea at UTSA (3/1718)

#### Four-Hit Single-Game Performances

Stephanie Cranmer, twice

Monica Garcia vs. Texas A&M-CC (2/16/07)

Katya Muller, four times

Mariza Martinez vs. UC Riverside (2/28/10)

Lisa Johnson, twice

Brooke Foster, twice

Taylor Schoblocher, three times

Kelli Schkade, twice

Karley Williams vs. UTSA (3/12/16)

Harley Perella vs. Georgia Tech (4/10/16)

Lindsay Gregory vs. Southern Miss (4/9/17)

Lacy Gregory at Louisiana Monroe (2/8/18)

Katie Clark vs. LA Tech (3/24/18)

#GMG 34 @MeanGreenSB ® 🗷 II

# **2018 HITTING SUPERLATIVES**

@MeanGreenSB		35			#GMG
<ol> <li>2GREGORY, Lindsay</li> <li>20 PRIEST, Maria</li> <li>3 PERELLA, Harley</li> <li>6 GREGORY, Lacy</li> <li>2 tied at</li> </ol>	62 55 47 42 25	<ol> <li>2GREGORY, Lindsay 3PERELLA, Harley</li> <li>21MAKAWE, Rhylie</li> <li>110CHOTNICKI, Nicole</li> <li>2 tied at</li> </ol>	12 12 8 7 4	1. 21 MAKAWE, Rhylie 2. 3 PERELLA, Harley 3. 2 GREGORY, Lindsay 6 GREGORY, Lacy 5. 4 tied at	5 4 2 2 1
Fieldingpct  1. 16BLAGG, Grace  2. 4CLARK, Katie  3. 14GERECKE, Hannah  4. 11OCHOTNICKI, Nicole  5. 18 REA, Sam  Assists	1.000 .977 .976 .972 .967	Chances 1. 110CHOTNICKI,Nicole 2. 21MAKAWE,Rhylie 3. 2GREGORY,Lindsay 4. 6GREGORY,Lacy 5. 18 REA, Sam  Errors	252 218 152 105 91	Putouts 1. 110CHOTNICKI,Nicole 2. 21MAKAWE,Rhylie 3. 18 REA, Sam 4. 2GREGORY,Lindsay 5. 6GREGORY,Lacy Fieldingdoubleplays	220 194 84 78 59
Inningspitched  1. 7TRAUTWEIN, Hope  2. 20PRIEST, Maria  3. 12LINDSEY, Ally	140.2 124.1 24.1	Battersstruckout 1. 7TRAUTWEIN, Hope 2. 20PRIEST, Maria 3. 12LINDSEY, Ally 4. 8REBAR, Hanna	131 56 12 1	Appearances 1. 7TRAUTWEIN, Hope 2. 20PRIEST, Maria 3. 12LINDSEY, Ally 4. 8REBAR, Hanna	33 27 13 2
Wins 1. 7TRAUTWEIN, Hope 2. 20PRIEST, Maria	12 10	Losses 1. 20PRIEST, Maria 2. 7TRAUTWEIN, Hope 3. 12LINDSEY, Ally	12 8 1	Saves 1. 20 PRIEST, Maria 7 TRAUTWEIN, Hope	2 2
Earnedrunavg 1. 7TRAUTWEIN,Hope 2. 20PRIEST,Maria 3. 12LINDSEY, Ally	2.49 4.34 6.62	Opposingbatavg 1. 7TRAUTWEIN, Hope 2. 20 PRIEST, Maria 3. 12 LINDSEY, Ally	.244 .308 .324	Won-losspct 1. 7TRAUTWEIN, Hope 2. 20PRIEST, Maria 3. 12LINDSEY, Ally	.600 .455 .000
Sacbunts  1. 2GREGORY, Lindsay  2. 110CHOTNICKI, Nicole  3. 6GREGORY, Lacy	13 10 5 5	Sacflies  1. 4CLARK, Katie 2. 110CHOTNICKI, Nicole 3. 4 tied at	3 2 1	Stolerbases  1. 4CLARK, Katie 2. 0GRAHMANN, Camille 3. 3PERELLA, Harley 4. 11OCHOTNICKI, Nicole 5. 3 tied at	16 7 6 5
Totabases 1. 6GREGORY,Lacy 2. 4CLARK,Katie 3. 8REBAR,Hanna 4. 11OCHOTNICKI,Nicole 5. 18 REA, Sam	72 71 68 57 48	Walks  1. 8REBAR, Hanna 2. 2GREGORY, Lindsay 3. 6GREGORY, Lacy 4. 110CHOTNICKI, Nicole 21MAKAWE, Rhylie	19 14 13 11	Hitby pitch 1. 21 MAKAWE, Rhylie 2. 11 OCHOTNICKI, Nicole 3 PERELLA, Harley 2 GREGORY, Lindsay 6 GREGORY, Lacy	7 2 2 2 2
Doubles 1. 2GREGORY,Lindsay 2. 6GREGORY,Lacy 3. 5GASTELO,Sally 4. 21MAKAWE,Rhylie 5. 2 tied at	9 8 6 5	Triples  1. 0GRAHMANN, Camille 6GREGORY, Lacy 2GREGORY, Lindsay 4. 4 tied at	2 2 2 1	Homeruns 1. 8REBAR, Hanna 2. 18 REA, Sam 3. 6GREGORY, Lacy 4. 4CLARK, Katie 5. 11OCHOTNICKI, Nicole	10 9 7 6 5
Runsscored 1. 4CLARK, Katie 2. 6GREGORY, Lacy 3. 8REBAR, Hanna 4. 21MAKAWE, Rhylie 5. 2 tied at	29 23 22 21 16	Hits 1. 4CLARK, Katie 2. 6GREGORY, Lacy 3. 11OCHOTNICKI, Nicole 4. 8REBAR, Hanna 5. 2GREGORY, Lindsay	48 39 38 34 33	Runs batted in 1. 6GREGORY, Lacy 2. 8REBAR, Hanna 3. 110CHOTNICKI, Nicole 4. 18 REA, Sam 5. 2 tied at	33 28 21 20 19
Battingavg 1. 4CLARK,Katie 2. 8REBAR,Hanna 3. 6GREGORY,Lacy 4. 11OCHOTNICKI,Nicole 5. 2GREGORY,Lindsay	.369 .315 .310 .297 .295	Sluggingpct  1. 8REBAR, Hanna 2. 18REA, Sam 3. 6GREGORY, Lacy 4. 4CLARK, Katie 5. 5GASTELO, Sally	.630 .578 .571 .546	Onbase pct 1. 8REBAR, Hanna 2. 4CLARK, Katie 3. 21MAKAWE, Rhylie 4. 6GREGORY, Lacy 5. 2GREGORY, Lindsay	.414 .401 .400 .380