

Communications Assistant (Softball contact): Josh Yonis Phone: (817) 899-6499 • Email: josh.yonis@unt.edu

Website: MeanGreenSports.com • Facebook: Facebook.com/MeanGreenSB • Twitter: @MeanGreenSB • Instagram: @MeanGreenSB • #GMG • #MGSB

GAME 46

2018 <u>Schedule</u>

Overall: 22-23 • C-USA: 8-9

DATE	OPPONENT	TIME/RESULT
2/8	UL Monroe !	L, 12-10
2/8	Central Arkansas !	L, 5-4
2/9	TennMartin !	W, 5-2
2/16	Bowling Green #	L, 3-2 (9)
2/16	Rhode Island #	W, 7-5
2/17	Mount St. Mary's #	W, 6-2
2/18	Elon #	L, 6-1
2/24	Prairie View A&M %	W, 7-0
2/24	Grambling %	W, 3-1
2/25	Grambling %	W, 14-3 (5)
2/25	Prairie View A&M %	W, 3-2
3/2	Tulsa ^	L, 4-3 (8)
3/3	UT Arlington ^	L, 10-0 (6)
3/3	Nicholls ^	L, 6-1
3/4	Nicholls ^	L, 10-7
3/4 3/10	UT Arlington ^ Charlotte *	W, 9-8 (8)
3/10	Charlotte *	W, 1-0/L, 7-4 L, 4-0
3/13	Pacific	L, 4-0 L, 10-4
3/13	UConn	L, 10-4 L, 2-1
3/13	Iowa State	L, 7-3/W, 9-6
3/17	UT San Antonio *	W, 4-2/L, 9-6
3/18	UT San Antonio *	W, 2-1
3/20	#12 Baylor	L, 2-0
3/24	LA Tech *	W, 6-2/W, 4-3
3/25	LA Tech *	W, 9-7
3/28	Texas Southern	W, 7-0
3/30	FAU * W	/, 1-0/L, 12-4 (6)
3/31	FAU *	W, 2-1
4/4	Sam Houston State	L, 4-3
4/7	Mississippi Valley Stat	
4/8	Mississippi Valley Stat	
4/11	Houston Baptist	W, 9-5
4/14	UTEP *	L, 11-8/L, 11-5
4/15	UTEP *	L, 4-3
4/18	Abilene Christian	L, 3-1
4/22	Florida International	-,, -,
4/25	Oklahoma	6:00 p.m.
4/28	Southern Mississippi	
4/29	Southern Mississippi	
5/5	UAB * UAB *	1/3:00 p.m.
5/6		Noon
5/10	Conference USA Tour	nament Begins

Bold denotes home game

- * Conference USA game
- ! Mardi Gras Classic # - Elon Softball Classic
- % Schutt Invitational
- ^ North Texas Invitational

ALL GAME TIMES ARE CENTRAL



North Texas vs. No. 2 Oklahoma

 vs. No. 2 Oklahoma

 Date
 April 25 | 6 p.m.

 Series..... Oklahoma leads 27-0


 Venue
 Lovelace Stadium

 Location......... Denton, Texas

 Broadcast
 C-USA TV

 Live Stats
 StatBroadcast

 Live Tweets
 @MeanGreenSB



PREVIEW

North Texas concludes a four-game homestand against No. 2 Oklahoma at 6 p.m. Wednesday in the final non-conference tilt on the Mean Green's schedule.

UNT is coming off a pair of losses to FIU on Sunday afternoon, extending the Mean Green's losing streak against the Panthers to eight games. Pitchers Maria Priest and Hope Trautwein allowed a combined 12 runs over the first three innings as FIU struck early and often. North Texas' offense didn't have much of an answer, scoring just three runs on 12 hits on the day.

The Mean Green have never beaten the Sooners in 27 attempts and lost last year's meeting 8-0 in six innings.

NORTH TEXAS STORYLINES

CHICKS DIG THE LONG BALL

Through 45 games, North Texas has hit 49 home runs and ranks 16th in Division I with 1.09 home runs per game.

The squad is currently on pace for 56 home runs, which would break the previous program record of 52.

The Mean Green have been held without a home run in three straight games, the longest stretch since March 10-13.

Nicole Ochotnicki's second-inning home run in the series finale against UTEP gave North Texas 49 on the year, which is tied for second-most in a season in program history.

OFFENSIVE DROUGHT

After the team's offense surged during a fourgame win streak from April 7-11, the Mean Green's production has fallen off in their sixgame losing streak.

	April 7-11	Since
Batting Average	.393	.228
Runs/Game	9.0	3.3
Hits/Game	12.0	6.0
HR/Game	1.25	0.50
Slugging %	.689	.304

CONFERENCE LEADERS

The Mean Green top Conference USA in multiple offensive statistical categories including home runs (49), total bases (548) and slugging percentage (.460).

@MeanGreenSB



BY THE NUMBERS

1.09

With 49 home runs through 45 games, North Texas ranks 16th in Division I in home runs per game.

49

Nicole Ochotnicki's second-inning home run in the series finale against UTEP gave North Texas 49 on the year, which is tied for second-most in a season in program history.

2

North Texas is two wins away from the 400th victory in program history. The Mean Green are 398-570-1alltime in 19 seasons.

.460

The Mean Green lead Conference USA and rank 43rd in the nation in slugging percentage at .460.

17

Sophomore Katie Clark has reached base safely in 17 straight games with 12 runs and a .444 on-base percentage in that span.

6

The Mean Green pitching staff has thrown six shutouts, which is tied for second in single-season program history.

SINGLE-SEASON RECORDS

With at least seven games remaining on the Mean Green's schedule, the team is on the cusp of becoming one of the greatest teams statistically in program history.

Batting Average		
Datting Average	Vere	DA
1	Year	BA
1.	2018	.282
2.	2014	.279
	2016	.279
Home Runs		
	Year	HR
1.	2010	52
2.	2018	49
	2015	49
	2009	49
RBI		
101	Year	RBI
1.	2014	242
2.	2012	221
3.	2008	213
0.	2018	192
Stolen Base %		
Stolell Dase 70	Year	SBP
1.	2013	.892
1. 2.	2013 2018	.892 .851
3.	2018	.811
5.	2017	.011
Total Bases		
	Year	TB
1.	2008	660
2.	2006	606
3.	2012	605
	2018	548
On-Base %		
	Year	OBP
1.	2014	.370
2.	2018	.353
	2016	.353
Slugging %		
88 8	Year	SLG
1.	2018	.460
2.	2010	.448
3.	2010	.439
Shutouts		
Silutouts	Year	SHO
1.	2017	7
2.	2017 2018	6
	2010	6
	2014	6
	2010	6
	2007	U U

FRESHMAN PHENOM

Freshman ace Hope Trautwein ranks in the top-five among freshman in program history in multiple pitching statistical categories:

	Trautwein	Rank
SHO	3	1st
Saves	2	t-1st
ERA	2.75	2nd
Wins	12	2nd
K	137	2nd
CG	12	3rd
App.	34	t-4th
IP	147.2	5th

PRESEASON HONOR

Sophomore Lacy Gregory was named one of 16 players on Conference USA's Preseason All-Conference Team.

Gregory earned C-USA All-Freshman honors in 2017, batting .317 with 53 hits, seven home runs and team highs in doubles (11) and RBI (34).

It marks the second year in a row that a North Texas softball player has garnered preseason all-conference honors after former Mean Green star Kelli Schkade was named Preseason All-C-USA in 2017.

NEW KIDS ON THE BLOCK

North Texas' 2018 roster features nine new faces, including six signees, two junior college transfers and one Division I transfer.

FRESHMEN

Miranda Holguin, Utility Ally Lindsey, Pitcher Maria Priest, Infield/Pitcher Hope Trautwein, Pitcher Briana Valdez, Infield Kourtney Williams, Utility

TRANSFERS

Katie Clark, Outfield (Stephen F. Austin) Sally Gastelo, Outfield (Arizona Western) Sam Rea, First Base (Phoenix College)

LOOKING FORWARD

- North Texas hits the road for a three-game series against Southern Mississippi on April 28 & 29 in Hattiesburg, Miss.
- The Mean Green wrap up the season with a three-game series against UAB on May 5 & 6 at home.
- The 2018 Conference USA Tournament begins Wednesday, May 9 in Charlotte.

NORTH TEXAS MEDIA SERVICES

Who to contact: Josh Yonis: 940-369-8329 (Office) 817-899-6499 (Cell) E-mail: josh.yonis@unt.edu

Eric Capper: 940-565-2476 (Office) 940-367-0727 (Cell) E-mail: eric.capper@unt.edu

Practice Coverage Media must contact Josh Yonis 24 hours prior to view, film or photograph practices.

Credentials For Media Those wishing to cover North Texas must contact Josh Yonis for credentials for home and away games.

Post-Practice Interviews

There are no interviews following practice. Special exemptions may be granted to those who **make a request more than 24 hours in advance.**

All out of town media with request for coach Kee, assistant coaches or players must contact Josh Yonis.

Post-Game Interviews

The North Texas locker room is closed to all members of the media. Head coach Tracey Kee and requested players will be available for interviews following a brief cooling off period. Postgame interviews at Lovelace Stadium will be held at the field.

TOURNAMENT TEAMS

Head coach Tracey Kee is a firm believer in building a program through a tough schedule and the 2018 slate epitomizes that belief.

The Mean Green will face the two-time defending national champion Oklahoma Sooners on April 25, and has games scheduled versus three other NCAA tournament teams from a year ago: Baylor, Louisiana Tech and Tulsa.

GOOD COMPANY

Coach Kee rounded out her 2018 coaching staff with the hiring of former Stephen F. Austin head coach Gay McNutt as a volunteer assistant coach.

McNutt served as a Division I head coach for 22 seasons between Northwestern State, Southern Mississippi and SFA, compiling a 565-649 record (.465).

Between Kee and McNutt, the Mean Green coaching staff has combined for 1,366 wins at the Division I level.

REUNITED

Sophomores Hanna Rebar and Katie Clark are reuniting in Denton after both transferred in from Stephen F. Austin. Rebar came in as a mid-year transfer in 2017, and Clark joins the Mean Green as a mid-year transfer for 2018.

The two were roommates in Nacogdoches and are once again living together in Denton. The duo was recruited by volunteer assistant coach Gay McNutt, who coached the Lady Jacks from 2008-16.

APRIL 25 - VS. OKLAHOMA

NORTH TEXAS QUICK FACTS

LOCATION	DENTON, TEXAS
FOUNDED	1890
PRESIDENT	DR. NEAL SMATRESK
ENROLLMENT	
FOUNDED	1890
ATHLETIC DIRECTOR	Wren Baker
NICKNAME	MEAN GREEN
COLORS	GREEN AND WHITE
Home Arena	Lovelace Stadium
Сарасіту	
FIRST YEAR OF SOFTBAL	l In New Era 2004
CONFERENCE	CONFERENCE USA
HEAD COACH	TRACEY KEE
OVERALL RECORD 8	301-502-1 (20 seasons)
RECORD AT NORTH TEXAS	119-141 (4 seasons)

MEAN GREEN TEAM RECORD

OVERALL	398-606-1
New Era	361-470-1
BEST SINGLE SEASON RECORD	31-22

CURRENT TEAM STREAKS

WINS	0
Home Wins	0
Away Wins	0
NEUTRAL WINS	2
C-USA WINS	0
C-USA LOSSES	3
Home Losses	3
Away Losses	3
NEUTRAL LOSSES	0
NON-CONFERENCE WINS	0
NON-CONFERENCE LOSSES	1

THE MEAN GREEN

ALL NORTH TEXAS ATHLETIC TEAMS ARE REFERRED TO AS "**NORTH TEXAS**" AND THE "**MEAN GREEN**." **DO NOT** USE THE TERMS "UNT," "NORTH TEXAS STATE," OR "EAGLES", TO DESCRIBE A NORTH TEXAS ATHLETIC TEAM.



Tracey Kee is entering her fifth season at North Texas as one of the

winningest active coaches in NCAA Division I, boasting a career record of 781-479-1. Hired in August 2013, she became the fourth Mean Green softball head coach in the current era. In her four years, Kee has led the program to record heights and several program records and firsts.

The 2017 squad rebounded after a disappointing 2016 campaign, securing 25 wins with the 10th-toughest non-conference schedule in the nation and the 36th-toughest overall schedule. The Mean Green tallied 11 conference wins, good for the No. 7 seed in the Conference USA Championship tournament, its third under Kee. Three players garnered all-conference honors as Kelli Schkade was named to the first team, while Lindsay and Lacy Gregory were named to the All-Freshman squad. Schkade went on to become the program's first All-American.

The 2016 team set a program record for steals in a season (81) and matched the highest batting average mark (.279). The 81 steals was good for an average of 1.47 a game, the 47th best mark in Division 1.

In three of Kee's four seasons at North Texas, the team's defense has been ranked in the top-50 nationally, peaking at No. 5 in the 2015 season (.978).

In 2014, Kee took the Mean Green to the most wins in the program's 12-year history with 31 victories. In 2015, North Texas upset No. 7 Baylor on the road in Waco, the highest ranked team that the Mean Green have defeated in program history and just their second-ever top-25 win. And then, in 2016, North Texas received votes in one of the national polls for the first time in school history after knocking off No. 21 Baylor two times in Waco. The Mean Green knocked-off a nationallyranked Baylor yet again in 2017, securing a 3-2 extra-inning victory in Waco.

Under Kee, North Texas has had first-team All-Conference USA selections in four straight years and six all-conference selections overall in three years, including Kat Strunk, a two-time honoree and the 2014 C-USA Newcomer of the Year, the first specialty award in program history. Schkade also garnered first-team honors in 2016-17.

In 2015, Taylor Schoblocher earned Amateur Softball Association/USA Softball National Player of the Week honors, the program's first national award.

Head Coach Fifth Year
East Carolina '90

As a team, under Kee, the Mean Green have set several records, including the most conference

Tracey

Kee

several records, including the most conference wins (14, 2014), most runs scored (272, 2014), most RBI (242, 2014), highest batting average (.279, 2014, '16), highest fielding percentage (.978, 2015) and fewest errors committed (30, 2015).

In 2014, Ashley Kirk broke the single-season wins record with 22 victories and single-season strikeout record with 214. In 2015, Schoblocher set the single-season marks for on-base percentage (.477), slugging percentage (.833) and finished with the second-best single-season batting average (.389), second-most home runs (17) and total bases (120).

Off the field, North Texas softball graduates Lauren Poole and Madison Thompson were awarded the Jim Castaneda Postgraduate Scholarship in consecutive years, the first and second North Texas athletes to receive the honor in school's first two years of conference membership.

Kee has also coached six National Fastpitch Coaches Association All-America Scholar Athletes at North Texas (Sarah Barker, Mackenzie Grimes, Jami Schkade, Kelli Schkade, Shelbie Smith and Madison Thompson).

Prior to North Texas, Kee compiled a 684-362 record in 16 seasons as the East Carolina head coach, and guided the Pirates to four NCAA Tournament appearances including three in her last five years. Kee and her staff were also named a NFCA Mideast Region Coaching Staff of the Year honoree twice.

She also captured nine league championships, with back-to-back C-USA Tournament titles in 2010 and 2011. From 2009 to 2011, no Conference USA program won more games than East Carolina's 125.

Kee played her high school ball at Saint Gertrude in Richmond, Va., from 1983-86 before a stellar career for East Carolina from 1987-1990. In 2009, she was inducted into the St. Gertrude Athletic Hall of Fame. In 2014, she was inducted into the Central Virginia Amateur Softball Association Hall of Fame.

She graduated from ECU in May 1990 with a bachelor's degree in physical education and, in 1995, earned her master's degree from ECU in exercise and sport science with a concentration in physical education.

APRIL 25 - VS. OKLAHOMA

The Kee File

Hometown: Richmond, Virginia High School: Saint Gertrude (Va.) H.S. Alma Mater

East Carolina University, 1990 (B.S.) East Carolina University, 1995 (M.E.)

Coaching Career

Overall Record: 801-502-1 (20 years) At North Texas: 119-141 (Four years)

Coaching Experience

2013-present: University of North Texas, Head Coach 1997-2012: East Carolina University, Head Coach

1991-96: East Carolina University, Assistant Coach

Championships Won

- 1997 Big South Regular Season
- 1998 Big South Regular Season
- 1999 Big South Regular Season Big South Tournament
- 2000 East Coast Athletic Conference Tournament
- 2001 East Coast Athletic Conference Tournament
- 2010 Conference USA Regular Season Conference USA Tournament
- 2011 Conference USA Tournament

Coaching Awards

2010 & 2011- NCAA Mideast Coaching Staff of the Year

2005, 2009 & 2010 - Conference USA Coach of the Year

1997 - Big South Conference Coach of the Year

Collegiate Experience 1987-1990: East Carolina

* Four-year starter at catcher or third base, two-time captain, recipient of the Texas Gulf Outstanding Female Scholar-Athlete Award

Accolades

* Inducted into the Saint Gertrude High School Athletic Hall of Fame in Richmond, Virgina

* Inducted into into the Central Virginia ASA Hall of Fame

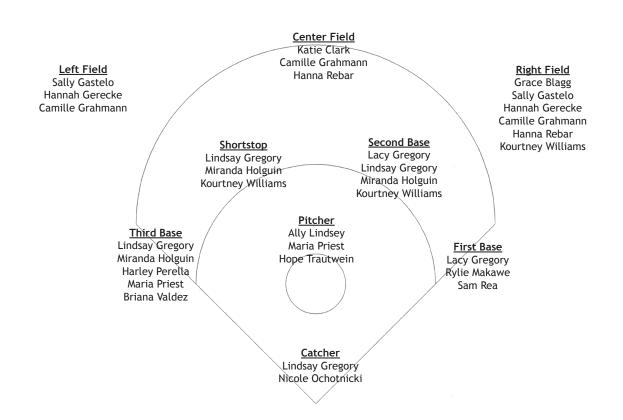
* Won three USSSA All-World titles in slow-pitch

2018 Roster

└→ ALPHABETICAL ROSTER

No.	Player	Ht.	Cl.	Pos.	B/T	Hometown (Last School)
16	Grace Blagg	5-3	Sr.	OF	L/R	Denton, TX (North Central Texas College)
4	Katie Clark	5-3	So.	OF	L/L	Katy, TX (Katy HS)
10	Lauren Craine	5-7	Jr.	Р	R/R	Aledo, TX (Aledo HS)
5	Sally Gastelo	5-5	Jr.	OF	R/R	Yuma, AZ (Arizona Western College)
14	Hannah Gerecke	5-7	Jr.	OF	R/R	La Grange, TX (La Grange HS)
00	Camille Grahmann	5-2	So.	OF	L/R	Hallettsville, TX (Hallettsville HS)
6	Lacy Gregory	5-5	So.	IF	R/R	Kingwood, TX (Kingwood HS)
2	Lindsay Gregory	5-5	So.	UT	R/R	Kingwood, TX (Kingwood HS)
9	Miranda Holguin	5-1	Fr.	UT	R/R	Cibolo, TX (Steele HS)
12	Ally Lindsey	5-9	Fr.	Р	R/R	Flower Mound, TX (Marcus HS)
21	Rhylie Makawe	5-5.5	Jr.	IF	R/R	Aledo, TX (Aledo HS)
11	Nicole Ochotnicki	5-8	So.	С	R/R	Cedar Park, TX (Vista Ridge HS)
3	Harley Perella	5-5	Jr	IF	R/R	Frisco, TX (Heritage HS)
20	Maria Priest	5-9	Fr.	IF/P	R/R	Stonewall, OK (Latta HS)
18	Sam Rea	5-6	Jr.	1B	L/L	Scottsdale, AZ (Phoenix College)
8	Hanna Rebar	5-8	So.	OF	R/R	San Antonio, TX (Stephen F. Austin)
7	Hope Trautwein	5-11	Fr.	Р	R/R	Pflugerville, TX (Hendrickson HS)
17	Briana Valdez	5-4	Fr.	IF	R/R	El Paso, TX (Eastlake HS)
15	Kourtney Williams	5-3	Fr.	UT	R/R	Keller, TX (Keller HS)

Head Coach: Tracey Kee Associate Head Coach: Natalie Kozlowski Assistant Coach: Christina Merrida Volunteer Assistant: Gay McNutt



Overall Statistics

			Ι.		_												_			I			
Player	avg	gp-gs	ab	r	h	2b	3b	hr	rbi	tb	slg%	bb	hp	SO	gdp	ob%	sf	sh	sb-att	ро	а	e	fld%
4 CLARK, Katie	.372	41-40	137	29	51	3	1	6	17	74	.540	9	0	9	0	.403	3	3	16-18	45	1	1	.979
6 GREGORY, Lacy	.311	44-44	132	24	41	9	2	7	33	75	.568	13	2	12	1	.378	1	5	2-2	61	45	4	.964
8 REBAR, Hanna	.306	44-44	111	23	34	2	1	10	28	68	.613	20	0	23	1	.409	1	2	4-4	51	0	2	.962
11 OCHOTNICKI, Nicole	.289	45-45	135	13	39	4	0	5	21	58	.430	11	2	26	2	.347	2	10	5-5	229	27	7	.973
2 GREGORY, Lindsay	.287	43-43	115	16	33	9	2	0	19	46	.400	14	2	17	1	.371	1	14	4-6	81	64	12	.924
21 MAKAWE, Rhylie	.284	42-39	102	21	29	5	1	3	19	45	.441	11	8	13	0	.397	0	4	2-2	202	18	8	.965
5 GASTELO, Sally	.284	35-21	81	13	23	7	0	4	13	42	.519	2	1	11	0	.310	0	1	2-2	14	0	3	.824
15 WILLIAMS, Kourtney	.261	29-12	46	13	12	0	0	1	6	15	.326	3	1	6	0	.314	1	2	4-4	12	14	3	.897
0 GRAHMANN, Camille	.241	33-21	54	16	13	0	2	0	0	17	.315	10	0	12	0	.359	0	5	7-10	19	0	2	.905
14 GERECKE, Hannah	.233	38-23	60	9	14	4	0	1	3	21	.350	4	1	8	0	.292	0	2	1-2	41	1	1	.977
18 REA, Sam	.230	36-30	87	9	20	1	0	9	20	48	.552	5	1	21	0	.280	0	0	2-2	94	4	3	.970
3 PERELLA, Harley	.229	35-32	83	10	19	1	1	3	8	31	.373	3	2	15	0	.273	0	4	6-8	28	47	12	.862
9 HOLGUIN, Miranda	.190	28-6	21	4	4	0	0	0	3	4	.190	2	0	5	0	.261	0	0	2-2	26	25	4	.927
17 VALDEZ, Briana	.111	15-4	18	6	2	0	0	0	0	2	.111	3	1	5	0	.273	0	0	0-0	1	7	2	.800
16 BLAGG, Grace	.222	19-1	9	2	2	0	0	0	2	2	.222	4	0	1	0	.462	0	1	0-0	1	0	0	1.000
Totals	.282	45	1191	208	336	45	10	49	192	548	.460	114	21	184	5	.353	9	53	57-67	912	335	65	.950
Opponents	.283	45	1241	210	351	74	9	28	189	527	.425	112	22	207	0	.351	6	36	30-42	896	340	59	.954

Record: 22-23 Home: 12-13 Away: 7-8 Neutral: 3-2 C-USA: 8-9

LOB - Team (289), Opp (300). DPs turned - Team (9), Opp (10). CI - Team (1), Ochotnicki 1, Opp (1). IBB - Team (0), Opp (2).

(All games Sorted by Earned run avg)

Player	era	w-l	app gs	cg	sho	sv	ір	h	r	er	bb	so	2b	3b	hr	b/avg	wp	hp	bk s	fa	sha
7 TRAUTWEIN, Hope	2.75	12-9	34 23	12	3/1	2	147.2	141	71	58	50	137	30	5	9	.249	6	11	0	2	16
20 PRIEST, Maria	4.42	10-13	28 19	8	2/1	2	131.1	175	110	83	44	57	36	3	16	.310	7	7	0	3	17
12 LINDSEY, Ally	6.62	0-1	13 3	0	0/0	0	24.1	35	29	23	18	12	8	1	3	.324	4	4	0	1	3
8 REBAR, Hanna	0.00	0-0	2 0	0	0/0	0	0.2	0	0	0	0	1	0	0	0	.000	1	0	0	0	0
Totals	3.78	22-23	45 45	20	6/1	4	304.0	351	210	164	112	207	74	9	28	.283	18	22	0	6	36
Opponents	3.94	23-22	45 45	14	4/1	4	298.2	336	208	168	114	184	45	10	49	.282	13	21	1	9	53

PB - Team (6), Ochotnicki 6, Opp (3). Pickoffs - Team (1), Ochotnicki 1. SBA/ATT - Ochotnicki (30-41), Priest (14-19), Trautwein (13-17), Lindsey (3-6).

Conference USA Statistics

Record: 8-9 Home: 4-4 Away: 4-5 C-USA: 8-9

Player	avg	gp-gs	ab	r	h	2b	Зb	hr	rbi	tb	slg%	bb	hp	so g	jdp	ob%	sf	sh	sb-att	ро	а	е	fld%
6 GREGORY, Lacy	.370	17-17	54	7	20	3	0	2	8	29	.537	3	1	7	1	.414	0	1	0-0	20	15	0	1.000
5 GASTELO, Sally	.333	11-7	24	2	8	2	0	0	1	10	.417	1	0	3	0	.360	0	0	0-0	10	0	1	.909
4 CLARK, Katie	.316	17-17	57	8	18	3	0	2	8	27	.474	7	0	3	0	.379	2	1	4-5	23	1	1	.960
21 MAKAWE, Rhylie	.279	17-17	43	8	12	1	0	1	8	16	.372	3	5	5	0	.392	0	2	1-1	79	10	5	.947
18 REA, Sam	.270	15-13	37	5	10	0	0	5	12	25	.676	3	0	9	0	.325	0	0	0-0	25	2	0	1.000
8 REBAR, Hanna	.262	17-17	42	8	11	1	0	1	3	15	.357	8	0	13	1	.380	0	1	0-0	25	0	1	.962
11 OCHOTNICKI, Nicole	.260	17-17	50	4	13	1	0	2	8	20	.400	4	0	11	1	.304	2	3	0-0	81	12	3	.969
14 GERECKE, Hannah	.250	14-7	20	2	5	2	0	0	0	7	.350	2	1	2	0	.348	0	0	0-0	18	1	1	.950
3 PERELLA, Harley	.207	11-11	29	2	6	1	0	1	3	10	.345	1	1	4	0	.258	0	2	0-1	10	16	6	.813
2 GREGORY, Lindsay	.196	17-17	46	5	9	3	0	0	5	12	.261	7	1	7	1	.315	0	8	0-1	27	22	5	.907
0 GRAHMANN, Camille	.300	12-5	10	4	3	0	0	0	0	3	.300	4	0	5	0	.500	0	0	0-0	6	0	1	.857
9 HOLGUIN, Miranda	.182	12-4	11	1	2	0	0	0	1	2	.182	1	0	2	0	.250	0	0	0-0	16	6	0	1.000
17 VALDEZ, Briana	.143	6-2	7	3	1	0	0	0	0	1	.143	0	1	1	0	.250	0	0	0-0	0	3	1	.750
15 WILLIAMS, Kourtney	.111	9-2	9	2	1	0	0	0	1	1	.111	0	1	1	0	.200	0	1	0-0	0	2	1	.667
16 BLAGG, Grace	.000	3-0	0	1	0	0	0	0	0	0	.000	1	0	0	0	1.000	0	0	0-0	0	0	0	.000
Totals	.271	17	439	62	119	17	0	14	58	178	.405	45	11	73	4	.351	4	19	5-8	341	113	26	.946
Opponents	.305	17	472	88	144	31	3	14	78	223	.472	51	6	65	0	.379	1	15	18-24	342	125	15	.969

LOB - Team (115), Opp (116). DPs turned - Team (3), Opp (6). CI - Team (0), Opp (1). IBB - Team (0), Opp (1).

(C-USA games only Sorted by Earned run avg)

Player	era	w-l	app gs	cg	sho	sv	ip	h	r	er	bb	so	2b	3b	hr	b/avg	wp	hp	bk s	fa s	<u>sha</u>
7 TRAUTWEIN, Hope	2.67	6-3	14 11	7	2/0	1	63.0	67	33	24	25	48	13	1	4	.271	2	3	0	0	8
20 PRIEST, Maria	6.23	2-5	96	2	0/0	0	42.2	63	44	38	20	14	14	2	9	.342	2	2	0	1	6
12 LINDSEY, Ally	8.22	0-1	5 0	0	0/0	0	7.2	14	11	9	6	3	4	0	1	.350	1	1	0	0	1
8 REBAR, Hanna	0.00	0-0	1 0	0	0/0	0	0.1	0	0	0	0	0	0	0	0	.000	0	0	0	0	0
Totals	4.37	8-9	17 17	9	2/0	1	113.2	144	88	71	51	65	31	3	14	.305	5	6	0	1	15
Opponents	3.25	9-8	17 17	8	2/1	1	114.0	119	62	53	45	73	17	0	14	.271	2	11	0	4	19

PB - Team (4), Ochotnicki 4, Opp (2). SBA/ATT - Ochotnicki (18-23), Priest (9-13), Trautwein (8-10), Lindsey (1-1).

2018 CONFERENCE USA STANDINGS

	C-USA	Games			Overal	11			
W	L	T	<u>PCT</u>	W	L	T	<u>PCT</u>	<u>L10</u>	<u>ST</u>
15	6	0	.714	30	18	0	.625	9-1	W1
11	6	1	.639	20	28	1	.418	6-4	L1
8	9	0	.471	22	23	0	.489	4-6	L6
7	11	0	.389	18	28	0	.391	5-5	L2
7	11	0	.389	18	31	0	.367	4-6	W2
6	12	0	.333	18	24	0	.429	3-7	L2
10	7	0	.588	26	23	0	.531	7-3	W4
10	7	0	.588	23	23	0	.500	4-6	W1
11	9	1	.548	23	24	1	.490	5-5	L1
9	9	0	.500	26	20	0	.565	4-6	W1
8	9	0	.471	30	18	0	.625	5-5	L1
6	12	0	.333	15	29	0	.341	4-6	L1
	15 11 8 7 7 6 10 10 11 9 8	$\begin{array}{c cccc} \underline{W} & \underline{L} \\ 15 & 6 \\ 11 & 6 \\ 8 & 9 \\ 7 & 11 \\ 7 & 11 \\ 6 & 12 \\ \end{array}$ $\begin{array}{c} 10 & 7 \\ 10 & 7 \\ 11 & 9 \\ 9 & 9 \\ 8 & 9 \\ \end{array}$	$\begin{array}{cccccccccccccccccccccccccccccccccccc$	$\begin{array}{c ccccccccccccccccccccccccccccccccccc$	$\begin{array}{c c c c c c c c c c c c c c c c c c c $	$\begin{array}{c ccccccccccccccccccccccccccccccccccc$	$\begin{array}{c ccccccccccccccccccccccccccccccccccc$	$\begin{array}{c ccccccccccccccccccccccccccccccccccc$	$\begin{array}{c ccccccccccccccccccccccccccccccccccc$

Team Leaders
BA

Slugging613, Hanna Rebar
OBP409, Hanna Rebar
Runs
Hits 51, Katie Clark
RBI
Doubles
Triples2, Lindsay Gregory/Lacy Gregory/Camille Grahmann
Home Runs10, Hanna Rebar
Walks20, Hanna Rebar
Stolen Bases16, Katie Clark
ERA 2.75, Hope Trautwein
IP147.2, Hope Trautwein
K 137, Hope Trautwein
Wins 12, Hope Trautwein
Saves 2, Maria Priest/Hope Trautwein
-

Conference Leaders

BA
Slugging845, Bailee Baldwin (UTSA)
OBP537, Morgan Turkoly (LA Tech)
Runs
Hits 65, Jackie Shoff (FIU)/Destini England (UAB)
RBI 39, Lexi Cushing (MTSU)/Bailee Baldwin (UTSA)
Doubles 16, Taylor McCord (Marshall)/Emily Lochten (FAU)
Triples
Home Runs 16, Bailee Baldwin (UTSA)
Walks
Stolen Bases
ERA0.00, Sarah Pinkston (MTSU)/Peyton Carter (Southern Miss)
IP 169.0, Haley Wiseman (Charlotte)
K232, Shannon Saile (FIU)
Wins 16, Shannon Saile (FIU)/Preslee Galloway (LA Tech)
Saves4, Julia Wright (UTEP)
Fielding 1.000, three tied

GAME SUMMARY

Date	Opponent	ab	г			2b		hr	tb		ibb	sb	CS	hbp	Sac	sf	_	k		a	e	lob	av
Mar 13	PACIFIC	30	4	13	4	0	0	0	13	4	0	4	1	0	1	1	0	6	21	13	1	11	.279
Mar 13	UCONN	23	1	3	1	0	0	1	6	1	0	0	0	0	1	0	0	5	21	6	1	3	.273
Mar 14	IOWA STATE	25	3	6	3	1	0	1	10	1	0	0	0	0	3	0	0	7	21	5	0	5	.271
Mar 14	IOWA STATE	28	9	12	9	1	0	3	22	2	0	2	0	0	3	0	0	3	21	14	5	6	.279
*Mar 17	at UTSA	30	4	8	4	3	0	2	17	2	0	0	0	0	0	0	0	5	21	3	0	7	.278
*Mar 17	at UTSA	27	6	8	5	0	0	2	14	1	0	0	0	0	1	1	0	3	18	5	1	3	.279
*Mar 18	at UTSA	25	2	5	2	0	0	1	8	4	0	1	0	0	1	0	0	4	21	4	2	7	.276
Mar 20	at Baylor	23	0	2	0	0	0	0	2	0	0	0	1	1	0	0	0	10	18	5	1	3	.270
*Mar 24	LATECH	24	6	11	5	2	0	2	19	1	0	0	1	1	3	0	0	5	21	4	3	5	.276
*Mar 24	LATECH	22	4	6	4	1	0	1	10	3	0	0	0	3	1	1	1	4	21	13	1	8	.276
*Mar 25	LATECH	30	9	13	9	4	0	2	23	1	0	0	0	2	1	0	0	3	21	9	3	7	.282
Mar 28	TEXASSOUTHERN	29	7	7	5	1	0	1	11	2	0	3	0	1	0	0	0	4	21	10	1	7	.280
*Mar 30	at Florida Atlantic	25	1	5	1	0	0	0	5	2	0	0	1	0	3	1	0	3	24	6	1	6	.278
*Mar 30	at Florida Atlantic	20	4	6	3	0	0	0	6	3	0	0	0	2	0	0	0	2	14	4	1	7	.279
*Mar 31	at Florida Atlantic	25	2	6	2	0	0	1	9	2	0	1	0	2	2	0	1	1	21	7	1	8	.277
Apr 04	SAMHOUSTONSTATE	28	3	7	3	0	0	1	10	2	0	1	0	0	1	0	0	2	21	13	3	7	.277
Apr 07	at Mississippi Valley	29	11	12	7	2	1	0	16	5	0	7	0	0	2	0	0	1	15	4	1	10	.281
Apr 08	at Mississippi Valley	31	9	12	8	2	2	1	21	1	0	8	0	0	1	0	0	6	18	6	1	6	.284
Apr 08	at Mississippi Valley	32	7	11	7	2	1	1	18	3	0	4	0	0	1	1	0	3	21	6	3	9	.286
Apr 11	HOUSTONBAPTIST	30	9	13	9	3	2	3	29	1	0	1	1	1	0	0	0	1	21	11	2	5	.290
*Apr 14	at UTEP	29	8	8	8	1	0	1	12	9	0	1	0	0	1	0	0	6	18	9	5	10	.290
*Apr 14	at UTEP	29	5	7	5	0	0	1	10	2	0	0	0	0	2	0	0	7	18	10	1	7	.289
*Apr 15	at UTEP	25	3	6	3	0	0	1	9	5	0	1	0	0	1	0	0	3	18	5	3	7	.288
Apr 18	ABILENECHRISTIAN	23	1	3	1	0	0	0	3	7	0	0	0	0	0	0	1	2	21	6	0	8	.284
*Apr 22	FLORIDA INTL.	23	0	4	0	1	0	0	5	2	0	0	1	1	0	0	1	8	21	10	1	5	.282
*Apr 22	FLORIDA INTL.	29	3	8	2	1	0	0	9	0	0	0	0	0	1	0	0	4	21	2	0	6	.282
Totals		1191	208	336	192	45	10	49	548	114	0	57	10	21	53	9	5	184	912	335	65	289	.282
Date	Opponent		ip	h	r	er	bb	30				hr	wp	bk				ibb	score		w-I	SV	er
Mar 13	PACIFIC		7.0	14	10	10	4	4	1 1		b 0	2	wp 0	bk (р 0	dp 0	ibb O	4-10		9-11	sv 1	4.00
Mar 13 Mar 13	PACIFIC UCONN		7.0 7.0	14 7	10 2	10 2	4	4	1 1 5 0	ĺ)				4-10 1-2		9-11 9-12	sv 1 1	4.00 3.90
Mar 13 Mar 13 Mar 14	PACIFIC		7.0 7.0 7.0	14	10	10	4 2 2	4	1 1 5 0	ĺ	0	2	0	0)	0	0	0	4-10 1-2 3-7		9-11 9-12 9-13	sv 1 1	4.00 3.90 4.00
Mar 13 Mar 13 Mar 14 Mar 14	PACIFIC UCONN IOWA STATE IOWA STATE		7.0 7.0 7.0 7.0 7.0	14 7	10 2 7 6	10 2 6 4	4		4 1 5 0 3 3) ; ;	0	2	0	0)	0	0	0	4-10 1-2 3-7 9-6	1	9-11 9-12 9-13 0-13	sv 1 1 1 1	4.00 3.90 4.00 4.00
Mar 13 Mar 13 Mar 14	PACIFIC UCONN IOWA STATE		7.0 7.0 7.0 7.0 7.0 7.0	14 7 12	10 2 7	10 2 6	4 2 2	4	4 1 5 0 3 3) ; ;	0 0 1	2 0 1	0	0 0 0)))	0	0 0	0 0	4-10 1-2 3-7 9-6 4-2	1	9-11 9-12 9-13 0-13 1-13	sv 1 1 1 1 1	4.00 3.90 4.00 4.00 3.91
Mar 13 Mar 13 Mar 14 Mar 14 *Mar 17 *Mar 17	PACIFIC UCONN IOWA STATE IOWA STATE		7.0 7.0 7.0 7.0 7.0 7.0 6.0	14 7 12	10 2 7 6	10 2 6 4	4 2 2 3		4 1 5 0 8 3 1 3 5 3 2 3		0 0 1 0	2 0 1 0	0	0 0 0		0	0 0 0	0 0 0 0	4-10 1-2 3-7 9-6 4-2 6-9	1 1 1	9-11 9-12 9-13 0-13 1-13 1-14	sv 1 1 1 1 1 1	4.00 3.90 4.00 4.00 3.91 4.10
Mar 13 Mar 13 Mar 14 Mar 14 *Mar 17	PACIFIC UCONN IOWA STATE IOWA STATE at UTSA		7.0 7.0 7.0 7.0 7.0 6.0 7.0	14 7 12 8 7	10 2 7 6 2	10 2 6 4 2	4 2 2 3	4	4 1 5 0 8 3 1 3 5 3 2 3) ; ;	0 0 1 0 0	2 0 1 0 0	0 1 1 1))))	0	0 0 0 0 0 0 0	0 0 0 0 0 0 0	4-10 1-2 3-7 9-6 4-2 6-9 2-1	1	9-11 9-12 9-13 0-13 1-13 1-14 2-14	sv 1 1 1 1 1 1 1 1	4.00 3.90 4.00 4.00 3.91 4.10 3.94
Mar 13 Mar 13 Mar 14 Mar 14 *Mar 17 *Mar 17	PACIFIC UCONN IOWA STATE IOWA STATE at UTSA at UTSA		7.0 7.0 7.0 7.0 7.0 7.0 6.0	14 7 12 8 7 11	10 2 7 6 2	10 2 6 4 2 8	4 2 3 0		4 1 5 0 3 3 1 3 5 3 5 3 2 3 5 0		0 0 1 0 0 0	2 0 1 0 0 3	0 0 1 1 1 0	000000000000000000000000000000000000000		0 0 1 1 1 1	0 0 0 0 0 0 0 0 0 0 0 0 0 0 0 0 0 0 0 0	0 0 0 0 0 0 0 0 0	4-10 1-2 3-7 9-6 4-2 6-9	1	9-11 9-12 9-13 0-13 1-13 1-14	sv 1 1 1 1 1 1 1 1 1	4.00 3.90 4.00 3.91 4.10 3.94 3.81
Mar 13 Mar 13 Mar 14 Mar 14 *Mar 17 *Mar 17 *Mar 18	PACIFIC UCONN IOWA STATE IOWA STATE at UTSA at UTSA at UTSA		7.0 7.0 7.0 7.0 7.0 6.0 7.0	14 7 12 8 7 11	10 2 7 6 2 9 1	10 2 6 4 2 8 0	4 2 3 0 1 5		4 1 5 0 3 3 1 3 5 3 5 3 5 0 5 0 2 1		0 0 1 0 0 0 0	2 0 1 0 3 0	0 0 1 1 1 0 0	0 0 0 0 0 0 0)))))	0 0 1 1 1 1 0		0 0 0 0 0 0 0 0 0	4-10 1-2 3-7 9-6 4-2 6-9 2-1	1 1 1 1	9-11 9-12 9-13 0-13 1-13 1-14 2-14	sv 1 1 1 1 1 1 1 1 1 1	4.00 3.90 4.00 3.91 4.10 3.94 3.81
Mar 13 Mar 13 Mar 14 Mar 14 *Mar 14 *Mar 17 *Mar 17 *Mar 18 Mar 20	PACIFIC UCONN IOWA STATE IOWA STATE at UTSA at UTSA at UTSA at Baylor		7.0 7.0 7.0 7.0 6.0 7.0 6.0 6.0	14 7 12 8 7 11 3 7	10 2 7 6 2 9 1 2	10 2 6 4 2 8 0 0	4 2 3 0 1 5 3		4 1 5 0 3 3 1 3 5 3 5 3 5 3 5 0 5 0 5 0 5 0 2 1 8 2		0 0 1 0 0 0 0 0	2 0 1 0 3 0 0	0 0 1 1 1 0 0)))))	0 0 1 1 1 1 0	0 0 0 0 0 0 0 0 0 0 0 0 0 0 0 0 0 0 0 0	0 0 0 0 0 0 0	4-10 1-2 3-7 9-6 4-2 6-9 2-1 0-2	111111	9-11 9-12 9-13 0-13 1-13 1-14 2-14 2-15	1 1 1 1 1 1 1	4.00 3.90 4.00 3.91 4.10 3.94 3.81 3.68
Mar 13 Mar 13 Mar 14 Mar 14 *Mar 14 *Mar 17 *Mar 17 *Mar 18 Mar 20 *Mar 24	PACIFIC UCONN IOWA STATE IOWA STATE at UTSA at UTSA at UTSA at Baylor LATECH		7.0 7.0 7.0 7.0 7.0 6.0 7.0 6.0 7.0	14 7 12 8 7 11 3 7 7 7	10 2 7 6 2 9 1 2 2	10 2 6 4 2 8 0 0 0	4 2 3 0 1 5 3 3		4 1 5 0 3 3 1 3 5 3 5 3 5 0 5 0 5 0 5 0 2 1 2 1 2 2		0 0 1 0 0 0 0 0 0	2 0 1 0 3 0 0 0	0 1 1 1 0 0 0	0 0 0 0 0 0 0 0))))))	0 1 1 1 1 0 0 1	0 0 0 0 0 0 0 0 0 0 0 0 0 0 0 0 0 0 0 0	0 0 0 0 0 0 0 1	4-10 1-2 3-7 9-6 4-2 6-9 2-1 0-2 6-2	1 1 1 1 1 1	9-11 9-12 9-13 0-13 1-13 1-14 2-14 2-15 3-15	1 1 1 1 1 1 1 1	4.00 3.90 4.00 3.91 4.10 3.94 3.81 3.68 3.62
Mar 13 Mar 13 Mar 14 *Mar 14 *Mar 17 *Mar 17 *Mar 17 *Mar 20 *Mar 24	PACIFIC UCONN IOWA STATE IOWA STATE at UTSA at UTSA at UTSA at Baylor LATECH LATECH		7.0 7.0 7.0 7.0 6.0 7.0 6.0 7.0 7.0 7.0	14 7 12 8 7 11 3 7 7 8	10 2 7 6 2 9 1 2 2 3	10 2 6 4 2 8 0 0 0 0 2	4 2 3 0 1 5 3 3 3 3		4 1 5 0 3 3 1 3 5 3 5 3 5 0 5 0 5 0 2 1 3 2 3 2 3 2 3 2		0 0 1 0 0 0 0 0 0 0 1	2 0 1 0 3 0 0 0 0 0	0 0 1 1 0 0 0 0 1 0			0 1 1 1 1 0 0 1	0 0 0 0 0 0 0 0 0 0	0 0 0 0 0 0 0 1 0 0	4-10 1-2 3-7 9-6 4-2 6-9 2-1 0-2 6-2 4-3	1 1 1 1 1 1 1	9-11 9-12 9-13 0-13 1-13 1-14 2-14 2-15 3-15 4-15	1 1 1 1 1 1 1 1 1 2	4.00 3.90 4.00 3.91 4.10 3.94 3.81 3.68 3.62 3.70
Mar 13 Mar 13 Mar 14 *Mar 14 *Mar 17 *Mar 17 *Mar 18 Mar 20 *Mar 24 *Mar 24 *Mar 25	PACIFIC UCONN IOWA STATE IOWA STATE at UTSA at UTSA at UTSA at Baylor LATECH LATECH LATECH		7.0 7.0 7.0 7.0 6.0 7.0 6.0 7.0 7.0 7.0 7.0	14 7 12 8 7 11 3 7 7 8 9	10 2 7 6 2 9 1 2 2 3 7	10 2 6 4 2 8 0 0 0 0 2 6	4 2 3 0 1 5 3 3 3 3		4 1 5 0 33 3 35 3 35 3 2 3 2 1 23 2 34 2 35 0 36 0 37 0 38 2 38 2 39 0		0 0 1 0 0 0 0 0 0 1 0	2 0 1 0 0 3 0 0 0 0 0 0 3	0 0 1 1 0 0 0 1 0 0))))))	0 1 1 1 1 0 0 1	0 0 0 0 0 0 0 0 0 0 1	0 0 0 0 0 0 0 1 0 0 0	4-10 1-2 3-7 9-6 4-2 6-9 2-1 0-2 6-2 4-3 9-7	1 1 1 1 1 1 1	9-11 9-12 9-13 0-13 1-13 1-14 2-14 2-14 2-15 3-15 4-15 5-15	1 1 1 1 1 1 1 1 2 2	4.00 3.90 4.00 3.91 4.10 3.94 3.81 3.68 3.62 3.70 3.58
Mar 13 Mar 13 Mar 14 *Mar 14 *Mar 17 *Mar 17 *Mar 17 *Mar 20 *Mar 20 *Mar 24 *Mar 25 Mar 28	PACIFIC UCONN IOWA STATE IOWA STATE at UTSA at UTSA at UTSA at Baylor LATECH LATECH LATECH TEXASSOUTHERN		7.0 7.0 7.0 7.0 6.0 7.0 6.0 7.0 7.0 7.0 7.0 7.0	14 7 12 8 7 11 3 7 7 8 9 3	10 2 7 6 2 9 1 2 2 3 7 0	10 2 6 4 2 8 0 0 0 0 2 6 0	4 2 3 0 1 5 3 3 5 1		4 1 5 0 33 3 35 3 35 3 2 3 2 1 23 2 34 2 35 0 36 0 37 0 38 2 38 2 39 0		0 0 1 0 0 0 0 0 0 1 0 0	2 0 1 0 0 3 0 0 0 0 0 0 0 0 0 0 0 0 0 0 0	0 0 1 1 0 0 0 1 0 0 0))))))))	0 0 1 1 1 1 1 0 0 0 1 1 0 1	0 0 0 0 0 0 0 0 0 0 0 0 0 0 1 1	0 0 0 0 0 0 1 0 0 0 0 0	4-10 1-2 3-7 9-6 4-2 6-9 2-1 0-2 6-2 4-3 9-7 7-0		9-11 9-12 9-13 0-13 1-13 1-14 2-14 2-15 3-15 4-15 5-15 6-15	1 1 1 1 1 1 1 1 2 2 3	4.00 3.90 4.00 3.91 4.10 3.94 3.81 3.68 3.62 3.70 3.58 3.45
Mar 13 Mar 13 Mar 14 Mar 14 *Mar 14 *Mar 17 *Mar 17 *Mar 18 Mar 20 *Mar 24 *Mar 24 *Mar 25 Mar 28 *Mar 30	PACIFIC UCONN IOWA STATE IOWA STATE at UTSA at UTSA at UTSA at Baylor LATECH LATECH LATECH TEXASSOUTHERN at Florida Atlantic		7.0 7.0 7.0 7.0 6.0 7.0 6.0 7.0 7.0 7.0 7.0 7.0 8.0	14 7 12 8 7 11 3 7 7 8 9 3 3 3	10 2 7 6 2 9 1 2 2 3 7 0 0	10 2 6 4 2 8 0 0 0 2 6 0 0	4 2 2 3 0 1 5 3 3 3 5 1 5		4 1 5 0 3 3 35 3 2 3 2 3 2 1 23 2 3 2		0 0 1 0 0 0 0 0 0 1 0 0 0 0 0 0	2 0 1 0 0 3 0 0 0 0 0 0 0 0 0 0 0 0 0 0 0	0 0 1 1 1 1 0 0 0 0 0 0 0 0 0			0 0 1 1 1 1 0 0 0 1 1 0 0	0 0 0 0 0 0 0 0 0 0 0 0 0 1 1 0 0	0 0 0 0 0 0 0 1 0 0 0 0 0 0 0	4-10 1-2 3-7 9-6 4-2 6-9 2-1 0-2 6-9 2-1 0-2 6-2 4-3 9-7 7-0 1-0		9-11 9-12 9-13 0-13 1-13 1-14 2-15 3-15 4-15 5-15 6-15 7-15	1 1 1 1 1 1 1 2 2 3 3	4.00 3.90 4.00 3.91 4.10 3.94 3.81 3.68 3.62 3.70 3.58 3.45 3.75
Mar 13 Mar 13 Mar 14 *Mar 14 *Mar 14 *Mar 17 *Mar 17 *Mar 18 Mar 20 *Mar 20 *Mar 24 *Mar 24 *Mar 25 Mar 28 *Mar 30 *Mar 30	PACIFIC UCONN IOWA STATE IOWA STATE at UTSA at UTSA at UTSA at UTSA at Baylor LATECH LATECH LATECH TEXASSOUTHERN at Florida Atlantic at Florida Atlantic		7.0 7.0 7.0 7.0 7.0 6.0 7.0 6.0 7.0 7.0 7.0 7.0 7.0 8.0 4.2	14 7 12 8 7 11 3 7 7 8 9 3 3 15	10 2 7 6 2 9 1 2 3 7 0 0 12	10 2 6 4 2 8 0 0 0 0 2 6 0 0 2 12	4 2 2 3 0 1 5 3 3 3 5 1 5		4 1 5 0 5 0 3 3 5 3 5 3 2 3 2 1 2 1 2 2 3		0 0 1 0 0 0 0 0 0 0 0 0 0 0 0 0 0 0 0 0	2 0 1 0 0 0 0 0 0 0 0 0 0 0 0 0 0 0 0 0	0 0 1 1 1 0 0 0 0 0 0 0 0 0			0 0 1 1 1 1 0 0 1 1 0 0 1 1 0 0 0	0 0 0 0 0 0 0 0 0 0 0 0 0 1 1 0 0	0 0 0 0 0 0 0 0 0 0 0 0 0 0 0 0	4-10 1-2 3-7 9-6 4-2 6-9 2-1 0-2 6-2 4-3 9-7 7-0 1-0 4-12		9-11 9-12 9-13 0-13 1-13 1-14 2-14 2-15 3-15 4-15 5-15 6-15 7-15 7-16	1 1 1 1 1 1 1 2 2 3 3 3	4.00 3.90 4.00 3.91 4.10 3.94 3.81 3.68 3.62 3.70 3.58 3.45 3.75 3.64
Mar 13 Mar 13 Mar 14 *Mar 14 *Mar 17 *Mar 17 *Mar 17 *Mar 17 *Mar 20 *Mar 20 *Mar 24 *Mar 24 *Mar 25 Mar 28 *Mar 30 *Mar 30 *Mar 31 Apr 04	PACIFIC UCONN IOWA STATE IOWA STATE at UTSA at UTSA at UTSA at UTSA at Baylor LATECH LATECH LATECH TEXASSOUTHERN at Florida Atlantic at Florida Atlantic SAMHOUSTONSTATE		7.0 7.0 7.0 7.0 6.0 7.0 6.0 7.0 7.0 7.0 7.0 8.0 4.2 7.0 7.0	14 7 12 8 7 11 3 7 7 8 9 3 3 15 4	10 2 7 6 2 9 1 2 2 3 7 0 0 12 1 4	10 2 6 4 2 8 0 0 0 2 6 0 0 12 0 2	4 2 2 3 0 1 5 3 3 3 5 1 5		4 1 5 0 5 0 5 3 5 3 5 3 5 3 2 3 2 1 2 1 2 2 3 2 3 2 3 2 9 0 9 0 9 0 9 2 2 2		0 0 1 0 0 0 0 0 0 0 0 0 0 0 0 0 0 0 0 0	2 0 1 0 0 0 0 0 0 0 0 0 0 0 0 0 0 0 0 0	0 0 1 1 1 0 0 0 0 0 0 0 0 0			0 0 1 1 1 1 1 0 0 0 1 1 0 0 0 0 0 0	0 0 0 0 0 0 0 0 0 0 0 1 1 0 0 0	0 0 0 0 0 0 0 0 0 0 0 0 0 0 0 0	4-10 1-2 3-7 9-6 4-2 6-9 2-1 0-2 6-2 4-3 9-7 7-0 1-0 4-12 2-1		9-11 9-12 9-13 0-13 1-13 1-14 2-14 2-15 3-15 4-15 5-15 6-15 7-15 6-15 7-16 8-16	1 1 1 1 1 1 1 2 2 3 3 3 3 3	4.00 3.90 4.00 3.91 4.10 3.94 3.81 3.68 3.62 3.70 3.58 3.45 3.75 3.64 3.59
Mar 13 Mar 13 Mar 14 *Mar 14 *Mar 17 *Mar 17 *Mar 17 *Mar 17 *Mar 20 *Mar 20 *Mar 24 *Mar 24 *Mar 25 Mar 28 *Mar 30 *Mar 31 Apr 04 Apr 07	PACIFIC UCONN IOWA STATE IOWA STATE at UTSA at UTSA at UTSA at Baylor LATECH LATECH LATECH TEXASSOUTHERN at Florida Atlantic at Florida Atlantic sAMHOUSTONSTATE at Mississippi Valley		7.0 7.0 7.0 7.0 6.0 7.0 6.0 7.0 6.0 7.0 7.0 7.0 7.0 8.0 4.2 7.0 7.0 5.0	14 7 12 8 7 11 3 7 7 8 9 3 3 7 7 8 9 3 3 15 4 7	10 2 7 6 2 9 1 2 3 7 0 0 12 1	10 2 6 4 2 8 0 0 0 2 6 0 0 12 0	4 2 2 3 0 1 5 3 3 3 5 1 5		4 1 5 0 3 3 35 3 5 3 5 0 2 3 2 1 2 2 3 2 3 2 3 2 3 2 3 2 3 2 3 2 3 2 3 2 3 2 3 2 3 2 3 2 3 2 3 2 3 2 3 2 3 2 3 2 2 2 2 2 2 2 3 3		0 0 1 0 0 0 0 0 0 0 0 0 0 0 0 0 0 0 0 0	2 0 1 0 0 0 0 0 0 0 0 0 0 0 0 0 0 0 0 0	0 0 1 1 1 0 0 0 0 0 0 0 0 0 0 0			0 0 1 1 1 1 0 0 0 1 0 0 0 0 0 0 0	0 0 0 0 0 0 0 0 0 0 0 0 0 1 1 0 0 0 0	0 0 0 0 0 0 0 0 0 0 0 0 0 0 0 0 0	4-10 1-2 3-7 9-6 4-2 6-9 2-1 0-2 6-2 4-3 9-7 7-0 1-0 4-12 2-1 3-4		9-11 9-12 9-13 0-13 1-13 1-14 2-15 3-15 4-15 5-15 6-15 7-15 7-16 8-16 8-17	1 1 1 1 1 1 1 1 2 2 3 3 3 3 3 3 3 3	4.00 3.90 4.00 3.91 4.10 3.94 3.81 3.68 3.62 3.70 3.58 3.45 3.75 3.64 3.59 3.51
Mar 13 Mar 13 Mar 14 *Mar 14 *Mar 17 *Mar 17 *Mar 17 *Mar 17 *Mar 20 *Mar 20 *Mar 24 *Mar 24 *Mar 25 Mar 28 *Mar 30 *Mar 30 *Mar 31 Apr 04 Apr 07 Apr 08	PACIFIC UCONN IOWA STATE IOWA STATE at UTSA at UTSA at UTSA at UTSA at Baylor LATECH LATECH TEXASSOUTHERN at Florida Atlantic at Florida Atlantic at Florida Atlantic at Florida Atlantic at Florida Atlantic at Florida Atlantic at Florida Atlantic sAMHOUSTONSTATE at Mississippi Valley at Mississippi Valley		7.0 7.0 7.0 7.0 6.0 7.0 6.0 7.0 7.0 7.0 7.0 8.0 4.2 7.0 5.0 6.0	14 7 12 8 7 11 3 7 7 8 9 3 3 3 15 4 7 0	10 2 7 6 2 9 1 2 2 3 7 0 0 12 1 4 0 0	10 2 6 4 2 8 0 0 0 2 6 0 0 12 0 0 0 0 0 0 0 0 0 0 0 0 0	4 2 2 3 0 1 5 3 3 5 5 3 5 1 5 3 1 1 1		4 1 5 0 3 3 3 3 5 3 2 3 5 0 2 1 2 2 3 2 3 2 3 2 3 2 3 2 3 2 3 2 3 2 3 2 3 2 3 2 3 2 3 2 3 2 3 2 3 2 3 2 3 2 3 2 2 2 2 2 3 1		0 0 1 0 0 0 0 0 0 0 0 0 0 0 0 0 0 0 0 0	2 0 1 0 0 0 0 0 0 0 0 0 0 0 0 0 0 0 0 0	0 0 1 1 1 0 0 0 0 0 0 0 0 0 0 0 0 0 0			0 0 1 1 1 1 0 0 0 1 1 0 0 0 0 0 0 0 0 0	0 0 0 0 0 0 0 0 0 0 0 0 0 0 0 0 0 0 0	0 0 0 0 0 0 0 0 0 0 0 0 0 0 0 0 0 0 0	4-10 1-2 3-7 9-6 4-2 6-9 2-1 0-2 6-2 4-3 9-7 7-0 1-0 4-12 2-1 3-4 11-0 9-0	1 1 1 1 1 1 1 1 1 1 1 1 1 1 1 1 1 1 1	9-11 9-12 9-13 0-13 1-13 1-14 2-15 3-15 4-15 5-15 5-15 5-15 5-15 5-15 7-16 8-16 8-17 9-17 0-17	1 1 1 1 1 1 1 2 2 3 3 3 3 3 3 3 3 3 3 3	4.00 3.90 4.00 3.91 4.00 3.91 4.10 3.94 3.81 3.62 3.70 3.58 3.45 3.75 3.64 3.59 3.51 3.43
Mar 13 Mar 13 Mar 14 *Mar 14 *Mar 17 *Mar 17 *Mar 17 *Mar 18 Mar 20 *Mar 20 *Mar 24 *Mar 24 *Mar 24 *Mar 25 Mar 28 *Mar 30 *Mar 30 *Mar 30 *Mar 31 Apr 04 Apr 07 Apr 08 Apr 08	PACIFIC UCONN IOWA STATE IOWA STATE at UTSA at UTSA at UTSA at UTSA at UTSA LATECH LATECH LATECH TEXASSOUTHERN at Florida Atlantic at Florida Atlantic at Florida Atlantic at Florida Atlantic at Florida Atlantic at Mississippi Valley at Mississippi Valley at Mississippi Valley		7.0 7.0 7.0 7.0 6.0 7.0 6.0 7.0 7.0 7.0 7.0 7.0 8.0 4.2 7.0 5.0 6.0 7.0	14 7 12 8 7 11 3 7 7 8 9 3 3 7 7 8 9 3 3 15 4 7 0 2 7	10 2 7 6 2 9 1 2 3 7 0 0 12 1 4 0 0 4	10 2 6 4 2 8 0 0 0 2 6 0 0 12 0 2 0 0 2 0 2 0 0 2 0 0 2 0 0 0 2 0 0 0 0 0 0 0 0 0 0 0 0 0	4 2 2 3 0 1 5 3 3 3 5 5 1 5 3 1 1 1 3 1		4 1 5 0 5 0 3 3 5 3 5 3 5 3 2 3 2 3 2 1 2 2 3 2 3 2 3 2 3 2 3 2 3 2 3 2 3 2 3 2 3 2 3 2 3 2 3 2 3 2 3 2 3 2 3 2 3 2 3 2 4 1 3 1		0 0 1 0 0 0 0 0 0 0 0 0 0 0 0 0 0 0 0 0	2 0 1 0 0 0 0 0 0 0 0 0 0 0 0 0 0 0 0 0	0 0 1 1 1 1 0 0 0 0 0 0 0 0 0 0 0 0 0 0			0 0 1 1 1 1 0 0 1 0 0 0 0 0 0 0 0 0	0 0 0 0 0 0 0 0 0 0 0 0 0 0 1 1 0 0 0 0	0 0 0 0 0 0 0 0 0 0 0 0 0 0 0 0 0 0 0	4-10 1-2 3-7 9-6 4-2 6-9 2-1 0-2 6-2 4-3 9-7 7-0 1-0 4-12 2-1 3-4 11-0 9-0 7-4	1 1 1 1 1 1 1 1 1 1 1 1 1 1 1 1 1 1 1	9-11 9-12 9-13 0-13 1-13 1-14 2-14 2-15 3-15 4-15 5-15 5-15 5-15 5-15 7-16 8-16 8-17 9-17 0-17 1-17	1 1 1 1 1 1 1 1 2 2 3 3 3 3 3 3 3 3 3 3	4.00 3.90 4.00 4.00 3.91 4.00 3.94 3.81 3.68 3.62 3.70 3.58 3.62 3.75 3.64 3.59 3.51 3.43 3.39
Mar 13 Mar 13 Mar 14 *Mar 14 *Mar 14 *Mar 17 *Mar 17 *Mar 18 Mar 20 *Mar 24 *Mar 24 *Mar 24 *Mar 25 Mar 28 *Mar 30 *Mar 30 *Mar 30 *Mar 31 Apr 04 Apr 08 Apr 08 Apr 11	PACIFIC UCONN IOWA STATE IOWA STATE at UTSA at UTSA at UTSA at UTSA at UTSA at UTSA LATECH LATECH LATECH TEXASSOUTHERN at Florida Atlantic at Florida Atlantic at Florida Atlantic at Florida Atlantic at Florida Atlantic at Mississippi Valley at Mississippi Valley at Mississippi Valley HOUSTONBAPTIST		7.0 7.0 7.0 7.0 6.0 7.0 6.0 7.0 7.0 7.0 7.0 7.0 7.0 7.0 7.0 7.0 7	14 7 12 8 7 11 3 7 7 8 9 3 3 7 7 8 9 3 3 5 4 7 0 2 7 9	10 2 7 6 2 9 1 2 3 7 0 0 12 1 4 0 0 4 5	10 2 6 4 2 8 0 0 0 2 6 0 0 2 6 0 0 2 0 0 2 5	4 2 2 3 0 1 5 3 3 5 5 3 1 5 3 1 1 1 3 1 5 5 3 1 5 5 3 1 5 5 3 1 5 5 3 5 5 5 5		4 1 5 0 5 0 3 3 5 3 5 3 5 3 2 3 2 3 2 1 2 2 3 2 3 2 3 2 3 2 3 2 3 2 3 2 3 2 3 2 3 2 3 2 3 2 3 2 3 2 3 2 3 2 3 2 3 2 3 2 4 1 5 1		0 0 1 0 0 0 0 0 0 0 0 0 0 0 0 0 0 0 0 0	2 0 1 0 0 0 0 0 0 0 0 0 0 0 0 0 0 0 0 0	0 0 1 1 1 1 0 0 0 0 0 0 0 0 0 0 0 0 0 0			0 0 1 1 1 1 0 0 0 0 0 0 0 0 0 0 0 0 0 0	0 0 0 0 0 0 0 0 0 0 0 0 0 0 0 0 0 0 0	0 0 0 0 0 0 0 0 0 0 0 0 0 0 0 0 0 0 0	4-10 1-2 3-7 9-6 4-2 6-9 2-1 0-2 6-2 4-3 9-7 7-0 1-0 4-12 2-1 3-4 11-0 9-0 7-4 9-5	1 1 1 1 1 1 1 1 1 1 1 1 1 1 1 1 1 1 1	9-11 9-12 9-13 0-13 1-13 1-14 2-14 2-15 3-15 4-15 5-15 6-15 7-16 8-16 8-16 8-17 9-17 9-17 9-17 9-17 2-17	1 1 1 1 1 1 1 1 2 2 3 3 3 3 3 3 3 3 3 3	4.00 3.90 4.00 3.91 4.00 3.91 4.10 3.94 3.81 3.62 3.70 3.52 3.75 3.64 3.59 3.51 3.43 3.39 3.43 3.39 3.43
Mar 13 Mar 13 Mar 14 *Mar 14 *Mar 17 *Mar 17 *Mar 17 *Mar 17 *Mar 20 *Mar 20 *Mar 24 *Mar 24 *Mar 24 *Mar 25 Mar 28 *Mar 30 *Mar 30 *Mar 30 *Mar 31 Apr 04 Apr 07 Apr 08 Apr 08 Apr 11 *Apr 14	PACIFIC UCONN IOWA STATE IOWA STATE at UTSA at UTSA at UTSA at UTSA at UTSA at Baylor LATECH LATECH LATECH TEXASSOUTHERN at Florida Atlantic at Florida Atlantic at Florida Atlantic at Florida Atlantic at Florida Atlantic at Mississippi Valley at Mississippi Valley at Mississippi Valley at Mississippi Valley at Mississippi Valley at UTEP		7.0 7.0 7.0 7.0 6.0 7.0 6.0 7.0 7.0 7.0 7.0 7.0 8.0 4.2 7.0 7.0 5.0 6.0 7.0 6.0	14 7 12 8 7 11 3 7 7 8 9 3 3 7 7 8 9 3 3 5 4 7 0 2 7 9 12	10 2 7 6 2 9 1 2 3 7 0 0 12 1 4 0 0 4 5 11	10 2 6 4 2 8 0 0 0 2 6 0 0 2 6 0 0 2 0 0 2 5 8	4 2 2 3 0 1 5 3 3 3 5 5 1 5 3 1 1 1 3 1 5 2		4 1 5 0 5 0 3 3 5 3 5 3 5 3 5 3 5 3 5 3 5 0 5 0 6 0 7 1 2 2 9 0 9 0 9 1 5 1 5 2		0 0 1 0 0 0 0 0 0 0 0 0 0 0 0 0 0 0 0 0	2 0 1 0 0 3 0 0 0 0 0 0 0 0 0 0 0 0 0 0 0	0 0 1 1 1 1 1 0 0 0 0 0 0 0 0 0 0 0 0 0			0 0 1 1 1 1 0 0 1 1 0 0 0 0 0 0 0 0 0 0	0 0 0 0 0 0 0 0 0 0 0 0 0 0 0 0 0 0 0	0 0 0 0 0 0 0 0 0 0 0 0 0 0 0 0 0 0 0	4-10 1-2 3-7 9-6 4-2 6-9 2-1 0-2 6-2 4-3 9-7 7-0 1-0 4-12 2-1 3-4 11-0 9-0 7-4 9-5 8-11	1 1 1 1 1 1 1 1 1 1 1 1 1 1 1 1 1 1 1	9-11 9-12 9-13 0-13 1-13 1-14 2-14 2-15 3-15 4-15 5-15 6-15 5-15 6-15 5-15 6-15 6-15 7-16 8-16 8-16 8-17 9-17 0-17 9-17 0-17 2-18	1 1 1 1 1 1 1 1 1 2 2 3 3 3 3 3 3 3 3 3	4.00 3.90 4.00 3.91 4.00 3.91 4.10 3.94 3.81 3.62 3.70 3.52 3.75 3.64 3.59 3.51 3.43 3.39 3.43 3.39 3.43 3.56
Mar 13 Mar 13 Mar 14 *Mar 14 *Mar 14 *Mar 17 *Mar 17 *Mar 17 *Mar 20 *Mar 20 *Mar 24 *Mar 24 *Mar 24 *Mar 24 *Mar 25 Mar 28 *Mar 30 *Mar 30 *Mar 30 *Mar 30 *Mar 31 Apr 04 Apr 07 Apr 08 Apr 11 *Apr 14	PACIFIC UCONN IOWA STATE IOWA STATE at UTSA at UTSA at UTSA at UTSA at Baylor LATECH LATECH LATECH TEXASSOUTHERN at Florida Atlantic at Florida Atlantic at Florida Atlantic at Florida Atlantic at Florida Atlantic at Mississippi Valley at Mississippi Valley at Mississippi Valley at Mississippi Valley at Mississippi Valley at UTEP at UTEP at UTEP		7.0 7.0 7.0 7.0 6.0 7.0 6.0 7.0 7.0 7.0 7.0 7.0 8.0 4.2 7.0 7.0 5.0 6.0 7.0 6.0 7.0 6.0	14 7 12 8 7 11 3 7 7 8 9 3 3 7 7 8 9 3 3 3 15 4 7 0 2 7 9 12 12	10 2 7 6 2 9 1 2 2 3 7 0 0 12 1 4 0 0 4 5 11 11	10 2 6 4 2 8 0 0 0 2 6 0 0 2 6 0 0 2 0 0 2 5	4 2 2 3 0 1 5 3 3 5 5 3 1 5 3 1 1 1 3 1 5 5 3 1 5 5 3 1 5 5 3 1 5 5 3 5 5 5 5		4 1 5 0 5 3 3 3 5 3 5 3 5 3 2 3 2 1 2 1 2 2 3 2 3 2 3 2 3 2 3 2 3 2 2 2 3 2 2 2 2 2 3 2 3 3 3 3		0 0 1 0 0 0 0 0 0 0 0 0 0 0 0 0 0 0 0 0	2 0 1 0 0 0 0 0 0 0 0 0 0 0 0 0 0 0 0 0	0 0 1 1 1 0 0 0 0 0 0 0 0 0 0 0 0 0 0 0			0 0 1 1 1 1 0 0 1 1 0 0 0 0 0 0 0 0 0 0	0 0 0 0 0 0 0 0 0 0 0 0 0 0 0 0 0 0 0	0 0 0 0 0 0 0 0 0 0 0 0 0 0 0 0 0 0 0	4-10 1-2 3-7 9-6 4-2 6-9 2-1 0-2 6-2 4-3 9-7 7-0 1-0 4-12 2-1 3-4 11-0 9-0 7-4 9-5 8-11 5-11	1 1 1 1 1 1 1 1 1 1 1 1 1 1 1 1 1 1 1	9-11 9-12 9-13 0-13 1-13 1-14 2-14 2-15 3-15 4-15 5-15 6-15 7-15 6-15 7-16 8-16 8-16 8-17 9-17 10-17 12-17 12-18 12-19	1 1 1 1 1 1 1 1 1 1 2 2 3 3 3 3 3 3 3 3	4.00 3.90 4.00 3.91 4.10 3.94 3.81 3.62 3.70 3.52 3.64 3.55 3.51 3.43 3.32 3.34 3.55 3.51 3.43 3.56 3.51 3.43 3.55 3.55 3.55 3.55 3.55 3.55 3.55
Mar 13 Mar 13 Mar 14 *Mar 14 *Mar 17 *Mar 17 *Mar 17 *Mar 20 *Mar 20 *Mar 24 *Mar 24 *Mar 24 *Mar 25 Mar 24 *Mar 25 Mar 28 *Mar 30 *Mar 30 *Mar 30 *Mar 31 Apr 04 Apr 07 Apr 08 Apr 08 Apr 11 *Apr 14 *Apr 15	PACIFIC UCONN IOWA STATE IOWA STATE at UTSA at UTSA at UTSA at UTSA at Baylor LATECH LATECH TEXASSOUTHERN at Florida Atlantic at Florida Atlantic at Florida Atlantic at Florida Atlantic at Florida Atlantic at Florida Atlantic at Mississippi Valley at Mississippi Valley at Mississippi Valley at Mississippi Valley at UTEP at UTEP at UTEP at UTEP		7.0 7.0 7.0 7.0 6.0 7.0 6.0 7.0 7.0 7.0 7.0 7.0 7.0 8.0 4.2 7.0 7.0 5.0 6.0 7.0 7.0 6.0 6.0 7.0 6.0	14 7 12 8 7 11 3 7 7 8 9 3 3 7 7 8 9 3 3 15 4 7 0 2 7 9 12 12 6	10 2 7 6 2 9 1 2 2 3 7 0 0 12 1 4 0 0 4 5 11 11 4	10 2 6 4 2 8 0 0 0 2 6 0 0 2 6 0 0 12 0 0 2 5 8 8 1	4 2 2 3 0 1 5 3 3 3 5 5 1 5 3 1 1 1 3 1 5 2		4 1 5 0 3 3 5 3 5 3 5 3 5 3 2 3 2 3 2 1 2 2 3 2 3 2 3 2 3 2 3 2 3 2 4 1 5 1 5 2 3 3 2 1		0 0 1 0 0 0 0 0 0 0 0 0 0 0 0 0 0 0 0 0	2 0 1 0 0 0 0 0 0 0 0 0 0 0 0 0 0 0 0 0	0 0 1 1 1 0 0 0 0 0 0 0 0 0 0 0 0 0 0 0			0 0 1 1 1 1 0 0 0 0 0 0 0 0 0 0 0 0 0 0		0 0 0 0 0 0 0 0 0 0 0 0 0 0 0 0 0 0 0	4-10 1-2 3-7 9-6 4-2 6-9 2-1 0-2 6-2 4-3 9-7 7-0 1-0 4-12 2-1 3-4 11-0 9-0 7-4 9-5 8-11 5-11 3-4	1 1 1 1 1 1 1 1 1 1 1 1 1 1 1 1 1 1 1	9-11 9-12 9-13 0-13 1-13 1-14 2-14 2-15 3-15 4-15 5-15 6-15 7-16 8-16 8-17 9-17 10-17 12-18 12-19 12-18 12-19 12-20	1 1 1 1 1 1 1 1 1 1 1 1 1 1 1 1 1 1 1	4.00 3.90 4.00 3.91 4.00 3.91 4.10 3.94 3.81 3.62 3.70 3.52 3.64 3.59 3.51 3.43 3.39 3.56 3.59 3.51 3.43 3.39 3.56 3.59 3.64 3.59 3.51 3.43 3.39 3.56 3.56 3.56 3.56 3.56 3.56 3.56 3.56
Mar 13 Mar 13 Mar 14 *Mar 14 *Mar 17 *Mar 17 *Mar 17 *Mar 18 Mar 20 *Mar 24 *Mar 24 *Mar 24 *Mar 25 Mar 24 *Mar 25 Mar 28 *Mar 30 *Mar 30 *Mar 30 *Mar 30 *Mar 30 *Mar 30 *Mar 30 *Mar 14 Apr 04 Apr 08 Apr 08 Apr 11 *Apr 14 *Apr 14	PACIFIC UCONN IOWA STATE IOWA STATE at UTSA at UTSA at UTSA at UTSA at Baylor LATECH LATECH TEXASSOUTHERN at Florida Atlantic at Florida Atlantic at Florida Atlantic at Florida Atlantic at Florida Atlantic at Mississippi Valley at Mississippi Valley at Mississippi Valley at Mississippi Valley at UTEP at UTEP at UTEP at UTEP ABILENECHRISTIAN		7.0 7.0 7.0 7.0 6.0 7.0 6.0 7.0 7.0 7.0 7.0 7.0 8.0 4.2 7.0 5.0 6.0 7.0 7.0 6.0 7.0 7.0 7.0 7.0 7.0 7.0 7.0 7.0 7.0 7	14 7 12 8 7 11 3 7 8 9 3 15 4 7 0 2 7 9 15 4 7 9 12 6 2	10 2 7 6 2 9 1 2 2 3 7 0 0 12 1 4 0 0 4 5 11 11 4 3	10 2 6 4 2 8 0 0 0 2 6 0 0 2 6 0 0 2 0 0 2 5 8 8 1 3	4 2 2 3 0 1 5 3 3 3 5 1 5 3 3 1 1 1 3 1 5 2 6 1 1		$\begin{array}{cccccccccccccccccccccccccccccccccccc$		0 0 1 0 0 0 0 0 0 0 0 0 0 0 0 0 0 0 0 0	2 0 1 0 0 0 0 0 0 0 0 0 0 0 0 0 0 0 0 0	0 0 1 1 1 0 0 0 0 0 0 0 0 0 0 0 0 0 0 0			0 0 1 1 1 1 0 0 0 1 1 0 0 0 0 0 0 0 0 0	0 0 0 0 0 0 0 0 0 0 0 0 0 0 0 0 0 0 0		4-10 1-2 3-7 9-6 4-2 6-9 2-1 0-2 6-2 4-3 9-7 7-0 1-0 4-12 2-1 3-4 11-0 9-0 7-4 9-5 8-11 3-4 1-3	1 1 1 1 1 1 1 1 1 1 1 1 1 1 1 1 1 1 1	9-11 9-12 9-13 0-13 1-13 1-14 2-15 3-15 4-15 5-15 6-15 7-16 8-16 8-17 9-17 7-16 8-17 9-17 7-16 8-17 9-17 2-18 12-19 12-20 12-21	1 1 1 1 1 1 1 1 1 1 1 1 1 1 1 1 1 1 1	4.00 3.90 4.00 3.91 4.00 3.91 4.10 3.94 3.81 3.62 3.70 3.52 3.75 3.64 3.59 3.51 3.43 3.55 3.51 3.43 3.56 3.55 3.64 3.55 3.64 3.55 3.64 3.55 3.64 3.55 3.65 3.64 3.55 3.64 3.55 3.65 3.65 3.66 3.65 3.66 3.66 3.66
Mar 13 Mar 13 Mar 14 *Mar 14 *Mar 17 *Mar 17 *Mar 17 *Mar 18 Mar 20 *Mar 20 *Mar 24 *Mar 24 *Mar 24 *Mar 25 Mar 24 *Mar 24 *Mar 30 *Mar 30 *Mar 30 *Mar 30 *Mar 30 *Mar 30 *Mar 30 *Mar 30 *Mar 14 *Apr 08 Apr 08 Apr 08 Apr 08 Apr 11 *Apr 14 *Apr 14 *Apr 14	PACIFIC UCONN IOWA STATE IOWA STATE at UTSA at UTSA at UTSA at UTSA at UTSA at Baylor LATECH LATECH TEXASSOUTHERN at Florida Atlantic at Mississippi Valley at Mississippi Valley at Mississippi Valley at Mississippi Valley at UTEP at UTEP at UTEP at UTEP ABILENECHRISTIAN FLORIDA INTL.		7.0 7.0 7.0 7.0 7.0 6.0 7.0 6.0 7.0 7.0 7.0 7.0 8.0 4.2 7.0 7.0 6.0 6.0 7.0 7.0 6.0 6.0 7.0 7.0 7.0	14 7 12 8 7 11 3 7 7 8 9 3 7 7 8 9 3 3 7 7 8 9 3 3 5 4 7 0 2 7 9 12 12 6 2 10	10 2 7 6 2 9 1 2 3 7 0 0 12 1 4 0 0 4 5 11 11 4 3 6	10 2 6 4 2 8 0 0 0 2 6 0 0 2 6 0 0 2 6 0 0 2 5 8 8 1 3 6	4 2 2 3 0 1 5 3 3 5 1 5 3 3 5 1 5 3 1 1 5 2 6 1 1 4		4 1 5 0 5 0 3 3 5 3 5 3 5 3 2 3 2 1 2 1 2 2 3 2 9 0 9 1 15 1 15 2 1 3 2 1 3 3 2 1 3 3		0 0 1 0 0 0 0 0 0 0 0 0 0 0 0 0 0 0 0 0	2 0 1 0 0 0 0 0 0 0 0 0 0 0 0 0 0 0 0 0	0 0 1 1 1 1 0 0 0 0 0 0 0 0 0 0 0 0 0 0			0 0 1 1 1 1 0 0 0 0 0 0 0 0 0 0 0 0 0 0	0 0 0 0 0 0 0 0 0 0 0 0 0 0 0 0 0 0 0	0 0 0 0 0 0 0 0 0 0 0 0 0 0 0 0 0 0 0	4-10 1-2 3-7 9-6 4-2 6-9 2-1 0-2 6-2 4-3 9-7 7-0 1-0 4-12 2-1 3-4 11-0 9-0 7-4 9-5 8-11 3-4 1-3 0-6	1 1 1 1 1 1 1 1 1 1 1 1 1 1 1 1 1 1 1	9-11 9-12 9-13 0-13 1-13 1-14 2-14 2-15 3-15 4-15 5-15 5-15 5-15 5-15 5-15 5-15 5	1 1 1 1 1 1 1 1 1 1 1 1 1 1 1 1 1 1 1	4.00 3.90 4.00 3.91 4.10 3.94 3.81 3.68 3.62 3.70 3.58 3.45 3.75 3.64 3.59 3.51 3.43 3.59 3.51 3.43 3.56 3.69 3.64 3.69
Mar 13 Mar 13 Mar 14 *Mar 14 *Mar 17 *Mar 17 *Mar 17 *Mar 18 Mar 20 *Mar 24 *Mar 24 *Mar 24 *Mar 25 Mar 24 *Mar 25 Mar 28 *Mar 30 *Mar 30 *Mar 30 *Mar 30 *Mar 30 *Mar 30 *Mar 30 *Mar 14 Apr 04 Apr 08 Apr 08 Apr 11 *Apr 14 *Apr 14	PACIFIC UCONN IOWA STATE IOWA STATE at UTSA at UTSA at UTSA at UTSA at Baylor LATECH LATECH TEXASSOUTHERN at Florida Atlantic at Florida Atlantic at Florida Atlantic at Florida Atlantic at Florida Atlantic at Mississippi Valley at Mississippi Valley at Mississippi Valley at Mississippi Valley at UTEP at UTEP at UTEP at UTEP ABILENECHRISTIAN	34	7.0 7.0 7.0 7.0 6.0 7.0 6.0 7.0 7.0 7.0 7.0 7.0 8.0 4.2 7.0 5.0 6.0 7.0 7.0 6.0 7.0 7.0 7.0 7.0 7.0 7.0 7.0 7.0 7.0 7	14 7 12 8 7 11 3 7 8 9 3 15 4 7 0 2 7 9 12 6 2 10 10	10 2 7 6 2 9 1 2 2 3 7 0 0 12 1 4 0 0 4 5 11 11 4 3	10 2 6 4 2 8 0 0 0 2 6 0 0 2 6 0 0 2 0 0 2 5 8 8 1 3	4 2 2 3 0 1 5 3 3 3 5 1 5 3 3 1 1 1 3 1 5 2 6 1 1		4 1 5 0 5 0 3 3 5 3 5 3 5 3 2 3 2 1 2 2 3 2 2 2 3 2 4 1 5 2 1 3 2 1 3 3 5 0		0 0 1 0 0 0 0 0 0 0 0 0 0 0 0 0 0 0 0 0	2 0 1 0 0 0 0 0 0 0 0 0 0 0 0 0 0 0 0 0	0 0 1 1 1 0 0 0 0 0 0 0 0 0 0 0 0 0 0 0			0 0 1 1 1 1 0 0 0 1 1 0 0 0 0 0 0 0 0 0	0 0 0 0 0 0 0 0 0 0 0 0 0 0 0 0 0 0 0	0 0 0 0 0 0 0 0 0 0 0 0 0 0 0 0 0 0 0	4-10 1-2 3-7 9-6 4-2 6-9 2-1 0-2 6-2 4-3 9-7 7-0 1-0 4-12 2-1 3-4 11-0 9-0 7-4 9-5 8-11 3-4 1-3	1 1 1 1 1 1 1 1 1 1 1 1 1 1 1 1 1 1 1	9-11 9-12 9-13 0-13 1-13 1-14 2-15 3-15 4-15 5-15 6-15 7-16 8-16 8-17 9-17 7-16 8-17 9-17 7-16 8-17 9-17 2-18 12-19 12-20 12-21	1 1 1 1 1 1 1 1 1 1 1 1 1 1 1 1 1 1 1	4.0 3.9 4.0 3.9 4.1 3.9 3.8 3.6 3.6 3.6 3.6 3.5 3.5 3.4 3.5 3.5 3.4 3.5 3.5 3.4 3.5 3.6 3.5 3.5 3.4 3.5 3.6 3.5 3.5 3.6 3.5 3.5 3.5 3.5 3.5 3.5 3.5 3.5 3.5 3.5

April 25 - VS. Oklahoma

	BROADC	AST BIOS	
	GRAH-MIN SO • Outfield • 5-2 Hallettsville, Texas Hallettsville HS	CAREER GAME HIGHS Runs, 3, at Texas Tech (3/5/17) Hits: 3, at Texas Tech (3/5/17) HR: 0 RBI: 2 at LA Tech (4/30/17) TB: 4, last at MVSU (4/8/18)	2018 SEASON GAME HIGHS Runs: 2, at MVSU (4/8/18) Hits: 2, vs. Houston Baptist (4/11/18) HR: 0 RBI: 0 TB: 4, at MVSU (4/8/18)
2	LINDSAY GREGORY SO • Infield • 5-5 Kingwood, Texas Kingwood HS	CAREER GAME HIGHS Runs: 2, last vs. Iowa State (3/14/18) Hits: 4, vs. Southern Miss (4/9/17) HR: 2, at Texas Tech (3/4/17) RBI: 3, last at MVSU (4/8/18) TB: 9, at Texas Tech (3/4/17)	2018 SEASON GAME HIGHS Runs: 2, last vs. Iowa State (3/14/18) Hits: 2, last at MVSU (4/8/18) HR: 0 RBI: 3, last at MVSU (4/8/18) TB: 4, last at MVSU (4/8/18)
3	HARLEY PERELLA PUH-REL-LA JR • Infield • 5-5 Frisco, Texas Heritage HS	CAREER GAME HIGHS Runs: 3, last vs. Wichita State (3/4/17) Hits: 4 vs. Georgia Tech (4/10/16) HR: 1, last vs. LA Tech (3/24/18) RBI: 4, last vs. UTEP (3/11/17) TB: 6, last vs. UMBC (2/25/17)	2018 SEASON GAME HIGHS Runs: 2, last vs. Grambling (2/25/18) Hits: 2, last vs. Nicholls (3/4/18) HR: 1, last vs. LA Tech (3/24/18) RBI: 2, vs. Mount St. Mary's (2/17/18) TB: 5, vs. Nicholls (3/4/18)
4	KATIE CLARK SO • Outfield • 5-3 Katy, Texas Stephen F. Austin	CAREER GAME HIGHS Runs: 2, last vs. Houston Baptist (4/11/18) Hits: 4, vs. LA Tech (3/24/18) HR: 2, at UTSA (3/17/18) RBI: 2, last vs. Houston Baptist (4/11/18) TB: 8, at UTSA (3/17/18)	2018 SEASON GAME HIGHS Runs: 2, last vs. Houston Baptist (4/11/18) Hits: 4, vs. LA Tech (3/24/18) HR: 2, at UTSA (3/17/18) RBI: 2, last vs. Houston Baptist (4/11/18) TB: 8, at UTSA (3/17/18)
5	SALLY GASTELO JR • Outfield • 5-5 Yuma, Ariz. Arizona Western	CAREER GAME HIGHS* Runs: 4, at Eastern Arizona (4/29/17) Hits: 4, last at Eastern Arizona (4/29/17) HR: 2, vs. UT Arlington (3/4/18) RBI: 7, at Chandler-Gilbert (3/21/17) TB: 8, vs. UT Arlington (3/4/18) * - some statistics from junior college	2018 SEASON GAME HIGHS Runs: 2, vs. UT Arlington (3/4/18) Hits: 2, last vs. FIU (4/22/18) HR: 2, vs. UT Arlington (3/4/18) RBI: 4, vs. UT Arlington (3/4/18) TB: 8, vs. UT Arlington (3/4/18)
6	LACY GREGORY SO • Infield • 5-5 Kingwood, Texas Kingwood HS	CAREER GAME HIGHS Runs: 3, last vs. LA Tech (3/25/18) Hits: 4, at ULM (2/8/18) HR: 2, at ULM (2/8/18) RBI: 8, at ULM (2/8/18) TB: 11, at ULM (2/8/18)	2018 SEASON GAME HIGHS Runs: 3, last vs. LA Tech (3/25/18) Hits: 4, at ULM (2/8/18) HR: 2, at ULM (2/8/18) RBI: 8, at ULM (2/8/18) TB: 11, at ULM (2/8/18)
7	HOPE TRAUTWEIN TROUT-WINE FR • Pitcher • 5-11 Pflugerville, Texas Hendrickson HS	CAREER GAME HIGHS IP: 8.0, last at FAU (3/30/18) K: 13, vs. Grambling (2/24/18)	2018 SEASON GAME HIGHS IP: 8.0, last at FAU (3/30/18) K: 13, vs. Grambling (2/24/18)

APRIL 25 - VS. OKLAHOMA

6		
	M	
1	-	
	-	

BROADCAST BIOS

HANNA REBARSO • Outfield • 5-8San Antonio, TexasStephen F. Austin

CAREER GAME HIGHS Runs: 2, vs. Houston Baptist (4/11/18) Hits: 3, last vs. Iowa State (3/14/18) HR: 1, last vs. LA Tech (3/24/18) RBI: 4, vs. Nicholls (3/4/18) TB: 6, vs. Iowa State (3/14/18) 2018 SEASON GAME HIGHS Runs: 2, vs. Houston Baptist (4/11/18) Hits: 3, last vs. Iowa State (3/14/18) HR: 1, last vs. LA Tech (3/24/18) RBI: 4, vs. Nicholls (3/4/18) TB: 6, vs. Iowa State (3/14/18)

IP: 0.1, last vs. Iowa State (3/14/18)

IP: 0.1, last vs. Iowa State (3/14/18)



MIRANDA HOLGUIN

OL-GEEN FR • Utility • 5-0 Cibolo, Texas Steele HS CAREER GAME HIGHS Runs: 2, at MVSU (4/7/18) Hits: 1, last vs. FIU (4/22/18) HR: N/A RBI: 1, last vs. FIU (4/22/18) Hits: 1, last vs. FIU (4/22/18) 2018 SEASON GAME HIGHS Runs: 2, at MVSU (4/7/18) Hits: 1, last vs. FIU (4/22/18) HR: N/A RBI: 1, last vs. FIU (4/22/18) Hits: 1, last vs. FIU (4/22/18)



LAUREN CRAINE JR • Pitcher • 5-7 Aledo, Texas Aledo HS

CAREER GAME HIGHS IP: 7, last vs. UTSA (3/25/17) K: 6, vs. Appalachian State (2/25/17)

2017 SEASON GAME HIGHS IP: 7, last vs. UTSA (3/25/17) K: 6, vs. Appalachian State (2/25/17)



NICOLE OCHOTNICKI

OHCH-OTT-NICKI SO • Catcher • 5-8 Cedar Park, Texas Vista Ridge HS

CAREER GAME HIGHS Runs: 2, vs. Iowa State (3/14/18) Hits: 3, last vs. Iowa State (3/14/18) HR: 1, last at UTEP (4/15/18) RBI: 3, at UTEP (4/15/18) TB: 5, vs. Rhode Island (2/16/18)

2018 SEASON GAME HIGHS Runs: 2, vs. Iowa State (3/14/18) Hits: 3, last vs. Iowa State (3/14/18) HR: 1, last at UTEP (4/15/18) RBI: 3, at UTEP (4/15/18) TB: 5, vs. Rhode Island (2/16/18)



ALLY LINDSEY FR • Pitcher • 5-9 Flower Mound, Texas Marcus HS

CAREER GAME HIGHS IP: 4.0, last at MVSU (4/8/18) K: 3, last at MVSU (4/8/18)

2018 SEASON GAME HIGHS IP: 4.0, last at MVSU (4/8/18) K: 3, last at MVSU (4/8/18)



<u>HANNAH GERECKE</u> GER-KEY

JR • Outfield • 5-7 La Grange, Texas La Grange HS

CAREER GAME HIGHS

Runs: 2, vs. Wichita State (3/4/17) Hits: 3 vs. FIU (4/3/16) HR: 1, last vs. Prairie View (2/25/18) RBI: 2, vs. Southern Miss (4/9/17) TB: 6, at Texas Tech (3/5/17)

2018 SEASON GAME HIGHS

Runs: 1, last vs. Tulsa (3/2/18) Hits: 2, last vs. LA Tech (3/24/18) HR: 1, vs. Prairie View (2/25/18) RBI: 1, last at MVSU (4/8/18) TB: 5, vs. Prairie View (2/25/18)



KOURTNEY WILLIAMS FR • Utility • 5-2 Keller, Texas Keller HS

CAREER GAME HIGHS Runs: 2, last at MVSU (4/8/18) Hits: 2, last at MVSU (4/8/18) HR: 1, vs. Prairie View (2/24/18) RBI: 1, last vs. FIU (4/22/18) TB: 5, vs. Prairie View (2/24/18) 2018 SEASON GAME HIGHS Runs: 2, last at MVSU (4/8/18) Hits: 2, last at MVSU (4/8/18) HR: 1, vs. Prairie View (2/24/18) RBI: 1, last vs. FIU (4/22/18) TB: 5, vs. Prairie View (2/24/18)

APRIL 25 - VS. OKLAHOMA



BROADCAST BIOS

GRACE BLAGG SR • Outfield • 5-3 Denton, Texas NCTC CAREER GAME HIGHS Runs: 1, last at MVSU (4/8/18) Hits: 2, at MVSU (4/7/18) HR: 0 RBI: 2, at MVSU (4/7/18) TB: 2, at MVSU (4/7/18) 2018 SEASON GAME HIGHS Runs: 1, last at UTEP (4/14/18) Hits: 2, at MVSU (4/7/18) HR: 0 RBI: 2, at MVSU (4/7/18) TB: 2, at MVSU (4/7/18)



BRIANA VALDEZ FR • Infield • 5-4 El Paso, Texas Eastlake HS

CAREER GAME HIGHS Runs: 2, vs. Rhode Island (2/16/18) Hits: 1, last at UTSA (3/17/18) HR: N/A RBI: N/A TB: 1, last at UTSA (3/17/18) 2018 SEASON GAME HIGHS Runs: 2, vs. Rhode Island (2/16/18) Hits: 1, last at UTSA (3/17/18) HR: N/A RBI: N/A TB: 1, last at UTSA (3/17/18)



SAM REA RAY JR • First Base • 5-6 Scottsdale, Ariz. Phoenix College

CAREER GAME HIGHS* Runs: 4, vs. Central Arizona (2/23/16) Hits: 3, last vs. Chandler-Gilbert (4/23/17) HR: 2, at UTSA (3/17/18) RBI: 5, last vs. LA Tech (3/25/18) TB: 8, last at UTSA (3/17/18) * - some statistics from junior college 2018 SEASON GAME HIGHS Runs: 2, at UTSA (3/17/18) Hits: 2, last at UTEP (4/14/18) HR: 2, at UTSA (3/17/18) RBI: 5, vs. LA Tech (3/25/18) TB: 8, at UTSA (3/17/18)

CAREER GAME HIGHS

IP: 8.0, vs. UT Arlington (3/4/18)

K: 6, vs. Prairie View (2/24/18)

2018 SEASON GAME HIGHS IP: 8.0, vs. UT Arlington (3/4/18) K: 6, vs. Prairie View (2/24/18)



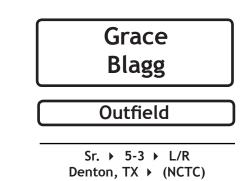
Stonewall, Okla. Latta HS

MARIA PRIEST

FR • Infield/Pitcher • 5-9

RHYLIE MAKAWE <u>MA-KA-WEE</u> JR • Infield • 5-5.5 Aledo, Texas Aledo HS CAREER GAME HIGHS Runs: 2, last at MVSU (4/8/18) Hits: 3, at Texas Tech (3/5/17) HR: 1, last at UTEP (4/14/18) RBI: 3, last at UTEP (4/14/18) TB: 6, (two times) 2018 SEASON GAME HIGHS Runs: 2, last at MVSU (4/8/18) Hits: 2, last at MVSU (4/8/18) HR: 1, last at UTEP (4/14/18) RBI: 3, at UTEP (4/14/18) TB: 4, last at UTEP (4/14/18)





- Collected her first hits & RBI in a UNT uniform in the series opener at MVSU
- Made her third career start and first of the season in RF against MVSU
 - Appeared in 19 games this season as a pinch runner or pinch hitter

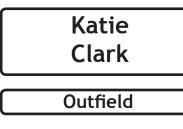
Date	Opponent	Pos	AB	R	н	RBI	2B	3B	HR	BB	SB	CS	HBP :	SAC	SF	GDP	ĸ	PO	A	E	Avg
Feb 08	at UL Monroe	pr	0	0	0	0	0	0	0	0	0	0	0	0	0	0	0	0	0	0	.000
Feb 09	vs UT Martin	pr	0	0	0	0	0	0	0	0	0	0	0	0	0	0	0	0	0	0	.000
Feb 16	vs Bowling Green	pr	0	0	0	0	0	0	0	0	0	0	0	0	0	0	0	0	0	0	.000
Feb 16	vs Rhode Island	pr	0	0	0	0	0	0	0	0	0	0	0	0	0	0	0	0	0	0	.000
Feb 17	vs Mount St. Mary's	ph/of	0	0	0	0	0	0	0	1	0	0	0	0	0	0	0	1	0	0	.000
Feb 18	at Elon	ph	1	0	0	0	0	0	0	0	0	0	0	0	0	0	0	0	0	0	.000
Feb 24	PRAIRIE VIEW A&M	of	1	0	0	0	0	0	0	0	0	0	0	0	0	0	0	0	0	0	.000
Feb 25	GRAMBLING	ph	1	0	0	0	0	0	0	0	0	0	0	0	0	0	0	0	0	0	.000
Feb 25	PRAIRIE VIEW A&M	ċ	0	0	0	0	0	0	0	0	0	0	0	0	0	0	0	0	0	0	.000
Mar 03	UT ARLINGTON	ph	1	0	0	0	0	0	0	0	0	0	0	0	0	0	0	0	0	0	.000
Mar 04	NICHOLLS	pr	0	0	0	0	0	0	0	0	0	0	0	0	0	0	0	0	0	0	.000
Mar 10	CHARLOTTE-2	of	0	0	0	0	0	0	0	0	0	0	0	0	0	0	0	0	0	0	.000
Mar 13	PACIFIC	pr	0	0	0	0	0	0	0	0	0	0	0	0	0	0	0	0	0	0	.000
Mar 14	IOWA STATE-1	of	0	0	0	0	0	0	0	0	0	0	0	0	0	0	0	0	0	0	.000
Mar 28	TEXAS SOUTHERN-1	of	1	0	0	0	0	0	0	0	0	0	0	0	0	0	1	0	0	0	.000
Mar 30	at Florida Atlantic-2	ph	0	0	0	0	0	0	0	1	0	0	0	0	0	0	0	0	0	0	.000
Apr 07	at Mississippi Valley	of	3	0	2	2	0	0	0	0	0	0	0	0	0	0	0	0	0	0	.250
Apr 08	at Mississippi Valley-2	*of	1	1	0	0	0	0	0	2	0	0	0	1	0	0	0	0	0	0	.222
Apr 14	at UTEP-1	pr	0	1	0	0	0	0	0	0	0	0	0	0	0	0	0	0	0	0	.222
Totals		1gs	9	2	2	2	0	0	0	4	0	0	0	1	0	0	1	1	0	0	.222

On base pct. .462 · Slugging pct. .222

Year	avg	gp-ga	ab	r	h	2b	3b	hr	rbi	tb	alg%	bb	hbp	80	gdp	ob%	əf	sh	sb-att	ро	а	e	fid%
2017	.000	24-2	12	5	0	0	0	0	0	0	.000	0	0	7	0	.000	0	0	1-3	3	0	0	1.000
2018	.222	19-1	9	2	2	0	0	0	2	2	.222	4	0	1	0	.462	0	1	0-0	1	0	0	1.000
TOTAL	.095	43-3	21	7	2	0	0	0	2	2	.095	4	0	8	0	.240	0	1	1-3	4	0	0	1.000

Player Profiles





So. ► 5-3 ► L/L Katy, TX ► (Stephen F. Austin)

Leads the team in BA (.372), runs (29), hits (51), sac flies (3) and stolen bases (16)

• Reached base safely in 17 straight games; .444 OBP in that span

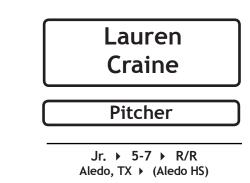
Date Feb 16	Opponent vs Bowling Green	Pos ph	AB 1	R	H 1	RBI	2B	3B	HR	BB	SB	CS 0	HBP	SAC	SF	GDP	K	PO	A 0	E	Avg
Feb 16	vs Rhode Island	*of	3	1	1	ŏ	ŏ	ŏ	ŏ	ŏ	1	ŏ	ŏ	1	ŏ	ŏ	ŏ	1	ŏ	ŏ	.500
Feb 17	vs Mount St. Mary's	*of	4	1	- 1	1	ŏ	ŏ	ŏ	ŏ	2	ŏ	ŏ	ò	ŏ	ŏ	2	ó	ŏ	ŏ	375
Feb 18	at Elon	*of	3		- 1	4	ŏ	ŏ	1	ŏ	ő	ŏ	ŏ	ŏ	ŏ	ŏ	1	ŏ	ŏ	ŏ	.364
Feb 24	PRAIRIE VIEW A&M	*of	4	1	3	ó	ŏ	ŏ	ó	ŏ	2	ŏ	ŏ	ŏ	ő	ŏ	ò	1	ŏ	ő	.467
Feb 24	GRAMBLING	*of	3	0	0	ŏ	ŏ	ŏ	Ő	ŏ	ő	ő	ŏ	ő	Ő	ŏ	ŏ	1	ŏ	ŏ	.407
Feb 24 Feb 25					3	2		ŏ	ő											ŏ	.369
	GRAMBLING	*of	3	2			0	1		0	1	0	0	0	1	0	0	0	0		
Feb 25	PRAIRIE VIEW A&M	*of	4	1	2	0	0		0	0	0	0	0	0	0	0	0	0	0	0	.480
Mar 02	UNIVERSITY OF TULS	*of	4	1	2	1	0	0	1	0	0	0	0	0	0	0	0	2	0	0	.483
Mar 03	UT ARLINGTON	*of	3	0	1	0	0	0	0	0	0	0	0	0	0	0	1	0	0	0	.469
Mar 03	NICHOLLS	*of	3	0	1	0	0	0	0	0	0	0	0	0	0	0	0	1	0	0	.457
Mar 04	NICHOLLS	*of	4	2	2	0	0	0	0	0	1	0	0	0	0	0	0	1	0	0	.462
Mar 04	UT ARLINGTON	*of	4	1	2	1	0	0	0	0	0	0	0	1	0	0	0	2	0	0	.465
Mar 10	CHARLOTTE-1	*of	3	0	0	1	0	0	0	0	0	0	0	0	1	0	0	3	0	0	.435
Mar 10	CHARLOTTE-2	*of	4	0	1	0	0	0	0	0	1	0	0	0	0	0	1	1	0	0	.420
Mar 11	CHARLOTTE	*of	4	0	1	0	1	0	0	0	0	0	0	0	0	0	0	0	0	0	.407
Mar 13	PACIFIC	*of	4	2	3	0	0	0	0	0	0	1	0	0	0	0	0	1	0	0	.431
Mar 13	UCONN	*of	3	0	0	0	0	0	0	0	0	0	0	0	0	0	1	0	0	0	.410
Mar 14	IOWA STATE-1	*of	4	0	1	0	0	0	0	0	0	0	0	0	0	0	1	4	0	0	.400
Mar 14	IOWA STATE-2	*of	4	2	1	0	0	0	0	0	0	0	0	0	0	0	0	1	0	0	.391
Mar 17	at UTSA-1	*of	4	2	2	2	0	0	2	0	0	0	0	0	0	0	0	2	0	0	.397
Mar 17	at UTSA-2	*of	4	0	0	0	0	0	0	0	0	0	0	0	0	0	0	2	0	0	.377
Mar 18	at UTSA	*of	2	0	1	1	0	0	0	2	1	0	0	0	0	0	0	1	0	0	.380
Mar 20	at Baylor	*of	3	0	0	0	0	0	0	0	0	0	0	0	0	0	0	1	0	0	.366
Mar 24	LA TÉCH-1	*of	4	1	4	1	1	0	0	0	0	0	0	0	0	0	0	2	0	0	.395
Mar 24	LA TECH-2	*of	2	1	0	1	0	0	0	1	0	0	0	0	1	0	1	3	1	0	.386
Mar 25	LA TECH	*of	4	1	2	1	1	0	0	0	0	0	0	0	0	0	1	2	0	0	.391
Mar 28	TEXAS SOUTHERN-1	*of	4	2	2	1	0	0	1	0	1	0	0	0	0	0	0	0	0	0	.396
Mar 30	at Florida Atlantic-1	*of	4	0	1	0	0	0	0	0	0	0	0	0	0	0	0	1	0	0	.390
Mar 30	at Florida Atlantic-2	*of	3	1	1	0	0	0	0	0	0	0	0	0	0	0	0	0	0	0	.388
Mar 31	at Florida Atlantic	*of	3	Ó	1	Ō	0	Ő	Ō	Ō	1	0	Ő	1	Ō	Ō	0	Ő	Ō	Ō	.387
Apr 04	SAM HOUSTON STAT	*of	3	1	1	0	0	0	0	1	1	0	Ó	0	0	0	0	Ő	0	Ó	.385
Apr 07	at Mississippi Valley	*of	Õ	1	Ó	Ō	0	Ő	Ō	1	1	Ō	õ	Ō	Ō	Ō	Ō	õ	Ō	Ō	.385
Apr 08	at Mississippi Valley-2	*of	4	Ó	1	Ō	Ő	Ő	Ō	Ó	1	Ő	Ő	Ō	Ō	Ō	Ő	2	Ō	0	.381
Apr 11	HOUSTON BAPTIST	*of	4	2	2	2	ŏ	õ	1	õ	1	ŏ	ŏ	õ	õ	ŏ	ŏ	ī	õ	õ	.385
Apr 14	at UTEP-1	*of	2	1	õ	õ	ŏ	ŏ	Ó	3	1	ŏ	ŏ	ŏ	ŏ	ŏ	ŏ	1	ŏ	1	.378
Apr 14	at UTEP-2	*of	4	1	ĭ	1	ŏ	ŏ	ŏ	ŏ	ó	ŏ	ŏ	ŏ	ŏ	ŏ	ŏ	1	ŏ	ò	374
Apr 15	at UTEP	*of	3	Ó	ò	Ó	ŏ	ŏ	ŏ	ĭ	ŏ	ŏ	ŏ	ŏ	ŏ	ŏ	ŏ	1	ŏ	ŏ	365
Apr 18	ABILENE CHRISTIAN	*of	4	ŏ	2	ŏ	ŏ	ŏ	ŏ	ó	ŏ	ŏ	ŏ	ŏ	ŏ	ŏ	ŏ	3	ŏ	ŏ	.369
Apr 22	FLORIDA INTL1	*of	3	ŏ	1	ŏ	ŏ	ŏ	ŏ	ŏ	ŏ	1	ŏ	ŏ	ŏ	ŏ	ŏ	1	ŏ	ŏ	.368
Apr 22	FLORIDA INTL2	*of	4	ŏ	2	ŏ	ŏ	0	ŏ	ŏ	ŏ	ó	ŏ	ŏ	ŏ	ŏ	ŏ	2	ŏ	ŏ	.372
Totals	TEORIDA INTE-2	40gs	137	29	51	17	3	1	6	9	16	2	Ő	3	3	ŏ	9	45	1	1	.372

On base pct. .403 · Slugging pct. .540

Year	avg	gp-ga	ab	r	h	2b	3b	hr	rbi	ťb	alg%	bb	hbp	80	gdp	ob%	sf	sh	sb-att	ро	а	8	fid%
2018	.372	41-40	137	29	51	3	1	6	17	74	.540	9	0	9	0	.403	3	3	16-18	45	1	1	.979
TOTAL	.372	41-40	137	29	51	3	1	6	17	74	.540	9	0	9	0	.403	3	3	16-18	45	1	1	.979

Player Profiles





- Redshirting in 2018 due to injury
- Team's only returning pitcher
- Career highs in wins (5), IP (81.2) and K (34) in 2017

								CRA	INE,	Lau	ren													
Year	avg	gp-ga	ab	r	h	2b	3b	hr	rbi	tb	sig%	bb	hbp	80	gdp	ob%	af	sh	sb-att		ро	а	e	fid%
2016	.000	0-0	0	0	0	0	0	0	0	0	.000	0	0	0	0	.000	0	0	0-0		0	14	0	1.000
2017	.000	0-0	0	0	0	0	0	0	0	0	.000	0	0	0	0	.000	0	0	0-0		3	4	0	1.000
TOTAL	.000	0-0	0	0	0	0	0	0	0	0	.000	0	0	0	0	.000	0	0	0-0		3	18	0	1.000
Year	era	W-I	арр	ga	cg	sho	sv	ip	h		r er	bb	80	20	30	hr	3	bf	bavg	wp	hbp	bk	af	a sha
2016	6.54	1-6	28	5	0	0/0	1	63.1	99	5	1 46	16	16	18	3 2	14	3	80	.349	2	3	1	3	2 3
2017	8.16	5-6	27	12	3	2/0	0	81.2	108	8	0 74	36	34	25	5 2	16	3	98	.314	3	8	0	3	2 8
TOTAL	7.45	6-12	55	17	3	2/0	1	145.0	207	13	1 120	52	50	43	4	30	7	06	.330	5	11	1		4 11



Sally Gastelo
Outfield
 Jr. ▶ 5-5 ▶ R/R

Yuma, AZ 🕨 (Arizona Western)

- Five multi-hit games in her last seven starts; 11-20 (.550) in span
- Started in 21 of 45 games for the Mean Green this season
- Played with Sam Rea at Phoenix College her freshman year

Date	Opponent	Pos	AB	R	Н	RBI	2B	3B	HR	BB	SB		HBP SAC		GDP	к	PO	A	E	Avg
Feb 08	at UL Monroe	pr/of	1	1	1	1	1	0	0	0	0	0	0 0	0	0	0	1	0	0	1.000
Feb 08	vs Central Arkansas	*of	4	1	1	0	1	0	0	0	0	0	0 0	0	0	0	1	0	0	.400
Feb 09	vs UT Martin	*of	3	1	1	0	0	0	0	0	0	0	0 0	0	0	0	0	0	1	.375
Feb 16	vs Bowling Green	*of	4	0	1	1	0	0	0	0	0	0	0 0	0	0	1	0	0	0	.333
Feb 16	vs Rhode Island	*dh	4	1	1	2	0	0	1	0	0	0	0 0	0	0	0	0	0	0	.312
Feb 17	vs Mount St. Mary's	*dh	2	1	0	1	0	0	0	0	0	0	1 0	0	0	0	0	0	0	.278
Feb 18	at Elon	ph	1	0	0	0	0	0	0	0	0	0	0 0	0	0	0	0	0	0	.263
Feb 24	PRAIRIE VIEW A&M	*of/dh	3	1	1	1	1	0	0	0	0	0	0 0	0	0	0	0	0	0	.273
Feb 25	GRAMBLING	*of	3	1	1	0	0	0	0	0	2	0	0 0	0	0	1	0	0	0	.280
Feb 25	PRAIRIE VIEW A&M	ph	1	0	0	0	0	0	0	0	0	0	0 0	0	0	0	0	0	0	.269
Mar 02	UNIVERSITY OF TULS	*dh	2	Ő	Ō	0	0	Ő	Ō	Ō	0	Ő	0 0	Ō	0	2	Õ	Ō	0	.250
Mar 03	NICHOLLS	*dh	3	Ő	Ő	Ő	Ő	Ő	Ő	Ő	Ő	Ő	0 0	Ō	Ő	1	Ő	Ō	Ő	.226
Mar 04	NICHOLLS	ph	1	Ō	Ō	Ō	Ő	Õ	Ō	Ō	Ō	Ő	0 0	Ō	Ō	Ó	Õ	Ō	Ō	.219
Mar 04	UT ARLINGTON	*dh	3	2	2	4	Õ	Õ	2	Õ	ŏ	Ő	0 1	Õ	Õ	Õ	Ő	Õ	Ő	.257
Mar 10	CHARLOTTE-1	ph/of	1	ō	ō	0	Ő	õ	ō	õ	Ō	õ	0 Ó	Õ	õ	Ő	2	Õ	Ō	.250
Mar 10	CHARLOTTE-2	*of	2	Ő	ŏ	ŏ	ŏ	ŏ	ŏ	ŏ	ŏ	ŏ	0 0	ŏ	ŏ	1	ō	ŏ	ŏ	.237
Mar 11	CHARLOTTE	ph	1	Õ	1	õ	ŏ	õ	Õ	Õ	õ	ŏ	0 0	õ	õ	Ó	õ	õ	Õ	.256
Mar 13	PACIFIC	ph/of	2	Ő	Ó	ŏ	ŏ	ŏ	ŏ	ŏ	ŏ	ŏ	0 0	ŏ	ŏ	ĭ	ŏ	ŏ	õ	.244
Mar 13	UCONN	*of	3	õ	õ	ŏ	ŏ	õ	õ	õ	ŏ	ŏ	õ õ	õ	õ	Ó	1	õ	1	.227
Mar 14	IOWA STATE-1	ph	1	Ő	Ő	Ő	Ő	Õ	ŏ	Õ	Ő	ŏ	0 0	Ő	Ő	1	Ó	Õ	Ó	.222
Mar 17	at UTSA-2	ph	1	õ	õ	ŏ	ŏ	õ	õ	õ	ŏ	ŏ	õ õ	õ	ŏ	ó	õ	õ	õ	.217
Mar 18	at UTSA	*of	2	ŏ	ŏ	ŏ	ŏ	ŏ	ŏ	ĭ	ŏ	ŏ	0 0	ŏ	ŏ	ĭ	5	ŏ	õ	.208
Mar 20	at Baylor	ph	1	õ	õ	ŏ	ŏ	ŏ	õ	Ó	ŏ	ŏ	õ õ	õ	ŏ	1	ŏ	õ	õ	.204
Mar 28	TEXAS SOUTHERN-1	dh	2	Ő	1	1	1	ŏ	ŏ	ŏ	ŏ	ŏ	0 0	ŏ	ŏ	Ó	ŏ	ŏ	õ	.216
Mar 30	at Florida Atlantic-2	of	1	õ	Ó	ó	ó	ŏ	ŏ	õ	ŏ	ŏ	õ õ	ŏ	ŏ	ŏ	ŏ	õ	õ	.212
Apr 04	SAM HOUSTON STAT	*dh	3	ő	1	ŏ	ŏ	ŏ	ŏ	ŏ	ŏ	ŏ	0 0	ŏ	ŏ	ŏ	ŏ	ŏ	õ	.218
Apr 07	at Mississippi Valley	dh	2	õ	Ó	ŏ	ŏ	õ	õ	1	ŏ	ŏ	õ õ	õ	õ	ŏ	ŏ	õ	õ	.211
Apr 08	at Mississippi Valley-2	*of	Ā	1	2	ŏ	1	ŏ	ŏ	Ó	ŏ	ŏ	0 0	ŏ	ŏ	ŏ	ŏ	ŏ	õ	.230
Apr 11	HOUSTON BAPTIST	*of	3	1	2	1	ò	ŏ	1	ŏ	ŏ	ŏ	õ õ	ŏ	ŏ	ŏ	1	õ	ŏ	.250
Apr 14	at UTEP-1	*dh	Ă	1	2	1	1	ŏ	Ó	ŏ	ŏ	ŏ	0 0	ŏ	ŏ	ŏ	Ó	ŏ	ŏ	265
Apr 14	at UTEP-2	*of	3	1	2	ó	ò	ŏ	ő	ŏ	ŏ	ŏ	ŏ ŏ	ŏ	ŏ	ŏ	ŏ	ő	1	282
Apr 15	at UTEP	*of	ă	0	ō	ŏ	ŏ	ŏ	ŏ	ŏ	ŏ	ŏ	ŏ ŏ	ŏ	ŏ	ŏ	1	ŏ	ó	270
Apr 18	ABILENE CHRISTIAN	ph	1	ő	ŏ	ŏ	ŏ	ŏ	ő	ŏ	ŏ	ŏ	ŏ ŏ	ŏ	ŏ	ŏ	ò	ŏ	ŏ	267
Apr 22	FLORIDA INTL1	*dh/of	3	ő	1	ŏ	1	ŏ	ő	ŏ	ŏ	ŏ	0 0	ő	ŏ	1	ŏ	ő	ő	.269
Apr 22	FLORIDA INTL2	*of	3	ő	2	ŏ	ò	ő	ŏ	õ	ŏ	ŏ	0 0	ŏ	ŏ	ò	2	ő	õ	.284
Totals	TECHERINITE. 2	21gs	81	13	23	13	7	ŏ	4	2	2	ŏ	1 1	ŏ	Ő	11	14	ŏ	3	.284

On base pct. .310 . Slugging pct. .519

Year	avg	gp-ga	ab	r	h	2b	3b	hr	rbi	tb	alg%	bb	hbp	80	gdp	ob%	əf	sh	sb-att	ро	а	e	fid%
2018	.284	35-21	81	13	23	7	0	4	13	42	.519	2	1	11	0	.310	0	1	2-2	14	0	3	.824
TOTAL	.284	35-21	81	13	23	7	0	4	13	42	.519	2	1	11	0	.310	0	1	2-2	14	0	3	.824

Player Profiles

	KEEN 14		St	arte	d in	23	of 45	: RB 5 ga	I in I	Ge O Jr.) nge, 22 g s for	ere utf 5- TX • ame the	es wit Mea	e	RB een	l do this	s se	aso	n			
Date Feb 08 Feb 09 Feb 16 Feb 16 Feb 17 Feb 18 Feb 24 Feb 17 Feb 18 Feb 17 Feb 18 Feb 17 Feb 18 Feb 17 Feb 17 Feb 18 Feb 24 Feb 24 Mar 02 Mar 04 Mar 10 Mar 11 Mar 11 Mar 12 Mar 20 Mar 24 Mar 22 Mar 30 Mar 30 Mar 30 Mar 30 Apr 07 Apr 08 Apr 14 Apr 15 Apr 18 Apr 22 Totals	Opponent at UL Monroe vs Central Arkansas vs UT Martin vs Bowling Green vs Rhode Island vs Mount St. Mary's at Elon PRAIRIE VIEW A&M GRAMBLING PRAIRIE VIEW A&M UNIVERSITY OF TULS UT ARLINGTON NICHOLLS UT ARLINGTON CHARLOTTE-2 CHARLOTTE-2 CHARLOTTE-2 CHARLOTTE-2 CHARLOTTE-2 CHARLOTTE-2 CHARLOTTE-2 CHARLOTTE-2 CHARLOTTE-2 at UTSA-1 at UTSA-1 at UTSA-1 at UTSA-2 at Baylor LA TECH-1 LA TECH-1 LA TECH-1 LA TECH-1 at Florida Atlantic-1 at Florida Atlantic-2 at Florida Atlantic-2 at Florida Atlantic-2 at Florida Atlantic-1 at Mississippi Valley-1 at Mississippi Valley-2 at UTEP-1 at UTEP-2 at UTEP ABILENE CHRISTIAN FLORIDA INTL-2	Pos *of *of pr *of pr *of of *of *of of of of of of *of of *of *	AB3320202203323112102022122312104211012160	R1000111000000000000000000000000000000	H1100100002001010100000002110000011000000	RBI 0000010000000000000000000000000000000	2B 1 0 0 0 0 0 0 0 0 0 0 0 0 0	3B 000000000000000000000000000000000000	HC000000000000000000000000000000000000	BB 00000000000000000000000000000000000	SB 1000000000000000000000000000000000000	CS 0100000000000000000000000000000000000	0 0 1 0 0 0 0 0 0 0 0 0 0 0 0 0		SF G 000000000000000000000000000000000000		K10200000010100200100000000000000000000	PO 0 0 1 0 2 0 0 0 0 1 5 2 3 0 1 1 0 0 1 1 0 0 1 1 0 0 1 1 0 0 1 0 1 0 0 1 0 1 0 0 1 0 1 0 0 0 1 2 4 1 0 0 0 1 2 4 1 0 0 0 0 1 2 4 1 0 0 0 0 1 2 4 1 0 0 0 0 0 1 2 4 1 0 0 0 0 0 0 0 0 0 0 0 0 0 0 0 0 0 0	A 0 0 0 0 0 0 0 0 0 0 0 0 0 0 0 0 0 0 0	E 0 0 0 0 0 0 0 0 0 0 0 0 0 0 0 0 0 0 0	Avg .333 .250 .250 .250 .300 .250 .250 .250 .214 .214 .294 .214 .294 .227 .240 .227 .240 .227 .240 .259 .241 .267 .250 .250 .255 .250 .250 .250 .250 .250

On base pct. .292 · Slugging pct. .350

Year	avq	qp-qa	ab	r	h	2b	3b	hr	rbi	tb	sig%	bb	hbp	80	qdp	ob%	af	sh	ab-att	po	а	e	fid%
2016	.227	35-16	44	6	10	3	0	0	1	13	.295	7	0	9	0	.333	0	4	3-4	26	3	2	.935
2017	.223	51-46	121	14	27	4	0	3	14	40	.331	14	2	29	0	.312	1	2	6-6	68	1	0	1.000
2018	.233	38-23	60	9	14	4	0	1	3	21	.350	4	1	8	0	.292	0	2	1-2	41	1	1	.977
TOTAL	.227	124-85	225	29	51	11	0	4	18	74	.329	25	3	46	0	.311	1	8	10-12	135	5	3	.979

			Tie	d wi	th tl	he G	45 rego	gam ory t	S o ttsvil	o.) o.) for the s for	hn utfi 5-2 X >	/lean e tear	n	this in tri	ples					
Date Feb 08 Feb 08 Feb 16 Feb 17 Feb 24 Feb 25 Mar 03 Mar 03 Mar 03 Mar 04 Mar 10 Mar 11 Mar 13 Mar 14 Mar 14 Mar 17 Mar 18 Mar 20 Mar 28 Mar 30 Mar 31 Apr 04 Apr 07 Apr 08 Apr 01 Apr 14 Apr 14 Apr 12 Apr 22 Apr 22 Totals	Opponent at UL Monroe vs Central Arkansas vs Bowling Green vs Mount St. Mary's PRAIRIE VIEW A&M GRAMBLING PRAIRIE VIEW A&M UT ARLINGTON NICHOLLS UT ARLINGTON CHARLOTTE-1 CHARLOTTE-1 CHARLOTTE-1 CHARLOTTE PACIFIC IOWA STATE-2 at UTSA-1 at UTSA-2 at UTSA-2 at UTSA-3 at Baylor TEXAS SOUTHERN-1 at Florida Atlantic SAM HOUSTON STAT at Mississippi Valley-1 at Mississippi Valley-1 at UTEP-1 at UTEP-2 at UTEP FLORIDA INTL-1 FLORIDA INTL-1	Pos *of *dh *of *of of *of/dh *dh *of *of pr *of pr *of pr *of pr *of pr *of *of *of *of *of *of *of *of *of *of	AB133313323021010210012133242311011 54	R1100000011000100110011211110000100110001100011000110000110000110000	H00000210010000000001120120200000013	RBI 0 0 0 0 0 0 0 0 0 0 0 0 0 0 0 0 0 0 0	2B 0 0 0 0 0 0 0 0 0 0 0 0 0 0 0 0 0 0 0	3B 00 00 00 00 00 00 00 00 00 00 00 00 00	HR 000000000000000000000000000000000000	BB 1 1 0 0 0 0 0 0 0 0 0 0 0 0 0	SB 00 00 00 00 00 00 00 00 00 00 00 00 00	CS H 0 0 0 0 0 0 0 0 0 0 0 0 0 0 0 0 0 0 0	BP SAC 0 1 0 0 1 0	SF 0 0 0 0 0 0 0 0 0 0 0 0 0 0 0 0 0 0 0		K1001100010010000000000000000000000000	PO 20 1 0 0 0 1 1 0 0 0 0 1 1 0 0 0 0 1 0 0 0 1 0 0 0 1 0 0 0 1 0 0 0 1 0 0 0 1 0 0 0 1 0 0 0 0 1 0 0 0 0 1 0 0 0 0 1 0 0 0 0 1 0 0 0 0 1 0 0 0 0 1 0 0 0 0 0 1 0 0 0 0 0 1 0	A 0 0 0 0 0 0 0 0 0 0 0 0 0 0 0 0 0 0 0	E0000000000000000000000000000000000000	Avg .000 .000 .000 .000 .000 .000 .118 .158 .136 .136 .160 .160 .154 .143 .138 .138 .138 .138 .138 .138 .138 .138 .138 .138 .138 .138 .126 .222 .205 .220 .244 .255 .250 .241 .241

On base pct. .359 • Slugging pct. .315

Year	avg	qp-qa	ab	r	h	2b	3b	hr	rbi	tb	sig%	bb	hbp	80	qdp	ob%	sf	sh	ab-att	ро	а	8	fid%
2017	.240	47-31	100	16	24	0	2	0	3	28	.280	6	2	23	1	.296	0	0	10-12	19	0	0	1.000
2018	.241	33-21	54	16	13	0	2	0	0	17	.315	10	0	12	0	.359	0	5	7-10	19	0	2	.905
TOTAL	.240	80-52	154	32	37	0	4	0	3	45	.292	16	2	35	1	.320	0	5	17-22	38	0	2	.950

Player Profiles

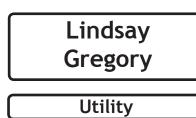
	•	Mad	de 1	.00th	start	RBI and	gwo (33) app	Gr Ir od, T	offie 5-5 X ► uble	ory ld i → R/I (Kingwo s (9), tr on Sur	riple	HS) es (2) a gains on Ap	st Fl	U	bas	es (75)
DateOpponentFeb 08at UL MonroeFeb 08vs Central ArkansasFeb 09vs UT MartinFeb 16vs Bowling GreenFeb 16vs Rhode IslandFeb 17vs Mount St. Mary'sFeb 18at ElonFeb 24PRAIRIE VIEW A&MFeb 25GRAMBLINGFeb 25PRAIRIE VIEW A&MMar 02UNIVERSITY OF TULSMar 03UT ARLINGTONMar 03UT ARLINGTONMar 04NICHOLLSMar 04UT ARLINGTONMar 10CHARLOTTE-1Mar 10CHARLOTTEMar 11CHARLOTTEMar 13PACIFICMar 14IOWA STATE-1Mar 17at UTSA-1Mar 17at UTSA-2Mar 18at UTSAMar 20at BaylorMar 24LA TECH-1Mar 25LA TECH-1Mar 26TEXAS SOUTHERN-1Mar 30at Florida Atlantic-1Mar 30at Florida Atlantic-1Mar 31at Florida Atlantic-2Mar 31at Florida Atlantic-2Mar 31at Florida Atlantic-1Mar 32tat Sissispi ValleyApr 04SAM HOUSTON STATApr 05at UTEP-1Apr 14at UTEP-1Apr 14at UTEP-1Apr 14at UTEP-1Apr 15at UTEP-1Apr 14ABILENE CHRISTIANApr 22FLORIDA INTL1Apr 22FLORIDA INTL1Apr 22FLORIDA INTL2Totals	Pos *2b *2b *2b *2b *2b *2b *2b *2b *2b *2b	AB 4 3 3 3 3 3 3 1 3 3 3 4 3 3 3 4 1 3 3 3 3	$\begin{array}{c} {\sf R} \\ 2 \\ 0 \\ 0 \\ 0 \\ 1 \\ 0 \\ 0 \\ 1 \\ 0 \\ 0 \\ 0$	41201000121010000111111211002300200022122011	BI 2B 2B 1 2 0 0 0 0 0 0 0 0 0 0 0 0 0 0 0 0 0 0 0 0 0 0 0 0 0 0 0 0 1 0 0 0 0 0 1 0 0 0 0 0 1 0 0 0 0 0 0 0 0 0 0 0 0 0 0 0 0 0 2 1 0 0 0 0 0 0 0 0 0 0 0 0 0 0 0 0	3B 000000000000000000000000000000000000	HR 2 0 0 0 0 0 0 0 0 0 0 0 0 0 0 0 0 0 0	BB 0 1 0 1 1 0 0 0 0 0 0 0 0 0 0 0 0 0 0	SB 0 00 00 00 00 00 00 00 00 00 00 00 00 0	S HBP S 0 0 0 0 0 0 0	AC0000001000010000010000000000000000000	SF GDP 0 0	K0000000000000000000000000000000000000	PO 0 1 0 4 1 1 2 1 2 0 0 0 0 0 1 2 0 1 1 1 2 1 0 1 0	A 2 1 0 0 0 0 3 3 0 1 2 1 0 0 0 0 1 0 4 2 3 0 1 0 0 0 0 4 1 1 5 0 0 3 0 1 0 0 3 0 4 5	E0000000000000000000000000000000000000	Avg 1.000 714 700 530 421 364 348 348 348 348 349 265 260 264 268 271 284 293 293 293 291 280 271 284 301 289 303 294 286 294 301 299 306 317 310 311 311

On base pct. .378 • Slugging pct. .568

Year	avg	gp-ga	ab	r	h	2b	3b	hr	rbi	tb	alg%	bb	hbp	80	gdp	ob%	sf	sh	sb-att	ро	а	e	fid%
2017	.317	56-56	167	22	53	11	1	7	34	87	.521	16	4	27	2	.386	2	5	4.4	100	28	4	.970
2018	.311	44-44	132	24	41	9	2	7	33	75	.568	13	2	12	1	.378	1	5	2-2	61	45	4	.964
TOTAL	.314	100-100	299	46	94	20	3	14	67	162	.542	29	6	39	3	.383	3	10	6-6	161	73	8	.967

•

Player Profiles



So. \blacktriangleright 5-5 \blacktriangleright R/R Kingwood, TX \flat (Kingwood HS)

- Tied for the team lead in doubles (9) and triples (2)
 - Her team-high 14 sac hits are tied for third-most in a season in program history with Mariza Martinez

	-		-																-	
ent	Pos	AB	R	H	RBI	2B	3B	HR	BB	SB		HBP		-	GDP	K	PO	A	E	Avg
Monroe	*SS	3	2	1	0	0	0	0	1	0	0	0	0	0	0	0	3	1	2	.333
ntral Arkansas	*SS	4	1	1	0	0	0	0	0	0	0	0	0	0	0	0	1	4	0	.286
Martin	*SS	1	0	0	0	0	0	0	0	0	0	0	2	0	0	0	2	3	0	.250
ode Island	*SS	3	0	0	1	0	0	0	0	0	0	0	0	1	0	1	3	0	1	.182
1	*SS	2	0	0	0	0	0	0	0	0	0	0	0	0	0	1	5	0	0	.154
LE VIEW A&M	*SS	3	0	1	0	0	0	0	0	0	1	0	0	0	0	0	0	3	0	.188
BLING	*SS	2	0	2	0	1	0	0	0	2	0	0	0	0	0	0	2	0	0	.278
BLING	*ss/dh	3	1	1	3	0	1	0	0	0	0	0	0	0	0	1	1	2	0	.286
LE VIEW A&M	*ss	1	0	0	0	0	0	0	1	0	0	0	0	0	0	1	2	1	0	.273
RSITY OF TULS	*SS	3	0	0	0	0	Ó	0	0	Ö	0	0	0	0	0	1	1	1	0	.240
LINGTON	*SS	2	Õ	1	Õ	Ő	õ	Õ	Õ	Õ	Ő	õ	õ	Õ	õ	Ó	1	1	Õ	.259
OLLS	*SS	1	ŏ	Ó	Õ	ŏ	ŏ	ŏ	Õ	ŏ	ŏ	ŏ	1	Õ	Ő	ŏ	2	3	Õ	.250
DLLS	*SS	3	1	2	ŏ	2	ŏ	õ	1	ŏ	ŏ	ŏ	Ó	õ	ŏ	ŏ	3	2	õ	.290
LINGTON	*SS	4	1	2	1	1	ŏ	ŏ	1	ŏ	ŏ	ŏ	ŏ	ŏ	ŏ	ŏ	ĭ	2	ĭ	.314
LOTTE-1	*SS	2	ò	ō	ó	ò	ŏ	ŏ	2	ŏ	ŏ	ŏ	ŏ	ŏ	ŏ	1	ò	1	Ó	297
LOTTE-2	*SS	4	ĭ	2	ŏ	1	ŏ	ŏ	ō	ŏ	ŏ	ŏ	ŏ	ŏ	ŏ	ó	ĭ	2	ŏ	317
LOTTE	*SS	3	ò	ő	ŏ	ó	ŏ	ŏ	ŏ	ŏ	ŏ	ŏ	ŏ	ŏ	ŏ	1	4	2	õ	295
IC	*\$\$	2	1	2	1	ő	ŏ	ő	1	1	ŏ	ŏ	1	ŏ	ŏ	ó	0	3	ő	.290
N	*SS	3	ò	4	ó	ŏ	ŏ	ŏ	ò	ó	ŏ	ŏ	ò	ŏ	ŏ	ŏ	3	3	ő	.320
			-	-	-	-			-	~	-	-	1	-	-	~			-	
STATE-1	*SS	3	0	0	0	0	0	0	0	0	0	0		0	0	1	4	1	0	.308
STATE-2	*SS	2	2	1	0	0	0	0	1	0	0	0	1	0	0	0	4	4	2	.315
SA-1	*SS	4		1	0	1	0	0	0	0	0	0	0	0	0	1	1	0	0	.310
6A-2	*SS	3	1	1	0	0	0	0	1	0	0	0	0	0	0	0	0	1	0	.311
3A	*SS	4	0	0	0	0	0	0	0	0	0	0	0	0	0	1	1	1	0	.292
lor	*SS	2	0	1	0	0	0	0	0	0	0	1	0	0	0	1	3	0	0	.299
CH-1	*SS	3	0	2	2	0	0	0	0	0	1	0	1	0	0	0	5	1	0	.314
CH-2	*SS	2	0	0	0	0	0	0	0	0	0	1	1	0	0	0	2	3	0	.306
СН	*SS	4	0	1	1	1	0	0	0	0	0	0	0	0	0	0	4	0	2	.303
SOUTHERN-1	*SS	2	0	0	0	0	0	0	0	0	0	0	0	0	0	1	0	1	0	.295
rida Atlantic-1	*SS	2	0	1	0	0	0	0	1	0	0	0	1	0	0	0	1	1	1	.300
rida Atlantic-2	*SS	1	1	0	0	0	0	0	1	0	0	0	0	0	0	0	2	0	0	.296
rida Atlantic	*SS	3	1	0	0	0	0	0	1	0	0	0	0	0	0	0	0	2	0	.286
OUSTON STAT	*ss/2b	4	0	2	2	0	0	0	0	0	0	0	0	0	0	0	0	4	1	.295
sissippi Valley	*SS	1	1	1	0	0	0	0	0	1	0	0	0	0	0	0	0	0	0	.303
sissippi Valley-1	*c	4	0	1	3	1	0	0	0	0	0	0	0	0	0	2	5	0	0	.301
sissippi Valley-2	*ss	4	1	2	3	0	1	0	0	0	0	0	0	0	0	0	4	1	0	.309
TON BAPTIST	*SS	4	Ó	1	Ō	1	Ó	Ō	Ō	0	Ō	Ō	Ō	0	0	Ō	2	1	Ō	.307
P-1	*SS	3	Ō	1	2	Ó	Ō	Ō	1	Ō	Ō	Ō	1	Ō	Ō	Ō	2	4	1	.308
P-2	*SS	2	õ	Ó	õ	ŏ	ŏ	õ	Ó	ŏ	ŏ	ŏ	2	õ	ŏ	1	3	1	Ó	.302
				_								_			-			1	1	.294
NE CHRISTIAN				1		-			1									1		.295
DA INTL1			_	ó	-		-			-		~		-	-	-		2	-	.287
DA INTL2												-	1				1			287
DA INCL."Z										<u> </u>			1/	1	1		01			.287
P NE DA	CHRISTIAN	*ss CHRISTIAN *ss INTL1 *ss	*ss 3 CHRISTIAN *ss 3 INTL1 *ss 3 INTL2 *ss 0	*ss 3 0 CHRISTIAN *ss 3 0 INTL1 *ss 3 0 INTL2 *ss 0 0	*ss 3 0 0 CHRISTIAN *ss 3 0 1 INTL1 *ss 3 0 0 INTL2 *ss 0 0 0	*ss 3 0 0 0 CHRISTIAN *ss 3 0 1 0 INTL-1 *ss 3 0 0 0 INTL-2 *ss 0 0 0 0	*ss 3 0 0 0 0 CHRISTIAN *ss 3 0 1 0 0 INTL1 *ss 3 0 0 0 0 INTL2 *ss 0 0 0 0 0	*SS 3 0 0 0 0 0 CHRISTIAN *SS 3 0 1 0 0 0 INTL1 *SS 3 0 0 0 0 0 INTL2 *SS 0 0 0 0 0 0	*SS 3 0 0 0 0 0 0 CHRISTIAN *SS 3 0 1 0 0 0 0 INTL1 *SS 3 0 0 0 0 0 0 INTL2 *SS 0 0 0 0 0 0 0	*\$\$ 3 0 0 0 0 0 0 0 CHRISTIAN *\$\$ 3 0 1 0 0 0 0 1 INTL-1 *\$\$ 3 0 0 0 0 0 0 0 INTL-2 *\$\$ 0 0 0 0 0 0 0	*ss 3 0 0 0 0 0 0 0 CHRISTIAN *ss 3 0 1 0 0 0 0 1 0 INTL1 *ss 3 0 0 0 0 0 0 0 0 INTL2 *ss 0 0 0 0 0 0 0 0 0	*ss 3 0 0 0 0 0 0 0 0 0 0 0 0 0 0 0 0 0 0	*ss 3 0	*ss 3 0 0 0 0 0 0 0 0 0 0 1 CHRISTIAN *ss 3 0 1 0 0 0 0 1 0 0 0 0 INTL1 *ss 3 0 0 0 0 0 0 0 0 0 0 0 0 INTL2 *ss 0 0 0 0 0 0 0 0 0 0 0 0 0 0	*ss 3 0	*ss 3 0	*ss 3 0 0 0 0 0 0 0 0 1 0 1 0 1 0 1 0 1 0 1 0 1 0 1 1 0 1 0 0 1 0 0 1 0	*ss 3 0 0 0 0 0 0 0 1 <th1< th=""> 1 <th1< th=""> <th1< th=""></th1<></th1<></th1<>	*ss 3 0 0 0 0 0 0 0 1 1 1 CHRISTIAN *ss 3 0 1 0 <	*ss 3 0 0 0 0 0 0 0 1

On base pct. .371 . Slugging pct. .400

Year	avg	gp-ga	ab	r	h	2b	3b	hr	rbi	tb	alg%	bb	hbp	90	gdp	ob%	sf	sh	sb-att	ро	а	e	fid%
2017	.307	55-54	163	19	50	10	0	3	22	69	.423	13	5	24	0	.374	1	11	9-10	123	65	7	.964
2018	.287	43-43	115	16	33	9	2	0	19	46	.400	14	2	17	1	.371	1	14	4-6	81	64	12	.924
TOTAL	.299	98-97	278	35	83	19	2	3	41	115	.414	27	7	41	1	.373	2	25	13-16	204	129	19	.946

									Cib	Fr.	lol Uti	and gui	in ′ _{R/R}	-							
	REEN 9		• S	core	ed a	care	eer-	high) wi n tw	th tv o ru	wo F ns ir	RBI ir n the een's	n her e seri	las es o	t fo						
Date Feb 08 Feb 08 Feb 16 Feb 17 Feb 25 Feb 25 Feb 25 Mar 04 Mar 10 Mar 10 Mar 10 Mar 11 Mar 13 Mar 14 Mar 14 Mar 14 Mar 14 Mar 24 Mar 25 Mar 20 Mar 30 Mar 30 Mar 31 Apr 04 Apr 07 Apr 08 Apr 11 Apr 22 Totals	Opponent at UL Monroe vs Central Arkansas vs Bowling Green vs Rhode Island vs Mount St. Mary's GRAMBLING PRAIRIE VIEW A&M UT ARLINGTON CHARLOTTE-1 CHARLOTTE-1 CHARLOTTE-1 CHARLOTTE-2 CHARLOTTE-2 CHARLOTTE UCONN IOWA STATE-1 IOWA STATE-2 at UTSA LA TECH-1 LA TECH-1 LA TECH-1 LA TECH-1 LA TECH-1 LA TECH-1 LA TECH-1 at Florida Atlantic-1 at Florida Atlantic-2 at Florida Atlantic SAM HOUSTON STAT at Mississippi Valley at Mississippi Valley-1 HOUSTON BAPTIST at UTEP FLORIDA INTL2	Pos 2b ss *ss 2b 2b 2b 2b 2b 2b *2b 2b 2b 2b 2b 2b 2b 2b 2b 2b 2b 2b 2b 2	AB 003000003210000000000023023023023023023023023023023	R 0 0 0 0 0 0 0 0 0 0 0 0 0 0 0 0 0 0 0	H 000000000000000000000000000000000000	RBI 0 0 0 0 0 0 0 0 0 0 0 0 0 0 0 0 0 0 0	2B 000000000000000000000000000000000000	3B 000000000000000000000000000000000000	HR 000000000000000000000000000000000000	BB 00000000000000000000000000000000000	SB 000000000000000000000000000000000000	CS + 00000000000000000000000000000000000	HBP S	AC 000000000000000000000000000000000000	SF 000000000000000000000000000000000000	GDP 0 0 0 0 0 0 0 0 0 0 0 0 0 0 0 0 0 0 0	K0010000010000000000000000000000000000	P0102000023510010102000002231	A 0 0 5 0 3 0 0 1 1 1 2 0 1 1 0 0 1 0 3 0 0 0 2 1 1 1 1 0 2 5 0 0 0 2 1 1 1 1 0 0 1 0 3 0 0 0 2 1 1 1 1 0 0 1 0 3 0 0 0 2 1 1 1 1 0 0 1 0 3 0 0 0 2 1 1 1 1 0 0 1 0 3 0 0 0 2 1 1 1 1 0 0 1 0 3 0 0 0 2 1 1 1 1 0 0 1 0 3 0 0 0 2 1 1 1 1 0 0 1 0 3 0 0 0 2 1 1 1 1 0 0 1 0 3 0 0 0 2 1 1 1 1 0 0 1 0 3 0 0 0 2 1 1 1 1 0 0 1 0 3 0 0 0 2 1 1 1 1 0 0 1 0 3 0 0 0 0 2 1 1 1 1 0 0 1 0 3 0 0 0 0 2 1 1 1 1 0 0 0 1 0 3 0 0 0 0 2 1 1 1 1 0 0 0 1 0 3 0 0 0 0 2 1 1 1 1 0 0 0 1 0 3 0 0 0 0 2 1 1 1 1 0 0 0 0 0 0 0 0 0 0 0	E02100000000000000000000000000000000000	Avg .000 .000 .000 .000 .000 .000 .000 .0

On base pct. .261 • Slugging pct. .190

Year	avg	gp-ga	ab	г	h	2b	3b	hr	rbi	tb	sig%	bb	hbp	80	gdp	ob%	əf	sh	sb-att	ро	а		fid%
2018	.190	28-6	21	4	4	0	0	0	3	4	.190	2	0	5	0	.261	0	0	2-2	26	25	4	.927
TOTAL	.190	28-6	21	4	4	0	0	0	3	4	.190	2	0	5	0	.261	0	0	2-2	26	25	4	.927

										L	A _in	lly dse	∋y						
								C			Pit	che	r)				
								_	Flowe	-			R/R (Marcu	s HS)	-				
	REF	HUA	•	Tie	d he	er ca	ree	r hig	h wit	h fc	our ir	nning	gs pitch	ed a	nd th	ree st	rikec	outs	٦
	11	F		-					pril 8 r of		Year	in 2	017						
Date Feb 16 Feb 18 Feb 25 Feb 25	Opponent vs Rhode Island at Elon GRAMBLING PRAIRIE VIEW A&M	GS *	• 1.0 0.0 1.0 4.0	-	R 2 0 0	ER 2 0 0	BB 2 1 0	so 0 0	•		Year	in 20	017 BK HBP 0 1 0 1 0 0 0 1	IBB 0 0 0	Score 7-5 1-6 14-3 3-2	W-L 0-0 0-0 0-0 0-0	Sv 0 0 0	ERA 14.00 14.00 2.33	NP 24 7 12 51
Feb 16 Feb 18 Feb 25	Opponent vs Rhode Island at Elon GRAMBLING	GS *	1.0 0.0 1.0	Dis ⁻	trict 2 0	ER 2 0 0	BB 2 1	so 0	er of	3B 0 0 0	HR 0 0	WP 0 0	BK HBP 0 1 0 1 0 0	000	7-5 1-6 14-3	0-0 0-0 0-0	000	14.00 14.00 7.00	24 7 12

Year	era	w-I	app	ga	cg	sho	av	ip	h	r	өг	bb	80	2b	3b	hr	bf	bavg	wp	hbp	bk	sfa	sha
2018	6.62	0-1	13	3	0	0/0	0	24.1	35	29	23	18	12	8	1	3	134	.324	4	4	0	1	3
TOTAL	6.62	0-1	13	3	0	0/0	0	24.1	35	29	23	18	12	8	1	3	134	.324	4	4	0	1	3



	Rhylie Makawe
	Infield
_	

Jr. ▶ 5-5.5 ▶ R/R Aledo, TX → (Aledo HS)

- Leads the team in hit-by-pitches (8) •
- Recorded a career-high 3 RBI with a three-run HR vs. UTEP on April 14

Started six of last seven games at 3B; three starts at 3B in first 35

1.92.01			12814-1	1946	100.04	No.	SURT	Sentor	e na bri	2 8 5255	18923	1375355		100000	199.54	10000	387	10.49	201	142.22	
Date	Opponent	Pos	AB	R	Н	RBI	2B	3B	HR	BB	SB		HBP S		SF (GDP	K	PO	A	E	Avg
Feb 08	at UL Monroe	*1b	3	0	0	0	0	0	0	0	0	0	0	0	0	0	0	5	0	1	.000
Feb 08	vs Central Arkansas	*1b	2	0	1	1	0	0	0	1	0	0	0	0	0	0	0	8	0	0	.200
Feb 09	vs UT Martin	*3b	2	0	0	0	0	0	0	0	0	0	0	0	0	0	1	1	0	0	.143
Feb 16	vs Bowling Green	ph	1	0	1	1	0	0	0	0	0	0	0	0	0	0	0	0	0	0	.250
Feb 16	vs Rhode Island	*1b	4	0	1	0	1	0	0	0	0	0	0	0	0	0	1	5	0	0	.250
Feb 17	vs Mount St. Mary's	*1b	2	1	Ó	Ö	Ó	Ó	Ō	1	Ō	Ō	Ő	1	Ō	0	Ó	14	Ō	0	.214
Feb 18	at Elon	*1b	õ	Ó	Õ	õ	õ	õ	Õ	1	õ	õ	1	Ó	Õ	ō	õ	3	õ	Õ	.214
Feb 24	GRAMBLING	*3b	3	ŏ	ŏ	ŏ	ŏ	ŏ	ŏ	Ó	ŏ	ŏ	Ó	ŏ	ŏ	ŏ	ŏ	ĭ	ŏ	ŏ	.176
Feb 25	GRAMBLING	*1b	2	2	2	1	1	ŏ	ŏ	1	ŏ	ŏ	ŏ	ŏ	ŏ	ŏ	ŏ	8	ŏ	ŏ	.263
Mar 02	UNIVERSITY OF TULS	*1b	3	Ő	ő	ó	Ó	ŏ	ŏ	Ó	ŏ	ŏ	ŏ	ŏ	ŏ	ŏ	3	7	ŏ	1	.200
Mar 03	UT ARLINGTON	1b	ŏ	ŏ	ŏ	ŏ	ŏ	ŏ	ŏ	ŏ	ŏ	ŏ	ŏ	ŏ	ŏ	ŏ	ŏ	4	ŏ	0	227
Mar 04	NICHOLLS	*1b			1	ŏ	ŏ	ŏ	ő	ő	ŏ	ŏ	ŏ	ŏ	ŏ	ŏ	ŏ	6	ő	ő	.231
			4	0			4						V							ő	
Mar 04	UT ARLINGTON	*1b	3	2	2	0	1	0	0	0	0	0	1	0	0	0	0	10	2	~	.276
Mar 10	CHARLOTTE-1	*1b	2	1	0	0	0	0	0	1	0	0	0	0	0	0	2	6	0	0	.258
Mar 10	CHARLOTTE-2	*1b	3	0	2	2	0	0	0	0	0	0	0	0	0	0	0	7	1	0	.294
Mar 11	CHARLOTTE	*1b	3	0	1	0	0	0	0	0	0	0	0	0	0	0	0	8	2	0	.297
Mar 13	PACIFIC	*1b	2	0	0	0	0	0	0	1	0	0	0	0	0	0	0	11	1	0	.282
Mar 13	UCONN	*1b	2	0	0	0	0	0	0	0	0	0	0	0	0	0	0	4	0	0	.268
Mar 14	IOWA STATE-1	*1b	2	1	2	1	0	0	0	0	0	0	0	1	0	0	0	6	0	0	.302
Mar 14	IOWA STATE-2	*1b	3	1	1	1	0	0	1	1	0	0	0	0	0	0	1	12	0	0	.304
Mar 17	at UTSA-1	*1b	3	1	2	0	0	0	0	0	0	0	0	0	0	0	0	5	0	0	.327
Mar 17	at UTSA-2	*1b	3	1	2	1	0	0	0	0	0	0	0	0	0	0	0	6	0	0	.346
Mar 18	at UTSA	*1b	3	0	0	0	0	0	0	0	0	0	0	0	0	0	1	3	1	1	.327
Mar 20	at Baylor	*1b	2	Ō	Ō	Ō	Ō	Ő	0	Ō	Ō	Ő	Ő	Ō	Ō	0	2	5	Ó	Ó	.316
Mar 24	LA TÉCH-1	*1b	2	1	Õ	Õ	õ	õ	Õ	Õ	õ	õ	1	õ	Õ	õ	ō	3	õ	Õ	.305
Mar 24	LA TECH-2	*1b	3	Ó	Ő	ŏ	ŏ	ŏ	ŏ	ŏ	ŏ	ŏ	Ó	ŏ	Ő	ŏ	ŏ	9	1	ŏ	.290
Mar 25	LA TECH	*1b	2	1	ĭ	ŏ	1	ŏ	ŏ	ŏ	ŏ	ŏ	1	1	ŏ	ŏ	ŏ	8	ò	ŏ	297
Mar 28	TEXAS SOUTHERN-1	*1b/dh	1	1	ò	1	Ó	ŏ	ŏ	1	ŏ	ŏ	ó	Ó	ŏ	ŏ	ŏ	2	ŏ	ŏ	292
Mar 30	at Florida Atlantic-1	*1b	1	ó	ŏ	ó	ŏ	ŏ	ŏ	1	ŏ	ŏ	ŏ	1	ŏ	ŏ	1	6	ŏ	ŏ	288
Mar 30	at Florida Atlantic-2	*1b	2	ŏ	2	2	ŏ	ŏ	ŏ	ó	ŏ	ŏ	ĭ	ó	ŏ	ŏ	ó	6	ŏ	ŏ	.200
Mar 31	at Florida Atlantic	*1b	4	ő	ő	ő	ŏ	ŏ	ő	ő	ŏ	ŏ	1	ő	ŏ	ŏ	ŏ	3	1	ő	.309
		*3b	3	ő	1	ŏ	ŏ	ŏ	ő	ŏ	ŏ	ŏ	ó	ŏ	ŏ	ŏ	ŏ	1	1	ŏ	.301
Apr 04	SAM HOUSTON STAT		4	U			4	-			1		-			-				ő	
Apr 07	at Mississippi Valley	*1b	-	-	2	0	1	0	0	0		0	0	0	0	0	0	4	0	~	.312
Apr 08	at Mississippi Valley-1	*1b	4	2		2	0	0	1	0	0	0	0	0	0	0	0	7	1	0	.309
Apr 08	at Mississippi Valley-2	dh/3b	1		1	2	0	0	0	1	0	0	0	0	0	0	0	0	0	0	.317
Apr 11	HOUSTON BAPTIST	*3b	3	1	1	1	0	1	0	0	0	0	1	0	0	0	0	1	1	1	.318
Apr 14	at UTEP-1	*3b	2	1	0	0	0	0	0	1	0	0	0	0	0	0	0	1	2	3	.310
Apr 14	at UTEP-2	*dh	4	1	1	3	0	0	1	0	0	0	0	0	0	0	1	0	0	0	.308
Apr 15	at UTEP	*3b	3	1	0	0	0	0	0	0	1	0	0	0	0	0	0	0	0	1	.298
Apr 18	ABILENE CHRISTIAN	*3b	3	0	0	0	0	0	0	0	0	0	0	0	0	0	0	1	2	0	.289
Apr 22	FLORIDA INTL1	*3b	2	0	0	0	0	0	0	0	0	0	1	0	0	0	0	4	1	0	.283
Apr 22	FLODIDA INITI O	*7h	3	0	1	0	0	0	0	0	0	0	0	0	0	0	0	4	1	0	.284
Totals	FLORIDA INTL2	*3b 39gs	102	21	29	19	5	U	3	<u> </u>	2	<u> </u>	U	U	v	<u>v</u>	13	202	18	<u> </u>	.284

On base pct. .397 · Slugging pct. .441

Year	avg	gp-ga	ab	r	h	2b	3b	hr	rbi	tb	sig%	bb	hbp	80	gdp	ob%	af	sh	ab-att	ро	а	e	fid%
2016	.280	54-54	143	17	40	8	0	6	25	66	.462	19	10	29	1	.397	2	8	4-5	330	17	7	.980
2017	.152	43-42	99	11	15	0	0	0	6	15	.152	16	10	26	1	.328	0	4	1-2	249	17	3	.989
2018	.284	42-39	102	21	29	5	1	3	19	45	.441	11	8	13	0	.397	0	4	2-2	202	18	8	.965
TOTAL	.244	139-135	344	49	84	13	1	9	50	126	.366	46	28	68	2	.376	2	16	7-9	781	52	18	.979

	• 0	only player to st	Nicole Ochotnicki Catcher So. → 5-8 → R/R Cedar Park, TX → (Vista Ridge er-high three RBI with three art all 45 games this season 2) in the last seven games	e-run HR vs. UTEP on 4/15
DateOpponent at UL MonroeFeb 08at UL MonroeFeb 09vs Central ArkansasFeb 09vs UT MartinFeb 16vs Rhode IslandFeb 16vs Rhode IslandFeb 17vs Mount St. Mary'sFeb 18at ElonFeb 24PRAIRIE VIEW A&MFeb 25GRAMBLINGFeb 25PRAIRIE VIEW A&MMar 02UNIVERSITY OF TULSMar 03UT ARLINGTONMar 04UT ARLINGTONMar 03NICHOLLSMar 04UT ARLINGTONMar 10CHARLOTTE-1Mar 10CHARLOTTE-1Mar 13UCONNMar 14IOWA STATE-1Mar 13UCONNMar 14IOWA STATE-2Mar 17at UTSA-1Mar 17at UTSA-1Mar 20at BaylorMar 24LA TECH-1Mar 25LA TECHMar 26LA TECH-1Mar 30at Florida Atlantic-1Mar 31at Florida Atlantic-2Mar 31at Florida Atlantic-2Mar 31at Florida Atlantic-1Mar 32at Mississippi Valley-1Apr 04SAM HOUSTON STATApr 07at Mississippi Valley-1Apr 08at Mississippi Valley-1Apr 14at UTEP-1Apr 14at UTEP-1Apr 14at UTEP-1Apr 15at UTEP-1Apr 14ABILENE CHRISTIANApr 22FLORIDA INTL-1Apr 22FLORIDA INTL-2TotalsABILENE CHRIS	Pos AB *c 3 *c 4 *c 3 *c 3	R H RBI 2B 0 1 0 0 0 1 0 0 0 1 0 0 1 2 0 0 1 1 0 0 1 1 0 0 1 1 2 0 0 0 0 0 1 1 2 0 0 0 0 0 1 1 2 0 0 0 0 0 0 1 0 0 0 1 0 0 0 1 0 0 0 1 0 0 1 0 0 0 1 0 0 0 1 0 0 0 1 0 0 0 1 1 <td>3B HR BB SB CS HBP SAC 0 0 0 0 0 0 0 0 0 0 0 0 0 0 0 0 0 0 0 0 0 0 0 0 0 0 0 0 0 0 0 0 0 1 0 0 0 0 0 0 0 0 1 0 0 0 0 0 0 0 1 0 0 0 0 0 0 0 0 0 0 0 0 0 0 0 0 0 0 0 0 0 0 0 0 0 0 0 0 0 0 0 0 0 0 0 0 0</td> <td>SF GDP K PO A E Avg 0 0 1 6 1 0 571 0 0 1 6 1 0 571 0 0 1 6 1 0 444 0 0 1 8 0 0 438 0 0 2 9 0 438 0 0 5 0 0 364 0 0 0 5 0 0 360 0 0 14 0 0 360 0 0 5 0 0 364 0 0 5 0 0 364 0 0 4 0 355 0 364 0 0 4 1 0 383 0 1 353 0 0 4 1 0</td>	3B HR BB SB CS HBP SAC 0 0 0 0 0 0 0 0 0 0 0 0 0 0 0 0 0 0 0 0 0 0 0 0 0 0 0 0 0 0 0 0 0 1 0 0 0 0 0 0 0 0 1 0 0 0 0 0 0 0 1 0 0 0 0 0 0 0 0 0 0 0 0 0 0 0 0 0 0 0 0 0 0 0 0 0 0 0 0 0 0 0 0 0 0 0 0 0	SF GDP K PO A E Avg 0 0 1 6 1 0 571 0 0 1 6 1 0 571 0 0 1 6 1 0 444 0 0 1 8 0 0 438 0 0 2 9 0 438 0 0 5 0 0 364 0 0 0 5 0 0 360 0 0 14 0 0 360 0 0 5 0 0 364 0 0 5 0 0 364 0 0 4 0 355 0 364 0 0 4 1 0 383 0 1 353 0 0 4 1 0
Year avg gp-ga 2017 .202 49-46 2018 .289 45-45 TOTAL .248 94-91	ab r h 21 119 5 24 7 135 13 39 4 254 18 63 11	7 0 1 7 34 4 0 5 21 54	4 .286 8 <mark>5 36 1 .280 0</mark> 8 .430 11 2 26 2 .347 2	f sh sb-att po a e fid% 0 5 0-1 167 24 4 .979 10 5-5 229 27 7 .973 15 5-6 396 51 11 .976

#GMG


												rle el									
1								\square			Infi	ielc	1)					
A G	IEAN B REEN		• N	lisse	ed th	ne la	ist s	chin ever	g 10 n ga	o, T 00 ir mes	X ► h he s wit		eritaș reer n inju	ge F	to h	- er le		-	n ga	mes	
Date Feb 08 Feb 08 Feb 09	Opponent at UL Monroe vs Central Arkansas vs UT Martin	Pos *3b *3b 3b	AB 4 2 1	R 2 0 0	1 0 0	RBI 0 0	2B 0 0	3B 0 0	HR 0 0 0	BB 0 0 0	SB 0 0 0	000	HBP 9	000	000	GDP 0 0	K 0000	PO 2 0 1	A 1 0 1	E 1 0 1	Avg .250 .167 .143
Feb 16 Feb 16 Feb 17 Feb 18 Feb 24	vs Bowling Green vs Rhode Island vs Mount St. Mary's at Elon PRAIRIE VIEW A&M	*3b 3b *3b *3b *3b	2021	00100	002000	00200	00000	00000	00000	00100	001100	00000	00000	00010	00000	00000	00000	00000	302122	00001	.111 .111 .273 .250 .214
Feb 25 Feb 25 Mar 02 Mar 03 Mar 03	GRAMBLING PRAIRIE VIEW A&M UNIVERSITY OF TULS UT ARLINGTON NICHOLLS	*3b *3b *3b *3b *3b	33323	20100	2 1 1 0 1	1 0 1 0 0	00000	0 1 0 0 0 0	0 0 1 0 0	00000	10000	0000000	00000	00000	00000	00000	0 0 2 1	1 2 3 1	1 3 4	00000	.294 .300 .304 .280 .286
Mar 04 Mar 04 Mar 10 Mar 10 Mar 11	NICHOLLS UT ARLINGTON CHARLOTTE-1 CHARLOTTE-2 CHARLOTTE	*3b *3b *3b *3b *3b	4 2 3 2	1 1 0 0	2 1 0 1 0	1 0 0 0 0 0	000000	000000	1 0 0 0 0 0	0 0 1 0 0	000000	00000	00000	000001	000000	000000	2 1 0 0	0 2 0 1 0	1 1 2 1 0	0 1 1 0	.312 .306 .289 .293 .279
Mar 13 Mar 13 Mar 14 Mar 14 Mar 17	PACIFIC UCONN IOWA STATE-1 IOWA STATE-2 at UTSA-1	*3b *3b *3b *3b *3b	32233	00000	1 0 0 1	00001	0000	00000	00000	0 1 0 0 0	1 0 0 0 0	00000	00000	00100	00000	00000	1 1 1 1	2 1 1 0	4 0 1 1	00020	.283 .271 .260 .245 .250
Mar 17 Mar 20 Mar 24 Mar 24 Mar 25	at UTSA-2 at Baylor LA TECH-1 LA TECH-2 LA TECH	*3b *3b *3b *3b *3b	2 2 3 2 3	0 0 1 1 0	0 1 1 1	0 0 1 1 0	000000	000000	0 0 1 0 0	00000	000000	0 1 0 0 0 0	00010	10000	00000	00000	1 0 1 0	0 0 2 1 2	11133	1 0 1 0	.241 .250 .254 .262 .265
Mar 28 Mar 30 Mar 30 Mar 31 Apr 04	TEXAS SOUTHERN-1 at Florida Atlantic-1 at Florida Atlantic-2 at Florida Atlantic SAM HOUSTON STAT	*3b *3b *3b *3b pr	3 2 3 3 3 0	00000	0 1 0 0 0 0 0	00000	000000	000000	00000	000000	1 0 0 0 0 0	01000	000000	00000	000000	00000	00010	0 1 1 2 0	0 1 1 2 0	0 1 0 0	.257 .260 .250 .241 .241
Apr 07 Apr 08 Totals	at Mississippi Valley at Mississippi Valley-1	*3b *3b 32gs	1 3 83	0 0 10	0 0 19	0	0	0	003	003	0 1 6	0	0	0 0 4	000	0	0 0 15	0 0 28	0 1 47	0 0 12	.237 .229 .229

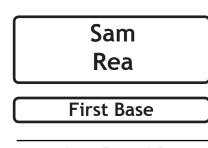
On base pct. .273 • Slugging pct. .373

Year	avg	gp-ga	ab	r	h	2b	3b	hr	rbi	tb	sig%	bb	hbp	80	gdp	ob%	sf	sh	sb-att	ро	а		fid%
2016	.292	54-53	161	20	47	10	0	5	28	72	.447	7	7	35	0	.347	1	2	6-9	40	72	6	.949
2017	.234	55-51	141	16	33	9	1	4	23	56	.397	9	9	38	0	.317	2	2	6-8	54	94	11	.931
2018	.229	35-32	83	10	19	1	1	3	8	31	.373	3	2	15	0	.273	0	4	6-8	28	47	12	.862
TOTAL	.257	144-136	385	46	99	20	2	12	59	159	.413	19	18	88	0	.320	3	8	18-25	122	213	29	.920

			• 1	Mad	e 19) sta	rts a	in sa and i	Stone	Fr. ewal	her	es fir pear	ielc R/R Latta	a HS d (9 es fo) ar or th	ne Me	allow an Gr am his	een	.6)	
Date Feb 08 Feb 09 Feb 16 Feb 16 Feb 17 Feb 24 Feb 25 Feb 25 Mar 02 Mar 02 Mar 02 Mar 03 Mar 04 Mar 10 Mar 11 Mar 13 Mar 14 Mar 24 Mar 25 Mar 28 Mar 30 Apr 04 Apr 08 Apr 14 Apr 14 Apr 22 Totals	Opponent at UL Monroe vs Central Arkansas vs UT Martin vs Bowling Green vs Rhode Island vs Mount St. Mary's PRAIRIE VIEW A&M GRAMBLING PRAIRIE VIEW A&M UNIVERSITY OF TULS NICHOLLS NICHOLLS NICHOLLS UT ARLINGTON CHARLOTTE-2 CHARLOTTE PACIFIC IOWA STATE-2 at UTSA-2 LA TECH-1 LA TECH-1 LA TECH-1 LA TECH-2 LA TECH TEXAS SOUTHERN-1 at Florida Atlantic-2 SAM HOUSTON STAT at Mississippi Valley-1 HOUSTON BAPTIST at UTEP-2 FLORIDA INTL-1	GS * * * * * * * * * * * * * * * * * * *	IP 2.0 3.2 2.1 3.2 3.0 7.0 7.0 4.0 7.1 6.1 1.1 8.0 6.0 7.0 6.1 1.1 8.0 6.0 7.0 6.1 1.0 6.0 6.2 3.0 7.0 6.0 5.1 1.0 6.2 3.0 7.0 6.0 7.0 6.1 1.0 7.0 6.1 1.0 7.0 6.1 1.0 7.0 6.0 7.0 6.1 1.0 7.0 6.0 7.0 6.1 1.0 7.0 6.0 7.0 6.1 1.0 7.0 6.0 7.0 6.0 7.0 6.0 7.0 6.0 7.0 7.0 6.0 7.0 7.0 6.0 7.0 7.0 6.0 7.0 7.0 6.0 7.0 7.0 6.0 7.0 7.0 6.0 7.0 7.0 6.0 7.0 7.0 6.0 7.0 7.0 6.0 7.0 6.0 7.0 6.0 7.0 6.0 7.0 6.0 7.0 6.0 7.0 6.0 7.0 6.0 7.0 6.0 7.0 6.0 7.0 6.0 7.0 6.0 6.0 7.0 6.0 7.0 6.0 7.0 6.0 7.0 6.0 7.0 6.0 7.0 7.0 6.0 7.0 7.0 6.0 7.0 7.0 6.0 7.0 7.0 7.0 6.0 7.0 7.0 7.0 7.0 7.0 7.0 7.0 7	H1053247470794107513890076177291210	R93022203045585186803208405160	ER31002202055451847021082058683	BB 210003200100111121310023001134664 44	500303536314012311120132024231	2B 30 00 11 00 44 01 21 13 20 21 00 21 13 36 36	3B 000000000000000000000000000000000000	HR 0000001000112020200102002111	WP 0000100001000000000000000000000000000	BK 1 0 0 0 0 0 0 0 0 0 0 0 0 0 0 0 0 0 0 0	IBP 00002010000100000000000000000000000000		Score 10-12 4-5 5-2 2-3 7-5 6-2 7-0 14-3 3-2 3-4 1-6 7-10 9-8 4-7 0-4 4-10 9-6 6-9 6-2 4-3 9-7 7-0 4-12 3-4 9-0 9-5 5-11 3-2 3-4 1-6 9-8 9-7 5-2 1-5 2-3 7-5 2-3 7-5 2-7 -0 14-3 3-2 3-4 1-6 9-8 4-7 9-8 9-7 5-2 14-3 9-8 9-7 12 14-3 9-8 9-7 12 14-3 9-8 14-3 9-7 12 14-3 9-8 14-3 9-8 14-3 9-7 12 14-3 9-8 14-3 9-7 12 14-3 9-8 14-3 9-7 12 14-3 9-7 14-3 9-7 12 14-3 9-7 14-3 9-7 14-3 9-7 14-3 9-7 14-3 9-7 14-3 9-7 14-3 9-7 14-3 9-7 14-3 9-7 12 14-3 9-7 14-3 9-7 14-3 9-7 14-3 9-7 14-3 9-7 14-3 9-7 14-3 9-7 14-3 9-7 14-3 9-7 14-3 9-7 14-3 9-7 14-3 9-7 14-3 9-7 14-12 9-7 14 14-12 9-7 14-12 14 14-12 14 14 14-12 14 14 14 14 14 14 14 14 14 14 14 14 14	W-L 0-2 0-3 1-3 2-3 3-3 4-4 4-5 5-7 5-8 8-9 9-11 10-12 5-7 8-9 8-9 8-10 10-112 10-13 3-10-13	SV00111111111111111112222222222222222222	2.51 3.16 3.21 3.46 3.96 3.97 4.30 4.25 4.12 3.91 3.79 4.33 4.17 3.95	NP 36 72 98 100 59 12 106 70 32 107 68 104 119 76 8 97 106 33 34 99 90 100 121 129 120 100 121 100 122 100 100

Year	ега	w-l	арр	ga	cg	sho	av	ip	h	r	өг	bb	80	2b	3b	hr	bf	bavg	wp	hbp	bk	sfa	sha
2018	4.42	10-13	28	19	8	2/1	2	131.1	175	110	83	44	57	36	3	16	636	.310	7	7	0	3	17
TOTAL	4.42	10-13	28	19	8	2/1	2	131.1	175	110	83	44	57	36	3	16	636	.310	7	7	0	3	17





Jr. → 5-6 → L/L Scottsdale, AZ → (Phoenix College)

- Second to Hanna Rebar on the team with nine home runs
- Third on the team in slugging percentage (.552)
- Started the last eight games at 1B

Date	Opponent	Pos	AB	R	Н		2B	3B	HR	BB	SB	CS	HBP	SAC	SF	GDP	ĸ	PO	A	E	Avg
Feb 08	at UL Monroe	*dh	4	0	0	0	0	0	0	0	0	0	0	0	0	0	1	0	0	0	.000
Feb 09	vs UT Martin	*1b	3	1	1	2	0	0	1	0	0	0	0	0	0	0	1	9	0	0	.143
Feb 16	vs Bowling Green	*1b	3	0	0	0	0	0	0	1	0	0	0	0	0	0	2	10	0	0	.100
Feb 16	vs Rhode Island	ph	1	0	0	0	0	0	0	0	0	0	0	0	0	0	1	0	0	0	.091
Feb 17	vs Mount St. Mary's	ph	1	0	0	0	0	0	0	0	0	0	0	0	0	0	0	0	0	0	.083
Feb 18	at Elon	*dh	3	0	0	0	0	0	0	0	0	0	0	0	0	0	1	0	0	0	.067
Feb 24	GRAMBLING	*1b	2	0	0	0	0	0	0	0	0	0	0	0	0	0	0	0	0	0	.059
Feb 25	PRAIRIE VIEW A&M	*1b	3	0	0	0	0	0	0	0	0	0	0	0	0	0	0	9	0	0	.050
Mar 03	UT ARLINGTON	ph	1	Ō	Ō	Ō	0	Ő	Ō	Ō	0	0	Ő	0	Ō	0	0	Õ	0	Ō	.048
Mar 03	NICHOLLS	*1b	2	Õ	Õ	ŏ	ŏ	ŏ	Ő	Õ	ŏ	ŏ	1	Õ	Õ	ŏ	1	11	Õ	Õ	.043
Mar 11	CHARLOTTE	ph	ĩ	õ	ŏ	ŏ	ŏ	ŏ	õ	ŏ	ŏ	ŏ	ó	ŏ	ŏ	ŏ	1	Ó	ŏ	ŏ	.042
Mar 13	PACIFIC	ph/dh	2	ŏ	1	ŏ	ŏ	ŏ	õ	ŏ	ŏ	ŏ	ŏ	ŏ	ŏ	ŏ	Ó	ŏ	ŏ	Ő	.077
Mar 13	UCONN	*dh	1	1	1	1	ŏ	ŏ	ĭ	ŏ	ŏ	ŏ	ŏ	ŏ	ŏ	ŏ	ŏ	ŏ	ŏ	ŏ	.111
Mar 14	IOWA STATE-1	*dh	3	1	1	2	ŏ	ŏ	1	ŏ	ŏ	ŏ	ŏ	ŏ	ŏ	ŏ	ŏ	ŏ	ŏ	ŏ	.133
Mar 14	IOWA STATE-2	*dh	ă	ó	2	1	ŏ	ŏ	ó	ŏ	1	ŏ	ŏ	ŏ	ŏ	ŏ	ŏ	ŏ	ŏ	ň	.182
Mar 17	at UTSA-1	*dh	3	ň	ō	ó	ŏ	ŏ	ŏ	ŏ	Ó	ŏ	ŏ	ŏ	ŏ	ŏ	ŏ	ŏ	ŏ	ŏ	.167
Mar 17	at UTSA-2	*dh	3	2	2	3	ŏ	ŏ	2	ŏ	ŏ	ŏ	ŏ	ŏ	ŏ	ŏ	1	ŏ	ŏ	ŏ	.205
Mar 18	at UTSA	*dh	2	1	1	1	ŏ	ŏ	1	1	ŏ	ŏ	ŏ	ŏ	ŏ	ŏ	ó	ŏ	ŏ	ŏ	.220
Mar 20	at Baylor	*dh	2		ó		ŏ	ŏ	ó	ó	ŏ	0	ŏ	ő	ő	ŏ	2	ŏ	ŏ	0	.209
Mar 24	LA TECH-1	*dh	2	Ň	ŏ	ŏ	ŏ	ŏ	ő	ŏ	ŏ	ŏ	ŏ	ŏ	ŏ	ŏ	2	ŏ	ŏ	ő	.209
Mar 24	LA TECH-2		4	U U	ŏ	ŏ	ŏ	ŏ	0	ő	ŏ	ŏ	ő	ő	0	ŏ	6	ŏ	ő	U U	.196
		ph *dh		4		~	-	0	U I		-	-	-			-	4	-		0	
Mar 25	LA TECH		4		2	5	0	0		0	0	0	0	0	0	0	1	0	0	U I	.220
Mar 28	TEXAS SOUTHERN-1	*dh/1b	3	U	-	~	0	0	0	0	0	0	0	0	0	0	-	6	-	1	.208
Mar 30	at Florida Atlantic-1	*dh	3	0	0	0	0	0	0	0	0	0	0	0	0	0	1	0	0	0	.196
Mar 30	at Florida Atlantic-2	*dh	2	0	1	0	0	0	0	0	0	0	0	0	0	0	0	0	0	0	.207
Mar 31	at Florida Atlantic	*dh	2	0	0	0	0	0	0	1	0	0	0	0	0	0	0	0	0	0	.200
Apr 04	SAM HOUSTON STAT	*1b	3	1	1	1	0	0	1	0	0	0	0	0	0	0	0	11	0	1	.206
Apr 07	at Mississippi Valley	*dh	1	0	1	0	0	0	0	0	1	0	0	0	0	0	0	0	0	0	.219
Apr 08	at Mississippi Valley-2	*1b	4	0	1	0	0	0	0	0	0	0	0	0	0	0	2	2	1	1	.221
Apr 11	HOUSTON BAPTIST	*1b	3	0	1	1	1	0	0	0	0	0	0	0	0	0	0	5	1	0	.225
Apr 14	at UTEP-1	*1b	4	1	2	3	0	0	1	0	0	0	0	0	0	0	0	6	1	0	.240
Apr 14	at UTEP-2	*1b	2	0	1	0	0	0	0	1	0	0	0	0	0	0	0	4	1	0	.247
Apr 15	at UTEP	*1b	4	0	1	0	0	0	0	0	0	0	0	0	0	0	0	5	0	0	.247
Apr 18	ABILENE CHRISTIAN	*1b	2	0	0	0	0	0	0	1	0	0	0	0	0	0	0	6	0	0	.241
Apr 22	FLORIDA INTL1	*1b	2	0	0	0	0	0	0	0	0	0	0	0	0	0	2	8	0	0	.235
Apr 22	FLORIDA INTL2	*1b	2	0	0	0	0	0	0	0	0	0	0	0	0	0	1	2	0	0	.230
Totals		30gs	87	9	20	20	1	0	9	5	2	0	1	0	0	0	21	94	4	3	.230

On base pct. .280 • Slugging pct. .552


Year	avg	gp-gs	ab	r	h	2b	3b	hr	rbi	tb	sig%	bb	hbp	80	gdp	ob%	af	sh	sb-att	po	а	0	fid%
2018	.230	36-30	87	9	20	1	0	9	20	48	.552	5	1	21	0	.280	0	0	2-2	94	4	3	.970
TOTAL	.230	36-30	87	9	20	1	0	9	20	48	.552	5	1	21	0	.280	0	0	2-2	94	4	3	.970

	Hanna Rebar	
MEAN IREEN	So. ▶ 5-8 ▶ R/R San Antonio HS ▶ (Stephen F. Au ▶ Leads the team in slugging percentage (.610	
	(.409), home runs (10) and walks (20)Five walks in the last four games; .600 OBP i	n that span
DateOpponent at UL MonroeFeb 08vs Central ArkansasFeb 09vs UT MartinFeb 16vs Bowling GreenFeb 16vs Rhode IslandFeb 17vs Mount St. Mary'sFeb 18at ElonFeb 24PRAIRLE VIEW A&MFeb 25GRAMBLINGFeb 26GRAMBLINGFeb 27PRAIRLE VIEW A&MMar 03UT ARLINGTONMar 03UT ARLINGTONMar 03NICHOLLSMar 04UT ARLINGTONMar 10CHARLOTTE-1Mar 10CHARLOTTE-2Mar 11CHARLOTTEMar 13PACIFICMar 14IOWA STATE-2Mar 17at UTSA-1Mar 17at UTSA-1Mar 20at BaylorMar 20at BaylorMar 20at Florida Atlantic-1Mar 31at Florida Atlantic-1Mar 32TEXAS SOUTHERN-1Mar 33at Florida Atlantic-1Mar 34at Florida Atlantic-2Mar 31at Florida Atlantic-1Mar 33at Florida Atlantic-1Mar 34at IDUSTON BATTApr 07at Mississippi Valley-1Apr 14at UTEP-2Apr 14at UTEP-2Apr 14at UTEP-2Apr 15at UTEP-2Apr 14at UTEP-1Apr 22FLORIDAINTL-1Apr 22FLORIDAINTL-1Apr 22FLORIDAINTL-1Apr 22FLORIDAINTL-1Apr 22FLORIDAINTL-2TotalsOn base pct .40	Pos AB R H RBI 2B 3B HR BB SB CS HBP SAC SF GDP $^{+}$ of 3 1 1 0	$ \begin{array}{cccccccccccccccccccccccccccccccccccc$

#8 REBAR, Hanna - 2 appearances (All games)

	Date Mar 10 Mar 14	CH	onent ARLOTTE VA STATE		G	s	0.1 0.1	H R 0 0 0 0	ER 0	BB 0 0	SO 0	2B 0 0	3B 0 0	HR 0 0	WP 0 1	вк н 0 0	BP IBE	8 Score 0 4-7 0 3-7	0	-0 -0	0	ERA 0.00 0.00	NP 3 6			
Year	Totals	avg	gp-ga	ab	r	0 h	0.2 2b	0 0 3b	0 hr	0 rbi	1 tb	0 alg	0	0 bb	1 hbp	0	0 (gdp	0 7-14 ob%	0 sf	-0 sh	0 ab-att	0.00	po	а	8	fid%
2017		.213	51-46	122	19	26	3	0	5	20	44	.3	61	21	2	36	0	.338	0	3	3-5		55	0	2	.965
2018		.306	44-44	111	23	34	2	1	10	28	68	.6	13	20	0	23	1	.409	1	2	4.4		51	0	2	.962
TOTAL		.258	95-90	233	42	60	5	1	15	48	112	.4	B1	41	2	59	1	.372	1	5	7-9		106	0	4	.964
Year		era	w-I	арр	ga	cg	sho	sv		ip	h	r	er	bb	80	21	o 3b	hr	1	bf	bavg	wp	hbp	bk	sfa	sha
2018		0.00	0-0	2	0	0	0/0	0	0	.2	0	0	0	0	1	(0 0	0		3	.000	1	0	0	0	0
TOTAL		0.00	0-0	2	0	0	0/0	0	0	.2	0	0	0	0	1	(0 0	0		3	.000	1	0	0	0	0

#GMG





Pitcher

Fr. → 5-11 → R/R Pflugerville, TX → (Hendrickson HS)

- Leads the team in ERA (2.75), opposing BA (.249) and wins (12)
- Pitched three straight complete games
- Her 137 strikeouts are the 2nd most by a freshman in program history

Date Feb 08	Opponent at UL Monroe	GS	1P 4.0	н 2	R 3	ER 3	BB 4	SO	2B 0	3B 0	HR	WP 1	BK HB		B Score	W-L 0-0	Sv	ERA 5.25	NP
Feb 08	vs Central Arkansas	*	2.2	4	2	2	ō	3	2	1	ŏ	ó	ŏ	-	0 4-5	0-0	ŏ	5.25	
Feb 09	vs UT Martin	*	4.2	4	2	5	2	5	4	ò	1	0		2	5-2	1-0	ŏ	4.32	
Feb 16		*	5.1	5	4	4	ő	7	3	ŏ	Ó	ŏ	-	-	2-3	1-0	ŏ	3.36	88
	vs Bowling Green				-	-	2	1	0	U O	0	0		-	0 7-5				71
Feb 16	vs Rhode Island		3.0	3	-	0	4	4	4	4	0	0				2-0	0	2.85	
Feb 18	at Elon		6.0	9	0	6		4	2	1	0	1			0 1-6	2-1	0	3.82	121
Feb 24	GRAMBLING		7.0	2	1	1	1	13	0	0	1	0		-	0 3-1	3-1	0	3.21	98
Feb 25	PRAIRIE VIEW A&M		2.0	2	2	2	3	2	0	0	1	0		-	3-2	3-1	0	3.43	51
Mar 02	UNIVERSITY OF TULS	125	0.2	0	0	0	0	2	0	0	0	1	-	-	0 3-4	3-1	0	3.37	14
Mar 03	UT ARLINGTON	*	4.1	7	3	3	0	4	0	1	0	1	-		0 0-10	3-2	0	3.53	100
Mar 03	NICHOLLS		0.2	1	1	1	0	2	0	0	1	0	0	0	0 1-6	3-2	0	3.64	12
Mar 04	NICHOLLS		3.2	5	2	2	0	5	2	0	0	0	0	1	0 7-10	3-2	0	3.66	69
Mar 10	CHARLOTTE-1	ż	7.0	6	0	0	1	5	2	0	0	0	0	0	0 1-0	4-2	0	3.16	114
Mar 10	CHARLOTTE-2		0.2	2	2	1	1	0	1	0	0	0	0	0	1 4-7	4-2	0	3.25	15
Mar 11	CHARLOTTE	*	3.0	6	3	3	3	1	0	0	0	0	0	0	0 0-4	4-3	0	3.46	86
Mar 13	UCONN	*	7.0	7	2	2	2	5	0	0	0	0	0	0	0 1-2	4-4	0	3.29	127
Mar 14	IOWA STATE-1	*	6.2	12	7	6	2	2	3	1	1	0	0	1 (3-7	4-5	0	3,59	125
Mar 17	at UTSA-1	*	7.0	7	2	2	ō	5	3	Ó	Ó	1	Ő	1	4-2	5-5	Ō	3.44	101
Mar 17	at UTSA-2		0.0	1	1	1	Ő.	õ	õ	Ō	1	Ó	õ	Ó I	6-9	5-5	Ő	3.53	1
Mar 18	at UTSA	*	7.0	3	1	Ó	5	5	ŏ	ŏ	Ó	ŏ		-	2-1	6-5	ŏ	3.23	130
Mar 20	at Baylor	*	6.0	7	2	ŏ	3	2	1	ŏ	ŏ	ŏ	ŏ	õ	1 0-2	6-6	ŏ	3.01	100
Mar 24	LA TECH-1	*	6.0	7	2	ŏ	3	3	2	ŏ	ŏ	1	ŏ	~	6-2	7-6	ŏ	2.82	114
Mar 24	LA TECH-2		1.0	1	5	ŏ	1	ŏ	ñ	ŏ	ŏ	0	ŏ	0	4-3	7-6	ĭ	2.79	17
Mar 25	LATECH	*	0.0	2	3	3	6	ŏ	1	ŏ	1	ŏ	ŏ	1	9-7	7-6	1	3.01	14
Mar 28	TEXAS SOUTHERN-1	*	4.0	2	0	ŏ	1	7	0	ŏ	0	0	ő	1	0 7-0	8-6	- 1	2.89	78
Mar 30	at Florida Atlantic-1		8.0	3	ŏ	ŏ	-	9	0	ŏ	ŏ	ŏ	ŏ	ò	0 1-0	9-6		2.67	130
				0	4	ő	4	97	4	ő	0	0	0	0	2-1	10-6			80
Mar 31	at Florida Atlantic		7.0	4		~	-	10			0	0	0	~			-	2.51	60
Apr 07	at Mississippi Valley		5.0	0	0	0		10	0	0	0	0	-	-	0 11-0	11-6	1	2.41	
Apr 08	at Mississippi Valley-2		3.0	0	0	0		6	0	0	0	U	-	-	0 7-4	12-6	1	2.35	44
Apr 11	HOUSTON BAPTIST		2.0	0	0	0	1	3	0	0	0	0	0	0	9-5	12-6	2	2.31	37
Apr 14	at UTEP-1		3.1	9	6	5	1	5	2	0	0	0	0	0	0 8-11	12-6	2	2.52	76
Apr 15	at UTEP		6.0	6	4	1	1	2	1	0	1	0	0	0	0 3-4	12-7	2	2.46	87
Apr 18	ABILENE CHRISTIAN	*	7.0	2	3	3	1	2	1	0	0	0	0	1	0 1-3	12-8	2	2.49	83
Apr 22	FLORIDA INTL2	*	7.0	10	8	8	3	6	0	1	1	0		-	3-8	12-9	2	2.75	131
Totals		23	147.2	141	71	58	50	137	30	5	9	6	0 1	1	2138-148	12-9	2	2.75	5.08

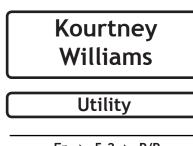
Year	era	w-i	арр	ga	cg	sho	sv	ip	h	r	er	bb	80	2b	3b	hr	bf	bavg	wp	hbp	bk	əfa	sha
2018	2.75	12-9	34	23	12	3/1	2	147.2	141	71	58	50	137	30	5	9	645	.249	6	11	0	2	16
TOTAL	2.75	12-9	34	23	12	3/1	2	147.2	141	71	58	50	137	30	5	9	645	.249	6	11	0	2	16

										Bri Val											
							C			Inf	ielo	ł									
							_	El P		► 5 TX ►			R ke HS	5)							
	17		Dis		2-5				-		-		Rhod strict						′ear		
Date Feb 08 Feb 16 Feb 18 Feb 24 Mar 03 Mar 13 Mar 13 Mar 18 Mar 28 Mar 30 Apr 07 Apr 08 Apr 14 Apr 14 Apr 15 Apr 22 Totals	Opponent vs Central Arkansas vs Rhode Island at Elon PRAIRIE VIEW A&M UT ARLINGTON PACIFIC at UTSA TEXAS SOUTHERN-1 at Florida Atlantic-2 at Mississippi Valley at Mississippi Valley-2 at UTEP-1 at UTEP-1 at UTEP-2 at UTEP FLORIDA INTL1	Pos pr/3b *3b ph 3b ph *3b 3b *3b 3b *3b 3b *3b 3b *3b 3b *3b 3b *3b 4ds	AB 1201113102221201 18	R020000101100006	H0100001000000000000000000000000000000	RBI 000000000000000000000000000000000000	2B 000000000000000000000000000000000000	3B000000000000000000000000000000000000	HROOCOOOOOOOOOOOOOOOOOOOOOOOOOOOOOOOOOO	BB 0 1 1 0 0 0 0 0 0 0 0 0 0 0 0 0 0 0 0	SB 000000000000000000000000000000000000	CS 000000000000000000000000000000000000	HBP 9 0 0 0 0 0 0 0 0 0 0 0 0 0 0 0 0 0 0 0	SAC 0 0 0 0 0 0 0 0 0 0 0 0 0 0 0 0 0 0 0	SF 000000000000000000000000000000000000	GDP 0 0 0 0 0 0 0 0 0 0 0 0 0 0 0 0 0 0 0	K000011000100015	P0000000000000000000000000000000000000	A0200001100110107	E0000000000000000000000000000000000000	Avg .000 .333 .250 .200 .167 .222 .200 .200 .200 .167 .143 .133 .118 .111 .111

On base pct. .273 • Slugging pct. .111

Year	avg	gp-ga	ab	r	h	2b	3b	hr	rbi	tb	alg%	bb	hbp	80	gdp	ob%	af	sh	sb-att	ро	а	0	fid%
2018	.111	15-4	18	6	2	0	0	0	0	2	.111	3	1	5	0	.273	0	0	0-0	1	7	2	.800
TOTAL	.111	15-4	18	6	2	0	0	0	0	2	.111	3	1	5	0	.273	0	0	0-0	1	7	2	.800





Fr. \blacktriangleright 5-2 \blacktriangleright R/R Keller, TX \flat (Keller HS)

- Batting .429 (6-14) with seven runs and three RBI in last eight app.
- Set or tied career single-game highs in hits (2), runs (2) and RBI (1) on two occasions vs. Mississippi Valley

Date	Opponent	Pos	AB	R	H		2B	3B	HR	BB	SB	CS				GDP	K	PO	A	E	Avg
Feb 08	at UL Monroe	ph *2b	-	0	0	0	0	0	0	0	0	0	0	0	0	0	0	0	0		.000
Feb 09	vs UT Martin	ZD	4	4	-	0	0	0	0	1	0	0	0	0	v v	0	0	0		0	.333
Feb 16	vs Bowling Green	*dh	0	1	U	Ų	0	U	0	U	U.	0	U	0	U	0	2	U	0	0	.125
Feb 17	vs Mount St. Mary's	*SS	3	0	1	1	0	U	0	0	0	0	0	0	0	0	0	1	3	0	.182
Feb 18	at Elon	ph *2b	1	0	1	0	0	0	0	0	0	0	0	0	0	0	0	0	0	0	.250
Feb 24	PRAIRIE VIEW A&M	*20	3	1	2	1	0	0	1	0	1	0	0	0	0	0	0	2	1	0	.333
Feb 24	GRAMBLING	*2b	3	0	0	0	0	0	0	0	0	0	0	0	0	0	0	1	0	0	.278
Feb 25	GRAMBLING	*2b/ss	3	1	0	1	0	0	0	0	0	0	0	0	0	0	0	1	2	1	.238
Mar 02	UNIVERSITY OF TULS	ph	0	0	0	0	0	0	0	1	1	0	0	0	0	0	0	0	0	0	.238
Mar 03	UT ARLINGTON	*2b	2	0	0	0	0	0	0	0	0	0	0	0	0	0	0	1	0	1	.217
Mar 04	NICHOLLS	ph	1	0	0	0	0	0	0	0	0	0	0	0	0	0	1	0	0	0	.208
Mar 10	CHARLOTTE-2	ph/2b	1	0	0	0	0	0	0	0	0	0	0	0	0	0	0	0	0	0	.200
Mar 13	PACIFIC	*2b	2	0	0	0	0	0	0	0	0	0	0	0	0	0	1	2	1	0	.185
Mar 13	UCONN	ph	0	0	0	0	0	0	0	0	0	0	0	1	0	0	0	0	0	0	.185
Mar 20	at Baylor	pr	0	0	0	Ö	0	0	0	0	Ó	0	0	0	0	Ö	0	Ō	0	0	.185
Mar 24	LA TÉCH-1	ph	Ō	0	0	Ō	Ő	0	Ō	Ō	0	0	Ō	1	0	0	Ō	Ō	Ō	Ō	.185
Mar 24	LA TECH-2	*2b	2	Ő	õ	õ	Õ	Õ	õ	Ō	Õ	õ	Õ	Ó	õ	õ	õ	õ	2	1	.172
Mar 25	LA TECH	ph	õ	1	õ	õ	ŏ	Õ	õ	ŏ	õ	ŏ	Ĩ	ŏ	Ő	õ	ŏ	õ	õ	Ó	.172
Mar 28	TEXAS SOUTHERN-1	2b	2	ó	1	ŏ	ŏ	ŏ	ŏ	ŏ	õ	ŏ	ó	ŏ	ŏ	ŏ	ŏ	ĭ	ĭ	ŏ	.194
Mar 30	at Florida Atlantic-2	pr/2b	1	ŏ	Ó	ŏ	ŏ	ŏ	ŏ	ŏ	ŏ	ŏ	ŏ	ŏ	ŏ	ŏ	ŏ	ó	ó	ŏ	.188
Apr 04	SAM HOUSTON STAT	prize	ó	ŏ	ŏ	ŏ	ŏ	ŏ	ŏ	ŏ	ŏ	ŏ	ŏ	ŏ	ŏ	ŏ	ŏ	ŏ	ŏ	ŏ	.188
Apr 07	at Mississippi Valley	2b	ă	ž	ž	ĭ	ŏ	ŏ	ŏ	ŏ	1	ŏ	ŏ	ŏ	ŏ	ŏ	ŏ	ŏ	1	ŏ	.229
Apr 08	at Mississippi Valley-1	*2b	Ă	5	5	- 1	ŏ	ň	ŏ	ŏ	1	ŏ	ŏ	ŏ	ŏ	ň	1	1	1	ŏ	.256
Apr 08	at Mississippi Valley-2	ph/dh	4	4	4		ŏ	ŏ	ŏ	ŏ		0	ŏ	ŏ	1	ň	0	0	6	ŏ	.275
Apr 14	at UTEP-2		4		0	0	N N	0		0	0	0	0	0	-	0	4	No.	0	ŏ	.268
Apr 14		ph	-	0	0	0	0	0	U N	0	0	0	0	0	0	0		0	0		.200
Apr 15	at UTEP	pr	0		0	0	U.	0	0	0	0	0	0	0	0	0	0	0	0	0	.268
Apr 18	ABILENE CHRISTIAN	*2b	1	1	U	U	0	U	0	1	U	0	U	0	U	0	0	4	1	0	.262
Apr 22	FLORIDA INTL1	ph *2b	1	0	0	Ų	0	U	0	0	0	0	0	0	0	0	0	0	0	0	.256
Apr 22	FLORIDA INTL2	~20	3	1	1	1	0	0	0	0	0	0	0	0	0	0	0	0	0	0	.261
Totals		12gs	46	13	12	6	0	0	1	3	4	0	1	2	1	0	6	12	14	3	.261

On base pct. .314 . Slugging pct. .326

Year	avg	gp-gs	ab	r	h	2b	3b	hr	rbi	tb	alg%	bb	hbp	80	gdp	ob%	sf	sh	ab-att	ро	а	e	fid%
2018	.261	29-12	46	13	12	0	0	1	6	15	.326	3	1	6	0	.314	1	2	4.4	12	14	3	.897
TOTAL	.261	29-12	46	13	12	0	0	1	6	15	.326	3	1	6	0	.314	1	2	4.4	12	14	3	.897

SITUATION RECORDS

Score by innings North Texas Opponents	s 1 32 32	2 35 19	3 25 36	4 33 27	5 35 35	6 34 30	7 9 26	8 5 4	9 0 1	Total 208 210	
No Vs 5	ord when Overa Conference Home game Away game Neutral site Day game Night game /s Left starte 1-Run game 2-Run game 5+Run game Extra inning Shutout	ll 2 eessessrrsssss	22-2 8-9 14-14 12-13 7-6 3-3 19-18 3-1 1- 21-22 7-6 4-3 5-6 2-3	9438285126382		Ορ		After After Hit 0 h 1 . 2+ h	4 lead trail t 5 lead trail trail trail ome ru ome ru ome ru	ing ied ing ied ing ied uns run uns	14-3 2-14 6-6 17-3 1-17 2-2 18-2 0-18 1-1 4-11 8-8 10-4 15-11
	oring 0-2 run 3-5 run 6-9 run 10+ run	S S	4-9 5-10 11-3 2-3	0 3				1 Mad	home r 2+ + e 0 err 1 er 2+ err	run IRs ors ror	5-7 2-5 4-7 10-10 8-6
	nent 0-2 run 3-5 run 6-9 run 10+ run	S S	14- 5- 3- 0-	7 7			• •	. mad	e 0 erro 1 er 2+ erro	ors ror	6-9 7-8 9-6
Opp.	l in 1st inning scored in 1s Scores firs p. scores firs	st st	10-4 5- 14- 8-10	7 7				hit by	oppone oppone s are t	ent	18-1 4-19 0-3
	am scores: 1 2 -4 2-1	3 2-5	2 2-		5 1-1	6 2-		7 4-1	8 0-1	9 5-0	10+ 2-1
	ponent sco 1 2 -0 5-2	res: 3 2-2	4 1-		5 2-1	6 1-		7 1-2	8 1-1	9 0-1	10+ 0-7
	ading after: 2 3 2-3 12-4	4 14-3		5 -3	6 18-2						
Record when tra Inn. 1 2 W-L 4-7 5	2 3	4 2-14		5 17	6 0-18						
	ed after: 2 3 11 7-7	4 6-6	5 2-	; ·2	6 1-1						
Current losing stro Longest winning s Longest losing str	streak: 5										
Home attendance Away attendance Total attendance:	: 3357(1	7 dat	tes a	va =	19	7)					

TEAM ANALYSIS

			vs left		varight	Ĩ.	w/n	unners	w/	bases	empty	w/b	ases	oaded		asle	adoff	fly	gnd	fly/
Player	h	ab	avg	h		h	ab	avg	h	ab	avg	h	ab	avg	rch	ops	pct	out	out	gnd
16 BLAGG, Grace	0	0	.000	2	9 .222	2	6	.333	0	3	.000	1	1	1.000	0	2	.000	2	4	0.5
4 CLARK, Katie	3	6	.500		31 .366	18	49	.367	33	88	.375	1	5	.200	29	63	.460	35	40	0.9
5 GASTELO, Sally	0	2	.000		79 .291	11	45	.244	12	36	.333	0	3	.000	6	14	.429	18	26	0.7
14 GERECKE, Hannah	1	2	.500		58 .224	5		.156	9	28	.321	0	3	.000	2	8	.250	22	16	1.4
0GRAHMANN, Camille	0	2	.000		52 .250	3	22	.136	10	32	.313	0	1	.000	17	25	.680	9	20	0.4
6 GREGORY, Lacy	2	6	.333	39 1	26 .310	25	69	.362	16	63	.254	2	7	.286	14	28	.500	41	40	1.0
2 GREGORY, Lindsay	2	7	.286	31 1	08 .287	17	54	.315	16	61	.262	2	3	.667	7	22	.318	45	33	1.4
9 HOLGUIN, Miranda	0	1	.000	4	20 .200	4	9	.444	0	12	.000	0	1	.000	2	6	.333	5	3	1.7
21 MAKAWE, Rhylie	1	4	.250	28	98 .286	19	55	.345	10	47	.213	2	6	.333	12	31	.387	29	31	0.9
11OCHOTNICKI, Nicole	2	8	.250	37 1	27 .291	21	71	.296	18	64	.281	1	5	.200	9	20	.450	33	45	0.7
3 PERELLA, Harley	2	4	.500	17	79 .215	7	45	.156	12	38	.316	1	5	.200	6	15	.400	23	28	0.8
18 REA, Sam	2	5	.400	18	82 .220	12	48	.250	8	39	.205	1	2	.500	5	17	.294	21	23	0.9
8 REBAR, Hanna	0	3	.000	34 1	08 .315	19	54	.352	15	57	.263	2	6	.333	15	28	.536	34	20	1.7
17 VALDEZ, Briana	0	0	.000	2	18 .111	1	7	.143	1	11	.091	0	2	.000	3	6	.500	5	5	1.0
15 WILLIAMS, Kourtney	0	3	.000		43 .279	8	29	.276	4	17	.235	0	5	.000	5	12	.417	14	15	0.9
Totals	15	53	283	321 11	38 .282	172	595	289	164	596	275	13	55	.236	132	297	.444	335	349	1.0
Opponents	0	0	.000	351 12	241 _283	184	624	295	167	617	271	14	33	.424	101	302	.334	334	343	1.0
						8		1												
]			Ĭ		w/runners			ron3rd					SL	Iccess	2-	rnrs				
	. 1	oinch	hitting		v/runners oringpos			ron3rd T 2 out		with	2 outs		1.7.5	iccess	2- out	rnrs adv	rnrs	rch	rch	
Player	h	ab	avg	inso h	oringpos ab avg			T2 out	h	ab	avg	adv	advru ops	pct	out	adv v/out	lob	rch err	fc	kl
16 BLAGG, Grace	2	ab 3	avg	inso h 2	oringpos ab avg 633	rbi 1	and L ops	T 2 out pct 1.000	1	ab 4	avg .250	adv 6	advru ops 9	nners pct .667	out rbiv	adv v/out 4	lob 4	err 1	fc 0	1
16 BLAGG, Grace 4 CLARK, Katie	h	ab 3 1	avg .000 1.000	inso h 2 12	oringpos ab avg 6.333 30.400	rbi 1 5	and L ops 1 8	T2 out pct 1.000 .625	1 14	ab 4 34	avg .250 .412	adv 6 32	advru ops 9 58	nners pct .667 .552	out rbiv 1 5	adv v/out 4 10	10b 4 24	err 1 6	fc 0 7	kl 1 3
16 BLAGG, Grace 4 CLARK, Katie 5 GASTELO, Sally	h	ab 3 1 10	avg .000 1.000 .100	inso h 2 12 6	oringpos ab avg 6.333 30.400 27.222	rbi 1 5 2	and L ops 1 8 7	T2 out pct 1.000 .625 .286	1 14 9	ab 4 34 32	avg .250 .412 .281	adv 6 32 18	advru ops 9 58 47	nners pct .667 .552 .383	out rbiv 1 5 5	adv v/out 4 10 2	10b 4 24 15	err 1 6 3	fc 0 7 4	1 3 1
16 BLAGG, Grace 4 CLARK, Katie 5 GASTELO, Sally 14 GERECKE, Hannah	h	ab 3 1 10 5	avg .000 1.000 .100 .200	inso h 2 12 6 2	coringpos ab avg 6.333 30.400 27.222 21.095	rbi 1 5 2 1	and L ops 1 8 7 5	T2 out pct 1.000 .625 .286 .200	1 14 9 4	ab 4 34 32 25	avg .250 .412 .281 .160	adv 6 32 18 15	advru ops 9 58 47 38	nners pct .667 .552 .383 .395	out rbiv 1 5 5	adv w/out 4 10 2 2	10b 4 24 15 24	err 1 6 3 2	fc 0 7	1 3 1 5
16 BLAGG, Grace 4 CLARK, Kate 5 GASTELO, Sally 14 GERECKE, Hannah 0 GRAHMANN, Camille	h 0 1 1 1	ab 3 1 10 5 4	avg .000 1.000 .100 .200 .250	inso h 2 12 6 2 2	coringpos ab avg 6 .333 30 .400 27 .222 21 .095 16 .125	rbi 1 5 2 1 0	and L ops 1 8 7 5 1	T2 out pct 1.000 .625 .286 .200 .000	1 14 9 4 2	ab 4 34 32 25 19	avg .250 .412 .281 .160 .105	adv 6 32 18 15 9	advru ops 9 58 47 38 28	nners pct .667 .552 .383 .395 .321	out rbiv 1 5 5 5 1 0	adv w/out 4 10 2 2 6	10b 4 24 15 24 20	err 1 6 3 2 4	fc 0 7 4 3	1 3 1 5 5
16 BLAGG, Grace 4 CLARK, Kate 5 GASTELO, Sally 14 GERECKE, Hannah 0 GRAHMANN, Camille 6 GREGORY, Lacy	h 0 1 1 1 0	ab 3 1 10 5 4 0	avg .000 1.000 .100 .200 .250 .000	inso h 2 12 6 2 2 2 19	coringpos ab avg 6 .333 30 .400 27 .222 21 .095 16 .125 51 .373	rbi 1 5 2 1 0 5	and L ops 1 8 7 5 1 9	T2 out pct 1.000 .625 .286 .200 .000 .556	1 14 9 4 2 14	ab 4 34 32 25 19 57	avg .250 .412 .281 .160 .105 .246	adv 6 32 18 15 9 39	advru 9 58 47 38 28 78	nners <u>pct</u> .667 .552 .383 .395 .321 .500	out rbiv 1 5 5 1 0 14	adv v/out 4 10 2 2 6 11	10b 4 24 15 24 20 38	err 1 6 3 2 4 5	fc 0 7 4 3 1 4	1 3 1 5 5 3
16 BLAGG, Grace 4 CLARK, Katie 5 GASTELO, Sally 14 GERECKE, Hannah 0 GRAHMANN, Camille 6 GREGORY, Lacy 2 GREGORY, Lindsay	h 0 1 1 1 1 0 0	ab 3 10 5 4 0	avg .000 1.000 .100 .200 .250 .000 .000	inso h 2 12 6 2 2 19 12	coringpos ab avg 6 .333 30 .400 27 .222 21 .095 16 .125 51 .373 36 .333	rbi 1 5 2 1 0 5 5	and L ops 1 8 7 5 1 9 11	T2 out pct 1.000 .625 .286 .200 .000 .556 .455	1 14 9 4 2 14 10	ab 4 34 32 25 19 57 28	avg 250 412 281 160 105 246 357	adv 6 32 18 15 9 39 35	ops 9 58 47 38 28 78 70	nners pct .667 .552 .383 .395 .321 .500 .500	out rbiv 5 5 1 0 14 7	adv w/out 4 10 2 2 6 11 18	10b 4 24 15 24 20 38 15	err 1 6 3 2 4 5 2	fc 0 7 4 3 1 4 3	1 3 1 5 5 3 7
16 BLAGG, Grace 4 CLARK, Katie 5 GASTELO, Sally 14 GERECKE, Hannah 0 GRAHMANN, Camille 6 GREGORY, Lacy 2 GREGORY, Lindsay 9 HOLGUIN, Miranda	h 0 1 1 1 0	ab 3 1 10 5 4 0	avg .000 1.000 .100 .200 .250 .000 .000 .000	inso h 2 12 6 2 2 19 12 3	coringpos ab avg 6 .333 30 .400 27 .222 21 .095 16 .125 51 .373 36 .333 7 .429	rbi 1 5 2 1 0 5 5 5	and L ops 1 8 7 5 1 9 11 4	T 2 out pct 1.000 .625 .286 .200 .000 .556 .455 .250	1 14 9 4 2 14 10 3	ab 4 34 32 25 19 57 28 6	avg .250 .412 .281 .160 .105 .246 .357 .500	adv 6 32 18 15 9 39 35 5	advru 9 58 47 38 28 78 70 9	nners pct .667 .552 .383 .395 .321 .500 .500 .556	out rbiv 5 5 1 0 14 7 2	adv <u>v/out</u> 4 10 2 2 6 11 18 0	lob 4 24 15 24 20 38 15 2	err 1 6 3 2 4 5 2 4	fc 0 7 4 3 1 4 3 0	1 3 1 5 3 7 3
16 BLAGG, Grace 4 CLARK, Katie 5 GASTELO, Sally 14 GERECKE, Hannah 0 GRAHMANN, Camille 6 GREGORY, Lacy 2 GREGORY, Lindsay 9 HOLGUIN, Miranda 21 MAKAWE, Rhylie	h 0 1 1 1 0 0 0	ab 3 1 10 5 4 0 0 0 0	avg .000 1.000 .200 .250 .000 .000 .000 1.000	inso h 2 12 6 2 2 19 12 3 13	coringpos ab avg 6 .333 30 .400 27 .222 21 .095 16 .125 51 .373 36 .333 7 .429 35 .371	rbi 1 5 2 1 0 5 5 5 1 5	and L ops 1 8 7 5 1 9 11 4 9	T 2 out pct 1.000 .625 .286 .200 .000 .556 .455 .250 .556	1 14 9 4 2 14 10 3 9	ab 4 34 32 25 19 57 28 6 34	avg .250 .412 .281 .160 .105 .246 .357 .500 .265	adv 6 32 18 15 9 39 35 5 35	advru 9 58 47 38 28 78 78 70 9 66	nners pct .667 .552 .383 .395 .321 .500 .500 .556 .530	out 1 5 5 1 0 14 7 2 6	adv <u>v/out</u> 4 10 2 2 6 11 18 0 6	lob 4 24 15 24 20 38 15 2 29	err 1 6 3 2 4 5 2 4 5 2 4 4	fc 0 7 4 3 1 4 3 0 5	1 3 1 5 5 3 7 3 4
16 BLAGG, Grace 4 CLARK, Katie 5 GASTELO, Sally 14 GERECKE, Hannah 0 GRAHMANN, Camille 6 GREGORY, Lacy 2 GREGORY, Lindsay 9 HOLGUIN, Miranda 21 MAKAWE, Rhylie 11 OCHOTNICKI, Nicole	h 0 1 1 1 0 0 0 0	ab 3 1 10 5 4 0 0 0 1 0	avg .000 1.000 .100 .200 .250 .000 .000 .000 1.000 .000	inso h 2 12 6 2 2 19 12 3 13 13	coringpos ab avg 6 .333 30 .400 27 .222 21 .095 16 .125 51 .373 36 .333 7 .429 35 .371 44 .318	rbi 1 5 2 1 0 5 5 1 5 6	and L ops 1 8 7 5 1 9 11 4 9 13	T 2 out pct 1.000 .625 .286 .200 .000 .556 .455 .250 .556 .462	1 14 9 4 2 14 10 3 9 12	ab 4 34 32 25 19 57 28 6 34 42	avg .250 .412 .281 .160 .105 .246 .357 .500 .265 .286	adv 6 32 18 15 9 39 35 5 35 47	advru 9 58 47 38 28 78 70 9 66 87	nners pct .667 .552 .383 .395 .321 .500 .500 .556 .530 .540	out rbiv 1 5 5 1 0 14 7 2 6 8	adv <u>v/out</u> 4 10 2 2 6 11 18 0 6 20	lob 4 24 15 24 20 38 15 2 29 16	err 1 6 3 2 4 5 2 4	fc 0 7 4 3 1 4 3 0 5 7	1 3 1 5 5 3 7 3 4
16 BLAGG, Grace 4 CLARK, Katie 5 GASTELO, Sally 14 GERECKE, Hannah 0 GRAHMANN, Camille 6 GREGORY, Lacy 2 GREGORY, Lindsay 9 HOLGUIN, Miranda 21 MAKAWE, Rhylie	h 0 1 1 1 0 0 0 0 0	ab 3 1 10 5 4 0 0 0 1 0 0	avg .000 1.000 .100 .200 .250 .000 .000 .000 1.000 .000 .000	inso h 2 12 6 2 2 19 12 3 13 13 14 6	coringpos ab avg 6 .333 30 .400 27 .222 21 .095 16 .125 51 .373 36 .333 7 .429 35 .371 44 .318 33 .182	rbi 1 5 2 1 0 5 5 5 1 5 6 0	and L ops 1 8 7 5 1 9 11 4 9 13 3	T 2 out pct 1.000 .625 .286 .200 .000 .556 .455 .250 .556 .462 .000	1 14 9 4 2 14 10 3 9 12 7	ab 4 34 32 25 19 57 28 6 34 42 30	avg .250 .412 .281 .160 .105 .246 .357 .500 .265 .286 .233	adv 6 32 18 15 9 39 35 5 35 47 19	advru 9 58 47 38 28 78 70 9 66 87 50	nners pct .667 .552 .383 .395 .321 .500 .500 .556 .530 .540 .380	out rbiv 1 5 5 1 0 14 7 2 6 8 4	adv <u>v/out</u> 4 10 2 2 6 11 18 0 6 20 10	lob 4 24 15 24 20 38 15 2 29 16 27	err 1 6 3 2 4 5 2 4 5 2 4 4 4 4 1	fc 0 7 4 3 1 4 3 0 5 7 5	1 3 1 5 5 3 7 3 4 4 2
16 BLAGG, Grace 4 CLARK, Katie 5 GASTELO, Sally 14 GERECKE, Hannah 0 GRAHMANN, Camille 6 GREGORY, Lacy 2 GREGORY, Lindsay 9 HOLGUIN, Miranda 21 MAKAWE, Rhylie 11 OCHOTNICKI, Nicole	h 0 1 1 1 0 0 0 0	ab 3 1 10 5 4 0 0 0 1 0 0 6	avg .000 1.000 .100 .200 .250 .000 .000 .000 1.000 .000 .000 .000	inso h 2 12 6 2 2 2 19 12 3 13 13 14 6 8	coringpos ab avg 6 .333 30 .400 27 .222 21 .095 16 .125 51 .373 36 .333 7 .429 35 .371 44 .318 33 .182 27 .296	rbi 1 5 2 1 0 5 5 1 5 6	and L ops 1 8 7 5 1 9 11 4 9 13 3 3	T 2 out pct 1.000 .625 .286 .200 .000 .556 .455 .250 .556 .462 .000 .667	1 14 9 4 2 14 10 3 9 12 7 6	ab 4 34 32 25 19 57 28 6 34 42 30 29	avg .250 .412 .281 .160 .105 .246 .357 .500 .265 .286 .233 .207	adv 6 32 18 15 9 39 35 5 35 5 35 47 19 21	advru 9 58 47 38 28 78 70 9 66 87 50 51	nners pct .667 .552 .383 .395 .321 .500 .500 .556 .530 .540 .380 .380 .412	out 1 5 5 1 0 14 7 2 6 8 4 4	adv 4 10 2 2 6 11 18 0 6 20 10 3	lob 4 24 15 24 20 38 15 2 29 16 27 23	err 1 6 3 2 4 5 2 4 5 2 4 4 4 4 1 2	fc 0 7 4 3 1 4 3 0 5 7 5 5	1 3 1 5 5 3 7 3 4 4 2 8
16 BLAGG, Grace 4 CLARK, Katie 5 GASTELO, Sally 14 GERECKE, Hannah 0 GRAHMANN, Camille 6 GREGORY, Lacy 2 GREGORY, Lindsay 9 HOLGUIN, Mirranda 21 MAKAWE, Rhylie 11 OCHOTNICKI, Nicole 3 PERELLA, Harley	h 0 1 1 1 0 0 0 1 0 0 1 0 0	ab 3 1 10 5 4 0 0 0 1 0 0 6 0	avg .000 1.000 .100 .200 .250 .000 .000 1.000 .000 .000 .000 .167 .000	inso h 2 12 6 2 2 19 12 3 13 13 14 6 8 15	coringpos ab avg 6 .333 30 .400 27 .222 21 .095 16 .125 51 .373 36 .333 7 .429 35 .371 44 .318 33 .182 27 .296 36 .417	rbi 1 5 2 1 0 5 5 1 5 6 0 2 6	and L ops 1 8 7 5 1 9 11 4 9 13 3 3 11	T 2 out pct 1.000 .625 .286 .200 .000 .556 .455 .250 .556 .462 .000 .667 .545	1 14 9 4 2 14 10 3 9 12 7 6 11	ab 4 34 32 25 19 57 28 6 34 42 30 29 40	avg .250 .412 .281 .160 .105 .246 .357 .500 .265 .286 .233 .207 .275	adv 6 32 18 15 9 39 35 5 35 47 19 21 27	advru 9 58 47 38 28 78 70 9 66 87 50 51 60	nners pct .667 .552 .383 .395 .321 .500 .500 .556 .530 .540 .380 .412 .450	out 1 5 5 1 0 14 7 2 6 8 4 4 4	adv 4 10 2 2 6 11 18 0 6 20 10 3 4	lob 4 24 15 24 20 38 15 2 29 16 27 23 24	err 1 6 3 2 4 5 2 4 5 2 4 4 4 4 1 2 3	fc 0 7 4 3 1 4 3 0 5 7 5 5 2	1 3 1 5 5 3 7 3 4 4 2 8 6
16 BLAGG, Grace 4 CLARK, Katie 5 GASTELO, Sally 14 GERECKE, Hannah 0 GRAHMANN, Camille 6 GREGORY, Lacy 2 GREGORY, Lindsay 9 HOLGUIN, Mirranda 21 MAKAWE, Rhylie 11 OCHOTNICKI, Nicole 3 PERELLA, Harley 18 REA, Sam	h 0 1 1 1 1 0 0 0 1 0 0 1 0 0	ab 3 1 10 5 4 0 0 0 1 0 0 6 0 3	3vg 000 1.000 200 250 000 000 000 1.000 000 000 .000 .000	inso h 2 12 6 2 19 12 3 13 14 6 8 15 0	coringpos ab avg 6 333 30 400 27 222 21 .095 16 .125 51 .373 36 .333 7 .429 35 .371 44 .318 33 .182 27 .296 36 .417 4 .000	rbi 1 5 2 1 0 5 5 5 5 1 5 6 0 2 6 0 2 0	and L ops 1 8 7 5 1 9 11 4 9 13 3 3 11 3	T 2 out pct 1.000 .625 .286 .200 .000 .556 .455 .250 .556 .462 .000 .667 .545 .000	1 14 9 4 2 14 10 3 9 12 7 6 11 0	ab 4 34 32 25 19 57 28 6 34 42 30 29 40 2	avg .250 .412 .281 .160 .105 .246 .357 .500 .265 .286 .233 .207 .275 .000	adv 6 32 18 15 9 39 35 5 35 5 35 47 19 21 27 3	advru 9 58 47 38 28 78 70 9 66 87 50 51 60 9	nners 667 552 383 395 321 500 500 556 530 540 380 412 450 333	out rbi 5 5 1 0 14 7 2 6 8 4 4 4 0	adv 4 10 2 2 6 11 18 0 6 20 10 3 4 0	lob 4 24 15 24 20 38 15 2 29 16 27 23 24 24 2	err 1 6 3 2 4 5 2 4 5 2 4 4 4 1 2 3 1	fc 0 7 4 3 1 4 3 0 5 7 5 5 2 1	1 3 1 5 5 3 7 3 4 4 2 8 6 2
16 BLAGG, Grace 4 CLARK, Katie 5 GASTELO, Sally 14 GERECKE, Hannah 0 GRAHMANN, Camille 6 GREGORY, Lacy 2 GREGORY, Lindsay 9 HOLGUIN, Miranda 21 MAKAWE, Rhylie 11 OCHOTNICKI, Nicole 3 PERELLA, Harley 18 REA, Sam 8 REBAR, Hanna	h 0 1 1 1 0 0 0 1 0 0 1 0 0	ab 3 1 10 5 4 0 0 0 1 0 0 6 0	avg .000 1.000 .100 .200 .250 .000 .000 1.000 .000 .000 .000 .167 .000	inso h 2 12 6 2 19 12 3 13 14 6 8 15 0	coringpos ab avg 6 .333 30 .400 27 .222 21 .095 16 .125 51 .373 36 .333 7 .429 35 .371 44 .318 33 .182 27 .296 36 .417	rbi 1 5 2 1 0 5 5 1 5 6 0 2 6	and L ops 1 8 7 5 1 9 11 4 9 13 3 3 11 3	T 2 out pct 1.000 .625 .286 .200 .000 .556 .455 .250 .556 .462 .000 .667 .545	1 14 9 4 2 14 10 3 9 12 7 6 11	ab 4 34 32 25 19 57 28 6 34 42 30 29 40	avg .250 .412 .281 .160 .105 .246 .357 .500 .265 .286 .233 .207 .275	adv 6 32 18 15 9 39 35 5 35 47 19 21 27	advru 9 58 47 38 28 78 70 9 66 87 50 51 60	nners pct .667 .552 .383 .395 .321 .500 .500 .556 .530 .540 .380 .412 .450	out 1 5 5 1 0 14 7 2 6 8 4 4 4	adv 4 10 2 2 6 11 18 0 6 20 10 3 4	lob 4 24 15 24 20 38 15 2 29 16 27 23 24	err 1 6 3 2 4 5 2 4 5 2 4 4 4 4 1 2 3	fc 0 7 4 3 1 4 3 0 5 7 5 5 2	1 3 1 5 5 3 7 3 4 4 2 8 6
16 BLAGG, Grace 4 CLARK, Katie 5 GASTELO, Sally 14 GERECKE, Hannah 0 GRAHMANN, Camille 6 GREGORY, Lacy 2 GREGORY, Lindsay 9 HOLGUIN, Miranda 21 MAKAWE, Rhylie 11 OCHOTNICKI, Nicole 3 PERELLA, Harley 18 REA, Sam 8 REBAR, Hanna 17 VALDEZ, Briana	h 0 1 1 1 1 0 0 0 1 0 0 1 0 0	ab 3 1 10 5 4 0 0 0 1 0 0 6 0 3	3vg 000 1.000 200 250 000 000 000 1.000 000 000 .000 .000	inso h 12 6 2 19 12 3 13 13 14 6 8 15 0 7	coringpos ab avg 6 333 30 400 27 222 21 .095 16 .125 51 .373 36 .333 7 .429 35 .371 44 .318 33 .182 27 .296 36 .417 4 .000	rbi 1 5 2 1 0 5 5 5 5 1 5 6 0 2 6 0 2 0	and L ops 1 8 7 5 1 9 11 4 9 13 3 3 11 3 6	T 2 out pct 1.000 .625 .286 .200 .000 .556 .455 .250 .556 .462 .000 .667 .545 .000	1 14 9 4 2 14 10 3 9 12 7 6 11 0	ab 4 34 32 25 19 57 28 6 34 42 30 29 40 2	avg .250 .412 .281 .160 .105 .246 .357 .500 .265 .286 .233 .207 .275 .000	adv 6 32 18 15 9 39 35 5 35 5 35 47 19 21 27 3	advru 9 58 47 38 28 78 70 9 66 87 50 51 60 9	nners 667 552 383 395 321 500 500 556 530 540 380 412 450 333	out rbi 5 5 1 0 14 7 2 6 8 4 4 4 0	adv 4 10 2 2 6 11 18 0 6 20 10 3 4 0	lob 4 24 15 24 20 38 15 2 29 16 27 23 24 24 2	err 1 6 3 2 4 5 2 4 5 2 4 4 4 1 2 3 1	fc 0 7 4 3 1 4 3 0 5 7 5 5 2 1	1 3 1 5 5 3 7 3 4 4 2 8 6 2

	Ĩ.		vs left		v	sright		w/ru	Inners	w	bases	empty		val	eadoff		with	2outs	fly	gnd	fly/	
Player	h	ab	avg	h	ab	avg	h	ab	avg	h	ab	avg	rch	ops	pct	h	ab	avg	out	out	gnd g	gdp
12LINDSEY, Ally	10	23	.435	25	85	.294	23	63	.365	12	45	.267	10	23	.435	15	39	.385	29	28	1.0	0
20 PRIEST, Maria	47	161	.292	128	403	.318	91	295	.308	84	269	.312	47	130	.362	50	187	.267	109	215	0.5	0
8 REBAR, Hanna	0	0	.000	0	3	.000	0	3	.000	0	0	.000	0	0	.000	0	3	.000	0	2	0.0	0
7 TRAUTWEIN, Hope	62	183	.339	79	383	.206	70	263	.266	71	303	.234	44	149	.295	49	190	.258	196	98	2.0	0
Totals	119	367	.324	232	874	265	184	624	295	167	617	271	101	302	.334	114	419	.272	334	343	1.0	0
Opponents	44	189	.233	292	1002	.291	172	595	289	164	596	275	132	297	_444	105	397	.267	336	349	1.0	5

Player	ap	gs	ip/app	*h/g	*r/g	*er/g	*bb/g	*so/g	k/bb	*2b/g	*3b/g	*hr/g	*fo/g	*go/g	*bf/g	sba	att	pct
12LINDSEY, Ally	13	3	1.87	10.07	8.34	6.62	5.18	3.45	0.7	2.30	0.29	0.86	8.34	8.05	38.55	3	6	.500
20 PRIEST, Maria	28	19	4.69	9.33	5.86	4.42	2.35	3.04	1.3	1.92	0.16	0.85	5.81	11.46	33.90	14	19	.737
8 REBAR, Hanna 7 TRAUTWEIN, Hope	2 34	023	0.33	0.00 6.68	0.00	0.00		10.50 6.49		0.00				21.00 4.65				.000
Totals	45	45	6.76	8.08	4.84	3.78	2.58	4.77						7.90				
Opponents	45	45	6.64	7.88	4.88	3.94	2.67	4.31	1.6	1.05	0.23	1.15	7.88	8.18	32.55	57	67	.851

MISCELLANEOUS STATS

Feb. 16-March 6, 2007 April 13-May 7, 2016 Largest Margin of Victory 18 runs vs. Prairie View A&M, 18-0 Largest Margin of Defeat14 runs vs. Middle Tennessee (4/18/2004) Longest Game Played (innings) 13 vs. Trov (5/9/08) Home Runs In One Inning...... 3 last vs. Iowa State (3/14/18) in the fourth inning Most Hits In A Doubleheader 31 vs. Northwestern State (4/2/08) Most Doubles In A Doubleheader 10 vs. Northwestern State (4/2/08) Back-to-Back Triples In a Single Game Middle Tennessee (4/14/06)

Home Run in First Hit of Season

Susan Waters vs. Texas A&M (2/4/04) Jessica Lynn vs. UTA (3/17/09) Caitlin Grimes vs. Sam Houston (2/11/12) Sarah McGann vs. Memphis (2/9/13) Taylor Schoblocher vs. Texas Southern (2/6/15) Kelli Schkade at Arizona (2/12/16) Hanna Rebar vs. UMass Lowell (2/12/17) Hanna Rebar at Louisiana Monroe (2/8/18)

Most Home Runs In A Single Game

4; vs. James Madison; Feb. 7, 2014 4; vs. Austin Peay; March 3, 2012 4; at Western Kentucky; April 19, 2009 4; at Middle Tennessee; Apr 16, 2005 4; vs Louisiana-Monroe; Feb 24, 2006 4; at Florida Atlantic; Mar 25, 2007 4; Northern Colorado; Mar 27, 2004

Lead-off Game with Home Run

Katya Muller, five times Mariza Martinez vs. Texas State (2/10/08) Mariza Martinez vs. FIU (3/29/09) Brooke Foster vs. Baylor (2/24/13) Brooke Foster at Texas Tech (3/28/14) Brooke Foster at UTEP (3/30/14) Kelli Schkade vs. Southern Miss (3/14/15) Kat Strunk vs. UTEP (5/3/15) Kelli Schkade, seven times Katie Clark at UTSA (3/17/18)

Inside The Park Home Run

Stephanie Cranmer vs. New Mexico State (4/30/05) at Denia Park Stephanie Cranmer vs. Western Kentucky (5/8/05) at Denia Park Karly Williams vs. Troy (3/16/13) at Lovelace Stadium

Pinch-Hit Home Run

Christen Jonse vs. Louisiana-Monroe (3/11/07) Christen Jonse vs. Central Arkansas (3/21/07) Jessica Lynn vs. UTA (3/17/09) Caitlin Grimes vs. FIU (3/28/09) Taylor Schoblocher vs. Troy (3/16/13) Jackie Miller vs. Middle Tennessee (4/20/13)

No Hitter

Kristina Fowler vs. Louisiana Monroe (3/1/06) Ashley Lail vs. South Alabama (3/13/09) Ashley Lail vs. Troy (4/11/09) Ashley Kirk/Lauren Poole vs. Troy (4/11) Ashley Kirk vs. ULM (4/27/13) Ashley Kirk vs. ULM (4/29/13) Hope Trautwein at Mississippi Valley (4/7/18)

Grand Slams

Katya Muller vs. Sam Houston State (2/12/06) Rebecca Waters vs. UTSA (3/19/08) Lisa Johnson vs. Baylor (3/31/09) Rebecca Waters vs. Colorado State (2/20/10) Rebecca Waters vs. Troy (4/17/10) Mallory Cantler vs. Baylor (3/16/11) Lisa Johnson vs. Austin Peay (3/3/12) Dani Hoff vs. Middle Tennessee (3/18/12) Jordan Terry vs. WKU (3/23/13) Brooke Foster vs. Middle Tennessee (4/21/13) Taylor Schoblocher vs. UTA (4/30/13) Brooke Foster vs. Tulsa (5/4/14) Kat Strunk at Marshall (4/4/15) Brooke Foster vs. UTEP (5/3/15) Hanna Rebar vs. Nicholls (3/4/18)

Two Home Runs In A Single Game

Christen Jonse vs. Central Arkansas (3/21/07) Katya Muller, three times Kelei Walker, twice Susan Waters, eight times Jonna Williams vs. St. Mary's College (3/31/06) Jennifer Smith vs. ULL (4/26/09) Mallory Cantler, twice Maddelyn Fraley vs. UTSA (2/25/11) Mariza Martinez vs. FAU (4/9/11) Caitlin Grimes, twice Ashley McCarroll, twice Brooke Foster vs. FIU (3/25/12) Taylor Schoblocher vs. Troy (3/17/13) Jordan Terry vs. WKU (3/23/13) Kat Strunk vs. UTSA (3/15/14) Kelli Schkade vs. Nebraska-Omaha (2/12/16) Lindsay Gregory at Texas Tech (3/5/17) Lacy Gregory at Louisiana Monroe (2/8/18) Sally Gastelo vs. UT Arlington (3/4/18) Katie Clark at UTSA (3/17/18) Sam Rea at UTSA (3/1718)

Four-Hit Single-Game Performances

Stephanie Cranmer, twice Monica Garcia vs. Texas A&M-CC (2/16/07) Katya Muller, four times Mariza Martinez vs. UC Riverside (2/28/10) Lisa Johnson, twice Brooke Foster, twice Taylor Schoblocher, three times Kelli Schkade, twice Karley Williams vs. UTSA (3/12/16) Harley Perella vs. Georgia Tech (4/10/16) Lindsay Gregory vs. Southern Miss (4/9/17) Lacy Gregory at Louisiana Monroe (2/8/18) Katie Clark vs. LA Tech (3/24/18)

April 25 - VS. Oklahoma

2018 HITTING SUPERLATIVES

Battingavg 1. 4 CLARK, Katie 2. 6 GREGORY, Lacy 3. 8 REBAR, Hanna 4. 110 CHOTNICKI, Nicole	.372 .311 .306 .289	Sluggingpct 1. 8REBAR, Hanna 2. 6GREGORY, Lacy 3. 18 REA, Sam 4. 4CLARK, Katie	.613 .568 .552 .540	1. 8 2. 4 3. 2 4. 6
5. 2GREGORY, Lindsay	.287	5. 5GASTELO, Sally	.519	5. 2
Runsscored 1. 4CLARK, Katie 2. 6GREGORY, Lacy 3. 8REBAR, Hanna 4. 21MAKAWE, Rhylie 5. 2 tied at	29 24 23 21 16	Hits 1. 4CLARK, Katie 2. 6GREGORY, Lacy 3. 110CHOTNICKI, Nicole 4. 8REBAR, Hanna 5. 2GREGORY, Lindsay	51 41 39 34 33	R 1. 6 2. 8 3. 1 4. 1 5. 2
Doubles 1. 2GREGORY,Lindsay 6GREGORY,Lacy 3. 5GASTELO,Sally 4. 21MAKAWE,Rhylie 5. 2 tied at	9 9 7 5 4	Triples 1. OGRAHMANN, Camille 6GREGORY, Lacy 2GREGORY, Lindsay 4. 4 tied at	2 2 2 1	H 1. 8 2. 1 3. 6 4. 4 5. 1
Totabases 1. 6GREGORY,Lacy 2. 4CLARK,Katie 3. 8REBAR,Hanna 4. 110CHOTNICKI,Nicole 5. 18 REA, Sam	75 74 68 58 48	Walks 1. 8REBAR,Hanna 2. 2GREGORY,Lindsay 3. 6GREGORY,Lacy 4. 110CHOTNICKI,Nicole 21MAKAWE,Rhylie	20 14 13 11 11	1. 2 2. 1
Sacbunts 1. 2GREGORY,Lindsay 2. 110CHOTNICKI,Nicole 3. 6GREGORY,Lacy 0GRAHMANN,Camille 5. 2 tied at	14 10 5 5 4	Sacflies 1. 4CLARK, Katie 2. 11OCHOTNICKI, Nicole 3. 4 tied at	3 2 1	5 1. 4 2. (3. 3 4. 1 5. 3
Earnedrunavg 1. 7TRAUTWEIN, Hope 2. 20PRIEST, Maria 3. 12LINDSEY, Ally	2.75 4.42 6.62	Opposingbatavg 1. 7TRAUTWEIN, Hope 2. 20PRIEST, Maria 3. 12LINDSEY, Ally	.249 .310 .324	1. 2. 2 3. 1
Wins 1. 7TRAUTWEIN,Hope 2. 20PRIEST,Maria	12 10	Losses 1. 20PRIEST, Maria 2. 7TRAUTWEIN, Hope 3. 12LINDSEY, Ally	13 9 1	1, 2
Inningspitched 1. 7TRAUTWEIN, Hope 2. 20PRIEST, Maria 3. 12LINDSEY, Ally	147.2 131.1 24.1	Battersstruckout 1. 7TRAUTWEIN, Hope 2. 20PRIEST, Maria 3. 12LINDSEY, Ally 4. 8REBAR, Hanna	137 57 12 1	1. 2. 2 3. 1 4.
Fieldingpct 1. 16BLAGG, Grace 2. 4CLARK, Katie 3. 14GERECKE, Hannah 4. 110CHOTNICKI, Nicole 5. 18 REA, Sam	1.000 .979 .977 .973 .970	Chances 1. 110CHOTNICKI,Nicole 2. 21MAKAWE,Rhylie 3. 2GREGORY,Lindsay 4. 6GREGORY,Lacy 5. 18 REA, Sam	263 228 157 110 101	P 1. 1 2. 2 3. 1 4. 2 5. 6
Assists 1. 2GREGORY,Lindsay 2. 20PRIEST,Maria 3. 3PERELLA,Harley 4. 6GREGORY,Lacy 5. 110CHOTNICKI,Nicole	64 58 47 45 27	Errors 1. 3PERELLA, Harley 2GREGORY, Lindsay 3. 21MAKAWE, Rhylie 4. 11OCHOTNICKI, Nicole 5. 2 tied at	12 12 8 7 4	F 1. 2 2. 3 3. 6 5. 4

Onbasepct	
1. 8REBAR, Hanna	.409
2. 4CLARK, Katie	.403
 21MAKAWE, Rhylie 6GREGORY, Lacy 	.397
5. 2GREGORY, Lindsay	.371
pri zenzeennyzindedy	
Runsbatted in	
1. 6GREGORY, Lacy	33 28
 2. 8REBAR, Hanna 3. 110CHOTNICKI, Nicole 	20
4. 18 REA, Sam	20
5. 2 tied at	19
Homeruns	
1. 8REBAR, Hanna	10
2. 18 REA, Sam	9
3. 6GREGORY, Lacy	7
4. 4CLARK, Katie	6
5. 110CHOTNICKI, Nicole	5
Hitby pitch	
1. 21 MAKAWE, Rhylie	8
2. 110CHOTNICKI, Nicole	2
3PERELLA, Harley	2
2GREGORY, Lindsay 6GREGORY, Lacy	2 2 2 2 2
the state of the s	2
Stolenbases	16
1. 4CLARK, Katie 2. 0GRAHMANN, Camille	16
3. 3PERELLA, Harley	6
4. 110CHOTNICKI, Nicole	5
5. 3 tied at	4
1. 7TRAUTWEIN, Hope	.571
2. 20PRIEST, Maria	.435
3. 12LINDSEY, Ally	.000
	0.7.7.7.1
Saves	
1. 20PRIEST, Maria	2
7TRAUTWEIN, Hope	2
Appearances	
1. 7TRAUTWEIN, Hope	34
2. 20PRIEST, Maria	28
3. 12LINDSEY, Ally	13
4. 8REBAR, Hanna	2

Putouts	
1. 110CHOTNICKI, Nicole	229
2. 21 MAKAWE, Rhylie	202
3. 18 REA, Sam	94
4. 2GREGORY, Lindsay	81
5. 6GREGORY, Lacy	61
Fieldingdoubleplays	
1. 21 MAKAWE, Rhylie	5
2. 3PERELLA, Harley	4
6GREGORY, Lacy	2
2GREGORY, Lindsay	2
5. 4 tied at	1

@MeanGreenSB 💷