Communications Assistant (Softball contact): Josh Yonis Phone: (817) 899-6499 • Email: josh.yonis@unt.edu

Website: MeanGreenSports.com • Facebook: Facebook.com/MeanGreenSB • Twitter: @MeanGreenSB • Instagram: @MeanGreenSB • #GMG • #MGSB

GAME 43

2018 <u>SCHEDULE</u>

Overall: 22-20 • C-USA: 8-7

DATE	ODDONIENT	
DATE	OPPONENT	TIME/RESULT
2/8	UL Monroe !	L, 12-10
2/8 2/9	Central Arkansas ! TennMartin !	L, 5-4 W, 5-2
	Bowling Green #	L, 3-2 (9)
2/16 2/16	Rhode Island #	W, 7-5
2/17	Mount St. Mary's #	W, 6-2
2/18	Elon #	L, 6-1
2/24	Prairie View A&M %	W, 7-0
2/24	Grambling %	W, 3-1
2/25	Grambling %	W, 14-3 (5)
2/25	Prairie View A&M %	W, 3-2
3/2	Tulsa ^	L, 4-3 (8)
3/3	UT Arlington ^	L, 10-0 (6)
3/3	Nicholls ^	L, 6-1
3/4	Nicholls ^	L, 10-7
3/4	UT Arlington ^	W, 9-8 (8)
3/10	Charlotte *	W, 1-0/L, 7-4
3/11	Charlotte *	L, 4-0
3/13	Pacific	L, 10-4
3/13	UConn	L, 2-1
3/14	Iowa State	L, 7-3/W, 9-6
3/17	UT San Antonio *	W, 4-2/L, 9-6
3/18	UT San Antonio *	W, 2-1
3/20	#12 Baylor LA Tech *	L, 2-0
3/24 3/25	LA Tech *	W, 6-2/W, 4-3 W, 9-7
3/23	Texas Southern	W, 5-7 W, 7-0
3/30		, 1-0/L, 12-4 (6)
3/30	FAU *	W, 2-1
4/4	Sam Houston State	L, 4-3
4/7	Mississippi Valley Stat	
4/8	Mississippi Valley Stat	
4/11	Houston Baptist	W, 9-5
4/14	UTEP *	L, 11-8/L, 11-5
4/15	UTEP *	L, 4-3
4/18	Abilene Christian	6:00 p.m.
4/21	Florida International	
4/22	Florida International	* Noon
4/25	Oklahoma	6:00 p.m.
4/28	Southern Mississippi	
4/29	Southern Mississippi	
5/5	UAB *	1/3:00 p.m.
5/6	UAB *	Noon
5/10	Conference USA Touri	nament Begins

Bold denotes home game

- * Conference USA game
- ! Mardi Gras Classic
- # Elon Softball Classic% Schutt Invitational
- Schutt Invitational
 North Texas Invitational

ALL GAME TIMES ARE CENTRAL



North Texas vs. Abilene Christian

vs. Abilene Christian Date April 18 | 6 p.m. Series North Texas leads 2-1 Venue Lovelace Stadium Location Denton, Texas Broadcast C-USA TV Live Stats StatBroadcast Live Tweets @MeanGreenSB



ABILENE CHRISTIAN

PREVIEW

North Texas begins a five-game homestand against Abilene Christian at 6 p.m. Wednesday at Lovelace Stadium.

The Mean Green are coming off a three-game sweep at the hands of UTEP on the road this past weekend. It marks the first series sweep since April 29-30 at LA Tech. UNT committed nine errors in the series, the most in a three-game series this season, and Hope Trautwein had her 29 inning streak of not allowing an earned run snapped.

The Mean Green are 2-1 all-time against the Wildcats, but lost the last meeting 6-2 in Abilene last season.

NORTH TEXAS STORYLINES

CHICKS DIG THE LONG BALL

Through 42 games, North Texas has hit 49 home runs and ranks 10th in Division I with 1.17 home runs per game.

The squad is currently on pace for 62 home runs, which would break the previous program record of 52.

The Mean Green hit a home run in each game against UTEP, extending the team's streak of games with a long ball to six games, the longest since March 13-18.

Nicole Ochotnicki's second-inning home run in the series finale against UTEP gave North Texas 49 on the year, which is tied for second-most in a season in program history.

OFFENSIVE EXPLOSION

The North Texas offense has enjoyed great success in the team's last seveng games, batting .337 as a team with 24 extra-base hits and 22 stolen bases. Here's how the offensive explosion compares to their season averages:

	First 35 Games	Last 7
BA	.277	.337
Slugging	.457	.561
OBP	.344	.412
Runs/Game	4.3	7.4
Hits/Game	7.2	9.9
SB/Game	1.0	3.1

CONFERENCE LEADERS

The Mean Green top Conference USA in multiple offensive statistical categories including home runs (49), RBI (189), total bases (531) and slugging percentage (.476).

@MeanGreenSB



BY THE NUMBERS

1.17

With 49 home runs through 42 games, North Texas is 10th in Division I in home runs per game.

49

Nicole Ochotnicki's second-inning home run in the series finale against UTEP gave North Texas 49 on the year, which is tied for second-most in a season in program history.

2

North Texas is two wins away from the 400th victory in program history. The Mean Green are 398-570-1alltime in 19 seasons.

.475

The Mean Green rank 28th in the nation in slugging percentage at .475. The team is slugging .561 over its last seven games.

4

North Texas has won four straight non-conference games, including a 9-5 win over fellow Southland Conference foe Houston Baptist last Wednesday.

6

Six different players in the North Texas lineup have streaks of reaching base safely of at least six games.

WE'RE GOING STREAKING

Six different players in the North Texas lineup have streaks of reaching base safely of at least six games: Katie Clark (14), Rhylie Makawe (13), Camille Grahmann (10), Nicole Ochotnicki (9), Sam Rea (9) and Lacy Gregory (6).

FRESHMAN PHENOM

Freshman ace Hope Trautwein ranks in the top-five among freshman in program history in multiple pitching statistical categories:

	Trautwein	Rank
SHO	3	1st
Saves	2	t-1st
ERA	2.46	2nd
Wins	12	2nd
K	129	3rd
CG	10	t-4th
IP	133.2	5th

CLIMBING THE LADDER

In a 7-4 victory over Mississippi Valley State, head coach Tracey Kee became the 32nd active Division I coach to reach 800 wins. In 2018, the Mean Green will face off against nine coaches in the top 60 for active wins.

PRESEASON HONOR

Sophomore Lacy Gregory was named one of 16 players on Conference USA's Preseason All-Conference Team.

Gregory earned C-USA All-Freshman honors in 2017, batting .317 with 53 hits, seven home runs and team highs in doubles (11) and RBI (34).

It marks the second year in a row that a North Texas softball player has garnered preseason all-conference honors after former Mean Green star Kelli Schkade was named Preseason All-C-USA in 2017.

Florida Atlantic's Emily Lochten was named the Preseason Player of the Year and Florida International's Shannon Saile was named the Preseason Pitcher of the Year.

EIGHT IS GREAT

North Texas was picked to finish eighth in the league standings, behind Western Kentucky and just ahead of Southern Mississispipi. Louisiana Tech, the reigning conference tournament champion, was selected as the preseason favorite with four first-place votes.

2018 Preseason Poll

Louisiana Tech (4)
 FIU (7)
 Florida Atlantic
 Charlotte
 Marshall
 UAB
 WKU
 North Texas
 Southern Miss
 UTSA
 Middle Tennessee
 UTEP
 NEW KIDS

NEW KIDS ON THE BLOCK North Texas' 2018 roster features nine new faces, including

North Texas 2018 roster features nine new faces, including six signees, two junior college transfers and one Division I transfer.

FRESHMEN

Miranda Holguin, Utility Ally Lindsey, Pitcher Maria Priest, Infield/Pitcher Hope Trautwein, Pitcher Briana Valdez, Infield Kourtney Williams, Utility

TRANSFERS

Katie Clark, Outfield (Stephen F. Austin) Sally Gastelo, Outfield (Arizona Western) Sam Rea, First Base (Phoenix College)

TOURNAMENT TEAMS

Head coach Tracey Kee is a firm believer in building a program through a tough schedule and the 2018 slate epitomizes that belief.

The Mean Green will face the two-time defending national champion Oklahoma Sooners on April 25, and has games scheduled versus three other NCAA tournament teams from a year ago: Baylor, Louisiana Tech and Tulsa.

APRIL 18 - VS. ABILENE CHRISTIAN

LOOKING FORWARD

- North Texas continues its five-game homestand with a three-game series against Florida International, beginning with a double-header at 1 & 3 p.m. Saturday.
- The homestand concludes next Wednesday against No. 2 Oklahoma with a 6 p.m. tilt against the two-time reigning Women's College World Series champions.

NORTH TEXAS MEDIA SERVICES

Who to contact: Josh Yonis: 940-369-8329 (Office) 817-899-6499 (Cell) E-mail: josh.yonis@unt.edu

Eric Capper: 940-565-2476 (Office) 940-367-0727 (Cell) E-mail: eric.capper@unt.edu

Practice Coverage Media must contact Josh Yonis 24 hours prior to view, film or photograph practices.

Credentials For Media

Those wishing to cover North Texas must contact Josh Yonis for credentials for home and away games.

Post-Practice Interviews

There are no interviews following practice. Special exemptions may be granted to those who **make a request more than 24 hours in advance.**

All out of town media with request for coach Kee, assistant coaches or players must contact Josh Yonis.

Post-Game Interviews

The North Texas locker room is closed to all members of the media. Head coach Tracey Kee and requested players will be available for interviews following a brief cooling off period. Postgame interviews at Lovelace Stadium will be held at the field.

GOOD COMPANY

Coach Kee rounded out her 2018 coaching staff with the hiring of former Stephen F. Austin head coach Gay McNutt as a volunteer assistant coach.

McNutt served as a Division I head coach for 22 seasons between Northwestern State, Southern Mississippi and SFA, compiling a 565-649 record (.465).

Between Kee and McNutt, the Mean Green coaching staff has combined for 1,354 wins at the Division I level.

REUNITED

Sophomores Hanna Rebar and Katie Clark are reuniting in Denton after both transferred in from Stephen F. Austin. Rebar came in as a mid-year transfer in 2017, and Clark joins the Mean Green as a mid-year transfer for 2018.

The two were roommates in Nacogdoches and are once again living together in Denton. The duo was recruited by volunteer assistant coach Gay McNutt, who coached the Lady Jacks from 2008-16.

REWRITING HISTORY

The Mean Green are looking to avoid a fourthstraight losing season for the first time since 2006-09, when the team went 97-135 (.418).

With a 22-20 record and at least 12 games remaining on the schedule, North Texas would have to win six more games to secure a winning season.

NORTH TEXAS QUICK FACTS

LOCATION DENTON, TEXAS
Founded 1890
PRESIDENT DR. NEAL SMATRESK
ENROLLMENT 37,973
Founded 1890
ATHLETIC DIRECTOR WREN BAKER
NICKNAME MEAN GREEN
COLORS GREEN AND WHITE
Home Arena Lovelace Stadium
CAPACITY
FIRST YEAR OF SOFTBALL IN NEW ERA 2004
CONFERENCE CONFERENCE USA
HEAD COACH TRACEY KEE
OVERALL RECORD 801-497-1 (20 seasons)
RECORD AT NORTH TEXAS119-137 (4 seasons)

MEAN GREEN TEAM RECORD

OVERALL	398-573-1
New Era	361-467-1
BEST SINGLE SEASON RECORD	31-22

CURRENT TEAM STREAKS

WINS	0
Home Wins	1
Away Wins	0
NEUTRAL WINS	2
C-USA WINS	0
C-USA LOSSES	3
Home Losses	0
Away Losses	3
NEUTRAL LOSSES	0
NON-CONFERENCE WINS	4
NON-CONFERENCE LOSSES	0

THE MEAN GREEN

ALL NORTH TEXAS ATHLETIC TEAMS ARE REFERRED TO AS "**NORTH TEXAS**" AND THE "**MEAN GREEN**." **DO NOT** USE THE TERMS "UNT," "NORTH TEXAS STATE," OR "EAGLES", TO DESCRIBE A NORTH TEXAS ATHLETIC TEAM.

APRIL 18 - VS. ABILENE CHRISTIAN



Tracey Kee is entering her fifth season at North Texas as one of the

winningest active coaches in NCAA Division I, boasting a career record of 781-479-1. Hired in August 2013, she became the fourth Mean Green softball head coach in the current era. In her four years, Kee has led the program to record heights and several program records and firsts.

The 2017 squad rebounded after a disappointing 2016 campaign, securing 25 wins with the 10th-toughest non-conference schedule in the nation and the 36th-toughest overall schedule. The Mean Green tallied 11 conference wins, good for the No. 7 seed in the Conference USA Championship tournament, its third under Kee. Three players garnered all-conference honors as Kelli Schkade was named to the first team, while Lindsay and Lacy Gregory were named to the All-Freshman squad. Schkade went on to become the program's first All-American.

The 2016 team set a program record for steals in a season (81) and matched the highest batting average mark (.279). The 81 steals was good for an average of 1.47 a game, the 47th best mark in Division 1.

In three of Kee's four seasons at North Texas, the team's defense has been ranked in the top-50 nationally, peaking at No. 5 in the 2015 season (.978).

In 2014, Kee took the Mean Green to the most wins in the program's 12-year history with 31 victories. In 2015, North Texas upset No. 7 Baylor on the road in Waco, the highest ranked team that the Mean Green have defeated in program history and just their second-ever top-25 win. And then, in 2016, North Texas received votes in one of the national polls for the first time in school history after knocking off No. 21 Baylor two times in Waco. The Mean Green knocked-off a nationallyranked Baylor yet again in 2017, securing a 3-2 extra-inning victory in Waco.

Under Kee, North Texas has had first-team All-Conference USA selections in four straight years and six all-conference selections overall in three years, including Kat Strunk, a two-time honoree and the 2014 C-USA Newcomer of the Year, the first specialty award in program history. Schkade also garnered first-team honors in 2016-17.

In 2015, Taylor Schoblocher earned Amateur Softball Association/USA Softball National Player of the Week honors, the program's first national award.

Kee Head Coach Fifth Year → East Carolina '90

Tracey

As a team, under Kee, the Mean Green have set several records, including the most conference wins (14, 2014), most runs scored (272, 2014), most RBI (242, 2014), highest batting average (.279, 2014, '16), highest fielding percentage (.978, 2015) and fewest errors committed (30, 2015).

In 2014, Ashley Kirk broke the single-season wins record with 22 victories and single-season strikeout record with 214. In 2015, Schoblocher set the single-season marks for on-base percentage (.477), slugging percentage (.833) and finished with the second-best single-season batting average (.389), second-most home runs (17) and total bases (120).

Off the field, North Texas softball graduates Lauren Poole and Madison Thompson were awarded the Jim Castaneda Postgraduate Scholarship in consecutive years, the first and second North Texas athletes to receive the honor in school's first two years of conference membership.

Kee has also coached six National Fastpitch Coaches Association All-America Scholar Athletes at North Texas (Sarah Barker, Mackenzie Grimes, Jami Schkade, Kelli Schkade, Shelbie Smith and Madison Thompson).

Prior to North Texas, Kee compiled a 684-362 record in 16 seasons as the East Carolina head coach, and guided the Pirates to four NCAA Tournament appearances including three in her last five years. Kee and her staff were also named a NFCA Mideast Region Coaching Staff of the Year honoree twice.

She also captured nine league championships, with back-to-back C-USA Tournament titles in 2010 and 2011. From 2009 to 2011, no Conference USA program won more games than East Carolina's 125.

Kee played her high school ball at Saint Gertrude in Richmond, Va., from 1983-86 before a stellar career for East Carolina from 1987-1990. In 2009, she was inducted into the St. Gertrude Athletic Hall of Fame. In 2014, she was inducted into the Central Virginia Amateur Softball Association Hall of Fame.

She graduated from ECU in May 1990 with a bachelor's degree in physical education and, in 1995, earned her master's degree from ECU in exercise and sport science with a concentration in physical education.

The Kee File

Hometown: Richmond, Virginia High School: Saint Gertrude (Va.) H.S. Alma Mater

East Carolina University, 1990 (B.S.) East Carolina University, 1995 (M.E.)

Coaching Career

Overall Record: 801-497-1 (20 years) At North Texas: 119-137 (Four years)

Coaching Experience

2013-present: University of North Texas, Head Coach 1997-2012: East Carolina University, Head Coach

1991-96: East Carolina University, Assistant Coach

Championships Won

- 1997 Big South Regular Season
- 1998 Big South Regular Season
- 1999 Big South Regular Season Big South Tournament
- 2000 East Coast Athletic Conference Tournament
- 2001 East Coast Athletic Conference Tournament
- 2010 Conference USA Regular Season Conference USA Tournament
- 2011 Conference USA Tournament

Coaching Awards

2010 & 2011- NCAA Mideast Coaching Staff of the Year

2005, 2009 & 2010 - Conference USA Coach of the Year

1997 - Big South Conference Coach of the Year

Collegiate Experience 1987-1990: East Carolina

* Four-year starter at catcher or third base, two-time captain, recipient of the Texas Gulf Outstanding Female Scholar-Athlete Award

Accolades

* Inducted into the Saint Gertrude High School Athletic Hall of Fame in Richmond, Virgina

* Inducted into into the Central Virginia ASA Hall of Fame

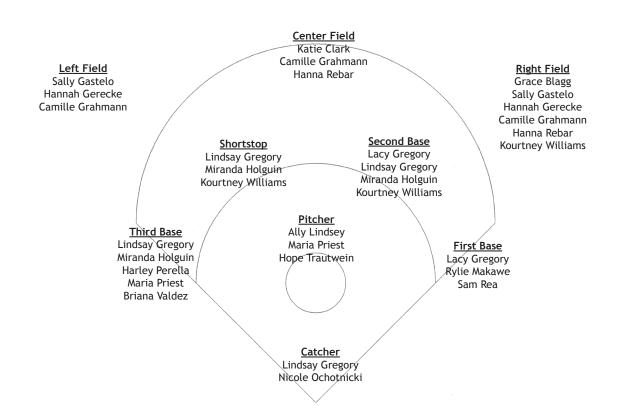
* Won three USSSA All-World titles in slow-pitch

2018 Roster

└→ ALPHABETICAL ROSTER

No.	Player	Ht.	Cl.	Pos.	B/T	Hometown (Last School)
16	Grace Blagg	5-3	Sr.	OF	L/R	Denton, TX (North Central Texas College)
4	Katie Clark	5-3	So.	OF	L/L	Katy, TX (Katy HS)
10	Lauren Craine	5-7	Jr.	Р	R/R	Aledo, TX (Aledo HS)
5	Sally Gastelo	5-5	Jr.	OF	R/R	Yuma, AZ (Arizona Western College)
14	Hannah Gerecke	5-7	Jr.	OF	R/R	La Grange, TX (La Grange HS)
00	Camille Grahmann	5-2	So.	OF	L/R	Hallettsville, TX (Hallettsville HS)
6	Lacy Gregory	5-5	So.	IF	R/R	Kingwood, TX (Kingwood HS)
2	Lindsay Gregory	5-5	So.	UT	R/R	Kingwood, TX (Kingwood HS)
9	Miranda Holguin	5-1	Fr.	UT	R/R	Cibolo, TX (Steele HS)
12	Ally Lindsey	5-9	Fr.	Р	R/R	Flower Mound, TX (Marcus HS)
21	Rhylie Makawe	5-5.5	Jr.	IF	R/R	Aledo, TX (Aledo HS)
11	Nicole Ochotnicki	5-8	So.	С	R/R	Cedar Park, TX (Vista Ridge HS)
3	Harley Perella	5-5	Jr	IF	R/R	Frisco, TX (Heritage HS)
20	Maria Priest	5-9	Fr.	IF/P	R/R	Stonewall, OK (Latta HS)
18	Sam Rea	5-6	Jr.	1B	L/L	Scottsdale, AZ (Phoenix College)
8	Hanna Rebar	5-8	So.	OF	R/R	San Antonio, TX (Stephen F. Austin)
7	Hope Trautwein	5-11	Fr.	Р	R/R	Pflugerville, TX (Hendrickson HS)
17	Briana Valdez	5-4	Fr.	IF	R/R	El Paso, TX (Eastlake HS)
15	Kourtney Williams	5-3	Fr.	UT	R/R	Keller, TX (Keller HS)

Head Coach: Tracey Kee Associate Head Coach: Natalie Kozlowski Assistant Coach: Christina Merrida Volunteer Assistant: Gay McNutt



Overall Statistics

			I													1				1			
Player	avg	gp-gs	ab	r	h	2b	3b	hr	rbi	tb	slg%	bb	hp	SO	gdp	ob%	sf	sh	sb-att	ро	а	е	fld%
4 CLARK, Katie	.365	38-37	126	29	46	3	1	6	17	69	.548	9	0	9	0	.399	3	3	16-17	39	1	1	.976
8 REBAR, Hanna	.318	41-41	107	22	34	2	1	10	28	68	.636	17	0	21	1	.408	1	2	4-4	49	0	2	.961
6 GREGORY, Lacy	.317	41-41	123	23	39	8	2	7	33	72	.585	13	2	11	1	.388	1	5	2-2	59	42	4	.962
11 OCHOTNICKI, Nicole	.304	42-42	125	13	38	4	0	5	20	57	.456	10	2	23	1	.360	2	10	5-5	216	24	7	.972
21 MAKAWE, Rhylie	.298	39-36	94	21	28	5	1	3	19	44	.468	11	7	13	0	.411	0	4	2-2	193	14	8	.963
2 GREGORY, Lindsay	.294	40-40	109	16	32	9	2	0	19	45	.413	13	2	16	0	.376	1	13	4-6	76	61	12	.919
5 GASTELO, Sally	.270	32-19	74	13	20	6	0	4	13	38	.514	2	1	10	0	.299	0	1	2-2	12	0	3	.800
15 WILLIAMS, Kourtney	.268	26-10	41	11	11	0	0	1	5	14	.341	2	1	6	0	.311	1	2	4-4	10	13	3	.885
0 GRAHMANN, Camille	.250	31-20	52	16	13	0	2	0	0	17	.327	9	0	10	0	.361	0	5	7-10	18	0	1	.947
18 REA, Sam	.247	33-27	81	9	20	1	0	9	20	48	.593	4	1	18	0	.291	0	0	2-2	78	4	3	.965
14 GERECKE, Hannah	.246	36-22	57	9	14	4	0	1	3	21	.368	3	1	8	0	.295	0	2	1-2	38	1	1	.975
3 PERELLA, Harley	.229	35-32	83	10	19	1	1	3	8	31	.373	3	2	15	0	.273	0	4	6-8	28	47	12	.862
9 HOLGUIN, Miranda	.167	27-6	18	4	3	0	0	0	2	3	.167	2	0	5	0	.250	0	0	2-2	25	25	4	.926
17 VALDEZ, Briana	.118	14-4	17	6	2	0	0	0	0	2	.118	3	1	4	0	.286	0	0	0-0	1	7	2	.800
16 BLAGG, Grace	.222	19-1	9	2	2	0	0	0	2	2	.222	4	0	1	0	.462	0	1	0-0	1	0	0	1.000
Totals	.288	42	1116	204	321	43	10	49	189	531	.476	105	20	170	3	.357	9	52	57-66	849	317	64	.948
Opponents	.283	42	1161	193	329	70	8	26	173	493	.425	104	21	198	0	.352	5	36	28-37	833	316	56	.954

Record: 22-20 Home: 12-10 Away: 7-8 Neutral: 3-2 C-USA: 8-7

LOB - Team (270), Opp (290). DPs turned - Team (8), Opp (6). CI - Team (1), Ochotnicki 1, Opp (1). IBB - Team (0), Opp (2).

(All games Sorted by Earned run avg)

Player	era	w-l	app gs	cg	sho	sv	ip	h	r	er	bb	so	2b	3b	hr	b/avg	wp	hp	bk s	fa	sha
7 TRAUTWEIN, Hope	2.46	12-7	32 21	10	3/1	2	133.2	129	60	47	46	129	29	4	8	.251	6	10	0	2	16
20 PRIEST, Maria	4.34	10-12	27 18	7	2/1	2	124.1	165	104	77	40	56	33	3	15	.308	6	7	0	2	17
12 LINDSEY, Ally	6.62	0-1	13 3	0	0/0	0	24.1	35	29	23	18	12	8	1	3	.324	4	4	0	1	3
8 REBAR, Hanna	0.00	0-0	2 0	0	0/0	0	0.2	0	0	0	0	1	0	0	0	.000	1	0	0	0	0
Totals	3.64	22-20	42 42	17	6/1	4	283.0	329	193	147	104	198	70	8	26	.283	17	21	0	5	36
Opponents	4.16	20-22	42 42	13	3/0	3	277.2	321	204	165	105	170	43	10	49	.288	12	20	1	9	52

PB - Team (5), Ochotnicki 5, Opp (3). Pickoffs - Team (1), Ochotnicki 1. SBA/ATT - Ochotnicki (28-37), Priest (13-16), Trautwein (12-15), Lindsey (3-6).

Conference USA Statistics

Record: 8-7 Home: 4-2 Away: 4-5 C-USA: 8-7

Player	avg	gp-gs	ab	r	h	2b	3b	hr	rbi	tb	slg%	bb	hp	so g	jdp	ob%	sf	sh	sb-att	ро	а	е	fld%
6 GREGORY, Lacy	.375	15-15	48	6	18	2	0	2	8	26	.542	3	1	7	1	.423	0	1	0-0	18	12	0	1.000
18 REA, Sam	.303	13-11	33	5	10	0	0	5	12	25	.758	3	0	6	0	.361	0	0	0-0	15	2	0	1.000
4 CLARK, Katie	.300	15-15	50	8	15	3	0	2	8	24	.480	7	0	3	0	.373	2	1	4-4	20	1	1	.955
21 MAKAWE, Rhylie	.289	15-15	38	8	11	1	0	1	8	15	.395	3	4	5	0	.400	0	2	1-1	71	8	5	.940
8 REBAR, Hanna	.282	15-15	39	7	11	1	0	1	3	15	.385	7	0	11	1	.391	0	1	0-0	24	0	1	.960
11 OCHOTNICKI, Nicole	.279	15-15	43	4	12	1	0	2	8	19	.442	4	0	9	1	.327	2	3	0-0	72	10	3	.965
5 GASTELO, Sally	.278	9-5	18	2	5	1	0	0	1	6	.333	1	0	2	0	.316	0	0	0-0	8	0	1	.889
14 GERECKE, Hannah	.263	13-7	19	2	5	2	0	0	0	7	.368	2	1	2	0	.364	0	0	0-0	16	1	1	.944
2 GREGORY, Lindsay	.209	15-15	43	5	9	3	0	0	5	12	.279	7	1	6	0	.333	0	7	0-1	24	20	5	.898
3 PERELLA, Harley	.207	11-11	29	2	6	1	0	1	3	10	.345	1	1	4	0	.258	0	2	0-1	10	16	6	.813
0 GRAHMANN, Camille	.375	10-4	8	4	3	0	0	0	0	3	.375	3	0	3	0	.545	0	0	0-0	5	0	0	1.000
17 VALDEZ, Briana	.167	5-2	6	3	1	0	0	0	0	1	.167	0	1	0	0	.286	0	0	0-0	0	3	1	.750
9 HOLGUIN, Miranda	.125	11-4	8	1	1	0	0	0	0	1	.125	1	0	2	0	.222	0	0	0-0	15	6	0	1.000
15 WILLIAMS, Kourtney	.000	7-1	5	1	0	0	0	0	0	0	.000	0	1	1	0	.167	0	1	0-0	0	2	1	.667
16 BLAGG, Grace	.000	3-0	0	1	0	0	0	0	0	0	.000	1	0	0	0	1.000	0	0	0-0	0	0	0	.000
Totals	.276	15	387	59	107	15	0	14	56	164	.424	43	10	61	3	.360	4	18	5-7	299	101	25	.941
Opponents	.300	15	414	74	124	28	2	12	65	192	.464	44	6	58	0	.375	0	15	16-19	300	110	13	.969

LOB - Team (104), Opp (106). DPs turned - Team (3), Opp (4). CI - Team (0), Opp (1). IBB - Team (0), Opp (1).

(C-USA games only Sorted by Earned run avg)

Player	era	w-l	app gs	cg	sho	sv	ip	h	r	er	bb	so	2b	3b	hr	b/avg	wp	hp	bk s	sfa :	sha_
7 TRAUTWEIN, Hope	2.00	6-2	13 10	6	2/0	1	56.0	57	25	16	22	42	13	0	3	.263	2	3	0	0	8
20 PRIEST, Maria	6.28	2-4	85	1	0/0	0	35.2	53	38	32	16	13	11	2	8	.340	1	2	0	0	6
12 LINDSEY, Ally	8.22	0-1	5 0	0	0/0	0	7.2	14	11	9	6	3	4	0	1	.350	1	1	0	0	1
8 REBAR, Hanna	0.00	0-0	1 0	0	0/0	0	0.1	0	0	0	0	0	0	0	0	.000	0	0	0	0	0
Totals	4.00	8-7	15 15	7	2/0	1	99.2	124	74	57	44	58	28	2	12	.300	4	6	0	0	15
Opponents	3.57	7-8	15 15	7	1/0	1	100.0	107	59	51	43	61	15	0	14	.276	1	10	0	4	18

PB - Team (3), Ochotnicki 3, Opp (2). SBA/ATT - Ochotnicki (16-19), Priest (8-10), Trautwein (7-8), Lindsey (1-1).

2018 CONFERENCE USA STANDINGS

		C-USA	A Games			Overa	11			
West	W	L	T	<u>PCT</u>	W	L	T	<u>PCT</u>	<u>L10</u>	<u>ST</u>
LA Tech	13	5	0	.722	27	17	0	.614	10-0	W11
UAB	10	4	1	.700	18	26	1	.411	5-5	W3
North Texas	8	7	0	.533	22	20	0	.524	5-5	L3
UTEP	7	11	0	.389	18	26	0	.409	6-4	W4
UTSA	5	10	0	.333	16	22	0	.421	2-8	L4
Southern Miss	5	10	0	.333	16	29	0	.356	2-8	W1
East										
FAU	9	6	0	.600	22	21	0	.512	5-5	L1
Marshall	10	7	1	.583	21	22	1	.489	6-4	W2
FIU	8	7	0	.533	24	23	0	.511	7-3	W2
Middle Tennessee	7	8	0	.467	28	17	0	.622	5-5	L2
WKU	7	8	0	.467	24	18	0	.571	3-7	L3
Charlotte	6	12	0	.333	14	28	0	.333	3-7	L2

Team Leaders BA
DA
Slugging
OBP
Runs29, Katie Clark
Hits 46, Katie Clark
RBI
Doubles 9, Lindsay Gregory
Triples2, Lindsay Gregory/Lacy Gregory/Camille Grahmann
Home Runs10, Hanna Rebar
Walks17, Hanna Rebar
Stolen Bases
ERA 2.46, Hope Trautwein
IP133.2, Hope Trautwein
K 129, Hope Trautwein
Wins 12, Hope Trautwein
Saves 2, Maria Priest/Hope Trautwein
Fielding 1.000, Maria Priest

Conference Leaders

BA500, Emily Daniel (LA Tech)
Slugging
OBP531, Morgan Turkoly (LA Tech)
Runs 38, Emily Lochten (FAU)/Precious Birdsong (Middle Tennessee)
Hits 62, Jackie Shoff (FIU)/Destini England (UAB)
RBI 35, Bailee Baldwin (UTSA)/Lexi Cushing (Middle Tennessee)
Doubles16, Emily Lochten (FAU)
Triples
Home Runs 15, Bailee Baldwin (UTSA)
Walks
Stolen Bases 38, Madisyn Palmer (FAU)/Elicia D'Orazio (Marshall)
ERA0.00, Sarah Pinkston (Middle Tennessee)
IP 162.0, Haley Wiseman (Charlotte)
K224, Shannon Saile (FIU)
Wins 15, Shannon Saile (FIU)
Saves
Fielding 1.000, five tied

GAME SUMMARY

Date																							
Date	Opponent	ab	r	h	rbi	2b	3b	hr	tb	bb	ibb	sb	C8	hbp	sac	sf	gdp	k	ро	а	e	lob	avç
*Mar 10	CHARLOTTE	21	1	4	1	0	0	0	4	6	0	0	0	0	1	1	0	8	21	6	1	10	.271
*Mar 10	CHARLOTTE	30	4	9	4	2	0	0	11	0	0	1	0	0	0	0	1	3	21	8	2	5	.273
*Mar 11	CHARLOTTE	25	0	5	0	2	0	0	7	2	0	0	0	0	1	0	0	4	21	8	0	7	.270
Mar 13	PACIFIC	30	4	13	4	0	0	0	13	4	0	4	1	0	1	1	0	6	21	13	1	11	.279
Mar 13	UCONN	23	1	3	1	0	0	1	6	1	0	0	0	0	1	0	0	5	21	6	1	3	.273
Mar 14	IOWA STATE	25	3	6	3	1	0	1	10	1	0	0	0	0	3	0	0	7	21	5	0	5	.271
Mar 14	IOWA STATE	28	9	12	9	1	0	3	22	2	0	2	0	0	3	0	0	3	21	14	5	6	.279
*Mar 17	at UTSA	30	4	8	4	3	0	2	17	2	0	0	0	0	0	0	0	5	21	3	0	7	.278
*Mar 17	at UTSA	27	6	8	5	0	0	2	14	1	0	0	0	0	1	1	0	3	18	5	1	3	.279
*Mar 18	at UTSA	25	2	5	2	0	0	1	8	4	0	1	0	0	1	0	0	4	21	4	2	7	.276
Mar 20	at Baylor	23	0	2	0	0	0	0	2	0	0	0	1	-1	0	0	0	10	18	5	1	3	.270
*Mar 24	LA TECH	24	6	11	5	2	0	2	19	1	0	0	1	1	3	0	0	5	21	4	3	5	.276
*Mar 24	LA TECH	22	4	6	4	1	0	1	10	3	0	0	0	3		1	1	4	21	13	1	8	.276
*Mar 25	LA TECH	30	9	13	9	4	0	2	23		0	0	0	2	1	0	0	3	21	9	3	7	.282
Mar 28	TEXAS SOUTHERN	29	7	7	5	1	0	1	11	2	0	3	0	1	0	0	0	4	21	10	1	7	.280
*Mar 30	at Florida Atlantic	25	1	5	1	0	0	0	5	2	0	0	1	0	3	1	0	3	24	6	1	6	.278
*Mar 30	at Florida Atlantic	20	4	6	3	0	0	0	6	3	0	0	0	2	0	0	0	2	14	4	1	7	.279
*Mar 31	at Florida Atlantic SAM HOUSTON STATE	25 28	2	6	2	0	0	1	9	2	0	1	0	2	2	0	1	1	21 21	7		8	.277 .277
Apr 04		20	11	12	7	2	0	0	16	5	0	7	0	0	2	0	0	2	15	13	3	10	.201
Apr 07 Apr 08	at Mississippi Valley at Mississippi Valley	31	9	12	8	2	2	0	21	3	0	8	0	0	2	0	0	6	18	4	1	6	.201
Apr 08	at Mississippi Valley	32	7	11	7	2	4	-	18	3	0	4	0	0		1	0	3	21	6	3	9	.286
Apr 11	HOUSTON BAPTIST	30	9	13	9	3	2	3	29	1	0	4	1	1	0	0	0	-	21	11	2	5	.200
*Apr 14	at UTEP	29	8	8	8	1	0	4	12	9	0	4	0	0	4	0	0	6	18	9	5	10	.290
*Apr 14	at UTEP	29	5	7	5	0	0	4	10	2	0	0	0	0	2	0	0	7	18	10	1	7	.289
*Apr 15	at UTEP	25	3	6	3	0	0	1	9	5	0	1	0	0	1	0	o	3	18	6	3	7	.288
Totals	di UTEP	1116	204	321	189	43	10	49		105	0	57	9	20	52	9	3	170	849	318	64	270	.288
10000			201	VEI	100	15		TU		100				20	22				010	010	WT.	210	
Date	Opponent		ip	h	r	er	bb	80	2b	3b		hr	WD	bk	hbo	,	do i	ibb	score		w-1	sv	era
Date *Mar 10	Opponent CHARLOTTE	77	ip .U	h b	r U	er U	bb 1	80 5	2b 2		_	hr U	wp	bk U	hbp		dp i U	ibb U	score 1-0		<mark> -</mark> %	9 V 1	er: 3.52
											1		_				_						
*Mar 10	CHARLOTTE	1	0.1	6	U	0	1	5	2	U)	U	U	0		1	U	U	1-0	20 00	3-8	1	3.52
*Mar 10 *Mar 10	CHARLOTTE CHARLOTTE	1	7.0 7.0	6 10	0 7	0 6	1 3	5	2	0))	0 2	0	0	1) 1)	0	0	1-0 4-7	5 9	9-8 9-9	1	3.52 3.66
*Mar 10 *Mar 10 *Mar 11	CHARLOTTE CHARLOTTE CHARLOTTE		7.0 7.0 7.0	6 10 11	0 7 4	0 6 4	1 3 5	5 3 2	2 4 1 1	000000000000000000000000000000000000000)))	0 2 0	0 1 0	0	1) 1 0	0	0 1 0	1-0 4-7 0-4	9 9	9-8 9-9 1-10	1 1 1	3.52 3.66 3.68
*Mar 10 *Mar 10 *Mar 11 Mar 13	CHARLOTTE CHARLOTTE CHARLOTTE PACIFIC		7.0 7.0 7.0 7.0	6 10 11 14	0 7 4 10	0 6 4 10	1 3 5 4	5 3 2 4	2 4 1 1)))	0 2 0 2	0 1 0 0	000000000000000000000000000000000000000	1) 1 0	0 0 0	0 1 0 0	1-0 4-7 0-4 4-10	9999	9-8 9-9 -10 -11	1 1 1	3.52 3.66 3.68 4.00
*Mar 10 *Mar 10 *Mar 11 Mar 13 Mar 13	CHARLOTTE CHARLOTTE CHARLOTTE PACIFIC UCONN		7.0 7.0 7.0 7.0 7.0	6 10 11 14 7	0 7 4 10 2	0 6 4 10 2	1 3 5 4 2	5 3 2 4 5	2 4 1 1	000000000000000000000000000000000000000)))	0 2 0 2	0 1 0 0	000000	1) 1 0	0 0 0 0	0 1 0 0	1-0 4-7 0-4 4-10 1-2	9 9 9	9-8 9-9 -10 -11 -12	1 1 1	3.52 3.66 3.68 4.00 3.90
*Mar 10 *Mar 10 *Mar 11 Mar 13 Mar 13 Mar 14	CHARLOTTE CHARLOTTE CHARLOTTE PACIFIC UCONN IOWA STATE		7.0 7.0 7.0 7.0 7.0	6 10 11 14 7 12	0 7 4 10 2 7	0 6 4 10 2 6	1 3 5 4 2 2	5 3 2 4 5 3	2 4 1 1 0 3 3	000000000000000000000000000000000000000))) 	0 2 0 2 0 1	0 1 0 0 0	000000000000000000000000000000000000000	1) 1 0	0 0 0 0 0 0 0 0 0 0 0 0 0 0 0 0 0 0 0 0	0 1 0 0 0	1-0 4-7 0-4 4-10 1-2 3-7	9 9 9 9 9	9-8 9-9 -10 -11 -12 -13	1 1 1	3.52 3.66 3.68 4.00 3.90 4.00
*Mar 10 *Mar 10 *Mar 11 Mar 13 Mar 13 Mar 14 Mar 14	CHARLOTTE CHARLOTTE PACIFIC UCONN IOWA STATE IOWA STATE		7.0 7.0 7.0 7.0 7.0 7.0	6 10 11 14 7 12	0 7 4 10 2 7 6	0 6 4 10 2 6 4	1 3 5 4 2 2 3	5 3 2 4 5 3 1	2 4 1 1 0 3 3 3	000000000000000000000000000000000000000)))))	0 2 0 2 0 1 0	0 1 0 0 0	000000000000000000000000000000000000000	1)))))))))))))))))))	0 0 0 0 0 0 0	0 1 0 0 0 0 0	1-0 4-7 0-4 4-10 1-2 3-7 9-6	9 9 9 9 10 11	9-8 9-9 -10 -11 -12 -13 0-13	1 1 1	3.52 3.66 3.68 4.00 3.90 4.00 4.00
*Mar 10 *Mar 10 *Mar 11 Mar 13 Mar 13 Mar 14 Mar 14 *Mar 17	CHARLOTTE CHARLOTTE PACIFIC UCONN IOWA STATE IOWA STATE at UTSA		7.0 7.0 7.0 7.0 7.0 7.0 7.0 7.0	6 10 11 14 7 12 8 7	0 7 4 10 2 7 6 2	0 6 4 10 2 6 4 2	1 3 5 4 2 2 3 0	5 3 2 4 5 3 1 5	2 4 1 0 3 3 3 3))))))	0 2 0 2 0 1 0 0	0 1 0 0 1 1 1	000000000000000000000000000000000000000)))))))))))))))))))	0 0 0 0 0 0 0 0	0 1 0 0 0 0 0 0	1-0 4.7 0.4 4-10 1-2 3.7 9-6 4-2	9 9 9 9 9 10 11	9-8 9-9 -10 -11 -12 -13 0-13 1-13	1 1 1 1 1 1 1 1	3.52 3.66 3.68 4.00 3.90 4.00 4.00 3.91
*Mar 10 *Mar 10 *Mar 11 Mar 13 Mar 13 Mar 13 Mar 14 *Mar 14 *Mar 17	CHARLOTTE CHARLOTTE PACIFIC UCONN IOWA STATE IOWA STATE at UTSA at UTSA		7.0 7.0 7.0 7.0 7.0 7.0 7.0 7.0 7.0	6 10 11 14 7 12 8 7 11	0 7 4 10 2 7 6 2 9	0 6 4 10 2 6 4 2 8	1 3 5 4 2 2 3 0 1	5 3 2 4 5 3 1 5 2	2 4 1 3 3 3 3 0))))))	0 2 0 2 0 1 0 0 3	0 1 0 0 1 1 1 0	000000000000000000000000000000000000000		J 1 2 2 2 1 1 1	0 0 0 0 0 0 0 0 0	U 1 0 0 0 0 0 0 0 0 0	1-0 4-7 0-4 4-10 1-2 3-7 9-6 4-2 6-9	9 9 9 9 10 11 11 12	9-8 9-9 -10 -11 -12 -13 0-13 1-13 1-14	1 1 1 1 1 1 1 1 1	3.52 3.66 3.68 4.00 3.90 4.00 4.00 3.91 4.10
*Mar 10 *Mar 10 *Mar 11 Mar 13 Mar 13 Mar 13 Mar 14 *Mar 14 *Mar 17 *Mar 18	CHARLOTTE CHARLOTTE PACIFIC UCONN IOWA STATE IOWA STATE at UTSA at UTSA at UTSA		7.0 7.0 7.0 7.0 7.0 7.0 7.0 7.0 5.0 7.0	6 10 11 14 7 12 8 7 11 3	0 7 4 10 2 7 6 2 9 1	0 6 4 10 2 6 4 2 8 0	1 3 5 4 2 2 3 0 1 5	5 3 2 4 5 3 1 5 2 5	2 4 1 3 3 3 3 0 1)))))))	0 2 0 2 0 1 0 3 0	0 1 0 0 1 1 1 1 0 0)))))))))))	0 0 0 0 0 0 0 0 0 0 0	U 1 0 0 0 0 0 0 0 0 0 0	1-0 4-7 0-4 4-10 1-2 3-7 9-6 4-2 6-9 2-1	9 9 9 9 10 11 11 12 12	9-8 9-9 -10 -11 -12 -13 0-13 1-13 1-14 2-14	1 1 1 1 1 1 1 1 1 1	3.52 3.66 3.68 4.00 3.90 4.00 4.00 3.91 4.10 3.94
*Mar 10 *Mar 10 *Mar 11 Mar 13 Mar 13 Mar 13 Mar 14 *Mar 14 *Mar 17 *Mar 17 *Mar 18 Mar 20	CHARLOTTE CHARLOTTE PACIFIC UCONN IOWA STATE IOWA STATE at UTSA at UTSA at UTSA at UTSA at Baylor		7.0 7.0 7.0 7.0 7.0 7.0 7.0 7.0 5.0 7.0 5.0	6 10 11 14 7 12 8 7 11 3 7	0 7 4 10 2 7 6 2 9 1 2	0 6 4 10 2 6 4 2 8 0 0	1 3 5 4 2 2 3 0 1 5 3	5 3 2 4 5 3 1 5 2 5 2	2 4 1 3 3 3 3 0 1 2)))))))	U 2 0 2 0 1 0 0 3 0 0 0	0 1 0 0 1 1 1 0 0 0	000000000000000000000000000000000000000)))))))))))))	0 0 0 0 0 0 0 0 0 0 0 0	U 1 0 0 0 0 0 0 0 0 1	1-0 4-7 0-4 4-10 1-2 3-7 9-6 4-2 6-9 2-1 0-2	9 9 9 9 9 9 9 9 9 9 9 9 9 9 9 9 10 11 11 12 13	9-8 9-9 -10 -11 -12 -13 0-13 1-13 1-14 2-14 2-15	1 1 1 1 1 1 1 1 1 1 1	3.52 3.66 3.68 4.00 3.90 4.00 4.00 3.91 4.10 3.94 3.81
*Mar 10 *Mar 10 *Mar 11 Mar 13 Mar 13 Mar 13 Mar 14 *Mar 14 *Mar 17 *Mar 17 *Mar 17 *Mar 20 *Mar 24	CHARLOTTE CHARLOTTE PACIFIC UCONN IOWA STATE IOWA STATE IOWA STATE at UTSA at UTSA at UTSA at Baylor LA TECH		7.0 7.0 7.0 7.0 7.0 7.0 7.0 7.0 5.0 7.0 5.0 7.0	6 10 11 14 7 12 8 7 11 3 7 7 7	U 7 4 10 2 7 6 2 9 1 2 2 2	U 6 4 10 2 6 4 2 8 0 0 0 0	1 3 5 4 2 2 3 0 1 5 3 3	5 3 2 4 5 3 1 5 2 5 2 3	2 4 1 3 3 3 3 0 1 2 2)))))))	0 2 0 2 0 1 0 0 3 0 0 0 0	0 1 0 0 1 1 1 1 0 0 0 1) 1 0 0 0 1 1 1 1 1 0 0 0		0 1 0 0 0 0 0 0 0 0 0 0 0 0 0 0 0 0 0 0	1-0 4.7 0.4 4-10 1-2 3.7 9-6 4.2 6-9 2-1 0-2 6-2	9 9 9 9 10 11 11 12 12 13 14	9-8 9-9 -10 -11 -12 -13 1-13 1-13 1-14 2-14 2-15 3-15	1 1 1 1 1 1 1 1 1 1 1 1 1	3.52 3.66 3.68 4.00 3.90 4.00 3.91 4.10 3.94 3.81 3.68
*Mar 10 *Mar 10 *Mar 11 Mar 13 Mar 13 Mar 13 Mar 14 *Mar 14 *Mar 14 *Mar 17 *Mar 17 *Mar 18 Mar 20 *Mar 24	CHARLOTTE CHARLOTTE PACIFIC UCONN IOWA STATE IOWA STATE IOWA STATE at UTSA at UTSA at UTSA at Baylor LA TECH LA TECH		7.0 7.0 7.0 7.0 7.0 7.0 7.0 7.0 5.0 7.0 5.0 7.0 7.0	6 10 11 14 7 12 8 7 11 3 7 7 8	U 7 4 10 2 7 6 2 9 1 2 9 1 2 3	U 6 4 10 2 6 4 2 8 0 0 0 0 2	1 3 5 4 2 2 3 0 1 5 3 3 3 3	5 3 4 5 3 1 5 2 5 2 3 1	2 4 1 0 3 3 3 3 0 1 2 2 2)))))))	U 2 0 2 0 1 0 0 3 0 0 0 0 0 0 0	0 1 0 0 1 1 1 1 0 0 1 0 1 0			D D D D D D D D D D D D D D D D D D D	0 0 0 0 0 0 0 0 0 0 0 0 0 0 0 0	0 1 0 0 0 0 0 0 0 0 0 0 0 0 0 0 0 0 0 0	1-0 4.7 0.4 4-10 1-2 3.7 9-6 4-2 6-9 2-1 0-2 6-2 4-3	9 9 9 9 10 11 11 12 12 13 14	3-8 3-9 -10 -11 -12 -13 1-13 1-13 1-13 1-14 2-14 2-15 3-15 4-15	1 1 1 1 1 1 1 1 1 1 1 1 2	3.52 3.66 3.68 4.00 3.90 4.00 3.91 4.10 3.94 3.81 3.68 3.62
*Mar 10 *Mar 10 *Mar 11 Mar 13 Mar 13 Mar 13 Mar 14 Mar 14 *Mar 17 *Mar 17 *Mar 17 *Mar 20 *Mar 24 *Mar 25	CHARLOTTE CHARLOTTE PACIFIC UCONN IOWA STATE IOWA STATE at UTSA at UTSA at UTSA at Baylor LA TECH LA TECH		7.0 7.0 7.0 7.0 7.0 7.0 7.0 7.0 5.0 7.0 5.0 7.0 7.0 7.0	6 10 11 14 7 12 8 7 11 3 7 7 8 9	0 7 4 10 2 7 6 2 9 1 2 9 1 2 3 7	U 6 4 10 2 6 4 2 8 0 0 0 0 0 2 6	1 3 5 4 2 2 3 0 1 5 3 3 3 5	5 3 2 4 5 3 1 5 2 2 5 2 2 3 1 3	2 4 1 3 3 3 3 3 0 1 2 2 2 2 0)))))))))	0 2 0 2 0 1 0 0 3 0 0 0 0 0 3	U 1 0 0 1 1 1 1 0 0 0 1 0 0 1 0 0			D D D D D D D D D D D D D D D D D D D	0 0 0 0 0 0 0 0 0 0 0 0 0 0 0 0 0 0 0	0 1 0 0 0 0 0 0 0 0 0 0 0 0 0 0 0 0 0 0	1-0 4.7 0.4 4-10 1-2 3-7 9-6 4.2 6-9 2-1 0-2 6-2 4.3 9-7	9 9 9 9 9 9 9 9 9 9 9 9 9 9 9 9 10 11 11 12 12 13 14 15 16	9-8 9-9 1-10 1-11 1-12 1-13 1-13 1-13 1-14 2-15 3-15 4-15 5-15	1 1 1 1 1 1 1 1 1 1 1 1 2 2	3.52 3.66 3.68 4.00 3.90 4.00 3.91 4.10 3.94 3.81 3.68 3.62 3.70
*Mar 10 *Mar 10 *Mar 11 Mar 13 Mar 13 Mar 13 Mar 14 *Mar 14 *Mar 17 *Mar 17 *Mar 17 *Mar 18 Mar 20 *Mar 24 *Mar 24 *Mar 25 Mar 28	CHARLOTTE CHARLOTTE CHARLOTTE PACIFIC UCONN IOWA STATE IOWA STATE at UTSA at UTSA at UTSA at UTSA at Baylor LA TECH LA TECH LA TECH TEXAS SOUTHERN		7.0 7.0 7.0 7.0 7.0 7.0 7.0 7.0 5.0 7.0 5.0 7.0 7.0 7.0 7.0	6 10 11 14 7 12 8 7 11 3 7 7 8 9 3	0 7 4 10 2 7 6 2 9 1 2 2 3 7 0	U 6 4 10 2 6 4 2 8 0 0 0 0 2 6 0 0	1 3 5 4 2 2 3 0 1 5 3 3 3 5 1	5 3 2 4 5 3 1 5 2 2 5 2 2 3 1 3 9	2 4 1 1 3 3 3 3 3 3 3 3 3 3 3 0 1 2 2 2 0 0 0)))))))))))	0 2 0 2 0 1 0 0 3 0 0 0 0 3 0 0 0 3 0	0 1 0 0 1 1 1 1 0 0 0 1 0 0 0			D D D D D D D D D D D D D D D D D D D	0 0 0 0 0 0 0 0 0 0 0 0 0 0 0 0 0 0 0	0 1 0 0 0 0 0 0 0 0 0 0 0 0 0 0 0 0 0 0	1-0 4.7 0.4 4-10 1-2 3.7 9-6 4.2 6-9 2.1 0-2 6-2 4.3 9-7 7-0	5 9 9 9 9 9 9 9 9 9 9 9 9 9 9 9 9 9 9 9	9-8 9-9 10 110 1-12 1-13 1-13 1-14 2-15 3-15 3-15 5-15 5-15	1 1 1 1 1 1 1 1 1 1 1 2 2 3	3.52 3.66 3.68 4.00 3.90 4.00 4.00 3.91 4.10 3.94 3.81 3.68 3.62 3.70 3.58
*Mar 10 *Mar 10 *Mar 11 Mar 13 Mar 13 Mar 13 Mar 14 *Mar 14 *Mar 14 *Mar 17 *Mar 17 *Mar 17 *Mar 20 *Mar 20 *Mar 24 *Mar 25 Mar 28 *Mar 30	CHARLOTTE CHARLOTTE CHARLOTTE PACIFIC UCONN IOWA STATE IOWA STATE IOWA STATE at UTSA at UTSA at UTSA at UTSA at Baylor LA TECH LA TECH LA TECH LA TECH TEXAS SOUTHERN at Florida Atlantic		7.0 7.0 7.0 7.0 7.0 7.0 7.0 5.0 7.0 5.0 7.0 7.0 7.0 7.0 8.0	6 10 11 14 7 12 8 7 11 3 7 7 8 9 3 3 3	U 7 4 10 2 7 6 2 9 1 2 2 3 7 0 0	U 6 4 10 2 6 4 2 8 0 0 0 2 6 0 0 2 6 0 0	1 3 5 4 2 2 3 0 1 5 3 3 3 5 1 5	5 3 4 5 3 1 5 2 5 2 5 2 3 1 3 9 9 9	2 4 1 1 3 3 3 3 3 3 3 3 3 3 3 3 3 3 3 3 3)))))))))))	0 2 0 2 0 1 0 0 3 0 0 0 0 0 0 0 0 0 0 0 0 0 0 0	U 1 0 0 1 1 1 1 0 0 0 1 0 0 0 0 0 0 0			D D D D D D D D D D D D D D D D D D D	0 0 0 0 0 0 0 0 0 0 0 0 0 0 0 0 0 0 0	0 1 0 0 0 0 0 0 0 0 0 0 0 0 0 0 0 0 0 0	1-0 4.7 0.4 4-10 1-2 3.7 9-6 4.2 6-9 2-1 0-2 6-9 2-1 0-2 6-2 4.3 9.7 7-0 1-0	\$ 99 99 99 99 99 99 99 99 99 99 99 99 99	9-8 9-9 -10 -11 -12 -13 0-13 1-13 1-13 1-13 1-14 2-15 3-15 4-15 5-15 5-15 5-15	1 1 1 1 1 1 1 1 1 1 1 1 1 1 1 1 2 2 3 3	3.52 3.66 3.68 4.00 3.90 4.00 3.91 4.10 3.94 3.81 3.68 3.62 3.70 3.58 3.45
*Mar 10 *Mar 10 *Mar 11 Mar 13 Mar 13 Mar 13 Mar 14 *Mar 14 *Mar 14 *Mar 17 *Mar 17 *Mar 17 *Mar 18 Mar 20 *Mar 24 *Mar 24 *Mar 28 *Mar 30 *Mar 30	CHARLOTTE CHARLOTTE PACIFIC UCONN IOWA STATE IOWA STATE IOWA STATE at UTSA at UTSA at UTSA at UTSA at Baylor LA TECH LA TECH LA TECH LA TECH TEXAS SOUTHERN at Florida Atlantic at Florida Atlantic		7.0 7.0 7.0 7.0 7.0 7.0 7.0 7.0 5.0 7.0 5.0 7.0 7.0 7.0 7.0 7.0 8.0 4.2	6 10 11 14 7 12 8 7 11 3 7 7 8 9 3 3 3 15	U 7 4 10 2 7 6 2 9 1 2 2 3 7 0 0 12	U 6 4 10 2 6 4 2 8 0 0 0 2 6 0 0 2 6 0 0 12	1 3 5 4 2 2 3 0 1 5 3 3 5 1 5 3	5 3 2 4 4 5 3 1 5 2 2 5 2 5 2 3 1 3 9 9 9 3	2 4 1 1 3 3 3 3 3 3 3 3 3 3 3 3 3 3 3 3 3)))))))))))))))	0 2 0 2 0 1 0 0 3 0 0 0 0 0 0 0 0 2	0 1 0 0 1 1 1 1 0 0 0 1 0 0 0 0 0 0 0 0			D D D D D D D D D D D D D D D D D D D	0 0 0 0 0 0 0 0 0 0 0 0 0 0 0 0 0 0 0	0 1 0 0 0 0 0 0 0 0 0 0 0 0 0 0 0 0 0 0	1-0 4-7 0-4 4-10 1-2 3-7 9-6 4-2 6-9 2-1 0-2 6-2 4-3 9-7 7-0 1-0 4-12	5 5 9 9 9 9 9 9 9 9 9 9 9 9 9	9-8 9-9 10 1-11 1-12 1-13 1-13 1-13 1-13 1-13 1-14 2-15 3-15 3-15 5-15 5-15 5-15 7-16	1 1 1 1 1 1 1 1 1 1 1 1 1 1 1 1 1 1 1	3.52 3.66 3.68 4.00 3.90 4.00 3.91 4.10 3.94 3.81 3.68 3.62 3.70 3.58 3.45 3.75
*Mar 10 *Mar 10 *Mar 11 Mar 13 Mar 13 Mar 13 Mar 14 *Mar 14 *Mar 14 *Mar 14 *Mar 17 *Mar 17 *Mar 17 *Mar 17 *Mar 20 *Mar 20 *Mar 24 *Mar 24 *Mar 25 Mar 28 *Mar 30 *Mar 31	CHARLOTTE CHARLOTTE CHARLOTTE PACIFIC UCONN IOWA STATE IOWA STATE IOWA STATE at UTSA at UTSA at UTSA at UTSA at Baylor LA TECH LA TECH LA TECH TEXAS SOUTHERN at Florida Atlantic at Florida Atlantic		7.0 7.0 7.0 7.0 7.0 7.0 7.0 7.0 7.0 7.0	6 10 11 14 7 12 8 7 11 3 7 7 8 9 3 3 3 3 5 4	U 7 4 10 2 7 6 2 9 9 1 2 2 3 7 0 0 0 12 1 1	U 6 4 10 2 6 4 2 8 0 0 0 2 6 0 0 2 6 0 0 12 0	1 3 5 4 2 2 3 0 1 5 3 3 3 5 1 5 3 1	5 3 2 4 5 3 1 5 2 2 5 2 2 3 1 1 3 9 9 9 3 3 7	2 4 1 1 3 3 3 3 3 3 3 3 3 3 3 3 3 3 3 3 3			0 2 0 2 0 1 0 0 3 0 0 0 0 0 0 0 0 0 0 0 0 0 0 0	0 1 0 0 1 1 1 1 0 0 0 0 1 0 0 0 0 0 0 0			0 0 0 0 0 0 1 1 1 0 0 0 0 0 0	0 0 0 0 0 0 0 0 0 0 0 0 0 0 0 0 0 0 0	0 1 0 0 0 0 0 0 0 0 0 0 0 0 0 0 0 0 0 0	1-0 4-7 0-4 4-10 1-2 3-7 9-6 4-2 6-9 2-1 0-2 6-2 4-3 9-7 7-0 1-0 4-12 2-1	\$ 99 99 99 99 99 99 99 99 99 99 99 99 99	9-8 9-9 -10 -11 -12 -13 1-13 1-14 2-15 3-15 4-15 5-15 5-15 5-15 7-16 3-16	1 1 1 1 1 1 1 1 1 1 1 1 1 1 1 1 1 1 1	3.52 3.66 3.68 4.00 3.90 4.00 3.91 4.10 3.94 3.81 3.68 3.62 3.70 3.58 3.45 3.75 3.64
*Mar 10 *Mar 10 *Mar 11 Mar 13 Mar 13 Mar 13 Mar 14 *Mar 14 *Mar 14 *Mar 14 *Mar 17 *Mar 17 *Mar 17 *Mar 17 *Mar 20 *Mar 20 *Mar 24 *Mar 24 *Mar 25 Mar 28 *Mar 30 *Mar 30 *Mar 31 Apr 04	CHARLOTTE CHARLOTTE CHARLOTTE PACIFIC UCONN IOWA STATE IOWA STATE IOWA STATE at UTSA at UTSA at UTSA at UTSA at UTSA at Eavior LA TECH LA TECH LA TECH LA TECH TEXAS SOUTHERN at Florida Atlantic at Florida Atlantic SAM HOUSTON STATE		7.0 7.0 7.0 7.0 7.0 7.0 7.0 7.0 7.0 7.0	6 10 11 14 7 12 8 7 11 3 7 7 8 9 3 3 3 15 4 7	U 7 4 10 2 7 6 2 9 1 2 2 3 7 0 0 0 12 1 4	U 6 4 10 2 6 4 2 8 0 0 0 2 6 0 0 2 6 0 0 12 0 2	1 3 5 4 2 2 3 0 1 5 3 3 5 1 5 3 1 1	5 3 2 4 4 5 3 1 5 2 5 2 2 5 2 2 3 1 3 9 9 3 3 7 7 2	2 4 1 1 3 3 3 3 3 3 3 3 3 3 3 3 3 3 3 3 0 1 1 2 2 2 0 0 0 2 2 1 1 2 0 0 0 2 1 0 0 0 2 0 0 0 0)))))))))))))))	0 2 0 2 0 1 0 3 0 0 0 3 0 0 0 2 0 0 0 0 0 0 0 0 0 0	0 1 0 0 1 1 1 1 0 0 0 1 0 0 0 0 0 0 0 0			0 1 0 0 0 0 1 1 1 0 0 1 1 0 0 0 0 0 0 0 0 0 0 0 0 0	0 0 0 0 0 0 0 0 0 0 0 0 0 0 0 0 0 0 0	0 1 0 0 0 0 0 0 0 0 0 0 0 0 0 0 0 0 0 0	1-0 4.7 0.4 4-10 1-2 3.7 9-6 4.2 6-9 2-1 0-2 6-2 4.3 9-7 7-0 1-0 4-12 2-1 3-4	\$ 99 99 99 99 99 99 99 99 99 90 10 111 112 12 13 14 15 16 17 77 18 18 18 18	9-8 9-9 1-10 1-11 1-12 1-13 1-14 2-14 2-15 3-15 4-15 5-15 3-15 3-15 3-15 7-16 3-16 3-17	1 1 1 1 1 1 1 1 1 1 1 1 1 1 1 1 1 1 1	3.52 3.66 3.68 4.00 3.90 4.00 3.91 4.10 3.94 3.81 3.68 3.62 3.70 3.58 3.45 3.75 3.64 3.59
*Mar 10 *Mar 10 *Mar 11 Mar 13 Mar 13 Mar 13 Mar 14 *Mar 14 *Mar 14 *Mar 17 *Mar 17 *Mar 17 *Mar 17 *Mar 17 *Mar 17 *Mar 18 Mar 20 *Mar 24 *Mar 24 *Mar 24 *Mar 25 Mar 28 *Mar 30 *Mar 31 Apr 04 Apr 07	CHARLOTTE CHARLOTTE CHARLOTTE PACIFIC UCONN IOWA STATE IOWA STATE IOWA STATE at UTSA at UTSA at UTSA at UTSA at Baylor LA TECH LA TECH LA TECH TEXAS SOUTHERN at Florida Atlantic at Florida Atlantic sAM HOUSTON STATE at Mississippi Valley		7.0 7.0 7.0 7.0 7.0 7.0 7.0 7.0 7.0 7.0	6 10 11 14 7 12 8 7 11 3 7 7 8 9 3 3 3 15 4 7 0	U 7 4 10 2 7 6 2 9 1 2 2 3 7 0 0 0 12 1 4 0	U 6 4 10 2 6 4 2 8 0 0 0 0 2 6 0 0 0 2 6 0 0 0 12 0 2 0 2 0	1 3 5 4 2 2 3 0 1 5 3 3 5 1 5 3 1 1 1	5 3 2 4 5 3 1 5 2 2 5 2 2 3 1 3 9 9 9 3 7 7 2 2 10	2 4 1 1 3 3 3 3 3 3 3 3 3 3 3 3 3 3 3 3 3)))))))))))))))))))	U 2 0 2 0 1 0 0 3 0 0 0 0 0 0 0 0 0 0 0 0 0 0 0	0 1 0 0 1 1 1 1 0 0 0 1 0 0 0 0 0 0 0 0			0 1 0 0 0 0 0 1 1 1 0 0 0 0 0 0 0 0 0 0 0 0 0	0 0 0 0 0 0 0 0 0 0 0 0 0 0 0 0 0 0 0	0 1 0 0 0 0 0 0 0 0 0 0 0 0 0	1-0 4.7 0.4 4-10 1-2 3-7 9-6 4-2 6-9 2-1 0-2 6-9 2-1 0-2 6-2 4-3 9-7 7-0 1-0 4-12 2-1 3-4 11-0	\$ 99 99 99 99 99 99 99 99 99 99 99 99 99	9-8 9-9 -10 -11 -12 -13 -13 1-13 1-14 -14 -15 -15 -15 -15 -15 -15 -15 -15 -15 -15	1 1 1 1 1 1 1 1 1 1 1 1 1 1 1 1 1 1 1	3.52 3.66 3.68 4.00 3.90 4.00 3.91 4.10 3.94 3.81 3.68 3.62 3.70 3.58 3.45 3.75 3.64 3.59 3.51
*Mar 10 *Mar 10 *Mar 11 Mar 13 Mar 13 Mar 13 Mar 14 *Mar 14 *Mar 14 *Mar 17 *Mar 17 *Mar 17 *Mar 17 *Mar 17 *Mar 17 *Mar 20 *Mar 20 *Mar 20 *Mar 24 *Mar 25 Mar 28 *Mar 30 *Mar 30 *Mar 30 *Mar 31 Apr 04 Apr 07 Apr 08 Apr 08	CHARLOTTE CHARLOTTE CHARLOTTE PACIFIC UCONN IOWA STATE IOWA STATE IOWA STATE at UTSA at UTSA at UTSA at UTSA at UTSA at Baylor LA TECH LA TECH LA TECH LA TECH TEXAS SOUTHERN at Florida Atlantic at Florida Atlantic at Florida Atlantic SAM HOUSTON STATE at Mississippi Valley at Mississippi Valley		7.0 7.0 7.0 7.0 7.0 7.0 7.0 7.0 7.0 7.0	6 10 11 14 7 12 8 7 11 3 7 7 8 9 3 3 3 15 4 7 0 2	U 7 4 10 2 7 6 2 9 1 2 2 3 7 0 0 12 1 4 0 0	U 6 4 10 2 6 4 2 8 0 0 0 2 6 0 0 2 6 0 0 12 0 2 0 0 0 12 0 0 0 0	1 3 5 4 2 2 3 0 1 5 3 3 5 1 5 3 1 5 3 1 1 3	5 3 2 4 4 5 3 1 5 2 2 5 2 2 5 2 3 1 3 9 9 9 3 3 7 7 2 2 10 4	2 4 1 1 3 3 3 3 3 3 3 3 3 3 3 3 3 3 3 3 3)))))))))))))))))))	U 2 0 2 0 1 0 0 3 0 0 0 3 0 0 0 0 0 0 0 0 0 0 0	0 1 0 0 1 1 1 1 0 0 0 1 0 0 0 0 0 0 0 0			0 1 0 0 0 0 1 1 1 1 0 0 0 0 0 0 0 0 0 0 0 0 0	0 0 0 0 0 0 0 0 0 0 0 0 0 0 0 0 0 0 0	U 1 0 0 0 0 0 0 0 0 0 0 0 0 0 0 0 0 0 0	1-0 4.7 0.4 4-10 1-2 3.7 9-6 4.2 6-9 2.1 0-2 6-9 2.1 0-2 6-2 4.3 9-7 7-0 1-0 4.12 2.1 3.4 11-0 9-0	\$ 99 99 99 99 99 99 99 99 99 99 99 99 99	9-8 9-9 1-10 1-11 1-12 1-13 1-14 2-14 2-15 3-15 3-15 3-15 3-15 3-15 3-15 3-15 3	1 1 1 1 1 1 1 1 1 1 1 1 1 1 1 1 1 1 1	3.52 3.66 3.68 4.00 3.90 4.00 3.91 4.10 3.94 3.81 3.68 3.62 3.70 3.58 3.45 3.75 3.64 3.59 3.51 3.43 3.39
*Mar 10 *Mar 10 *Mar 11 Mar 13 Mar 13 Mar 13 Mar 14 *Mar 14 *Mar 14 *Mar 17 *Mar 17 *Mar 17 *Mar 17 *Mar 17 *Mar 20 *Mar 20 *Mar 24 *Mar 24 *Mar 24 *Mar 25 Mar 28 *Mar 30 *Mar 30 *Mar 31 Apr 04 Apr 07 Apr 08 Apr 08 Apr 11	CHARLOTTE CHARLOTTE CHARLOTTE PACIFIC UCONN IOWA STATE IOWA STATE IOWA STATE at UTSA at UTSA at UTSA at UTSA at UTSA at UTSA at Eavior LA TECH LA TECH LA TECH LA TECH TEXAS SOUTHERN at Florida Atlantic at Florida Atlantic at Florida Atlantic SAM HOUSTON STATE at Mississippi Valley at Mississippi Valley at Mississippi Valley		7.0 7.0 7.0 7.0 7.0 7.0 7.0 7.0 7.0 7.0	6 10 11 14 7 12 8 7 11 3 7 7 8 9 3 3 7 7 8 9 3 3 3 15 4 7 0 2 7 9 9	U 7 4 10 2 7 6 2 9 1 2 2 3 7 0 0 12 1 4 0 0 4	U 6 4 10 2 6 4 2 8 0 0 0 2 6 0 0 2 6 0 0 2 0 0 12 0 0 2 0 0 2 2	1 3 5 4 2 2 3 0 1 5 3 3 5 1 5 3 1 1 1 3 1 5	5 3 2 4 5 3 1 5 2 5 2 5 2 5 2 3 1 1 3 9 9 9 3 7 7 2 10 4 9 5	2 4 1 1 3 3 3 3 3 3 3 3 3 3 3 3 3 3 3 3 3)))))))))))))))))))	U 2 0 2 0 1 0 0 3 0 0 0 3 0 0 0 0 0 0 0 0 0 0 0	0 1 0 0 1 1 1 1 0 0 0 0 0 0 0 0 0 0 0 0			0 1 1 0 0 0 1 1 1 1 0 0 1 1 1 0 0 0 0 0 0 0 0 0 0 0 0 0	0 0 0 0 0 0 0 0 0 0 0 0 0 0 0 0 0 0 0	U 1 0 0 0 0 0 0 0 0 0 0 0 0 0 0 0 0 0 0	1-0 4.7 0.4 4-10 1-2 3.7 9-6 4.2 6-9 2-1 0-2 6-9 2-1 0-2 6-2 4.3 9-7 7-0 1-0 4-12 2-1 3.4 11-0 9-0 7-4	\$ 9 9 9 9 9 9 9 9 9 9 9 9 9	9-8 9-9 10 11 1-12 1-13 1-13 1-13 1-13 1-13 1-13 1	1 1 1 1 1 1 1 1 1 1 1 1 1 1 1 1 1 1 1	3.52 3.66 3.68 4.00 3.90 4.00 3.91 4.10 3.94 3.81 3.68 3.62 3.70 3.58 3.45 3.75 3.64 3.59 3.51 3.43 3.39 3.43
*Mar 10 *Mar 10 *Mar 11 Mar 13 Mar 13 Mar 13 Mar 14 *Mar 14 *Mar 14 *Mar 17 *Mar 17 *Mar 17 *Mar 17 *Mar 20 *Mar 20 *Mar 20 *Mar 24 *Mar 24 *Mar 24 *Mar 25 Mar 28 *Mar 30 *Mar 30 *Mar 30 *Mar 31 Apr 04 Apr 08 Apr 08 Apr 11 *Apr 14	CHARLOTTE CHARLOTTE CHARLOTTE PACIFIC UCONN IOWA STATE IOWA STATE IOWA STATE at UTSA at UTSA at UTSA at UTSA at UTSA at Baylor LA TECH LA TECH LA TECH LA TECH TEXAS SOUTHERN at Florida Atlantic at Florida Atlantic at Florida Atlantic SAM HOUSTON STATE at Mississippi Valley at Mississippi Valley at Mississippi Valley at Mississippi Valley at UTEP		7.0 7.0 7.0 7.0 7.0 7.0 7.0 7.0 7.0 7.0	6 10 11 14 7 12 8 7 11 3 7 7 8 9 3 3 15 4 7 0 2 7	U 7 4 10 2 7 6 2 9 1 2 2 3 7 0 0 12 1 4 0 0 4 5	U 6 4 10 2 6 4 2 8 0 0 0 2 6 0 0 2 6 0 0 12 0 2 0 0 2 5	1 3 5 4 2 2 3 0 1 5 3 3 5 1 5 3 3 5 1 5 3 1 1 1 3 1	5 3 2 4 4 5 3 1 5 2 2 5 2 3 1 3 9 9 9 3 3 7 7 2 10 4 4 9	2 4 1 1 3 3 3 3 3 3 3 3 3 3 3 3 3 3 3 3 3)))))))))))))))))))	U 2 0 2 0 1 0 0 3 0 0 0 0 0 0 0 0 0 0 0 0 0 0 0	0 1 0 0 1 1 1 1 0 0 0 0 0 0 0 0 0 0 0 0 0			0 0 0 0 0 0 0 0 0 0 0 0 0 0	0 0 0 0 0 0 0 0 0 0 0 0 0 0 0 0 0 0 0	U 1 0 0 0 0 0 0 0 0 0 0 0 0 0 0 0 0 0 0	1-0 4.7 0.4 4-10 1-2 3.7 9-6 4.2 6-9 2-1 0-2 6-2 4.3 9-7 7-0 1-0 4-12 2-1 3.4 11-0 9-0 7-4 9-5	s s s s s s s s s s s s s s	9-8 9-9 10 11 12 12 13 0-13 1-14 2-15 3-15 1-14 2-15 3-15 5-15 5-15 5-15 5-15 5-15 5-15 5	1 1 1 1 1 1 1 1 1 1 1 1 1 1 1 1 1 1 1	3.52 3.66 3.68 4.00 3.90 4.00 3.91 4.10 3.94 3.81 3.68 3.62 3.70 3.58 3.45 3.75 3.64 3.59 3.51 3.43 3.39 3.43 3.56
*Mar 10 *Mar 10 *Mar 11 Mar 13 Mar 13 Mar 13 Mar 14 *Mar 14 *Mar 14 *Mar 17 *Mar 17 *Mar 17 *Mar 17 *Mar 17 *Mar 17 *Mar 20 *Mar 20 *Mar 20 *Mar 24 *Mar 24 *Mar 25 Mar 28 *Mar 30 *Mar 30 *Mar 30 *Mar 31 Apr 04 Apr 07 Apr 08 Apr 08 Apr 11	CHARLOTTE CHARLOTTE CHARLOTTE PACIFIC UCONN IOWA STATE IOWA STATE IOWA STATE at UTSA at UTSA at UTSA at UTSA at UTSA at UTSA at Eavior LA TECH LA TECH LA TECH LA TECH TEXAS SOUTHERN at Florida Atlantic at Florida Atlantic at Florida Atlantic SAM HOUSTON STATE at Mississippi Valley at Mississippi Valley at Mississippi Valley		7.0 7.0 7.0 7.0 7.0 7.0 7.0 7.0 7.0 7.0	6 10 11 14 7 12 8 7 11 3 7 7 8 9 3 3 7 7 8 9 3 3 15 4 7 0 2 7 9 12	U 7 4 10 2 7 6 2 9 1 2 2 3 7 0 0 12 1 2 1 4 0 0 4 5 11	U 6 4 10 2 6 4 2 8 0 0 0 2 6 0 0 2 6 0 0 2 6 0 0 2 5 8	1 3 5 4 2 2 3 0 1 5 3 3 5 1 5 3 1 5 3 1 1 1 3 1 5 2	5 3 2 4 4 5 3 1 5 2 5 2 2 5 2 2 5 2 2 3 1 1 3 9 9 9 3 3 7 7 2 10 4 9 5 5 5 5 5 5 5 5 5 5 5 5 5 5 5 5 5 5	2 4 1 1 3 3 3 3 3 3 3 3 3 3 3 3 3 3 3 3 3)))))))))))))))))))	U 2 0 2 0 1 0 0 3 0 0 0 3 0 0 0 2 0 0 0 0 2 0 0 0 0	0 1 0 0 0 1 1 1 0 0 0 0 0 0 0 0 0 0 0 0 0			0 0 0 0 0 0 0 0 0 0 0 0 0 0	U 0 0 0 0 0 0 0 0 0 0 0 0 0 0 0 0 0 0 0	0 1 0 0 0 0 0 0 0 0 0 0 0 0 0	1-0 4.7 0.4 4-10 1-2 3.7 9-6 4-2 6-9 2-1 0-2 6-2 4.3 9-7 7-0 1-0 4-12 2-1 3.4 11-0 9-0 7-4 9-5 8-11	\$ 9 9 9 9 9 9 9 9 9 9 9 9 9	9-8 9-9 10 11 1-12 1-13 1-13 1-13 1-13 1-13 1-13 1	1 1 1 1 1 1 1 1 1 1 1 1 1 1 1 1 1 1 1	3.52 3.66 3.68 4.00 3.90 4.00 3.91 4.10 3.94 3.81 3.68 3.62 3.70 3.58 3.45 3.75 3.64 3.59 3.51 3.43 3.39 3.43

April 18 - VS. Abilene Christian

	BROADC	AST BIOS	
	GRAH-MIN SO • Outfield • 5-2 Hallettsville, Texas Hallettsville HS	CAREER GAME HIGHS Runs, 3, at Texas Tech (3/5/17) Hits: 3, at Texas Tech (3/5/17) HR: 0 RBI: 2 at LA Tech (4/30/17) TB: 4, last at MVSU (4/8/18)	2018 SEASON GAME HIGHS Runs: 2, at MVSU (4/8/18) Hits: 2, vs. Houston Baptist (4/11/18) HR: 0 RBI: 0 TB: 4, at MVSU (4/8/18)
2	LINDSAY GREGORY SO • Infield • 5-5 Kingwood, Texas Kingwood HS	CAREER GAME HIGHS Runs: 2, last vs. Iowa State (3/14/18) Hits: 4, vs. Southern Miss (4/9/17) HR: 2, at Texas Tech (3/4/17) RBI: 3, last at MVSU (4/8/18) TB: 9, at Texas Tech (3/4/17)	2018 SEASON GAME HIGHS Runs: 2, last vs. Iowa State (3/14/18) Hits: 2, last at MVSU (4/8/18) HR: 0 RBI: 3, last at MVSU (4/8/18) TB: 4, last at MVSU (4/8/18)
3	HARLEY PERELLA PUH-REL-LA JR • Infield • 5-5 Frisco, Texas Heritage HS	CAREER GAME HIGHS Runs: 3, last vs. Wichita State (3/4/17) Hits: 4 vs. Georgia Tech (4/10/16) HR: 1, last vs. LA Tech (3/24/18) RBI: 4, last vs. UTEP (3/11/17) TB: 6, last vs. UMBC (2/25/17)	2018 SEASON GAME HIGHS Runs: 2, last vs. Grambling (2/25/18) Hits: 2, last vs. Nicholls (3/4/18) HR: 1, last vs. LA Tech (3/24/18) RBI: 2, vs. Mount St. Mary's (2/17/18) TB: 5, vs. Nicholls (3/4/18)
4	KATIE CLARK SO • Outfield • 5-3 Katy, Texas Stephen F. Austin	CAREER GAME HIGHS Runs: 2, last vs. Houston Baptist (4/11/18) Hits: 4, vs. LA Tech (3/24/18) HR: 2, at UTSA (3/17/18) RBI: 2, last vs. Houston Baptist (4/11/18) TB: 8, at UTSA (3/17/18)	2018 SEASON GAME HIGHS Runs: 2, last vs. Houston Baptist (4/11/18) Hits: 4, vs. LA Tech (3/24/18) HR: 2, at UTSA (3/17/18) RBI: 2, last vs. Houston Baptist (4/11/18) TB: 8, at UTSA (3/17/18)
5	SALLY GASTELO JR • Outfield • 5-5 Yuma, Ariz. Arizona Western	CAREER GAME HIGHS* Runs: 4, at Eastern Arizona (4/29/17) Hits: 4, last at Eastern Arizona (4/29/17) HR: 2, vs. UT Arlington (3/4/18) RBI: 7, at Chandler-Gilbert (3/21/17) TB: 8, vs. UT Arlington (3/4/18) * - some statistics from junior college	2018 SEASON GAME HIGHS Runs: 2, vs. UT Arlington (3/4/18) Hits: 2, last at UTEP (4/14/18) HR: 2, vs. UT Arlington (3/4/18) RBI: 4, vs. UT Arlington (3/4/18) TB: 8, vs. UT Arlington (3/4/18)
6	LACY GREGORY SO • Infield • 5-5 Kingwood, Texas Kingwood HS	CAREER GAME HIGHS Runs: 3, last vs. LA Tech (3/25/18) Hits: 4, at ULM (2/8/18) HR: 2, at ULM (2/8/18) RBI: 8, at ULM (2/8/18) TB: 11, at ULM (2/8/18)	2018 SEASON GAME HIGHS Runs: 3, last vs. LA Tech (3/25/18) Hits: 4, at ULM (2/8/18) HR: 2, at ULM (2/8/18) RBI: 8, at ULM (2/8/18) TB: 11, at ULM (2/8/18)
7	HOPE TRAUTWEIN TROUT-WINE FR • Pitcher • 5-11 Pflugerville, Texas Hendrickson HS	CAREER GAME HIGHS IP: 8.0, last at FAU (3/30/18) K: 13, vs. Grambling (2/24/18)	2018 SEASON GAME HIGHS IP: 8.0, last at FAU (3/30/18) K: 13, vs. Grambling (2/24/18)

April 18 - VS. Abilene Christian

	BROADC	AST BIOS	
8	HANNA REBAR SO • Outfield • 5-8 San Antonio, Texas Stephen F. Austin	CAREER GAME HIGHS Runs: 2, vs. Houston Baptist (4/11/18) Hits: 3, last vs. Iowa State (3/14/18) HR: 1, last vs. LA Tech (3/24/18) RBI: 4, vs. Nicholls (3/4/18) TB: 6, vs. Iowa State (3/14/18) IP: 0.1, last vs. Iowa State (3/14/18)	2018 SEASON GAME HIGHS Runs: 2, vs. Houston Baptist (4/11/18) Hits: 3, last vs. Iowa State (3/14/18) HR: 1, last vs. LA Tech (3/24/18) RBI: 4, vs. Nicholls (3/4/18) TB: 6, vs. Iowa State (3/14/18) IP: 0.1, last vs. Iowa State (3/14/18)
9	MIRANDA HOLGUIN OL-GEEN FR • Utility • 5-0 Cibolo, Texas Steele HS	CAREER GAME HIGHS Runs: 2, at MVSU (4/7/18) Hits: 1, last at UTEP (4/15/18) HR: N/A RBI: 1, last at MVSU (4/8/18) Hits: 1, last at UTEP (4/15/18)	2018 SEASON GAME HIGHS Runs: 2, at MVSU (4/7/18) Hits: 1, last at UTEP (4/15/18) HR: N/A RBI: 1, last at MVSU (4/8/18) Hits: 1, last at UTEP (4/15/18)
10	LAUREN CRAINE JR • Pitcher • 5-7 Aledo, Texas Aledo HS	CAREER GAME HIGHS IP: 7, last vs. UTSA (3/25/17) K: 6, vs. Appalachian State (2/25/17)	2017 SEASON GAME HIGHS IP: 7, last vs. UTSA (3/25/17) K: 6, vs. Appalachian State (2/25/17)
11	NICOLE OCHOTNICKI OHCH-OTT-NICKI SO • Catcher • 5-8 Cedar Park, Texas Vista Ridge HS	CAREER GAME HIGHS Runs: 2, vs. Iowa State (3/14/18) Hits: 3, last vs. Iowa State (3/14/18) HR: 1, last at UTEP (4/15/18) RBI: 3, at UTEP (4/15/18) TB: 5, vs. Rhode Island (2/16/18)	2018 SEASON GAME HIGHS Runs: 2, vs. Iowa State (3/14/18) Hits: 3, last vs. Iowa State (3/14/18) HR: 1, last at UTEP (4/15/18) RBI: 3, at UTEP (4/15/18) TB: 5, vs. Rhode Island (2/16/18)
12	ALLY LINDSEY FR • Pitcher • 5-9 Flower Mound, Texas Marcus HS	CAREER GAME HIGHS IP: 4.0, last at MVSU (4/8/18) K: 3, last at MVSU (4/8/18)	2018 SEASON GAME HIGHS IP: 4.0, last at MVSU (4/8/18) K: 3, last at MVSU (4/8/18)
14	HANNAH GERECKE GER-KEY JR • Outfield • 5-7 La Grange, Texas La Grange HS	CAREER GAME HIGHS Runs: 2, vs. Wichita State (3/4/17) Hits: 3 vs. FIU (4/3/16) HR: 1, last vs. Prairie View (2/25/18) RBI: 2, vs. Southern Miss (4/9/17) TB: 6, at Texas Tech (3/5/17)	2018 SEASON GAME HIGHS Runs: 1, last vs. Tulsa (3/2/18) Hits: 2, last vs. LA Tech (3/24/18) HR: 1, vs. Prairie View (2/25/18) RBI: 1, last at MVSU (4/8/18) TB: 5, vs. Prairie View (2/25/18)
15	KOURTNEY WILLIAMS FR • Utility • 5-2 Keller, Texas Keller HS	CAREER GAME HIGHS Runs: 2, last at MVSU (4/8/18) Hits: 2, last at MVSU (4/8/18) HR: 1, vs. Prairie View (2/24/18) RBI: 1, last at MVSU (4/8/18) TB: 5, vs. Prairie View (2/24/18)	2018 SEASON GAME HIGHS Runs: 2, last at MVSU (4/8/18) Hits: 2, last at MVSU (4/8/18) HR: 1, vs. Prairie View (2/24/18) RBI: 1, last at MVSU (4/8/18) TB: 5, vs. Prairie View (2/24/18)

APRIL 18 - VS. ABILENE CHRISTIAN



BROADCAST BIOS

GRACE BLAGG SR • Outfield • 5-3 Denton, Texas NCTC CAREER GAME HIGHS Runs: 1, last at MVSU (4/8/18) Hits: 2, at MVSU (4/7/18) HR: 0 RBI: 2, at MVSU (4/7/18) TB: 2, at MVSU (4/7/18) 2018 SEASON GAME HIGHS Runs: 1, last at UTEP (4/14/18) Hits: 2, at MVSU (4/7/18) HR: 0 RBI: 2, at MVSU (4/7/18) TB: 2, at MVSU (4/7/18)



BRIANA VALDEZ FR • Infield • 5-4 El Paso, Texas Eastlake HS

CAREER GAME HIGHS Runs: 2, vs. Rhode Island (2/16/18) Hits: 1, last at UTSA (3/17/18) HR: N/A RBI: N/A TB: 1, last at UTSA (3/17/18) 2018 SEASON GAME HIGHS Runs: 2, vs. Rhode Island (2/16/18) Hits: 1, last at UTSA (3/17/18) HR: N/A RBI: N/A TB: 1, last at UTSA (3/17/18)



SAM REA RAY JR • First Base • 5-6 Scottsdale, Ariz. Phoenix College

MARIA PRIEST

FR • Infield/Pitcher • 5-9

Stonewall, Okla. Latta HS CAREER GAME HIGHS* Runs: 4, vs. Central Arizona (2/23/16) Hits: 3, last vs. Chandler-Gilbert (4/23/17) HR: 2, at UTSA (3/17/18) RBI: 5, last vs. LA Tech (3/25/18) TB: 8, last at UTSA (3/17/18) * - some statistics from junior college 2018 SEASON GAME HIGHS Runs: 2, at UTSA (3/17/18) Hits: 2, last at UTEP (4/14/18) HR: 2, at UTSA (3/17/18) RBI: 5, vs. LA Tech (3/25/18) TB: 8, at UTSA (3/17/18)

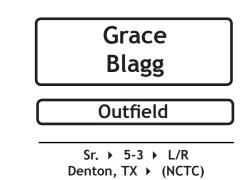
CAREER GAME HIGHS IP: 8.0, vs. UT Arlington (3/4/18) K: 6, vs. Prairie View (2/24/18) 2018 SEASON GAME HIGHS IP: 8.0, vs. UT Arlington (3/4/18) K: 6, vs. Prairie View (2/24/18)



RHYLIE MAKAWE MA-KA-WEE JR • Infield • 5-5.5 Aledo, Texas Aledo HS

CAREER GAME HIGHS Runs: 2, last at MVSU (4/8/18) Hits: 3, at Texas Tech (3/5/17) HR: 1, last at UTEP (4/14/18) RBI: 3, last at UTEP (4/14/18) TB: 6, (two times) 2018 SEASON GAME HIGHS Runs: 2, last at MVSU (4/8/18) Hits: 2, last at MVSU (4/8/18) HR: 1, last at UTEP (4/14/18) RBI: 3, at UTEP (4/14/18) TB: 4, last at UTEP (4/14/18)





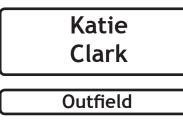
- Collected her first hits & RBI in a UNT uniform in the series opener at MVSU
- Made her third career start and first of the season in RF against MVSU
 - Appeared in 19 games this season as a pinch runner or pinch hitter

Date	Opponent	Pos	AB	R	H	RBI	2B	3B	HR	BB	SB	CS	HBP S	SAC	SF	GDP	ĸ	PO	A	E	Avg
Feb 08	at UL Monroe	pr	0	0	0	0	0	0	0	0	0	0	0	0	0	0	0	0	0	0	.000
Feb 09	vs UT Martin	pr	0	0	0	0	0	0	0	0	0	0	0	0	0	0	0	0	0	0	.000
Feb 16	vs Bowling Green	pr	0	0	0	0	0	0	0	0	0	0	0	0	0	0	0	0	0	0	.000
Feb 16	vs Rhode Island	pr	0	0	0	0	0	0	0	0	0	0	0	0	0	0	0	0	0	0	.000
Feb 17	vs Mount St. Mary's	ph/of	0	0	0	0	0	0	0	1	0	0	0	0	0	0	0	1	0	0	.000
Feb 18	at Elon	ph	1	0	0	0	0	0	0	0	0	0	0	0	0	0	0	0	0	0	.000
Feb 24	PRAIRIE VIEW A&M	of	1	0	0	0	0	Ó	0	0	0	0	Ö	0	0	0	0	Ö	0	0	.000
Feb 25	GRAMBLING	ph	1	0	0	0	0	0	0	0	0	0	0	0	0	0	0	0	0	0	.000
Feb 25	PRAIRIE VIEW A&M	c	Ó	0	0	0	0	0	0	0	0	0	Ő	0	0	0	0	Ö	0	0	.000
Mar 03	UT ARLINGTON	ph	1	0	0	0	0	0	0	0	0	0	0	0	0	0	0	0	0	0	.000
Mar 04	NICHOLLS	pr	Ó	0	0	0	Ő	Ő	Ő	Ō	0	0	Ö	0	Ō	0	0	Ő	Ō	Ō	.000
Mar 10	CHARLOTTE-2	of	0	0	0	0	0	0	0	0	0	0	0	0	0	0	0	0	0	0	.000
Mar 13	PACIFIC	pr	0	0	0	0	0	0	0	0	0	0	0	0	0	0	0	0	0	0	.000
Mar 14	IOWA STATE-1	of	0	0	0	0	0	0	0	0	0	0	0	0	0	0	0	0	0	0	.000
Mar 28	TEXAS SOUTHERN-1	of	1	0	0	0	0	0	0	0	0	0	0	0	0	0	1	0	0	0	.000
Mar 30	at Florida Atlantic-2	ph	0	0	0	0	0	0	0	1	0	0	0	0	0	0	0	0	0	0	.000
Apr 07	at Mississippi Valley	of	3	0	2	2	0	0	0	0	0	0	0	0	0	0	0	0	0	0	.250
Apr 08	at Mississippi Valley-2	*of	1	1	0	0	0	0	0	2	0	0	0	1	0	0	0	0	0	0	.222
Apr 14	at UTEP-1	pr	0	1	0	0	0	0	0	0	0	0	0	0	0	0	0	0	0	0	.222
Totals		1gs	9	2	2	2	0	0	0	4	0	0	0	1	0	0	1	1	0	0	.222

On base pct. .462 · Slugging pct. .222

Year	avg	gp-ga	ab	r	h	2b	3b	hr	rbi	tb	sig%	bb	hbp	80	gdp	ob%	sf	sh	sb-att	ро	а	e	fid%
2017	.000	24-2	12	5	0	0	0	0	0	0	.000	0	0	7	0	.000	0	0	1-3	3	0	0	1.000
2018	.222	19-1	9	2	2	0	0	0	2	2	.222	4	0	1	0	.462	0	1	0-0	1	0	0	1.000
TOTAL	.095	43-3	21	7	2	0	0	0	2	2	.095	4	0	8	0	.240	0	1	1-3	4	0	0	1.000





So. ► 5-3 ► L/L Katy, TX ► (Stephen F. Austin)

Leads the team in BA (.365), runs (29), hits (46), sac flies (3) and stolen bases (16)

• Reached base safely in 14 straight games; .434 OBP in that span

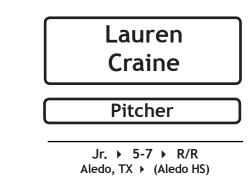
Date	Opponent	Pos	AB	R	H	RBI	2B	3B	HR	BB	SB		HBP S	_	_	GDP	K	PO	A	E	Avg
Feb 16	vs Bowling Green	ph	1	0	1	0	0	0	0	0	0	0	0	0	0	0	0	0	0	0	1.000
Feb 16	vs Rhode Island	*of	3		1	0	0	0	0	0	1	0	0	1	0	0	0	1	0	0	.500
Feb 17	vs Mount St. Mary's	*of	4	1	1	1	0	0	0	0	2	0	0	0	0	0	2	0	0	0	.375
Feb 18	at Elon	*of	3	1	1	1	0	0	1	0	0	0	0	0	0	0	1	0	0	0	.364
Feb 24	PRAIRIE VIEW A&M	*of	4	1	3	0	0	0	0	0	2	0	0	0	0	0	0	1	0	0	.467
Feb 24	GRAMBLING	*of	3	0	0	0	0	0	0	0	0	0	0	0	0	0	0	1	0	0	.389
Feb 25	GRAMBLING	*of	3	2	3	2	0	0	0	0	1	0	0	0	1	0	0	0	0	0	.476
Feb 25	PRAIRIE VIEW A&M	*of	4	1	2	0	0	1	0	0	0	0	0	0	0	0	0	0	0	0	.480
Mar 02	UNIVERSITY OF TULS	*of	4	1	2	1	0	0	1	0	0	0	0	0	0	0	0	2	0	0	.483
Mar 03	UT ARLINGTON	*of	3	0	1	0	0	0	0	0	0	0	0	0	0	0	1	0	0	0	.469
Mar 03	NICHOLLS	*of	3	0	1	0	0	0	0	0	0	0	0	0	0	0	0	1	0	0	.457
Mar 04	NICHOLLS	*of	4	2	2	0	0	0	0	0	1	0	0	0	0	0	0	1	0	0	.462
Mar 04	UT ARLINGTON	*of	4	1	2	1	0	0	0	0	0	0	0	1	0	0	0	2	0	0	.465
Mar 10	CHARLOTTE-1	*of	3	0	0	1	0	0	0	0	0	0	0	0	1	0	0	3	0	0	.435
Mar 10	CHARLOTTE-2	*of	4	0	1	0	0	0	0	0	1	0	0	0	0	0	1	1	0	0	.420
Mar 11	CHARLOTTE	*of	4	0	1	0	1	0	0	0	0	0	0	0	0	0	0	0	0	0	.407
Mar 13	PACIFIC	*of	4	2	3	0	0	0	0	0	0	1	0	0	0	0	0	1	0	0	.431
Mar 13	UCONN	*of	3	Ō	Ō	0	0	0	Ō	0	0	0	0	0	0	0	1	Ó	0	0	.410
Mar 14	IOWA STATE-1	*of	4	Ō	1	Ō	Ő	Ő	Ō	Ō	0	0	Ō	Ō	0	Ō	1	4	Ō	Ō	.400
Mar 14	IOWA STATE-2	*of	4	2	1	Ő	Ő	Ő	Ō	Ō	Ő	Ő	0	Õ	0	Ő	Ó	1	Ō	0	.391
Mar 17	at UTSA-1	*of	4	2	2	2	Ō	Ő	2	Ō	Ō	Ō	Ō	Ō	0	Ō	Ō	2	Ō	Ō	.397
Mar 17	at UTSA-2	*of	4	ō	ō	ō	Ő	Ő	ō	Ō	Ő	Ō	Ő	Õ	Ō	Ő	Õ	2	Ő	Ō	.377
Mar 18	at UTSA	*of	2	õ	1	1	ŏ	õ	õ	2	1	ŏ	õ	õ	Õ	õ	ŏ	1	Õ	Õ	.380
Mar 20	at Baylor	*of	3	ŏ	Ó	Ó	ŏ	ŏ	ŏ	ō	Ó	ŏ	ŏ	ŏ	Ő	ŏ	ŏ	1	ŏ	Ő	.366
Mar 24	LA TECH-1	*of	4	1	4	1	1	ŏ	õ	ŏ	ŏ	ŏ	ŏ	ŏ	õ	ŏ	ŏ	2	õ	õ	.395
Mar 24	LA TECH-2	*of	2	1	0	1	Ó	ŏ	ŏ	Ĭ	ŏ	ŏ	ŏ	ŏ	1	ŏ	ĭ	3	1	õ	.386
Mar 25	LATECH	*of	4	1	2	1	1	ŏ	ŏ	Ó	ŏ	ŏ	ŏ	ŏ	Ó	ŏ	1	2	ó	ŏ	.391
Mar 28	TEXAS SOUTHERN-1	*of	4	2	2	1	Ó	ŏ	1	ŏ	1	ŏ	ŏ	ŏ	ŏ	ŏ	Ó	ō	ŏ	ŏ	.396
Mar 30	at Florida Atlantic-1	*of	Ā	ñ	1	ó	ŏ	ŏ	ò	ŏ	ó	ŏ	ŏ	ŏ	ŏ	ŏ	ŏ	1	ŏ	ŏ	.390
Mar 30	at Florida Atlantic-2	*of	3	1	1	ŏ	ŏ	ŏ	ŏ	ŏ	ŏ	ŏ	ŏ	ŏ	ŏ	ŏ	ŏ	ó	ŏ	ŏ	.388
Mar 31	at Florida Atlantic	*of	3	0	1	ŏ	ŏ	ŏ	ŏ	ŏ	1	ŏ	ŏ	1	ŏ	ŏ	ŏ	ŏ	ŏ	ŏ	.387
Apr 04	SAM HOUSTON STAT	*of	3	1	1	ŏ	ŏ	ŏ	ŏ	ĭ	1	ŏ	ŏ	ò	ŏ	ŏ	ŏ	ŏ	ŏ	ŏ	.385
Apr 07	at Mississippi Valley	*of	ő	1	ò	ŏ	ŏ	ŏ	ŏ	1	1	ŏ	ŏ	ŏ	ŏ	ŏ	ŏ	ŏ	ŏ	ŏ	.385
Apr 08	at Mississippi Valley-2	*of	4	0	1	ŏ	ő	ŏ	ő	ó	4	ŏ	ŏ	ő	ő	ŏ	ŏ	2	ő	ő	.381
Apr 11	HOUSTON BAPTIST	*of	4	2	2	2	ŏ	ŏ	1	ő	4	ŏ	ŏ	ŏ	ő	0	ŏ	4	ŏ	0	.385
Apr 11	at UTEP-1	*of	4	4	0	_	ő	ŏ	0	3	4	ŏ	-	ő	-	ő	ő	-	ő	4	
Apr 14			4	1	0	0			0		1		0		0	0		1			.378
Apr 14	at UTEP-2	*of	4	0	1	-	0	0	0	0	0	0	0	0	0	0	0	-	0	0	.374
Apr 15	at UTEP	*of	400	00	0	47	0	0	0	-	10	0	0	0	0	0	9	20	0	0	.365
Totals		37gs	126	29	46	11	3	1	6	9	16	1	0	3	3	0	9	39	1	1	.365

On base pct. .399 · Slugging pct. .548

Year	avg	gp-ga	ab	r	h	2b	3b	hr	rbi	tb	sig%	bb	hbp	80	gdp	ob%	af	sh	sb-att	ро	а	e	fid%
2018	.365	38-37	126	29	46	3	1	6	17	69	.548	9	0	9	0	.399	3	3	16-17	39	1	1	.976
TOTAL	.365	38-37	126	29	46	3	1	6	17	69	.548	9	0	9	0	.399	3	3	16-17	39	1	1	.976

Player Profiles





- Redshirting in 2018 due to injury
- Team's only returning pitcher
- Career highs in wins (5), IP (81.2) and K (34) in 2017

								CRA	INE,	Lau	ren													
Year	avg	gp-ga	ab	r	h	2b	3b	hr	rbi	tb	sig%	bb	hbp	80	gdp	ob%	əf	sh	ab-att		ро	а	e	fid%
2016	.000	0-0	0	0	0	0	0	0	0	0	.000	0	0	0	0	.000	0	0	0-0		0	14	0	1.000
2017	.000	0-0	0	0	0	0	0	0	0	0	.000	0	0	0	0	.000	0	0	0-0		3	4	0	1.000
TOTAL	.000	0-0	0	0	0	0	0	0	0	0	.000	0	0	0	0	.000	0	0	0-0		3	18	0	1.000
Year	era	W-I	арр	ga	cg	sho	sv	ip	h	3	r er	bb	80	20	3b	hr	1	bf	bavg	wp	hbp	bk	af	a sha
2016	6.54	1-6	28	5	0	0/0	1	63.1	99	5	46	16	16	18	2	14	3	80	.349	2	3	1	1	2 3
2017	8.16	5-6	27	12	3	2/0	0	81.2	108	80	74	36	34	25	2	16	3	98	.314	3	8	0	1	2 8
TOTAL	7.45	6-12	55	17	3	2/0	1	145.0	207	131	1 120	52	50	43	4	30	7	06	.330	5	11	1	4	4 11

												ly el	0								
							(0	utf	ielo	1								
								Yun	-	lr. ► AZ ►			R/R a We	ster	'n)						
	REEK		(.	571)	ded), fou ed in	ır rı	ıns,	two	RB	l in t	hat	spa	n						r-14		
Date Feb 08 Feb 09 Feb 16 Feb 16 Feb 17 Feb 18 Feb 25 Feb 25 Feb 25 Mar 02 Mar 03 Mar 04 Mar 10 Mar 10 Mar 13 Mar 13 Mar 14 Mar 17	Opponent at UL Monroe vs Central Arkansas vs UT Martin vs Bowling Green vs Rhode Island vs Mount St. Mary's at Elon PRAIRIE VIEW A&M GRAMBLING PRAIRIE VIEW A&M UNIVERSITY OF TULS NICHOLLS UT ARLINGTON CHARLOTTE-1 CHARLOTTE-2 CHARLOTTE-2 CHARLOTTE PACIFIC UCONN IOWA STATE-1 at UTSA-2	Pos pr/of *of *of *dh *dh ph *dh *dh ph/of *of ph/of *of ph ph/of *of	AB 1434 21331231312 12313121231	R11101100002000000000000000000000000000	H 1 1 1 1 1 0 0 1 1 0 0 0 0 0 0 0 0 0 0 0	RBI 1 0 1 2 1 0 1 0 0 0 0 0 0 0 0 0 0 0 0 0	2B 1 0 0 0 0 0 0 0 0 0 0 0 0 0 0 0 0 0 0	3B 0 0 0 0 0 0 0 0 0 0 0 0 0 0 0 0 0 0 0	HR 000000000000000000000000000000000000	BB 0 0 0 0 0 0 0 0 0 0 0 0 0 0 0 0 0 0	SB 000000000000000000000000000000000000	CS 000000000000000000000000000000000000	HBP 9 0 0 0 0 0 0 0 0 0 0 0 0 0 0 0 0 0 0 0	SAC 0 0 0 0 0 0 0 0 0 0 0 0 0 0 0 0 0 0 0	SF 0 0 0 0 0 0 0 0 0 0 0 0 0 0 0 0 0 0 0	GDP 0 0 0 0 0 0 0 0 0 0 0 0 0 0 0 0 0 0 0	K000010001021000010100	PO 1 1 0 0 0 0 0 0 0 0 0 0 0 0 0 0 0 0 0	A 0 0 0 0 0 0 0 0 0 0 0 0 0 0 0 0 0 0 0	E0010000000000000000000000000000000000	Ave 1.000 .400 .373 .331 .277 .286 .265 .225 .225 .235 .255 .235 .255 .235 .244 .222 .244 .222 .244 .222
Mar 18 Mar 20 Mar 28 Mar 30 Apr 04 Apr 07 Apr 08 Apr 11 Apr 14 Apr 14 Apr 15 Totals	at UTSA at Baylor TEXAS SOUTHERN-1 at Florida Atlantic-2 SAM HOUSTON STAT at Mississippi Valley at Mississippi Valley-2 HOUSTON BAPTIST at UTEP-1 at UTEP-2 at UTEP	*of ph dh of *dh dh *of *of *of 19gs	2 1 2 3 2 4 3 4 3 3 74	0 0 0 0 1 1 1 1 1 3	0 1 0 2 2 2 2 0 20	0 1 0 0 0 1 1 0 0 1 1 0 0 1 1 3	0 0 1 0 0 1 0 1 0 0 6	000000000000000000000000000000000000000	0 0 0 0 0 0 0 0 0 0 0 0 0 4	1 0 0 0 1 0 0 0 0 0 0 0 0 0 0 0 0 0 0 0	000000000000000000000000000000000000000	000000000000000000000000000000000000000	0 0 0 0 0 0 0 0 0 0 0 0	000000000000000000000000000000000000000	000000000000000000000000000000000000000	000000000000000000000000000000000000000	1 0 0 0 0 0 0 0 0 0 0 0 0 0 0 0 0 0 0 0	5 0 0 0 0 1 0 1 2	000000000000000000000000000000000000000	000000000000000000000000000000000000000	.20 .20 .21 .21 .21 .21 .23 .25 .26 .28 .27

On base pct. .299 • Slugging pct. .514

Year	avg	gp-ga	ab	r	h	2b	3b	hr	rbi	tb	alg%	bb	hbp	80	gdp	ob%	sf	sh	sb-att	ро	а	e	fid%
2018	.270	32-19	74	13	20	6	0	4	13	38	.514	2	1	10	0	.299	0	1	2-2	12	0	3	.800
TOTAL	.270	32-19	74	13	20	6	0	4	13	38	.514	2	1	10	0	.299	0	1	2-2	12	0	3	.800

Player Profiles

	TE AN E		St	arte	d in	22	of 4	t RB 2 ga	a Gra	G Jr. nge, 22 g s for	ere outf 5- TX o game	Me	C R/F Gran	nge H an R Gree	BI do	is se	easo	s. M' on ding		
Date Feb 08 Feb 09 Feb 16 Feb 16 Feb 17 Feb 18 Feb 24 Feb 24 Feb 25 Mar 02 Mar 02 Mar 02 Mar 04 Mar 04 Mar 10 Mar 11 Mar 13 Mar 13 Mar 14 Mar 14 Mar 17 Mar 20 Mar 24 Mar 24 Mar 25 Mar 30 Mar 30 Mar 30 Mar 31 Apr 07 Apr 08 Apr 08 Apr 14 Apr 15 Totals	Opponent at UL Monroe vs Central Arkansas vs UT Martin vs Bowling Green vs Rhode Island vs Mount St. Mary's at Elon PRAIRIE VIEW A&M GRAMBLING PRAIRIE VIEW A&M GRAMBLING PRAIRIE VIEW A&M UNIVERSITY OF TULS UT ARLINGTON NICHOLLS UT ARLINGTON CHARLOTTE-2 CHARLOTTE-2 CHARLOTTE PACIFIC UCONN IOWA STATE-1 IOWA STATE-1 IOWA STATE-2 at UTSA-1 at UTSA-2 at Baylor LA TECH-1 LA TECH-1 LA TECH-2 LA TECH TEXAS SOUTHERN-1 at Florida Atlantic-1 at Florida Atlantic-2 at Florida Atlantic at Mississippi Valley-1 at Mississippi Valley-1 at UTEP-1 at UTEP-2 at UTEP	Pos *of *of pr *of ph/of *of *of *of of *of of *of of *of *of	AB 3320202203323112102022212231210422110422110157	R 1 0 0 1 1 1 0 0 0 0 0 0 0 0 0 0 0 0 0	- 45	RBI 0 0 0 0 0 0 0 0 0 0 0 0 0 0 0 0 0 0 0	2B 1 0 0 0 0 0 0 0 0 0 0 0 0 0	3B 0 0 0 0 0 0 0 0 0 0 0 0 0 0 0 0 0 0 0	HR 0 0 0 0 0 0 0 0 0 0 0 0 0 0 0 0 0 0 0	BB 0 0 0 0 0 0 0 0 0 0 0 0 0 0 0 0 0 0	SB 1 0 0 0 0 0 0 0 0 0 0 0 0 0 0 0 0 0 0	140.000	HBP 0 0 0 0 0 0 0 0 0 0 0 0 0 0 0 0 0 0 0	10.00	1.10	GDP 0 0 0 0 0 0 0 0 0 0 0 0 0 0 0 0 0 0 0	к 10220000000000000000000000000000000000	PO 0 0 1 0 2 0 0 0 0 1 5 2 3 0 0 1 1 0 0 1 1 0 0 1 1 0 0 1 0 1 0 0 0 0 1 3 8 3 5 1 0 0 1 0 1 0 0 0 0 0 0 0 0 0 0 0 0 0	A 0 0 0 0 0 0 0 0 0 0 0 0 0 0 0 0 0 0 0	

On base pct. .295 · Slugging pct. .368

Year	avg	gp-ga	ab	r	h	2b	3b	hr	rbi	tb	sig%	bb	hbp	80	gdp	ob%	af	sh	sb-att	ро	а	e	fid%
2016	.227	35-16	44	6	10	3	0	0	1	13	.295	7	0	9	0	.333	0	4	3-4	26	3	2	.935
2017	.223	51-46	121	14	27	4	0	3	14	40	.331	14	2	29	0	.312	1	2	6-6	68	1	0	1.000
2018	.246	36-22	57	9	14	4	0	1	3	21	.368	3	1	8	0	.295	0	2	1-2	38	1	1	.975
TOTAL	.230	122-84	222	29	51	11	0	4	18	74	.333	24	3	46	0	.312	1	8	10-12	132	5	3	.979

							Halle	S	ora 0.	hr utfi	ille nar ield 2 → (Hall	רח L/R	ille I							
GREEN		Tie	d wi	th th	ne G	ireg	ory t	wir	is fo	r th	vlear e tea gam	m le	ead	in tr	iple	s (2)	eak)	
Date Opponent Feb 08 at UL Monroe Feb 08 vs Central Arkansas Feb 16 vs Bowling Green Feb 17 vs Mount St. Mary's Feb 24 PRAIRIE VIEW A&M Feb 25 PRAIRIE VIEW A&M Feb 25 PRAIRIE VIEW A&M Mar 03 UT ARLINGTON Mar 03 NICHOLLS Mar 04 NICHOLLS Mar 04 UT ARLINGTON Mar 10 CHARLOTTE-1 Mar 11 CHARLOTTE Mar 12 PACIFIC Mar 13 PACIFIC Mar 14 IOWA STATE-1 Mar 14 IOWA STATE-2 Mar 17 at UTSA-1 Mar 17 at UTSA-2 Mar 18 at UTSA Mar 20 at Baylor Mar 28 TEXAS SOUTHERN-1 Mar 30 at Florida Atlantic-1 Mar 31 at Florida Atlantic Apr 04 SAM HOUSTON STAT Apr 08 at Mississippi Valley Apr 08 at Mississippi Valley-2	Pos *of *dh *of pr/of *of *of *dh *dh *of *dh *of pr *of pr *of pr pr ph of ph *of *of *of *of *of *of *of *of *of *of	AB 1333133230210102100121332423110 52	R1100000110001001121110011211110011001112111100110011121111100110011121111100111211111001111001111001111001111001111001111	H 000000000000000000000000000000000000	RBI 0 0 0 0 0 0 0 0 0 0 0 0 0 0 0 0 0 0 0	2B 000000000000000000000000000000000000	3B 0 0 0 0 0 0 0 0 0 0 0 0 0 0 0 0 0 0 0	HR000000000000000000000000000000000000	BB 1 0 0 0 0 0 0 0 0 0 0 0 0 0 0 0 0 0 0	SB 0000010001000000000000000000000000000	CS 0 1 0 0 0 0 0 0 0 0 0 0 0 0 0 0 0 0 0	IBP S 0 0 0 0 0 0 0 0 0 0 0 0 0 0 0 0 0 0 0	AC 1000000100000000000000000000000000000	SF 0 0 0 0 0 0 0 0 0 0 0 0 0 0 0 0 0 0 0	GDP 0 0 0 0 0 0 0 0 0 0 0 0 0 0 0 0 0 0 0	K 1011001001001001000000000000000000000	PO 2 0 1 0 0 0 1 1 0 0 0 0 1 1 0 0 0 0 1 1 0 0 0 0 1 1 0 0 0 0 1 1 0 0 0 0 1 1 0 0 0 0 1 0 0 0 0 0 1 0 0 0 0 0 0 1 0	A 0 0 0 0 0 0 0 0 0 0 0 0 0 0 0 0 0 0 0	E0000000000000000000000000000000000000	

On base pct. .361 · Slugging pct. .327

Year	avg	gp-ga	ab	r	h	2b	3b	hr	rbi	tb	sig%	bb	hbp	80	gdp	ob%	af	sh	ab-att	ро	а	0	fid%
2017	.240	47-31	100	16	24	0	2	0	3	28	.280	6	2	23	1	.296	0	0	10-12	19	0	0	1.000
2018	.250	31-20	52	16	13	0	2	0	0	17	.327	9	0	10	0	.361	0	5	7-10	18	0	1	.947
TOTAL	.243	78-51	152	32	37	0	4	0	3	45	.296	15	2	33	1	.320	0	5	17-22	37	0	1	.974

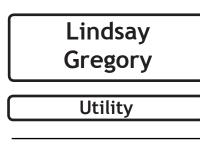
											_ac	cy gor	у								
							(nfie		D (D								
	EAT FU	5).						King	-	-		5 (Kin	gwoo	od H	IS)						-
	EEI		sec	ond	in r	uns	(23)), hit	s (3	9), c	loul	oles	and t (8) a strea	nd	tota	l bas	ses	(67)		ks	
Date Feb 08 Feb 08 Feb 09 Feb 16	Opponent at UL Monroe vs Central Arkansas vs UT Martin vs Bowling Green	Pos *2b *2b *dh *2b	AB 4 3 3	R 2000	H 4 1 2 0	RBI 8 2 2 0	2B 1 1 0	3B 0 0 0	HR 2 0 0 0	BB 0 1 0	SB 0 0 0	CS 0 0 0	HBP S	AC 0000000	SF C	0 0 0 0	K 0000	PO 0 1 0 4	A 2 1 0	E0000	Av 1.00 .71 .70 .53
Feb 16 Feb 17 Feb 18 Feb 24	vs Rhode Island vs Mount St. Mary's at Elon PRAIRIE VIEW A&M	*2b *2b *2b *1b	333	1002	1000	20000	0000	0000	0000	1 0 2	000	0000	00000	0 0 0 1	00000	00000	0000	1 1 2 12	0 3 0 0	0000	.50 .42 36
Feb 24 Feb 25 Feb 25 Mar 02 Mar 03	GRAMBLING GRAMBLING PRAIRIE VIEW A&M UNIVERSITY OF TULS UT ARLINGTON	*dh *dh *2b/ss *2b *1b	33343	1 3 1 0 0	1 2 1 0 1	030000	0 1 0 1 0 1	01000	0 1 0 0 0 0	0 1 0 0 0 0	000000	00000	000000	0 0 1 0 0 0	00000	000000	00000	0 0 1 0 4	00330	00000	.34 .34 .37 .37 .33 .33
Mar 03 Mar 04 Mar 04 Mar 10	NICHOLLS NICHOLLS UT ARLINGTON CHARLOTTE-1	*2b *2b *2b *dh *dh	3 4 1	0 1 0 0 1	00000	0 1 0 0	00000	00000	00000	0 1 0 1	00000	00000	00000	00001	00000	00000	0001	1 3 0 0	1 2 1 0	00200	.31 .28 .26 .26
Mar 10 Mar 11 Mar 13 Mar 13 Mar 14	CHARLOTTE-2 CHARLOTTE PACIFIC UCONN IOWA STATE-1	*dh *dh/2b *2b *2b	33332	000	1 1 1 1	0100	00000	00000	000000	00000	000000	000000	000000	00000	00100	0000000	0 1 1 0	00012	000100	00000	.26 .27 .27 .28
Mar 14 Mar 17 Mar 17 Mar 18 Mar 20	IOWA STATE-2 at UTSA-1 at UTSA-2 at UTSA at Baylor	*2b *2b *2b *2b *2b *2b	3 4 4 4 3	1 0 0 0	1 2 1 1 0	3 1 0 0	0 1 0 0 0 0	00000	1 0 0 0 0 0	00000	000000	000000	00000	1 0 0 0 0 0 0	00000	000000	00011	0 1 1 2	42301	00000	.28 .29 .29 .29 .29
Mar 24 Mar 24 Mar 25 Mar 28	LA TÉCH-1 LA TECH-2 LA TECH TEXAS SOUTHERN-1	*2b *dh *2b *2b	3 3 4 1	0131	0230	0 1 1 0	0010	00000	0 1 1 0	0000	00000	00000	000	00000	0000	00000	2000	1 0 1 0	0000	0000	.27 .28 .30 .30
Mar 30 Mar 30 Mar 31 Apr 04	at Florida Atlantic-1 at Florida Atlantic-2 at Florida Atlantic SAM HOUSTON STAT at Mississioni Valley	*2b *2b/dh *2b *2b/ss *2b/ss	42330	0 0 0 0 1	02000	0 1 0 0	00000	00000	00000	00001	00000	0000	00100	00010	00000	00100	1 0 0 1 0	2 1 4 1 0	4 1 5 0	00000	.28 .30 .29 .28
Apr 07 Apr 08 Apr 11 Apr 14 Apr 14	at Mississippi Valley at Mississippi Valley-2 HOUSTON BAPTIST at UTEP-1 at UTEP-2	*2b *2b *2b *2b *2b *2b	0 4 4 4 4	1 1 0	0 2 2 1 2	0 1 2 2 1	0 1 0 0	00100	0 1 0 0 0 0	1 0 0 0 0	0 1 0 0 0 0 0	000000	00000	00000	00000	000000	00011	02233	0 3 0 1	0 1 1 0 0	.28 .29 .30 .29 .30
Apr 15 Totals	at UTEP	*dh 41gs	2 123	0 23	2 39	0 33	0	0	0 7	2 13	0	0	0	0	0	0	0 11	0 59	0 42	0 4	.31

On base pct. .388 . Slugging pct. .585

Year	avg	gp-ga	ab	r	h	2b	3b	hr	rbi	tb	sig%	bb	hbp	80	gdp	ob%	af	sh	sb-att	ро	а	e	fid%
2017	.317	56-56	167	22	53	11	1	7	34	87	.521	16	4	27	2	.386	2	5	4.4	100	28	4	.970
2018	.317	41-41	123	23	39	8	2	7	33	72	.585	13	2	11	1	.388	1	5	2-2	59	42	4	.962
TOTAL	.317	97-97	290	45	92	19	3	14	67	159	.548	29	6	38	3	.387	3	10	6-6	159	70	8	.966



Player Profiles



So. ► 5-5 ► R/R Kingwood, TX ► (Kingwood HS)

- Leads the team in doubles (9) and sac hits (13) and tied for team lead in triples (2)
- Her 13 sac hits are tied for fourth-most in a season in program history

Date	Opponent	Pos	AB	R	H	RBI	2B	3B	HR	BB	SB		HBP SA		SF		ĸ	PO	A	E	Avg
Feb 08	at UL Monroe	*SS	3	2	1	0	0	0	0	1	0	0	0	0	0	0	0	3	1	2	.333
Feb 08	vs Central Arkansas	*SS	4	1	1	0	0	0	0	0	0	0	0	0	0	0	0	1	4	0	.286
Feb 09	vs UT Martin	*SS	1	0	0	0	0	0	0	0	0	0	0	2	0	0	0	2	3	0	.250
Feb 16	vs Rhode Island	*SS	3	0	0	1	0	0	0	0	0	0	0	0	1	0	1	3	0	1	.182
Feb 18	at Elon	*SS	2	0	0	0	0	0	0	0	0	0	0	0	0	0	1	5	0	0	.154
Feb 24	PRAIRIE VIEW A&M	*SS	3	0	1	0	0	0	0	0	0	1	0	0	0	0	0	0	3	0	.188
Feb 24	GRAMBLING	*SS	2	0	2	0	1	0	0	0	2	0	0	0	0	0	0	2	0	0	.278
Feb 25	GRAMBLING	*ss/dh	3	1	1	3	0	1	0	0	0	0	0	0	0	0	1	1	2	0	.286
Feb 25	PRAIRIE VIEW A&M	*SS	1	0	0	0	0	0	0	1	0	0	0	0	0	0	1	2	1	0	.273
Mar 02	UNIVERSITY OF TULS	*SS	3	0	0	0	0	0	0	0	0	0	0	0	0	0	1	1	1	0	.240
Mar 03	UT ARLINGTON	*SS	2	0	1	0	0	0	0	0	0	0	0	0	0	0	0	1	1	0	.259
Mar 03	NICHOLLS	*SS	1	Ő	Ó	Õ	Ő	Ō	Ō	Ō	Ō	Ő	Ō	1	Ō	Ō	Ő	2	3	Ō	.250
Mar 04	NICHOLLS	*SS	3	1	2	Õ	2	Ō	Ō	1	Õ	Ő	Ō	Ó	Ō	Õ	Õ	3	2	Ō	.290
Mar 04	UT ARLINGTON	*SS	4	1	2	1	ĩ	ŏ	ŏ	1	ŏ	ŏ	ŏ	ŏ	ŏ	ŏ	ŏ	1	2	1	.314
Mar 10	CHARLOTTE-1	*SS	2	ó	õ	Ó	Ó	ŏ	ŏ	2	õ	õ	õ	õ	õ	õ	ĭ	Ó	1	Ó	.297
Mar 10	CHARLOTTE-2	*SS	4	Ĩ	2	ŏ	Ĭ	ŏ	ŏ	ō	ŏ	ŏ	ŏ	ŏ	ŏ	ŏ	Ó	1	2	ŏ	.317
Mar 11	CHARLOTTE	*SS	3	ó	õ	ŏ	Ó	ŏ	ŏ	ŏ	ŏ	ŏ	ŏ	ŏ	ŏ	ŏ	1	1	2	ŏ	.295
Mar 13	PACIFIC	*SS	2	1	2	1	ŏ	ŏ	ŏ	1	1	ŏ	ŏ	1	ŏ	ŏ	ò	Ó	3	ŏ	.326
Mar 13	UCONN	*SS	2	ó	1	ò	ŏ	ŏ	ŏ	ó	ò	ŏ	ŏ	ó	ŏ	ŏ	ŏ	3	3	ŏ	.327
Mar 14	IOWA STATE-1	*SS	3	ŏ	ó	ŏ	ŏ	ŏ	ŏ	ŏ	ŏ	ŏ	ŏ	ĭ	ŏ	ŏ	1	4	ĭ	ŏ	.308
Mar 14	IOWA STATE-2	*\$\$	2	2	1	ŏ	ŏ	ŏ	ŏ	1	ŏ	ŏ	ŏ	1	ŏ	ŏ	ó	7	4	2	.315
Mar 17	at UTSA-1	*SS	4	1	1	ŏ	ĭ	ŏ	ŏ	ó	ŏ	ŏ	ŏ	ò	ŏ	ŏ	ĭ	1	ō	ő	.310
Mar 17	at UTSA-2	*\$\$	2	1	- 1	ő	ò	ŏ	ŏ	1	ŏ	ŏ	ŏ	ŏ	ŏ	ŏ	ò	0	1	ŏ	.311
Mar 18	at UTSA	*SS		ò	ó	ŏ	ŏ	ŏ	ŏ	ó	ŏ	ŏ	ŏ	ŏ	ŏ	ŏ	1	1	1	ŏ	.292
			4	ŏ	4	ő	ő	ŏ	ŏ	ŏ	ő	ő	1	ŏ	ŏ	ő		3	ò	ŏ	.292
Mar 20 Mar 24	at Baylor LA TECH-1	*SS	4	ŏ	-	-	ő		ŏ	ŏ	-	1	ó	1	-	ő			1	ŏ	.299
		*SS	3		2	2	0	0		-	0		U I	1	0	0	0	52	3	-	
Mar 24	LA TECH-2	*SS	4	0	~	U.	~	0	0	0	0	0		-	0	~	0		_	0	.306
Mar 25	LA TECH	*SS	4	0	1	1	1	0	0	0	0	0	0	0	0	0	0	4	0	2	.303
Mar 28	TEXAS SOUTHERN-1	*SS	2	0	0	0	0	0	0	0	0	0	0	0	0	0	1	0	1	0	.295
Mar 30	at Florida Atlantic-1	*SS	2	0	1	0	0	0	0	1	0	0	0	1	0	0	0	1	1	1	.300
Mar 30	at Florida Atlantic-2	*SS	1	1	0	0	0	0	0	1	0	0	0	0	0	0	0	2	0	0	.296
Mar 31	at Florida Atlantic	*SS	3	1	0	0	0	0	0	1	0	0	0	0	0	0	0	0	2	0	.286
Apr 04	SAM HOUSTON STAT	*ss/2b	4	0	2	2	0	0	0	0	0	0	0	0	0	0	0	0	4	1	.295
Apr 07	at Mississippi Valley	*SS	1	1	1	0	0	0	0	0	1	0	0	0	0	0	0	0	0	0	.303
Apr 08	at Mississippi Valley-1	*C	4	0	1	3	1	0	0	0	0	0	0	0	0	0	2	5	0	0	.301
Apr 08	at Mississippi Valley-2	*SS	4	1	2	3	0	1	0	0	0	0	0	0	0	0	0	4	1	0	.309
Apr 11	HOUSTON BAPTIST	*SS	4	0	1	0	1	0	0	0	0	0	0	0	0	0	0	2	1	0	.307
Apr 14	at UTEP-1	*SS	3	0	1	2	0	0	0	1	0	0	0	1	0	0	0	2	4	1	.308
Apr 14	at UTEP-2	*SS	2	0	0	0	0	0	0	0	0	0	0	2	0	0	1	3	1	0	.302
Apr 15	at UTEP	*SS	3	0	0	0	0	0	0	0	0	0	0	1	0	0	1	1	1	1	.294
Totals		40gs	109	16	32	19	9	2	0	13	4	2	2	13	1	0	16	76	61	12	.294

On base pct. .376 · Slugging pct. .413

Year	avg	gp-ga	ab	r	h	2b	3b	hr	rbi	tb	alg%	bb	hbp	80	gdp	ob%	sf	sh	ab-att	ро	а	8	fid%
2017	.307	55-54	163	19	50	10	0	3	22	69	.423	13	5	24	0	.374	1	11	9-10	123	65	7	.964
2018	.294	40-40	109	16	32	9	2	0	19	45	.413	13	2	16	0	.376	1	13	4-6	76	61	12	.919
TOTAL	.301	95-94	272	35	82	19	2	3	41	114	.419	26	7	40	0	.375	2	24	13-16	199	126	19	.945

	TE AN REEN		• A	ppe	ed a car ared ir ag 2-fo	267	of t	tw he N	Fr. olo, o rui	Uti	▶ (S n the reen'	R/F R/F teele seri s 42	es o gar	oper nes	ner a	agai	nst l	ŴVS	U	
Date Feb 08 Feb 16 Feb 16 Feb 17 Feb 25 Feb 25 Mar 04 Mar 10 Mar 10 Mar 10 Mar 11 Mar 13 Mar 14 Mar 13 Mar 14 Mar 24 Mar 25 Mar 28 Mar 20 Mar 30 Mar 30 Mar 31 Apr 04 Apr 07 Apr 08 Apr 11 Totals	Opponent at UL Monroe vs Central Arkansas vs Bowling Green vs Rhode Island vs Mount St. Mary's GRAMBLING PRAIRIE VIEW A&M UT ARLINGTON CHARLOTTE-1 CHARLOTTE-1 CHARLOTTE-2 CHARLOTTE UCONN IOWA STATE-2 at UTSA LA TECH-1 LA TECH-1 LA TECH-1 LA TECH-1 LA TECH-1 LA TECH-1 LA TECH-1 TEXAS SOUTHERN-1 at Florida Atlantic-1 at Florida Atlantic-2 at Florida Atlantic-2 at Florida Atlantic-3 at Mississippi Valley at Mississippi Valley-1 HOUSTON BAPTIST at UTEP	Pos 2b ss 2b 2b 2b 2b 2b 2b 2b 2b 2b 2b 2b 2b 2b	AB 00 30 00 00 00 32 10 00 00 00 20 00 00 23 00 23 00 23 00 23 00 23 00 00 00 23 00 00 00 00 00 00 00 00 00 00 00 00 00	R 0 0 0 0 0 0 0 0 0 0 0 0 0 0 0 0 0 0 0	H RBI 0	2B 000000000000000000000000000000000000	3B 000000000000000000000000000000000000	HR 000000000000000000000000000000000000	BB 00000000000000000000000000000000000	SB 000000000000000000000000000000000000	CS 000000000000000000000000000000000000	HBP S 0 0 0 0 0 0 0 0 0 0 0 0 0 0 0 0 0 0 0	AC 000000000000000000000000000000000000	SF 0 0 0 0 0 0 0 0 0 0 0 0 0 0 0 0 0 0 0	GDP 0 0 0 0 0 0 0 0 0 0 0 0 0 0 0 0 0 0 0	K0010000100000000000000000000000000000	PO 102000023510001022000002235120000002235	A 0 0 5 0 3 0 0 1 1 1 2 0 1 1 0 0 1 0 3 0 0 0 2 1 1 1 1 2 5	E02100000000000000000000000000000000000	Avg .000 .001 .001 .091 .091 .091 .125 .167 .167 .167 .167

On base pct. .250 • Slugging pct. .167

Үеаг	avg	gp-ga	ab	r	h	2b	3b	hr	rbi	tb	sig%	bb	hbp	80	gdp	ob%	sf	sh	ab-att	ро	а		fid%
2018	.167	27-6	18	4	3	0	0	0	2	3	.167	2	0	5	0	.250	0	0	2-2	25	25	4	.926
TOTAL	.167	27-6	18	4	3	0	0	0	2	3	.167	2	0	5	0	.250	0	0	2-2	25	25	4	.926

										L	A _in	lly dse	ey						
								C			Pit	che	r)				
								_	Flowe				R/R (Marc	us HS)				
		HUA	•	Tie	d he	er ca	ree	r hig	h wit	th fo	our ii	nning	gs pito	hed	and th	ree st	rikec	outs	٦
	44	F		-					pril 8 er of		Year	in 2	017						
Date Feb 16	Opponent vs Rhode Island	GS	• 1.0	-	trict R 2	: 5-6 ER 2		so 0	er of	the 3B 0	HR 0	in 20	BK HE	1 0	7-5	W-L 0-0	Sv 0	ERA 14.00	NP 24
Feb 16 Feb 18	vs Rhode Island at Elon	GS	1.0	Dis H	trict R 2 0	5-6	BB	so 0	2B 0	the 3B 0	HR 0 0	WP 0	BK HE	1 0 1 0	7-5 1-6	0-0		14.00 14.00	24 7
Feb 16 Feb 18 Feb 25	vs Rhode Island at Elon GRAMBLING	GS *	1.0 0.0 1.0	Dis H	trict 2 0 0	ER 2 0 0	BB 2 1 0	so 0 0	er of	3B 0 0 0	HR 0 0	WP 0 0	ВК НЕ 0 0	1 0 1 0 0 0	7-5 1-6 14-3	0-0 0-0 0-0	000	14.00 14.00 7.00	24 7 12
Feb 16 Feb 18 Feb 25 Feb 25	vs Rhode Island at Elon GRAMBLING PRAIRIE VIEW A&M		1.0 0.0 1.0 4.0	Dis H	trict R 2 0	ER 2 0 0	BB	so 0	2B 0	3B 0 0 0	HR 0 0	WP 0	BK HE	1 0 1 0	7-5 1-6 14-3	0-0	0	14.00 14.00	24 7 12 51
Feb 16 Feb 18 Feb 25 Feb 25 Mar 03	vs Rhode Island at Elon GRAMBLING		1.0 0.0 1.0	Dis H	R 2 0 0 0 7	ER 2 0 0 0 5	BB 2 1 0 2 1	so 0 0 2 1 0	2B 0	3B 0 0 0 0	HR 0 0	WP 0 0	BK HE 0 0 0 0	1 0 1 0 0 0	7-5 1-6 14-3 3-2	0-0 0-0 0-0 0-0	00000	14.00 14.00 7.00 2.33	24 7 12 51 56
Feb 16 Feb 18 Feb 25 Feb 25 Mar 03 Mar 04	vs Rhode Island at Elon GRAMBLING PRAIRIE VIEW A&M UT ARLINGTON	ż	1.0 0.0 1.0 4.0 1.2	Dis H	trict 2 0 0 7 3 0	ER 2 0 0	BB 2 1 0 2 1 3 1	so 0 0 2 1 0 0	2B 0	3B 0 0 0	HR 0 0	WP 0 0	ВК НЕ 0 0	1 0 1 0 0 0 1 0 0 0	7-5 1-6 14-3 3-2 0-10	0-0 0-0 0-0 0-0 0-0	000000	14.00 14.00 7.00 2.33 6.39	24 7 12 51 56
Feb 16 Feb 18 Feb 25 Feb 25 Mar 03 Mar 04 Mar 10	vs Rhode Island at Elon GRAMBLING PRAIRIE VIEW A&M UT ARLINGTON NICHOLLS	ż	1.0 0.0 1.0 4.0 1.2 2.0 0.0 3.0	Dis H	trict 2 0 0 7 3 0 2	ER 2 0 0 0 5 3	BB 2 1 0 2 1 3 1 3	so 0 0 2 1 0 3	2B 0	3B 0 0 0 0 0	HR 0 0 0 1 1	WP 0 1 0 1 0 1 0	BK HE 0 0 0 0 0	1 0 1 0 0 0 1 0 0 0	7-5 1-6 14-3 3-2 0-10 7-10	0-0 0-0 0-0 0-0 0-0 0-0 0-0 0-0	000000000000000000000000000000000000000	14.00 14.00 7.00 2.33 6.39 7.24	24 7 12 51 56 37 7
Feb 16 Feb 18 Feb 25 Feb 25 Mar 03 Mar 04 Mar 10 Mar 13	vs Rhode Island at Elon GRAMBLING PRAIRIE VIEW A&M UT ARLINGTON NICHOLLS CHARLOTTE-2	ż	1.0 0.0 1.0 4.0 1.2 2.0 0.0	Dis H	trict 2 0 0 7 3 0	ER 2 0 0 0 5 3	BB 2 1 0 2 1 3 1 3 0	so 0 0 2 1 0	2B 0 0 1 1 1 1	3B 0 0 0 0 0 0 0	HR 0 0 0 1 1 0	WP 0 0	BK HE 0 0 0 0 0	1 0 1 0 0 0 1 0 0 0	7-5 1-6 14-3 3-2 0-10 7-10 4-7 4-10	0-0 0-0 0-0 0-0 0-0 0-0 0-0	00000000	14.00 14.00 7.00 2.33 6.39 7.24 7.24	24 7 12 51 56 37 7 65
Feb 16 Feb 18 Feb 25 Feb 25 Mar 03 Mar 04 Mar 10 Mar 13 Mar 17	vs Rhode Island at Elon GRAMBLING PRAIRIE VIEW A&M UT ARLINGTON NICHOLLS CHARLOTTE-2 PACIFIC	ż	1.0 0.0 1.0 4.0 1.2 2.0 0.0 3.0	Dis H	trict 2 0 0 7 3 0 2	ER 2 0 0 5 3 0 2	BB 2 1 0 2 1 3 1 3 0	so 0 0 2 1 0 0 3 0 0	2B 0 0 1 1 1 1 0 1	3B 0 0 0 0 0 0 0 0 0 0 0 0	HR 0 0 0 1 1 0 0	WP 0 1 0 1 0 1 0	BK HE 0 0 0 0 0 0 0 0 0	1 0 0 0 0 0 0 0 0 0 0 0 0 0 0 0	7-5 1-6 14-3 3-2 0-10 7-10 4-7 4-7 4-10 6-9	0-0 0-0 0-0 0-0 0-0 0-0 0-0 0-0 0-0 0-0	000000000000000000000000000000000000000	14.00 14.00 7.00 2.33 6.39 7.24 7.24 6.63	24 7 12 51 56 37 7 65
	vs Rhode Island at Elon GRAMBLING PRAIRIE VIEW A&M UT ARLINGTON NICHOLLS CHARLOTTE-2 PACIFIC at UTSA-2	ż	1.0 0.0 1.0 4.0 1.2 2.0 0.0 3.0 0.2	Dis H	rict R 2 0 0 7 3 0 2 0	ER 2 0 0 5 3 0 2 0	BB 2 1 0 2 1 3 1 3	so 0 0 2 1 0 0 3 0 0	2B 0 0 1 1 1 1	3B 0 0 0 0 0 0 0 0 0 0 0	HR 0 0 0 1 1 0 0	WP 0 1 0 1 0 1 0 0	BK HE 0 0 0 0 0 0 0 0 0 0 0	1 0 1 0 0 0 0 0 0 0 0 0 0 0 0 0	7-5 1-6 14-3 3-2 0-10 7-10 4-7 4-7 4-10 6-9	0-0 0-0 0-0 0-0 0-0 0-0 0-0 0-0 0-0	000000000000000000000000000000000000000	14.00 14.00 7.00 2.33 6.39 7.24 7.24 6.63 6.30	24 7 12 51 56 37 7 65 10
Feb 16 Feb 18 Feb 25 Feb 25 Mar 03 Mar 04 Mar 10 Mar 13 Mar 17 Mar 25	vs Rhode Island at Elon GRAMBLING PRAIRIE VIEW A&M UT ARLINGTON NICHOLLS CHARLOTTE-2 PACIFIC at UTSA-2 LA TECH	ż	1.0 0.0 1.0 4.0 1.2 2.0 0.0 3.0 0.2 0.1	Dis H 0 1 1 1 7 3 1 1 1 1	rict R 2 0 0 7 3 0 2 0	ER 2 0 0 5 3 0 2 0	BB 2 1 0 2 1 3 1 3 0	so 0 0 2 1 0 3 0	2B 0 0 1 1 1 1 0 1	3B 0 0 0 0 0 0 0 0 0 0 0 0	HR 0 0 1 1 0 0 0 1	WP 0 1 0 1 0 1 0 0	BK HE 0 0 0 0 0 0 0 0 0 0 0 0 0	1 0 0 0 0 0 0 0 0 0 0 0 0 0 0 0 0 0 0 0	7-5 1-6 14-3 3-2 0-10 7-10 4-7 4-10 6-9 9-7	0-0 0-0 0-0 0-0 0-0 0-0 0-0 0-0 0-0 0-0		14.00 14.00 2.33 6.39 7.24 7.24 6.63 6.30 7.17	24 7 12 51 56 37 7 65 10 21

Year	era	w-I	app	ga	cg	sho	87	ip	h	r	өг	bb	80	2b	3b	hr	bf	bavg	wp	hbp	bk	sfa	sha
2018	6.62	0-1	13	3	0	0/0	0	24.1	35	29	23	18	12	8	1	3	134	.324	4	4	0	1	3
TOTAL	6.62	0-1	13	3	0	0/0	0	24.1	35	29	23	18	12	8	1	3	134	.324	4	4	0	1	3





Jr. \blacktriangleright 5-5.5 \blacktriangleright R/R Aledo, TX \blacktriangleright (Aledo HS)

- Leads the team in on-base percentage (.411) and hit-by-pitches (7)
- Recorded a career-high 3 RBI with a three-run HR vs. UTEP on April 14
 - Reached base safely in 13 straight games; .439 OBP, 11 RBI in streak

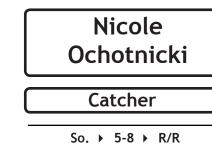
Date	Opponent	Pos	AB	R	н	RBI	2B	3B	HR	BB	SB	CS	HBP S	AC	SF	GDP	к	PO	A	E	Avg
Feb 08	at UL Monroe	*1b	3	0	0	0	0	0	0	0	0	0	0	0	0	0	0	5	0	1	.000
Feb 08	vs Central Arkansas	*1b	2	0	1	1	0	0	0	1	0	0	0	0	0	0	0	8	0	0	.200
Feb 09	vs UT Martin	*3b	2	0	0	0	0	0	0	0	0	0	0	0	0	0	1	1	0	0	.143
Feb 16	vs Bowling Green	ph	1	0	1	1	0	0	0	0	0	0	0	0	0	0	0	0	0	0	.250
Feb 16	vs Rhode Island	*1b	4	0	1	0	1	0	0	0	0	0	0	0	0	0	1	5	0	0	.250
Feb 17	vs Mount St. Mary's	*1b	2	1	0	0	0	0	0	1	0	0	0	1	0	0	0	14	0	0	.214
Feb 18	at Elon	*1b	0	0	0	0	0	0	0	1	0	0	1	0	0	0	0	3	0	0	.214
Feb 24	GRAMBLING	*3b	3	0	0	0	0	0	0	0	0	0	0	0	0	0	0	1	0	0	.176
Feb 25	GRAMBLING	*1b	2	2	2	1	1	0	0	1	0	0	0	0	0	0	0	8	0	0	.263
Mar 02	UNIVERSITY OF TULS	*1b	3	0	0	0	0	0	0	0	0	0	0	0	0	0	3	7	0	1	.227
Mar 03	UT ARLINGTON	1b	0	0	0	0	0	0	0	0	0	0	0	0	0	0	0	1	0	0	.227
Mar 04	NICHOLLS	*1b	4	0	1	0	0	0	0	0	0	0	0	0	0	0	0	6	0	0	.231
Mar 04	UT ARLINGTON	*1b	3	2	2	0	1	0	0	0	0	0	1	0	0	0	0	10	2	0	.276
Mar 10	CHARLOTTE-1	*1b	2	1	0	0	0	0	0	1	0	0	0	0	0	0	2	6	0	0	.258
Mar 10	CHARLOTTE-2	*1b	3	0	2	2	0	0	0	0	0	0	0	0	0	0	0	7	1	0	.294
Mar 11	CHARLOTTE	*1b	3	0	1	0	0	0	0	0	0	0	0	0	0	0	0	8	2	0	.297
Mar 13	PACIFIC	*1b	2	0	0	0	0	0	0	1	0	0	0	0	0	0	0	11	1	0	.282
Mar 13	UCONN	*1b	2	0	0	0	0	0	0	0	0	0	0	0	0	0	0	4	0	0	.268
Mar 14	IOWA STATE-1	*1b	2	1	2	1	0	0	0	0	0	0	0	1	0	0	0	6	0	0	.302
Mar 14	IOWA STATE-2	*1b	3	1	1	1	0	0	1	1	0	0	0	0	0	0	1	12	0	0	.304
Mar 17	at UTSA-1	*1b	3	1	2	0	0	0	0	0	0	0	0	0	0	0	0	5	0	0	.327
Mar 17	at UTSA-2	*1b	3	1	2	1	0	0	0	0	0	0	0	0	0	0	0	6	0	0	.346
Mar 18	at UTSA	*1b	3	0	0	0	0	0	0	0	0	0	0	0	0	0	1	3	1	1	.327
Mar 20	at Baylor	*1b	2	0	0	0	0	0	0	0	0	0	0	0	0	0	2	5	0	0	.316
Mar 24	LA TÉCH-1	*1b	2	1	0	0	0	0	0	0	0	0	1	0	0	0	0	3	0	0	.305
Mar 24	LA TECH-2	*1b	3	0	0	0	0	0	0	0	0	0	0	0	0	0	0	9	1	0	.290
Mar 25	LA TECH	*1b	2	1	1	0	1	0	0	0	0	0	1	1	0	0	0	8	0	0	.297
Mar 28	TEXAS SOUTHERN-1	*1b/dh	1	1	0	1	0	0	0	1	0	0	0	0	0	0	0	2	0	0	.292
Mar 30	at Florida Atlantic-1	*1b	1	0	0	0	0	0	0	1	0	0	0	1	0	0	1	6	0	0	.288
Mar 30	at Florida Atlantic-2	*1b	2	0	2	2	0	0	0	0	0	0		0	0	0	0	6	0	0	.309
Mar 31	at Florida Atlantic	*1b	2	0	0	0	0	0	0	0	0	0	1	0	0	0	0	3	1	0	.300
Apr 04	SAM HOUSTON STAT	*3b	3	0	1	0	0	0	0	0	0	0		0	0	0	0	1	1	0	.301
Apr 07	at Mississippi Valley	*1b	4	1	2	0	1	0	0	0	1	0	_	0	0	0	0	4	0	0	.312
Apr 08	at Mississippi Valley-1	*1b	4	2	1	2	0	0	1	0	0	0	0	0	0	0	0	7	1	0	.309
Apr 08	at Mississippi Valley-2	dh/3b	1	1	1	2	0	0	0	1	0	0	_	0	0	0	0	0	0	0	.317
Apr 11	HOUSTON BAPTIST	*3b	3	1	1	1	0	1	0	0	0	0	1	0	0	0	0	1	1	1	.318
Apr 14	at UTEP-1	*3b	2	1	0	0	0	0	0	1	0	0	-	0	0	0	0	1	2	3	.310
Apr 14	at UTEP-2	*dh	4	1	1	3	0	0	1	0	0	0	0	0	0	0	1	0	0	0	.308
Apr 15	at UTEP	*3b	3	1	0	0	0	0	0	0	1	0	~	0	0	0	0	0	0	1	.298
Totals		36qs	94	21	28	19	5	1	3	11	2	0	7	4	0	0	13	193	14	8	.298

On base pct. .411 . Slugging pct. .468

Year	avg	gp-ga	ab	r	h	2b	3b	hr	rbi	tb	alg%	bb	hbp	80	gdp	ob%	sf	sh	ab-att	ро	а	e	fid%
2016	.280	54-54	143	17	40	8	0	6	25	66	.462	19	10	29	1	.397	2	8	4.5	330	17	7	.980
2017	.152	43-42	99	11	15	0	0	0	6	15	.152	16	10	26	1	.328	0	4	1-2	249	17	3	.989
2018	.298	39-36	94	21	28	5	1	3	19	44	.468	11	7	13	0	.411	0	4	2-2	193	14	8	.963
TOTAL	.247	136-132	336	49	83	13	1	9	50	125	.372	46	27	68	2	.380	2	16	7-9	772	48	18	.979



•



Cedar Park, TX > (Vista Ridge HS)

- Recorded a career-high three RBI with three-run HR vs. UTEP on 4/15
 - Only player to start all 42 games this season
- Reached base safely in nine-straight games with eight RBI

Date	Opponent at III. Montoo	Pos	AB	R	H	RBI	2B	3B	HR	BB	SB		IBP S		SF (K	PO	A	E	Ave.
Feb 08	at UL Monroe	*C	4	0	3	0	0	0	0	0	0	0	0	0	0	0	0	2	0	2	
Feb 08	vs Central Arkansas	*C	3	0	1	0	0	0	0	0	0	0	0	0	0	0		6		0	.57
Feb 09	vs UT Martin	*C	2	0	0	0	0	0	0	0	0	0	0	1	0	0	1	6	1	0	.444
Feb 16	vs Bowling Green	*C	3	0	1	0	0	0	0	0	0	0	0	1	0	0	0	10	0	0	.417
Feb 16	vs Rhode Island	*C	4	1	2	1	0	0	1	0	0	0	0	0	0	0	2	9	0	0	.438
Feb 17	vs Mount St. Mary's	*C	3	1	1	0	0	0	0	1	0	0	0	0	0	0	1	3	0	0	.42
Feb 18	at Elon	*C	3	0	0	0	0	0	0	0	0	0	0	0	0	0	0	5	0	0	.364
Feb 24	PRAIRIE VIEW A&M	*C	3	1	1	2	0	0	1	0	0	0	0	0	0	0	0	6	1	0	.360
Feb 24	GRAMBLING	*C	0	0	0	0	0	0	0	1	0	0	0	2	0	0	0	14	0	0	.360
Feb 25	GRAMBLING	*C	2	1	1	2	0	0	1	0	0	0	1	0	0	0	0	3	2	0	.370
Feb 25	PRAIRIE VIEW A&M	*C	1	0	1	1	0	0	0	2	0	0	0	1	0	0	0	5	1	0	.393
Mar 02	UNIVERSITY OF TULS	*C	3	0	0	0	0	0	0	0	0	0	0	0	0	0	1	7	0	0	.355
Mar 03	UT ARLINGTON	*C	2	0	1	0	0	0	0	0	0	0	0	1	0	0	0	5	0	0	.364
Mar 03	NICHOLLS	*c	3	0	1	0	1	0	0	0	0	0	0	0	0	0	0	4	0	0	.361
Mar 04	NICHOLLS	*c	4	0	0	0	0	0	0	0	0	0	0	0	0	0	2	6	1	0	.325
Mar 04	UT ARLINGTON	*c	4	0	2	1	0	0	0	0	0	0	1	0	0	0	1	2	0	0	.341
Mar 10	CHARLOTTE-1	*c	3	0	3	0	0	0	0	0	0	0	0	0	0	0	0	6	1	0	.383
Mar 10	CHARLOTTE-2	*C	4	1	0	0	0	0	0	0	0	0	0	0	0	1	1	5	1	1	.353
Mar 11	CHARLOTTE	*C	2	0	1	0	1	0	0	1	0	0	0	0	0	0	0	4	1	0	.358
Mar 13	PACIFIC	*c	4	Ó	1	0	Ó	0	Ó	Ó	1	0	Ō	Ó	0	0	0	4	1	0	.351
Mar 13	UCONN	*C	3	Ō	Ó	Ō	0	Ō	Ō	Ō	0	Ő	Ō	Ō	Ō	Ō	1	6	1	Ō	.333
Mar 14	IOWA STATE-1	*c	3	Ő	1	Ō	Ō	0	Ő	Ō	Ō	Ō	0	Ő	0	Ō	2	2	Ó	0	.333
Mar 14	IOWA STATE-2	*c	4	2	3	2	1	Ō	Ō	Ō	1	Ō	Ō	Ō	Ō	0	ō	1	Ō	0	.358
Mar 17	at UTSA-1	*c	3	õ	õ	õ	Ó	ŏ	ŏ	1	Ó	ŏ	ŏ	ŏ	ŏ	ŏ	ŏ	Ż	ŏ	õ	.343
Mar 17	at UTSA-2	*c	2	ŏ	1	1	ŏ	ŏ	ŏ	Ó	ŏ	ŏ	ŏ	ŏ	1	ŏ	ŏ	2	ŏ	ŏ	.347
Mar 18	at UTSA	*c	2	ŏ	Ó	Ó	ŏ	ŏ	ŏ	ŏ	ŏ	ŏ	Ő	1	Ó	ŏ	ŏ	6	ŏ	ŏ	.338
Mar 20	at Baylor	*c	3	ŏ	ŏ	ŏ	ŏ	ŏ	ŏ	ŏ	ŏ	ŏ	ŏ	ò	õ	ŏ	1	2	1	1	325
Mar 24	LA TÉCH-1	*č	2	ŏ	1	ŏ	ŏ	ŏ	ŏ	ŏ	ŏ	ŏ	ŏ	ĭ	ŏ	ŏ	Ó	3	1	1	.329
Mar 24	LA TECH-2	*c	4	ő	2	1	ŏ	ŏ	ŏ	ŏ	ŏ	ŏ	ŏ	ò	ŏ	ŏ	2	3	1	ó	337
Mar 25	LA TECH	*c	Ā	1	1	ò	ŏ	ŏ	ŏ	ŏ	ŏ	ŏ	ŏ	ŏ	ŏ	ŏ	1	3	ó	ŏ	.333
Mar 28	TEXAS SOUTHERN-1	*c	Ā	1	1	ŏ	ŏ	ŏ	ŏ	ŏ	ŏ	ŏ	ŏ	ŏ	ŏ	ŏ	ó	8	2	ŏ	.330
Mar 30	at Florida Atlantic-1	*c	2	ó	ó	1	ŏ	ŏ	ŏ	ŏ	ŏ	ŏ	ŏ	ĭ	1	ŏ	ŏ	ğ	õ	ŏ	323
Mar 30	at Florida Atlantic-2	*c	2	ŏ	ŏ	ò	ŏ	ŏ	ŏ	ŏ	ŏ	ŏ	ŏ	ò	ò	ŏ	1	2	1	ŏ	316
Mar 31	at Florida Atlantic	*c	4	1	1	2	ŏ	ŏ	ĭ	ŏ	ŏ	ŏ	ŏ	ŏ	ŏ	ŏ	ó	8	1	1	.313
Apr 04	SAM HOUSTON STAT	*c	7	ó	4	6	ŏ	ŏ	ò	1	ŏ	ŏ	ŏ	ŏ	ő	0	ŏ	3	ò	4	314
Apr 07		*C	3	~	-	2	ŏ	ŏ	ŏ		-	ŏ	ŏ	1	ő	ŏ	1	10	ŏ	ó	.314
Apr 07	at Mississippi Valley	*dh	3	0	2	6	ő	ő	0	0	0	ő	0	0	0	0	1	0	0	0	
Apr 08	at Mississippi Valley-1	*c	4	0	4	1	1	ő	0	0	1	ő	-	0	_	0	0			0	.321
Apr 08	at Mississippi Valley-2		4	0	1	1.1			~	U	1.00	~	0		0	~		9	2		.319
Apr 11	HOUSTON BAPTIST	*C	3	1	0	0	0	0	0	-	0	0	0	0	0	0	0	6	0	0	.310
Apr 14	at UTEP-1	*C	4	0	1	0	0	0	0	1	0	0	0	0	0	0	2	5	0	0	.308
Apr 14	at UTEP-2	*C	2	0	0	0	0	0	0	1	0	0	0	0	0	0	1	6	3	0	.303
Apr 15	at UTEP	*c 42as	125	13	38	20	0	0	1	10	0	0	2	10	2	0	23	216	24	0	.304

On base pct. .360 . Slugging pct. .456

Year	avg	gp-ga	ab	r	h	2b	3b	hr	rbi	tb	alg%	bb	hbp	80	gdp	ob%	af	sh	sb-att	ро	а	0	fid%
2017	.202	49-46	119	5	24	7	0	1	7	34	.286	8	5	36	1	.280	0	5	0-1	167	24	4	.979
2018	.304	42-42	125	13	38	4	0	5	20	57	.456	10	2	23	1	.360	2	10	5-5	216	24	7	.972
TOTAL	.254	91-88	244	18	62	11	0	6	27	91	.373	18	7	59	2	.321	2	15	5-6	383	48	11	.975

	eb 08 at UL Monroe *3b 4 2 1 0 eb 08 vs Central Arkansas *3b 2 0 0 0 eb 09 vs UT Martin 3b 1 0 0 0 eb 16 vs Bowling Green *3b 2 0 0 0 eb 16 vs Rhode Island 3b 0 0 0 0									Jr. o, T D0 ir gam	Per Infi > 5 X >	(He r car at th	R/F R/F ritag	ge ⊢ ird	bas						n
Date Feb 08 Feb 09 Feb 16 Feb 16 Feb 17 Feb 18 Feb 25 Feb 25 Mar 02 Mar 03 Mar 04 Mar 03 Mar 04 Mar 04 Mar 10 Mar 10 Mar 11 Mar 13 Mar 13 Mar 14 Mar 17 Mar 17 Mar 20 Mar 24 Mar 25 Mar 28 Mar 30 Mar 30	at UL Monroe vs Central Arkansas vs UT Martin vs Bowling Green vs Rhode Island	*3b *3b 3b *3b 3b	AB 4 2 1 2 0	R 20000	H 1 0 0	RBI 0 0 0 0	2B 00 00 00 00 00 00 00 00 00 00 00 00 00	3B 0 0 0 0 0 0 0 0 0 0 0 0 0 0 0 0 0 0 0	HR 000000000000000000000000000000000000	BB 0 0 0 0 0 0 0 0 0 0 0 0 0 0 0 0 0 0	SB 00 00 00 11 10 00 00 00 00 00 00 00 00		HBP S 0 0 0 0 0 0 0 0 0 0 0 0 0 0 0 0 0 0 0			GDP 0 0 0 0 0 0 0 0 0 0 0 0 0 0 0 0 0 0 0	к 000000000000000000000000000000000000	PO 2 0 1 0 0 0 0 0 1 1 2 3 1 0 2 0 1 1 0 0 0 2 1 1 1 1 0 0 0 0 2 1 1 1 1	A 1013021221134112104011111330111	E 1 0 0 0 0 0 0 0 0 0 0 0 0 0 0 0 0 0 0	Avg 250 167 143 111 273 250 214 294 300 304 286 312 306 286 312 306 289 293 279 283 279 283 279 283 271 260 241 250 250 250 250 250 250 250 250 250 250

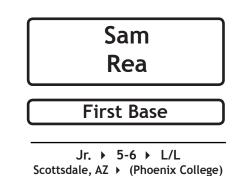
On base pct. .273 • Slugging pct. .373

Year	avg	gp-ga	ab	r	h	2b	3b	hr	rbi	tb	sig%	bb	hbp	80	gdp	ob%	əf	sh	sb-att	ро	а	0	fid%
2016	.292	54-53	161	20	47	10	0	5	28	72	.447	7	7	35	0	.347	1	2	6-9	40	72	6	.949
2017	.234	55-51	141	16	33	9	1	4	23	56	.397	9	9	38	0	.317	2	2	6-8	54	94	11	.931
2018	.229	35-32	83	10	19	1	1	3	8	31	.373	3	2	15	0	.273	0	4	6-8	28	47	12	.862
TOTAL	.257	144-136	385	46	99	20	2	12	59	159	.413	19	18	88	0	.320	3	8	18-25	122	213	29	.920

Feb 08 af UL Monroe * 2.0 10 9 3 2 0 3 0 0 0 0 10.12 0.1 0 10.50 - Feb 08 vs Central Arkansas 3.2 5 3 1 1 0 <th></th> <th></th> <th>ALE</th> <th></th> <th>Lead</th> <th>ls th</th> <th>e te</th> <th>am</th> <th></th> <th>Ston</th> <th>itc Fr. ewa</th> <th>her</th> <th>ria est /Inf</th> <th>ielo R/R</th> <th>a HS</th> <th>, </th> <th>nd HR</th> <th>allow</th> <th>red (;</th> <th>15)</th> <th>)</th>			ALE		Lead	ls th	e te	am		Ston	itc Fr. ewa	her	ria est /Inf	ielo R/R	a HS	, 	nd HR	allow	red (;	15))
Feb 08 af UL Monroe * 2.0 10 9 3 2 0 3 0 0 0 0 0 10.12 0.1 0 10.50 - Feb 08 vs Central Arkansas 3.2 5 3 1 3 0 <td>M</td> <td>20</td> <td></td> <td></td> <td></td> <td>for</td> <td></td> <td></td> <td></td> <td>ves b</td> <td>y a</td> <td></td> <td>•</td> <td></td> <td></td> <td></td> <td></td> <td></td> <td></td> <td>,</td> <td>ļ</td>	M	20				for				ves b	y a		•							,	ļ
Feb 08 vs Central Arkansas 32 5 3 1 1 3 0<			GS																		NP
Feb 09 vs UT Marin 2.1 3 0						3															-
Feb 16 vs Bowling Green 3.2 2 2 0 3 0 <td></td> <td></td> <td></td> <td></td> <td>3</td> <td>ŏ</td> <td></td> <td>ĭ</td> <td></td> <td>-</td>					3	ŏ													ĭ		-
Feb 17 vs Mount St. Mary's * 7.0 7 2 2 2 3 1 1 0 0 0 2 0 6-2 1-3 1 2.58 98 Feb 24 PRAIRIE VIEW A&M * 7.0 4 0 0 6 1 0 </td <td></td> <td></td> <td></td> <td></td> <td>2</td> <td>2</td> <td>0</td> <td>Ō</td> <td></td> <td></td> <td></td> <td></td> <td>ŏ</td> <td></td> <td></td> <td></td> <td></td> <td>0-3</td> <td>1</td> <td></td> <td>36</td>					2	2	0	Ō					ŏ					0-3	1		36
Feb 17 vs Mount St. Mary's * 7.0 7 2 2 2 3 1 1 0 0 0 2 0 6-2 1-3 1 2.58 98 Feb 24 PRAIRIE VIEW A&M * 7.0 4 0 0 6 1 0 </td <td></td> <td></td> <td>±</td> <td></td> <td>4</td> <td>2</td> <td>2</td> <td>3</td> <td>5</td> <td>Õ</td> <td></td> <td>0</td> <td>1</td> <td>Ō</td> <td></td> <td></td> <td></td> <td>0-3</td> <td>1</td> <td></td> <td>72</td>			±		4	2	2	3	5	Õ		0	1	Ō				0-3	1		72
Feb 25 GRAMBLING * 4.0 7 3 2 1 3 0 0 1 0 14-3 3-3 1 2.14 59 Feb 25 PRAIRIE VIEW A&M 1.0 0 0 0 1 0	Feb 17	vs Mount St. Mary's	*	7.0	7	2	2	2	3		1	0	0		2	0	6-2	1-3	1	2.58	98
Feb 25 PRAIRIE VIEW A&M 1.0 0 <td></td> <td></td> <td>*</td> <td>7.0</td> <td>4</td> <td>0</td> <td>0</td> <td>0</td> <td>6</td> <td>1</td> <td>0</td> <td>0</td> <td></td> <td></td> <td></td> <td>0</td> <td></td> <td>2-3</td> <td>1</td> <td></td> <td>100</td>			*	7.0	4	0	0	0	6	1	0	0				0		2-3	1		100
Mar 02 UNIVERSITY OF TULS * 7.1 7 4 2 1 4 4 0 0 1 0 0 3.4 4.4 1 2.05 106 Mar 03 NICHOLLS * 6.1 9 5 5 0 0 4 0 0 0 0 1.6 4.5 1 2.51 700 Mar 04 NICHOLLS 1.1 4 5 5 1 0 0 1 0 0 7.10 4.6 1 3.16 32 Mar 04 UT ARLINGTON * 8.0 10 8 4 1 2 1 0 0 0 7.10 4.6 1 3.21 132 Mar 10 CHARLOTTE-2 * 6.0 7 5 5 1 3 2 0			*			3	2		3	0	0			0					1		59
Mar 04 NICHOLLS 1.1 4 5 5 1 1 0 0 1 1 0 0 7-10 4-6 1 3.16 3.22 Mar 04 UT ARLINGTON * 8.0 10 8 4 1 2 1 0 1 0 0 1 0 9-8 5-6 1 3.21 132 Mar 10 CHARLOTTE-2 * 6.0 7 5 5 1 3 2 0 2 0 0 0 4-6 1 3.21 132 Mar 11 CHARLOTTE 4.0 5 1 1 2 1 0						0	0	0	1	0									1		12
Mar 04 NICHOLLS 1.1 4 5 5 1 1 0 0 1 1 0 0 7-10 4-6 1 3.16 3.22 Mar 04 UT ARLINGTON * 8.0 10 8 4 1 2 1 0 1 0 0 1 0 9-8 5-6 1 3.21 132 Mar 10 CHARLOTTE-2 * 6.0 7 5 5 1 3 2 0 2 0 0 0 4-6 1 3.21 132 Mar 11 CHARLOTTE 4.0 5 1 1 2 1 0			*		7	4	2	1		4									1		106
Mar 10 CHARLOTTE-2 * 6.0 7 5 5 1 3 2 0 2 0 0 0 4.7 5.7 1 3.46 107 Mar 11 CHARLOTTE 4.0 5 1 1 2 1 1 0			×		9	5	5	0		4									1		
Mar 10 CHARLOTTE-2 * 6.0 7 5 5 1 3 2 0 2 0 0 0 4.7 5.7 1 3.46 107 Mar 11 CHARLOTTE 4.0 5 1 1 2 1 1 0		NICHOLLS				0	5	1											1		
Mar 11 CHARLOTTE 4.0 5 1 1 2 1 1 0						ě	4	1	2									5-0	1		
Mar 13 PACIFIC * 4.0 13 8 8 1 1 1 0 2 0 0 0 4-10 5-8 1 3.96 104 Mar 14 IOWA STATE-2 * 7.0 8 6 4 3 1 3 0 0 1 0 9-6 6-8 1 3.97 119 Mar 17 at UTSA-2 * 5.1 9 8 7 1 2 2 0 0 1 0 6-9 6-9 1 4.30 76 Mar 24 LA TECH-1 1.0 0 <td< td=""><td></td><td></td><td></td><td></td><td>5</td><td>1</td><td>1</td><td>2</td><td>1</td><td>4</td><td></td><td>6</td><td></td><td></td><td></td><td></td><td></td><td>5.7</td><td>- 1</td><td></td><td></td></td<>					5	1	1	2	1	4		6						5.7	- 1		
Mar 14 IOWA STATE-2 * 7.0 8 6 4 3 1 3 0 0 1 0 9.6 6-8 1 3.97 119 Mar 17 at UTSA-2 * 5.1 9 8 7 1 2 2 0 2 0 0 1 0 6-9 6-9 1 4.30 76 Mar 24 LA TECH-1 1.0 0			*		13	à		1	1	1		ž							1		
Mar 17 at UTSA-2 * 5.1 9 8 7 1 2 2 0 2 0 1 0 6-9 6-9 1 4.30 76 Mar 24 LA TECH-1 1.0 0 </td <td></td> <td></td> <td>*</td> <td></td> <td>8</td> <td>6</td> <td>4</td> <td>3</td> <td>1</td> <td>3</td> <td></td> <td>ō</td> <td>ĭ</td> <td></td> <td>-</td> <td></td> <td></td> <td></td> <td>1</td> <td></td> <td></td>			*		8	6	4	3	1	3		ō	ĭ		-				1		
Mar 24 LA TECH-2 * 6.0 7 3 2 2 1 2 1 0 0 0 0 4.3 7-9 1 4.12 97 Mar 25 LA TECH 6.2 6.2 1 3 3 1 0 1 0 0 0 9-7 8-9 1 3.91 106 Mar 28 TEXAS SOUTHERN-1 3.0 1 0 <td></td> <td></td> <td>*</td> <td></td> <td>ğ</td> <td>8</td> <td></td> <td>1</td> <td></td> <td>2</td> <td></td> <td>2</td> <td>ó</td> <td></td> <td></td> <td></td> <td></td> <td></td> <td>1</td> <td></td> <td>76</td>			*		ğ	8		1		2		2	ó						1		76
Mar 24 LA TECH-2 * 6.0 7 3 2 2 1 2 1 0 0 0 0 4.3 7-9 1 4.12 97 Mar 25 LA TECH 6.2 6.2 6.2 1 3 3 1 0 1 0 0 0 9-7 8-9 1 3.91 106 Mar 28 TEXAS SOUTHERN-1 3.0 1 0<					0	ō	0	Ó	ō	ō		ō							1		8
Mar 28 TEXAS SOUTHERN-1 3.0 1 0 0 2 0	Mar 24		*		7	3	2	2	1	2	1	Ő	0		0	0	4-3	7-9	1	4.12	97
Mar 28 TEXAS SOUTHERN-1 3.0 1 0 0 2 0 0 0 0 7.0 8.9 2 3.79 33 Mar 30 at Florida Atlantic-2 * 0.2 7 8 8 1 0 0 2 0 0 0 4.12 8.10 2 4.33 34 Apr 04 SAM HOUSTON STAT * 7.0 7 4 2 1 2 2 0 1 0 0 3.4 8.11 2 4.17 99 Apr 08 at Mississippi Valley-1 * 6.0 2 0 3 4 1 0 0 0 3.4 8.11 2 4.17 99 Apr 08 at Mississippi Valley-1 * 6.0 2 0 3 4 1 0 0 0 9.9 9.9 9.9 4.17 9.9 3.9 9.0 3.4 1 0 <t< td=""><td></td><td>LA TECH</td><td></td><td>6.2</td><td>6</td><td>2</td><td>1</td><td>3</td><td></td><td>1</td><td>0</td><td>1</td><td>0</td><td>0</td><td>0</td><td>0</td><td></td><td></td><td>1</td><td>3.91</td><td>106</td></t<>		LA TECH		6.2	6	2	1	3		1	0	1	0	0	0	0			1	3.91	106
Apr 04 SAM HOUSTON STAT * 7.0 7 4 2 1 2 0 1 0 0 3.4 8-11 2 4.17 99 Apr 08 at Mississippi Valley-1 * 6.0 2 0 3 4 1 0 0 0 9-0 9-11 2 3.95 90 Apr 11 HOUSTON BAPTIST * 5.0 9 5 4 2 1 0 0 0 9-0 9-11 2 3.95 90 Apr 11 HOUSTON BAPTIST * 5.0 9 5 5 4 2 1 0 0 0 9-5 10-11 2 4.08 100 Apr 14 at UTEP-2 * 6.0 12 11 8 6 3 3 1 1 0 1 0 5-11 10-12 2 4.34 121						0	0	0		0	0	0							2		33
Apr 11 HOUSTON BAPTIST * 5.0 9 5 5 4 2 1 0 2 0 0 0 0 9-5 10-11 2 4.08 100 Apr 14 at UTEP-2 * 6.0 12 11 8 6 3 3 1 1 1 0 1 0 5-11 10-12 2 4.34 121			*			8	8			0		2							2		
Apr 11 HOUSTON BAPTIST * 5.0 9 5 5 4 2 1 0 2 0 0 0 0 9-5 10-11 2 4.08 100 Apr 14 at UTEP-2 * 6.0 12 11 8 6 3 3 1 1 1 0 1 0 5-11 10-12 2 4.34 121					7	4	2		2										2		
Apr 14 at UTEP-2 * 6.0 12 11 8 6 3 3 1 1 1 0 1 0 5-11 10-12 2 4.34 121		at Mississippi Valley-1			2																
Totals 18 124 1 165 104 77 40 56 33 3 1 1 1 0 1 0 5-11 10-12 2 4.34 121			-				5				0		0		U				2		
	Apr 14 Totals	al UTEP-Z	18	124.1	165	104	77	40	56	33	3	15	6	0	7	-			2	4.34	121

Year	era	w-I	app	ga	cg	sho	87	ip	h	r	er	bb	80	2b	3b	hr	bf	bavg	wp	hbp	bk	əfa	sha
2018	4.34	10-12	27	18	7	2/1	2	124.1	165	104	77	40	56	33	3	15	603	.308	6	7	0	2	17
TOTAL	4.34	10-12	27	18	7	2/1	2	124.1	165	104	77	40	56	33	3	15	603	.308	6	7	0	2	17





- Second to Hanna Rebar on the team with nine home runs
- Reached base safely in nine straight games with a hit in seven straight
- Started 12 of the last 13 games for the Mean Green at DH/1B

Date Feb 08	Opponent at UL Monroe	Pos *dh	AB 4	R	H	RBI	2B	3B 0	HR	BB	SB	CS 0	HBP	SAC	SF	GDP 0	K	PO 0	A	E	Avg
Feb 09	vs UT Martin	*1b	3	1	1	2	ŏ	ŏ	1	ŏ	ŏ	ŏ	ŏ	ŏ	ŏ	ŏ	1	ğ	ŏ	ŏ	.143
Feb 16	vs Bowling Green	*1b	3	ò	ó	6	ŏ	ő	0	1	ő	ŏ	ŏ	ŏ	ŏ	ŏ	2	10	ŏ	ŏ	100
Feb 16	vs Rhode Island	ph	1	ŏ	ŏ	ŏ	ŏ	ň	ŏ	Ó	ŏ	ŏ	ő	ŏ	ŏ	ŏ	1	Ő	ŏ	ŏ	.091
Feb 17	vs Mount St. Mary's	ph	1	ŏ	ŏ	ŏ	ŏ	0	ŏ	ŏ	ŏ	ŏ	ŏ	ŏ	ŏ	ŏ	ò	ŏ	ŏ	ŏ	.083
Feb 18	at Elon	*dh	2	ŏ	ŏ	ŏ	ŏ	0	ŏ	ŏ	ŏ	ŏ	ŏ	ŏ	ŏ	ŏ	1	ŏ	ŏ	ŏ	.067
Feb 24	GRAMBLING	*1b	2	ŏ	ŏ	0	ŏ	0	ŏ	ŏ	ő	ŏ	ŏ	ŏ	ŏ	0	ò	ŏ	ŏ	ŏ	.059
			4	~	ŏ	0	-	0	~		ő	0	0	ŏ		0	-	v v		0	
Feb 25	PRAIRIE VIEW A&M	*1b	0	0	0	U	0	0	0	0	U	0	0		0	U	0	9	0	0	.050
Mar 03	UT ARLINGTON	ph	1	0	0	0	0	0	0	0	0	0	0	0	0	U	1	0	0	0	.048
Mar 03	NICHOLLS	*1b	2	0	0	0	0	0	0	0	0	0	1	0	0	0		11	0	0	.043
Mar 11	CHARLOTTE	ph	1	0	0	0	0	0	0	0	0	0	0	0	0	0	1	0	0	0	.042
Mar 13	PACIFIC	ph/dh	2	0	1	0	0	0	0	0	0	0	0	0	0	0	0	0	0	0	.077
Mar 13	UCONN	*dh	1	1	1	1	0	0	1	0	0	0	0	0	0	0	0	0	0	0	.111
Mar 14	IOWA STATE-1	*dh	3	1	1	2	0	0	1	0	0	0	0	0	0	0	0	0	0	0	.133
Mar 14	IOWA STATE-2	*dh	3	0	2	1	0	0	0	0	1	0	0	0	0	0	0	0	0	0	.182
Mar 17	at UTSA-1	*dh	3	0	0	0	0	0	0	0	0	0	0	0	0	0	0	0	0	0	.167
Mar 17	at UTSA-2	*dh	3	2	2	3	0	0	2	0	0	0	0	0	0	0	1	0	0	0	.205
Mar 18	at UTSA	*dh	2	1	1	1	0	0	1	1	0	0	0	0	0	0	0	0	0	0	.220
Mar 20	at Baylor	*dh	2	0	0	0	0	0	0	0	0	0	0	0	0	0	2	0	0	0	.209
Mar 24	LA TÉCH-1	*dh	2	0	0	0	0	0	0	0	0	0	0	0	0	0	2	0	0	0	.200
Mar 24	LA TECH-2	ph	1	0	0	0	0	0	0	0	0	0	0	0	0	0	0	0	0	0	.196
Mar 25	LA TECH	*dh	4	1	2	5	Ő	0	1	Ö	Õ	0	0	Ō	Ō	Ō	1	0	0	Ö	.220
Mar 28	TEXAS SOUTHERN-1	*dh/1b	3	ó	õ	ŏ	õ	õ	ó	ŏ	õ	ŏ	õ	ŏ	ŏ	ŏ	1	6	ŏ	1	.208
Mar 30	at Florida Atlantic-1	*dh	ă	ŏ	ŏ	ŏ	ŏ	ŏ	ŏ	ŏ	ŏ	ŏ	ŏ	ŏ	ŏ	ŏ	1	ŏ	ŏ	Ó	.196
Mar 30	at Florida Atlantic-2	*dh	2	ŏ	1	ŏ	ŏ	ŏ	ŏ	ŏ	ŏ	ŏ	ŏ	ŏ	ŏ	ŏ	ó	ŏ	ŏ	ŏ	.207
Mar 31	at Florida Atlantic	*dh	2	ŏ	Ó	ŏ	ŏ	ŏ	ŏ	1	ŏ	ŏ	ŏ	ŏ	ŏ	ŏ	ŏ	ŏ	ŏ	ŏ	.200
Apr 04	SAM HOUSTON STAT	*1b	2	1	1	1	ŏ	ő	1	ó	ň	ŏ	ŏ	ŏ	ŏ	ŏ	ŏ	11	ŏ	1	.206
Apr 07		*dh	1	6	1	0	ŏ	0	ó	ŏ	1	ŏ	0	ŏ	ŏ	ŏ	ŏ	0	ŏ	0	.219
Apr 00	at Mississippi Valley	*1b		Ň		ů.	Ň	0	Ň	ŏ		0	0	ŏ	0	0	2	2	1	4	.221
Apr 08	at Mississippi Valley-2	*1b	4	0	-	4	4	0		ŏ	0	0	0	ŏ		0		5	-		
Apr 11	HOUSTON BAPTIST		3	4		1	1	0	v v		v	0	0		0	U	0			0	.225
Apr 14	at UTEP-1	*1b	4	1	4	3	0	0	1	0	0	0	0	0	U U	U	0	6		0	.240
Apr 14	at UTEP-2	*1b	2	0	1	0	0	0	0	1	0	0	0	0	0	0	0	4	1	0	.247
Apr 15	at UTEP	*1b	4	0	1	0	0	0	0	0	0	0	0	0	0	0	0	5	0	0	.247
Totals		27gs	81	9	20	20	1	0	9	4	2	0	1	0	0	0	18	78	4	3	.247

On base pct. 291 · Slugging pct. 593

Year	avg	gp-ga	ab	r	h	2b	3b	hr	rbi	tb	alg%	bb	hbp	80	gdp	ob%	əf	sh	ab-att	ро	а	e	fid%
2018	.247	33-27	81	9	20	1	0	9	20	48	.593	4	1	18	0	.291	0	0	2-2	78	4	3	.965
TOTAL	.247	33-27	81	9	20	1	0	9	20	48	.593	4	1	18	0	.291	0	0	2-2	78	4	3	.965


							an An	So.	Re Out	nna bar fielc	R/R	Austin			
IREEN		• B	attin	g .46	57 (7 -	-15)	with	a .5	79 C)BP ar	nd six	runs	in he	er las	walks (17) st six games a season
Date Feb 08 Feb 08 Feb 08 Feb 08 Feb 16 Feb 16 Feb 17 Feb 18 Feb 24 Feb 25 Feb 25 Feb 25 Feb 25 Feb 26 Feb 27 Mar 02 Mar 03 Mar 04 Mar 04 Mar 10 Mar 11 Mar 13 Mar 14 Mar 17 Mar 18 Mar 17 Mar 18 Mar 24 Mar 25 Mar 30 Mar 31 Apr 04 Apr 04 Apr 04 Apr 04 Apr 04 Apr 14 Apr 15 Totals	Opponent at UL Monroe vs Central Arkansas vs UT Martin vs Bowling Green vs Rhode Island vs Mount St. Mary's at Elon PRAIRIE VIEW A&M GRAMBLING GRAMBLING PRAIRIE VIEW A&M UNIVERSITY OF TULS UT ARLINGTON NICHOLLS UT ARLINGTON CHARLOTTE-1 CHARLOTTE-1 CHARLOTTE-2 CHARLOTTE-2 CHARLOTTE-2 CHARLOTTE-2 CHARLOTTE-2 CHARLOTTE-2 at UTSA-1 at DTSA-2 at UTSA-3 at Baylor LA TECH-1 LA TECH-1 AT Florida Atlantic-2 at Florida Atlantic-2 at Florida Atlantic-1 at Florida Atlantic-2 at Florida Atlantic-1 at Florida Atlantic-1 at Florida Atlantic-2 at Florida Atlantic-2 at Florida Atlantic-1 at Florida Atlantic-1 at Florida Atlantic-1 at Florida Atlantic-1 at Florida Atlantic-1 at Florida Atlantic-1 at UTSP-1 at UTEP-1 at UTEP-2 at UTEP-2	Pos *of *of *of *of *of *of *of *of *of *of	AB 4 3 2 3 3 2 2 1 3 3 1 3 1 3 4 3 3 3 3 3 3 4 3 3 3 3 3	R H H H H H H H H H H H H H H H H H H H	$\begin{array}{cccccccccccccccccccccccccccccccccccc$	2B 3 0 0	B HR HR	BB 0 0 1 1 1 1 1 0 0 0 0 1 0 0 0 1 0 0 0 0 1 0 0 0 0 1 1 0 0 0 0 1 1 1 1 0 0 0 0 1 1 1 0 0 0 0 1 1 0 0 0 0 1 1 1 0 0 0 0 1 1 0 0 0 0 1 0 0 0 1 0 0 0 0 0 1 0	010000000000000000000000000000000000000	S HBP S 00 0 0 00 0	AC SF 0 0 0 0 0 0 0 0 0 0 0 0 0 0 0 0 0 0 0 0 0 0 0	000000000000000000000000000000000000000	$\begin{array}{c ccccccccccccccccccccccccccccccccccc$	A0000000000000000000000000000000000000	E Avg 0 250 0 286 0 333 0 286 0 333 0 267 0 2250 0 2211 0 250 0 251 0 259 0 259 0 265 0 265 0 265 0 265 0 265 0 265 0 265 0 293 0 295 0 294 0 303 0 293 0 293 0 293 0 293 0 293 0 293 0 293 0 294 0 301 0 312 0

On base pct. .408 · Slugging pct. .636

#8 REBAR, Hanna - 2 appearances (All games)

	Date Mar 10 <u>Mar 14</u> Totals		LOTTE-2 STATE-1		GS 0	0	IP H 0.1 0 0.1 0 0.2 0	R 0 0	ER 0 0	BB 0 0	SO 0 1	2B 0 0	3B 0 0	HR 0 0	WP 0 1	8K 0 0	HBP 0 0	1BB 0 0	Score 4-7 3-7 7-14	0	N-L 0-0 0-0 0-0	Sv 0 0	ER/ 0.0 0.0 0.0	0 3	3		
Year		avg	gp-ga	ab	r	h	2b	3b	hr	rbi	tb	alg	%	bb	hbp	80	gdp	ot	%	af a	ah a	sb-att		ро	а	8	fid%
2017		.213	51-46	122	19	26	3	0	5	20	44	.36	51	21	2	36	0	.3	38	0	3	3-5		55	0	2	.965
2018		.318	41-41	107	22	34	2	1	10	28	68	.63	6	17	0	21	1	.4	80	1	2	4.4		49	0	2	.961
TOTAL		.262	92-87	229	41	60	5	1	15	48	112	.48	89	38	2	57	1	.3	70	1	5	7-9		04	0	4	.963
Year		era	w-I	арр	ga	cg	sho	sv		ip	h	r	er	bb	80	20) 3	b	hr	bi	fba	avg	wp	hbp	bk	sfa	sha
2018		0.00	0-0	2	0	0	0/0	0	0	.2	0	0	0	0	1	0)	0	0	3	3 .0	000	1	0	0	0	0
TOTAL		0.00	0-0	2	0	0	0/0	0	0	.2	0	0	0	0	1	0)	0	0	3	.0	000	1	0	0	0	0

28





Fr. → 5-11 → R/R Pflugerville, TX → (Hendrickson HS)

- Leads the team in ERA (2.46), opposing BA (.251) and wins (12)
- Had 29 inning streak of not allowing an earned run snapped at UTEP
- Her 129 strikeouts are the 3rd most by a freshman in program history

Feb 08 vs Feb 09 vs Feb 16 vs Feb 16 vs	UL Monroe Central Arkansas UT Martin	*	4.0		3	ER	BB	SO	2B 0	3B 0	HR 0	WP 1	BK HBP		Score 10-12	W-L 0-0	Sv	ERA	NP
Feb 09 vs Feb 16 vs Feb 16 vs			0.0	2		3	4	-		4	-	1	-	0		-	0	5.25	-
Feb 16 vs Feb 16 vs	SUIMarun	*	2.2	4	2	2	0	3	2	1	0	0	0 1	0	4-5 5-2	0-0	0	5.25	
Feb 16 vs	Douting Croop		4.2	4	4	4	2	07	-	0		0	0 0	0		1-0	0	4.32	00
	Bowling Green		5.1	5		1	0	1	3	0	0	0	0 0	0	2-3	1-0	0	3.36	88
Feb 18 at	Rhode Island		3.0	3	-	0	4	4	4	0	0	0	0 0	0	7-5	2-0	0	2.85	71
	Elon	਼	6.0	9	6	6		4	2	1	0	1	0 2		1-6	2-1	0	3.82	121
	RAMBLING	-	7.0	2	1	1	1	13	0	0	1	0	0 0	0	3-1	3-1	0	3.21	98
	RAIRIE VIEW A&M		2.0	2	2	2	3	2	0	0	1	0	0 0	0	3-2	3-1	0	3.43	51
	NIVERSITY OF TULS	120	0.2	0	0	0	0	2	0	0	0	1	0 0	0	3-4	3-1	0	3.37	14
	T ARLINGTON		4.1	7	3	3	0	4	0	1	0	1	0 1	0	0-10	3-2	0	3.53	100
	ICHOLLS		0.2	1	1	1	0	2	0	0	1	0	0 0	0	1-6	3-2	0	3.64	12
	ICHOLLS		3.2	5	2	2	0	5	2	0	0	0	0 1	0	7-10	3-2	0	3.66	69
	HARLOTTE-1	*	7.0	6	0	0	1	5	2	0	0	0	0 0	0	1-0	4-2	0	3.16	114
Mar 10 CH	HARLOTTE-2		0.2	2	2	1	1	0	1	0	0	0	0 0	1	4-7	4-2	0	3.25	15
	HARLOTTE	*	3.0	6	3	3	3	1	0	0	0	0	0 0	0	0-4	4-3	0	3.46	86
Mar 13 UC	CONN	*	7.0	7	2	2	2	5	0	0	0	0	0 0	0	1-2	4-4	0	3.29	127
Mar 14 IO	WA STATE-1	×	6.2	12	7	6	2	2	3	1	1	0	0 1	0	3-7	4-5	0	3.59	125
Mar 17 at	UTSA-1	*	7.0	7	2	2	0	5	3	0	0	1	0 1	0	4-2	5-5	0	3.44	101
Mar 17 at	UTSA-2		0.0	1	1	1	0	0	0	0	1	0	0 0	0	6-9	5-5	0	3.53	1
Mar 18 at	UTSA	*	7.0	3	1	0	5	5	0	0	0	0	0 0	0	2-1	6-5	0	3.23	130
Mar 20 at	Baylor	*	6.0	7	2	0	3	2	1	Ö	0	0	0 0	1	0-2	6-6	0	3.01	100
	A TÉCH-1	*	6.0	7	2	0	3	3	2	Ō	Ō	1	0 1	Ó	6-2	7-6	0	2.82	114
	A TECH-2		1.0	1	ō	Ō	1	Ō	ō	Ō	Õ	Ó	0 0	Ō	4-3	7-6	1	2.79	17
	ATECH	*	0.0	2	3	3	Ó	Õ	1	Ō	1	Õ	0 1	Õ	9-7	7-6	1	3.01	14
	EXAS SOUTHERN-1	*	4.0	2	õ	õ	1	7	Ó	õ	Ó	õ	0 1	ŏ	7-0	8-6	1	2.89	78
	Florida Atlantic-1	*	8.0	3	Ő	ŏ	5	9	ŏ	ŏ	ŏ	ŏ	õ Ö	ŏ	1-0	9-6	1	2.67	130
	Florida Atlantic	*	7.0	Ă	1	ŏ	1	ž	1	ŏ	ŏ	ŏ	õ õ	ŏ	2-1	10-6	1	2.51	80
Apr 07 at	Mississippi Valley	*	5.0	Ö	ó	ŏ	1	10	Ó	ŏ	ŏ	ŏ	ŏŏ	ŏ	11-0	11-6	1	2.41	60
Apr 08 at	Mississippi Valley-2		3.0	ŏ	ŏ	ŏ	1	6	ŏ	ň	ŏ	ŏ	ŏŏ	ŏ	7-4	12-6	- 1	2.35	44
Apr 11 HO	OUSTON BAPTIST		2.0	ŏ	ŏ	ŏ	1	3	ŏ	ŏ	ŏ	ő	ŏ ŏ	ŏ	9-5	12-6	2	2.31	37
	UTEP-1	*	3.1	9	6	5	1	5	2	ŏ	ŏ	ŏ	ŏŏ	ŏ	8-11	12-6	2	2.52	76
Apr 15 at	UTEP	*	6.0	6	Ň	1	1	2	1	ŏ	1	ő	0 0	0	3-4	12-7	2	2.46	87
Totals	UILI	21	133.2	129	60	47	46	129	29	4	8	6	0 10	2	134-137	12-7	2	2.46	01

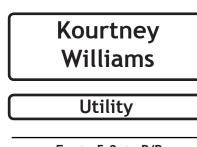
Year	era	w-l	арр	ga	cg	sho	av	ip	h	r	er	bb	80	2b	3b	hr	bf	bavg	wp	hbp	bk	afa	sha
2018	2.46	12-7	32	21	10	3/1	2	133.2	129	60	47	46	129	29	4	8	588	.251	6	10	0	2	16
TOTAL	2.46	12-7	32	21	10	3/1	2	133.2	129	60	47	46	129	29	4	8	588	.251	6	10	0	2	16

								EI P	Fr.	Val		Z		;)							
	17		Dist	rict	2-5			-	-		-				and A Pit			16 the Y	'ear		
Date	Opponent	Pos	200	016 R	- 45	RBI	2B	3B	HR	BB	SB	CS	HBP	SAC	SF (GDP	к	PO	A	E	Ava
Date Feb 08	Opponent vs Central Arkansas	Pos pr/3b	in 2 AB 1	016 R 0	- 45	RBI 0	2B 0	3B 0	HR	BB 0	SB	CS 0	HBP 9	SAC	SF (GDP 0	K	PO 0	A	EO	Avg
	Opponent vs Central Arkansas vs Rhode Island	pr/3b *3b	AB	R	Н	0	0		0		0		0	0		0	0		02	0	.000
Feb 08	vs Central Arkansas vs Rhode Island at Elon	pr/3b *3b	AB 1	R	Н	0	0	0	000		0		0	0	0		0	0	A 0 2 0	0	.000
Feb 08 Feb 16	vs Central Arkansas vs Rhode Island at Elon PRAIRIE VIEW A&M	pr/3b *3b ph 3b	AB 1	R	Н	0	00000	0	00000	0 1 1 0	0	0	00000	0000	0	00000	0	0	02	0	.000 .333 .333 .250
Feb 08 Feb 16 Feb 18	vs Central Arkansas vs Rhode Island at Elon	pr/3b *3b ph 3b ph	AB 1	R 0 2 0	H 0 1 0	000	000	000	000000	0 1 1	000	000	000	000	0	000	000	000	020	000	.000 .333 .333
Feb 08 Feb 16 Feb 18 Feb 24	vs Central Arkansas vs Rhode Island at Elon PRAIRIE VIEW A&M	pr/3b *3b ph 3b ph ph	AB 1	R 0 2 0	H 0 1 0	000000000000000000000000000000000000000	000000000000000000000000000000000000000	0000	00000000	0 1 1 0	0000	000	000000000000000000000000000000000000000	0000000	00000	00000	000	000000000000000000000000000000000000000	0200	0000	.000 .333 .333 .250 .200 .167
Feb 08 Feb 16 Feb 18 Feb 24 Mar 03	vs Central Arkansas vs Rhode Island at Elon PRAIRIE VIEW A&M UT ARLINGTON	pr/3b *3b ph 3b ph ph *3b	AB 1	R 0 2 0	H 0 1 0	000000	000000	00000	000000000000000000000000000000000000000	0 1 1 0 0	000000	000000	00000	000000	00000	000000	000	00000	02000	000000	.000 .333 .333 .250 .200 .167 .222
Feb 08 Feb 16 Feb 18 Feb 24 Mar 03 Mar 13 Mar 18 Mar 28	vs Central Arkansas vs Rhode Island at Elon PRAIRIE VIEW A&M UT ARLINGTON PACIFIC at UTSA TEXAS SOUTHERN-1	pr/3b *3b ph 3b ph ph *3b 3b	AB 1	R 0 2 0	H 0 1 0	000000000000000000000000000000000000000	000000000000000000000000000000000000000	000000000	000000000000000000000000000000000000000	0 1 1 0 0	000000000000000000000000000000000000000	000000000000000000000000000000000000000	000000000000000000000000000000000000000	000000000000000000000000000000000000000		000000000000000000000000000000000000000	0 0 0 1 1 0	000000000000000000000000000000000000000	02000011	000000	.000 .333 .333 .250 .200 .167 .222 .200
Feb 08 Feb 16 Feb 18 Feb 24 Mar 03 Mar 13 Mar 18	vs Central Arkansas vs Rhode Island at Elon PRAIRIE VIEW A&M UT ARLINGTON PACIFIC at UTSA	pr/3b *3b ph 3b ph ph *3b 3b ph	AB 1	R 0 2 0	H 0 1 0 0 0 0	000000000000000000000000000000000000000	000000000000000000000000000000000000000	0000000	000000000000000000000000000000000000000	0 1 1 0 0	000000000000000000000000000000000000000	000000000000000000000000000000000000000	000000000000000000000000000000000000000	000000000000000000000000000000000000000		000000000000000000000000000000000000000	000	000000000000000000000000000000000000000	02000	000000000000000000000000000000000000000	.000 .333 .333 .250 .200 .167 .222
Feb 08 Feb 16 Feb 18 Feb 24 Mar 03 Mar 13 Mar 18 Mar 28 Mar 30	vs Central Arkansas vs Rhode Island at Elon PRAIRIE VIEW A&M UT ARLINGTON PACIFIC at UTSA TEXAS SOUTHERN-1 at Florida Atlantic-2	pr/3b *3b ph 3b ph ph *3b 3b	AB 1	R 0 2 0	H 0 1 0 0 0 1 0 0	000000000000000000000000000000000000000	000000000000000000000000000000000000000	000000000000000000000000000000000000000	000000000000000000000000000000000000000	0 1 1 0 0	000000000000000000000000000000000000000	000000000000000000000000000000000000000	000000000000000000000000000000000000000	000000000000000000000000000000000000000	000000000000000000000000000000000000000	000000000000000000000000000000000000000	0 0 0 1 1 0	000000000000000000000000000000000000000	02000011	000000000000000000000000000000000000000	.000 .333 .333 .250 .200 .167 .222 .200
Feb 08 Feb 16 Feb 18 Feb 24 Mar 03 Mar 13 Mar 18 Mar 28 Mar 30 Apr 07 Apr 08	vs Central Arkansas vs Rhode Island at Elon PRAIRIE VIEW A&M UT ARLINGTON PACIFIC at UTSA TEXAS SOUTHERN-1	pr/3b *3b ph 3b ph *3b 3b 3b 3b *3b *3b	AB 1	R 0 2 0	H 0 1 0 0 0 0	000000000000000000000000000000000000000	000000000000000000000000000000000000000	000000000	000000000000000000000000000000000000000	0 1 1 0 0	000000000000000000000000000000000000000	000000000000000000000000000000000000000	0 0 0 0 0 0 0 0 0 0 0 0	000000000000000000000000000000000000000		000000000000000000000000000000000000000	000011010	000000000000000000000000000000000000000	020000110	000000000000000000000000000000000000000	.000 .333 .333 .250 .200 .167 .222 .200 .200 .200
Feb 08 Feb 16 Feb 18 Feb 24 Mar 03 Mar 13 Mar 18 Mar 28 Mar 30 Apr 07 Apr 08	vs Central Arkansas vs Rhode Island at Elon PRAIRIE VIEW A&M UT ARLINGTON PACIFIC at UTSA TEXAS SOUTHERN-1 at Florida Atlantic-2 at Mississippi Valley	pr/3b *3b ph 3b ph ph *3b 3b ph 3b	AB 1	R 0 2 0 0 0 0 1 1	H 0 0 0 0 0 0 0 0 0 0 0 0 0		000000000000000000000000000000000000000	000000000000000000000000000000000000000	000000000000000000000000000000000000000	0 1 1 0 0 0 0 0 0 1	000000000000000000000000000000000000000	000000000000000000000000000000000000000	000000000000000000000000000000000000000	000000000000000000000000000000000000000		000000000000000000000000000000000000000	00011001001	000000000000000000000000000000000000000	020000110	000000000000000000000000000000000000000	.000 .333 .250 .200 .167 .222 .200 .200 .200 .167
Feb 08 Feb 16 Feb 18 Feb 24 Mar 03 Mar 13 Mar 18 Mar 28 Mar 30 Apr 07 Apr 08 Apr 14	vs Central Arkansas vs Rhode Island at Elon PRAIRIE VIEW A&M UT ARLINGTON PACIFIC at UTSA TEXAS SOUTHERN-1 at Florida Atlantic-2 at Mississippi Valley at Mississippi Valley-2	pr/3b *3b ph 3b ph *3b 3b 3b 3b *3b *3b	AB 1	R 0 2 0 0 0 0 1 1	H 0 0 0 0 0 0 0 0 0 0 0 0 0 0 0		000000000000000000000000000000000000000	000000000000000000000000000000000000000	000000000000000000000000000000000000000	0 1 1 0 0 0 0 0 0 0 0 0 0		000000000000000000000000000000000000000	000000000000000000000000000000000000000	000000000000000000000000000000000000000		000000000000000000000000000000000000000	000011010	0 0 0 0 0 0 0 0 0 0 0 0	020000110	000000000000000000000000000000000000000	.000 .333 .250 .200 .167 .222 .200 .200 .200 .167 .143
Feb 08 Feb 16 Feb 18 Feb 24 Mar 03 Mar 13 Mar 18 Mar 28 Mar 30 Apr 07 Apr 08	vs Central Arkansas vs Rhode Island at Elon PRAIRIE VIEW A&M UT ARLINGTON PACIFIC at UTSA TEXAS SOUTHERN-1 at Florida Atlantic-2 at Mississippi Valley at Mississippi Valley-2 at UTEP-1	pr/3b *3b ph 3b ph *3b 3b 3b 3b 3b *3b 3b	AB 1	R 020000101101101	H 0 1 0 0 0 0 0 0 0 0 0 0 0 0 0 0 0 0 0		000000000000000000000000000000000000000	000000000000000000000000000000000000000	000000000000000000000000000000000000000	0 1 1 0 0 0 0 0 0 0 0 0 0 0 0 0 0 0	000000000000000000000000000000000000000	000000000000000000000000000000000000000	000000000000000000000000000000000000000	000000000000000000000000000000000000000		000000000000000000000000000000000000000	00001100010	0 0 0 0 0 0 0 0 0 0 0 0 0 0 0 0 0 0 0	0200001100011	000000000000000000000000000000000000000	.000 .333 .250 .200 .167 .222 .200 .200 .167 .143 .133

On base pct. .286 • Slugging pct. .118

Үеаг	avg	gp-ga	ab	r	h	2b	3b	hr	rbi	tb	alg%	bb	hbp	80	gdp	ob%	sf	sh	ab-att	ро	а	e	fid%
2018	.118	14-4	17	6	2	0	0	0	0	2	.118	3	1	4	0	.286	0	0	0-0	1	7	2	.800
TOTAL	.118	14-4	17	6	2	0	0	0	0	2	.118	3	1	4	0	.286	0	0	0-0	1	7	2	.800





Fr. \blacktriangleright 5-2 \blacktriangleright R/R Keller, TX \flat (Keller HS)

- Set or tied career single-game highs in hits (2), runs (2) and RBI (1) on two occasions vs. MVSU
- Went 5-for-8 (.625) with five runs, two RBI and two SB vs. MVSU

Date	Opponent	Pos	AB	R	H	RBI	2B	3B	HR	BB	SB	CS	HBP	-	SF	GDP	K	PO	A	E	Avg
Feb 08	at UL Monroe	ph	1	0	0	0	0	0	0	0	0	0	0	0	0	0	0	0	0	0	.000
Feb 09	vs UT Martin	*2b	2	2	1	0	0	0	0	1	0	0	0	0	0	0	0	0	1	0	.333
Feb 16	vs Bowling Green	*dh	5	1	0	0	0	0	0	0	0	0	0	0	0	0	2	0	0	0	.125
Feb 17	vs Mount St. Mary's	*SS	3	0	1	1	0	0	0	0	0	0	0	0	0	0	0	1	3	0	.182
Feb 18	at Elon	ph *2b	1	0	1	0	0	0	0	0	0	0	0	0	0	0	0	0	0	0	.250
Feb 24	PRAIRIE VIEW A&M	*2b	3	1	2	1	0	0	1	0	1	0	0	0	0	0	0	2	1	0	.333
Feb 24	GRAMBLING	*2b	3	0	0	0	0	0	0	0	0	0	0	0	0	0	0	1	0	0	.278
Feb 25	GRAMBLING	*2b/ss	3	1	0	1	0	0	0	0	0	0	0	0	0	0	0	1	2	1	.238
Mar 02	UNIVERSITY OF TULS	ph	0	0	0	0	0	0	0	1	1	0	0	0	0	0	0	0	0	0	.238
Mar 03	UT ARLINGTON	*2b	2	0	0	0	0	0	0	0	0	0	0	0	0	0	0	1	0	1	.217
Mar 04	NICHOLLS	ph	1	0	0	0	0	0	0	0	0	0	0	0	0	0	1	0	0	0	.208
Mar 10	CHARLOTTE-2	ph/2b	1	0	0	0	0	0	0	0	0	0	0	0	0	0	0	0	0	0	.200
Mar 13	PACIFIC	*2b	2	0	0	0	0	0	0	0	0	0	0	0	0	0	1	2	1	0	.185
Mar 13	UCONN	ph	0	0	0	0	0	0	0	0	0	0	0	1	0	0	0	0	0	0	.185
Mar 20	at Baylor	pr	0	0	0	0	0	0	0	0	0	0	0	0	0	0	0	0	0	0	.185
Mar 24	LA TÉCH-1	ph	0	0	0	0	0	0	0	0	0	0	0	1	0	0	0	0	0	0	.185
Mar 24	LA TECH-2	*2b	2	0	0	0	0	0	0	0	0	0	0	0	0	0	0	0	2	1	.172
Mar 25	LA TECH	ph	0	1	0	0	0	0	0	0	0	0	1	0	0	0	0	0	0	0	.172
Mar 28	TEXAS SOUTHERN-1	2b	2	0	1	Ö	0	0	0	0	Ó	0	Ó	0	0	Ö	0	1	1	0	.194
Mar 30	at Florida Atlantic-2	pr/2b	1	0	0	0	0	0	0	0	0	0	0	0	0	0	0	0	0	0	.188
Apr 04	SAM HOUSTON STAT	pr	0	0	0	Ö	0	0	0	0	Ó	0	0	0	0	Ö	0	0	0	0	.188
Apr 07	at Mississippi Valley	2b	3	2	2	1	0	0	0	0	1	0	0	0	0	0	0	0	1	0	.229
Apr 08	at Mississippi Valley-1	*2b	4	2	2	1	0	0	0	0	1	0	0	0	0	Ö	1	1	1	0	.256
Apr 08	at Mississippi Valley-2	ph/dh	1	1	1	0	Ő	0	0	Ō	0	Ō	0	0	1	0	Ó	Ó	0	0	.275
Apr 14	at UTEP-2	ph	1	Ó	Ó	Ő	Ō	0	Ő	0	Ő	Ő	Ő	0	0	Ō	1	0	0	0	.268
Apr 15	at UTEP	pr	Ó	Ō	Ō	Ō	Ő	Ō	Ō	Ō	Ō	Ő	Ő	Ő	0	Ō	Ó	Ő	Ō	Ō	.268
Totals	111	10gs	41	11	11	5	Õ	Ō	1	2	4	Õ	1	2	1	Ō	6	10	13	3	.268

On base pct. .311 • Slugging pct. .341

Year	avg	gp-ga	ab	r	h	2b	3b	hr	rbi	tb	alg%	bb	hbp	80	gdp	ob%	sf	sh	sb-att	ро	а	e	fid%
2018	.268	26-10	41	11	11	0	0	1	5	14	.341	2	1	6	0	.311	1	2	4.4	10	13	3	.885
TOTAL	.268	26-10	41	11	11	0	0	1	5	14	.341	2	1	6	0	.311	1	2	4.4	10	13	3	.885

SITUATION RECORDS

Score by innings North Texas Opponents	1 32 26	2 34 19	3 24 27	4 32 25	5 34 35	6 34 30	7 9 26	8 5 4	9 0 1	Total 204 193	
Conf Non-Conf Home Away Neut	Overa erence game game ral site game game starte	ll e e s s e s s e s s r	22-2 8- 14-1 12-1 7- 3- 19-1 1- 21-1	7 3 0 8 2 6 4 1				After After	4 lead trail t 5 lead trail t 6 lead trail t	ing ied ing ing ied ing ing	14-3 2-11 6-6 17-3 1-14 2-2 18-2 0-15 1-1
1-Run 2-Run 5+Run Extra i	game game inning	S S S	7- 4- 5- 2-	2 6 2		0		1 . 2+ h	iome ru home i iome ru	run uns	4-8 8-8 10-4
Scoring 0-		s	6- 4-	7		Ор	pone 	1	iome ru home 2+ ŀ	run	15-10 5-5 2-5
3- 6- 10	-9 run + run	S S	5- 11- 2-	3 1					e 0 err 1 er 2+ err	ror	4-5 10-9 8-6
Opponent 0- 3- 6- 10	-5 run -9 run	s s	14- 5- 3- 0-	6 5			• •		e 0 err 1 er 2+ err	ror	6-9 7-5 9-6
Scored in 1st Opp. scored Score Opp. score	l in 1s es firs	st st	10- 5- 14- 8-1	5 7		I		hit by	oppon oppon s are t	ent	18-0 4-17 0-3
	ores: 2 2-1	3 2-4		1 -4	5 1-1	6 2-		7 4-1	8 0-1	9 5-0	10+ 2-1
Record when opponen Runs 0 1 W-L 6-0 3-0 5	it sco 2 5-2	res: 3 2-1		1 -4	5 2-1	6 1-		7 1-2	8 1-0	9 0-1	10+ 0-7
	3	4 14-3		5 -3	6 18-2						
	3	4 2-11		5 14	6 0-15						
	e r: 3 7-7	4 6-6		5 •2	6 1-1						
Current losing streak: 3 Longest winning streak: Longest losing streak: 5											
Home attendance : 448 Away attendance : 335 Total attendance : 7844	87(2 57(1 4(39	22 da 7 da 0 date	ites a tes a es av	ivg = vg = g =	= 20 19 201)3) 7)					

ī

TEAM ANALYSIS

8			vs left		v	sright		w/ru	Inners	w/	bases	empty	w/b	ases	oaded		asle	eadoff	fly	gnd	fly/
Player	h	ab	avg	h	ab	avg	h	ab	avg	h	ab	avg	h	ab	avg	rch	ops	pct	out	out	gnd
16 BLAGG, Grace	0	0	.000	2	9	.222	2	6	.333	0	3	.000	1	1	1.000	0	2	.000	2	4	0.5
4 CLARK, Katie	3	6	.500	43	120	.358	16	44	.364	30	82	.366	1	5	.200	27	58	.466	31	38	0.8
5 GASTELO, Sally	0	2	.000	20	72	.278	10	41	.244	10	33	.303	0	3	.000	5	13	.385	17	24	0.7
14 GERECKE, Hannah	1	2	.500	13	55	.236	5	30	.167	9	27	.333	0	3	.000	2	8	.250	21	14	1.5
0GRAHMANN, Camille	0	2	.000	13	50	.260	3	21	.143	10	31	.323	0	1	.000	16	23	.696	9	20	0.4
6 GREGORY, Lacy	2	6	.333	37	117	.316	25	65	.385	14	58	.241	2	6	.333	13	25	.520	37	38	1.0
2 GREGORY, Lindsay	2	7	.286	30	102	.294	16	49	.327	16	60	.267	2	3	.667	7	22	.318	43	30	1.4
9 HOLGUIN, Miranda	0	1	.000	3	17	.176	3	8	.375	0	10	.000	0	1	.000	2	5	.400	4	2	2.0
21 MAKAWE, Rhylie	1	4	.250	27	90	.300	19	52	.365	9	42	.214	2	5	.400	11	28	.393	27	27	1.0
11OCHOTNICKI, Nicole	2	8	.250	36	117	.308	21	67	.313	17	58	.293	1	5	.200	8	18	.444	31	42	0.7
3 PERELLA, Harley	2	4	.500	17	79	.215	7	45	.156	12	38	.316	1	5	.200	6	15	.400	23	28	0.8
18 REA, Sam	2	5	.400	18	76	.237	12	44	.273	8	37	.216	1	2	.500	5	15	.333	19	22	0.9
8 REBAR, Hanna	0	3	.000	34	104	.327	19	50	.380	15	57	.263	2	5	.400	15	28	.536	33	19	1.7
17 VALDEZ, Briana	0	0	.000	2	17	.118	1	7	.143	1	10	.100	0	2	.000	3	6	.500	5	5	1.0
15 WILLIAMS, Kourtney	0	3	.000	11	38	.289	7	27	.259	4	14	.286	0	5	.000	4	10	.400	13	13	1.0
Totals	15	53	.283	306	1063	.288	165	556	29.9	155	560	.277	13	52	.250	124	276	.449	315	326	1.0
Opponents	0	0	.000	329	1161	283	170	591	288	159	570	.279	13	31	.419	96	281	.342	299	328	0.9

8		pinch	hitting	in		ngpos			ron3rd		with	2outs			ICCESS	2- out	rnrs adv	rnrs	rch	rch	
Player	h	ab	avg	h		avg	rbi		pct	h	ab	avg			pct		w/out	lob	err	fc	kl
16 BLAGG, Grace	0	3	.000	2	6	.333	1	1	1.000	1	4	.250	6	9	.667	1	4	4	1	0	1
4 CLARK, Katie	1	1	1.000	12	28	.429	5	8	.625	13	32	.406	30	53	.566	5	10	22	6	7	3
5 GASTELO, Sally	1	9	.111	6	26	.231	2	7	.286	8	30	.267	17	43	.395	5	2	13	3	4	1
14 GERECKE, Hannah	1	5	.200	2	20	. 100	1	5	.200	4	22	.182	15	36	.417	1	2	21	2	3	5
0GRAHMANN, Camille	1	3	.333	2	15	.133	0	1	.000	2	19	.105	9	27	.333	0	6	20	4	1	5
6 GREGORY, Lacy	0	0	.000	19	48	.396	5	8	.625	13	54	.241	39	74	.527	14	11	35	5	3	3
2 GREGORY, Lindsay	0	0	.000	11	34	.324	5	11	.455	10	27	.370	33	64	.516	7	17	14	2	3	6
9 HOLGUIN, Miranda	0	0	.000	2	6	.333	1	4	.250	2	5	.400	4	8	.500	1	0	2	4	0	3
21 MAKAWE, Rhylie	1	1	1.000	13	32	.406	5	8	.625	9	33	.273	32	62	.516	6	6	29	3	4	4
11 OCHOTNICKI, Nicole	0	0	.000	14	42	.333	5	12	.417	12	37	.324	45	82	.549	8	20	14	3	7	3
3 PERELLA, Harley	0	0	.000	6	33	.182	0	3	.000	7	30	.233	19	50	.380	4	10	27	1	5	2
18 REA, Sam	1	6	.167	8	25	.320	2	3	.667	6	28	.214	20	46	.435	4	3	21	2	5	7
8 REBAR, Hanna	0	0	.000	15	35	.429	6	11	.545	11	38	.289	26	55	.473	4	4	20	3	1	6
17 VALDEZ, Briana	0	2	.000	0	4	.000	0	3	.000	0	1	.000	3	9	.333	0	0	2	1	1	1
15 WILLIAMS, Kourtney	2	6	.333	6	21	.286	3	6	.500	3	13	.231	17	31	.548	2	6	19	1	4	1
Totals	8	36	.222	118	375	.315	41	91	.451	101	373	.271	315	649	.485	62	101	270	41	48	51
Opponents	7	32	.219	118	409	.289	38	80	.475	110	397	.277	320	668	.479	81	98	290	46	35	55

	1		vs left		v	sright		w/ru	Inners	w	bases	empty		VS	eadoff		with	2outs	fly	gnd	fly/	
Player	h	ab	avg	h	ab	avg	h	ab	avg	h	ab	avg	rch	ops	pct	h	ab	avg	out	out	gnd g	jdp
12LINDSEY, Ally	10	23	.435	25	85	.294	23	63	.365	12	45	.267	10	23	.435	15	39	.385	29	28	1.0	0
20 PRIEST, Maria	43	147	.293	122	389	.314	85	282	.301	80	254	.315	46	123	.374	46	177	.260	99	207	0.5	0
8 REBAR, Hanna	0	0	.000	0	3	.000	0	3	.000	0	0	.000	0	0	.000	0	3	.000	0	2	0.0	0
7 TRAUTWEIN, Hope	54	163	.331	75	351	.214	62	243	.255	67	271	.247	40	135	.296	49	178	.275	171	91	1.9	0
Totals	107	333	.321	222	828	.268	170	591	288	159	570	279	96	281	.342	110	397	.277	299	328	0.9	0
Opponents	44	181	.243	277	935	296	165	556	299	155	560	277	124	276	.449	101	373	271	315	326	1.0	3

Player	ap	gs	ip/app	*h/g	*r/g	*er/g	*bb/g	*so/g	k/bb	*2b/g	*3b/g	*hr/g	*fo/g	*go/g	*bf/g	sba	att	pct
12LINDSEY, Ally	13	3	1.87	10.07	8.34	6.62	5.18	3.45	0.7	2.30	0.29	0.86	8.34	8.05	38.55	3	6	.500
20 PRIEST, Maria	27	18	4.60	9.29	5.86	4.34	2.25	3.15	1.4	1.86	0.17	0.84	5.57	11.65	33.95	13	16	.813
8 REBAR, Hanna	2	0	0.33	0.00	0.00	0.00	0.00	10.50	99.0	0.00	0.00	0.00	0.00	21.00	31.50	0	0	.000
7 TRAUTWEIN, Hope	32	21	4.18	6.76	3.14	2.46	2.41	6.76	2.8	1.52	0.21	0.42	8.96	4.77	30.79	12	15	.800
Totals	42	42		8.14				4.90	1.9	1.73	0.20	0.64		8.11				
Opponents	42	42	6.61	8.09	5.14	4.16	2.65	4.29	1.6	1.08	0.25	1.24	7.94	8.22	32.85	57	66	.864

MISCELLANEOUS STATS

Home Run in First Hit of Season

Susan Waters vs. Texas A&M (2/4/04) Jessica Lynn vs. UTA (3/17/09) Caitlin Grimes vs. Sam Houston (2/11/12) Sarah McGann vs. Memphis (2/9/13) Taylor Schoblocher vs. Texas Southern (2/6/15) Kelli Schkade at Arizona (2/12/16) Hanna Rebar vs. UMass Lowell (2/12/17) Hanna Rebar at Louisiana Monroe (2/8/18)

Most Home Runs In A Single Game

4; vs. James Madison; Feb. 7, 2014 4; vs. Austin Peay; March 3, 2012 4; at Western Kentucky; April 19, 2009 4; at Middle Tennessee; Apr 16, 2005 4; vs Louisiana-Monroe; Feb 24, 2006 4; at Florida Atlantic; Mar 25, 2007 4; Northern Colorado; Mar 27, 2004

Lead-off Game with Home Run

Katya Muller, five times Mariza Martinez vs. Texas State (2/10/08) Mariza Martinez vs. FIU (3/29/09) Brooke Foster vs. Baylor (2/24/13) Brooke Foster at Texas Tech (3/28/14) Brooke Foster at UTEP (3/30/14) Kelli Schkade vs. Southern Miss (3/14/15) Kat Strunk vs. UTEP (5/3/15) Kelli Schkade, seven times Katie Clark at UTSA (3/17/18)

Inside The Park Home Run

Stephanie Cranmer vs. New Mexico State (4/30/05) at Denia Park Stephanie Cranmer vs. Western Kentucky (5/8/05) at Denia Park Karly Williams vs. Troy (3/16/13) at Lovelace Stadium

Pinch-Hit Home Run

Christen Jonse vs. Louisiana-Monroe (3/11/07) Christen Jonse vs. Central Arkansas (3/21/07) Jessica Lynn vs. UTA (3/17/09) Caitlin Grimes vs. FIU (3/28/09) Taylor Schoblocher vs. Troy (3/16/13) Jackie Miller vs. Middle Tennessee (4/20/13)

No Hitter

Kristina Fowler vs. Louisiana Monroe (3/1/06) Ashley Lail vs. South Alabama (3/13/09) Ashley Lail vs. Troy (4/11/09) Ashley Kirk/Lauren Poole vs. Troy (4/11) Ashley Kirk vs. ULM (4/27/13) Ashley Kirk vs. ULM (4/29/13) Hope Trautwein at Mississippi Valley (4/7/18)

Grand Slams

Katya Muller vs. Sam Houston State (2/12/06) Rebecca Waters vs. UTSA (3/19/08) Lisa Johnson vs. Baylor (3/31/09) Rebecca Waters vs. Colorado State (2/20/10) Rebecca Waters vs. Troy (4/17/10) Mallory Cantler vs. Baylor (3/16/11) Lisa Johnson vs. Austin Peay (3/3/12) Dani Hoff vs. Middle Tennessee (3/18/12) Jordan Terry vs. WKU (3/23/13) Brooke Foster vs. Middle Tennessee (4/21/13) Taylor Schoblocher vs. UTA (4/30/13) Brooke Foster vs. Tulsa (5/4/14) Kat Strunk at Marshall (4/4/15) Brooke Foster vs. UTEP (5/3/15) Hanna Rebar vs. Nicholls (3/4/18)

Two Home Runs In A Single Game

Christen Jonse vs. Central Arkansas (3/21/07) Katya Muller, three times Kelei Walker, twice Susan Waters, eight times Jonna Williams vs. St. Mary's College (3/31/06) Jennifer Smith vs. ULL (4/26/09) Mallory Cantler, twice Maddelyn Fraley vs. UTSA (2/25/11) Mariza Martinez vs. FAU (4/9/11) Caitlin Grimes, twice Ashley McCarroll, twice Brooke Foster vs. FIU (3/25/12) Taylor Schoblocher vs. Troy (3/17/13) Jordan Terry vs. WKU (3/23/13) Kat Strunk vs. UTSA (3/15/14) Kelli Schkade vs. Nebraska-Omaha (2/12/16) Lindsay Gregory at Texas Tech (3/5/17) Lacy Gregory at Louisiana Monroe (2/8/18) Sally Gastelo vs. UT Arlington (3/4/18) Katie Clark at UTSA (3/17/18) Sam Rea at UTSA (3/1718)

Four-Hit Single-Game Performances

Stephanie Cranmer, twice Monica Garcia vs. Texas A&M-CC (2/16/07) Katya Muller, four times Mariza Martinez vs. UC Riverside (2/28/10) Lisa Johnson, twice Brooke Foster, twice Taylor Schoblocher, three times Kelli Schkade, twice Karley Williams vs. UTSA (3/12/16) Harley Perella vs. Georgia Tech (4/10/16) Lindsay Gregory vs. Southern Miss (4/9/17) Lacy Gregory at Louisiana Monroe (2/8/18) Katie Clark vs. LA Tech (3/24/18)

.411 .408 .399 .388 .376

.632 .455 .000

2018 HITTING SUPERLATIVES

Battingavg		Sluggingpct		Onbasepct
1. 4CLARK, Katie	.365	1. 8REBAR, Hanna	.636	1. 21 MAKAWE, Rhylie
2. 8REBAR, Hanna	.318	2. 18 REA, Sam	.593	2. 8REBAR, Hanna
3. 6GREGORY, Lacy	.317	3. 6GREGORY, Lacy	.585	3. 4CLARK, Katie
4. 110CHOTNICKI, Nicole	.304	4. 4CLARK, Katie	.548	4. 6GREGORY, Lacy
5. 21 MAKAWE, Rhylie	.298	5. 5GASTELO, Sally	.514	5. 2GREGORY, Lindsay
5. ZIMARAWE, RITYIE	.290	5. SGASTELO, Sally	.514	5. ZGREGORT, LINUSAY
Bungscored		Hite		Bunchattadin
Runsscored	20	Hits	40	Runsbatted in
1. 4CLARK, Katie	29	1. 4 CLARK, Katie	46	1. 6GREGORY, Lacy
6GREGORY, Lacy	23	2. 6GREGORY, Lacy	39	2. 8REBAR, Hanna
3. 8REBAR, Hanna	22	 3. 11OCHOTNICKI, Nicole 	38	 3. 110CHOTNICKI, Nicole
 21MAKAWE, Rhylie 	21	 8REBAR, Hanna 	34	18 REA, Sam
5. 2 tied at	16	2GREGORY, Lindsay	32	5. 2 tied at
Doubles		Triples		Homeruns
 2GREGORY, Lindsay 	9	1. OGRAHMANN, Camille	2	 8REBAR, Hanna
2. 6GREGORY, Lacy	8	6 GREGORY, Lacy	2 2 2	2. 18 REA, Sam
3. 5GASTELO, Sally	6	2GREGORY, Lindsay	2	3. 6GREGORY, Lacy
4. 21 MAKAWE, Rhylie	5	4. 4 tied at	1	4. 4CLARK, Katie
	4	4. 4 tieu at	T	
5. 2 tied at	4			5. 110CHOTNICKI, Nicole
Totabases		Walks	1000	Hitbypitch
 6GREGORY, Lacy 	72	1. 8REBAR, Hanna	17	1. 21 MAKAWE, Rhylie
2. 4CLARK, Katie	69	2. 2GREGORY, Lindsay	13	110CHOTNICKI, Nicole
3. 8REBAR, Hanna	68	6 GREGORY, Lacy	13	2GREGORY, Lindsay
4. 110CHOTNICKI, Nicole	57	4. 21 MAKAWE, Rhylie	11	3PERELLA, Harley
5. 18 REA, Sam	48	5. 110CHOTNICKI, Nicole	10	6GREGORY, Lacy
of to Reny bann	10	of 110 che fille (a) fille (a)	10	ooncoontracy
Sacbunts		Sacflies		Stolenbases
1. 2GREGORY, Lindsay	13	1. 4CLARK, Katie	3	1. 4CLARK, Katie
		1. 4 CLARK, Natio		
2. 110CHOTNICKI, Nicole	10	2. 11OCHOTNICKI, Nicole	2	2. OGRAHMANN, Camille
 6GREGORY, Lacy 	5	3. 4 tied at	1	3. 3PERELLA, Harley
OGRAHMANN, Camille	5			 4. 110CHOTNICKI, Nicole
5. 2 tied at	4			5. 3 tied at
Earnedrunavg		Opposingbatavg		Won-losspct
1. 7TRAUTWEIN, Hope	2.46	1. 7TRAUTWEIN, Hope	.251	1. 7TRAUTWEIN, Hope
2. 20PRIEST, Maria	4.34	2. 20PRIEST, Maria	.308	2. 20PRIEST, Maria
3. 12LINDSEY, Ally	6.62	3. 12LINDSEY, Ally	.324	3. 12LINDSEY, Ally
Wins		Losses		Saves
 7TRAUTWEIN, Hope 	12	1. 20 PRIEST, Maria	12	1. 20PRIEST, Maria
2. 20PRIEST, Maria	10	7TRAUTWEIN, Hope	7	7TRAUTWEIN, Hope
		3. 12LINDSEY, Ally	1	
Inningspitched		Battersstruckout		Appearances
	133.2	1. 7TRAUTWEIN, Hope	129	1. 7TRAUTWEIN, Hope
1. 7TRAUTWEIN, Hope				
2. 20PRIEST, Maria	124.1	2. 20PRIEST, Maria	56	2. 20PRIEST, Maria
3. 12LINDSEY, Ally	24.1	3. 12LINDSEY, Ally	12	3. 12LINDSEY, Ally
		 8REBAR, Hanna 	1	 8REBAR, Hanna
et al la companya de		Chan		
Fieldingpct		Chances		Putouts
1. 16BLAGG, Grace	1.000	1. 110CHOTNICKI, Nicole	247	1. 110CHOTNICKI, Nicole
4CLARK, Katie	.976	2. 21 MAKAWE, Rhylie	215	2. 21 MAKAWE, Rhylie
3. 14GERECKE, Hannah	.975	3. 2GREGORY, Lindsay	149	3. 18 REA, Sam
4. 110CHOTNICKI, Nicole	.972	4. 6GREGORY, Lacy	105	4. 2GREGORY, Lindsay
5. 18 REA, Sam	.965	5. 3PERELLA, Harley	87	5. 6GREGORY, Lacy
Assists		Errors		Fieldingdoubleplays
	61	1. 2GREGORY, Lindsay	12	1. 21 MAKAWE, Rhylie
1. 2GREGORY, Lindsay				
2. 20PRIEST, Maria	55	3PERELLA, Harley	12	2. 3PERELLA, Harley
3. 3PERELLA, Harley	47	3. 21 MAKAWE, Rhylie	8	6GREGORY, Lacy
6GREGORY, Lacy	42	 4. 11OCHOTNICKI, Nicole 	7	4. 4 tied at
9HOLGUIN, Miranda	25	5. 2 tied at	4	
401				