

# NORTH TEXAS SOFTBALL

Communications Assistant (Softball contact): Josh Yonis

Phone: (817) 899-6499 • Email: josh.yonis@unt.edu

Website: MeanGreenSports.com • Facebook: Faceb

## **GAMES 40-42**

# 2018 SCHEDULE

Overall: 22-17 • C-USA: 8-4

DATE	OPPONENT	TIME/RESULT
2/8	UL Monroe!	L, 12-10
2/8	Central Arkansas!	L, 5-4
2/9	TennMartin!	W, 5-2
2/16	Bowling Green #	L, 3-2 (9)
2/16	Rhode Island #	, W, 7-5
2/17	Mount St. Mary's #	W, 6-2
2/18	Elon #	L, 6-1
2/24	Prairie View A&M %	W, 7-0
2/24	Grambling %	W, 3-1
2/25	Grambling %	W, 14-3 (5)
2/25	Prairie View A&M %	W, 3-2
3/2	Tulsa ^	L, 4-3 (8)
3/3	UT Arlington ^	L, 10-0 (6)
3/3	Nicholls ^	L, 6-1
3/4	Nicholls ^	L, 10-7
3/4	UT Arlington ^	W, 9-8 (8)
3/10	Charlotte *	W, 1-0/L, 7-4
3/11	Charlotte *	L, 4-0
3/13	Pacific	L, 10-4
3/13	UConn	L, 2-1
3/14	Iowa State	L, 7-3/W, 9-6
3/17	UT San Antonio *	W, 4-2/L, 9-6
3/18	UT San Antonio *	W, 2-1
3/20	#12 Baylor	L, 2-0
3/24	LA Tech *	W, 6-2/W, 4-3
3/25	LA Tech *	W, 9-7
3/28	Texas Southern	W, 7-0
3/30		1-0/L, 12-4 (6)
3/31	FAU *	W, 2-1
4/4	Sam Houston State	L, 4-3
4/7	Mississippi Valley State	
4/8	Mississippi Valley State	
4/11	Houston Baptist	W, 9-5
4/14	UTEP * UTEP *	2/4:00 p.m.
4/15 <b>4/18</b>	Abilene Christian	2:00 p.m.
	Florida International	6:00 p.m.
4/21 4/22	Florida International	
4/25	Oklahoma	6:00 p.m.
4/28	Southern Mississippi *	
4/28	Southern Mississippi *	
4/29 <b>5/5</b>	UAB *	1/3:00 p.m.
5/6	UAB *	Noon
5/10	Conference USA Tourn	
3/10	Comerence USA TOUT	iament begins

#### Bold denotes home game

- \* Conference USA game
- ! Mardi Gras Classic
- # Elon Softball Classic
- % Schutt Invitational
- ^ North Texas Invitational

ALL GAME TIMES ARE CENTRAL

## (






## NORTH TEXAS AT UTEP



# Date April 14 | 2 p.m. April 14 | 4 p.m. April 15 | 2 p.m. April 15 | 2 p.m. Series....North Texas leads 11-4 Venue .....Helen of Troy Softball Complex Location....El Paso, Texas Broadcast .....C-USA TV Live Stats .....StatBroadcast Live Tweets ...@MeanGreenSB



## <u>Preview</u>

North Texas hits the road for the fourth straight weekend for a three-game series against UTEP, beginning with a double-header at 2 & 4 p.m. CT Saturday.

The Mean Green are coming off a 9-5 victory over Houston Baptist at home on Wednesday, extending the team's win streak to four games.

Eight of UNT's thirteen hits went for extra bases, led by Lacy Gregory who doubled and tripled. Maria Priest (10-11) earned the win and Hope Trautwein (2) picked up a save.

North Texas is 11-4 all-time against the Miners and 9-3 under coach Tracey Kee. UTEP swept the Mean Green in their last series in El Paso in 2016.

## **NORTH TEXAS STORYLINES**

## CHICKS DIG THE LONG BALL

Through 39 games, North Texas has hit 46 home runs and ranks 10th in Division I with 1.18 home runs per game.

The squad is currently on pace for 62 home runs, which would break the previous program record of 52.

Against Houston Baptist, the Mean Green hit three home runs, the most in a game since their win over Iowa State on March 14.

With a fifth-inning solo shot against HBU, Hanna Rebar became the eighth player in program history to hit double-digit home runs in a season.

## A NEW HOPE

Freshman pitcher Hope Trautwein has found her footing as the ace of the Mean Green pitching staff over the last month.

She currently hasn't allowed an earned run in 29 innings and has thrown 10 straight innings without allowing a hit.

Trautwein leads the team in ERA (2.31), opposing BA (.242), wins (12), innings pitched (124.1), appearances (30) and starts (19).

Over her last 6 appearances, she's 5-0 with a save, an unblemished ERA and 42 strikeouts over 29 innings pitched.

## BY THE NUMBERS

## 1.18

With 46 home runs through 39 games, North Texas is 10th in Division I in home runs per game.

## 8

With a solo shot in the fifth inning on Wednesday, Hanna Rebar became the eighth player in program history to hit double-digit home runs in a season.

## 2

North Texas is two wins away from the 400th victory in program history. The Mean Green are 398-570-1alltime in 19 seasons.

# 29

Freshman pitcher Hope Trautwein hasn't allowed an earned run in 29 straight innings over her last six outings.

# 800

In a 7-4 victory over Mississippi Valley State, head coach Tracey Kee became the 32nd active Division I coach to reach 800 wins.

## 48

The Mean Green lead C-USA with 48 sacrifice hits. Nicole Ochotnicki paces the team with 10 sac bunts while Lindsay Gregory is second at nine.

## OFFENSIVE EXPLOSION

The North Texas offense has enjoyed great success in the team's four-game win streak, batting .393 as a team with 20 extra-base hits and 20 stolen bases. Here's how the offensive explosion compared to their season averages:

	First 34 Games	<b>Last 4 Games</b>
BA	.277	.393
Slugging	.457	.689
OBP	.344	.440
Runs/Game	4.3	9.0
Hits/Game	7.2	12.0
SB/Game	1.0	5.0

#### **CONFERENCE LEADERS**

The Mean Green top Conference USA in multiple offensive statistical categories including home runs (46), total bases (500), slugging percentage (.484) and sacrific hits (48).

#### CLIMBING THE LADDER

In a 7-4 victory over Mississippi Valley State, head coach Tracey Kee became the 32nd active Division I coach to reach 800 wins. In 2018, the Mean Green will face off against nine coaches in the top 60 for active wins.

#### WE'RE GOING STREAKING

Six different players in the North Texas lineup have streaks of reaching base safely of at least five games: Katie Clark (11), Rhylie Makawe (10), Camille Grahmann (8), Lindsay Gregory (8), Nicole Ochotnicki (6) and Sam Rea (6).

#### PRESEASON HONOR

Sophomore Lacy Gregory was named one of 16 players on Conference USA's Preseason All-Conference Team.

Gregory earned C-USA All-Freshman honors in 2017, batting .317 with 53 hits, seven home runs and team highs in doubles (11) and RBI (34).

It marks the second year in a row that a North Texas softball player has garnered preseason all-conference honors after former Mean Green star Kelli Schkade was named Preseason All-C-USA in 2017.

#### **EIGHT IS GREAT**

North Texas was picked to finish eighth in the league standings, behind Western Kentucky and just ahead of Southern Mississippi. Louisiana Tech, the reigning conference tournament champion, was selected as the preseason favorite with four first-place votes.

#### 2018 Preseason Poll

- 1. Louisiana Tech (4)
- 2. FIU (7)
- 3. Florida Atlantic
- 4. Charlotte
- 5. Marshall
- 6. UAB
- 7. WKU
- 8. North Texas
- 9. Southern Miss
- 10. UTSA
- 11. Middle Tennessee
- 12. UTEP

#### NEW KIDS ON THE BLOCK

North Texas' 2018 roster features nine new faces, including six signees, two junior college transfers and one Division I transfer.

## FRESHMEN

Miranda Holguin, Utility Ally Lindsey, Pitcher Maria Priest, Infield/Pitcher Hope Trautwein, Pitcher Briana Valdez, Infield Kourtney Williams, Utility

#### **TRANSFERS**

Katie Clark, Outfield (Stephen F. Austin) Sally Gastelo, Outfield (Arizona Western) Sam Rea, First Base (Phoenix College)

#### **TOURNAMENT TEAMS**

Head coach Tracey Kee is a firm believer in building a program through a tough schedule and the 2018 slate epitomizes that belief.

The Mean Green will face the two-time defending national champion Oklahoma Sooners on April 25, and has games scheduled versus three other NCAA tournament teams from a year ago: Baylor, Louisiana Tech and Tulsa.

## **LOOKING FORWARD**

- For the fifth straight week, North Texas will square off against an in-state foe in a mid-week contest when it hosts Abilene Christian April 18 at 6 p.m.
- The Mean Green stay at home to host Florida International for a three-game series on April 21 & 22.
- North Texas wraps up a five-game homestand against No. 2 Oklahoma at 6 p.m. April 25.

#### **NORTH TEXAS MEDIA SERVICES**

Who to contact:

**Josh Yonis:** 940-369-8329 (Office) 817-899-6499 (Cell)

E-mail: josh.yonis@unt.edu

Eric Capper: 940-565-2476 (Office)

940-367-0727 (Cell) E-mail: eric.capper@unt.edu

#### **Practice Coverage**

Media must contact Josh Yonis 24 hours prior to view, film or photograph practices.

#### **Credentials For Media**

Those wishing to cover North Texas must contact Josh Yonis for credentials for home and away games.

#### Post-Practice Interviews

There are no interviews following practice. Special exemptions may be granted to those who make a request more than 24 hours in advance.

All out of town media with request for coach Kee, assistant coaches or players must contact Josh Yonis.

#### **Post-Game Interviews**

The North Texas locker room is closed to all members of the media. Head coach Tracey Kee and requested players will be available for interviews following a brief cooling off period. Postgame interviews at Lovelace Stadium will be held at the field.

#### GOOD COMPANY

Coach Kee rounded out her 2018 coaching staff with the hiring of former Stephen F. Austin head coach Gay McNutt as a volunteer assistant coach.

McNutt served as a Division I head coach for 22 seasons between Northwestern State, Southern Mississippi and SFA, compiling a 565-649 record (.465).

Between Kee and McNutt, the Mean Green coaching staff has combined for 1,354 wins at the Division I level.

#### **REUNITED**

Sophomores Hanna Rebar and Katie Clark are reuniting in Denton after both transferred in from Stephen F. Austin. Rebar came in as a mid-year transfer in 2017, and Clark joins the Mean Green as a mid-year transfer for 2018.

The two were roommates in Nacogdoches and are once again living together in Denton. The duo was recruited by volunteer assistant coach Gay McNutt, who coached the Lady Jacks from 2008-16.

#### **REWRITING HISTORY**

The Mean Green are looking to avoid a fourth-straight losing season for the first time since 2006-09, when the team went 97-135 (.418).

NORTH TEXAS QUICK FACTS
LOCATION DENTON, TEXAS
FOUNDED 1890
PRESIDENT DR. NEAL SMATRESK
ENROLLMENT 37,973
FOUNDED 1890
ATHLETIC DIRECTOR WREN BAKER
NICKNAME MEAN GREEN
COLORSGREEN AND WHITE
HOME ARENA LOVELACE STADIUM
CAPACITY371
FIRST YEAR OF SOFTBALL IN NEW ERA 2004
CONFERENCE USA
HEAD COACHTRACEY KEE
OVERALL RECORD 801-496-1 (20 seasons)
RECORD AT NORTH TEXAS119-134 (4 seasons)

## MEAN GREEN TEAM RECORD

BEST SINGLE SEASON RECORD	31-22
NEW ERA	361-464-1
OVERALL	398-570-1

#### **CURRENT TEAM STREAKS**

WINS	4
HOME WINS	1
AWAY WINS	4
NEUTRAL WINS	2
C-USA WINS	
C-USA LOSSES	0
HOME LOSSES	0
AWAY LOSSES	0
NEUTRAL LOSSES	0
NON-CONFERENCE WINS	4
Non-Conference Losses	0

#### **THE MEAN GREEN**

ALL NORTH TEXAS ATHLETIC TEAMS ARE REFERRED TO AS "NORTH TEXAS" AND THE "MEAN GREEN." DO NOT USE THE TERMS "UNT," "NORTH TEXAS STATE," OR "EAGLES", TO DESCRIBE A NORTH TEXAS ATHLETIC TEAM.



# Tracey Kee

## **Head Coach**

#### Fifth Year → East Carolina '90

Tracey Kee is entering her fifth season at North Texas as one of the

winningest active coaches in NCAA Division I, boasting a career record of 781-479-1. Hired in August 2013, she became the fourth Mean Green softball head coach in the current era. In her four years, Kee has led the program to record heights and several program records and firsts.

The 2017 squad rebounded after a disappointing 2016 campaign, securing 25 wins with the 10th-toughest non-conference schedule in the nation and the 36th-toughest overall schedule. The Mean Green tallied 11 conference wins, good for the No. 7 seed in the Conference USA Championship tournament, its third under Kee. Three players garnered all-conference honors as Kelli Schkade was named to the first team, while Lindsay and Lacy Gregory were named to the All-Freshman squad. Schkade went on to become the program's first All-American.

The 2016 team set a program record for steals in a season (81) and matched the highest batting average mark (.279). The 81 steals was good for an average of 1.47 a game, the 47th best mark in Division 1.

In three of Kee's four seasons at North Texas, the team's defense has been ranked in the top-50 nationally, peaking at No. 5 in the 2015 season (.978).

In 2014, Kee took the Mean Green to the most wins in the program's 12-year history with 31 victories. In 2015, North Texas upset No. 7 Baylor on the road in Waco, the highest ranked team that the Mean Green have defeated in program history and just their second-ever top-25 win. And then, in 2016, North Texas received votes in one of the national polls for the first time in school history after knocking off No. 21 Baylor two times in Waco. The Mean Green knocked-off a nationally-ranked Baylor yet again in 2017, securing a 3-2 extra-inning victory in Waco.

Under Kee, North Texas has had first-team All-Conference USA selections in four straight years and six all-conference selections overall in three years, including Kat Strunk, a two-time honoree and the 2014 C-USA Newcomer of the Year, the first specialty award in program history. Schkade also garnered first-team honors in 2016-17.

In 2015, Taylor Schoblocher earned Amateur Softball Association/USA Softball National Player of the Week honors, the program's first national award.

As a team, under Kee, the Mean Green have set several records, including the most conference wins (14, 2014), most runs scored (272, 2014), most RBI (242, 2014), highest batting average (.279, 2014, '16), highest fielding percentage (.978, 2015) and fewest errors committed (30, 2015).

In 2014, Ashley Kirk broke the single-season wins record with 22 victories and single-season strikeout record with 214. In 2015, Schoblocher set the single-season marks for on-base percentage (.477), slugging percentage (.833) and finished with the second-best single-season batting average (.389), second-most home runs (17) and total bases (120).

Off the field, North Texas softball graduates Lauren Poole and Madison Thompson were awarded the Jim Castaneda Postgraduate Scholarship in consecutive years, the first and second North Texas athletes to receive the honor in school's first two years of conference membership.

Kee has also coached six National Fastpitch Coaches Association All-America Scholar Athletes at North Texas (Sarah Barker, Mackenzie Grimes, Jami Schkade, Kelli Schkade, Shelbie Smith and Madison Thompson).

Prior to North Texas, Kee compiled a 684-362 record in 16 seasons as the East Carolina head coach, and guided the Pirates to four NCAA Tournament appearances including three in her last five years. Kee and her staff were also named a NFCA Mideast Region Coaching Staff of the Year honoree twice.

She also captured nine league championships, with back-to-back C-USA Tournament titles in 2010 and 2011. From 2009 to 2011, no Conference USA program won more games than East Carolina's 125.

Kee played her high school ball at Saint Gertrude in Richmond, Va., from 1983-86 before a stellar career for East Carolina from 1987-1990. In 2009, she was inducted into the St. Gertrude Athletic Hall of Fame. In 2014, she was inducted into the Central Virginia Amateur Softball Association Hall of Fame.

She graduated from ECU in May 1990 with a bachelor's degree in physical education and, in 1995, earned her master's degree from ECU in exercise and sport science with a concentration in physical education.

## The Kee File

Hometown: Richmond, Virginia

**High School:** Saint Gertrude (Va.) H.S.

Alma Mater

East Carolina University, 1990 (B.S.) East Carolina University, 1995 (M.E.)

#### **Coaching Career**

Overall Record: 801-496-1 (20 years)
At North Texas: 119-134 (Four years)

## **Coaching Experience**

**2013-present:** University of North Texas, Head Coach

**1997-2012:** East Carolina University, Head Coach

**1991-96:** East Carolina University, Assistant Coach

#### Championships Won

1997 - Big South Regular Season

1998 - Big South Regular Season

1999 - Big South Regular Season Big South Tournament

2000 - East Coast Athletic Conference Tournament

2001 - East Coast Athletic Conference Tournament

2010 - Conference USA Regular Season Conference USA Tournament

2011 - Conference USA Tournament

#### **Coaching Awards**

2010 & 2011- NCAA Mideast Coaching Staff of the Year

2005, 2009 & 2010 - Conference USA Coach of the Year

**1997** - Big South Conference Coach of the Year

#### Collegiate Experience

1987-1990: East Carolina

\* Four-year starter at catcher or third base, two-time captain, recipient of the Texas Gulf Outstanding Female Scholar-Athlete Award

#### **Accolades**

\* Inducted into the Saint Gertrude High School Athletic Hall of Fame in Richmond, Virgina

- \* Inducted into into the Central Virginia ASA Hall of Fame
- \* Won three USSSA All-World titles in slow-pitch

#GMG 4 @MeanGreenSB © # r

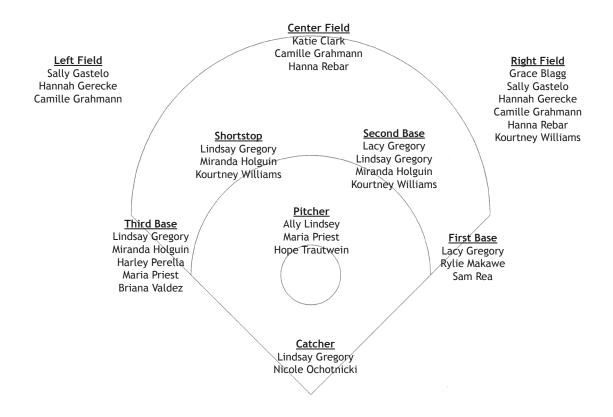
# 2018 Roster

## **→** ALPHABETICAL ROSTER

No.	Player	Ht.	Cl.	Pos.	B/T	Hometown (Last School)
16	Grace Blagg	5-3	Sr.	OF	L/R	Denton, TX (North Central Texas College)
4	Katie Clark	5-3	So.	OF	L/L	Katy, TX (Katy HS)
10	Lauren Craine	5-7	Jr.	P	R/R	Aledo, TX (Aledo HS)
5	Sally Gastelo	5-5	Jr.	OF	R/R	Yuma, AZ (Arizona Western College)
14	Hannah Gerecke	5-7	Jr.	OF	R/R	La Grange, TX (La Grange HS)
00	Camille Grahmann	5-2	So.	OF	L/R	Hallettsville, TX (Hallettsville HS)
6	Lacy Gregory	5-5	So.	IF	R/R	Kingwood, TX (Kingwood HS)
2	Lindsay Gregory	5-5	So.	UT	R/R	Kingwood, TX (Kingwood HS)
9	Miranda Holguin	5-1	Fr.	UT	R/R	Cibolo, TX (Steele HS)
12	Ally Lindsey	5-9	Fr.	P	R/R	Flower Mound, TX (Marcus HS)
21	Rhylie Makawe	5-5.5	5 Jr.	IF	R/R	Aledo, TX (Aledo HS)
11	Nicole Ochotnicki	5-8	So.	C	R/R	Cedar Park, TX (Vista Ridge HS)
3	Harley Perella	5-5	Jr	IF	R/R	Frisco, TX (Heritage HS)
20	Maria Priest	5-9	Fr.	IF/P	R/R	Stonewall, OK (Latta HS)
18	Sam Rea	5-6	Jr.	1B	L/L	Scottsdale, AZ (Phoenix College)
8	Hanna Rebar	5-8	So.	OF	R/R	San Antonio, TX (Stephen F. Austin)
7	Hope Trautwein	5-11	Fr.	P	R/R	Pflugerville, TX (Hendrickson HS)
17	Briana Valdez	5-4	Fr.	IF	R/R	El Paso, TX (Eastlake HS)
15	Kourtney Williams	5-3	Fr.	UT	R/R	Keller, TX (Keller HS)

Head Coach: Tracey Kee

Associate Head Coach: Natalie Kozlowski Assistant Coach: Christina Merrida Volunteer Assistant: Gay McNutt



# **Overall Statistics**

Record: 22-17 Home: 12-10 Away: 7-5 Neutral: 3-2 C-USA: 8-4

Player	avg	gp-gs	ab	r	h	2b	3b	hr	rbi	tb	slg%	bb	hp	so	gdp	ob%	sf	sh	sb-att	ро	а	е	fld%
4 CLARK, Katie	.385	35-34	117	27	45	3	1	6	16	68	.581	5	0	9	0	.400	3	3	15-16	36	1	0	1.000
8 REBAR, Hanna	.323	38-38	99	20	32	2	1	10	28	66	.667	14	0	17	1	.404	1	2	4-4	45	0	2	.957
21 MAKAWE, Rhylie	.318	36-33	85	18	27	5	1	2	16	40	.471	10	7	12	0	.431	0	4	1-1	192	12	4	.981
11 OCHOTNICKI, Nicole	.310	39-39	116	12	36	4	0	4	17	52	.448	8	2	19	1	.359	2	10	5-5	202	21	7	.970
2 GREGORY, Lindsay	.307	37-37	101	16	31	9	2	0	17	44	.436	12	2	14	0	.388	1	9	4-6	70	55	10	.926
6 GREGORY, Lacy	.301	38-38	113	22	34	8	2	7	30	67	.593	11	2	9	1	.370	1	5	2-2	53	41	4	.959
15 WILLIAMS, Kourtney	.275	24-10	40	11	11	0	0	1	5	14	.350	2	1	5	0	.318	1	2	4-4	10	13	3	.885
0 GRAHMANN, Camille	.260	28-19	50	14	13	0	2	0	0	17	.340	7	0	9	0	.351	0	5	7-10	18	0	1	.947
14 GERECKE, Hannah	.255	33-22	55	9	14	4	0	1	3	21	.382	3	1	8	0	.305	0	2	1-2	38	1	1	.975
5 GASTELO, Sally	.250	29-16	64	11	16	5	0	4	12	33	.516	2	1	10	0	.284	0	1	2-2	11	0	2	.846
3 PERELLA, Harley	.229	35-32	83	10	19	1	1	3	8	31	.373	3	2	15	0	.273	0	4	6-8	28	47	12	.862
18 REA, Sam	.225	30-24	71	8	16	1	0	8	17	41	.577	3	1	18	0	.267	0	0	2-2	63	2	3	.956
9 HOLGUIN, Miranda	.125	26-5	16	4	2	0	0	0	2	2	.125	2	0	4	0	.222	0	0	2-2	22	24	4	.920
			ı								i									i			
16 BLAGG, Grace	.222	18-1	9	1	2	0	0	0	2	2	.222	4	0	1	0	.462	0	1	0-0	1	0	0	1.000
17 VALDEZ, Briana	.143	11-3	14	5	2	0	0	0	0	2	.143	3	1	4	0	.333	0	0	0-0	1	5	1	.857
Totals	.290	39	1033	188	300	42	10	46	173	500	.484	89	20	154	3	.355	9	48	55-64	795	293	55	.952
Opponents	.277	39	1079	167	299	64	7	24	151	449	.416	95	20	188	0	.345	5	29	26-34	770	291	50	.955

LOB - Team (246), Opp (271). DPs turned - Team (8), Opp (6). CI - Team (1), Ochotnicki 1, Opp (1). IBB - Team (0), Opp (2).

## (All games Sorted by Earned run avg)

Player	era	w-l	app gs	сg	sho	sv	ip	h	r	er	bb	so	2b	3b	hr	b/avg	wp	hp	bk s	fa	sha_
7 TRAUTWEIN, Hope	2.31	12-6	30 19	9	3/1	2	124.1	114	50	41	44	122	26	4	7	.242	6	10	0	2	13
20 PRIEST, Maria	4.08	10-11	26 17	6	2/1	2	118.1	153	93	69	34	53	30	2	14	.301	5	6	0	2	14
12 LINDSEY, Ally	6.46	0-0	12 3	0	0/0	0	21.2	32	24	20	17	12	8	1	3	.337	4	4	0	1	2
	1																				
8 REBAR, Hanna	0.00	0-0	2 0	0	0/0	0	0.2	0	0	0	0	1	0	0	0	.000	1	0	0	0	0
Totals	3.43	22-17	39 39	15	6/1	4	265.0	299	167	130	95	188	64	7	24	.277	16	20	0	5	29
Opponents	4.20	17-22	39 39	11	3/0	2	256.2	300	188	154	89	154	42	10	46	.290	12	20	1	9	48

PB - Team (2), Ochotnicki 2, Opp (2). Pickoffs - Team (1), Ochotnicki 1. SBA/ATT - Ochotnicki (26-34), Priest (12-14), Trautwein (11-14), Lindsey (3-6).

#GMG @MeanGreenSB ®® n

# **Conference USA Statistics**

Record: 8-4 Home: 4-2 Away: 4-2 C-USA: 8-4

Player	avg	gp-gs	ab	r	h	2b	3b	hr	rbi	tb	slg%	bb	hp	so (	gdp	ob%	sf	sh	sb-att	ро	а	е	fld%
21 MAKAWE, Rhylie	.345	12-12	29	5	10	1	0	0	5	11	.379	2	4	4	0	.457	0	2	0-0	70	6	1	.987
6 GREGORY, Lacy	.342	12-12	38	5	13	2	0	2	5	21	.553	1	1	5	1	.375	0	1	0-0	12	11	0	1.000
4 CLARK, Katie	.341	12-12	41	6	14	3	0	2	7	23	.561	3	0	3	0	.370	2	1	3-3	17	1	0	1.000
11 OCHOTNICKI, Nicole	.294	12-12	34	3	10	1	0	1	5	14	.412	2	0	5	1	.316	2	3	0-0	58	7	3	.956
14 GERECKE, Hannah	.294	10-7	17	2	5	2	0	0	0	7	.412	2	1	2	0	.400	0	0	0-0	16	1	1	.944
8 REBAR, Hanna	.290	12-12	31	5	9	1	0	1	3	13	.419	4	0	7	1	.371	0	1	0-0	20	0	1	.952
18 REA, Sam	.261	10-8	23	4	6	0	0	4	9	18	.783	2	0	6	0	.320	0	0	0-0	0	0	0	.000
2 GREGORY, Lindsay	.229	12-12	35	5	8	3	0	0	3	11	.314	6	1	4	0	.357	0	3	0-1	18	14	3	.914
3 PERELLA, Harley	.207	11-11	29	2	6	1	0	1	3	10	.345	1	1	4	0	.258	0	2	0-1	10	16	6	.813
0 GRAHMANN, Camille	.500	7-3	6	2	3	0	0	0	0	3	.500	1	0	2	0	.571	0	0	0-0	5	0	0	1.000
17 VALDEZ, Briana	.333	2-1	3	2	1	0	0	0	0	1	.333	0	1	0	0	.500	0	0	0-0	0	1	0	1.000
5 GASTELO, Sally	.125	6-2	8	0	1	0	0	0	0	1	.125	1	0	2	0	.222	0	0	0-0	7	0	0	1.000
9 HOLGUIN, Miranda	.000	10-3	6	1	0	0	0	0	0	0	.000	1	0	1	0	.143	0	0	0-0	12	5	0	1.000
15 WILLIAMS, Kourtney	.000	5-1	4	1	0	0	0	0	0	0	.000	0	1	0	0	.200	0	1	0-0	0	2	1	.667
16 BLAGG, Grace	.000	2-0	0	0	0	0	0	0	0	0	.000	1	0	0	0	1.000	0	0	0-0	0	0	0	.000
Totals	.283	12	304	43	86	14	0	11	40	133	.438	27	10	45	3	.357	4	14	3-5	245	77	16	.953
Opponents	.283	12	332	48	94	22	1	10	43	148	.446	35	5	48	0	.360	0	8	14-16	237	85	7	.979

LOB - Team (80), Opp (87). DPs turned - Team (3), Opp (4). CI - Team (0), Opp (1). IBB - Team (0), Opp (1).

## (C-USA games only Sorted by Earned run avg)

Player	era	w-l	app gs	сg	sho	sv	ip	h	r	er	bb	so	2b	3b	hr	b/avg	wp	hp	bk s	sfa	<u>sha</u>
7 TRAUTWEIN, Hope	1.50	6-1	11 8	5	2/0	1	46.2	42	15	10	20	35	10	0	2	.240	2	3	0	0	5
20 PRIEST, Maria	5.66	2-3	7 4	0	0/0	0	29.2	41	27	24	10	10	8	1	7	.318	0	1	0	0	3
12 LINDSEY, Ally	8.40	0-0	4 0	0	0/0	0	5.0	11	6	6	5	3	4	0	1	.407	1	1	0	0	0
8 REBAR, Hanna	0.00	0-0	1 0	0	0/0	0	0.1	0	0	0	0	0	0	0	0	.000	0	0	0	0	0
Totals	3.43	8-4	12 12	5	2/0	1	81.2	94	48	40	35	48	22	1	10	.283	3	5	0	0	8
Opponents	3.54	4-8	12 12	5	1/0	o	79.0	86	43	40	27	45	14	0	11	.283	1	10	0	4	14

PB - Team (0), Opp (1). SBA/ATT - Ochotnicki (14-16), Priest (7-8), Trautwein (6-7), Lindsey (1-1).

## **2018 CONFERENCE USA STANDINGS**

		C-USA	Games			Overa	11			
<u>West</u>	$\underline{\mathbf{W}}$	<u>L</u>	<u>T</u>	<u>PCT</u>	$\underline{\mathbf{W}}$	<u>L</u>	<u>T</u>	<u>PCT</u>	<u>L10</u>	<u>ST</u>
Louisiana Tech	10	5	0	.667	24	17	0	.585	8-2	W8
North Texas	8	4	0	.667	22	17	0	.564	8-2	W4
UAB	7	4	1	.625	15	26	1	.369	4-6	L2
UTSA	5	7	0	.417	16	19	0	.457	3-7	L1
Southern Miss	5	10	0	.333	16	29	0	.356	2-8	W1
UTEP	4	11	0	.267	14	26	0	.350	3-7	L1
<u>East</u>										
FAU	9	6	0	.600	22	21	0	.512	5-5	L1
WKU	7	5	0	.583	24	15	0	.615	6-4	L1
Marshall	8	6	1	.567	19	21	1	.476	5-5	W1
Middle Tennessee	6	6	0	.500	27	15	0	.643	5-5	W2
FIU	6	6	0	.500	22	22	0	.500	6-4	L1
Charlotte	5	10	0	.333	13	26	0	.333	3-7	W2

#### **Team Leaders**

# 

RBI......30, Lacy Gregory Triples.....2, Lindsay Gregory/Lacy Gregory/Camille Grahmann 

Fielding ...... 1.000, Maria Priest

## **Conference Leaders**

Hits ...... 59, Jackie Shoff (FIU)/Destini England (UAB) Triples......4, Natalie Erwin (UAB) Walks......34, Jordan Thomas (WKU) ERA .......0.00, Sarah Pinkston (Middle Tennessee) IP......151.1, Haley Wiseman (Charlotte) K......206, Shannon Saile (FIU) Saves ......3, Julia Wright (UTEP)/Shelby Nunn (WKU) 

#GMG @MeanGreenSB

# **GAME SUMMARY**

Date	Opponent	ab	r	h r	bi	2b 3b	hr	tb	bb ib	b s	sb d	28	hbp s	ac	sf g	dp	k	po	a	e	lob	avg,
Mar 03	NICHOLLS	24	1	4	1	1	0 1	8	0	0	0	0	1	1	0	0	4	21	11	0	4	.260
Mar 04	NICHOLLS	31	7	9	6	2	0 2	17	5	0	2	0	0	0	0	0	6	21	8	0	8	.262
Mar 04	UTARLINGTON	32	9	14	9	2	0 3	3 25	2	0	0	0	2	3	0	0	2	24	11	4	9	.276
*Mar 10	CHARLOTTE	21	1	4	1	0	0 0	) 4	6	0	0	0	0	1	1	0	8	21	6	1	10	.271
*Mar 10	CHARLOTTE	30	4	9	4	2	0 0	11	0	0	1	0	0	0	0	1	3	21	8	2	5	.273
*Mar 11	CHARLOTTE	25	0	5	0	2	0 0	7	2	0	0	0	0	1	0	0	4	21	8	0	7	.270
Mar 13	PACIFIC	30	4	13	4	0	0 0	13	4	0	4	1	0	1	1	0	6	21	13	1	11	.279
Mar 13	UCONN	23	1	3	1	0	0 1	6	1	0	0	0	0	1	0	0	5	21	6	1	3	.273
Mar 14	IOWA STATE	25	3	6	3	1	0 1	1 10	1	0	0	0	0	3	0	0	7	21	5	0	5	.271
Mar 14	IOWA STATE	28	9	12	9	1	0 3	3 22	2	0	2	0	0	3	0	0	3	21	14	5	6	.279
*Mar 17	at UTSA	30	4	8	4	3	0 2	17	2	0	0	0	0	0	0	0	5	21	3	0	7	.278
*Mar 17	at UTSA	27	6	8	5	0	0 2	14	1	0	0	0	0	1	1	0	3	18	5	1	3	.279
*Mar 18	at UTSA	25	2	5	2	0	0 1	8	4	0	1	0	0	1	0	0	4	21	4	2	7	.276
Mar 20	at Baylor	23	0	2	0	0	0 0	2	0	0	0	1	1	0	0	0	10	18	5	1	3	.270
*Mar 24	LATECH	24	6	11	5	2	0 2	19	1	0	0	1	- 1	3	0	0	5	21	4	3	5	.276
*Mar 24	LATECH	22	4	6	4	1	0 1	1 10	3	0	0	0	3	1	1	1	4	21	13	1	8	.276
*Mar 25	LATECH	30	9	13	9	4	0 2	2 23	1	0	0	0	2	1	0	0	3	21	9	3	7	.282
Mar 28	TEXASSOUTHERN	29	7	7	5	1	0 1	11	2	0	3	0	1	0	0	0	4	21	10	1	7	.280
*Mar 30	at Florida Atlantic	25	1	5	1	0	0 0	) 5	2	0	0	1	0	3	1	0	3	24	6	1	6	.278
*Mar 30	at Florida Atlantic	20	4	6	3	0	0 0	) 6	3	0	0	0	2	0	0	0	2	14	4	1	7	.279
*Mar 31	at Florida Atlantic	25	2	6	2	0	0 1	9	2	0	1	0	2	2	0	1	1	21	7	1	8	.277
Apr 04	SAMHOUSTONSTATE	28	3	7	3	0	0 1	10	2	0	1	0	0	1	0	0	2	21	13	3	7	.277
Apr 07	at Mississippi Valley	29	11	12	7	2	1 (	16	5	0	7	0	0	2	0	0	1	15	4	1	10	.281
Apr 08	at Mississippi Valley	31	9	12	8	2	2 1	21	1	0	8	0	0	1	0	0	6	18	6	1	6	.284
Apr 08	at Mississippi Valley	32	7	11	7	2	1 1	18	3	0	4	0	0	1	1	0	3	21	6	3	9	.286
Apr 11	HOUSTONBAPTIST	30	9	13	9	1000000	2 3		1	0	1	1	1	0	0	0	1	21	11	2	5	.290
Totals	or some the control of the control o	1033	188	300	173	42 1	0 46	500	89	0	55	9	20	48	9	3	154	795	293	55	246	.290
Date	Opponent	ip	h	г	er	bb	90	2b	3b	hr	W	n	bk	hhn	dp	ibl	h s	core	W-	1	sv	era
Mar 03	NICHOLLS	7.0	10	6	6		2		0	1		0	0	0	0			1-6	7-7		1	3.30
Mar 04	NICHOLLS	7.0	12	10	10		6		0	2		1	0	1	0			7-10	7-8		1	3.76
Mar 04	UTARLINGTON	8.0	10	8	4		2		0	1		0	0	1	1			9-8	8-8		1	3.74
*Mar 10	CHARLOTTE	7.0	6	0	0		5		0	0		0	0	0	0			1-0	9-8		1	3.52
*Mar 10	CHARLOTTE	7.0	10	7	6		3		0	2		1	0	1	0			4-7	9.9		1	3.66
*Mar 11	CHARLOTTE	7.0	11	4	4		2		0	0		0	0	0	0			0-4	9-1		1	3.68
Mar 13	PACIFIC	7.0	14	10	10	5.	4		0	2		0	0	0	0			1-10	9-1		1	4.00
Mar 13	UCONN	7.0	7	2	2		-		0	0		0	0	0	0			1-2	9-1		1	3.90
Mar 14	IOWA STATE	7.0		7	6	-	3		1	1		1	0	1	0		72	3-7	9-1		1	4.00
Mar 14	IOWA STATE	7.0		6	4		1		0	0		1	0	1	0			9-6	10-1		1	4.00
*Mar 17	at UTSA	7.0	7	2	11/2		5		0	0		1	0	1	0			4-2	11-1		1	3.91
*Mar 17	at UTSA	6.0	11	9			2		0	3		0	0		0			4-2 6-9	11-1		1	4.10
*Mar 18	at UTSA	7.0	3	1	0	G - 5	5		0	0		0	0	0	0			2-1	12-1		1	3.94
Mar 20		6.0		2	- 0.7		2		0	0		0	0	0	0			0-2	12-1		1	3.81
	at Baylor	7.0	7				3					1	700	1	1/2			6-2	13-1		4	3.68
*Mar 24	LATECH	7.0		2			1		0	0		0	0	0	0			0-2 4-3	14-1		2	3.62
*Mar 24	LATECH		8	3			-	-	0				0	0	-						2	
*Mar 25	LATECH	7.0	9	7	6		3		0	3		0	0					9-7	15-1		2	3.70
Mar 28	TEXASSOUTHERN	7.0		0	0		9		0	0		0	0	0	0			7-0	16-1		3	3.58
*Mar 30	at Florida Atlantic	8.0		0	0		9		0	0		0	0	0	0			1-0	17-1		3	3.45
*Mar 30	at Florida Atlantic	4.2		12	12		3		0	2		0	0	0	0			1-12	17-1		3	3.75
*Mar 31	at Florida Atlantic	7.0	4	1	0		7		0	0		0	0	0	1			2-1	18-1		3	3.64
Apr 04	SAMHOUSTONSTATE	7.0		4	2		2		0	0		1	0	0	0			3-4	18-1		3	3.59
Apr 07	at Mississippi Valley	5.0		0	0		10		0	0		0	0	0	0			11-0	19-1		3	3.51
Apr 08	at Mississippi Valley	6.0	2	0	0	G	4		0	0		0	0	0	0			9-0	20-1		3	3.43
Apr 08	at Mississippi Valley	7.0	7	4	2		9		1	0		1	0	0	0			7-4	21-1		3	3.39
Apr 11 Totals	HOUSTONBAPTIST	7.0 265.0	299	167	130		100		0	24	_	0	0	0	0			9-5	22-1		4	3.43
		/h^ ()	144	lb/	1 (1)	95	188	64	7	24		6	0	20	8	0.	2 18	8-167	22-1	1	4	3.43

## **BROADCAST BIOS**



**CAMILLE GRAHMANN** CAREER GAME HIGHS

GRAH-MIN
SO • Outfield • 5-2
Hallettsville, Texas
Hallettsville HS

CAREER GAME HIGHS Runs, 3, at Texas Tech (3/5/17) Hits: 3, at Texas Tech (3/5/17) HR: 0

RBI: 2 at LA Tech (4/30/17) TB: 4, last at MVSU (4/8/18) 2018 SEASON GAME HIGHS Runs: 2, at MVSU (4/8/18) Hits: 2, vs. Houston Baptist (4/11/18)

HR: 0 RBI: 0

TB: 4, at MVSU (4/8/18)



7

**LINDSAY GREGORY** 

SO • Infield • 5-5 Kingwood, Texas Kingwood HS **CAREER GAME HIGHS** 

Runs: 2, last vs. Iowa State (3/14/18) Hits: 4, vs. Southern Miss (4/9/17) HR: 2, at Texas Tech (3/4/17) RBI: 3, last at MVSU (4/8/18) TB: 9, at Texas Tech (3/4/17) 2018 SEASON GAME HIGHS

Runs: 2, last vs. Iowa State (3/14/18) Hits: 2, last at MVSU (4/8/18)

HR: 0

RBI: 3, last at MVSU (4/8/18) TB: 4, last at MVSU (4/8/18)



3

**HARLEY PERELLA** 

PUH-REL-LA JR • Infield • 5-5 Frisco, Texas Heritage HS **CAREER GAME HIGHS** 

Runs: 3, last vs. Wichita State (3/4/17) Hits: 4 vs. Georgia Tech (4/10/16) HR: 1, last vs. LA Tech (3/24/18) RBI: 4, last vs. UTEP (3/11/17) TB: 6, last vs. UMBC (2/25/17) 2018 SEASON GAME HIGHS

Runs: 2, last vs. Grambling (2/25/18) Hits: 2, last vs. Nicholls (3/4/18) HR: 1, last vs. LA Tech (3/24/18) RBI: 2, vs. Mount St. Mary's (2/17/18) TB: 5, vs. Nicholls (3/4/18)



4

KATIE CLARK
SO • Outfield • 5-3

Katy, Texas Stephen F. Austin **CAREER GAME HIGHS** 

Runs: 2, last vs. Houston Baptist (4/11/18) Hits: 4, vs. LA Tech (3/24/18) HR: 2, at UTSA (3/17/18) RBI: 2, last vs. Houston Baptist (4/11/18) TB: 8, at UTSA (3/17/18) 2018 SEASON GAME HIGHS

Runs: 2, last vs. Houston Baptist (4/11/18) Hits: 4, vs. LA Tech (3/24/18) HR: 2, at UTSA (3/17/18) RBI: 2, last vs. Houston Baptist (4/11/18) TB: 8, at UTSA (3/17/18)



5

SALLY GASTELO

JR • Outfield • 5-5 Yuma, Ariz. Arizona Western **CAREER GAME HIGHS\*** 

Runs: 4, at Eastern Arizona (4/29/17) Hits: 4, last at Eastern Arizona (4/29/17) HR: 2, vs. UT Arlington (3/4/18) RBI: 7, at Chandler-Gilbert (3/21/17) TB: 8, vs. UT Arlington (3/4/18)

\* - some statistics from junior college

2018 SEASON GAME HIGHS

Runs: 2, vs. UT Arlington (3/4/18) Hits: 2, last vs. Houston Baptist (4/11/18) HR: 2, vs. UT Arlington (3/4/18) RBI: 4, vs. UT Arlington (3/4/18) TB: 8, vs. UT Arlington (3/4/18)



6

**LACY GREGORY** 

SO • Infield • 5-5 Kingwood, Texas Kingwood HS CAREER GAME HIGHS

Runs: 3, last vs. LA Tech (3/25/18) Hits: 4, at ULM (2/8/18) HR: 2, at ULM (2/8/18) RBI: 8, at ULM (2/8/18) TB: 11, at ULM (2/8/18) 2018 SEASON GAME HIGHS

Runs: 3, last vs. LA Tech (3/25/18) Hits: 4, at ULM (2/8/18) HR: 2, at ULM (2/8/18) RBI: 8, at ULM (2/8/18) TB: 11, at ULM (2/8/18)



7

**HOPE TRAUTWEIN** 

TROUT-WINE
FR • Pitcher • 5-11
Pflugerville, Texas
Hendrickson HS

CAREER GAME HIGHS IP: 8.0, last at FAU (3/30/18) K: 13, vs. Grambling (2/24/18) 2018 SEASON GAME HIGHS IP: 8.0, last at FAU (3/30/18) K: 13, vs. Grambling (2/24/18)

# **BROADCAST BIOS**



8

HANNA REBAR
SO • Outfield • 5-8
San Antonio, Texas
Stephen F. Austin

CAREER GAME HIGHS
Runs: 2, vs. Houston Baptist (4/11/18)
Hits: 3, last vs. Iowa State (3/14/18)
HR: 1, last vs. LA Tech (3/24/18)
RBI: 4, vs. Nicholls (3/4/18)
TB: 6, vs. Iowa State (3/14/18)

IP: 0.1, last vs. Iowa State (3/14/18)

2018 SEASON GAME HIGHS Runs: 2, vs. Houston Baptist (4/11/18) Hits: 3, last vs. Iowa State (3/14/18) HR: 1, last vs. LA Tech (3/24/18) RBI: 4, vs. Nicholls (3/4/18) TB: 6, vs. Iowa State (3/14/18)

IP: 0.1, last vs. Iowa State (3/14/18)



9

**MIRANDA HOLGUIN** 

OL-GEEN
FR • Utility • 5-0
Cibolo, Texas
Steele HS

CAREER GAME HIGHS Runs: 2, at MVSU (4/7/18) Hits: 1, last at MVSU (4/8/18) HR: N/A

RBI: 1, last at MVSU (4/8/18) TB: 1, last at MVSU (4/8/18) 2018 SEASON GAME HIGHS Runs: 2, at MVSU (4/7/18) Hits: 1, last at MVSU (4/8/18) HR: N/A

RBI: 1, last at MVSU (4/8/18) TB: 1, last at MVSU (4/8/18)



10

**LAUREN CRAINE** 

JR • Pitcher • 5-7 Aledo, Texas Aledo HS CAREER GAME HIGHS
IP: 7, last vs. UTSA (3/25/17)
K: 6, vs. Appalachian State (2/25/17)

2017 SEASON GAME HIGHS
IP: 7, last vs. UTSA (3/25/17)
K: 6, vs. Appalachian State (2/25/17)



11

**NICOLE OCHOTNICKI** 

OHCH-OTT-NICKI SO • Catcher • 5-8 Cedar Park, Texas Vista Ridge HS **CAREER GAME HIGHS** 

Runs: 2, vs. Iowa State (3/14/18) Hits: 3, last vs. Iowa State (3/14/18) HR: 1, last at FAU (3/31/18) RBI: 2, last at MVSU (4/7/18) TB: 5, vs. Rhode Island (2/16/18) 2018 SEASON GAME HIGHS Runs: 2, vs. lowa State (3/14/18) Hits: 3, last vs. lowa State (3/14/18)

HR: 1, last at FAU (3/31/18) RBI: 2, last at MVSU (4/7/18) TB: 5, vs. Rhode Island (2/16/18)



12

ALLY LINDSEY
FR • Pitcher • 5-9
Flower Mound, Texas
Marcus HS

CAREER GAME HIGHS IP: 4.0, last at MVSU (4/8/18) K: 3, last at MVSU (4/8/18) 2018 SEASON GAME HIGHS IP: 4.0, last at MVSU (4/8/18) K: 3, last at MVSU (4/8/18)



14

HANNAH GERECKE

GER-KEY
JR • Outfield • 5-7
La Grange, Texas
La Grange HS

CAREER GAME HIGHS

Runs: 2, vs. Wichita State (3/4/17) Hits: 3 vs. FIU (4/3/16) HR: 1, last vs. Prairie View (2/25/18) RBI: 2, vs. Southern Miss (4/9/17) TB: 6, at Texas Tech (3/5/17) 2018 SEASON GAME HIGHS Runs: 1, last vs. Tulsa (3/2/18) Hits: 2, last vs. LA Tech (3/24/18) HR: 1, vs. Prairie View (2/25/18)

RBI: 1, last at MVSU (4/8/18) TB: 5, vs. Prairie View (2/25/18)



15

**KOURTNEY WILLIAMS** 

FR • Utility • 5-2 Keller, Texas Keller HS CAREER GAME HIGHS Runs: 2, last at MVSU (4/8/18)

Hits: 2, last at MVSU (4/8/18) HR: 1, vs. Prairie View (2/24/18) RBI: 1, last at MVSU (4/8/18) TB: 5, vs. Prairie View (2/24/18) 2018 SEASON GAME HIGHS Runs: 2, last at MVSU (4/8/18) Hits: 2, last at MVSU (4/8/18) HR: 1, vs. Prairie View (2/24/18)

RBI: 1, last at MVSU (4/8/18) TB: 5, vs. Prairie View (2/24/18)

# **BROADCAST BIOS**



**GRACE BLAGG** SR • Outfield • 5-3 Denton, Texas **NCTC** 

**CAREER GAME HIGHS** Runs: 1, last at MVSU (4/8/18) Hits: 2, at MVSU (4/7/18) HR: 0

RBI: 2, at MVSU (4/7/18) TB: 2, at MVSU (4/7/18)

2018 SEASON GAME HIGHS Runs: 1, at MVSU (4/8/18) Hits: 2, at MVSU (4/7/18) HR: 0 RBI: 2, at MVSU (4/7/18)

TB: 2, at MVSU (4/7/18)



**BRIANA VALDEZ** FR • Infield • 5-4 El Paso, Texas **Eastlake HS** 

CAREER GAME HIGHS Runs: 2, vs. Rhode Island (2/16/18) Hits: 1, last at UTSA (3/17/18) HR: N/A RBI: N/A TB: 1, last at UTSA (3/17/18)

Hits: 1, last at UTSA (3/17/18) HR: N/A RBI: N/A

Runs: 2, vs. Rhode Island (2/16/18)

2018 SEASON GAME HIGHS

TB: 1, last at UTSA (3/17/18)



SAM REA **RAY** JR • First Base • 5-6 Scottsdale, Ariz. **Phoenix College** 

**CAREER GAME HIGHS\*** Runs: 4, vs. Central Arizona (2/23/16) Hits: 3, last vs. Chandler-Gilbert (4/23/17)

HR: 2, at UTSA (3/17/18) RBI: 5, last vs. LA Tech (3/25/18) TB: 8, last at UTSA (3/17/18)

\* - some statistics from junior college

2018 SEASON GAME HIGHS Runs: 2, at UTSA (3/17/18) Hits: 2, last vs. LA Tech (3/25/18) HR: 2, at UTSA (3/17/18) RBI: 5, vs. LA Tech (3/25/18) TB: 8, at UTSA (3/17/18)



**MARIA PRIEST** FR • Infield/Pitcher • 5-9 Stonewall, Okla. Latta HS

**CAREER GAME HIGHS** IP: 8.0, vs. UT Arlington (3/4/18) K: 6, vs. Prairie View (2/24/18)

2018 SEASON GAME HIGHS IP: 8.0, vs. UT Arlington (3/4/18) K: 6, vs. Prairie View (2/24/18)



RHYLIE MAKAWE **MA-KA-WEE** JR • Infield • 5-5.5 Aledo, Texas Aledo HS

**CAREER GAME HIGHS** Runs: 2, last at MVSU (4/8/18) Hits: 3, at Texas Tech (3/5/17) HR: 1, last at MVSU (4/8/18) RBI: 3, vs. Houston Baptist (3/6/16) TB: 6, (two times)

2018 SEASON GAME HIGHS Runs: 2, last at MVSU (4/8/18) Hits: 2, last at MVSU (4/8/18) HR: 1, last at MVSU (4/8/18) RBI: 2, last at MVSU (4/8/18) TB: 4, last at MVSU (4/8/18)

#GMG 12 @MeanGreenSB



Grace Blagg

Outfield


Sr. → 5-3 → L/R Denton, TX → (NCTC)

- Collected her first hits & RBI in a UNT uniform in the series opener at MVSU
- Made her third career start and first of the season in RF against MVSU
- Appeared in 18 games this season as a pinch runner or pinch hitter

Date	Opponent	Pos	AB	R	Н	RBI	2B	3B	HR	BB	SB	CS	HBP 9	SAC	SF	GDP	K	PO	A	E	Avg
Feb 08	at UL Monroe	pr	0	0	0	0	0	0	0	0	0	0	0	0	0	0	0	0	0	0	.000
Feb 09	vs UT Martin	pr	0	0	0	0	0	0	0	0	0	0	0	0	0	0	0	0	0	0	.000
Feb 16	vs Bowling Green	pr	0	0	0	0	0	0	0	0	0	0	0	0	0	0	0	0	0	0	.000
Feb 16	vs Rhode Island	pr	0	0	0	0	0	0	0	0	0	0	0	0	0	0	0	0	0	0	.000
Feb 17	vs Mount St. Mary's	ph/of	0	0	0	0	0	0	0	1	0	0	0	0	0	0	0	1	0	0	.000
Feb 18	at Elon	ph	1	0	0	0	0	0	0	0	0	0	0	0	0	0	0	0	0	0	.000
Feb 24	PRAIRIE VIEW A&M	of	1	0	0	0	0	0	0	0	0	0	0	0	0	0	0	0	0	0	.000
Feb 25	GRAMBLING	ph	1	0	0	0	0	0	0	0	0	0	0	0	0	0	0	0	0	0	.000
Feb 25	PRAIRIE VIEW A&M	Ċ	0	0	0	0	0	0	0	0	0	0	0	0	0	0	0	0	0	0	.000
Mar 03	UT ARLINGTON	ph	1	0	0	0	0	0	0	0	0	0	0	0	0	0	0	0	0	0	.000
Mar 04	NICHOLLS	pr	0	0	0	0	0	0	0	0	0	0	0	0	0	0	0	0	0	0	.000
Mar 10	CHARLOTTE-2	of	0	0	0	0	0	0	0	0	0	0	0	0	0	0	0	0	0	0	.000
Mar 13	PACIFIC	pr	0	0	0	0	0	0	0	0	0	0	0	0	0	0	0	0	0	0	.000
Mar 14	IOWA STATE-1	of	0	0	0	0	0	0	0	0	0	0	0	0	0	0	0	0	0	0	.000
Mar 28	TEXAS SOUTHERN-1	of	1	0	0	0	0	0	0	0	0	0	0	0	0	0	1	0	0	0	.000
Mar 30	at Florida Atlantic-2	ph	0	0	0	0	0	0	0	1	0	0	0	0	0	0	0	0	0	0	.000
Apr 07	at Mississippi Valley	of	3	0	2	2	0	0	0	0	0	0	0	0	0	0	0	0	0	0	.250
Apr 08	at Mississippi Valley-2	*of	1	1	0	0	0	0	0	2	0	0	0	1	0	0	0	0	0	0	.222
Totals		1gs	9	1	2	2	0	0	0	4	0	0	0	1	0	0	1	1	0	0	.222

On base pct. .462 • Slugging pct. .222

Year	avg	gp-gs	ab	T/S	h	2b	3b	hr	rbi	tb	alg%	bb	hbp	80	gdp	ob%	af	ah	ab-att	po	3	9	fid%
2017	.000	24-2	12	5	0	0	0	0	0	0	.000	0	0	7	0	.000	0	0	1-3	3	0	0	1.000
2018	.222	18-1	9	1	2	0	0	0	2	2	.222	4	0	1	0	.462	0	1	0-0	1	0	0	1.000
TOTAL	.095	42-3	21	6	2	0	0	0	2	2	.095	4	0	8	0	.240	0	1	1-3	4	0	0	1.000



# Katie Clark

## Outfield

So. ► 5-3 ► L/L Katy, TX ► (Stephen F. Austin)


- Leads the team in BA (.385), runs (27), hits (45), total bases (68) sac flies (3) and stolen bases (15)
- Reached base safely in 11 straight games; .450 OBP in that span

Date	Opponent	Pos	AB	R	н	RBI	2B	3B	HR	ВВ	SB	cs	нвр	242	CE	GDP	K	РО	A	Е	Avg
Feb 16	vs Bowling Green	ph	1	Ô	- 1	0	0	0	0	0	0	0	0	0	0	0	ô	0	ô	ō	1.000
Feb 16	vs Rhode Island	*of	3	1	1	ŏ	ŏ	ŏ	Ö	Ö	1	ŏ	ŏ	1	ŏ	ŏ	ŏ	1	Ö	ŏ	.500
Feb 17	vs Mount St. Mary's	*of	1	- 1	- 1	1	ŏ	ŏ	0	ŏ	2	ŏ	ŏ	ó	ŏ	ŏ	2	ó	ŏ	ő	.375
Feb 18	at Elon	*of	3	- 1	- 1	1	ŏ	ő	1	Ö	ō	ŏ	ő	Ö	ŏ	ŏ	1	ő	Ö	ő	364
Feb 24	PRAIRIE VIEW A&M	*of	Ĭ.	- 1	3	ó	ŏ	ő	ó	ŏ	2	ň	ő	ŏ	0	ŏ	ó	1	ŏ	ő	.467
Feb 24	GRAMBLING	*of	3	'n	ő	ň	ŏ	ő	0	Ö	ō	0	Ő	Ö	Õ	Ö	ŏ	1	Ö	Õ	389
Feb 25	GRAMBLING	*of	3	2	3	2	ŏ	ň	ő	ő	1	ő	ő	ő	1	ő	ő	ó	ŏ	0	.476
Feb 25	PRAIRIE VIEW A&M	*of	4	1	2	6	ŏ	1	0	0	Ó	ŏ	0	0	0	ő	ő	0	0	0	480
Mar 02	UNIVERSITY OF TULS	*of	7	- 1	2	1	ő	6	1	0	ŏ	0	ŏ	0	0	0	0	2	0	0	.483
Mar 03	UT ARLINGTON	*of	3	0	1	Ó	ŏ	ő	0	0	ő	Ö	0	0	0	0	1	0	0	Õ	469
Mar 03	NICHOLLS	*of	3	0	- 4	0	0	0	0	0	Ö	0	0	0	0	0	ó	4	0	0	.457
Mar 04	NICHOLLS	*of	0		- 1	0	ő	0	0	0	1	0	0	0	0	0	ŏ	4	Ö	0	.462
Mar 04		*of	4	2	2	4	0	U	0	0	0	0	0	1	0	0	0	2	0	0	
	UT ARLINGTON	*of	4	- 0	0	4	-	U	_	0	0	_	~	10.0	4	~	0	3	0	0	.465
Mar 10	CHARLOTTE-1		3	0	4	,	0	0	0	10/7	4	0	0	0	,	0	4	3		0	.435
Mar 10	CHARLOTTE-2	*of	4	0	- 1	0	0	0	0	0	1	0	0	0	0	~	1	1	0	_	.420
Mar 11	CHARLOTTE	*of	4	0	1	0	1	0	0	0	0	0	0	0	0	0	0	U	0	0	.407
Mar 13	PACIFIC	*of	4	2	3	0	0	0	0	0	0	1	0	0	0	0	U	1	0	0	.431
Mar 13	UCONN	*of	3	0	0	0	0	0	0	0	0	Ü	0	0	0	0	1	0	0	0	.410
Mar 14	IOWA STATE-1	*of	4	0	1	0	0	0	0	0	0	0	0	0	0	0	1	4	0	0	.400
Mar 14	IOWA STATE-2	*of	4	2	1	0	0	0	0	0	0	0	0	0	0	0	0	1	0	0	.391
Mar 17	at UTSA-1	*of	4	2	2	2	0	0	2	0	0	0	0	0	0	0	0	2	0	0	.397
Mar 17	at UTSA-2	*of	4	0	0	0	0	0	0	0	0	0	0	0	0	0	0	2	0	0	.377
Mar 18	at UTSA	*of	2	0	1	1	0	0	0	2	1	0	0	0	0	0	0	1	0	0	.380
Mar 20	at Baylor	*of	3	0	0	0	0	0	0	0	0	0	0	0	0	0	0	1	0	0	.366
Mar 24	LA TÉCH-1	*of	4	1	4	1	1	0	0	0	0	0	0	0	0	0	0	2	0	0	.395
Mar 24	LA TECH-2	*of	2	1	0	1	0	0	0	1	0	0	0	0	1	0	1	3	1	0	.386
Mar 25	LA TECH	*of	4	1	2	1	1	0	0	0	0	0	0	0	0	0	1	2	0	0	.391
Mar 28	TEXAS SOUTHERN-1	*of	4	2	2	1	0	0	1	0	1	0	0	0	0	0	0	0	0	0	.396
Mar 30	at Florida Atlantic-1	*of	4	0	1	0	0	0	0	0	0	0	0	0	0	0	0	1	0	0	.390
Mar 30	at Florida Atlantic-2	*of	3	1	1	0	0	0	0	0	0	0	0	0	0	0	0	0	0	0	.388
Mar 31	at Florida Atlantic	*of	3	0	1	0	0	0	0	0	1	0	0	1	0	0	0	0	0	0	.387
Apr 04	SAM HOUSTON STAT	*of	3	1	1	0	0	0	0	1	1	0	0	0	0	0	0	0	0	0	.385
Apr 07	at Mississippi Valley	*of	0	1	0	0	0	0	0	1	1	0	0	0	0	0	0	0	0	0	.385
Apr 08	at Mississippi Valley-2	*of	4	0	1	0	0	0	0	0	1	0	0	0	0	0	0	2	0	0	.381
Apr 11	HOUSTON BAPTIST	*of	4	2	2	2	0	0	1	0	1	0	0	0	0	0	0	1	0	0	.385
Totals		34gs	117	27	45	16	3	1	6	5	15	1	0	3	3	0	9	36	1	0	.385

On base pct. .400 . Slugging pct. .581

Year	avg	gp-ga	ab	г	h	2b	3b	hr	rbi	tb	alg%	bb	hbp	80	gdp	ob%	af	ah	ab-aff	po	а	8	fid%
2018	.385	35-34	117	27	45	3	1	6	16	68	.581	5	0	9	0	.400	3	3	15-16	36	1	0	1.000
TOTAL	.385	35-34	117	27	45	3	1	6	16	68	.581	5	0	9	0	.400	3	3	15-16	36	1	0	1.000

#GMG @MeanGreenSB @ w 1



# Lauren Craine

## Pitcher

Jr. ▶ 5-7 ▶ R/R Aledo, TX ▶ (Aledo HS)

- Redshirting in 2018 due to injury
- Team's only returning pitcher
- Career highs in wins (5), IP (81.2) and K (34) in 2017

								CRA	INE,	Lau	ren													
Year	avg	gp-ga	ab	r	h	2b	3b	hr	rbi	tb	alg%	bb	hbp	80	gdp	ob%	af	ah	ab-att		ро	а	0	fid%
2016	.000	0-0	0	0	0	0	0	0	0	0	.000	0	0	0	0	.000	0	0	0-0		0	14	0	1.000
2017	.000	0-0	0	0	0	0	0	0	0	0	.000	0	0	0	0	.000	0	0	0-0		3	4	0	1.000
TOTAL	.000	0-0	0	0	0	0	0	0	0	0	.000	0	0	0	0	.000	0	0	0-0		3	18	0	1.000
Year	era	W-I	арр	ga	cg	aho	8V	ip	h		r er	bb	80	2b	3b	hr	9	bf	bavg	wp	hbp	bk	af	a sha
2016	6.54	1-6	28	5	0	0/0	1	63.1	99	5	46	16	16	18	2	14	3(	08	.349	2	3	1	1	2 3
2017	8.16	5-6	27	12	3	2/0	0	81.2	108	80	0 74	36	34	25	2	16	39	98	.314	3	8	0	-	2 8
TOTAL	7.45	6-12	55	17	3	2/0	1	145.0	207	13	1 120	52	50	43	4	30	70	06	.330	5	11	1	4	4 11



# Sally Gastelo

## Outfield

Jr. → 5-5 → R/R Yuma, AZ → (Arizona Western)

- Recorded back-to-back multi-hit games for the first time in a Mean Green uniform in the last two games (4-7, 2 R, RBI, HR)
- Started in 16 of 39 games for the Mean Green this season

Date	Opponent	Dee	AB	R	н	RBI	2B	3B	HR	ВВ	SB	CS	HBP S	240	CE	GDP	V	РО		Е	Aug
Date Feb 08	Opponent at UL Monroe	Pos pr/of	AD 1	1	1	1	1	0	0	0	0	0	0	0	0	0	0	1	Α 0	5	1.000
Feb 08	vs Central Arkansas	*of	4	1	1	0	1	0	0	0	0	Õ	0	0	0	Õ	Õ	1	0	0	.400
Feb 09	vs UT Martin	*of	3	1	1	Õ	Ó	0	0	ŏ	Õ	Õ	0	Õ	Õ	Õ	Õ	0	Õ	1	.375
Feb 16	vs Bowling Green	*of	4	0	1	1	Õ	0	0	0	0	Õ	o o	Õ	0	ő	1	0	0	0	.333
Feb 16	vs Rhode Island	*dh	4	1	1	2	Õ	0	1	Õ	Õ	Õ	0	0	Õ	Õ	0	0	0	Õ	.312
Feb 17	vs Mount St. Mary's	*dh	2	1	0	1	Õ	0	0	0	Ő.	Õ	1	0	0	ŏ	Õ	0	0	0	.278
Feb 18	at Elon	ph	1	0	Õ	Ó	Õ	Õ	Õ	Õ	Õ	Õ	Ó	Õ	Õ	Õ	Õ	Õ	Õ	Õ	.263
Feb 24	PRAIRIE VIEW A&M	*of/dh	3	1	1	1	1	0	0	0	0	0	0	0	0	Ö.	0	0	0	0	.273
Feb 25	GRAMBLING	*of	3	1	1	0	0	0	0	0	2	0	0	0	0	0	1	0	0	0	.280
Feb 25	PRAIRIE VIEW A&M	ph	- 1	0	0	0	0	0	0	0	0	0	0	0	0	0	0	0	0	0	.269
Mar 02	UNIVERSITY OF TULS	*dh	2	0	Õ	Õ	Õ	0	0	Õ	Õ	Õ	Õ	0	Õ	Õ	2	0	0	Õ	.250
Mar 03	NICHOLLS	*dh	3	0	0	0	0	0	0	0	0	0	0	0	0	0	1	0	0	0	.226
Mar 04	NICHOLLS	ph	1	0	0	0	0	0	0	0	0	0	0	0	0	0	0	0	0	0	.219
Mar 04	UT ARLINGTON	*dh	3	2	2	4	0	0	2	0	0	0	0	1	0	0	0	0	0	0	.257
Mar 10	CHARLOTTE-1	ph/of	1	0	0	0	0	0	0	0	0	0	0	0	0	0	0	2	0	0	.250
Mar 10	CHARLOTTE-2	*of	2	0	0	0	0	0	0	0	0	0	0	0	0	0	1	0	0	0	.237
Mar 11	CHARLOTTE	ph	1	0	1	0	0	0	0	0	0	0	0	0	0	0	0	0	0	0	.256
Mar 13	PACIFIC	ph/of	2	0	0	0	0	0	0	0	0	0	0	0	0	0	1	0	0	0	.244
Mar 13	UCONN	*of	3	0	0	0	0	0	0	0	0	0	0	0	0	0	0	1	0	1	.227
Mar 14	IOWA STATE-1	ph	1	0	0	0	0	0	0	0	0	0	0	0	0	0	1	0	0	0	.222
Mar 17	at UTSA-2	ph	1	0	0	0	0	0	0	0	0	0	0	0	0	0	0	0	0	0	.217
Mar 18	at UTSA	*of	2	0	0	0	0	0	0	1	0	0	0	0	0	0	1	5	0	0	.208
Mar 20	at Baylor	ph	1	0	0	0	0	0	0	0	0	0	0	0	0	0	1	0	0	0	.204
Mar 28	TEXAS SOUTHERN-1	dh	2	0	1	1	1	0	0	0	0	0	0	0	0	0	0	0	0	0	.216
Mar 30	at Florida Atlantic-2	of	1	0	0	0	0	0	0	0	0	0	0	0	0	0	0	0	0	0	.212
Apr 04	SAM HOUSTON STAT	*dh	3	0	1	0	0	0	0	0	0	0	0	0	0	0	0	0	0	0	.218
Apr 07	at Mississippi Valley	dh	2	0	0	0	0	0	0	1	0	0	0	0	0	0	0	0	0	0	.211
Apr 08	at Mississippi Valley-2	*of	4	1	2	0	1	0	0	0	0	0	0	0	0	0	0	0	0	0	.230
Apr 11	HOUSTON BAPTIST	*of	3	1	2	1	0	0	1	0	0	0	0	0	0	0	0	1	0	0	.250
Totals		16gs	64	11	16	12	5	0	4	2	2	0	1	1	0	0	10	11	0	2	.250

On base pct. .284 • Slugging pct. .516

Year	avg	gp-gs	ab	r	h	2b	3b	hr	rbi	tb	aig%	bb	hbp	80	gdp	ob%	8f	ah	ab-aft	ро	а	8	fid%
2018	.250	29-16	64	11	16	5	0	4	12	33	.516	2	_ 1	10	0	.284	0	1	2-2	11	0	2	.846
TOTAL	.250	29-16	64	11	16	5	0	4	12	33	.516	2	1	10	0	.284	0	1	2-2	11	0	2	.846

#GMG @MeanGreenSB ® • If



# Hannah Gerecke

## Outfield

Jr. ▶ 5-7 ▶ R/R La Grange, TX ▶ (La Grange HS)

- Recorded her first RBI in 22 games with an RBI double vs. MVSU
- Started in 22 of 39 games for the Mean Green this season
- Made just one error in 32 apearances in the outfield

Date	Opponent	Pos	AB	R	Н		2B	3B	HR	ВВ	SB		HBP !			GDP	K	PO	A	E	Avg
Feb 08	at UL Monroe	*of	3	1	1	0	1	0	0	0	1	0	0	0	0	0	1	0	0	0	.333
Feb 08	vs Central Arkansas	*of	3	0	1	0	0	0	0	0	0	- 1	0	0	0	0	0	0	0	0	.333
Feb 09	vs UT Martin	*of	2	0	0	0	0	0	0	0	0	0	0	0	0	0	2	1	0	0	.250
Feb 16	vs Bowling Green	pr	0	1	0	0	0	0	0	0	0	0	0	0	0	0	0	0	0	0	.250
Feb 16	vs Rhode Island	*of	2	1	1	0	0	0	0	0	0	0	0	1	0	0	0	2	0	0	.300
Feb 17	vs Mount St. Mary's	ph/of	0	0	0	1	0	0	0	1	0	0	0	0	0	0	0	0	0	0	.300
Feb 18	at Elon	*of	2	0	0	0	0	0	0	0	0	0	0	0	0	0	0	0	0	0	.250
Feb 24	PRAIRIE VIEW A&M	*of	2	0	0	0	0	0	0	0	0	0	0	0	0	0	0	0	0	0	.214
Feb 24	GRAMBLING	pr	0	1	0	0	0	0	0	0	0	0	0	0	0	0	0	0	0	0	.214
Feb 25	PRAIRIE VIEW A&M	*of/of	3	1	2	1	0	0	1	0	0	0	0	0	0	Ō	0	1	0	0	.294
Mar 02	UNIVERSITY OF TULS	*of	3	1	ō	Ó	Õ	0	0	Ö	0	0	0	Ō	Õ	Õ	Ĩ.	5	0	Õ	.250
Mar 03	UT ARLINGTON	*of	2	Ó	ŏ	ŏ	Ö	0	ŏ	ŏ	Õ	0	Ö	Õ	ő	Ö	Ó	2	Õ	ő	.227
Mar 04	NICHOLLS	*of	3	ň	1	ŏ	ñ	ő	ň	ŏ	ň	ñ	ŏ	ŏ	ŏ	ŏ	ĭ	3	ŏ	ŏ	.240
Mar 04	UT ARLINGTON	of	1	ň	Ó	ŏ	ŏ	0	ŏ	ŏ	ň	Õ	o o	ŏ	ŏ	ŏ	0	0	ŏ	ŏ	.231
Mar 10	CHARLOTTE-2	of	1	ň	1	ŏ	ő	0	ŏ	ŏ	ň	ő	ő	ŏ	ň	ň	ŏ	1	ŏ	ŏ	259
Mar 11	CHARLOTTE	*of	2	ň	ó	ň	Ö	0	ŏ	1	ő	Ö	0	ŏ	ő	ŏ	2	- 1	ŏ	ŏ	.241
Mar 13	PACIFIC	ph	1	ň	1	ň	ő	0	ő	ó	ő	0	0	ő	0	0	ő	0	ő	Õ	267
Mar 13	UCONN	of	0	0	ó	ŏ	0	0	ő	Ö	0	0	0	0	0	0	0	1	0	Õ	.267
Mar 14	IOWA STATE-1	*of	2	0	0	ŏ	ő	0	ŏ	ő	ő	0	0	0	ő	ő	1	4	ő	ŏ	.250
Mar 14	IOWA STATE-1	of	2	0	0	0	0	0	ŭ		_	_	0	ő	ő	0	0	- 0	ő	0	.250
		700	Ů,	V	V	Ů.	0	0	×	0	0	0	0	1917	V	Ů.	0	0	V	Ů,	
Mar 17	at UTSA-1	ph/of	2	U	0	0	U	0	0	0	U	U	0	0	0	U	U	3	U	0	.235
Mar 17	at UTSA-2	*of	4	Ü	0	Ü	0	U	0	0	0	0	0	0	0	0	0	4	0	0	.222
Mar 20	at Baylor	*of	1	U	0	0	0	0	U	0	0	0	0	Ü	0	0	0	3	U	0	.216
Mar 24	LA TÉCH-1	*of	2	2	2	0	1	0	0	1	0	0	0	0	0	0	0	5	1	1	.256
Mar 24	LA TECH-2	*of	2	0	1	0	1	0	0	0	0	0	1	0	0	0	0	1	0	0	.268
Mar 25	LA TECH	*of	3	0	1	0	0	0	0	0	0	0	0	0	0	0	0	0	0	0	.273
Mar 28	TEXAS SOUTHERN-1	*of	1	0	0	0	0	0	0	0	0	0	0	0	0	0	0	1	0	0	.267
Mar 30	at Florida Atlantic-1	*of	2	0	0	0	0	0	0	0	0	0	0	0	0	0	0	1	0	0	.255
Mar 30	at Florida Atlantic-2	*of/of	1	0	0	0	0	0	0	0	0	0	0	0	0	0	0	0	0	0	.250
Mar 31	at Florida Atlantic	pr/of	0	0	0	0	0	0	0	0	0	0	0	0	0	0	0	0	0	0	.250
Apr 07	at Mississippi Valley	*of	4	0	1	0	0	0	0	0	0	0	0	0	0	0	0	1	0	0	.250
Apr 08	at Mississippi Valley-1	*of	2	1	1	1	1	0	0	0	0	0	0	1	0	0	0	0	0	0	.259
Apr 08	at Mississippi Valley-2	ph/of	1	0	0	0	0	0	0	0	0	0	0	0	0	0	0	1	0	0	.255
Totals		22gs	55	9	14	3	4	0	1	3	1	1	1	2	0	0	8	38	1	1	.255
		-												1100	100		3,6				

On base pct. .305 • Slugging pct. .382

Year	avg	gp-ga	ab	r	h	2b	3b	hr	rbi	tb	alg%	bb	hbp	80	gdp	ob%	af	ah	ab-att	po	а	0	fid%
2016	.227	35-16	44	6	10	3	0	0	1	13	.295	7	0	9	0	.333	0	4	3-4	26	3	2	.935
2017	.223	51-46	121	14	27	4	0	3	14	40	.331	14	2	29	0	.312	1	2	6-6	68	1	0	1.000
2018	.255	33-22	55	9	14	4	0	1	3	21	.382	3	1	8	0	.305	0	2	1-2	38	1	1	.975
TOTAL	.232	119-84	220	29	51	11	0	4	18	74	.336	24	3	46	0	.315	1	8	10-12	132	5	3	.979



# Camille Grahmann

## **Outfield**

So. ► 5-2 ► L/R Hallettsville, TX ► (Hallettsville HS)

- Started in 19 of 39 games for the Mean Green this season
- Tied with the Gregory twins for the team lead in triples (2)
- Batting 9-for-20 (.450) with eight runs scored in her last eight games

Date	Opponent	Pos	AB	R	H	RBI	2B	3B	HR	ВВ	SB	CS		AC		GDP	K	PO	A	E	Avg
Feb 08	at UL Monroe	*of	1	1	0	0	0	0	0	- 1	0	0	0	1	0	0	1	2	U	U	.000
Feb 08	vs Central Arkansas	*dh	3	1	0	U	0	0	Ü	1	0	1	Ü	Ų	0	U	0	U	0	0	.000
Feb 16	vs Bowling Green	*of	3	0	0	0	0	0	0	0	0	0	0	1	0	0	1	1	0	0	.000
Feb 17	vs Mount St. Mary's	*of	3	0	0	0	0	0	0	0	0	0	0	0	0	0	- 1	0	0	0	.000
Feb 24	PRAIRIE VIEW A&M	pr/of	1	0	0	0	0	0	0	0	0	0	0	0	0	0	0	0	0	0	.000
Feb 24	GRAMBLING	*of	3	0	0	0	0	0	0	0	0	0	0	0	0	0	1	0	0	0	.000
Feb 25	PRAIRIE VIEW A&M	*of/dh	3	0	2	0	0	0	0	0	1	1	0	0	0	0	0	1	0	0	.118
Mar 03	UT ARLINGTON	*dh	2	0	1	0	0	0	0	0	0	0	0	0	0	0	0	0	0	0	.158
Mar 03	NICHOLLS	*of	3	0	0	0	0	0	0	0	0	0	0	0	0	0	1	0	0	0	.136
Mar 04	NICHOLLS	*dh	0	1	0	0	0	0	0	3	1	0	0	0	0	0	0	0	0	0	.136
Mar 04	UT ARLINGTON	*of	2	1	1	0	0	0	0	0	0	0	0	1	0	Ō	0	4	0	0	.167
Mar 10	CHARLOTTE-1	*of	1	0	0	0	0	0	0	1	0	0	0	0	0	0	1	2	0	0	.160
Mar 11	CHARLOTTE	pr	0	0	0	0	0	0	0	0	0	0	0	0	0	0	0	0	0	0	.160
Mar 13	PACIFIC	*of	1	1	0	0	0	0	0	1	1	0	0	0	0	0	1	0	0	0	.154
Mar 14	IOWA STATE-1	pr	0	0	0	0	0	0	0	0	0	0	0	0	0	0	0	0	0	0	.154
Mar 14	IOWA STATE-2	*of	2	0	0	0	0	0	0	0	0	0	0	1	0	0	0	1	0	1	.143
Mar 17	at UTSA-1	*of	1	0	0	0	0	0	0	0	0	0	0	0	0	0	1	1	0	0	.138
Mar 17	at UTSA-2	pr	0	1	0	0	0	0	0	0	0	0	0	0	0	0	0	0	0	0	.138
Mar 18	at UTSA	pr	0	0	0	0	0	0	0	0	0	0	0	0	0	0	0	0	0	0	.138
Mar 20	at Baylor	ph	1	0	0	0	0	0	0	0	0	0	0	0	0	0	1	0	0	0	.133
Mar 28	TEXÁS SOUTHERN-1	of	2	1	1	0	0	0	0	0	1	0	0	0	0	0	0	1	0	0	.156
Mar 30	at Florida Atlantic-1	ph	1	1	1	0	0	0	0	0	0	0	0	0	0	0	0	0	0	0	.182
Mar 31	at Florida Atlantic	*of	3	0	2	0	0	0	0	0	0	0	0	0	0	0	0	2	0	0	.222
Apr 04	SAM HOUSTON STAT	*of	3	1	0	0	0	0	0	0	0	0	0	0	0	0	0	2	0	0	.205
Apr 07	at Mississippi Valley	of	2	1	1	0	0	1	0	0	0	0	0	1	0	0	0	0	0	0	.220
Apr 08	at Mississippi Valley-1	*of	4	2	2	0	0	1	0	0	2	0	0	0	0	0	0	0	0	0	.244
Apr 08	at Mississippi Valley-2	*dh	2	1	0	0	0	0	0	0	1	0	0	0	0	0	0	0	0	0	.234
Apr 11	HOUSTON BAPTIST	*of	3	1	2	0	0	0	0	0	0	1	0	0	0	0	0	1	0	0	.260
Totals		19gs	50	14	13	0	0	2	0	7	7	3	0	5	0	0	9	18	0	1	.260

On base pct. .351 • Slugging pct. .340

Year	avq	qp-qa	ab	г	h	2b	3b	hr	rbi	tb	siq%	bb	hbp	80	qdp	ob%	af	ah	ab-aff	po	а	0	fld%
2017	.240	47-31	100	16	24	0	2	0	3	28	.280	6	2	23	1	.296	0	0	10-12	19	0	0	1.000
2018	.260	28-19	50	14	13	0	2	0	0	17	.340	7	0	9	0	.351	0	5	7-10	18	0	1	.947
TOTAL	.247	75-50	150	30	37	0	4	0	3	45	.300	13	2	32	1	.315	0	5	17-22	37	0	1	.974



# Lacy Gregory

## Infield

So. ► 5-5 ► R/R Kingwood, TX ► (Kingwood HS)

- Leads the team with 30 RBI and ranks second in slugging (.593), runs
   (22), doubles (8) and total bases (67)
- Recorded her ninth multi-hit game of the season vs. Houston Baptist

Date	Opponent	Pos	AB	R	н	RBI	2B	3B	HR	ВВ	SB	CS	HBP S	AC	SF	GDP	K	РО	A	E	Avg
Feb 08	at UL Monroe	*2b	4	2	4	8	1	0	2	0	0	0	0	0	0	0	0	0	2	0	1.000
Feb 08	vs Central Arkansas	*2b	3	0	1	2	1	0	0	1	0	0	0	0	0	0	0	1	1	0	.714
Feb 09	vs UT Martin	*dh	3	0	2	2	0	0	0	0	0	0	0	0	0	0	0	0	0	0	.700
Feb 16	vs Bowling Green	*2b	3	0	0	0	0	0	0	1	0	0	0	0	0	0	0	4	0	0	.538
Feb 16	vs Rhode Island	*2b	3	1	1	2	0	0	0	1	0	0	0	0	0	0	0	1	0	0	.500
Feb 17	vs Mount St. Marv's	*2b	3	0	0	0	0	0	0	1	0	0	0	0	0	0	0	1	3	0	.421
Feb 18	at Elon	*2b	3	0	0	0	0	0	0	0	0	0	0	0	0	0	0	2	0	0	.364
Feb 24	PRAIRIE VIEW A&M	*1b	1	2	0	0	0	0	0	2	1	0	0	1	0	0	0	12	0	0	.348
Feb 24	GRAMBLING	*dh	3	1	1	0	0	0	0	0	0	0	0	0	0	0	0	0	0	0	.346
Feb 25	GRAMBLING	*dh	3	3	2	3	0	1	- 1	1	0	0	0	0	0	0	0	0	0	0	.379
Feb 25	PRAIRIE VIEW A&M	*2b/ss	3	1	1	0	1	0	0	0	0	0	0	1	0	0	0	1	3	0	.375
Mar 02	UNIVERSITY OF TULS	*2b	4	0	Ö	0	0	0	0	0	0	0	0	0	0	0	0	0	3	0	.333
Mar 03	UT ARLINGTON	*1b	3	0	1	0	1	0	0	0	0	0	0	0	0	0	0	4	0	0	.333
Mar 03	NICHOLLS	*2b	3	0	Ó	Õ	0	0	0	Ō	Õ	Õ	0	0	Ö	Ŏ	Õ	1	1	Õ	.310
Mar 04	NICHOLLS	*2b	3	1	Õ	1	Õ	0	Õ	1	Õ	Ŏ	Õ	Õ	Õ	Ŏ	Õ	1	2	Õ	.289
Mar 04	UT ARLINGTON	*2b	4	0	Ō	0	0	0	Ō	Ö	Ō	Õ	0	0	Ō	Ö	Õ	3	1	2	.265
Mar 10	CHARLOTTE-1	*dh	1	Õ	Õ	Ŏ	0	0	Õ	1	0	Ö	Õ	1	Õ	Ö	1	0	0	ō	.260
Mar 10	CHARLOTTE-2	*dh	3	1	1	1	Õ	Ö	Õ	Ó	Ö	Õ	Ö	0	Ö	ŏ	Ö	0	Õ	Õ	.264
Mar 11	CHARLOTTE	*dh	3	0	1	Ó	0	Õ	Õ	Õ	Õ	Õ	Õ	Õ	Õ	ŏ	Õ	0	Õ	ŏ	.268
Mar 13	PACIFIC	*dh/2b	3	0	- 1	1	Õ	0	ŏ	Ŏ	Ö	ŏ	Ö	0	1	Ö	1	0	Õ	Õ	.271
Mar 13	UCONN	*2b	3	0	1	0	0	0	Ō	Ō	0	Ö	0	0	0	0	1	1	1	Ō	.274
Mar 14	IOWA STATE-1	*2b	2	1	1	0	1	0	0	1	0	0	0	0	0	Ō	0	2	0	0	.281
Mar 14	IOWA STATE-2	*2b	3	1	1	3	0	0	1	0	0	0	0	1	0	0	0	0	4	0	.284
Mar 17	at UTSA-1	*2b	4	0	2	1	1	0	0	0	0	0	0	0	0	0	0	- 1	2	0	.296
Mar 17	at UTSA-2	*2b	4	0	1	0	0	0	0	Ō	0	0	0	0	0	0	0	1	3	0	.293
Mar 18	at UTSA	*2b	4	0	1	0	0	0	0	0	0	0	0	0	0	Ō	1	1	0	0	.291
Mar 20	at Baylor	*2b	3	0	0	0	0	0	0	0	0	0	0	0	0	0	1	2	1	0	.280
Mar 24	LA TÉCH-1	*2b	3	0	0	0	0	0	0	0	0	0	0	0	0	0	2	1	0	0	.271
Mar 24	LA TECH-2	*dh	3	1	2	1	0	0	1	0	0	0	0	0	0	0	0	0	0	0	.284
Mar 25	LA TECH	*2b	4	3	3	1	1	0	1	0	0	0	0	0	0	0	0	- 1	0	0	.304
Mar 28	TEXAS SOUTHERN-1	*2b	1	1	0	0	0	0	0	0	0	0	1	0	0	0	0	0	0	0	.301
Mar 30	at Florida Atlantic-1	*2b	4	0	0	0	0	0	0	0	0	0	0	0	0	0	1	2	4	0	.289
Mar 30	at Florida Atlantic-2	*2b/dh	2	0	2	1	0	0	0	0	0	0	0	0	0	0	Ó	1	1	0	.303
Mar 31	at Florida Atlantic	*2b	3	0	ō	0	0	0	0	0	0	0	1	0	0	1	0	4	1	0	.294
Apr 04	SAM HOUSTON STAT	*2b/ss	3	0	Õ	ŏ	Õ	Õ	ŏ	ŏ	Õ	Õ	Ó	1	ŏ	Ó	1	1	5	ŏ	.286
Apr 07	at Mississippi Valley	*2b	Ö	1	Õ	Õ	Õ	0	ŏ	1	Ö	Õ	Ö	Ó	Õ	ŏ	Ó	0	Õ	ŏ	.286
Apr 08	at Mississippi Valley-2	*2b	4	1	2	1	Õ	0	1	Ó	1	Õ	Õ	Õ	ŏ	ŏ	Õ	2	ŏ	1	.294
Apr 11	HOUSTON BAPTIST	*2b	4	1	2	2	1	1	Ó	Ŏ	Ó	Õ	ő	ŏ	0	ŏ	ŏ	2	3	1	.301
Totals		38gs	113	22	34	30	8	2	7	11	2	Ö	2	5	1	1	9	53	41	4	.301

On base pct. .370 • Slugging pct. .593

Year	avg	gp-ga	ab	r	h	2b	3b	hr	rbi	tb	sig%	bb	hbp	80	gdp	ob%	af	ah	ab-att	ро	а	e	fld%
2017	.317	56-56	167	22	53	11	1	7	34	87	.521	16	4	27	2	.386	2	5	4.4	100	28	4	.970
2018	.301	38-38	113	22	34	8	2	7	30	67	.593	11	2	9	1	.370	1	5	2-2	53	41	4	.959
TOTAL	.311	94-94	280	44	87	19	3	14	64	154	.550	27	6	36	3	.380	3	10	6-6	153	69	8	.965



# Lindsay Gregory

## Utility

So. ► 5-5 ► R/R Kingwood, TX ► (Kingwood HS)


- Leads the team in doubles (9) and tied for team lead in triples (2)
- Reached base safely in eight-straight games; .407 OBP in span
- Five-game hit streak is her longest since 3/25-4/12 of last season

Date	Opponent	Pos	AB	R	н	RBI	2B	3B	HR	ВВ	SB		HBP S		SF (		K	РО	Α	E	Avg
Feb 08	at UL Monroe	*SS	3	2	1	0	0	0	0	1	0	0	0	0	0	0	0	3	1	2	.333
Feb 08	vs Central Arkansas	*SS	4	1	1	0	0	0	0	0	0	0	0	0	0	0	0	1	4	0	.286
Feb 09	vs UT Martin	*SS	1	0	0	0	0	0	0	0	0	0	0	2	0	0	0	2	3	0	.250
Feb 16	vs Rhode Island	*SS	3	0	0	1	0	0	0	0	0	0	0	0	1	0	- 1	3	0	1	.182
Feb 18	at Elon	*SS	2	0	0	0	0	0	0	0	0	0	0	0	0	0	1	5	0	0	.154
Feb 24	PRAIRIE VIEW A&M	*SS	3	0	- 1	0	0	0	0	0	0	1	0	0	0	0	0	0	3	0	.188
Feb 24	GRAMBLING	*SS	2	0	2	0	1	0	0	0	2	0	0	0	0	0	0	2	0	0	.278
Feb 25	GRAMBLING	*ss/dh	3	1	1	3	0	1	0	0	0	0	0	0	0	0	1	1	2	0	.286
Feb 25	PRAIRIE VIEW A&M	*SS	1	0	0	0	0	0	0	1	0	0	0	0	0	0	1	2	1	0	.273
Mar 02	UNIVERSITY OF TULS	*SS	3	0	0	0	0	0	0	0	0	0	0	0	0	0	1	1	1	0	.240
Mar 03	UT ARLINGTON	*SS	2	0	1	0	0	0	0	0	0	0	0	0	0	0	0	1	1	0	.259
Mar 03	NICHOLLS	*SS	1	0	0	0	0	0	0	0	0	0	0	1	0	0	0	2	3	0	.250
Mar 04	NICHOLLS	*SS	3	1	2	0	2	0	0	1	0	0	0	0	0	0	0	3	2	0	.290
Mar 04	UT ARLINGTON	*SS	4	1	2	1	1	0	0	1	0	0	0	0	0	0	0	1	2	1	.314
Mar 10	CHARLOTTE-1	*SS	2	0	0	0	0	0	0	2	0	0	0	0	0	0	1	0	1	0	.297
Mar 10	CHARLOTTE-2	*SS	4	1	2	0	1	0	0	0	0	0	0	0	0	0	0	1	2	0	.317
Mar 11	CHARLOTTE	*SS	3	0	0	0	0	0	0	0	0	0	0	0	0	0	1	1	2	0	.295
Mar 13	PACIFIC	*SS	2	1	2	1	0	0	0	1	1	0	0	1	0	0	0	0	3	0	.326
Mar 13	UCONN	*SS	3	0	1	0	0	0	0	0	0	0	0	0	0	0	0	3	3	0	.327
Mar 14	IOWA STATE-1	*SS	3	0	0	0	0	0	0	0	0	0	0	1	0	0	1	4	1	0	.308
Mar 14	IOWA STATE-2	*SS	2	2	1	0	0	0	0	1	0	0	0	1	0	0	0	4	4	2	.315
Mar 17	at UTSA-1	*SS	4	1	- 1	0	1	0	0	0	0	0	0	0	0	0	1	1	0	0	.310
Mar 17	at UTSA-2	*SS	3	1	1	0	0	0	0	1	0	0	0	0	0	0	0	0	1	0	.311
Mar 18	at UTSA	*SS	4	0	0	0	0	0	0	0	0	0	0	0	0	0	1	1	1	0	.292
Mar 20	at Baylor	*SS	2	0	1	0	0	0	0	0	0	0	1	0	0	0	1	3	0	0	.299
Mar 24	LA TÉCH-1	*SS	3	0	2	2	0	0	0	0	0	1	0	1	0	0	0	5	1	0	.314
Mar 24	LA TECH-2	*SS	2	0	0	0	0	0	0	0	0	0	1	1	0	0	0	2	3	0	.306
Mar 25	LA TECH	*SS	4	0	1	1	1	0	0	0	0	0	0	0	0	0	0	4	0	2	.303
Mar 28	TEXAS SOUTHERN-1	*SS	2	0	0	0	0	0	0	0	0	0	0	0	0	0	1	0	1	0	.295
Mar 30	at Florida Atlantic-1	*SS	2	0	- 1	0	0	0	0	1	0	0	0	1	0	0	0	1	1	1	.300
Mar 30	at Florida Atlantic-2	*SS	1	1	0	0	0	0	0	1	0	0	0	0	0	0	0	2	0	0	.296
Mar 31	at Florida Atlantic	*SS	3	1	0	0	0	0	0	1	0	0	0	0	0	0	0	0	2	0	.286
Apr 04	SAM HOUSTON STAT	*ss/2b	4	0	2	2	0	0	0	0	0	0	0	0	0	0	0	0	4	1	.295
Apr 07	at Mississippi Valley	*SS	1	1	- 1	0	0	0	0	0	1	0	0	0	0	0	0	0	0	0	.303
Apr 08	at Mississippi Valley-1	*c	4	0	1	3	1	0	0	0	0	0	0	0	0	0	2	5	0	0	.301
Apr 08	at Mississippi Valley-2	*SS	4	1	2	3	Ö	1	0	0	0	0	0	0	0	0	ō	4	1	0	.309
Apr 11	HOUSTON BAPTIST	*SS	4	0	1	0	1	0	0	0	0	0	0	0	0	0	0	2	1	0	.307
Totals		37gs	101	16	31	17	9	2	0	12	4	2	2	9	1	0	14	70	55	10	.307

On base pct. .388 • Slugging pct. .436

Year	avg	gp-ga	ab	г	h	2b	3b	hr	rbi	tb	alg%	bb	hbp	80	gdp	ob%	af	sh	ab-att	po	3	0	fid%
2017	.307	55-54	163	19	50	10	0	3	22	69	.423	13	5	24	0	.374	1	11	9-10	123	65	7	.964
2018	.307	37-37	101	16	31	9	2	0	17	44	.436	12	2	14	0	.388	1	9	4-6	70	55	10	.926
TOTAL	.307	92-91	264	35	81	19	2	3	39	113	.428	25	7	38	0	.379	2	20	13-16	193	120	17	.948

#GMG 20 @MeanGreenSB @ w 1



# Miranda Holguin

## Utility

Fr. → 5-0 → R/R Cibolo, TX → (Steele HS)

- Scored a career-high two runs in the series opener against MVSU
- Appeared in 26 of the Mean Green's 39 games
- Made her first error in 22 apperances vs. MVSU

Date	Opponent	Pos	AB	R	Н	RBI	2B	3B	HR	ВВ	SB	CS		AC	7	GDP	K	PO	A	E	Avg
Feb 08	at UL Monroe	2b	0	0	U	0	0	0	0	0	0	0	0	0	0	0	0	1	0	0	.000
Feb 08	vs Central Arkansas	SS	0	0	0	0	0	0	0	0	0	0	0	0	0	0	0	0	0	2	.000
Feb 16	vs Bowling Green	*SS	3	0	0	0	0	0	0	0	0	0	0	0	0	0	1	2	5	1	.000
Feb 16	vs Rhode Island	2b	0	0	0	0	0	0	0	0	0	0	0	0	0	0	0	0	0	0	.000
Feb 17	vs Mount St. Mary's	2b	0	0	0	0	0	0	0	0	0	0	0	0	0	0	0	0	3	0	.000
Feb 25	GRAMBLING	pr/2b	0	0	0	0	0	0	0	0	0	0	0	0	0	0	0	0	0	0	.000
Feb 25	PRAIRIE VIEW A&M	2b	0	0	0	0	0	0	0	0	0	0	0	0	0	0	0	0	0	0	.000
Mar 04	UT ARLINGTON	2b	0	0	0	0	0	0	0	0	0	0	0	0	0	0	0	0	1	0	.000
Mar 10	CHARLOTTE-1	*2b	3	0	0	0	0	0	0	0	0	0	0	0	0	0	1	2	1	0	.000
Mar 10	CHARLOTTE-2	*2b	2	0	0	0	0	0	0	0	0	0	0	0	0	0	0	3	1	0	.000
Mar 11	CHARLOTTE	*2b	1	0	0	0	0	0	0	0	0	0	0	0	0	0	0	5	2	0	.000
Mar 13	UCONN	2b	0	0	0	0	0	0	0	0	0	0	0	0	0	0	0	1	0	0	.000
Mar 14	IOWA STATE-1	2b	Õ	0	0	Õ	0	0	0	0	Õ	0	0	0	0	Õ	0	0	1	0	.000
Mar 14	IOWA STATE-2	2b	0	0	0	0	0	0	0	0	0	0	0	0	0	0	0	0	1	0	.000
Mar 18	at UTSA	pr/2b	Õ	0	Õ	Õ	0	0	0	0	Õ	0	0	0	0	Õ	0	1	0	0	.000
Mar 24	LA TECH-1	2b	Õ	0	0	Ö	Õ	0	Õ	Õ	Õ	Õ	Õ	0	0	Õ	0	0	Õ	Õ	.000
Mar 24	LA TECH-2	2b	Õ	0	0	ŏ	Õ	0	Õ	0	Õ	Õ	Õ	0	0	Õ	Õ	1	1	0	.000
Mar 25	LA TECH	pr	ñ	0	0	Õ	0	Ů.	ñ	0	0	Õ	ů.	0	0	o.	Õ	Ó	Ó	Õ	.000
Mar 28	TEXAS SOUTHERN-1	SS	2	1	1	1	Õ	ñ	ñ	Õ	Õ	ŏ	Õ	ň	ñ	Õ	Õ	2	3	ŏ	.091
Mar 30	at Florida Atlantic-1	2b	ñ	0	Ó	ó	Õ	ň	ň	Õ	Õ	ő	ň	ň	Õ	o.	Õ	ō	ñ	ŏ	.091
Mar 30	at Florida Atlantic-2	ph/ss	ŏ	1	ŏ	ő	ő	Õ	ň	1	Õ	ŏ	ő	0	Õ	ő	ŏ	0	ő	ŏ	.091
Mar 31	at Florida Atlantic	2b	ň	0	ŏ	ő	ñ	ň	ň	ó	0	ñ	ň	ň	ň	ő	ñ	ň	ŏ	ŏ	.091
Apr 04	SAM HOUSTON STAT	SS	ň	0	ň	ŏ	ň	0	ň	ň	ŏ	ň	0	ň	ň	0	ň	0	2	ň	.091
Apr 07		SS	2	2	ŏ	0	ŏ	0	ŏ	4	4	ŏ	0	0	0	0	Ö	0	1	ŏ	.077
Apr 07 Apr 08	at Mississippi Valley		5	2	4	4	0	0	0	0	4	0	0	0	0	0	2	0	4	1	.125
	at Mississippi Valley-1	*SS	0	0		,	Ü	0	0	0	,	U	0	0	U	0	2	2	4		
Apr 11	HOUSTON BAPTIST	2b	40	4	0	0	0	0	0	0	2	0	0	0	0	0	0	2	04	0	.125
Totals		5gs	16	4	2	2	U	U	0	2	2	U	0	U	U	0	4	22	24	4	.125

On base pct. .222 • Slugging pct. .125

Year	avg	gp-ga	ab	r	h	2b	3b	hr	rbi	tb	alg%	bb	hbp	80	gdp	ob%	af	ah	ab-aft	po	а	Θ	fid%
2018	.125	26-5	16	4	2	0	0	0	2	2	.125	2	0	4	0	.222	0	0	2-2	22	24	4	.920
TOTAL	.125	26-5	16	4	2	0	0	0	2	2	.125	2	0	4	0	.222	0	0	2-2	22	24	4	.920



# Ally Lindsey

## Pitcher

Fr. ▶ 5-9 ▶ R/R Flower Mound, TX ▶ (Marcus HS)

- Tied her career high with four innings pitched and three strikeouts against MVSU on April 8
- District 5-6A Pitcher of the Year in 2017

Date	Opponent	GS	IP	Н	R	ER	ВВ	SO	2B	3B	HR	WP	BK H	IBP	IBB	Score	W-L	Sv	ERA	NP
Feb 16	vs Rhode Island		1.0	0	2	2	2	0	0	0	0	0	0	1	0	7-5	0-0	0	14.00	24
Feb 18	at Elon		0.0	1	0	0	1	0	0	0	0	0	0	1	0	1-6	0-0	0	14.00	7
Feb 25	GRAMBLING		1.0	1	0	0	0	0	0	0	0	1	0	0	0	14-3	0-0	0	7.00	12
Feb 25	PRAIRIE VIEW A&M	*	4.0	1	0	0	2	2	1	0	0	0	0	1	0	3-2	0-0	0	2.33	51
Mar 03	UT ARLINGTON		1.2	7	7	5	1	1	1	0	1	1	0	0	0	0-10	0-0	0	6.39	56
Mar 04	NICHOLLS	*	2.0	3	3	3	3	0	1	0	1	0	0	0	0	7-10	0-0	0	7.24	37
Mar 10	CHARLOTTE-2		0.0	1	0	0	1	0	1	0	0	1	0	1	0	4-7	0-0	0	7.24	7
Mar 13	PACIFIC		3.0	1	2	2	3	3	0	0	0	0	0	0	0	4-10	0-0	0	6.63	65
Mar 17	at UTSA-2		0.2	1	0	0	0	0	1	0	0	0	0	0	0	6-9	0-0	0	6.30	10
Mar 25	LA TECH		0.1	1	2	2	2	0	0	0	1	0	0	0	0	9-7	0-0	0	7.17	21
Mar 30	at Florida Atlantic-2		4.0	8	4	4	2	3	2	0	0	0	0	0	0	4-12	0-0	0	7.13	87
Apr 08	at Mississippi Valley-2	*	4.0	7	4	2	0	3	1	1	0	1	0	0	0	7-4	0-0	0	6.46	63
Totals		3	21.2	32	24	20	17	12	8	1	3	4	0	4	0	66-85	0-0	0	6.46	7720

Year	ега	W-I	app	ga	cg	sho	87	ip	h	г	er	bb	80	2b	3b	hr	bf	bavg	wp	hbp	bk	afa	aha
2018	6.46	0-0	12	3	0	0/0	0	21.2	32	24	20	17	12	8	1	3	119	.337	4	4	0	1	2
TOTAL	6.46	0-0	12	3	0	0/0	0	21.2	32	24	20	17	12	8	1	3	119	.337	4	4	0	1	2



# Rhylie Makawe

## Infield

Jr. → 5-5.5 → R/R Aledo, TX → (Aledo HS)

- Leads the team in on-base percentage (.431) and hit-by-pitches (7)
- Became the eighth Mean Green player with multiple HR vs. MVSU
- Reached base safely in 10 straight games; .500 OBP in streak

Date	Opponent	Pos	AB	R	Н	RBI	2B	3B	HR	ВВ	SB	CS	нвр	SAC	SF	GDP	K	РО	A	E	Avg
Feb 08	at UL Monroe	*1b	3	0	0	0	0	0	0	0	0	0	0	0	0	0	0	5	0	1	.000
Feb 08	vs Central Arkansas	*1b	2	0	1	1	0	0	0	1	0	0	0	0	Ō	0	0	8	0	Ó	.200
Feb 09	vs UT Martin	*3b	2	0	0	0	0	0	0	Ó	0	0	0	0	Õ	0	1	1	0	Õ	.143
Feb 16	vs Bowling Green	ph	1	Ö	1	1	0	0	Õ	ŏ	Õ	0	Ö	Õ	ŏ	Ö	0	0	Ö	Õ	.250
Feb 16	vs Rhode Island	*1b	4	0	1	Ó	1	0	0	Õ	0	0	0	0	Õ	Õ	1	5	Õ	Õ	.250
Feb 17	vs Mount St. Mary's	*1b	2	1	ò	ő	Ó	0	0	1	Ö	0	Õ	1	ő	ő	Ó	14	Ö	ő	.214
Feb 18	at Elon	*1b	ō	0	ŏ	Õ	0	0	Õ	1	0	0	1	0	ŏ	Õ	0	3	Õ	Õ	.214
Feb 24	GRAMBLING	*3b	3	Õ	ŏ	Õ	Õ	0	ŏ	ò	Ö	ő	Ó	Ö	ő	ŏ	Ö	1	Ŏ	ő	.176
Feb 25	GRAMBLING	*1b	2	2	2	ĭ	1	Õ	Õ	ĭ	Õ	Õ	Ö	Ö	ŏ	ő	0	8	ŏ	ŏ	.263
Mar 02	UNIVERSITY OF TULS	*1b	3	ō	ō	Ó	Ó	ő	ŏ	ò	ŏ	ŏ	ŏ	ő	ŏ	ŏ	3	7	ŏ	1	227
Mar 03	UT ARLINGTON	1b	0	ő	ŏ	ő	Ö	0	ŏ	ŏ	0	Õ	Ö	ő	ŏ	ő	0	1	ŏ	ó	227
Mar 04	NICHOLLS	*1b	4	Õ	1	ő	Õ	0	Õ	ŏ	0	0	0	Ö	ő	ő	0	6	Õ	ő	.231
Mar 04	UT ARLINGTON	*1b	3	2	2	ő	1	Õ	Õ	ŏ	0	Õ	1	Õ	ŏ	ő	0	10	2	ŏ	.276
Mar 10	CHARLOTTE-1	*1b	2	1	ō	ő	Ó	0	Õ	1	Õ	ő	0	Ö	ő	ŏ	2	6	ō	ŏ	.258
Mar 10	CHARLOTTE-2	*1b	3	Ó	2	2	Ö	0	ŏ	Ó	0	Õ	0	ő	ŏ	ő	ō	7	1	ŏ	.294
Mar 11	CHARLOTTE	*1b	3	ŏ	1	ō	Õ	ő	ŏ	ŏ	ő	ő	ő	ŏ	ŏ	ő	ŏ	8	2	ŏ	.297
Mar 13	PACIFIC	*1b	2	Õ	ó	ő	Ö	Õ	ŏ	1	ő	ő	0	ő	ŏ	ő	0	11	1	ŏ	282
Mar 13	UCONN	*1b	2	ŏ	ŏ	ŏ	ŏ	ő	ŏ	ò	ŏ	ŏ	ő	ŏ	ŏ	ŏ	ŏ	4	ó	ŏ	.268
Mar 14	IOWA STATE-1	*1b	2	1	2	1	ŏ	Ö	ŏ	ŏ	ő	ŏ	Ö	1	ŏ	ő	o o	6	ŏ	ŏ	.302
Mar 14	IOWA STATE-2	*1b	3	1	1	1	ŏ	ő	1	ĭ	ŏ	ő	ő	Ó	ŏ	ŏ	1	12	ŏ	ŏ	.304
Mar 17	at UTSA-1	*1b	3	1	2	0	ŏ	Õ	ó	ó	ő	ŏ	Ö	ŏ	ŏ	ŏ	0	5	ŏ	ŏ	327
Mar 17	at UTSA-2	*1b	3	1	2	1	Ö	0	Õ	ŏ	0	0	0	0	ő	ő	Ö	6	ő	ŏ	.346
Mar 18	at UTSA	*1b	3	ó	ō	0	Ö	0	Õ	ŏ	0	0	Õ	Õ	ŏ	ő	1	3	1	1	.327
Mar 20	at Baylor	*1b	2	0	ŏ	ő	0	0	ŏ	ŏ	0	ő	0	0	ő	ő	2	5	Ó	ò	.316
Mar 24	LA TECH-1	*1b	2	1	õ	ŏ	Ö	0	Õ	ŏ	0	0	1	Õ	ŏ	ŏ	ō	3	Õ	Õ	.305
Mar 24	LA TECH-2	*1b	3	0	ŏ	Õ	0	0	Õ	ŏ	Õ	0	0	Ö	Ŏ	ŏ	Ö	9	1	Õ	.290
Mar 25	LA TECH	*1b	2	1	1	Õ	1	0	Õ	ŏ	0	0	1	1	ŏ	ő	0	8	Ó	ŏ	.297
Mar 28	TEXAS SOUTHERN-1	*1b/dh	1	1	ò	1	Ö	0	Ŏ	1	Ö	Ö	Ö	Ó	Ö	ŏ	Ö	2	Ö	Ŏ	.292
Mar 30	at Florida Atlantic-1	*1b	1	0	Õ	Ó	Ö	0	Õ	1	Õ	0	Õ	1	Õ	Õ	1	6	0	Õ	.288
Mar 30	at Florida Atlantic-2	*1b	2	0	2	2	0	0	0	Ó	Ö	0	1	0	Õ	0	0	6	0	Õ	.309
Mar 31	at Florida Atlantic	*1b	2	0	ō	õ	Ö	0	Õ	Õ	Õ	0	1	Õ	Õ	Õ	0	3	1	Õ	.300
Apr 04	SAM HOUSTON STAT	*3b	3	0	1	Ö	0	0	Ō	Õ	Ö	0	0	Ō	ŏ	Ö	0	1	1	Õ	.301
Apr 07	at Mississippi Valley	*1b	4	1	2	Õ	1	0	Õ	Õ	1	0	Õ	Õ	Õ	Õ	0	4	0	Õ	.312
Apr 08	at Mississippi Valley-1	*1b	4	2	1	2	Ö	0	1	ŏ	Ó	Ö	Ö	Ö	Ö	ŏ	Ö	7	1	Õ	.309
Apr 08	at Mississippi Valley-2	dh/3b	1	1	1	2	0	0	0	1	0	0	0	ő	ŏ	ő	0	0	Ó	0	.317
Apr 11	HOUSTON BAPTIST	*3b	3	1	1	1	Ö	1	Õ	Ó	0	0	1	0	Õ	ő	0	1	1	1	.318
Totals		33gs	85	18	27	16	5	1	2	10	1	0	7	4	Õ	Ŏ	12	192	12	4	.318

On base pct. .431 . Slugging pct. .471

Year	avg	gp-ga	ab	r	h	2b	3b	hr	rbi	tb	alg%	bb	hbp	80	gdp	ob%	af	ah	ab-att	ро	а	0	fid%
2016	.280	54-54	143	17	40	8	0	6	25	66	.462	19	10	29	1	.397	2	8	4-5	330	17	7	.980
2017	.152	43-42	99	11	15	0	0	0	6	15	.152	16	10	26	1	.328	0	4	1-2	249	17	3	.989
2018	.318	36-33	85	18	27	5	1	2	16	40	.471	10	7	12	0	.431	0	4	1-1	192	12	4	.981
TOTAL	.251	133-129	327	46	82	13	1	8	47	121	.370	45	27	67	2	.384	2	16	6-8	771	46	14	.983



# Nicole Ochotnicki

## Catcher

So. ► 5-8 ► R/R Cedar Park, TX ► (Vista Ridge HS)

- Leads the team with 10 sacrifice hits
- Only player to start all 39 games this season
- Reached base safely in six-straight games with five RBI

Feb 08         at UL Monroe         *c         4         0         3         0															300							
Feb 08 vs Central Arkansas *c 3 0 1 0 0 0 0 0 0 0 0 0 0 0 0 1 6 1 0 0 0 0		E		PO	K						SB	BB	HR	3B	2B	RBI	H	R	AB	Pos	Opponent	Date
Feb 09         vs UT Martin         *c         2         0			0			_			_		_											
Feb 16 vs Bowling Green			1		1			0		100					17.37	_	2.00		3	100		
Feb 16 vs Rhode Island	.444		1		1	_		1	_		_		_			_	0	0	2			
Feb 17         vs Mount St. Mary's         *c         3         1         1         0         0         0         1         0 <td></td> <td>0</td> <td>0</td> <td></td> <td></td> <td></td> <td></td> <td>1</td> <td>-</td> <td></td> <td>0</td> <td></td> <td>0</td> <td></td> <td></td> <td>0</td> <td>1</td> <td>0</td> <td>3</td> <td></td> <td>vs Bowling Green</td> <td></td>		0	0					1	-		0		0			0	1	0	3		vs Bowling Green	
Feb 18         at Elon         *c         3         0         <		0	_			_			_		0	0	1			1	2	1	4			
Feb 24         PRAIRIE VIEW A&M         *c         3         1         1         2         0         0         1         0		0	0	3	1	0	0	0	0	0	0	1	0	0	0	0	1	1	3	*c	vs Mount St. Mary's	Feb 17
Feb 24         GRAMBLING         *c         0	.364	0	0	5	0	0	0	0	0	0	0	0	0	0	0	0	0	0	3	*c		Feb 18
Feb 25         GRAMBLING         *c         2         1         1         2         0         1         0	.360	0	1	6	0	0	0	0	0	0	0	0	1	0	0	2	1	1	3	*c	PRAIRIE VIEW A&M	
Feb 25         GRAMBLING         *c         2         1         1         2         0         1         0		0	0	14	0	0	0	2	0	0	0	1	0	0	0	0	0	0	0	*c	GRAMBLING	Feb 24
Feb 25         PRAIRIE VIEW A&M         *c         1         0         1         0		0	2	3	0	0	0	0	- 1	0	0	0	1	0	0	2	1	1	2	*c	GRAMBLING	
Mar 02         UNIVERSITY OF TULS         *c         3         0 <td></td> <td>0</td> <td>1</td> <td></td> <td></td> <td>0</td> <td>0</td> <td>1</td> <td>0</td> <td>0</td> <td>0</td> <td>2</td> <td>0</td> <td></td> <td>0</td> <td>1</td> <td>1</td> <td>0</td> <td>1</td> <td>100</td> <td></td> <td>Feb 25</td>		0	1			0	0	1	0	0	0	2	0		0	1	1	0	1	100		Feb 25
Mar 03         UT ARLINGTON         *c         2         0         1         0		0	0	7	1	0	0	0	0	0	0		0	0	0	0	0	0	3			
Mar 03         NICHOLLS         *c         3         0         1         0		Õ	_					1		0			Õ		0	Õ	1	_				
Mar 04         NICHOLLS         *c         4         0		Õ	_	_		_		0	_		_					Õ	1	Õ				
Mar 04         UT ARLINGTON         *c         4         0         2         1         0		Õ	1	1000				_	ŏ	100			_			Õ	0	_	4			
Mar 10 CHARLOTTE-1		0	Ó		200	_			1		_		_			1		-	4			
Mar 10 CHARLOTTE-2 *c 4 1 0 0 0 0 0 0 0 0 0 0 1 1 5 1 1	.383	0	1		Ó	_		-	Ó		_		_			ó		ŏ	3			
	.353	1	1	~	1	1	~	~	_		_				_	_	_	1	1			
Mar 11 CHADIOTTE * 2 0 1 1 0 1 0 0 1 0 0 0 0 0 1 1 0		ó	1	4	ó	ò	0	0	ŏ	ő	0	1	0	ŏ	1	ŏ	1	0	2	*c	CHARLOTTE	Mar 11
		0	- 1	4		_		~	_	-	_	ó	_		Ó	_	- 1	~	1			
Mar 13 UCONN *c 3 0 0 0 0 0 0 0 0 0 0 0 1 6 1 0	.333	0	1	113.00	4			-	0				_		100	_	0		2	4107		
		0	0	_	2	_			0		_		~	_	_	_	1	~	2			
		Ö		4						17.30	4				4		2		0			
		0	-	7		_			_		0				0				4			
			0	-			U	U	1	V			_		100	0	U		0			
Main dictore	.347	0	0	_	_		1	0	_	U	_		~	_		1	1	~	2			
		0	U			-		1		100	-		_			-		-	2			
Mar 20 at Baylor *c 3 0 0 0 0 0 0 0 0 0 0 0 1 2 1 1	.325	1	1			_		0	_	-	_		_	_	_	_	U	~				
Mar 24 LA TÉCH-1	.329	1	1					1		100				11.31	Ü	U	1	0	2			Mar 24
110121 21120112	.337	0	1	_		_		~	_	_	_	-	~	_	0	1	2	0	4			
		0	-			-		-		-	_		-		-	0	- 1	1	4	10.00		
		0		_		_	_	~	_	-	_		_	_		0	1	1	4			
		0	0		0		100						_		0	1		-	2			
Mar 30 at Florida Atlantic-2 *c 2 0 0 0 0 0 0 0 0 0 0 0 0 1 2 1 0	.316	0	1		1								~		0		0	0	2			
Mar 31 at Florida Atlantic *c 4 1 1 2 0 0 1 0 0 0 0 0 0 0 8 1 1	.313	1	1			-		-		100		0					1		4	*c		
Apr 04 SAM HOUSTON STAT *c 3 0 1 0 0 0 0 1 0 0 0 0 0 0 3 0 1	.314	1	0		0	0		0	_	0	0	1	0	_	0		1	0	3		SAM HOUSTON STAT	Apr 04
Apr 07 at Mississippi Valley *c 3 0 1 2 0 0 0 0 0 0 1 0 0 1 10 0 0		0	0	10	1	0	0	1	0	0		0	0	0	0	2	1	0	3		at Mississippi Valley	Apr 07
Apr 08 at Mississippi Valley-1 *dh 4 1 2 0 0 0 0 0 2 0 0 0 0 0 0 0 0 0		0	0	0	0	0	0	0	0	0	2	0	0	0	0	0	2	1	4	*dh	at Mississippi Valley-1	Apr 08
Apr 08 at Mississippi Valley-2 *c 4 0 1 1 1 0 0 0 1 0 0 0 0 0 9 2 0		0	2	9	0	0	0	0	0	0	1	0	0	0	1	1	1	0	4	*c	at Mississippi Valley-2	Apr 08
Apr 11 HOUSTON BAPTIST *C 3 1 0 0 0 0 0 1 0 0 0 0 0 0 6 0 0	.310	0	0	6	0	0	0	0	0	0	0	1	0	0	0	0	0	1	3		HOUSTON BAPTIST	Apr 11
Totals 39gs 116 12 36 17 4 0 4 8 5 0 2 10 2 1 19 202 21 7	.310	7	21	202	19	1	2	10	2	0	5	8	4	0	4	17	36	12	116	39gs		

On base pct. .359 • Slugging pct. .448

Year	avg	gp-ga	ab	r	h	2b	3b	hr	rbi	tb	alg%	bb	hbp	80	gdp	ob%	af	ah	ab-att	ро	3	0	fid%
2017	.202	49-46	119	5	24	7	0	1	7	34	.286	8	5	36	1	.280	0	5	0-1	167	24	4	.979
2018	.310	39-39	116	12	36	4	0	4	17	52	.448	8	2	19	1	.359	2	10	5-5	202	21	7	.970
TOTAL	.255	88-85	235	17	60	11	0	5	24	86	.366	16	7	55	2	.319	2	15	5-6	369	45	11	.974

#GMG 24 @MeanGreenSB ® > •



# Harley Perella

## Infield


Jr. → 5-5 → R/R Frisco, TX → (Heritage HS)

- One hit from reaching 100 in her career
- Started 26 of the last 29 games at the third base for the Mean Green
- Has one error in last seven games; five in previous seven games

Date	Opponent	Pos	AB	R	Н		2B	3B	HR	ВВ	SB		HBP SAG		F GI		K	PO	A	E	Avg
Feb 08	at UL Monroe	*3b	4	2	1	0	0	0	0	0	0	0			0	0	0	2	1	1	.250
Feb 08	vs Central Arkansas	*3b	2	0	0	0	0	0	0	0	0	0			0	0	0	0	0	0	.167
Feb 09	vs UT Martin	3b	1	0	0	0	0	0	0	0	0	0			0	0	0	1	1	1	.143
Feb 16	vs Bowling Green	*3b	2	0	0	0	0	0	0	0	0	0			0	0	0	0	3	0	.111
Feb 16	vs Rhode Island	3b	0	0	0	0	0	0	0	0	0	0	0 (	)	0	0	0	0	0	0	.111
Feb 17	vs Mount St. Mary's	*3b	2	1	2	2	0	0	0	1	1	0	0 (	)	0	0	0	0	2	0	.273
Feb 18	at Elon	*3b	1	0	0	0	0	0	0	0	1	0	0		0	0	0	0	1	0	.250
Feb 24	PRAIRIE VIEW A&M	*3b	2	0	0	0	0	0	0	0	0	0	0 (	)	0	0	0	0	2	1	.214
Feb 25	GRAMBLING	*3b	3	2	2	1	0	0	0	0	1	0	0 (	)	0	0	0	1	2	0	.294
Feb 25	PRAIRIE VIEW A&M	*3b	3	0	1	0	0	1	0	0	0	0	0 (	)	0	0	0	1	1	0	.300
Mar 02	UNIVERSITY OF TULS	*3b	3	1	1	1	0	0	1	0	0	0	0 (	)	0	0	2	2	1	0	.304
Mar 03	UT ARLINGTON	*3b	2	0	0	0	0	0	0	0	0	0	0 (	)	0	0	1	3	3	0	.280
Mar 03	NICHOLLS	*3b	3	0	1	0	0	0	0	0	0	0	0 (	)	0	0	1	1	4	0	.286
Mar 04	NICHOLLS	*3b	4	1	2	1	0	0	1	0	0	0	0 (	)	0	0	2	0	1	0	.312
Mar 04	UT ARLINGTON	*3b	4	1	1	0	0	0	0	0	0	0	0 (	)	0	0	1	2	1	1	.306
Mar 10	CHARLOTTE-1	*3b	2	0	0	Õ	0	0	Õ	1	0	Õ	0 (	)	ŏ	0	Ó	ō	2	1	.289
Mar 10	CHARLOTTE-2	*3b	3	0	1	Õ.	Õ	0	0	0	Õ	Õ	0 (	)	Õ	0	Õ	1	1	1	.293
Mar 11	CHARLOTTE	*3b	2	0	Ó	Õ	Õ	0	0	0	0	Õ	0		Ŏ	Õ	Õ	0	Ó	Ó	.279
Mar 13	PACIFIC	*3b	3	0	1	Õ	Õ	0	Õ	Õ	1	Õ	0 1	)	Õ	0	1	2	4	ŏ	283
Mar 13	UCONN	*3b	2	0	Ó	Õ	Õ	0	Õ	1	Ó	Õ	0	)	ŏ	Ő.	1	1	0	0	.271
Mar 14	IOWA STATE-1	*3b	5	Õ	Õ	Õ	Õ	0	0	Ó	Õ	Õ	Õ	1	ñ	0	0	1	1	Õ	.260
Mar 14	IOWA STATE-2	*3b	3	0	0	ñ	Õ	0	Õ	0	0	Õ	0 (		Õ	0	1	1	1	2	.245
Mar 17	at UTSA-1	*3b	3	ŏ	1	1	1	Õ	ŏ	ŏ	Õ	Õ		1	ŏ	Õ	1	Ó	1	ō	250
Mar 17	at UTSA-2	*3b	ž	Õ	Ó	Ó	Ó	o.	ŏ	ŏ	0	ő	0		ŏ	Ö	1	0	1	1	.241
Mar 20	at Baylor	*3b	5	Õ	1	ŏ	ŏ	Õ	ň	ŏ	ő	1		)	ŏ	Õ	1	Õ	1	Ó	250
Mar 24	LA TECH-1	*3b	3	1	1	1	ŏ	0	1	ŏ	Ö	Ó		Ó	ŏ	0	n	2	1	1	.254
Mar 24	LA TECH-2	*3b	2	1	1	1	ŏ	Õ	ó	ŏ	Õ	ŏ	100	í	ŏ	Õ	ĭ	1	3	Ó	262
Mar 25	LA TECH	*3b	2	0	1	0	ŏ	ñ	ŏ	Ö	0	ő			ŏ	0	Ó	2	3	1	.265
Mar 28	TEXAS SOUTHERN-1	*3b	2	0	ó	ň	ŏ	0	ŏ	ŏ	1	ň		í	ň	ň	ň	ñ	ň	ó	.257
Mar 30	at Florida Atlantic-1	*3b	2	ŏ	1	ň	ő	0	ŏ	ő	0	1	_	)	0	0	Ö	1	1	ő	.260
Mar 30	at Florida Atlantic-2	*3b	2	0	'n	Ŏ	0	0	ő	ŭ	0	ó	-	,	ŏ	Ö	0	4	1	1	250
Mar 31	at Florida Atlantic	*3b	2	0	0	0	0	ő	0	ŏ	0	0		í	0	0	1	2	2	0	.241
		777	0	0	0	0	ŏ	0	0	0	0	0	0		0	0	ó	2	ő	ŏ	241
Apr 04	SAM HOUSTON STAT	pr	- 1	0	_	0	0	0	U	V	0	0			_	0		0		_	
Apr 07	at Mississippi Valley	*3b	1	0	0	0	0	0	0	0	0	0	100		0	0	0	0	0	0	.237
Apr 08 Totals	at Mississippi Valley-1	*3b	83	10	19	8	4	1	3	3	0	2	2	1	0	0	15	28	47	12	.229
rotals		32gs	83	10	19	ŏ	- 1	- 54	3	3	0	2	2		U.	U	10	28	41	12	.229

On base pct. .273 • Slugging pct. .373

Year	avg	gp-ga	ab	r:	h	2b	3b	hr	rbi	tb	alg%	bb	hbp	80	gdp	ob%	af	ah	ab-att	ро	а	8	fid%
2016	.292	54-53	161	20	47	10	0	5	28	72	.447	7	7	35	0	.347	1	2	6-9	40	72	6	.949
2017	.234	55-51	141	16	33	9	1	4	23	56	.397	9	9	38	0	.317	2	2	6-8	54	94	11	.931
2018	.229	35-32	83	10	19	1	1	3	8	31	.373	3	2	15	0	.273	0	4	6-8	28	47	12	.862
TOTAL	.257	144-136	385	46	99	20	2	12	59	159	.413	19	18	88	0	.320	3	8	18-25	122	213	29	.920



Maria Priest

Pitcher/Infield

Fr. ▶ 5-9 ▶ R/R Stonewall, OK ▶ (Latta HS)

- Leads the team in saves (2), games finished (11) and HR allowed (14)
- Made 17 starts and nine relief appearances for the Mean Green
- Tied for the most saves by a freshman pitcher in program history

Date Feb 08	Opponent of LIL Manyon	GS	2.0	H 10	<b>R</b> 9	ER 3	BB	SO.	2B 3	3B 0	HR 0	WP 0	BK I	нвр	IBB 0	Score 10-12	W-L 0-1	Sv	ERA 10.50	NP
	at UL Monroe			5	3	1	4	2	3	-	-	_	0			4-5	0-1	0		
Feb 08	vs Central Arkansas		3.2	0	3	1	- 1	3	0	0	0	0	0	0	0			Ų	4.94	-
Feb 09	vs UT Martin		2.1	3	U	0	Ů.	U	0	0	U	U	0	U	0	5-2	0-2	1	3.50	
Feb 16	vs Bowling Green		3.2	2	2	0	0	3	0	0	0	0	0	0	0	2-3	0-3	1	2.40	
Feb 16	vs Rhode Island		3.0	4	2	2	3	5	0	0	0	1	0	0	0	7-5	0-3	1	2.86	
Feb 17	vs Mount St. Mary's	*	7.0	7	2	2	2	3	1	1	0	0	0	2	0	6-2	1-3	1	2.58	98
Feb 24	PRAIRIE VIEW A&M	ż	7.0	4	0	0	0	6	1.	0	0	0	0	0	0	7-0	2-3	1	1.95	100
Feb 25	GRAMBLING		4.0	7	3	2	1	3	0	0	1	0	0	1	0	14-3	3-3	1	2.14	59
Feb 25	PRAIRIE VIEW A&M		1.0	0	0	0	0	1	0	0	0	0	0	0	0	3-2	4-3	1	2.08	12
Mar 02	UNIVERSITY OF TULS	*	7.1	7	4	2	1	4	4	0	0	1	0	0	0	3-4	4-4	1	2.05	106
Mar 03	NICHOLLS	*	6.1	9	5	5	0	0	4	Õ	0	0	0	0	0	1-6	4-5	1	2.51	70
Mar 04	NICHOLLS		1.1	4	5	5	1	1	0	0	1	1	0	Õ	0	7-10	4-6	1	3.16	
Mar 04	UT ARLINGTON	*	8.0	10	õ	4	1	2	1	Õ	1	ò	Õ	1	Õ	9-8	5-6	1	3.21	132
Mar 10	CHARLOTTE-2		6.0	7	5	5	1	2	2	0	2	ñ	ñ	Ó	Ö	4-7	5-7	1	3.46	
Mar 11	CHARLOTTE		4.0	5	1	1	2	1	1	0	ń	ő	0	ň	ŏ	0-4	5-7	- 1	3.36	
Mar 13	PACIFIC		4.0	13	8	8	4	4	4	0	2	0	0	0	ŏ	4-10	5-8	4	3.96	104
					0	9	2	- 1	1	0	4	4	0	4	Ů,			4		
Mar 14	IOWA STATE-2		7.0	8	0	4	3	1	3	0	Ü	1	0	1	0	9-6	6-8	1	3.97	119
Mar 17	at UTSA-2		5.1	9	8	1	1	2	2	U	2	0	0	1	0	6-9	6-9		4.30	
Mar 24	LA TECH-1		1.0	0	0	0	0	0	0	0	0	0	0	0	0	6-2	6-9	1	4.25	8
Mar 24	LA TECH-2		6.0	7	3	2	2	- 1	2	- 1	0	0	0	0	0	4-3	7-9	1	4.12	97
Mar 25	LA TECH		6.2	6	2	1	3	3	1	0	1	0	0	0	0	9-7	8-9	1	3.91	106
Mar 28	TEXAS SOUTHERN-1		3.0	1	0	0	0	2	0	0	0	0	0	0	0	7-0	8-9	2	3.79	33
Mar 30	at Florida Atlantic-2	2	0.2	7	8	8	1	0	0	0	2	0	0	0	0	4-12	8-10	2	4.33	34
Apr 04	SAM HOUSTON STAT	*	7.0	7	4	2	1	2	2	0	0	1	0	0	0	3-4	8-11	2	4.17	99
Apr 08	at Mississippi Valley-1	*	6.0	2	0	0	3	4	1	0	0	0	0	0	0	9-0	9-11	2	3.95	90
Apr 11	HOUSTON BAPTIST	*	5.0	9	5	5	4	2	1	0	2	Ö	0	0	0	9-5	10-11	2	4.08	100
Totals		17	118.1	153	93	69	34	53	30	2	14	5	0	6		152-131		2	4.08	-

Year	ега	W-1	app	ga	cg	aho	SV	ip	h	г	er	bb	80	2b	3b	hr	bf	bavg	wp	hbp	bk	8fa	aha
2018	4.08	10-11	26	17	6	2/1	2	118.1	153	93	69	34	53	30	2	14	566	.301	5	6	0	2	14
TOTAL	4.08	10-11	26	17	6	2/1	2	118.1	153	93	69	34	53	30	2	14	566	.301	5	6	0	2	14

#GMG 26 @MeanGreenSB ® \*\* II



Sam Rea

## First Base

Jr. ▶ 5-6 ▶ L/L Scottsdale, AZ ▶ (Phoenix College)

- Second to Hanna Rebar on the team with eight home runs
- Reached base safely in six straight games with a hit in four straight
- Started 17 of the last 19 games for the Mean Green at DH/1B

Date Feb 08	Opponent at UL Monroe	Pos *dh	AB 4	<b>R</b>	Н	RBI	2B 0	3B 0	HR 0	BB 0	SB 0	CS 0	<b>НВР</b>	SAC 0	SF 0	GDP 0	K	PO 0	A 0	E 0	Avg .000
Feb 09	vs UT Martin	*1b	3	1	1	2	ŏ	ő	1	0	0	ő	ő	ő	ő	ő	4	9	0	0	.143
Feb 16		*1b	3	0	0	2	Ö	0	0	1	ő	ŏ	0	ő	0	ŏ	2	10	Ö	ő	
	vs Bowling Green		3	0	0	Ü	_	0	0		_	_	_		0	0	4	-	_	_	.100
Feb 16	vs Rhode Island	ph		0	0	0	0	0	0	0	0	0	0	0	0	0	1	0	0	0	.091
Feb 17	vs Mount St. Mary's	ph	1	U	0	U	Ü	U	U	0	U	U	U	0	0	U	Ų	U	U	0	.083
Feb 18	at Elon	*dh	3	0	0	Ü	0	0	0	0	0	0	0	0	0	0	1	0	0	0	.067
Feb 24	GRAMBLING	*1b	2	0	0	0	0	0	0	0	0	0	0	0	0	0	0	0	0	0	.059
Feb 25	PRAIRIE VIEW A&M	*1b	3	0	0	0	0	0	0	0	0	0	0	0	0	0	0	9	0	0	.050
Mar 03	UT ARLINGTON	ph	1	0	0	0	0	0	0	0	0	0	0	0	0	0	0	0	0	0	.048
Mar 03	NICHOLLS	*1b	2	0	0	0	0	0	0	0	0	0	1	0	0	0	1	11	0	0	.043
Mar 11	CHARLOTTE	ph	1	0	0	0	0	0	0	0	0	0	0	0	0	0	1	0	0	0	.042
Mar 13	PACIFIC	ph/dh	2	0	1	0	0	0	0	0	0	0	0	0	0	0	0	0	0	0	.077
Mar 13	UCONN	*dh	1	1	1	1	0	0	1	0	0	0	0	0	0	0	0	0	0	0	.111
Mar 14	IOWA STATE-1	*dh	3	1	1	2	0	0	1	0	0	0	0	0	0	0	0	0	0	0	.133
Mar 14	IOWA STATE-2	*dh	3	0	2	1	0	0	0	0	1	0	0	0	0	0	0	0	0	0	.182
Mar 17	at UTSA-1	*dh	3	0	0	0	0	0	0	0	0	0	0	0	0	0	0	0	0	0	.167
Mar 17	at UTSA-2	*dh	3	2	2	3	0	0	2	0	0	0	0	0	0	0	1	0	0	0	.205
Mar 18	at UTSA	*dh	2	1	1	1	0	0	1	1	0	0	0	0	0	0	0	0	0	0	.220
Mar 20	at Baylor	*dh	2	0	0	0	0	0	0	0	0	0	0	0	0	0	2	0	0	0	.209
Mar 24	LA TÉCH-1	*dh	2	0	0	0	0	0	0	0	0	0	0	0	0	0	2	0	0	0	.200
Mar 24	LA TECH-2	ph	1	0	0	Õ	Õ	0	Õ	Ō	ŏ	Õ	0	0	Õ	Õ	ō	0	0	Õ.	.196
Mar 25	LA TECH	*dh	4	1	2	5	Ö	0	1	Ö	Õ	Õ	Ö	Ö	0	ő	1	Õ	0	0	.220
Mar 28	TEXAS SOUTHERN-1	*dh/1b	3	0	ō	ŏ	ŏ	ň	0	ŏ	ő	ŏ	Ö	ŏ	Õ	ŏ	1	6	ő	1	.208
Mar 30	at Florida Atlantic-1	*dh	3	ñ	0	ő	Ö	Õ	ñ	ő	Ö	ŏ	Ö	0	ñ	ŏ	1	Õ	0	Ó	.196
Mar 30	at Florida Atlantic-2	*dh	2	ň	1	ŏ	ŏ	Õ	ŏ	ŏ	ŏ	ŏ	Ö	ŏ	Õ	ŏ	ó	Õ	ő	ŏ	.207
Mar 31	at Florida Atlantic	*dh	2	ñ	n	ŏ	ŏ	ň	ň	1	ŏ	ň	ŏ	ő	n	ŏ	ň	ŏ	0	ŏ	.200
Apr 04	SAM HOUSTON STAT	*1b	2	1	1	1	ŏ	ň	1	0	ŏ	ň	ň	ŏ	0	ŏ	ŏ	11	ő	1	.206
Apr 07		*dh	1	Ó	4	ń	ő	0	0	0	4	ŏ	ő	ő	0	0	ŏ	0	0	0	.219
Apr 00	at Mississippi Valley	*1b	4	0	4	Ů,	ŭ	0	0	0	0	ŭ	0	0	0	Ů,	2	2	1	1	.221
Apr 08	at Mississippi Valley-2		2	0	- 4	4	4	0	0	0	V	V	U	-	0	Ü	2		4	- 1	
Apr 11	HOUSTON BAPTIST	*1b	71	8	16	17	4	0	8	3	2	0	1	0	0	0	18	63	2	3	.225
Totals		24gs	11	0	10	17		U	0	3	2	U	1	U	U	U	10	03	2	3	.220

On base pct. .267 • Slugging pct. .577

Year	avg	gp-gs	ab	г	h	2b	3b	hr	rbi	tb	alg%	bb	hbp	80	gdp	ob%	8f	ah	ab-att	ро	3	.0	fid%
2018	.225	30-24	71	8	16	1	0	8	17	41	.577	3	1	18	0	.267	0	0	2-2	63	2	3	.956
TOTAL	.225	30-24	71	8	16	1	0	8	17	41	.577	3	1	18	0	.267	0	0	2-2	63	2	3	.956



# Hanna Rebar

## Outfield

So. ► 5-8 ► R/R San Antonio HS ► (Stephen F. Austin)

- Leads the team in slugging % (.667), home runs (10) and walks (14)
- Batting .714 (5-7) with four runs, four RBI in her last three games
- Eighth player in program history to hit double-digit HR in a season


Date	Opponent	Pos	AB	R	н	RBI	2B	3B	HR	ВВ	SB	CS	HBP SAC	· cr	GDP	K	РО	Α	Е	Avg
Feb 08	at UL Monroe	*of	4	1	1	1	0	0	1	0	0	0	0 (			ô	1	ô	ō	.250
Feb 08	vs Central Arkansas	*of	3	1	- 1	Ó	ŏ	ŏ	Ó	Õ	1	Õ	0 0			2	1	Ö	0	.286
Feb 09	vs UT Martin	*of	2	- 1	1	1	ŏ	ŏ	1	1	Ó	ŏ	0 0			ō	1	ő	ő	.333
Feb 16	vs Bowling Green	*of	3	0	- 1	Ó	ŏ	ŏ	0	- 1	ő	ŏ	0 0		_	ő	Ó	ŏ	Õ	.333
Feb 16	vs Rhode Island	*of	2	0	o	ŏ	ő	ő	0	- 4	0	ŏ	0 0			1	0	ő	0	.267
Feb 17	vs Mount St. Mary's	*of	2	4	0	0	ő	ő	0	- 1	0	ő	0 0			0	1	0	0	.235
			2	-		0			0											
Feb 18	at Elon	*of	4	U	0	U	0	0	U	U	0	0	0 (			0	3	0	0	.211
Feb 24	PRAIRIE VIEW A&M	*dh	1		1	2	0	0		1	0	0	0 (			0	0	0	0	.250
Feb 24	GRAMBLING	*of	3	1	2	3	0	0	1	0	0	0	0 (			0	2	0	0	.304
Feb 25	GRAMBLING	*of	3	1	0	1	0	0	0	0	0	0	0 (			0	1	0	0	.269
Feb 25	PRAIRIE VIEW A&M	*dh/of	1	0	0	1	0	0	0	0	0	0	0		0	0	0	0	0	.259
Mar 02	UNIVERSITY OF TULS	*of	3	0	0	0	0	0	0	0	1	0	0 (			1	0	0	0	.233
Mar 03	UT ARLINGTON	*of	1	0	1	0	0	0	0	1	0	0	0 (	) (	0 (	0	1	0	0	.258
Mar 03	NICHOLLS	*of	3	1	1	1	0	0	1	0	0	0	0 (	) (	0 (	0	1	0	0	.265
Mar 04	NICHOLLS	*of	4	1	1	4	0	0	1	0	0	0	0 (	) (	0	0	1	0	0	.263
Mar 04	UT ARLINGTON	*of	3	1	2	2	0	0	1	1	0	0	0 (	) (	0	0	0	0	0	.293
Mar 10	CHARLOTTE-1	*of	3	0	1	0	Ō	0	0	0	0	0	0 (	) (	0	2	0	0	0	.295
Mar 10	CHARLOTTE-2	*of/p	3	1	1	1	1	0	0	0	0	Ō	0 (	) (	0	ō	2	0	0	.298
Mar 11	CHARLOTTE	*of	3	0	0	Ó	Ó	ŏ	Õ	Õ	Õ	ŏ	Ŏ i			ŏ	2	Õ	0	.280
Mar 13	PACIFIC	*of	3	o.	3	2	ő	ŏ	0	1	0	Õ	0 (			0	1	Ö	1	.321
Mar 13	UCONN	*of	3	ň	Ö	ō	ŏ	ŏ	ŏ	0	ő	ŏ	ŏ i			1	2	ŏ	Ó	304
Mar 14	IOWA STATE-1	*of/o	3	0	Ö	ŏ	ŏ	ŏ	ő	Ő.	ŏ	ŏ	ő i			- 1	1	ŏ	Õ	.288
Mar 14	IOWA STATE-2	*of	4	1	3	2	ő	0	1	0	0	ŏ	0 0		A STATE OF THE PARTY OF THE PAR	4	4	ő	0	317
Mar 17	at UTSA-1	*of	2	0	0	0	ő	_	0	1	0	ő	0 0		_	2	1	ő	0	.303
	at UTSA-2		3	1	1	0	ő	0		0	ő		0			4	3		0	.304
Mar 17		*of	3		- 1	_	-	0	0	0	_	0						0	1	
Mar 18	at UTSA	*of	3	0	1	0	0	0	0	0	0	0	0 (			0	3	0	35783	.306
Mar 20	at Baylor	*of	3	0	0	0	0	0	0	0	0	0	0 (			0	2	0	0	.293
Mar 24	LA TÉCH-1	*of	3		- 1	1	0	0	1	0	0	0	0 (			1	0	0	0	.295
Mar 24	LA TECH-2	*of	1	1	0	0	0	0	0	2	0	0	0 (			0	1	0	0	.291
Mar 25	LA TECH	*of	2	1	1	1	0	0	0	1	0	0	0 (			0	1	0	0	.296
Mar 28	TEXAS SOUTHERN-1	*of	1	0	0	1	0	0	0	1	0	0	0 (			0	0	0	0	.293
Mar 30	at Florida Atlantic-1	*of	3	0	1	0	0	0	0	0	0	0	0 (	) (	0 (	0	3	0	0	.294
Mar 30	at Florida Atlantic-2	*of	2	0	0	0	0	0	0	0	0	0	0 (	) (	0 (	1	2	0	0	.287
Mar 31	at Florida Atlantic	*of	2	0	2	0	0	0	0	0	0	0	0	(	0 (	0	2	0	0	.303
Apr 04	SAM HOUSTON STAT	*of	3	0	0	0	0	0	0	0	0	0	0 (	) (	0	1	2	0	0	.293
Apr 07	at Mississippi Valley	*of	1	1	1	2	1	0	0	0	1	0	0 (	) (	0	0	ō	0	0	.301
Apr 08	at Mississippi Valley-1	*of	3	1	2	ō	Ó	1	0	1	1	ŏ	0 (			1	2	0	Õ	.312
Apr 11	HOUSTON BAPTIST	*dh	3	2	2	2	ŏ	0	1	0	Ó	0	0 (		_	1	ō	0	0	.323
Totals		38gs	99	20	32	28	2	1	10	14	4	Ö			1	17	45	0	2	.323

On base pct. .404 · Slugging pct. .667

## #8 REBAR, Hanna - 2 appearances (All games)

	Mar 10 Mar 14 Totals	Opponent CHARLO IOWA ST	TTE-2		GS 0	0.1 0.1 0.2	0	0 0 0	0 0 0	0 0 0	0 1 1	2B 0 0	3B 0 0	0 0	WP 0 1	0 0	( HBP ( ) 0 ( ) 0	0 0 0	Score 4-7 3-7 7-14		W-L 0-0 0-0 0-0	0 0 0	0.00 0.00 0.00	NP 3 6		
Year		avg	gp-gs	ab	г	h	2b	3b	hr	rbi	tb	alg?	<b>%</b>	bb	hbp	80	gdp	ob%	s af	ah	ab-at		ро	а	0	fid%
2017		.213	51-46	122	19	26	3	0	5	20	44	.36	1	21	2	36	0	.338	3 0	3	3-5		55	0	2	.965
2018		.323	38-38	99	20	32	2	1	10	28	66	.66	7	14	0	17	1	.404	1 1	2	4-4		45	0	2	.957
TOTAL		.262	89-84	221	39	58	5	1	15	48	110	.49	8	35	2	53	1	.367	1	5	7-9		100	0	4	.962
Year		era	w-L	арр	ga	cg	sho	sv		ip	h	r	өг	bb	80	21	b 3b	) hi	ř	bf	bavg	wp	hbp	bk	afa	sha
2018		0.00	0-0	2	0	0	0/0	0	- (	0.2	0	0	0	0	1	(	0 0	) (	)	3	.000	1	0	0	0	0
TOTAL		0.00	0-0	2	0	0	0/0	0	(	).2	0	0	0	0	1	(	0 0	) (	)	3	.000	1	0	0	0	0

#GMG 28 @MeanGreenSB ® \*\* II



# Hope Trautwein


## Pitcher

Fr. ▶ 5-11 ▶ R/R
Pflugerville, TX ▶ (Hendrickson HS)

- Leads the team in ERA (2.31), opposing BA (.242) and wins (12)
- Has 0 ER in her last 29 IP; 5-0, 42 strikeouts, 0.62 WHIP in that span
- Her 122 strikeouts are the 3rd most by a freshman in program history

Date Feb 08	Opponent at UL Monroe	GS	IP 4.0	H 2	R 3	ER 3	BB 4	SO 1	2B 0	3B 0	HR 0	WP	BK H	IBP 0	IBB 0	Score 10-12	W-L 0-0	Sv 0	ERA 5.25	NP
Feb 08	vs Central Arkansas	*	2.2	4	2	2	0	3	2	1	0	Ó	0	1	0	4-5	0-0	0	5.25	
Feb 09	vs UT Martin	*	4.2	7	5	2	2	5	1	0	1	ő	0	ó	Ö	5-2	1-0	ŏ	4.32	100
Feb 16	vs Bowling Green	*	5.1	5	1	1	0	7	3	0	0	0	0	0	0	2-3	1-0	Õ	3.36	88
Feb 16	vs Rhode Island		3.0	3	1	0	2	1	2	0	ŏ	0	0	ŏ	Ö	7-5	2-0	ŏ	2.85	71
Feb 18	at Elon	*	6.0	9	6	6	1	4	2	1	0	1	0	2	0	1-6	2-1	Ö	3.82	121
	GRAMBLING			2	4	4	- 1	13	0	0	4	,	0	0	V	3-1	3-1	- 120		98
Feb 24			7.0		1	- 1	1		U	0	1	0	0	U	U			0	3.21	
Feb 25	PRAIRIE VIEW A&M		2.0	2	2	2	3	2	0	0	1	U	0	U	0	3-2	3-1	Ü	3.43	51
Mar 02	UNIVERSITY OF TULS	0.5	0.2	0	0	0	U	2	0	0	0	1	0	0	0	3-4	3-1	0	3.37	14
Mar 03	UT ARLINGTON		4.1	1	3	3	0	4	0	1	0	1	0	1	0	0-10	3-2	0	3.53	100
Mar 03	NICHOLLS		0.2	1	1	1	0	2	0	0	1	0	0	0	0	1-6	3-2	0	3.64	12
Mar 04	NICHOLLS		3.2	5	2	2	0	5	2	0	0	0	0	1	0	7-10	3-2	0	3.66	69
Mar 10	CHARLOTTE-1	*	7.0	6	0	0	1	5	2	0	0	0	0	0	0	1-0	4-2	0	3.16	114
Mar 10	CHARLOTTE-2		0.2	2	2	- 1	1	0	1	0	0	0	0	0	1	4-7	4-2	0	3.25	15
Mar 11	CHARLOTTE	*	3.0	6	3	3	3	1	0	0	0	0	0	0	0	0-4	4-3	0	3.46	86
Mar 13	UCONN	*	7.0	7	2	2	2	5	0	0	0	0	0	0	0	1-2	4-4	0	3.29	127
Mar 14	IOWA STATE-1	*	6.2	12	7	6	2	2	3	1	1	0	0	1	0	3-7	4-5	0	3.59	125
Mar 17	at UTSA-1	*	7.0	7	2	2	0	5	3	0	0	1	0	1	0	4-2	5-5	0	3.44	101
Mar 17	at UTSA-2		0.0	1	1	1	0	0	0	0	1	0	0	0	0	6-9	5-5	0	3.53	1
Mar 18	at UTSA	*	7.0	3	1	0	5	5	0	0	0	0	0	0	0	2-1	6-5	0	3.23	130
Mar 20	at Baylor	*	6.0	7	2	0	3	2	1	0	0	0	0	0	1	0-2	6-6	0	3.01	100
Mar 24	LA TÉCH-1	*	6.0	7	2	0	3	3	2	0	0	1	0	1	0	6-2	7-6	0	2.82	114
Mar 24	LA TECH-2		1.0	1	ō	0	1	0	ō	Õ	0	0	0	0	0	4-3	7-6	1	2.79	17
Mar 25	LA TECH	*	0.0	2	3	3	0	Õ	1	0	1	ű.	Ő.	1	Õ	9-7	7-6	1	3.01	14
Mar 28	TEXAS SOUTHERN-1	*	4.0	2	Õ	0	1	7	Ó	ŏ	ó	Õ	Õ	1	0	7-0	8-6	1	2.89	78
Mar 30	at Florida Atlantic-1	*	8.0	3	ñ	ő	5	9	Õ	ŏ	ñ	0	0	Ó	ŏ	1-0	9-6	1	2.67	130
Mar 31	at Florida Atlantic	*	7.0	, i	1	ő	1	7	1	0	ŏ	ŏ	ŏ	ŏ	ŏ	2-1	10-6	- 1	2.51	80
Apr 07	at Mississippi Valley	*	5.0	7	ó	Ö	1	10	0	ŏ	0	0	Ö	0	0	11-0	11-6	1	2.41	60
Apr 08	at Mississippi Valley-2		3.0	0	ő	ő	- 1	6	ŏ	0	ŏ	0	0	ŏ	0	7-4	12-6	- 1	2.35	44
Apr 11	HOUSTON BAPTIST		2.0	0	0	0	4	2	0	0	0	0	0	0	ŏ	9-5	12-6	2	2.31	37
Apr 11 Totals	HOUSTON DAFTIST	19	124.1	114	50	41	44	122	26	4	7	6	0	10	2	123-122	12-6	2	2.31	31
TOIRIS		19	124.1	114	00	41	44	122	20	*	1	O	U	10	4	120-122	12-0	2	2.31	

Year	era	W-I	app	ga	cg	sho	SV	ip	h	г	er	bb	80	2b	3b	hr	bf	bavg	wp	hbp	bk	afa	sha
2018	2.31	12-6	30	19	9	3/1	2	124.1	114	50	41	44	122	26	4	7	541	.242	6	10	0	2	13
TOTAL	2.31	12-6	30	19	9	3/1	2	124.1	114	50	41	44	122	26	4	7	541	.242	6	10	0	2	13



# Briana Valdez

## Infield

Fr. ▶ 5-4 ▶ R/R El Paso, TX ▶ (Eastlake HS)

- Recorded her first collegiate hit against Rhode Island on Feb. 16
- District 2-5A Co-MVP in 2017 and the District 2-5A Pitcher of the Year in 2016

Date	Opponent	Pos	AB	R	Н	RBI	2B	3B	HR	ВВ	SB	CS	HBP :	SAC	SF	GDP	K	PO	A	E	Avg
Feb 08	vs Central Arkansas	pr/3b	1	0	0	0	0	0	0	0	0	0	0	0	0	0	0	0	0	0	.000
Feb 16	vs Rhode Island	*3b	2	2	1	0	0	0	0	1	0	0	0	0	0	0	0	0	2	0	.333
Feb 18	at Elon	ph	0	0	0	0	0	0	0	1	0	0	0	0	0	0	0	0	0	0	.333
Feb 24	PRAIRIE VIEW A&M	3b	1	0	0	0	0	0	0	0	0	0	0	0	0	0	0	0	0	0	.250
Mar 03	UT ARLINGTON	ph	1	0	0	0	0	0	0	0	0	0	0	0	0	0	1	0	0	0	.200
Mar 13	PACIFIC	ph	1	0	0	0	0	0	0	0	0	0	0	0	0	0	1	0	0	0	.167
Mar 18	at UTSA	*3b	3	1	1	0	0	0	0	0	0	0	0	0	0	0	0	0	1	0	.222
Mar 28	TEXAS SOUTHERN-1	3b	1	0	0	0	0	0	0	0	0	0	0	0	0	0	1	0	1	0	.200
Mar 30	at Florida Atlantic-2	ph	0	1	0	0	0	0	0	0	0	0	1	0	0	0	0	0	0	0	.200
Apr 07	at Mississippi Valley	3b	2	1	0	0	0	0	0	1	0	0	0	0	0	0	0	0	0	1	.167
Apr 08	at Mississippi Valley-2	*3b	2	0	0	0	0	0	0	0	0	0	0	0	0	0	1	1	1	0	.143
Totals		3gs	14	5	2	0	0	0	0	3	0	0	- 1	0	0	0	4	1	5	1	.143

On base pct. .333 • Slugging pct. .143

Year	avg	gp-ga	ab	E	h	2b	3b	hr	rbi	tb	alg%	bb	hbp	80	gdp	ob%	8	- 8h	ab-att	ро	3	0	fid%
2018	.143	11-3	14	5	2	0	0	0	0	2	.143	3	1	4	0	.333	0	0	0-0	1	5	1	.857
TOTAL	.143	11-3	14	5	2	0	0	0	0	2	.143	3	1	4	0	.333	0	0	0-0	1	5	1	.857



# Kourtney Williams

# Utility

Fr. ▶ 5-2 ▶ R/R Keller, TX ▶ (Keller HS)

- Set or tied career single-game highs in hits (2), runs (2) and RBI (1) on two occasions vs. MVSU
- Went 5-for-8 (.625) with five runs, two RBI and two SB vs. MVSU

Date Feb 00	Opponent	Pos	AB	R	Н	RBI	2B	3B	HR	ВВ	SB	CS	HBP S	SAC	SF	GDP	K	PO	A	E	Avg
Feb 08	at UL Monroe	ph *2b	1	0	4	0	0	0	0	4	0	0	0	0	0	0	0	0	4	0	.000
Feb 09	vs UT Martin		4	4	- 1	0	0	0	Ü	- 1	0	Ų	0	0	V	0	Ü	0	1	Ü	.333
Feb 16	vs Bowling Green	*dh	5	1	0	0	0	0	Ů.	0	0	0	0	U	Ü	0	2	0	0	U	.125
Feb 17	vs Mount St. Mary's	*SS	3	0	- 1	1	0	0	0	0	0	- 0	0	0	0	0	0	1	3	0	.182
Feb 18	at Elon	ph	1	0	1	0	0	0	0	0	0	0	0	0	0	0	0	0	0	0	.250
Feb 24	PRAIRIE VIEW A&M	*2b	3	1	2	1	0	0	1	0	1	0	0	0	0	0	0	2	1	0	.333
Feb 24	GRAMBLING	*2b	3	0	0	0	0	0	0	0	0	0	0	0	0	0	0	1	0	0	.278
Feb 25	GRAMBLING	*2b/ss	3	1	0	1	0	0	0	0	0	0	0	0	0	0	0	1	2	1	.238
Mar 02	UNIVERSITY OF TULS	ph	0	0	0	0	0	0	0	1	1	0	0	0	0	0	0	0	0	0	.238
Mar 03	UT ARLINGTON	*2b	2	0	0	0	0	0	0	0	0	0	0	0	0	0	0	1	0	1	.217
Mar 04	NICHOLLS	ph	1	0	0	0	0	0	0	0	0	0	0	0	0	0	1	0	0	0	.208
Mar 10	CHARLOTTE-2	ph/2b	1	0	0	0	0	0	0	0	0	0	0	0	0	0	0	0	0	0	.200
Mar 13	PACIFIC	*2b	2	0	0	0	0	0	0	0	0	0	0	0	0	0	1	2	1	0	.185
Mar 13	UCONN	ph	0	0	0	0	0	0	0	0	0	0	0	1	0	0	0	0	0	0	.185
Mar 20	at Baylor	pr	0	0	0	0	0	0	0	0	0	0	0	0	0	0	0	0	0	0	.185
Mar 24	LA TÉCH-1	ph	0	Ō	0	0	0	0	Ō	0	0	0	Ō	1	0	0	0	0	0	0	.185
Mar 24	LA TECH-2	*2b	2	Õ	Õ	0	0	Õ	Õ	Õ	0	0	Õ	Ó	ō	0	0	Õ	2	1	.172
Mar 25	LA TECH	ph	õ	1	Õ	Õ	0	0	ŏ	ŏ	0	ñ	1	0	Õ	0	0	Õ	ō	Ó	.172
Mar 28	TEXAS SOUTHERN-1	2b	2	ò	ĭ	ŏ	Õ	ŏ	ŏ	ŏ	0	ŏ	Ó	ŏ	ŏ	ñ	0	1	1	ő	.194
Mar 30	at Florida Atlantic-2	pr/2b	1	ŏ	ó	ň	ñ	Õ	ŏ	ň	ň	ñ	ŏ	ő	ŏ	ň	0	ó	ó	ŏ	.188
Apr 04	SAM HOUSTON STAT	prizo	ó	ŏ	ň	ň	ñ	ŏ	ŏ	ŏ	0	ň	ŏ	ň	ň	ň	n	ŏ	ň	ň	.188
Apr 07		2b	3	2	2	1	0	0	ŏ	ŏ	1	0	ŏ	0	ŏ	ő	0	ŏ	1	ŏ	.229
Apr 08	at Mississippi Valley	*2b	4	5	5	4	0	0	ŏ	ŏ	4	0	ŏ	0	ň	0	4	1	4	ŏ	.256
Aprilo	at Mississippi Valley-1		4	4	4	0	0	0	ŭ	ŭ	0	0	0	0	4	0	0	,	1	V	
Apr 08	at Mississippi Valley-2	ph/dh	40	44	44	0	0	0	0	0	- 0	0	- 0	2	4	0	U	40	42	2	.275
Totals		10gs	40	11	11	5	0	U	1	2	4	U	1	2	1	0	5	10	13	3	.275

On base pct. .318 . Slugging pct. .350

Year	avg	gp-ga	ab	Г	h	2b	3b	hr	rbi	tb	alg%	bb	hbp	80	gdp	ob%	af	ah	ab-att	ро	3	0	fid%
2018	.275	24-10	40	11	11	0	0	1	5	14	.350	2	1	5	0	.318	1	2	4.4	10	13	3	.885
TOTAL	.275	24-10	40	11	11	0	0	1	5	14	.350	2	1	5	0	.318	1	2	4.4	10	13	3	.885

# SITUATION RECORDS

Score by innings	1	2	3	4	5	6	7	8	9	Total
North Texas	32	31	19	31	34	29	7	5	0	188
Opponents	26	14	20	20	31	25	26	4	1	167

Record when			
Overall	22-17	After 4 leading	14-2
Conference	8-4	trailing	2-9
Non-Conference	14-13	tied	6-6
Home games	12-10	After 5 leading	17-3
Away games	7-5	trailing	1-11
Neutral site	3-2	tied	2-2
Day games	19-13	After 6 leading	18-2
Night games	3-4	trailing	0-12
vs Left starter	1-1	tied	1-1
vs Right starter	21-16		
1-Run games	7-5	Hit 0 home runs	4-8
2-Run games	4-2	1 home run	8-5
5+Run games	5-5	2+ home runs	10-4
Extra innings	2-2		
Shutouts	6-3	Opponent 0 home runs	15-9
		1 home run	5-3
Scoring 0-2 runs	4-7	2+ HRs	2-5
3-5 runs	5-7		
6-9 runs	11-2	Made 0 errors	4-5
10+ runs	2-1	1 error	10-8
Onnonent 0 2 mins	14.2	2+ errors	8-4
Opponent 0-2 runs	14-2	0,000,000,000,000	<i>c</i> 0
3-5 runs	5-5	Opp. made 0 errors	6-9 7-4
6-9 runs 10+ runs	3-5 0-5	1 error 2+ errors	7-4 9-4
10+ 10115	0-3	2+ enois	9-4
Scored in 1st inning	10-4	Out-hit opponent	18-0
Opp. scored in 1st	5-5	Out-hit by opponent	4-15
Scores first	14-6	Hits are tied	0-2
Opp. scores first	8-11	This are tied	0 2
> P P - 2 - 2 - 2 - 1 - 2 - 1 - 2 - 1	<b>-</b>		

#### **Record when team scores:**

Runs	0	1	2	3	4	5	6	7	8	9	10+
W-L	0-3	2-3	2-1	2-3	2-4	1-0	2-1	4-1	0-0	5-0	2-1

## **Record when opponent scores:**

Duna					4		_	7	0	^	10.
Runs	U	1		3	4	2	Ö	/	ŏ	9	10+
W-L	6-0	3-0	5-2	2-1	1-3	2-1	1-2	1-2	1-0	0-1	0-5

## Record when leading after:

## Record when trailing after:

Inn.	1	2	3	4	5	6
W-L	4-5	5-5	3-7	2-9	1-11	0-12

## Record when tied after:

Current winning streak: 4 Longest winning streak: 5 Longest losing streak: 5

Home attendance : 4487 ( 22 dates avg = 203 ) Away attendance : 2525 ( 15 dates avg = 168 ) Total attendance: 7012 ( 37 dates avg = 189 )

#GMG @MeanGreenSB ®® n

# **TEAM ANALYSIS**

	ŀ		vs left		varight		w/r	unners	w/l	hases	empty	w/l	pasesl	oaded		asle	adoff	fly	gnd	fly/
Player	h	ab	avo	h a			ab	avg	1 1 1 1 1 1 1	ab	avg	100	ab	avg	rch	ops	pct	out	out	gnd
16 BLAGG, Grace	Ö	0	.000	2	9 .222	2	6	.333	0	3	.000	1	1	1.000	0	2	.000	2	4	0.5
4 CLARK, Katie	3		.500	42 1		16	_	.410	29	78	372	1	5	.200	23		.434	30	34	0.9
		2	.000		52 .258	8	37	.216	8	27	.296	Ó	3	.000	4		.400	14	21	0.7
5 GASTELO, Sally	0	2																		
14 GERECKE, Hannah	1	2	.500		53 .245	5		.179	9	27	.333	0	700	.000	2	8	.250	20	13	1.5
0GRAHMANN, Camille	0	2	.000		48 .271	3	20	.150	10	30	.333	0	1	.000	13		.650	9	20	0.4
6 GREGORY, Lacy	2	6	.333	32 10	07 .299	21	57	.368	13	56	.232	2	6	.333	13	25	.520	37	35	1.1
2 GREGORY, Lindsay	2	7	.286	29 9	94 .309	15	45	.333	16	56	.286	2	3	.667	7	20	.350	40	24	1.7
9 HOLGUIN, Miranda	0	1	.000	2 '	15 .133	2		.286	0	9	.000	0	1	.000	2		.400	4	2	2.0
21 MAKAWE, Rhylie	1	4	.250		31 .321	18	47	.383	9	38	.237	2	5	.400	10	24	.417	25	23	1.1
11 OCHOTNICKI, Nicole	2	8	.250	34 10		19		.317	17	56	.304	1	4	.250	8	16	.500	30	40	0.8
	2	4	.500		79 .215	7			12	38	.316	- 1	5	.200	6	15		23	28	
3 PERELLA, Harley								.156	-			- 1					.400			0.8
18 REA, Sam	2	5	.400		66 .212	9	37	.243	7	34	.206	1	2	.500	5		.333	15	20	0.8
8 REBAR, Hanna	0	3	.000	32 9	96 .333	19	47	.404	13	52	.250	2	5	.400	13	26	.500	31	19	1.6
17 VALDEZ, Briana	0	0	.000	2 1	14 . 143	1	4	.250	1	10	.100	0	2	.000	3	6	.500	3	4	0.8
15 WILLIAMS, Kourtney	0	3	.000		37 .297	7	27	.259	4	13	.308	0	5	.000	4	10	.400	13	13	1.0
Totals	15	53	.283		80 291	152		300	148	527	281	13	51	.255	113		.443	296	300	1.0
Control to the control of the contro	200		77211	OF THE PARTY	0.00 SEC.10	5 50.00		100.000	300		14.75		35.53	75.55		1	2000	7873		
Opponents	0	0	.000	299 10	79 277	152	547	.278	147	532	.276	10	28	.357	88	263	.335	279	305	0.9
			U.		v/runners		77.707	ron3rd					000000000000000000000000000000000000000	ccess	100	rnrs				
	1	pinch	nitting	insc	oringpos		andL	T2 out		with	2outs		advru	nners	out	adv	rnrs	rch	rch	
Player	h	_	avg		ab avg	rbi	ops	pct	h	ab	avg	adv	ops	pct	rbi	w/out	lob	err	fc	kl
16 BLAGG, Grace	0	3	.000	2	6 .333	1	1	1.000	1	4	.250	6	9	.667	1	4	4	1	0	1
4 CLARK, Katie	1	1	1.000	12 2	26 .462	4	7	.571	13	30	.433	26	47	.553	5	9	20	4	5	3
5 GASTELO, Sally	1	9	.111		25 .200	2	7	.286	7	26	.269	15	39	.385	5	2	12	3	4	1
14 GERECKE, Hannah	1	3	.333		19 .105	Ĩ	4	.250	4	21	.190	15	34	.441	1		20	2	3	5
0GRAHMANN, Camille	1	2	.500		15 .133	0	1	.000	2	19	.105	9	26	346	0	6	20	3	1	5
	0				10 .135		0	.625					66				31		1.0	
6 GREGORY, Lacy	0	0	.000			5			11	49	.224	34		.515	11	11		5	1	2
2 GREGORY, Lindsay	0	0	.000		31 .323	5	10	.500	10	27	.370	26	55	.473	6	13	14	2	1	6
9 HOLGUIN, Miranda	0	0	.000	2	6 .333	1	4	.250	1	4	.250	3	7	.429	1	0	2	4	0	2
21 MAKAWE, Rhylie	1	1	1.000	12 2	28 .429	4	7	.571	9	29	.310	30	56	.536	6	6	24	2	3	4
11 OCHOTNICKI, Nicole	0	0	.000	13	38 .342	5	11	.455	11	35	.314	43	75	.573	8	20	11	3	6	3
3 PERELLA, Harley	0	0	.000		33 .182	0		.000	7	30	.233	19	50	.380	4		27	1	5	2
18 REA, Sam	1	6	.167		23 .261	2		.667	4	24	.167	17	39	.436	4		19	2	5	7
	Ó	Ö	.000		34 .441	6	11	.545	11	35	314	26	52	.500	4		17	3	1	6
8 REBAR, Hanna																		1		
17 VALDEZ, Briana	0	2	.000	0	3 .000	0		.000	0	0	.000	3	6	.500	0		0		0	- 1
15 WILLIAMS, Kourtney	2	5	.400	6 2	21 .286	3	6	.500	3	13	.231	17	31	.548	2	6	19	1	4	1
Totals	8	32	.250		48 .310	A.105		.453	94	346	272	289	592	.488	58		246	37	39	49
Opponents	6	28	.214	103 3	75 275	35	73	479	95	354	.261	284	613	.463	66	87	271	41	32	53
Diamer			vs left	b =1	varight			nners			mpty	rah -	vslea			with 2 c			ind fl	
Player	9	ab	avg	1 al		20	54	.370	h	41	.293	rch o		/20	h 15		avg /			d gdp
12LINDSEY, Ally		22	.409	23 7									21	.429			417	27		2 0
20 PRIEST, Maria		144	.292	111 36		79 2		.294	74 2		.308	43 1		.368	38 1		233		198 0	
8 REBAR, Hanna	0	0	.000	0		0	3	.000	0	0	.000	0	0	.000			000	0	2 0	
7 TRAUTWEIN, Hope	51	157	.325	63 31	5 .200	53 2	221	.240	61 2	51	.243	36 1	25	.288	42 1	62	259	158	83 1	.9 0
Totals	102	323	.316	197 75	6 .261	152	547	278	147	532	.276	88	263	.335	95 3	364	261	279	305 0	.9 0
Opponents	39	160	.244	261 87	3 .299	152	506	.300	148	527	.281	113	255	.443	94 3	346	.272	296	300 1	.0 3
Player ap	gs	ip/ap			*er/g *b			k/bb *					*go/g			att	pct			
12LINDSEY, Ally 12		1.8			6.46 5		88.8			0.32	0.97	8.72	7.11		3		.500			
20 PRIEST, Maria 26	17	4.5	5 9.0	5 5.50	4.08 2	.01 3	3.14	1.6	1.77	0.12	0.83	5.56	11.71	33.48	12	14	857			
8 REBAR, Hanna 2		0.3					.50			0.00	0.00			31.50	0		.000			
7TRAUTWEIN, Hope 30		4.1					.87			0.23	0.39	8.90		30.46			786			
Totals 39		6.7					.97			0.23	0.63	7.37	8.06				765			
Opponents 39		6.5					.20			0.10	1.25	8.07		32.40			859			
	1/4	- D	O 0 0	3.15	4/11 /	4.) 4	///	1	1 10	11 /1	1.7.3	0.07	0.10	34.13	333	64	0.23			

# **MISCELLANEOUS STATS**

Longest Winning Streak......11 games February 9-23, 2014 Longest Losing Streak ......14 games (twice) Feb. 16-March 6, 2007 April 13-May 7, 2016 Largest Margin of Victory......18 runs vs. Prairie View A&M, 18-0 Largest Margin of Defeat ......14 runs vs. Middle Tennessee (4/18/2004) Longest Game Played (innings)......13 vs. Trov (5/9/08) Home Runs In One Inning......3 last vs. Iowa State (3/14/18) in the fourth inning Most Hits In A Doubleheader ...... 31 vs. Northwestern State (4/2/08) Most Doubles In A Doubleheader ...... 10 vs. Northwestern State (4/2/08) Back-to-Back Triples In a Single Game Middle Tennessee (4/14/06)

Home Run in First Hit of Season

Susan Waters vs. Texas A&M (2/4/04)

Jessica Lynn vs. UTA (3/17/09)

Caitlin Grimes vs. Sam Houston (2/11/12)

Sarah McGann vs. Memphis (2/9/13)

Taylor Schoblocher vs. Texas Southern (2/6/15)

Kelli Schkade at Arizona (2/12/16)

Hanna Rebar vs. UMass Lowell (2/12/17)

Hanna Rebar at Louisiana Monroe (2/8/18)

#### Most Home Runs In A Single Game

4; vs. James Madison; Feb. 7, 2014

4; vs. Austin Peay; March 3, 2012

4; at Western Kentucky; April 19, 2009

4; at Middle Tennessee; Apr 16, 2005

4; vs Louisiana-Monroe; Feb 24, 2006 4; at Florida Atlantic; Mar 25, 2007

4; Northern Colorado; Mar 27, 2004

#### Lead-off Game with Home Run

Katya Muller, five times

Mariza Martinez vs. Texas State (2/10/08)

Mariza Martinez vs. FIU (3/29/09)

Brooke Foster vs. Baylor (2/24/13)

Brooke Foster at Texas Tech (3/28/14)

Brooke Foster at UTEP (3/30/14)

Kelli Schkade vs. Southern Miss (3/14/15)

Kat Strunk vs. UTEP (5/3/15)

Kelli Schkade, seven times

Katie Clark at UTSA (3/17/18)

#### Inside The Park Home Run

Stephanie Cranmer vs. New Mexico State (4/30/05) at Denia Park Stephanie Cranmer vs. Western Kentucky (5/8/05) at Denia Park Karly Williams vs. Troy (3/16/13) at Lovelace Stadium

#### Pinch-Hit Home Run

Christen Jonse vs. Louisiana-Monroe (3/11/07)

Christen Jonse vs. Central Arkansas (3/21/07)

Jessica Lynn vs. UTA (3/17/09)

Caitlin Grimes vs. FIU (3/28/09)

Taylor Schoblocher vs. Troy (3/16/13)

Jackie Miller vs. Middle Tennessee (4/20/13)

#### No Hitter

Kristina Fowler vs. Louisiana Monroe (3/1/06)

Ashley Lail vs. South Alabama (3/13/09)

Ashley Lail vs. Troy (4/11/09)

Ashley Kirk/Lauren Poole vs. Troy (4/11)

Ashley Kirk vs. ULM (4/27/13)

Ashley Kirk vs. ULM (4/29/13)

Hope Trautwein at Mississippi Valley (4/7/18)

#### Grand Slams

Katya Muller vs. Sam Houston State (2/12/06)

Rebecca Waters vs. UTSA (3/19/08)

Lisa Johnson vs. Baylor (3/31/09)

Rebecca Waters vs. Colorado State (2/20/10)

Rebecca Waters vs. Troy (4/17/10)

Mallory Cantler vs. Baylor (3/16/11)

Lisa Johnson vs. Austin Peay (3/3/12)

Dani Hoff vs. Middle Tennessee (3/18/12)

Jordan Terry vs. WKU (3/23/13)

Brooke Foster vs. Middle Tennessee (4/21/13)

Taylor Schoblocher vs. UTA (4/30/13)

Brooke Foster vs. Tulsa (5/4/14)

Kat Strunk at Marshall (4/4/15)

Brooke Foster vs. UTEP (5/3/15)

Hanna Rebar vs. Nicholls (3/4/18)

#### Two Home Runs In A Single Game

Christen Jonse vs. Central Arkansas (3/21/07)

Katya Muller, three times

Kelei Walker, twice

Susan Waters, eight times

Jonna Williams vs. St. Mary's College (3/31/06)

Jennifer Smith vs. ULL (4/26/09)

Mallory Cantler, twice

Maddelyn Fraley vs. UTSA (2/25/11)

Mariza Martinez vs. FAU (4/9/11)

Caitlin Grimes, twice

Ashley McCarroll, twice

Brooke Foster vs. FIU (3/25/12)

Taylor Schoblocher vs. Troy (3/17/13)

Jordan Terry vs. WKU (3/23/13)

Kat Strunk vs. UTSA (3/15/14)

Kelli Schkade vs. Nebraska-Omaha (2/12/16)

Lindsay Gregory at Texas Tech (3/5/17)

Lacy Gregory at Louisiana Monroe (2/8/18)

Sally Gastelo vs. UT Arlington (3/4/18)

Katie Clark at UTSA (3/17/18)

Sam Rea at UTSA (3/1718)

#### Four-Hit Single-Game Performances

Stephanie Cranmer, twice

Monica Garcia vs. Texas A&M-CC (2/16/07)

Katya Muller, four times

Mariza Martinez vs. UC Riverside (2/28/10)

Lisa Johnson, twice

Brooke Foster, twice

Taylor Schoblocher, three times

Kelli Schkade, twice

Karley Williams vs. UTSA (3/12/16)

Harley Perella vs. Georgia Tech (4/10/16)

Lindsay Gregory vs. Southern Miss (4/9/17)

Lacy Gregory at Louisiana Monroe (2/8/18) Katie Clark vs. LA Tech (3/24/18)

#GMG @MeanGreenSB

# 2018 HITTING SUPERLATIVES

				271100000	
Battingavg 1. 4CLARK,Katie 2. 8REBAR,Hanna 3. 21MAKAWE,Rhylie 4. 11OCHOTNICKI,Nicole 5. 2GREGORY,Lindsay	.385 .323 .318 .310 .307	Sluggingpct  1. 8REBAR, Hanna  2. 6GREGORY, Lacy  3. 4CLARK, Katie  4. 18 REA, Sam  5. 5GASTELO, Sally	.667 .593 .581 .577 .516	On base pct 1. 21 MAKAWE, Rhylie 2. 8 REBAR, Hanna 3. 4 CLARK, Katie 4. 2 GREGORY, Lindsay 5. 6 GREGORY, Lacy	.431 .404 .400 .388 .370
Runsscored 1. 4CLARK, Katie 2. 6GREGORY, Lacy 3. 8REBAR, Hanna 4. 21MAKAWE, Rhylie 5. 2GREGORY, Lindsay	27 22 20 18 16	Hits 1. 4CLARK, Katie 2. 110CHOTNICKI, Nicole 3. 6GREGORY, Lacy 4. 8REBAR, Hanna 5. 2GREGORY, Lindsay	45 36 34 32 31	Runs batted in 1. 6GREGORY, Lacy 2. 8REBAR, Hanna 3. 2GREGORY, Lindsay 110CHOTNICKI, Nicole 18 REA, Sam	30 28 17 17
Doubles 1. 2GREGORY, Lindsay 2. 6GREGORY, Lacy 3. 21 MAKAWE, Rhylie 5GASTELO, Sally 5. 2 tied at	9 8 5 5	Triples  1. 6GREGORY, Lacy 0GRAHMANN, Camille 2GREGORY, Lindsay 4. 4 tied at	2 2 2 1	Homeruns 1. 8REBAR, Hanna 2. 18 REA, Sam 3. 6GREGORY, Lacy 4. 4CLARK, Katie 5. 2 tied at	10 8 7 6
Totabases 1. 4CLARK, Katie 2. 6GREGORY, Lacy 3. 8REBAR, Hanna 4. 11OCHOTNICKI, Nicole 5. 2GREGORY, Lindsay	68 67 66 52 44	Walks  1. 8REBAR, Hanna 2. 2GREGORY, Lindsay 3. 6GREGORY, Lacy 4. 21 MAKAWE, Rhylie 5. 110CHOTNICKI, Nicole	14 12 11 10 8	Hitby pitch 1. 21 MAKAWE, Rhylie 2. 110CHOTNICKI, Nicole 2GREGORY, Lindsay 6GREGORY, Lacy 3PERELLA, Harley	7 2 2 2 2
Sacbunts 1. 110CHOTNICKI, Nicole 2. 2GREGORY, Lindsay 3. 0GRAHMANN, Camille 6GREGORY, Lacy 5. 2 tied at	10 9 5 5 4	Sacflies  1. 4CLARK, Katie 2. 11OCHOTNICKI, Nicole 3. 4 tied at	3 2 1	Stolerbases  1. 4CLARK, Katie 2. 0GRAHMANN, Camille 3. 3PERELLA, Harley 4. 110CHOTNICKI, Nicole 5. 3 tied at	15 7 6 5 4
Earnedrunavg 1. 7TRAUTWEIN, Hope 2. 20 PRIEST, Maria 3. 12 LINDSEY, Ally	2.31 4.08 6.46	Opposingbatavg 1. 7TRAUTWEIN, Hope 2. 20 PRIEST, Maria 3. 12LINDSEY, Ally	.242 .301 .337	Won-losspct 1. 7TRAUTWEIN, Hope 2. 20 PRIEST, Maria 3. 12 LINDSEY, Ally	.667 .476 .000
Wins 1. 7TRAUTWEIN, Hope 2. 20 PRIEST, Maria	12 10	Losses 1. 20 PRIEST, Maria 2. 7TRAUTWEIN, Hope	11 6	Saves 1. 20 PRIEST, Maria 7 TRAUTWEIN, Hope	2 2
Inningspitched 1. 7TRAUTWEIN, Hope 2. 20PRIEST, Maria 3. 12LINDSEY, Ally	124.1 118.1 21.2	Battersstruckout 1. 7TRAUTWEIN, Hope 2. 20 PRIEST, Maria 3. 12 LINDSEY, Ally 4. 8REBAR, Hanna	122 53 12 1	Appearances 1. 7TRAUTWEIN, Hope 2. 20PRIEST, Maria 3. 12LINDSEY, Ally 4. 8REBAR, Hanna	30 26 12 2
Fieldingpct  1. 4CLARK, Katie 16BLAGG, Grace 3. 21MAKAWE, Rhylie 4. 14GERECKE, Hannah 5. 11OCHOTNICKI, Nicole	1.000 1.000 .981 .975	Chances 1. 110CHOTNICKI,Nicole 2. 21MAKAWE,Rhylie 3. 2GREGORY,Lindsay 4. 6GREGORY,Lacy 5. 3PERELLA,Harley	230 208 135 98 87	Putouts 1. 110CHOTNICKI,Nicole 2. 21MAKAWE,Rhylie 3. 2GREGORY,Lindsay 4. 18 REA, Sam 5. 6GREGORY,Lacy	202 192 70 63 53
Assists 1. 2GREGORY,Lindsay 2. 20PRIEST,Maria 3. 3PERELLA,Harley 4. 6GREGORY,Lacy 5. 9HOLGUIN, Miranda	55 51 47 41 24	Errors 1. 3PERELLA, Harley 2. 2GREGORY, Lindsay 3. 11OCHOTNICKI, Nicole 4. 3 tied at	12 10 7 4	Fieldingdoubleplays  1. 21 MAKAWE, Rhylie  2. 3 PERELLA, Harley  3. 6 GREGORY, Lacy  4. 4 tied at	5 4 2 1