

NORTH TEXAS SOFTBALL

Communications Assistant (Softball contact): Josh Yonis

Phone: (817) 899-6499 • Email: josh.yonis@unt.edu

Website: MeanGreenSports.com • Facebook: Facebook.com/MeanGreenSB • Twitter: @MeanGreenSB • Instagram: @MeanGreenSB • #GMG • #MGSB

GAME 39

SCHEDULE

Overall: 21-17 • C-USA: 8-4

DATE	OPPONENT	TIME/RESULT
2/8	UL Monroe!	L, 12-10
2/8	Central Arkansas!	L, 5-4
2/9	TennMartin!	W, 5-2
2/16	Bowling Green #	L, 3-2 (9)
2/16	Rhode Island #	W, 7-5
2/17	Mount St. Mary's #	W, 6-2
2/18	Elon #	L, 6-1
2/24	Prairie View A&M %	W, 7-0
2/24	Grambling %	W, 3-1
2/25	Grambling %	W, 14-3 (5)
2/25	Prairie View A&M %	W, 3-2
3/2	Tulsa ^	L, 4-3 (8)
3/3	UT Arlington ^	L, 10-0 (6)
3/3	Nicholls ^	L, 6-1
3/4	Nicholls ^	L, 10-7
3/4	UT Arlington ^	W, 9-8 (8)
3/10	Charlotte *	W, 1-0/L, 7-4
3/11	Charlotte *	L, 4-0
3/13	Pacific	L, 10-4
3/13	UConn	L, 2-1
3/14	Iowa State	L, 7-3/W, 9-6
3/17	UT San Antonio *	W, 4-2/L, 9-6
3/18	UT San Antonio *	W, 2-1
3/20	#12 Baylor	L, 2-0
3/24	LA Tech *	W, 6-2/W, 4-3
3/25	LA Tech *	W, 9-7
3/28	Texas Southern	W, 7-0
3/30		, 1-0/L, 12-4 (6)
3/31	FAU *	W, 2-1
4/4	Sam Houston State	L, 4-3
4/7	Mississippi Valley Stat	
4/8	Mississippi Valley Stat	
4/11	Houston Baptist	6:00 p.m.
4/14	UTEP *	2/4:00 p.m.
4/15	UTEP *	2:00 p.m.
4/18	Abilene Christian	6:00 p.m.
4/21	Florida International	
4/22	Florida International	
4/25	Oklahoma	6:00 p.m.
4/28	Southern Mississippi *	
4/29	Southern Mississippi *	* 1:00 p.m.
5/5	UAB *	1/3:00 p.m.
5/6	UAB *	Noon
5/10	Conference USA Tourn	

Bold denotes home game

- Conference USA game
- ! Mardi Gras Classic
- # Elon Softball Classic
- % Schutt Invitational
- ^ North Texas Invitational

ALL GAME TIMES ARE CENTRAL

@MeanGreenSB







NORTH TEXAS VS. HOUSTON BAPTIST



vs. Houston Baptist Date April 11 | 6 p.m. Series.....North Texas leads 1-0 Venue Lovelace Stadium Location......Denton, Texas Broadcast C-USA TV Live Stats StatBroadcast

Live Tweets ... @MeanGreenSB

HOUSTON BAPTIST HUSKIES (7-22, 4-11 SOUTHLAND)

Preview

North Texas hosts Organ Donor Awareness night against Houston Baptist at 6 p.m. Wednesday at Lovelace Stadium. Southwest Transplant Alliance will be in attendance to register donors and hand out swag.

The Mean Green are coming off a sweep of Mississippi Valley State on the road, outscoring the Devilettes 27-4 in three games.

Hope Trautwein went 2-0 in the series and tossed the program's first no-hitter since 2013 in the series opener. She pitched the final three innings of the series finale and combined for 16 strikeouts in eight innings.

North Texas won the only meeting between the two schools on March 6, 2016, by a score of 15-1.

NORTH TEXAS STORYLINES

CHICKS DIG THE LONG BALL

Through 38 games, North Texas has hit 43 home runs and are tied for 11th in Division I with 1.13 home runs per game.

The squad is currently on pace for 60 home runs, which would break the previous program record of 52.

Rhylie Makawe's home run in game two against Mississippi Valley State made her the eighth player on the team with mulitple home runs, the most since the 2014 season.

Sam Rea leads the team and ranks second in C-USA and top-50 nationally at 0.28 home runs per game.

A NEW HOPE

Freshman pitcher Hope Trautwein has found her footing as the ace of the Mean Green pitching staff over the last month.

She currently hasn't allowed an earned run over 27 innings and went 2-0 with eight hitless innings against Mississippi Valley State.

Trautwein leads the team in ERA (2.35), opposing BA (.245), wins (12), innings pitched (122.1), appearances (29) and starts (19).

Over her last 10 appearances, she's 7-1 with a 0.45 ERA and 49 strikeouts over 47 innings pitched.

BY THE NUMBERS

1.13

With 43 home runs through 38 games, North Texas is tied for 11th in Division I in home runs per game.

8

North Texas already has eight players with multiple home runs, the most for the program since 2014. Lacy Gregory, Harley Perella and Hanna Rebar are among those who fit the bill for both years.

3

North Texas is three wins away from the 400th victory in program history. The Mean Green are 397-570-1alltime in 19 seasons.

1

Junior third baseman Harley Perella needs just one hit to reach 100 career hits.

800

In a 7-4 victory over Mississippi Valley State, head coach Tracey Kee became the 32nd active Division I coach to reach 800 wins.

48

The Mean Green lead C-USA with 48 sacrifice hits. Nicole Ochotnicki paces the team with 10 sac bunts while Lindsay Gregory is second at nine

OFFENSIVE EXPLOSION

The North Texas offense enjoyed great success in the series against Mississippi Valley State, batting .380 (35-for-92) as a team with 12 extra-base hits and 19 stolen bases. Here's how the offensive explosion compared to their season averages before the series:

	Before MVSU	at MVSU
BA	.277	.380
Slugging	.457	.598
OBP	.344	.431
Runs/Game	4.3	9.0
Hits/Game	7.2	11.7
SB/Game	1.0	6.3

CONFERENCE LEADERS

The Mean Green top Conference USA in multiple offensive statistical categories including home runs (43), total bases (471), slugging percentage (.470) and sacrific hits (48).

CLIMBING THE LADDER

In a 7-4 victory over Mississippi Valley State, head coach Tracey Kee became the 32nd active Division I coach to reach 800 wins. In 2018, the Mean Green will face off against nine coaches in the top 60 for active wins.

PRESEASON HONOR

Sophomore Lacy Gregory was named one of 16 players on Conference USA's Preseason All-Conference Team.

Gregory earned C-USA All-Freshman honors in 2017, batting .317 with 53 hits, seven home runs and team highs in doubles (11) and RBI (34).

It marks the second year in a row that a North Texas softball player has garnered preseason all-conference honors after former Mean Green star Kelli Schkade was named Preseason All-C-USA in 2017.

Florida Atlantic's Emily Lochten was named the Preseason Player of the Year and Florida International's Shannon Saile was named the Preseason Pitcher of the Year.

EIGHT IS GREAT

North Texas was picked to finish eighth in the league standings, behind Western Kentucky and just ahead of Southern Mississippi. Louisiana Tech, the reigning conference tournament champion, was selected as the preseason favorite with four first-place votes.

2018 Preseason Poll

- 1. Louisiana Tech (4)
- 2. FIU (7)
- 3. Florida Atlantic
- 4. Charlotte
- 5. Marshall
- 6. UAB
- 7. WKU
- 8. North Texas
- 9. Southern Miss
- 10. UTSA
- 11. Middle Tennessee
- 12. UTEP

NEW KIDS ON THE BLOCK

North Texas' 2018 roster features nine new faces, including six signees, two junior college transfers and one Division I transfer.

FRESHMEN

Miranda Holguin, Utility Ally Lindsey, Pitcher Maria Priest, Infield/Pitcher Hope Trautwein, Pitcher Briana Valdez, Infield Kourtney Williams, Utility

TRANSFERS

Katie Clark, Outfield (Stephen F. Austin) Sally Gastelo, Outfield (Arizona Western) Sam Rea, First Base (Phoenix College)

TOURNAMENT TEAMS

Head coach Tracey Kee is a firm believer in building a program through a tough schedule and the 2018 slate epitomizes that belief.

The Mean Green will face the two-time defending national champion Oklahoma Sooners on April 25, and has games scheduled versus three other NCAA tournament teams from a year ago: Baylor, Louisiana Tech and Tulsa.

LOOKING FORWARD

- The Mean Green return to the road for a three-game series at UTEP on April 14 & 15.
- For the fifth straight week, North Texas will square off against an in-state foe in a mid-week contest when it hosts Abilene Christian April 18 at 6 p.m.
- North Texas will stay at home to host Florida International for a three-game series on April 21 & 22.

NORTH TEXAS MEDIA SERVICES

Who to contact:

Josh Yonis: 940-369-8329 (Office) 817-899-6499 (Cell)

E-mail: josh.yonis@unt.edu

Eric Capper: 940-565-2476 (Office)

940-367-0727 (Cell) E-mail: eric.capper@unt.edu

Practice Coverage

Media must contact Josh Yonis 24 hours prior to view, film or photograph practices.

Credentials For Media

Those wishing to cover North Texas must contact Josh Yonis for credentials for home and away games.

Post-Practice Interviews

There are no interviews following practice. Special exemptions may be granted to those who make a request more than 24 hours in advance.

All out of town media with request for coach Kee, assistant coaches or players must contact Josh Yonis.

Post-Game Interviews

The North Texas locker room is closed to all members of the media. Head coach Tracey Kee and requested players will be available for interviews following a brief cooling off period. Postgame interviews at Lovelace Stadium will be held at the field.

GOOD COMPANY

Coach Kee rounded out her 2018 coaching staff with the hiring of former Stephen F. Austin head coach Gay McNutt as a volunteer assistant coach.

McNutt served as a Division I head coach for 22 seasons between Northwestern State, Southern Mississippi and SFA, compiling a 565-649 record (.465).

Between Kee and McNutt, the Mean Green coaching staff has combined for 1,354 wins at the Division I level.

REUNITED

Sophomores Hanna Rebar and Katie Clark are reuniting in Denton after both transferred in from Stephen F. Austin. Rebar came in as a mid-year transfer in 2017, and Clark joins the Mean Green as a mid-year transfer for 2018.

The two were roommates in Nacogdoches and are once again living together in Denton. The duo was recruited by volunteer assistant coach Gay McNutt, who coached the Lady Jacks from 2008-16.

REWRITING HISTORY

The Mean Green are looking to avoid a fourth-straight losing season for the first time since 2006-09, when the team went 97-135 (.418).

NORTH TEXAS QUICK FACTS
LOCATION DENTON, TEXAS
FOUNDED
PRESIDENT DR. NEAL SMATRESK
ENROLLMENT 37,973
FOUNDED 1890
ATHLETIC DIRECTOR WREN BAKER
NICKNAME MEAN GREEN
COLORSGREEN AND WHITE
HOME ARENA LOVELACE STADIUM
CAPACITY371
FIRST YEAR OF SOFTBALL IN NEW ERA 2004
CONFERENCE USA
HEAD COACHTRACEY KEE
OVERALL RECORD 800-496-1 (20 seasons)
RECORD AT NORTH TEXAS118-134 (4 seasons)

MEAN GREEN TEAM RECORD

BEST SINGLE SEASON RECORD	31-22
NEW ERA	360-464-1
OVERALL	397-570-1

CURRENT TEAM STREAKS

WINS	3
HOME WINS	0
AWAY WINS	4
NEUTRAL WINS	2
C-USA WINS	1
C-USA LOSSES	0
HOME LOSSES	1
AWAY LOSSES	0
NEUTRAL LOSSES	0
NON-CONFERENCE WINS	3
NON-CONFERENCE LOSSES	1

THE MEAN GREEN

ALL NORTH TEXAS ATHLETIC TEAMS ARE REFERRED TO AS "NORTH TEXAS" AND THE "MEAN GREEN." DO NOT USE THE TERMS "UNT," "NORTH TEXAS STATE," OR "EAGLES", TO DESCRIBE A NORTH TEXAS ATHLETIC TEAM.



Tracey Kee

Head Coach

Fifth Year → East Carolina '90

Tracey Kee is entering her fifth season at North Texas as one of the

winningest active coaches in NCAA Division I, boasting a career record of 781-479-1. Hired in August 2013, she became the fourth Mean Green softball head coach in the current era. In her four years, Kee has led the program to record heights and several program records and firsts.

The 2017 squad rebounded after a disappointing 2016 campaign, securing 25 wins with the 10th-toughest non-conference schedule in the nation and the 36th-toughest overall schedule. The Mean Green tallied 11 conference wins, good for the No. 7 seed in the Conference USA Championship tournament, its third under Kee. Three players garnered all-conference honors as Kelli Schkade was named to the first team, while Lindsay and Lacy Gregory were named to the All-Freshman squad. Schkade went on to become the program's first All-American.

The 2016 team set a program record for steals in a season (81) and matched the highest batting average mark (.279). The 81 steals was good for an average of 1.47 a game, the 47th best mark in Division 1.

In three of Kee's four seasons at North Texas, the team's defense has been ranked in the top-50 nationally, peaking at No. 5 in the 2015 season (.978).

In 2014, Kee took the Mean Green to the most wins in the program's 12-year history with 31 victories. In 2015, North Texas upset No. 7 Baylor on the road in Waco, the highest ranked team that the Mean Green have defeated in program history and just their second-ever top-25 win. And then, in 2016, North Texas received votes in one of the national polls for the first time in school history after knocking off No. 21 Baylor two times in Waco. The Mean Green knocked-off a nationally-ranked Baylor yet again in 2017, securing a 3-2 extra-inning victory in Waco.

Under Kee, North Texas has had first-team All-Conference USA selections in four straight years and six all-conference selections overall in three years, including Kat Strunk, a two-time honoree and the 2014 C-USA Newcomer of the Year, the first specialty award in program history. Schkade also garnered first-team honors in 2016-17.

In 2015, Taylor Schoblocher earned Amateur Softball Association/USA Softball National Player of the Week honors, the program's first national award.

As a team, under Kee, the Mean Green have set several records, including the most conference wins (14, 2014), most runs scored (272, 2014), most RBI (242, 2014), highest batting average (.279, 2014, '16), highest fielding percentage (.978, 2015) and fewest errors committed (30, 2015).

In 2014, Ashley Kirk broke the single-season wins record with 22 victories and single-season strikeout record with 214. In 2015, Schoblocher set the single-season marks for on-base percentage (.477), slugging percentage (.833) and finished with the second-best single-season batting average (.389), second-most home runs (17) and total bases (120).

Off the field, North Texas softball graduates Lauren Poole and Madison Thompson were awarded the Jim Castaneda Postgraduate Scholarship in consecutive years, the first and second North Texas athletes to receive the honor in school's first two years of conference membership.

Kee has also coached six National Fastpitch Coaches Association All-America Scholar Athletes at North Texas (Sarah Barker, Mackenzie Grimes, Jami Schkade, Kelli Schkade, Shelbie Smith and Madison Thompson).

Prior to North Texas, Kee compiled a 684-362 record in 16 seasons as the East Carolina head coach, and guided the Pirates to four NCAA Tournament appearances including three in her last five years. Kee and her staff were also named a NFCA Mideast Region Coaching Staff of the Year honoree twice.

She also captured nine league championships, with back-to-back C-USA Tournament titles in 2010 and 2011. From 2009 to 2011, no Conference USA program won more games than East Carolina's 125.

Kee played her high school ball at Saint Gertrude in Richmond, Va., from 1983-86 before a stellar career for East Carolina from 1987-1990. In 2009, she was inducted into the St. Gertrude Athletic Hall of Fame. In 2014, she was inducted into the Central Virginia Amateur Softball Association Hall of Fame.

She graduated from ECU in May 1990 with a bachelor's degree in physical education and, in 1995, earned her master's degree from ECU in exercise and sport science with a concentration in physical education.

The Kee File

Hometown: Richmond, Virginia

High School: Saint Gertrude (Va.) H.S.

Alma Mater

East Carolina University, 1990 (B.S.) East Carolina University, 1995 (M.E.)

Coaching Career

Overall Record: 797-496-1 (20 years)
At North Texas: 115-134 (Four years)

Coaching Experience

2013-present: University of North Texas, Head Coach

nead Coach

1997-2012: East Carolina University, Head Coach

1991-96: East Carolina University, Assistant Coach

Championships Won

1997 - Big South Regular Season

1998 - Big South Regular Season

1999 - Big South Regular Season Big South Tournament

2000 - East Coast Athletic Conference Tournament

2001 - East Coast Athletic Conference Tournament

2010 - Conference USA Regular Season Conference USA Tournament

2011 - Conference USA Tournament

Coaching Awards

2010 & 2011- NCAA Mideast Coaching Staff of the Year

2005, 2009 & 2010 - Conference USA Coach of the Year

1997 - Big South Conference Coach of the Year

Collegiate Experience

1987-1990: East Carolina

* Four-year starter at catcher or third base, two-time captain, recipient of the Texas Gulf Outstanding Female Scholar-Athlete Award

Accolades

* Inducted into the Saint Gertrude High School Athletic Hall of Fame in Richmond, Virgina

* Inducted into into the Central Virginia ASA Hall of Fame

* Won three USSSA All-World titles in slow-pitch

#GMG 4 @MeanGreenSB © # r

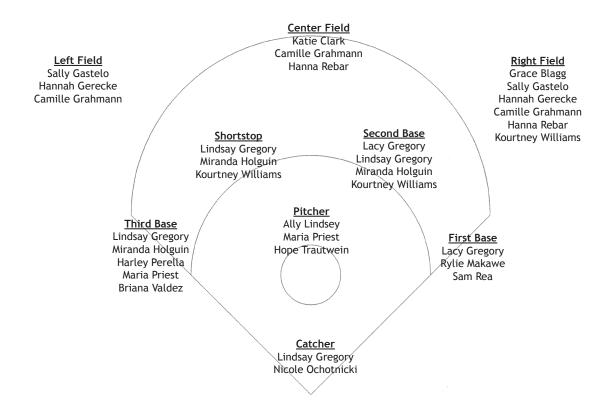
2018 Roster

→ ALPHABETICAL ROSTER

No.	Player	Ht.	Cl.	Pos.	B/T	Hometown (Last School)
16	Grace Blagg	5-3	Sr.	OF	L/R	Denton, TX (North Central Texas College)
4	Katie Clark	5-3	So.	OF	L/L	Katy, TX (Katy HS)
10	Lauren Craine	5-7	Jr.	P	R/R	Aledo, TX (Aledo HS)
5	Sally Gastelo	5-5	Jr.	OF	R/R	Yuma, AZ (Arizona Western College)
14	Hannah Gerecke	5-7	Jr.	OF	R/R	La Grange, TX (La Grange HS)
00	Camille Grahmann	5-2	So.	OF	L/R	Hallettsville, TX (Hallettsville HS)
6	Lacy Gregory	5-5	So.	IF	R/R	Kingwood, TX (Kingwood HS)
2	Lindsay Gregory	5-5	So.	UT	R/R	Kingwood, TX (Kingwood HS)
9	Miranda Holguin	5-1	Fr.	UT	R/R	Cibolo, TX (Steele HS)
12	Ally Lindsey	5-9	Fr.	P	R/R	Flower Mound, TX (Marcus HS)
21	Rhylie Makawe	5-5.5	5 Jr.	IF	R/R	Aledo, TX (Aledo HS)
11	Nicole Ochotnicki	5-8	So.	C	R/R	Cedar Park, TX (Vista Ridge HS)
3	Harley Perella	5-5	Jr	IF	R/R	Frisco, TX (Heritage HS)
20	Maria Priest	5-9	Fr.	IF/P	R/R	Stonewall, OK (Latta HS)
18	Sam Rea	5-6	Jr.	1B	L/L	Scottsdale, AZ (Phoenix College)
8	Hanna Rebar	5-8	So.	OF	R/R	San Antonio, TX (Stephen F. Austin)
7	Hope Trautwein	5-11	Fr.	P	R/R	Pflugerville, TX (Hendrickson HS)
17	Briana Valdez	5-4	Fr.	IF	R/R	El Paso, TX (Eastlake HS)
15	Kourtney Williams	5-3	Fr.	UT	R/R	Keller, TX (Keller HS)

Head Coach: Tracey Kee

Associate Head Coach: Natalie Kozlowski Assistant Coach: Christina Merrida Volunteer Assistant: Gay McNutt



Overall Statistics

Record: 21-17 Home: 11-10 Away: 7-5 Neutral: 3-2 C-USA: 8-4

Player	avg	gp-gs	ab	r	h	2b	3b	hr	rbi	tb	slg%	bb	hp	so	gdp	ob%	sf	sh	sb-att	ро	а	е	fld%
4 CLARK, Katie	.381	34-33	113	25	43	3	1	5	14	63	.558	5	0	9	0	.397	3	3	14-15	35	1	0	1.000
11 OCHOTNICKI, Nicole	.319	38-38	113	11	36	4	0	4	17	52	.460	7	2	19	1	.363	2	10	5-5	196	21	7	.969
21 MAKAWE, Rhylie	.317	35-32	82	17	26	5	0	2	15	37	.451	10	6	12	0	.429	0	4	1-1	191	11	3	.985
8 REBAR, Hanna	.313	37-37	96	18	30	2	1	9	26	61	.635	14	0	16	1	.396	1	2	4-4	45	0	2	.957
2 GREGORY, Lindsay	.309	36-36	97	16	30	8	2	0	17	42	.433	12	2	14	0	.393	1	9	4-6	68	54	10	.924
6 GREGORY, Lacy	.294	37-37	109	21	32	7	1	7	28	62	.569	11	2	9	1	.366	1	5	2-2	51	38	3	.967
15 WILLIAMS, Kourtney	.275	24-10	40	11	11	0	0	1	5	14	.350	2	1	5	0	.318	1	2	4-4	10	13	3	.885
14 GERECKE, Hannah	.255	33-22	55	9	14	4	0	1	3	21	.382	3	1	8	0	.305	0	2	1-2	38	1	1	.975
0 GRAHMANN, Camille	.234	27-18	47	13	11	0	2	0	0	15	.319	7	0	9	0	.333	0	5	7-9	17	0	1	.944
5 GASTELO, Sally	.230	28-15	61	10	14	5	0	3	11	28	.459	2	1	10	0	.266	0	1	2-2	10	0	2	.833
3 PERELLA, Harley	.229	35-32	83	10	19	1	1	3	8	31	.373	3	2	15	0	.273	0	4	6-8	28	47	12	.862
18 REA, Sam	.221	29-23	68	8	15	0	0	8	16	39	.574	3	1	18	0	.264	0	0	2-2	58	1	3	.952
9 HOLGUIN, Miranda	.125	25-5	16	4	2	0	0	0	2	2	.125	2	0	4	0	.222	0	0	2-2	20	23	4	.915
											i												
16 BLAGG, Grace	.222	18-1	9	1	2	0	0	0	2	2	.222	4	0	1	0	.462	0	1	0-0	1	0	0	1.000
17 VALDEZ, Briana	.143	11-3	14	5	2	0	0	0	0	2	.143	3	1	4	0	.333	0	0	0-0	1	5	1	.857
Totals	.286	38	1003	179	287	39	8	43	164	471	.470	88	19	153	3	.352	9	48	54-62	774	282	53	.952
Opponents	.276	38	1050	162	290	63	7	22	146	433	.412	90	20	183	0	.343	5	27	26-34	752	287	48	.956

LOB - Team (241), Opp (261). DPs turned - Team (8), Opp (6). CI - Team (1), Ochotnicki 1, Opp (1). IBB - Team (0), Opp (2).

(All games Sorted by Earned run avg)

Player	era	w-l	app gs	cg	sho	sv	ip	h	r	er	bb	so	2b	3b	hr	b/avg	wp	hp	bk s	fa	sha
7 TRAUTWEIN, Hope	2.35	12-6	29 19	9	3/1	1	122.1	114	50	41	43	119	26	4	7	.245	6	10	0	2	13
20 PRIEST, Maria	3.95	9-11	25 16	6	2/1	2	113.1	144	88	64	30	51	29	2	12	.296	5	6	0	2	12
12 LINDSEY, Ally	6.46	0-0	12 3	0	0/0	0	21.2	32	24	20	17	12	8	1	3	.337	4	4	0	1	2
	ı																				
8 REBAR, Hanna	0.00	0-0	2 0	0	0/0	0	0.2	0	0	0	0	1	0	0	0	.000	1	0	0	0	0
Totals	3.39	21-17	38 38	15	6/1	3	258.0	290	162	125	90	183	63	7	22	.276	16	20	0	5	27
Opponents	4.05	17-21	38 38	11	3/0	2	250.2	287	179	145	88	153	39	8	43	.286	12	19	1	9	48

PB - Team (2), Ochotnicki 2, Opp (2). Pickoffs - Team (1), Ochotnicki 1. SBA/ATT - Ochotnicki (26-34), Priest (12-14), Trautwein (11-14), Lindsey (3-6).

#GMG @MeanGreenSB ®® n

Conference USA Statistics

Record: 8-4 Home: 4-2 Away: 4-2 C-USA: 8-4

Player	avg	gp-gs	ab	r	h	2b	3b	hr	rbi	tb	slg%	bb	hp	so	gdp	ob%	sf	sh	sb-att	ро	а	e	fld%
21 MAKAWE, Rhylie	.345	12-12	29	5	10	1	0	0	5	11	.379	2	4	4	0	.457	0	2	0-0	70	6	1	.987
6 GREGORY, Lacy	.342	12-12	38	5	13	2	0	2	5	21	.553	1	1	5	1	.375	0	1	0-0	12	11	0	1.000
4 CLARK, Katie	.341	12-12	41	6	14	3	0	2	7	23	.561	3	0	3	0	.370	2	1	3-3	17	1	0	1.000
11 OCHOTNICKI, Nicole	.294	12-12	34	3	10	1	0	1	5	14	.412	2	0	5	1	.316	2	3	0-0	58	7	3	.956
14 GERECKE, Hannah	.294	10-7	17	2	5	2	0	0	0	7	.412	2	1	2	0	.400	0	0	0-0	16	1	1	.944
8 REBAR, Hanna	.290	12-12	31	5	9	1	0	1	3	13	.419	4	0	7	1	.371	0	1	0-0	20	0	1	.952
18 REA, Sam	.261	10-8	23	4	6	0	0	4	9	18	.783	2	0	6	0	.320	0	0	0-0	0	0	0	.000
2 GREGORY, Lindsay	.229	12-12	35	5	8	3	0	0	3	11	.314	6	1	4	0	.357	0	3	0-1	18	14	3	.914
3 PERELLA, Harley	.207	11-11	29	2	6	1	0	1	3	10	.345	1	1	4	0	.258	0	2	0-1	10	16	6	.813
0 GRAHMANN, Camille	.500	7-3	6	2	3	0	0	0	0	3	.500	1	0	2	0	.571	0	0	0-0	5	0	0	1.000
17 VALDEZ, Briana	.333	2-1	3	2	1	0	0	0	0	1	.333	0	1	0	0	.500	0	0	0-0	0	1	0	1.000
5 GASTELO, Sally	.125	6-2	8	0	1	0	0	0	0	1	.125	1	0	2	0	.222	0	0	0-0	7	0	0	1.000
9 HOLGUIN, Miranda	.000	10-3	6	1	0	0	0	0	0	0	.000	1	0	1	0	.143	0	0	0-0	12	5	0	1.000
15 WILLIAMS, Kourtney	.000	5-1	4	1	0	0	0	0	0	0	.000	0	1	0	0	.200	0	1	0-0	0	2	1	.667
16 BLAGG, Grace	.000	2-0	0	0	0	0	0	0	0	0	.000	1	0	0	0	1.000	0	0	0-0	0	0	0	.000
Totals	.283	12	304	43	86	14	0	11	40	133	.438	27	10	45	3	.357	4	14	3-5	245	77	16	.953
Opponents	.283	12	332	48	94	22	1	10	43	148	.446	35	5	48	0	.360	0	8	14-16	237	85	7	.979

LOB - Team (80), Opp (87). DPs turned - Team (3), Opp (4). CI - Team (0), Opp (1). IBB - Team (0), Opp (1).

(C-USA games only Sorted by Earned run avg)

Player	era	w-l	app gs	сg	sho	sv	ip	h	r	er	bb	so	2b	3b	hr	b/avg	wp	hp	bk s	sfa	<u>sha</u>
7 TRAUTWEIN, Hope	1.50	6-1	11 8	5	2/0	1	46.2	42	15	10	20	35	10	0	2	.240	2	3	0	0	5
20 PRIEST, Maria	5.66	2-3	7 4	0	0/0	0	29.2	41	27	24	10	10	8	1	7	.318	0	1	0	0	3
12 LINDSEY, Ally	8.40	0-0	4 0	0	0/0	0	5.0	11	6	6	5	3	4	0	1	.407	1	1	0	0	0
8 REBAR, Hanna	0.00	0-0	1 0	0	0/0	0	0.1	0	0	0	0	0	0	0	0	.000	0	0	0	0	0
Totals	3.43	8-4	12 12	5	2/0	1	81.2	94	48	40	35	48	22	1	10	.283	3	5	0	0	8
Opponents	3.54	4-8	12 12	5	1/0	o	79.0	86	43	40	27	45	14	0	11	.283	1	10	0	4	14

PB - Team (0), Opp (1). SBA/ATT - Ochotnicki (14-16), Priest (7-8), Trautwein (6-7), Lindsey (1-1).

2018 CONFERENCE USA STANDINGS

		C-USA	Games			Overa	11			
<u>West</u>	$\underline{\mathbf{W}}$	<u>L</u>	<u>T</u>	<u>PCT</u>	$\underline{\mathbf{W}}$	<u>L</u>	<u>T</u>	PCT	<u>L10</u>	<u>ST</u>
Louisiana Tech	10	5	0	.667	23	17	0	.575	7-3	W7
North Texas	8	4	0	.667	21	17	0	.553	8-2	W3
UAB	7	4	1	.625	15	24	1	.387	5-5	W1
UTSA	5	7	0	.417	16	18	0	.471	3-7	W1
Southern Miss	5	10	0	.333	15	29	0	.341	1-9	L1
UTEP	4	11	0	.267	14	26	0	.350	3-7	L1
<u>East</u>										
FAU	9	6	0	.600	21	20	0	.512	5-5	L1
WKU	7	5	0	.583	23	14	0	.622	6-4	W1
Marshall	8	6	1	.567	18	20	1	.474	4-6	L1
Middle Tennessee	6	6	0	.500	25	15	0	.625	4-6	L3
FIU	6	6	0	.500	22	21	0	.512	7-3	W1
Charlotte	5	10	0	.333	11	26	0	.297	2-8	L5

Team Leaders

Fielding 1.000, Maria Priest

Conference Leaders

Doubles......15, Taylor McCord (Marshall) Triples......4, Natalie Erwin (UAB) Walks......32, Jordan Thomas (WKU) ERA0.00, Sarah Pinkston (Middle Tennessee) IP......142.1, Haley Wiseman (Charlotte) K......206, Shannon Saile (FIU) Wins 13, Shannon Saile (FIU)/Shelby Nunn (WKU) Saves3, Julia Wright (UTEP)/Shelby Nunn (WKU)

#GMG @MeanGreenSB

					G.	M	ΙE	St	JM	M	A	R)	(
Date	Opponent	ab	r	h	rbi	2b	3b	hr	tb	bb i	bb	sb	CS	hbp :	sac .	sf .	gdp	k	po	a	e	lob	avg
Mar 03	UTARLINGTON	22	0	6	0	- 1	0	0	7	1	0	0	0	0	1	0	0	3	18	6	1	6	.266
Mar 03	NICHOLLS	24	1	4	1	1	0	1	8	0	0	0	0	1	1	0	0	4	21	11	0	4	.260
Mar 04	NICHOLLS	31	7	9	6	2	0	2	17	5	0	2	0	0	0	0	0	6	21	8	0	8	.262
Mar 04	UTARLINGTON	32	9	14	9	2	0	3	25	2	0	0	0	2	3	0	0	2	24	11	4	9	.276
*Mar 10	CHARLOTTE	21	1	4	1	0	0	0	4	6	0	0	0	0	1	1	0	8	21	6	1	10	.271
*Mar 10	CHARLOTTE	30	4	9	4	2	0	0	11	0	0	1	0	0	0	0	1	3	21	8	2	5	.273
*Mar 11	CHARLOTTE	25	0	5	0	2	0	0	7	2	0	0	0	0	1	0	0	4	21	8	0	7	.270
Mar 13	PACIFIC	30	4	13	4	0	0	0	13	4	0	4	1	0	1	1	0	6	21	13	1	11	.279
Mar 13	UCONN	23	1	3	1	0	0	1	6	1	0	0	0	0	1	0	0	5	21	6	1	3	.273
Mar 14	IOWA STATE	25	3	6	3	1	0	1	10	1	0	0	0	0	3	0	0	7	21	5	0	5	.271
Mar 14	IOWA STATE	28	9	12	9	1	0	3	22	2	0	2	0	0	3	0	0	3	21	14	5	6	.279
*Mar 17	at UTSA	30	4	8	4	3	0	2	17	2	0	0	0	0	0	0	0	5	21	3	0	7	.278
*Mar 17	at UTSA	27	6	8	5	0	0	2	14	1	0	0	0	0	1	1	0	3	18	5	1	3	.279
*Mar 18	at UTSA	25	2	5	2	0	0	1	8	4	0	1	0	0	1	0	0	4	21	4	2	7	.276
Mar 20	at Baylor	23	0	2	0	0	0	0	2	0	0	0	1	1	0	0	0	10	18	5	1	3	.270
*Mar 24	LATECH	24	6	11	5	2	0	2	19	1	0	0	1	1	3	0	0	5	21	4	3	5	.276
*Mar 24	LATECH	22	4	6	4	1	0	1	10	3	0	0	0	3	1	1	1	4	21	13	1	8	.276
*Mar 25	LATECH	30	9	13	9	4	0	2	23	1	0	0	0	2	1	0	0	3	21	9	3	7	.282
Mar 28	TEXASSOUTHERN	29	7	7	5	1	0	1	11	2	0	3	0	1	0	0	0	4	21	10	1	7	.280
*Mar 30	at Florida Atlantic	25	1	5	1	0	0	0	5	2	0	0	1	0	3	1	0	3	24	6	1	6	.278
*Mar 30	at Florida Atlantic	20	4	6	3	0	0	0	6	3	0	0	0	2	0	0	0	2	14	4	1	7	.279
*Mar 31	at Florida Atlantic	25	2	6	2	0	0	1	9	2	0	1	0	2	2	0	1	1	21	7	1	8	.277
Apr 04	SAMHOUSTONSTATE	28	3	7	3	0	0	1	10	2	0	1	0	0	1	0	0	2	21	13	3	7	.277
Apr 07	at Mississippi Valley	29	11	12	7	2	1	0	16	5	0	7	0	0	2	0	0	1	15	4	1	10	.281
Apr 08	at Mississippi Valley	31	9	12	8	2	2	1	21	1	0	8	0	0	1	0	0	6	18	6	1	6	.284
Apr 08	at Mississippi Valley	32	7	11	7	2	1	1	18	3	0	4	0	0	1	1	0	3	21	6	3	9	.286
Totals		1003	179	287	164	39	8	43	471	88	0	54	8	19	48	9	3	153	774	282	53	241	.286
Date	Opponent	i	ip	h	r	er	bb	90	2b	3b	h	г:	wp	bk	hhn	dı	o ib	h s	соге	W-	1	sv	era
Mar 03	UTARLINGTON		6.0	14	10	8	1	5		1	-	1	2	0	·iop	1	1	0	0-10		-6	1	3.09
Mar 03	NICHOLLS		7.0	10	6	6	0	2		0		1	0	0	(1	0	0	1-6		-7	- 1	3.30
Mar 04	NICHOLLS		7.0	12	10	10	4	6				2	1	0			0	0	7-10		-8	- 1	3.76
Mar 04	UTARLINGTON		8.0	10	8	4	1	2		0		1	0	0			1	0	9-8		-8	- 1	3.74
*Mar 10	CHARLOTTE		7.0	6	0	0	-	5				0	0	0	(0	0	1-0		-8	- 1	3.52
*Mar 10			7.0	10	7	6	3	3				2	1	0		,	0	1	4-7		-9	4	3.66
	CHARLOTTE			-	-		17.	- 17				-	1	- 1	,		100	0		7.05		- 1	
*Mar 11	CHARLOTTE		7.0	11	4	4	5	2		0		0	0		(0	0	0-4		10	4	3.68
Mar 13	PACIFIC		7.0	14	10	10	4	4		0		2	0	0	(2	0	0	4-10		11	1	4.00
Mar 13	UCONN		7.0	7	2	2	2	5				0	0	0	()	0	0	1-2		12	1	3.90
Mar 14	IOWA STATE		7.0	12	7	6	2	3				1	1	0			0	0	3-7		13	1	4.00
Mar 14	IOWA STATE		7.0	8	6	4	3	1	3			0	1	0			0	0	9-6		-13	1	4.00
*Mar 17	at UTSA		7.0	1	2	2	0	5				0	1	0			0	0	4-2		-13	-1	3.91
*Mar 17	at UTSA		6.0	11	9	8	1	2	3	0)	3	0	0			0	0	6-9		-14	1	4.10
+s a 40	LITOA		7.0	- 3		0			Δ			Δ.	Λ	Δ			Δ.	0	0.4	40	4.4	. 4	204

*Mar 18 at UTSA 7.0 2-1 12-14 3.94 Mar 20 6.0 0-2 12-15 3.81 at Baylor *Mar 24 7.0 6-2 13-15 3.68 LATECH *Mar 24 LATECH 7.0 14-15 3.62 *Mar 25 LATECH 7.0 9-7 15-15 3.70 Mar 28 **TEXASSOUTHERN** 7.0 7-0 16-15 3.58 *Mar 30 at Florida Atlantic 8.0 1-0 17-15 3.45 4.2 4-12 *Mar 30 at Florida Atlantic 17-16 3.75 *Mar 31 at Florida Atlantic 7.0 2-1 18-16 3.64 Apr 04 SAMHOUSTONSTATE 7.0 3-4 18-17 3.59 Apr 07 5.0 11-0 19-17 3.51 at Mississippi Valley 6.0 Apr 08 9-0 20-17 3.43 at Mississippi Valley 7.0 7-4 21-17 3.39 Apr 08 at Mississippi Valley 3.39 258.0 21-17 Totals 179-162

BROADCAST BIOS



CAMILLE GRAHMANN CAREER GAME HIGHS

GRAH-MIN
SO • Outfield • 5-2
Hallettsville, Texas
Hallettsville HS

CAREER GAME HIGHS
Runs, 3, at Texas Tech (3/5/17)
Hits: 3, at Texas Tech (3/5/17)

RBI: 2 at LA Tech (4/30/17) TB: 4, last at MVSU (4/8/18) 2018 SEASON GAME HIGHS Runs: 2, at MVSU (4/8/18) Hits: 2, last at MVSU (4/8/18) HR: 0

TB: 4, at MVSU (4/8/18)



<u>--</u>

LINDSAY GREGORY

SO • Infield • 5-5 Kingwood, Texas Kingwood HS **CAREER GAME HIGHS**

Runs: 2, last vs. Iowa State (3/14/18) Hits: 4, vs. Southern Miss (4/9/17) HR: 2, at Texas Tech (3/4/17) RBI: 3, last at MVSU (4/8/18) TB: 9, at Texas Tech (3/4/17) 2018 SEASON GAME HIGHS

Runs: 2, last vs. Iowa State (3/14/18) Hits: 2, last at MVSU (4/8/18)

HR: 0

RBI: 0

RBI: 3, last at MVSU (4/8/18) TB: 4, last at MVSU (4/8/18)



3

HARLEY PERELLA

PUH-REL-LA JR • Infield • 5-5 Frisco, Texas Heritage HS **CAREER GAME HIGHS**

Runs: 3, last vs. Wichita State (3/4/17) Hits: 4 vs. Georgia Tech (4/10/16) HR: 1, last vs. LA Tech (3/24/18) RBI: 4, last vs. UTEP (3/11/17) TB: 6, last vs. UMBC (2/25/17) 2018 SEASON GAME HIGHS

Runs: 2, last vs. Grambling (2/25/18) Hits: 2, last vs. Nicholls (3/4/18) HR: 1, last vs. LA Tech (3/24/18) RBI: 2, vs. Mount St. Mary's (2/17/18) TB: 5, vs. Nicholls (3/4/18)



4

KATIE CLARK
SO • Outfield • 5-3
Katy. Texas

Katy, Texas Stephen F. Austin **CAREER GAME HIGHS**

Runs: 2, last vs. Texas Southern (3/28/18) Hits: 4, vs. LA Tech (3/24/18) HR: 2, at UTSA (3/17/18) RBI: 2, last at UTSA (3/17/18) TB: 8, at UTSA (3/17/18) 2018 SEASON GAME HIGHS

Runs: 2, last vs. Texas Southern (3/28/18) Hits: 4, vs. LA Tech (3/24/18) HR: 2, at UTSA (3/17/18) RBI: 2, last at UTSA (3/17/18) TB: 8, at UTSA (3/17/18)



5

SALLY GASTELO

JR • Outfield • 5-5 Yuma, Ariz. Arizona Western **CAREER GAME HIGHS***

Runs: 4, at Eastern Arizona (4/29/17) Hits: 4, last at Eastern Arizona (4/29/17) HR: 2, vs. UT Arlington (3/4/18) RBI: 7, at Chandler-Gilbert (3/21/17) TB: 8, vs. UT Arlington (3/4/18)

* - some statistics from junior college

2018 SEASON GAME HIGHS

Runs: 2, vs. UT Arlington (3/4/18) Hits: 2, last at MVSU (4/8/17) HR: 2, vs. UT Arlington (3/4/18) RBI: 4, vs. UT Arlington (3/4/18) TB: 8, vs. UT Arlington (3/4/18)



6

LACY GREGORY

SO • Infield • 5-5 Kingwood, Texas Kingwood HS CAREER GAME HIGHS

Runs: 3, last vs. LA Tech (3/25/18) Hits: 4, at ULM (2/8/18) HR: 2, at ULM (2/8/18) RBI: 8, at ULM (2/8/18) TB: 11, at ULM (2/8/18) 2018 SEASON GAME HIGHS

Runs: 3, last vs. LA Tech (3/25/18) Hits: 4, at ULM (2/8/18) HR: 2, at ULM (2/8/18) RBI: 8, at ULM (2/8/18) TB: 11, at ULM (2/8/18)



7

HOPE TRAUTWEIN

TROUT-WINE
FR • Pitcher • 5-11
Pflugerville, Texas
Hendrickson HS

CAREER GAME HIGHS IP: 8.0, last at FAU (3/30/18) K: 13, vs. Grambling (2/24/18) 2018 SEASON GAME HIGHS IP: 8.0, last at FAU (3/30/18) K: 13, vs. Grambling (2/24/18)

BROADCAST BIOS



8

HANNA REBAR
SO • Outfield • 5-8
San Antonio, Texas
Stephen F. Austin

CAREER GAME HIGHS
Runs: 1, last vs. LA Tech (3/25/18)
Hits: 3, last vs. lowa State (3/14/18)
HR: 1, last vs. LA Tech (3/24/18)
RBI: 4, vs. Nicholls (3/4/18)
TB: 6, vs. lowa State (3/14/18)

IP: 0.1, last vs. Iowa State (3/14/18)

2018 SEASON GAME HIGHS Runs: 1, last at MVSU (4/8/18) Hits: 3, last vs. Iowa State (3/14/18) HR: 1, last vs. LA Tech (3/24/18) RBI: 4, vs. Nicholls (3/4/18) TB: 6, vs. Iowa State (3/14/18)

IP: 0.1, last vs. Iowa State (3/14/18)



9

MIRANDA HOLGUIN

OL-GEEN
FR • Utility • 5-0
Cibolo, Texas
Steele HS

CAREER GAME HIGHS Runs: 2, at MVSU (4/7/18) Hits: 1, last at MVSU (4/8/18) HR: N/A

RBI: 1, last at MVSU (4/8/18) TB: 1, last at MVSU (4/8/18) 2018 SEASON GAME HIGHS Runs: 2, at MVSU (4/7/18) Hits: 1, last at MVSU (4/8/18) HR: N/A

RBI: 1, last at MVSU (4/8/18) TB: 1, last at MVSU (4/8/18)



10

LAUREN CRAINE

JR • Pitcher • 5-7 Aledo, Texas Aledo HS CAREER GAME HIGHS
IP: 7, last vs. UTSA (3/25/17)
K: 6, vs. Appalachian State (2/25/17)

2017 SEASON GAME HIGHS IP: 7, last vs. UTSA (3/25/17) K: 6, vs. Appalachian State (2/25/17)



11

NICOLE OCHOTNICKI

OHCH-OTT-NICKI SO • Catcher • 5-8 Cedar Park, Texas Vista Ridge HS **CAREER GAME HIGHS**

Runs: 2, vs. Iowa State (3/14/18) Hits: 3, last vs. Iowa State (3/14/18) HR: 1, last at FAU (3/31/18) RBI: 2, last at MVSU (4/7/18) TB: 5, vs. Rhode Island (2/16/18) 2018 SEASON GAME HIGHS Runs: 2, vs. Iowa State (3/14/18) Hits: 3, last vs. Iowa State (3/14/18)

HITS: 3, last vs. lowa State (3/14/18)
HR: 1, last at FAU (3/31/18)
RBI: 2, last at MVSU (4/7/18)
TB: 5, vs. Rhode Island (2/16/18)



12

ALLY LINDSEY FR • Pitcher • 5-9 Flower Mound, Texas

Marcus HS

CAREER GAME HIGHS IP: 4.0, last at MVSU (4/8/18) K: 3, last at MVSU (4/8/18) 2018 SEASON GAME HIGHS IP: 4.0, last at MVSU (4/8/18) K: 3, last at MVSU (4/8/18)



14

HANNAH GERECKE

GER-KEY
JR • Outfield • 5-7
La Grange, Texas
La Grange HS

CAREER GAME HIGHS

Runs: 2, vs. Wichita State (3/4/17) Hits: 3 vs. FIU (4/3/16) HR: 1, last vs. Prairie View (2/25/18) RBI: 2, vs. Southern Miss (4/9/17) TB: 6, at Texas Tech (3/5/17) 2018 SEASON GAME HIGHS Runs: 1, last vs. Tulsa (3/2/18) Hits: 2, last vs. LA Tech (3/24/18)

HR: 1, vs. Prairie View (2/25/18) RBI: 1, last at MVSU (4/8/18) TB: 5, vs. Prairie View (2/25/18)



15

KOURTNEY WILLIAMS

FR • Utility • 5-2 Keller, Texas Keller HS CAREER GAME HIGHS

Runs: 2, last at MVSU (4/8/18) Hits: 2, last at MVSU (4/8/18) HR: 1, vs. Prairie View (2/24/18) RBI: 1, last at MVSU (4/8/18) TB: 5, vs. Prairie View (2/24/18) 2018 SEASON GAME HIGHS Runs: 2, last at MVSU (4/8/18) Hits: 2, last at MVSU (4/8/18)

HR: 1, vs. Prairie View (2/24/18) RBI: 1, last at MVSU (4/8/18) TB: 5, vs. Prairie View (2/24/18)

BROADCAST BIOS



16

GRACE BLAGG
SR • Outfield • 5-3
Denton, Texas
NCTC

CAREER GAME HIGHS Runs: 1, last at MVSU (4/8/18) Hits: 2, at MVSU (4/7/18) HR: 0

RBI: 2, at MVSU (4/7/18) TB: 2, at MVSU (4/7/18) 2018 SEASON GAME HIGHS Runs: 1, at MVSU (4/8/18) Hits: 2, at MVSU (4/7/18) HR: 0

RBI: 2, at MVSU (4/7/18) TB: 2, at MVSU (4/7/18)



17

BRIANA VALDEZ
FR • Infield • 5-4
El Paso, Texas
Eastlake HS

CAREER GAME HIGHS Runs: 2, vs. Rhode Island (2/16/18) Hits: 1, last at UTSA (3/17/18) HR: N/A RBI: N/A

TB: 1, last at UTSA (3/17/18)

Hits: 1, last at UTSA (3/17/18)
HR: N/A
RBI: N/A

Runs: 2, vs. Rhode Island (2/16/18)

2018 SEASON GAME HIGHS

TB: 1, last at UTSA (3/17/18)



18

SAM REA

RAY

JR • First Base • 5-6

Scottsdale, Ariz.

Phoenix College

CAREER GAME HIGHS*
Runs: 4, vs. Central Arizona (2/23/16)
Hits: 3, last vs. Chandler-Gilbert (4/23/17)
HR: 2, at UTSA (3/17/18)
RBI: 5, last vs. LA Tech (3/25/18)
TB: 8, last at UTSA (3/17/18)

* - some statistics from junior college

2018 SEASON GAME HIGHS Runs: 2, at UTSA (3/17/18) Hits: 2, last vs. LA Tech (3/25/18) HR: 2, at UTSA (3/17/18) RBI: 5, vs. LA Tech (3/25/18) TB: 8, at UTSA (3/17/18)



20

MARIA PRIEST
FR • Infield/Pitcher • 5-9
Stonewall, Okla.
Latta HS

CAREER GAME HIGHS
IP: 8.0, vs. UT Arlington (3/4/18)
K: 6, vs. Prairie View (2/24/18)

2018 SEASON GAME HIGHS IP: 8.0, vs. UT Arlington (3/4/18) K: 6, vs. Prairie View (2/24/18)



21

MA-KA-WEE

JR • Infield • 5-5.5

Aledo, Texas

Aledo HS

CAREER GAME HIGHS
Runs: 2, last at MVSU (4/8/18)
Hits: 3, at Texas Tech (3/5/17)
HR: 1, last at MVSU (4/8/18)
RBI: 3, vs. Houston Baptist (3/6/16)
TB: 6, (two times)

2018 SEASON GAME HIGHS Runs: 2, last at MVSU (4/8/18) Hits: 2, last at MVSU (4/8/18) HR: 1, last at MVSU (4/8/18) RBI: 2, last at MVSU (4/8/18) TB: 4, last at MVSU (4/8/18)

#GMG 12 @MeanGreenSB © 🗷 II



Grace Blagg

Outfield


Sr. → 5-3 → L/R Denton, TX → (NCTC)

- Collected her first hits & RBI in a UNT uniform in the series opener at MVSU
- Made her third career start and first of the season in RF against MVSU
- Appeared in 18 games this season as a pinch runner or pinch hitter

Date	Opponent	Pos	AB	R	Н	RBI	2B	3B	HR	BB	SB	CS	HBP S	SAC	SF	GDP	K	PO	A	E	Avg
Feb 08	at UL Monroe	pr	0	0	0	0	0	0	0	0	0	0	0	0	0	0	0	0	0	0	.000
Feb 09	vs UT Martin	pr	0	0	0	0	0	0	0	0	0	0	0	0	0	0	0	0	0	0	.000
Feb 16	vs Bowling Green	pr	0	0	0	0	0	0	0	0	0	0	0	0	0	0	0	0	0	0	.000
Feb 16	vs Rhode Island	pr	0	0	0	0	0	0	0	0	0	0	0	0	0	0	0	0	0	0	.000
Feb 17	vs Mount St. Mary's	ph/of	0	0	0	0	0	0	0	1	0	0	0	0	0	0	0	1	0	0	.000
Feb 18	at Elon	ph	1	0	0	0	0	0	0	0	0	0	0	0	0	0	0	0	0	0	.000
Feb 24	PRAIRIE VIEW A&M	of	1	0	0	0	0	0	0	0	0	0	0	0	0	0	0	0	0	0	.000
Feb 25	GRAMBLING	ph	1	0	0	0	0	0	0	0	0	0	0	0	0	0	0	0	0	0	.000
Feb 25	PRAIRIE VIEW A&M	Ċ	0	0	0	0	0	0	0	0	0	0	0	0	0	0	0	0	0	0	.000
Mar 03	UT ARLINGTON	ph	1	0	0	0	0	0	0	0	0	0	0	0	0	0	0	0	0	0	.000
Mar 04	NICHOLLS	pr	0	0	0	0	0	0	0	0	0	0	0	0	0	0	0	0	0	0	.000
Mar 10	CHARLOTTE-2	of	0	0	0	0	0	0	0	0	0	0	0	0	0	0	0	0	0	0	.000
Mar 13	PACIFIC	pr	0	0	0	0	0	0	0	0	0	0	0	0	0	0	0	0	0	0	.000
Mar 14	IOWA STATE-1	of	0	0	0	0	0	0	0	0	0	0	0	0	0	0	0	0	0	0	.000
Mar 28	TEXAS SOUTHERN-1	of	1	0	0	0	0	0	0	0	0	0	0	0	0	0	1	0	0	0	.000
Mar 30	at Florida Atlantic-2	ph	0	0	0	0	0	0	0	1	0	0	0	0	0	0	0	0	0	0	.000
Apr 07	at Mississippi Valley	of	3	0	2	2	0	0	0	0	0	0	0	0	0	0	0	0	0	0	.250
Apr 08	at Mississippi Valley-2	*of	1	1	0	0	0	0	0	2	0	0	0	1	0	0	0	0	0	0	.222
Totals	THE PROPERTY NAMED	1gs	9	1	2	2	0	0	0	4	0	0	0	1	0	0	1	1	0	0	.222

On base pct. .462 • Slugging pct. .222

Year	avg	gp-gs	ab	T/S	h	2b	3b	hr	rbi	tb	alg%	bb	hbp	80	gdp	ob%	af	ah	ab-att	po	3	9	fid%
2017	.000	24-2	12	5	0	0	0	0	0	0	.000	0	0	7	0	.000	0	0	1-3	3	0	0	1.000
2018	.222	18-1	9	1	2	0	0	0	2	2	.222	4	0	1	0	.462	0	1	0-0	1	0	0	1.000
TOTAL	.095	42-3	21	6	2	0	0	0	2	2	.095	4	0	8	0	.240	0	1	1-3	4	0	0	1.000



Katie Clark

Outfield


So. ► 5-3 ► L/L Katy, TX ► (Stephen F. Austin)

- Leads the team in BA (.381), runs (25), hits (43), total bases (63) sac flies (3) and stolen bases (14)
- Reached base safely in 10 straight games; .444 OBP in that span

Date	Opponent	Pos	AB	R	н	RBI	2B	3B	HR	ВВ	SB	CS	НВР	SAC	SF	GDP	K	РО	Α	Е	Avg
Feb 16	vs Bowling Green	ph	1	0	1	0	0	0	0	0	0	0	0	0	0	0	0	0	0	0	1.000
Feb 16	vs Rhode Island	*of	3	1	1	0	0	0	0	0	1	0	0	1	0	0	0	1	0	0	.500
Feb 17	vs Mount St. Mary's	*of	4	1	1	1	0	0	0	0	2	0	0	0	0	0	2	0	0	0	.375
Feb 18	at Elon	*of	3	1	- 1	1	0	0	1	0	0	0	0	0	0	0	1	0	0	0	.364
Feb 24	PRAIRIE VIEW A&M	*of	4	1	3	Ó	Ö	0	Ó	Õ	2	Õ	Õ	Õ	Õ	Ŏ	0	1	Õ	Õ	.467
Feb 24	GRAMBLING	*of	3	0	Ö	ŏ	Õ	Ö	Ŏ.	Ö	ō	Õ	Ŏ	0	Ö	ŏ	Õ	1	Ö	Ö	.389
Feb 25	GRAMBLING	*of	3	2	3	2	ŏ	0	Õ	ŏ	1	ő	ŏ	ŏ	1	ŏ	ŏ	0	ŏ	Õ	.476
Feb 25	PRAIRIE VIEW A&M	*of	4	1	2	ō	ŏ	1	o.	ŏ	Ó	ŏ	ŏ	Õ	Ó	ŏ	ŏ	ŏ	Õ	Õ	480
Mar 02	UNIVERSITY OF TULS	*of	4	1	2	1	ŏ	ò	1	ŏ	ŏ	ő	ŏ	ŏ	ŏ	ŏ	ŏ	2	ŏ	ŏ	483
Mar 03	UT ARLINGTON	*of	3	o.	1	Ó	ŏ	ŏ	Ó	ő	ŏ	ŏ	ŏ	ŏ	ő	ŏ	1	ñ	Ö	ő	.469
Mar 03	NICHOLLS	*of	3	0	- 1	ŏ	ŏ	ň	0	ŏ	ŏ	ŏ	ŏ	ő	ŏ	ŏ	ó	1	ő	ŏ	457
Mar 04	NICHOLLS	*of	4	2	2	ŏ	ŏ	ŏ	0	0	1	ő	ő	Ö	0	ő	ŏ	4	0	0	.462
Mar 04	UT ARLINGTON	*of	7	1	2	1	ő	ő	0	ő	ó	ő	ŏ	1	ő	ő	ő	2	0	ő	465
Mar 10	CHARLOTTE-1	*of	2	0	0	- 1	ő	ő	0	0	0	ő	ő	Ó	1	ő	ő	2	0	0	435
Mar 10	CHARLOTTE-2	*of	3	0	1	0	0	ŏ	0	ő	1	ő	ŏ	0	0	ŏ	1	1	Ö	0	420
Mar 11	CHARLOTTE		4	0	4	0	1	_	0	Ö	,	U O		_	-		0		_	0	.407
		*of	4	0	1	0	1	0	0	100	0	U	0	0	0	0	0	0	0	100	
Mar 13	PACIFIC	*of	4	2	3	Ů.	0	0	0	0	0	1	0	0	0	0	0	1	0	0	.431
Mar 13	UCONN	*of	3	0	0	0	0	0	0	0	0	0	0	0	0	0		0	0	0	.410
Mar 14	IOWA STATE-1	*of	4	0	1	0	0	0	0	0	0	Ü	0	0	0	0	1	4	0	0	.400
Mar 14	IOWA STATE-2	*of	4	2	1	0	0	0	0	0	0	0	0	0	0	0	0	1	0	0	.391
Mar 17	at UTSA-1	*of	4	2	2	2	0	0	2	0	0	0	0	0	0	0	0	2	0	0	.397
Mar 17	at UTSA-2	*of	4	0	0	0	0	0	0	0	0	0	0	0	0	0	0	2	0	0	.377
Mar 18	at UTSA	*of	2	0	1	1	0	0	0	2	1	0	0	0	0	0	0	1	0	0	.380
Mar 20	at Baylor	*of	3	0	0	0	0	0	0	0	0	0	0	0	0	0	0	1	0	0	.366
Mar 24	LA TECH-1	*of	4	1	4	1	1	0	0	0	0	0	0	0	0	0	0	2	0	0	.395
Mar 24	LA TECH-2	*of	2	1	0	1	0	0	0	1	0	0	0	0	1	0	1	3	1	0	.386
Mar 25	LA TECH	*of	4	1	2	1	1	0	0	0	0	0	0	0	0	0	1	2	0	0	.391
Mar 28	TEXAS SOUTHERN-1	*of	4	2	2	1	0	0	1	0	1	0	0	0	0	0	0	0	0	0	.396
Mar 30	at Florida Atlantic-1	*of	4	0	1	0	0	0	0	0	0	0	0	0	0	0	0	1	0	0	.390
Mar 30	at Florida Atlantic-2	*of	3	1	1	0	0	0	0	0	0	0	0	0	0	0	0	0	0	0	.388
Mar 31	at Florida Atlantic	*of	3	0	1	0	0	0	0	0	1	0	0	1	0	0	0	0	0	0	.387
Apr 04	SAM HOUSTON STAT	*of	3	1	1	0	0	0	0	1	1	0	0	0	0	0	0	0	0	0	.385
Apr 07	at Mississippi Valley	*of	0	1	0	0	0	0	0	1	1	0	0	0	0	0	0	0	0	0	.385
Apr 08	at Mississippi Valley-2	*of	4	0	1	0	0	0	0	0	1	0	0	0	0	0	0	2	0	0	.381
Totals		33gs	113	25	43	14	3	1.	5	5	14	1	0	3	3	0	9	35	1	0	.381

On base pct. .397 . Slugging pct. .558

Year	avg	gp-ga	ab	г	h	2b	3b	hr	rbi	tb	alg%	bb	hbp	80	gdp	ob%	sf	ah	ab-att	ро	а		fid%
2018	.381	34-33	113	25	43	3	1	5	14	63	.558	5	0	9	0	.397	3	3	14-15	35	1	0	1.000
TOTAL	.381	34-33	113	25	43	3	1	5	14	63	.558	5	0	9	0	.397	3	3	14-15	35	1	0	1.000



Lauren Craine

Pitcher

Jr. ▶ 5-7 ▶ R/R Aledo, TX ▶ (Aledo HS)

- Redshirting in 2018 due to injury
- Team's only returning pitcher
- Career highs in wins (5), IP (81.2) and K (34) in 2017

								CRA	NE,	Laui	ren													
Year	avg	gp-ga	ab	r	h	2b	3b	hr	rbi	tb	alg%	bb	hbp	80	gdp	ob%	af	ah	ab-att		ро	а	9	fid%
2016	.000	0-0	0	0	0	0	0	0	0	0	.000	0	0	0	0	.000	0	0	0-0		0	14	0	1.000
2017	.000	0-0	0	0	0	0	0	0	0	0	.000	0	0	0	0	.000	0	0	0-0		3	4	0	1.000
TOTAL	.000	0-0	0	0	0	0	0	0	0	0	.000	0	0	0	0	.000	0	0	0-0		3	18	0	1.000
Year	era	W-I	арр	ga	cg	aho	sv	ip	h	- 1	r er	bb	80	20	3b	hr	1 3	bf	bavg	wp	hbp	bk	af	a sha
2016	6.54	1-6	28	5	0	0/0	1	63.1	99	51	46	16	16	18	2	14	3	08	.349	2	3	1	17	2 3
2017	8.16	5-6	27	12	3	2/0	0	81.2	108	80	74	36	34	25	2	16	3	98	314	3	8	0		2 8
TOTAL	7.45	6-12	55	17	3	2/0	1	145.0	207	131	120	52	50	43	4	30	7	06	.330	5	11	1		4 11



Sally Gastelo

Outfield

Jr. → 5-5 → R/R Yuma, AZ → (Arizona Western)


- Tied a season high with a 2-4 performance against MVSU
- Started in 15 of 38 games for the Mean Green this season
- Played with Sam Rea at Phoenix College her freshman year

Date Feb 08	Opponent at UL Monroe	Pos pr/of	AB	R	H	RBI	2B	3B	HR	BB	SB 0	CS 0	HBP	SAC	SF 0	GDP 0	K	PO	A 0	E	Avg 1,000
Feb 08	vs Central Arkansas	*of	4	- 1	4	0	4	0	0	ŭ	0	0	0	0	ŭ	0	0	4	0	0	.400
		*of	- 4	1	- 1	0		0	0	, v	0	, o	Ů,	0	0	0	0	0	0	4	
Feb 09	vs UT Martin		3	1	-	U	U	0	0	U	U	U	0	0	V	U	U	U	U		.375
Feb 16	vs Bowling Green	*of	4	0	- 1	1	U	0	U	0	0	U	U	0	U	0		U	0	0	.333
Feb 16	vs Rhode Island	*dh	4	1	1	2	0	0	1	0	0	0	0	0	Ů.	0	0	0	0	0	.312
Feb 17	vs Mount St. Mary's	*dh	2	1	0	1	0	0	0	0	0	0	1	0	0	0	0	0	0	0	.278
Feb 18	at Elon	ph	1	0	0	0	0	0	0	0	0	0	0	0	0	0	0	0	0	0	.263
Feb 24	PRAIRIE VIEW A&M	*of/dh	3	1	- 1	1	1	0	0	0	0	0	0	0	0	0	0	0	0	0	.273
Feb 25	GRAMBLING	*of	3	1	1	0	0	0	0	0	2	0	0	0	0	0	1	0	0	0	.280
Feb 25	PRAIRIE VIEW A&M	ph	1	0	0	0	0	0	0	0	0	0	0	0	0	0	0	0	0	0	.269
Mar 02	UNIVERSITY OF TULS	*dh	2	0	0	0	0	0	0	0	0	0	0	0	0	0	2	0	0	0	.250
Mar 03	NICHOLLS	*dh	3	0	0	0	0	0	0	0	0	0	0	0	0	0	1	0	0	0	.226
Mar 04	NICHOLLS	ph	1	0	0	0	0	0	0	0	0	0	0	0	0	0	0	0	0	0	.219
Mar 04	UT ARLINGTON	*dh	3	2	2	4	0	0	2	0	0	0	0	1	0	0	0	0	0	0	.257
Mar 10	CHARLOTTE-1	ph/of	1	0	0	0	0	0	0	0	0	0	0	0	0	0	0	2	0	0	.250
Mar 10	CHARLOTTE-2	*of	2	0	0	0	0	0	0	0	0	0	0	0	0	0	1	0	0	0	.237
Mar 11	CHARLOTTE	ph	1	Õ	1	Õ	Õ	0	Õ	Õ	Õ	Õ	Õ	Õ	ŏ	Õ	0	Õ	Õ	Õ	.256
Mar 13	PACIFIC	ph/of	2	Õ	Ó	Õ	0	0	Õ	Õ	Õ	0	ñ	Õ	Õ	ŏ	1	Ő.	Õ	Õ	.244
Mar 13	UCONN	*of	3	ŏ	ű.	ŏ	Õ	0	Õ	Õ	Õ	ő	Õ	ŏ	Õ	ő	0	1	ŏ	1	.227
Mar 14	IOWA STATE-1	ph	1	ŏ	Õ	ŏ	o o	ñ	ŏ	ŏ	Õ	o o	ñ	ŏ	ŏ	Õ	1	Ó	ň	Ó	.222
Mar 17	at UTSA-2	ph	- 1	ŏ	ŏ	ŏ	ŏ	ň	ň	ŏ	ň	ň	ň	ň	ŏ	ő	Ó	ñ	ň	ň	.217
Mar 18	at UTSA	*of	2	ŏ	ň	ŏ	o o	n	ŏ	1	ň	ň	ň	ŏ	ň	ő	1	5	ň	ň	.208
Mar 20	at Baylor	ph	1	ŏ	ň	ŏ	ň	0	ŏ	'n	ň	ň	ň	ň	ň	o o	- 1	ň	ň	ň	.204
Mar 28	TEXAS SOUTHERN-1	dh	2	ŏ	1	1	1	0	ŏ	Ŏ	Ŏ	0	0	ŏ	ŏ	0	0	0	ŏ	0	.216
Mar 30	at Florida Atlantic-2	of	1	0	0	0	0	0	0	ŏ	0	0	0	0	ď	0	0	0	0	0	.212
Apr 04		*dh	1	0	4	0	U	0	0	V	0	0	0	0	0	0	U	0	0	0	
Apr 04	SAM HOUSTON STAT	7777	3	0	- 1	0	0	0	0	4	0	U O	0	0	V	0	0	0	0	0	.218
Apr 07	at Mississippi Valley	dh	4	U	U	U	U	0	0	1	U	0	0	0	U	0	0	0	0	U	.211
Apr 08	at Mississippi Valley-2	*of	4	1	2	0	_1_	0	0	0	0	0	0	0	0	0	- 0	10	0	0	.230
Totals		15gs	61	10	14	11	5	0	3	2	2	0	1	1	0	0	10	10	0	2	.230

On base pct. .266 • Slugging pct. .459

Year	avg	gp-gs	ab	r	h	2b	3b	hr	rbi	tb	aig%	bb	hbp	80	gdp	ob%	af	ah	ab-aft	po	а	0	fid%
2018	.230	28-15	61	10	14	5	0	3	11	28	.459	2	1	10	0	.266	0	1	2-2	10	0	2	.833
TOTAL	.230	28-15	61	10	14	5	0	3	11	28	.459	2	1	10	0	.266	0	1	2-2	10	0	2	.833

#GMG @MeanGreenSB ® • If



Hannah Gerecke

Outfield

Jr. ▶ 5-7 ▶ R/R La Grange, TX ▶ (La Grange HS)

- Recorded her first RBI in 22 games with an RBI double vs. MVSU
- Started in 22 of 38 games for the Mean Green this season
- Made just one error in 32 apearances in the outfield

Feb 08 vs Central Arkansas *of 3 0 1 0 0 0 0 0 0 0 0		Opponent	Pos	AB	R	Н		2B	3B	HR	ВВ	SB	y = = -	нвр			GDP	K	PO	A	E	Avg
Feb 09 vs UT Martin			*of	3	1	1	0	1	0	0	0	1	0	0	0	0	0	1	0	0	0	.333
Feb 16 vs Bowling Green pr 0 1 0 0 0 0 0 0 0 0 0 0 0 0 0 0 0 0 0				3	0	1	0	100	0	200700			1	10.7	2007		70		0	0	0	.333
Feb 16 vs Rhode Island *of			*of	2	0	0	0	_	0	_		0	_	-	_	_	~		1	0	0	.250
Feb 16 vs Rhode Island *of 2 1 1 1 0 0 0 0 0 0 0 0 1 0 0 0 0 0 0 0		s Bowling Green	pr	0	1	0	0	0	0	0	0	0	0	0	0	0	0		0	0	0	.250
Feb 18 at Elon	16 v	s Rhode Island	*of	2	1	1	0	0	0	0	0	0	0	0	1	0	0	0	2	0	0	.300
Feb 24 PRAIRIE VIEW A&M *of 2 0 0 0 0 0 0 0 0 0 0 0 0 0 0 0 0 0 0	17 V	s Mount St. Mary's	ph/of	0	0	0	1	0	0	0	1	0	0	0	0	0	0	0	0	0	0	.300
Feb 24 GRAMBLING pr 0 1 0	18 a	at Elon	*of	2	0	0	0	0	0	0	0	0	0	0	0	0	0	0	0	0	0	.250
Feb 24 GRAMBLING pr 0 1 0	24 P	PRAIRIE VIEW A&M	*of	2	0	0	0	0	0	0	0	0	0	0	0	0	0	0	0	0	0	.214
Feb 25 PRAIRIE VIEW A&M *off 3 1 2 1 0 0 1 0 0 0 0 0 0 0 0 0 1 Mar 02 UNIVERSITY OF TULS *of 3 1 0 0 0 0 0 0 0 0 0 0 0 0 0 0 0 1 5 Mar 03 UT ARLINGTON *of 2 0 0 0 0 0 0 0 0 0 0 0 0 0 0 0 0 0 0		GRAMBLING		0	1	0	0	0	0	0		0	0	0	0	0		0	0	0	0	.214
Mar 02 UNIVERSITY OF TULS *of 3 1 0 <td></td> <td></td> <td></td> <td>3</td> <td>1</td> <td>2</td> <td>1</td> <td></td> <td>0</td> <td>1</td> <td></td> <td>_</td> <td>0</td> <td>0</td> <td></td> <td>0</td> <td>_</td> <td>_</td> <td>1</td> <td>Õ</td> <td>Õ</td> <td>.294</td>				3	1	2	1		0	1		_	0	0		0	_	_	1	Õ	Õ	.294
Mar 03 UT ARLINGTON *of 2 0				3	1		ò	7.7	10.750	Ó			Õ	10.750	1000		70	1	5	Õ	Õ	.250
Mar 04 NICHOLLS *of 3 0 1 0				2	Ó	-	ň	_	-	ň		_	Õ	-		_	-	Ó		ŏ	ŏ	.227
Mar 04 UT ARLINGTON of 1 0				3	ň	1	ŏ		Õ	ŏ		ñ	ñ	0	2.417	ŏ	ñ	1	3	ŏ	ŏ	.240
Mar 10 CHARLOTTE-2 of 1 0 1 0				1	ň	Ó	ŏ		0	_	_	ñ	Õ	0		o o	ŏ	0	0	ŏ	ŏ	.231
Mar 11 CHARLOTTE *of 2 0 0 0 0 1 0				1	ň	1	ň		0	0.00		ň	177	0	1000	ň			1	ŏ	ŏ	259
Mar 13 PACIFIC ph 1 0 1 0 <				2	ň	0	ŏ		0		1	0	_	0		0	-		- 1	ŏ	ŏ	.241
Mar 13 UCONN of 0 0 0 0 0 0 0 0 0 0 0 0 0 0 0 0 0 1 Mar 14 IOWA STATE-1 *of 2 0 0 0 0 0 0 0 0 0 0 0 0 0 0 0 0 1 1 Mar 14 IOWA STATE-2 of 0 0 0 0 0 0 0 0 0 0 0 0 0 0 0 0 0 0				1	0	1	ŏ		0	200	0		177		1000	_	-		0	ő	ő	267
Mar 14 IOWA STATE-1 *of 2 0				0	0		Ů,	~	0	_		-	_	-	_	_		~	1	Ö	Ö	.267
Mar 14 IOWA STATE-2 of 0				0	0		,	7.7	0	1000			100	10.000	0.00			4	- 1	ŏ	0	.250
Mar 17 at UTSA-1 ph/of 2 0				2	Ů,	_	0	_	0			~	~	~		_	~	1	1		~	
Mar 17 at UTSA-2 *of 2 0			-	U	Ü	U	Ü		U	v		Ü	0	U	1917	U	Ü		U	0	0	.250
Mar 20 at Baylor *of 1 0				2	U	0	0	_	0	Ü		0	0	0	_	0	0	_	3	Ü	0	.235
Mar 24 LA TÉCH-1 *of 2 2 2 0 1 0 0 1 0 0 0 0 0 0 0 5 Mar 24 LA TECH-2 *of 2 0 1 0 1 0 0 0 0 0 0 0 0 0 1 Mar 25 LA TECH *of 3 0 1 0 0 0 0 0 0 0 0 0 0 0 0 0 0 0 0 0				2	0	0	0	0	0	0	0	0	0	0		0	0	0	4	0	0	.222
Mar 24 LA TECH-2 *of 2 0 1 0				1	0	0	0	0	0	0	0	0	0	0	_	0	0	0	_	0	0	.216
Mar 25 LA TECH *of 3 0 1 0 0 0 0 0 0 0 0 0 0 0 0 0 0 0 0 0				2	2	2	0	1	0	C 200	1	201	27	0	1917	0			5	1	1	.256
Mar 28 TEXAS SOUTHERN-1 *of 1 0 0 0 0 0 0 0 0 0 0 0 0 0 0 1 Mar 30 at Florida Atlantic-1 *of 2 0 0 0 0 0 0 0 0 0 0 0 0 0 0 1 Mar 30 at Florida Atlantic-2 *of/of 1 0 0 0 0 0 0 0 0 0 0 0 0 0 0 0 0 0 0				2	0	1	0	1	0			_	~	1		0			1	0	0	.268
Mar 30 at Florida Atlantic-1 *of 2 0 0 0 0 0 0 0 0 0 0 0 0 0 0 0 0 0 0				3	0	1	0	0	0	0	0	0	0	0	0	0	0	0	0	0	0	.273
Mar 30 at Florida Atlantic-2 *of/of 1 0 0 0 0 0 0 0 0 0 0 0 0 0 0 0	28 T	TEXAS SOUTHERN-1	*of	1	0	0	0	0	0	0	0	0	0	0	0	0	0	0	1	0	0	.267
	r 30 a	at Florida Atlantic-1	*of	2	0	0	0	0	0	0	0	0	0	0	0	0	0	0	1	0	0	.255
Mar 31 at Florida Atlantic pr/of 0 0 0 0 0 0 0 0 0 0 0 0 0 0 0	r 30 a	at Florida Atlantic-2		1	0	0	0	0	0	0	0	0	0	0	0	0	0	0	0	0	0	.250
		at Florida Atlantic	pr/of	0	0	0	0	0	0	0	0	0	0	0	0	0	0	0	0	0	0	.250
Apr 07 at Mississippi Valley *of 4 0 1 0 0 0 0 0 0 0 0 0 0 1	07 a	at Mississippi Valley	*of	4	0	1	0	0	0	0	0	0	0	0	0	0	0	0	1	0	0	.250
	08 a	at Mississippi Vallev-1	*of	2	1	1	1	1	0	0	0	0	0	0	1	0	0	0	0	0	0	.259
	08 a	at Mississippi Valley-2	700	1	0	0	0	0	0	0	0	0	0	0	0	0	0	977	1	0	0	.255
Totals 22gs 55 9 14 3 4 0 1 3 1 1 1 2 0 0 8 38				55	9	14	3	4	0	1		1	1	1	2	0	Ō		38	1	1	.255

On base pct. .305 • Slugging pct. .382

Year	avg	gp-ga	ab	r	h	2b	3b	hr	rbi	tb	alg%	bb	hbp	80	gdp	ob%	af	ah	ab-att	po	а	0	fid%
2016	.227	35-16	44	6	10	3	0	0	1	13	.295	7	0	9	0	.333	0	4	3-4	26	3	2	.935
2017	.223	51-46	121	14	27	4	0	3	14	40	.331	14	2	29	0	.312	1	2	6-6	68	1	0	1.000
2018	.255	33-22	55	9	14	4	0	1	3	21	.382	3	1	8	0	.305	0	2	1-2	38	1	1	.975
TOTAL	.232	119-84	220	29	51	11	0	4	18	74	.336	24	3	46	0	.315	1	8	10-12	132	5	3	.979



Camille Grahmann

Outfield

So. ► 5-2 ► L/R Hallettsville, TX ► (Hallettsville HS)

- Started in 18 of 38 games for the Mean Green this season
- Tied with Lindsay Gregory for the team lead in triples (2)
- Batting 7-for-17 (.412) with seven runs scored in her last seven games

Date Feb 08	Opponent at UL Monroe	Pos *of	AB	R	Н	RBI	2B 0	3B	HR	BB 1	SB 0	CS	HBP S	SAC	SF 0	GDP	K	PO 2	A	E	Avg
Feb 08	vs Central Arkansas	*dh	3	1	ŏ	ñ	n	ñ	ő	- 1	ñ	1	ő	ó	ŏ	ñ	ń	ñ	Õ	ŏ	.000
Feb 16	vs Bowling Green	*of	3	Ó	ŏ	Õ	0	0	ŏ	ó	Õ	0	ů.	1	ŏ	ŏ	1	1	ŏ	ŏ	.000
Feb 17	vs Mount St. Mary's	*of	3	Õ	ŏ	ñ	o o	0	ŏ	ŏ	Õ	Õ	Ů.	Ó	ŏ	ñ	1	Ó	Õ	ŏ	.000
Feb 24	PRAIRIE VIEW A&M	pr/of	1	ŏ	ŏ	ő	0	0	ŏ	ŏ	ő	ŏ	ő	ŏ	ŏ	ŏ	Ó	ŏ	ŏ	ŏ	.000
Feb 24	GRAMBLING	*of	3	ň	ŏ	ñ	ň	ñ	ŏ	ŏ	ň	ň	ñ	ŏ	ŏ	ň	1	ň	ň	ŏ	.000
Feb 25	PRAIRIE VIEW A&M	*of/dh	3	ň	2	ő	n	0	ň	ň	1	1	ő	ň	ŏ	ň	n	1	ň	ň	.118
Mar 03	UT ARLINGTON	*dh	2	o o	1	ň	0	0	ň	ŏ	ó	0	ñ	ŏ	ŏ	ň	ň	ó	ň	ň	.158
Mar 03	NICHOLLS	*of	2	0	'n	ŏ	0	0	Ŏ	ň	ň	ň	ň	ŏ	ŏ	ŏ	1	0	0	ň	.136
Mar 04	NICHOLLS	*dh	0	4	ŏ	0	0	0	0	3	1	ň	0	o o	ŏ	o o	0	0	0	ŏ	.136
Mar 04	UT ARLINGTON	*of	2	1	4	0	0	0	0	0	0	0	0	1	ŏ	0	0	4	0	0	167
Mar 10	CHARLOTTE-1	*of	1	0	- 6	0	0	0	0	4	0	0	0	0	ŭ	0	1	2	0	0	.160
Mar 11	CHARLOTTE		0	0	, v	0	0	0	0	, h	0	0	0	0	V	0	0	6	0	0	.160
	PACIFIC	pr *of	1	4	ŭ	0	0	0	0	4	4	0	0	0	V	0	1	0	0	V	
Mar 13			1	-	V	0	0	0	0	,	0	0	0	0	V	0	-	0	0	U	.154
Mar 14	IOWA STATE-1	pr	0	0	Ů,	0	0	0	0	U	0	0	0	0	V	0	0	0	0	4	.154
Mar 14	IOWA STATE-2	*of	4	0	U	0	U	0	0	U	0	Ü	0	1	Ų	0	U	1	U	1	.143
Mar 17	at UTSA-1	*of	1	U	0	Ü	0	0	0	0	U	0	0	0	0	0	1	1	0	0	.138
Mar 17	at UTSA-2	pr	0	1	U	0	0	0	0	0	0	0	0	0	U	0	0	0	0	U	.138
Mar 18	at UTSA	pr	U	0	0	Ü	0	0	0	0	0	0	0	U	0	Ü	U	0	U	0	.138
Mar 20	at Baylor	ph	1	0	0	0	0	0	0	0	0	0	0	0	0	0	1	0	0	0	.133
Mar 28	TEXAS SOUTHERN-1	of	2	1	1	0	0	0	0	0	1	0	0	0	0	0	0	1	0	0	.156
Mar 30	at Florida Atlantic-1	ph	1	1	1	0	0	0	0	0	0	0	0	0	0	0	0	0	0	0	.182
Mar 31	at Florida Atlantic	*of	3	0	2	0	0	0	0	0	0	0	0	0	0	0	0	2	0	0	.222
Apr 04	SAM HOUSTON STAT	*of	3	1	0	0	0	0	0	0	0	0	0	0	0	0	0	2	0	0	.205
Apr 07	at Mississippi Valley	of	2	1	1	0	0	1	0	0	0	0	0	1	0	0	0	0	0	0	.220
Apr 08	at Mississippi Valley-1	*of	4	2	2	0	0	1	0	0	2	0	0	0	0	0	0	0	0	0	.244
Apr 08	at Mississippi Valley-2	*dh	2	1	0	0	0	0	0	0	1	0	0	0	0	0	0	0	0	0	.234
Totals		18gs	47	13	11	0	0	2	0	7	7	2	0	5	0	0	9	17	0	1	.234

On base pct. .333 . Slugging pct. .319

Year	avg	gp-gs	ab	Г	h	2b	3b	hr	rbi	tb	alg%	bb	hbp	80	gdp	ob%	af	ah	ab-att	ро	а	0	fid%
2017	.240	47-31	100	16	24	0	2	0	3	28	.280	6	2	23	1	.296	0	0	10-12	19	0	0	1.000
2018	.234	27-18	47	13	11	0	2	0	0	15	.319	7	0	9	0	.333	0	5	7-9	17	0	1	.944
TOTAL	.238	74-49	147	29	35	0	4	0	3	43	.293	13	2	32	1	.309	0	5	17-21	36	0	1	.973



Lacy Gregory

Infield

So. ► 5-5 ► R/R Kingwood, TX ► (Kingwood HS)

- Leads the team with 28 RBI and ranks second in runs (21), doubles (7) and total bases (62)
- Went 2-for-4 with her first home run in seven games vs. MVSU

Date	Opponent	Pos	AB	R	Н	RBI	2B	3B	HR	BB	SB		HBP SA			GDP	K	PO	A	E	Avg
Feb 08	at UL Monroe	*2b	4	2	4	8	1	0	2	0	0	0	0	0	0	0	0	0	2	0	1.000
Feb 08	vs Central Arkansas	*2b	3	0	1	2	1	0	0	1	0	0	0	0	0	0	0	1	1	0	.714
Feb 09	vs UT Martin	*dh	3	0	2	2	0	0	0	0	0	0	0	0	0	0	0	0	0	0	.700
Feb 16	vs Bowling Green	*2b	3	0	0	0	0	0	0	1	0	0	0	0	0	0	0	4	0	0	.538
Feb 16	vs Rhode Island	*2b	3	1	1	2	0	0	0	1	0	0	0	0	0	0	0	1	0	0	.500
Feb 17	vs Mount St. Mary's	*2b	3	0	0	0	0	0	0	1	0	0	0	0	0	0	0	1	3	0	.421
Feb 18	at Elon	*2b	3	0	0	0	0	0	0	0	0	0	0	0	0	0	0	2	0	0	.364
Feb 24	PRAIRIE VIEW A&M	*1b	1	2	0	0	0	0	0	2	1	0	0	1	0	0	0	12	0	0	.348
Feb 24	GRAMBLING	*dh	3	1	1	0	0	0	0	0	0	0	0	0	0	0	0	0	0	0	.346
Feb 25	GRAMBLING	*dh	3	3	2	3	0	1	1	1	0	0	0	0	0	0	0	0	0	0	.379
Feb 25	PRAIRIE VIEW A&M	*2b/ss	3	1	1	ŏ	1	0	Ó	0	Õ	Ō	0	1	0	Õ	Õ	1	3	0	.375
Mar 02	UNIVERSITY OF TULS	*2b	4	0	0	0	0	0	0	0	0	0	0	0	0	0	0	0	3	0	.333
Mar 03	UT ARLINGTON	*1b	3	Õ	1	Õ	1	Õ	Õ	Õ	Õ	Õ	Õ	0	Õ	Õ	Õ	4	Õ	Õ	.333
Mar 03	NICHOLLS	*2b	3	Ů.	Ó	Õ	Ö	Ö	0	Ö	0	ő	Ö	0	0	0	Ö	1	1	0	.310
Mar 04	NICHOLLS	*2b	3	1	ŏ	1	ŏ	ŏ	ŏ	1	ŏ	ŏ	ŏ	ŏ	ő	ŏ	ŏ	- 1	2	ŏ	.289
Mar 04	UT ARLINGTON	*2b	4	Ó	ŏ	Ó	ŏ	ŏ	ő	Ó	ŏ	ŏ	ŏ	Ö	ő	ŏ	ő	3	1	2	.265
Mar 10	CHARLOTTE-1	*dh	1	Ů.	ŏ	ŏ	ŏ	ŏ	ő	1	ŏ	ŏ	ŏ	1	ŏ	ŏ	1	ŏ	ó	ō	.260
Mar 10	CHARLOTTE-2	*dh	3	1	1	1	ŏ	ŏ	Ö	ó	ŏ	ŏ	ŏ	Ó	ő	ŏ	Ó	ŏ	ő	ŏ	.264
Mar 11	CHARLOTTE	*dh	3	0	- 1	ó	ŏ	Ö	ő	ŏ	ő	ő	ő	0	ő	ő	ő	o o	ő	ő	.268
Mar 13	PACIFIC	*dh/2b	3	0	- 1	1	ő	ő	0	0	ő	ő	ŏ	0	1	ő	1	Ö	0	ő	.271
Mar 13	UCONN	*2b	3	0	4	ó	0	Ö	0	ő	Ö	ő	0	0	ó	ő	4	1	1	ő	274
	IOWA STATE-1	*2b	2	1	- 1	0	1		0	4	0	ő	_	0	ő	0	0	-	0	ő	.281
Mar 14	IOWA STATE-1	*2b		1	1	3	ó	0	0	1	10.00		0	-	200	_	0	2	4	_	.284
Mar 14			3	1	1	3	U	0	1	0	0	0	0	1	0	0		0		0	
Mar 17	at UTSA-1	*2b	4	0	2	1	1	0	0	0	0	0	0	0	0	0	0	1	2	0	.296
Mar 17	at UTSA-2	*2b	4	0		0	0	0	0	0	0	0	0	0	0	0	0	1	3	0	.293
Mar 18	at UTSA	*2b	4	0	1	0	0	0	0	0	0	0	0	0	0	0	1	1	0	0	.291
Mar 20	at Baylor	*2b	3	0	0	0	0	0	0	0	0	0	0	0	0	0	1	2	1	0	.280
Mar 24	LA TÉCH-1	*2b	3	0	0	0	0	0	0	0	0	0	0	0	0	0	2	1	0	0	.271
Mar 24	LA TECH-2	*dh	3	1	2	1	0	0	1	0	0	0	0	0	0	0	0	0	0	0	.284
Mar 25	LA TECH	*2b	4	3	3	1	1	0	1	0	0	0	0	0	0	0	0	1	0	0	.304
Mar 28	TEXAS SOUTHERN-1	*2b	1	1	0	0	0	0	0	0	0	0	1	0	0	0	0	0	0	0	.301
Mar 30	at Florida Atlantic-1	*2b	4	0	0	0	0	0	0	0	0	0	0	0	0	0	1	2	4	0	.289
Mar 30	at Florida Atlantic-2	*2b/dh	2	0	2	1	0	0	0	0	0	0	0	0	0	0	0	1	1	0	.303
Mar 31	at Florida Atlantic	*2b	3	0	0	0	0	0	0	0	0	0	1	0	0	1	0	4	1	0	.294
Apr 04	SAM HOUSTON STAT	*2b/ss	3	0	0	0	0	0	0	0	0	0	0	1	0	0	1	1	5	0	.286
Apr 07	at Mississippi Valley	*2b	0	1	0	0	0	0	0	1	0	0	0	0	0	0	0	0	0	0	.286
Apr 08	at Mississippi Valley-2	*2b	4	1	2	1	0	0	1	0	1	0	0	0	0	0	0	2	0	1	.294
Totals		37gs	109	21	32	28	7	1	7	11	2	0	2	5	1	1	9	51	38	3	.294

On base pct. .366 • Slugging pct. .569

Year	avg	gp-ga	ab	r	h	2b	3b	hr	rbi	tb	alg%	bb	hbp	80	gdp	ob%	af	ah	ab-aff	ро	3	0	fid%
2017	.317	56-56	167	22	53	11	1	7	34	87	.521	16	4	27	2	.386	2	5	4-4	100	28	4	.970
2018	.294	37-37	109	21	32	7	1	7	28	62	.569	11	2	9	1	.366	1	5	2-2	51	38	3	.967
TOTAL	.308	93-93	276	43	85	18	2	14	62	149	.540	27	6	36	3	.378	3	10	6-6	151	66	7	.969



Lindsay Gregory

Utility

So. ► 5-5 ► R/R Kingwood, TX ► (Kingwood HS)

- Leads the team in doubles (8) and tied for team lead in triples (2)
- Earned her first start of the season at catcher against MVSU
- Four-game hit streak is her longest since March 5-12 of last season

Date	Opponent	Pos	AB	R	Н		2B	3B	HR	ВВ	SB		HBP S		SF (K	PO	A	E	Avg
Feb 08	at UL Monroe	*SS	3	2	1	0	0	0	0	1	0	0	0	0	0	0	0	3	1	2	.333
Feb 08	vs Central Arkansas	*SS	4	1	1	0	0	0	0	0	0	0	0	0	0	0	0	1	4	0	.286
Feb 09	vs UT Martin	*SS	1	0	0	0	0	0	0	0	0	0	0	2	0	0	0	2	3	0	.250
Feb 16	vs Rhode Island	*SS	3	0	0	1	0	0	0	0	0	0	0	0	1	0	1	3	0	1	.182
Feb 18	at Elon	*SS	2	0	0	0	0	0	0	0	0	0	0	0	0	0	1	5	0	0	.154
Feb 24	PRAIRIE VIEW A&M	*SS	3	0	1	0	0	0	0	0	0	1	0	0	0	0	0	0	3	0	.188
Feb 24	GRAMBLING	*SS	2	0	2	0	1	0	0	0	2	0	0	0	0	0	0	2	0	0	.278
Feb 25	GRAMBLING	*ss/dh	3	1	1	3	0	1	0	0	0	0	0	0	0	0	1	1	2	0	.286
Feb 25	PRAIRIE VIEW A&M	*SS	1	0	0	0	0	0	0	1	0	0	0	0	0	0	1	2	1	0	.273
Mar 02	UNIVERSITY OF TULS	*SS	3	0	0	0	0	0	0	0	0	0	0	0	0	0	1	1	1	0	.240
Mar 03	UT ARLINGTON	*SS	2	0	1	0	0	0	0	0	0	0	0	0	0	0	0	1	1	0	.259
Mar 03	NICHOLLS	*SS	1	0	0	0	0	0	0	0	0	0	0	1	0	0	0	2	3	0	.250
Mar 04	NICHOLLS	*SS	3	1	2	0	2	0	0	1	0	0	0	0	0	0	0	3	2	0	.290
Mar 04	UT ARLINGTON	*SS	4	1	2	1	1	0	0	1	0	0	0	0	0	0	0	1	2	1	.314
Mar 10	CHARLOTTE-1	*SS	2	Ó	0	0	0	Ō	Õ	2	0	0	0	0	0	0	1	0	1	0	.297
Mar 10	CHARLOTTE-2	*SS	4	1	2	Ö	1	Õ	Ŏ	ō	0	0	ŏ	Ö	Õ	0	Ö	1	2	0	317
Mar 11	CHARLOTTE	*SS	3	ó	ō	Õ	Ó	Õ	Õ	Õ	0	Õ	ŏ	Õ	Õ	0	1	1	2	0	.295
Mar 13	PACIFIC	*SS	2	ĭ	2	1	Ö	Õ	ŏ	1	1	0	0	ĭ	Õ	0	0	0	3	Õ	.326
Mar 13	UCONN	*SS	2	ó	1	0	ŏ	ŏ	ŏ	Ó	0	ŏ	ŏ	ó	ň	ŏ	ő	ž	3	ŏ	.327
Mar 14	IOWA STATE-1	*SS	3	ŏ	Ó	ŏ	ő	ŏ	ŏ	ŏ	ŏ	ő	ő	1	ŏ	ő	1	4	1	ŏ	308
Mar 14	IOWA STATE-2	*SS	2	2	1	ő	ő	ŏ	ŏ	1	ŏ	ő	ŏ	1	Õ	ŏ	0	4	4	2	315
Mar 17	at UTSA-1	*SS	7	1	1	ő	1	ŏ	ŏ	0	0	ő	0	Ó	ő	0	1	1	ō	0	.310
Mar 17	at UTSA-2	*SS	3	4	4	ň	0	ő	ŏ	1	ő	ő	0	ő	ő	ő	0	ò	1	ő	.311
Mar 18	at UTSA	*SS	4	0	ó	0	Ö	0	ő	Ó	0	0	0	0	Ö	0	1	1	4	Ö	292
Mar 20	at Baylor	*SS	2	ŏ	1	0	ő	ő	ŏ	0	Ö	0	1	0	0	0	4	3	0	0	.299
Mar 24	LA TECH-1	*SS	3	ő	2	2	Ö	ő	ő	Ö	0	1	Ó	1	Ö	0	0	5	1	0	314
Mar 24	LA TECH-2	*SS	0	ő	6	2	0	ő	ŏ	ŏ	ő	0	4	4	ŏ	0	ő	2	3	0	.306
Mar 25	LA TECH	A	4	0	4	1	1	0	ő	7	0	0	0	0	0	0	0	4	0	2	.303
	TEXAS SOUTHERN-1	*SS	4	0	0	,	0	0	0	0		0	0	0	Ů,	0	4	4	4	2	
Mar 28		*SS	2	Ü	U	U	0	_	Ů.	U	0	0	0	_	U	-	- 1	0		U	.295
Mar 30	at Florida Atlantic-1	*SS	4	Ų	1	0	0	0	0		0	0	0	1	Ů,	0	0	1	1	1	.300
Mar 30	at Florida Atlantic-2	*SS	1	1	0	0	0	0	0	1	0	0	0	0	0	0	0	2	0	0	.296
Mar 31	at Florida Atlantic	*SS	3	1	0	0	0	0	0	1	0	0	0	0	0	0	0	0	2	0	.286
Apr 04	SAM HOUSTON STAT	*ss/2b	4	0	2	2	0	0	0	0	0	0	0	0	0	0	0	0	4	1	.295
Apr 07	at Mississippi Valley	*SS	1	1	1	0	0	0	0	0	1	0	0	0	0	0	0	0	0	0	.303
Apr 08	at Mississippi Valley-1	*C	4	0	1	3	1	0	0	0	0	0	0	0	0	0	2	5	0	0	.301
Apr 08	at Mississippi Valley-2	*SS	4	1	2	3	0	1	0	0	0	0	0	0	0	0	0	4	_1	0	.309
Totals		36gs	97	16	30	17	8	2	0	12	4	2	2	9	1	0	14	68	54	10	.309

On base pct. .393 . Slugging pct. .433

Year	avg	gp-ga	ab	T	h	2b	3b	hr	rbi	tb	alg%	bb	hbp	80	gdp	ob%	af	ah	ab-att	ро	а	. 0	fld%
2017	.307	55-54	163	19	50	10	0	3	22	69	.423	13	5	24	0	.374	1	11	9-10	123	65	7	.964
2018	.309	36-36	97	16	30	8	2	0	17	42	.433	12	2	14	0	.393	1	9	4-6	68	54	10	.924
TOTAL	.308	91-90	260	35	80	18	2	3	39	111	.427	25	7	38	0	.381	2	20	13-16	191	119	17	.948

#GMG 20 @MeanGreenSB @ w 1



Miranda Holguin

Utility

Fr. → 5-0 → R/R Cibolo, TX → (Steele HS)

- Scored a career-high two runs in the series opener against MVSU
- Appeared in 25 of the Mean Green's 38 games
- Made her first error in 22 apperances vs. MVSU

Date Feb 08	Opponent ot III Manyoo	Pos 2b	AB	R	H	RBI	2B	3B 0	HR	ВВ	SB	cs	нвр		SF 0	GDP	K	PO	A	E	Avg .000
	at UL Monroe		0	V	0	0	0	0	0	0	0	0	0	0	U	0	0	-	0	Ů.	
Feb 08	vs Central Arkansas	SS	0	0	U	U	U	0	Ü	U	0	U	0	Ü	U	U	U	U	Ď.	4	.000
Feb 16	vs Bowling Green	*SS	3	U	U	0	U	0	U	U	0	0	0	0	U	0	1	2	5	1	.000
Feb 16	vs Rhode Island	2b	0	0	0	0	0	0	0	0	0	0	0	0	0	0	0	0	0	0	.000
Feb 17	vs Mount St. Mary's	2b	0	0	0	0	0	0	0	0	0	0	0	0	0	0	0	0	3	0	.000
Feb 25	GRAMBLING	pr/2b	0	0	0	0	0	0	0	0	0	0	0	0	0	0	0	0	0	0	.000
Feb 25	PRAIRIE VIEW A&M	2b	0	0	0	0	0	0	0	0	0	0	0	0	0	0	0	0	0	0	.000
Mar 04	UT ARLINGTON	2b	0	0	0	0	0	0	0	0	0	0	0	0	0	0	0	0	1	0	.000
Mar 10	CHARLOTTE-1	*2b	3	0	0	0	0	0	0	0	0	0	0	0	0	0	1	2	1	0	.000
Mar 10	CHARLOTTE-2	*2b	2	0	0	0	0	0	0	0	0	0	0	0	0	0	0	3	1	0	.000
Mar 11	CHARLOTTE	*2b	1	0	0	0	0	0	0	0	0	0	0	0	0	0	0	5	2	0	.000
Mar 13	UCONN	2b	0	0	0	0	0	0	0	0	0	0	0	0	0	0	0	1	0	0	.000
Mar 14	IOWA STATE-1	2b	0	0	0	0	0	0	0	0	0	0	0	0	0	0	0	0	1	0	.000
Mar 14	IOWA STATE-2	2b	0	0	0	0	0	0	0	0	0	0	0	0	0	0	0	0	1	0	.000
Mar 18	at UTSA	pr/2b	0	0	0	0	0	0	0	0	0	0	0	0	0	0	0	1	0	0	.000
Mar 24	LA TECH-1	2b	0	0	0	0	0	0	0	0	0	0	0	0	0	0	0	0	0	0	.000
Mar 24	LA TECH-2	2b	0	0	0	0	0	0	0	0	0	0	0	0	0	0	0	1	1	0	.000
Mar 25	LA TECH	pr	0	0	0	0	0	0	0	0	0	0	0	0	0	0	0	0	0	0	.000
Mar 28	TEXAS SOUTHERN-1	SS	2	1	1	1	0	0	0	0	0	0	0	0	0	0	0	2	3	0	.091
Mar 30	at Florida Atlantic-1	2b	0	0	0	0	0	0	0	0	0	0	0	0	0	0	0	0	0	0	.091
Mar 30	at Florida Atlantic-2	ph/ss	0	1	0	0	0	0	0	1	0	0	0	0	0	0	0	0	0	0	.091
Mar 31	at Florida Atlantic	2b	0	0	0	0	0	0	0	Ó	0	0	0	0	0	0	0	0	0	0	.091
Apr 04	SAM HOUSTON STAT	SS	0	0	0	0	0	0	0	0	0	0	0	0	0	0	0	0	2	0	.091
Apr 07	at Mississippi Valley	SS	2	2	0	0	0	0	0	1	1	0	0	0	0	0	0	0	1	0	.077
Apr 08	at Mississippi Valley-1	*SS	3	0	1	1	0	0	0	0	1	0	0	0	0	0	2	2	1	1	.125
Totals	The state of the s	5gs	16	4	2	2	0	0	0	2	2	0	0	0	0	0	4	20	23	4	.125

On base pct. .222 • Slugging pct. .125

Year	avg	gp-ga	ab	r	h	2b	3b	hr	rbi	tb	sig%	bb	hbp	80	gdp	ob%	af	ah	ab-att	po	а	0	fid%
2018	.125	25-5	16	4	2	0	0	0	2	2	.125	2	0	4	0	.222	0	0	2-2	20	23	4	.915
TOTAL	.125	25-5	16	4	2	0	0	0	2	2	.125	2	0	4	0	.222	0	0	2-2	20	23	4	.915



Ally Lindsey

Pitcher

Fr. ▶ 5-9 ▶ R/R Flower Mound, TX ▶ (Marcus HS)

- Tied her career high with four innings pitched and three strikeouts against MVSU on April 8
- District 5-6A Pitcher of the Year in 2017

Date	Opponent	GS	IP	Н	R	ER	ВВ	SO	2B	3B	HR	WP	BK HE	3P	IBB	Score	W-L	Sv	ERA	NP
Feb 16	vs Rhode Island		1.0	0	2	2	2	0	0	0	0	0	0	1	0	7-5	0-0	0	14.00	24
Feb 18	at Elon		0.0	1	0	0	1	0	0	0	0	0	0	1	0	1-6	0-0	0	14.00	7
Feb 25	GRAMBLING		1.0	1	0	0	0	0	0	0	0	1	0	0	0	14-3	0-0	0	7.00	12
Feb 25	PRAIRIE VIEW A&M	*	4.0	1	0	0	2	2	1	0	0	0	0	1	0	3-2	0-0	0	2.33	51
Mar 03	UT ARLINGTON		1.2	7	7	5	1	1	1	0	1	1	0	0	0	0-10	0-0	0	6.39	56
Mar 04	NICHOLLS	*	2.0	3	3	3	3	0	1	0	1	0	0	0	0	7-10	0-0	0	7.24	37
Mar 10	CHARLOTTE-2		0.0	1	0	0	1	0	1	0	0	1	0	1	0	4-7	0-0	0	7.24	7
Mar 13	PACIFIC		3.0	1	2	2	3	3	0	0	0	0	0	0	0	4-10	0-0	0	6.63	65
Mar 17	at UTSA-2		0.2	1	0	0	0	0	1	0	0	0	0	0	0	6-9	0-0	0	6.30	10
Mar 25	LA TECH		0.1	1	2	2	2	0	0	0	1	0	0	0	0	9-7	0-0	0	7.17	21
Mar 30	at Florida Atlantic-2		4.0	8	4	4	2	3	2	0	0	0	0	0	0	4-12	0-0	0	7.13	87
Apr 08	at Mississippi Valley-2	*	4.0	7	4	2	0	3	1	1	0	1	0	0	0	7-4	0-0	0	6.46	63
Totals		3	21.2	32	24	20	17	12	8	1	3	4	0	4	0	66-85	0-0	0	6.46	1720

Year	ега	W-I	app	ga	cg	sho	87	ip	h	г	er	bb	80	2b	3b	hr	bf	bavg	wp	hbp	bk	afa	aha
2018	6.46	0-0	12	3	0	0/0	0	21.2	32	24	20	17	12	8	1	3	119	.337	4	4	0	1	2
TOTAL	6.46	0-0	12	3	0	0/0	0	21.2	32	24	20	17	12	8	1	3	119	.337	4	4	0	1	2

#GMG 22 @MeanGreenSB ® ***



Rhylie Makawe

Infield

Jr. → 5-5.5 → R/R Aledo, TX → (Aledo HS)

- Leads the team in on-base percentage (.429) and hit-by-pitches (6)
- Became the eighth Mean Green player with multiple HR vs. MVSU
- Hit .314 in the month of March (16-for-51); hit .263 in February

Date	Opponent	Pos	AB	R	Н		2B	3B	HR	ВВ	SB		HBP S	AC	SF	GDP	K	PO	A	E	Avg
Feb 08	at UL Monroe	*1b	3	0	0	0	0	0	0	0	0	0	0	0	0	0	0	5	0	1	.000
Feb 08	vs Central Arkansas	*1b	2	0	1	1	0	0	0	1	0	0	0	0	0	0	0	8	0	0	.200
Feb 09	vs UT Martin	*3b	2	0	0	0	0	0	0	0	0	0	0	0	0	0	1	1	0	0	.143
Feb 16	vs Bowling Green	ph	1	0	1	1	0	0	0	0	0	0	0	0	0	0	0	0	0	0	.250
Feb 16	vs Rhode Island	*1b	4	0	1	0	1	0	0	0	0	0	0	0	0	0	1	5	0	0	.250
Feb 17	vs Mount St. Mary's	*1b	2	1	0	0	0	0	0	1	0	0	0	1	0	0	0	14	0	0	.214
Feb 18	at Elon	*1b	0	0	0	0	0	0	0	1	0	0	1	0	0	0	0	3	0	0	.214
Feb 24	GRAMBLING	*3b	3	0	0	0	0	0	0	0	0	0	0	0	0	0	0	1	0	0	.176
Feb 25	GRAMBLING	*1b	2	2	2	1	1	0	0	1	0	Õ	0	0	0	0	Õ	8	0	0	.263
Mar 02	UNIVERSITY OF TULS	*1b	3	0	ō	Ó	Ö	Ō	0	0	Õ	ŏ	Ō	0	Ö	O.	3	7	0	1	.227
Mar 03	UT ARLINGTON	1b	Õ	Õ	Õ	ŏ	Õ	Ŏ	Õ	Õ	Õ	Õ	Õ	ŏ	Õ	ŏ	ŏ	1	Õ	Ó	.227
Mar 04	NICHOLLS	*1b	4	0	ĭ	ő	ň	Ö	Ö	Ö	0	ŏ	Õ	0	Ö	Õ	ŏ	6	0	0	.231
Mar 04	UT ARLINGTON	*1b	3	2	2	ŏ	1	Õ	ő	ŏ	ŏ	ŏ	1	Ö	Ö	ő	ŏ	10	2	ŏ	.276
Mar 10	CHARLOTTE-1	*1b	2	1	ō	ŏ	Ó	ŏ	ŏ	1	ŏ	ŏ	Ó	ŏ	ő	ŏ	2	6	ō	ŏ	.258
Mar 10	CHARLOTTE-2	*1b	3	0	2	2	ŏ	ŏ	ŏ	Ó	ŏ	ň	ŏ	ŏ	ő	ŏ	ō	7	1	ŏ	.294
Mar 11	CHARLOTTE	*1b	3	0	1	Õ	ŏ	ŏ	ő	ő	ŏ	ň	ŏ	ŏ	ŏ	ŏ	ŏ	8	2	ŏ	.297
Mar 13	PACIFIC	*1b	2	0	0	ŏ	ň	Ö	ő	1	ŏ	ň	ő	ŏ	ő	ŏ	ŏ	11	1	ŏ	.282
Mar 13	UCONN	*1b	2	0	ő	ŏ	ő	ő	0	0	Ö	ŏ	ő	0	ő	ŏ	ő	4	0	Ö	.268
Mar 14	IOWA STATE-1	*1b	5	1	2	1	ň	ő	0	0	ő	ň	ŏ	1	ő	ŏ	ň	6	0	ő	.302
Mar 14	IOWA STATE-2	*1b	2	4	1	4	ő	Ö	1	1	0	0	ő	0	ő	0	4	12	0	0	.304
Mar 17	at UTSA-1	*1b	3	4	2	,	Ů,	0	0	ó	0	ŭ	Ö	0	0	ŏ	,	12	0	ő	.327
	at UTSA-2		3	4		4	Ů.	U	0		U	V				_	Ů	0	0		
Mar 17		*1b	3	1	2	1	0	0	0	0	0	Ü	0	0	0	0	0	6	0	0	.346
Mar 18	at UTSA	*1b	3	U	0	U	0	0	U	0	0	0	0	0	0	0	1	3	1	1	.327
Mar 20	at Baylor	*1b	2	U	0	0	0	0	0	0	0	0	0	0	0	0	2	5	0	0	.316
Mar 24	LA TÉCH-1	*1b	2	1	0	0	0	0	0	0	0	0	1	0	0	0	0	3	0	0	.305
Mar 24	LA TECH-2	*1b	3	0	0	0	0	0	0	0	0	0	0	0	0	0	0	9	1	0	.290
Mar 25	LA TECH	*1b	2	1	1	0	1	0	0	0	0	0	1	1	0	0	0	8	0	0	.297
Mar 28	TEXAS SOUTHERN-1	*1b/dh	1	- 1	0	1	0	0	0	1	0	0	0	0	0	0	0	2	0	0	.292
Mar 30	at Florida Atlantic-1	*1b	1	0	0	0	0	0	0	1	0	0	0	1	0	0	1	6	0	0	.288
Mar 30	at Florida Atlantic-2	*1b	2	0	2	2	0	0	0	0	0	0	1	0	0	0	0	6	0	0	.309
Mar 31	at Florida Atlantic	*1b	2	0	0	0	0	0	0	0	0	0	1	0	0	0	0	3	1	0	.300
Apr 04	SAM HOUSTON STAT	*3b	3	0	1	0	0	0	0	0	0	0	0	0	0	0	0	1	1	0	.301
Apr 07	at Mississippi Valley	*1b	4	1	2	0	1	0	0	0	1	0	0	0	0	0	0	4	0	0	.312
Apr 08	at Mississippi Valley-1	*1b	4	2	1	2	0	0	1	0	0	0	0	0	0	0	0	7	1	0	.309
Apr 08	at Mississippi Valley-2	dh/3b	1	1	1	2	0	0	0	1	0	0	0	0	0	0	0	0	0	0	.317
Totals		32gs	82	17	26	15	- 5	0	2	10	1	0	6	4	0	0	12	191	11	3	317

Year	avg	gp-gs	ab	r	h	2b	3b	hr	rbi	tb	alg%	bb	hbp	80	gdp	ob%	af	ah	ab-att	ро	а	Θ	fld%
2016	.280	54-54	143	17	40	8	0	6	25	66	.462	19	10	29	1	.397	2	8	4-5	330	17	7	.980
2017	.152	43-42	99	11	15	0	0	0	6	15	.152	16	10	26	1	.328	0	4	1-2	249	17	3	.989
2018	.317	35-32	82	17	26	5	0	2	15	37	.451	10	6	12	0	.429	0	4	1-1	191	11	3	.985
TOTAL	.250	132-128	324	45	81	13	0	8	46	118	.364	45	26	67	2	.383	2	16	6-8	770	45	13	.984



Nicole Ochotnicki

Catcher

So. ► 5-8 ► R/R Cedar Park, TX ► (Vista Ridge HS)

- Leads the team with 10 sacrifice hits
- Only player to start all 38 games this season
- Has a five-game hitting streak in which she's batting 6-18 (.333)

Date	Opponent	Pos	AB	R	Н	RBI	2B	3B	HR	ВВ	SB		HBP SAC		GDP	K	PO	A	E	Avg
Feb 08	at UL Monroe	*C	4	0	3	0	0	0	0	0	0	0	0 0	0		0	2	0	2	.750
Feb 08	vs Central Arkansas	*c	3	0	1	0	0	0	0	0	0	0	0 0	0		- 1	6	1	0	.571
Feb 09	vs UT Martin	*c	2	0	0	0	0	0	0	0	0	0	0 1	0	0	1	6	1	0	.444
Feb 16	vs Bowling Green	*C	3	0	1	0	0	0	0	0	0	0	0 1	0	0	0	10	0	0	.417
Feb 16	vs Rhode Island	*c	4	1	2	1	0	0	1	0	0	0	0 0	0	0	2	9	0	0	.438
Feb 17	vs Mount St. Mary's	*c	3	1	1	0	0	0	0	1	0	0	0 0	0	0	1	3	0	0	.421
Feb 18	at Elon	*c	3	0	0	0	0	0	0	0	0	0	0 0	0	0	0	5	0	0	.364
Feb 24	PRAIRIE VIEW A&M	*c	3	1	1	2	0	0	1	0	0	0	0 0	0	0	0	6	1	0	.360
Feb 24	GRAMBLING	*c	0	0	0	0	0	0	0	1	0	0	0 2	0	0	0	14	0	0	.360
Feb 25	GRAMBLING	*c	2	1	1	2	0	0	1	0	0	0	1 0	0	0	0	3	2	0	.370
Feb 25	PRAIRIE VIEW A&M	*c	1	0	1	1	0	0	0	2	0	0	0 1	0	0	0	5	1	0	.393
Mar 02	UNIVERSITY OF TULS	*c	3	0	0	0	0	0	Ō	0	0	0	0 0	0	0	1	7	Ö	0	.355
Mar 03	UT ARLINGTON	*c	2	Õ	1	Õ	Õ	Ö	ŏ	Õ	Õ	Õ	0 1	Õ	Ö	Ó	5	ŏ	Õ	.364
Mar 03	NICHOLLS	*c	3	ŏ	1	0	1	Õ	ŏ	Õ	0	Ö	ŏ o			Ö	4	ŏ	Õ	.361
Mar 04	NICHOLLS	*c	ŭ	ŏ	Ó	Õ	0	Õ	Õ	Õ	Õ	Õ	0 0	Ö		2	6	1	Õ	.325
Mar 04	UT ARLINGTON	*c	À	ŏ	2	1	Õ	Õ	ŏ	Õ	0	Ö	1 0		10.7	1	2	Ó	ŏ	.341
Mar 10	CHARLOTTE-1	*c	3	ŏ	3	ó	ŏ	ő	ŏ	ŏ	Õ	ŏ	0 0		Õ	ò	6	1	ŏ	383
Mar 10	CHARLOTTE-2	*c	Ä	1	0	0	ő	ő	ő	0	0	Ö	0 0		1	1	5	1	1	.353
Mar 11	CHARLOTTE	*c	5	ó	1	ő	1	ő	ŏ	1	ő	ŏ	0 0		Ó	Ó	ĭ	1	ó	.358
Mar 13	PACIFIC	*c	7	ŏ	4	ő	Ó	ő	ŏ	ò	1	ő	0 0	ŏ	10.7	ő	7	4	ŏ	.351
Mar 13	UCONN	*c	3	ŏ	0	ő	0	ő	ő	0	Ó	ő	0 0	Ö	0	1	6	4	ő	.333
Mar 14	IOWA STATE-1	*c	2	ŏ	1	0	0	Ö	ő	0	0	ő	0 0		· ·	2	2	ó	0	.333
Mar 14	IOWA STATE-1	*c	3	2	3	2	1	0	ő	ŏ	1	ő	0 0	Ö	0	0	4	0	ő	.358
	at UTSA-1	*c	- 4	0	0			_	ŏ	1	0	_	-		~	_	7	_	Ö	.343
Mar 17			3	0	4	0	0	0		- 1	0	0	0 0		0	0	2	0	0	.343
Mar 17	at UTSA-2	*c	2	_	- 1	,	~	0	0	0	_	0				0	_	~	-	
Mar 18	at UTSA	*c	2	0	V	0	0	0	0	0	0	0	0 1	0		0	6	0	0	.338
Mar 20	at Baylor	*c	3	0	U	Ü	0	0	0	0	0	0	0 0		10 To 10 To 10	1	2		1	.325
Mar 24	LA TÉCH-1	*c	4	0	1	0	0	0	0	0	0	0	0 1	0		0	3	1	1	.329
Mar 24	LA TECH-2	*c	4	Ų	2	1	0	0	0	0	0	0	0 0	0	0	2	3	1	0	.337
Mar 25	LA TECH	*c	4	1	1	0	0	0	0	0	0	0	0 0			1	3	0	0	.333
Mar 28	TEXAS SOUTHERN-1	*c	4	1	1	0	0	0	0	0	0	0	0 0	0	0	0	8	2	0	.330
Mar 30	at Florida Atlantic-1	*c	2	0	0	1	0	0	0	0	0	0	0 1	1	0	0	9	0	0	.323
Mar 30	at Florida Atlantic-2	*c	2	0	0	0	0	0	0	0	0	0	0 0	_	0	1	2	1	0	.316
Mar 31	at Florida Atlantic	*C	4	1	1	2	0	0	- 1	0	0	0	0 0	0	0	0	8	1	1	.313
Apr 04	SAM HOUSTON STAT	*c	3	0	1	0	0	0	0	1	0	0	0 0	0	0	0	3	0	1	.314
Apr 07	at Mississippi Valley	*c	3	0	1	2	0	0	0	0	0	0	0 1	0	0	1	10	0	0	.314
Apr 08	at Mississippi Valley-1	*dh	4	1	2	0	0	0	0	0	2	0	0 0	0	0	0	0	0	0	.321
Apr 08	at Mississippi Valley-2	*c	4	0	1	_ 1	1	0	0	0	1	0	0 0	0	0	0	9	2	0	.319

Year	avg	gp-ga	ab	r	h	2b	3b	hr	rbi	tb	alg%	bb	hbp	80	gdp	ob%	af	ah	ab-att	ро	а	8	fid%
2017	.202	49-46	119	5	24	7	0	1	7	34	.286	8	5	36	1	.280	0	5	0-1	167	24	4	.979
2018	.319	38-38	113	11	36	4	0	4	17	52	.460	7	2	19	- 1	.363	2	10	5-5	196	21	7	.969
TOTAL	.259	87-84	232	16	60	11	0	5	24	86	.371	15	7	55	2	.320	2	15	5-6	363	45	11	.974

#GMG 24 @MeanGreenSB @ w 1



Harley Perella

Infield


Jr. → 5-5 → R/R Frisco, TX → (Heritage HS)

- One hit from reaching 100 in her career
- Started 26 of the last 29 games at the third base for the Mean Green
- Has one error in last seven games; five in previous seven games

Date	Opponent	Pos	AB	R	Н		2B	3B	HR	ВВ	SB		HBP SAG		F GI		K	PO	A	E	Avg
Feb 08	at UL Monroe	*3b	4	2	1	0	0	0	0	0	0	0			0	0	0	2	1	1	.250
Feb 08	vs Central Arkansas	*3b	2	0	0	0	0	0	0	0	0	0			0	0	0	0	0	0	.167
Feb 09	vs UT Martin	3b	1	0	0	0	0	0	0	0	0	0			0	0	0	1	1	1	.143
Feb 16	vs Bowling Green	*3b	2	0	0	0	0	0	0	0	0	0			0	0	0	0	3	0	.111
Feb 16	vs Rhode Island	3b	0	0	0	0	0	0	0	0	0	0	0 ()	0	0	0	0	0	0	.111
Feb 17	vs Mount St. Mary's	*3b	2	1	2	2	0	0	0	1	1	0	0 ()	0	0	0	0	2	0	.273
Feb 18	at Elon	*3b	1	0	0	0	0	0	0	0	1	0	0		0	0	0	0	1	0	.250
Feb 24	PRAIRIE VIEW A&M	*3b	2	0	0	0	0	0	0	0	0	0	0 ()	0	0	0	0	2	1	.214
Feb 25	GRAMBLING	*3b	3	2	2	1	0	0	0	0	1	0	0 ()	0	0	0	1	2	0	.294
Feb 25	PRAIRIE VIEW A&M	*3b	3	0	1	0	0	1	0	0	0	0	0 ()	0	0	0	1	1	0	.300
Mar 02	UNIVERSITY OF TULS	*3b	3	1	1	1	0	0	1	0	0	0	0 ()	0	0	2	2	1	0	.304
Mar 03	UT ARLINGTON	*3b	2	0	0	0	0	0	0	0	0	0	0 ()	0	0	1	3	3	0	.280
Mar 03	NICHOLLS	*3b	3	0	1	0	0	0	0	0	0	0	0 ()	0	0	1	1	4	0	.286
Mar 04	NICHOLLS	*3b	4	1	2	1	0	0	1	0	0	0	0 ()	0	0	2	0	1	0	.312
Mar 04	UT ARLINGTON	*3b	4	1	1	0	0	0	0	0	0	0	0 ()	0	0	1	2	1	1	.306
Mar 10	CHARLOTTE-1	*3b	2	0	0	Õ	0	0	Õ	1	0	Õ	0 ()	ŏ	0	Ó	ō	2	1	.289
Mar 10	CHARLOTTE-2	*3b	3	0	1	Õ	Õ	0	0	0	Õ	Õ	0 ()	Õ	0	Õ	1	1	1	.293
Mar 11	CHARLOTTE	*3b	2	0	Ó	Õ	Õ	0	0	0	0	Õ	0		Ŏ	Õ	Õ	0	Ó	Ó	.279
Mar 13	PACIFIC	*3b	3	0	1	Õ	Õ	0	Õ	Õ	1	Õ	0 1)	Õ	0	1	2	4	ŏ	283
Mar 13	UCONN	*3b	2	0	Ó	Õ	Õ	0	Õ	1	Ó	Õ	0)	ŏ	Ő.	1	1	0	0	.271
Mar 14	IOWA STATE-1	*3b	5	Õ	Õ	Õ	Õ	0	0	Ó	Õ	Õ	Õ	1	ñ	0	0	1	1	Õ	.260
Mar 14	IOWA STATE-2	*3b	3	0	0	ñ	Õ	0	Õ	0	0	Õ	0 (Õ	0	1	1	1	2	.245
Mar 17	at UTSA-1	*3b	3	ŏ	1	1	1	Õ	ŏ	ŏ	Õ	Õ		1	ŏ	Õ	1	Ó	1	ō	250
Mar 17	at UTSA-2	*3b	ž	Õ	Ó	Ó	Ó	o.	ŏ	ŏ	0	ő	0		ŏ	Ö	1	0	1	1	.241
Mar 20	at Baylor	*3b	5	Õ	1	ŏ	ŏ	Õ	ň	ŏ	ő	1)	ŏ	Õ	1	Õ	1	Ó	250
Mar 24	LA TECH-1	*3b	3	1	1	1	ŏ	0	1	ŏ	Ö	Ó		Ó	ŏ	0	n	2	1	1	.254
Mar 24	LA TECH-2	*3b	2	1	1	1	ŏ	Õ	ó	ŏ	Õ	ŏ	100	í	ŏ	Õ	ĭ	1	3	Ó	262
Mar 25	LA TECH	*3b	2	0	1	0	ŏ	ñ	ŏ	Ö	0	ő			ŏ	0	Ó	2	3	1	.265
Mar 28	TEXAS SOUTHERN-1	*3b	2	0	ó	ň	ŏ	0	ŏ	ŏ	1	ň		í	ň	ň	ň	ñ	ň	ó	.257
Mar 30	at Florida Atlantic-1	*3b	2	ŏ	1	ň	ő	0	ŏ	ő	0	1	_)	0	0	Ö	1	1	ő	.260
Mar 30	at Florida Atlantic-2	*3b	2	0	'n	0	0	0	ő	ŭ	0	ó	-	,	ŏ	Ö	0	4	1	1	250
Mar 31	at Florida Atlantic	*3b	2	0	0	0	0	ő	0	ŏ	0	0		í	0	0	1	2	2	0	.241
		777	0	0	0	0	ŏ	0	0	0	0	0	0		0	0	ó	2	ő	ŏ	241
Apr 04	SAM HOUSTON STAT	pr	- 1	0	_	0	0	0	U	V	0	0			_	0		0		_	
Apr 07	at Mississippi Valley	*3b	1	0	0	0	0	0	0	0	0	0	100		0	0	0	0	0	0	.237
Apr 08 Totals	at Mississippi Valley-1	*3b	83	10	19	8	4	1	3	3	0	2	2	1	0	0	15	28	47	12	.229
rotals		32gs	63	10	19	ŏ	- 1	- 54	3	3	0	2	2	•	U.	U	10	28	41	12	.229

On base pct. .273 • Slugging pct. .373

Year	avg	gp-ga	ab	r:	h	2b	3b	hr	rbi	tb	alg%	bb	hbp	80	gdp	ob%	af	ah	ab-att	ро	а	8	fid%
2016	.292	54-53	161	20	47	10	0	5	28	72	.447	7	7	35	0	.347	1	2	6-9	40	72	6	.949
2017	.234	55-51	141	16	33	9	1	4	23	56	.397	9	9	38	0	.317	2	2	6-8	54	94	11	.931
2018	.229	35-32	83	10	19	1	1	3	8	31	.373	3	2	15	0	.273	0	4	6-8	28	47	12	.862
TOTAL	.257	144-136	385	46	99	20	2	12	59	159	.413	19	18	88	0	.320	3	8	18-25	122	213	29	.920



Maria Priest

Pitcher/Infield

Fr. ▶ 5-9 ▶ R/R Stonewall, OK ▶ (Latta HS)

- Leads the team in saves (2), games finished (11) and HR allowed (12)
- Made 15 starts and nine relief appearances for the Mean Green
- Tied for the most saves by a freshman pitcher in program history

Date Feb 08	Opponent at UL Monroe	GS	1P 2.0	H 10	R 9	ER	BB	SO 0	2B 3	3B 0	HR 0	WP 0	BK I	НВР	IBB 0	Score 10-12	W-L 0-1	Sv 0	ERA 10.50	NP
				_	2	- 1	4	0	0	0		0	0	0	_		0-2	0		
Feb 08	vs Central Arkansas		3.2	5	3	- 1	1	3	0	0	0	0	0	Ü	0	4-5		U	4.94	1
Feb 09	vs UT Martin		2.1	3	U	0	U	0	U	0	U	U	0	U	U	5-2	0-2		3.50	
Feb 16	vs Bowling Green		3.2	2	- 2	0	0	3	0	0	0	U	0	0	0	2-3	0-3	1	2.40	
Feb 16	vs Rhode Island	*	3.0	4	2	2	3	5	0	0	0	1	0	0	0	7-5	0-3	1	2.86	72
Feb 17	vs Mount St. Mary's	*	7.0	7	2	2	2	3	1	1	0	0	0	2	0	6-2	1-3	1	2.58	98
Feb 24	PRAIRIE VIEW A&M	*	7.0	4	0	0	0	6	1	0	0	0	0	0	0	7-0	2-3	1	1.95	100
Feb 25	GRAMBLING	*	4.0	7	3	2	1	3	0	0	1	0	0	1	0	14-3	3-3	1	2.14	59
Feb 25	PRAIRIE VIEW A&M		1.0	0	0	0	0	1	0	0	0	0	0	0	0	3-2	4-3	1	2.08	12
Mar 02	UNIVERSITY OF TULS	*	7.1	7	4	2	1	4	4	0	0	1	0	0	0	3-4	4-4	1	2.05	106
Mar 03	NICHOLLS	±	6.1	9	5	5	0	0	4	0	0	0	0	0	0	1-6	4-5	1	2.51	70
Mar 04	NICHOLLS		1.1	4	5	5	1	1	0	0	1	1	0	0	0	7-10	4-6	1	3.16	32
Mar 04	UT ARLINGTON	*	8.0	10	8	4	1	2	1	0	1	0	0	1	0	9-8	5-6	1	3.21	132
Mar 10	CHARLOTTE-2	*	6.0	7	5	5	1	3	2	0	2	ő	0	0	0	4-7	5-7	1	3.46	
Mar 11	CHARLOTTE		4.0	5	1	1	2	1	1	Õ	ō	ő	Õ	ŏ	Õ	0-4	5-7	1	3.36	
Mar 13	PACIFIC	*	4.0	13	ģ	8	1	1	1	Ő.	2	ñ	Õ	ŏ	ŏ	4-10	5-8	1	3.96	
Mar 14	IOWA STATE-2	*	7.0	8	6	4	3	1	3	Õ	ō	1	Õ	1	Õ	9-6	6-8	1	3.97	119
Mar 17	at UTSA-2	*	5.1	9	õ	7	1	2	2	ñ	2	Ó	Õ	1	ŏ	6-9	6-9	1	4.30	
Mar 24	LA TECH-1		1.0	ň	ň	n	ó	ñ	ñ	ň	ñ	ň	ň	ó	ŏ	6-2	6-9	1	4.25	8
Mar 24	LA TECH-2	*	6.0	7	2	2	ž	1	2	1	ő	ŏ	ŏ	ŏ	ŏ	4-3	7-9	4	4.12	
Mar 25	LA TECH		6.2	6	2	1	2	2	1	0	1	0	0	ň	0	9-7	8-9	4	3.91	106
				- 1	2	- 0	0	3		0	0	0	0	0	Ů,	7-0				
Mar 28	TEXAS SOUTHERN-1		3.0	1	Ü	U	Ų	2	0	U	0	Ü	U	V	Ü		8-9	2	3.79	33
Mar 30	at Florida Atlantic-2	- 1	0.2		8	8	1	0	0	0	2	0	0	U	0	4-12	8-10	2	4.33	34
Apr 04	SAM HOUSTON STAT		7.0	1	4	2	_1	2	2	0	0	1	0	0	0	3-4	8-11	2	4.17	99
Apr 08	at Mississippi Valley-1	*	6.0	2	0	0	3	4	1_	0	0	0	0	0	0	9-0	9-11	2	3.95	90
Totals		16	113.1	144	88	64	30	51	29	2	12	5	0	6	0	143-126	9-11	2	3.95	-

Year	era	W-B	app	ga.	cg	aho	87	IP.	h	г	er	bb	80	2b	3b	hr	10	bavg	wp	hbp	bk	ata	aha
2018	3.95	9-11	25	16	6	2/1	2	113.1	144	88	64	30	51	29	2	12	537	.296	5	6	0	2	12
TOTAL	3.95	9-11	25	16	6	2/1	2	113.1	144	88	64	30	51	29	2	12	537	.296	5	6	0	2	12

#GMG @MeanGreenSB @ w 1



Sam Rea

First Base

Jr. ▶ 5-6 ▶ L/L Scottsdale, AZ ▶ (Phoenix College)

- Second to Hanna Rebar on the team with eight home runs
- Reached base safely in five straight games
- Started 16 of the last 18 games for the Mean Green at DH/1B

Date	Opponent at UL Monroe	Pos	AB	R	Н	RBI	2B 0	3B 0	HR 0	ВВ	SB	CS 0	нвр 9		SF 0	GDP	K	PO	A 0	E 0	Avg
Feb 08 Feb 09		*dh *1b	3	1	0	0		0	4	0	0	0	0	0	0	0	4	9	0	0	.000
	vs UT Martin		3	-	,	2	0	0	-	4	0	0	U	0	0	0	2		0	0	.143
Feb 16	vs Bowling Green	*1b	3	0	U	0	0	0	0	1	U	0	U	-	U	U	4	10	0	U	.100
Feb 16	vs Rhode Island	ph	1	0	0	Ü	0	0	0	0	U	0	0	0	0	0	1	0	0	0	.091
Feb 17	vs Mount St. Mary's	ph	1	0	0	0	0	0	0	0	0	0	0	0	0	Ü	U	0	0	0	.083
Feb 18	at Elon	*dh	3	0	0	0	0	0	0	0	0	0	0	0	0	0	1	0	0	0	.067
Feb 24	GRAMBLING	*1b	2	0	0	0	U	0	0	0	0	0	0	0	0	0	0	0	0	0	.059
Feb 25	PRAIRIE VIEW A&M	*1b	3	0	0	0	0	0	0	0	0	0	0	0	0	0	0	9	0	0	.050
Mar 03	UT ARLINGTON	ph	1.	0	0	0	0	0	0	0	0	0	0	0	0	0	0	0	0	0	.048
Mar 03	NICHOLLS	*1b	2	0	0	0	0	0	0	0	0	0	1	0	0	0	1	11	0	0	.043
Mar 11	CHARLOTTE	ph	1.	0	0	0	0	0	0	0	0	0	0	0	0	0	1	0	0	0	.042
Mar 13	PACIFIC	ph/dh	2	0	1	0	0	0	0	0	0	0	0	0	0	0	0	0	0	0	.077
Mar 13	UCONN	*dh	1	1	.1	1	0	0	1	0	0	0	0	0	0	0	0	0	0	0	.111
Mar 14	IOWA STATE-1	*dh	3	1	1	2	0	0	1	0	0	0	0	0	0	0	0	0	0	0	.133
Mar 14	IOWA STATE-2	*dh	3	0	2	1	0	0	0	0	1	0	0	0	0	0	0	0	0	0	.182
Mar 17	at UTSA-1	*dh	3	0	0	0	0	0	0	0	0	0	0	0	0	0	0	0	0	0	.167
Mar 17	at UTSA-2	*dh	3	2	2	3	0	0	2	0	0	0	0	0	0	0	1	0	0	0	.205
Mar 18	at UTSA	*dh	2	1	1	1	0	0	1	1	0	0	0	0	0	0	0	0	0	0	.220
Mar 20	at Baylor	*dh	2	0	0	Ó	0	0	0	Ó	0	0	0	Õ	0	0	2	0	Õ	0	.209
Mar 24	LA TECH-1	*dh	2	0	Ö	ŏ	ŏ	Ů.	0	Ö	Õ	Õ	ŏ	Ö	0	Õ	2	Õ	0	Ö	.200
Mar 24	LA TECH-2	ph	1	Õ	Õ	ő	ŏ	0	Õ	Õ	Õ	Õ	ŏ	Õ	0	ő	ō	Õ	Õ	Õ	.196
Mar 25	LA TECH	*dh	4	1	2	5	ŏ	Õ	1	Õ	ŏ	ő	Õ	0	0	ñ	1	ŏ	0	ŏ	.220
Mar 28	TEXAS SOUTHERN-1	*dh/1b	3	ó	ō	ŏ	ň	ŏ	Ó	ő	ŏ	ň	ŏ	Õ	Õ	ŏ	1	6	Õ	1	.208
Mar 30	at Florida Atlantic-1	*dh	3	Ů.	ñ	ŏ	ŏ	ň	ő	ő	ŏ	ŏ	ŏ	Ö	ñ	ŏ	1	ŏ	Ö	ó	.196
Mar 30	at Florida Atlantic-2	*dh	2	0	1	ŏ	ň	ň	ŏ	ő	ň	ň	ŏ	ő	ő	ŏ	0	ŏ	0	ň	.207
Mar 31	at Florida Atlantic	*dh	2	0	0	ŏ	ő	0	0	1	ů.	0	Ö	Ö	0	ŏ	0	0	0	0	.200
	SAM HOUSTON STAT	*1b	2	1	1	4	ő	0	1	0	V	0	ő	ő	0	0	ő	11	0	4	.206
Apr 04			3	0	- 1	,		0	0	0	4	0	V	0	0	0			0		210
Apr 07	at Mississippi Valley	*dh	-	0	1	0	0	0	U	0	-	0	U	0	0	0	0	0	0	0	.219
Apr 08	at Mississippi Valley-2	*1b	- 4	0	15	46	0	0	0	0	0	0	0	0	0	0		4	1	1	.221
Totals		23gs	68	8	15	16	0	0	8	3	2	0	1	0	0	0	18	58	1	3	.221

On base pct. .264 • Slugging pct. .574

Year	avg	gp-ga	ab	г	h	2b	3b	hr	rbi	tb	alg%	bb	hbp	80	gdp	ob%	af	ah	ab-aft	po	а	0	fid%
2018	.221	29-23	68	8	15	0	0	8	16	39	.574	3	1	18	0	.264	0	0	2-2	58	1	3	.952
TOTAL	.221	29-23	68	8	15	0	0	8	16	39	.574	3	1	18	0	.264	0	0	2-2	58	1	3	.952



Hanna Rebar

Outfield

So. ► 5-8 ► R/R San Antonio HS ► (Stephen F. Austin)


- Leads the team in slugging % (.635), home runs (9) and walks (14)
- Hit 3-for-4 (.750) against MVSU with two RBI and two XBH
- Started 37 of 38 games for the Mean Green

Date Feb 08	Opponent at UL Monroe	Pos *of	AB 4	R	H	RBI	2B 0	3B	HR 1	BB 0	SB 0	CS 0	нвр :	SAC 0	SF 0	GDP 0	K	PO 1	A 0	E 0	Avg 250
Feb 08	vs Central Arkansas	*of	3	- 1	- 4	0	0	0	0	0	1	Ö	0	0	0	0	2	1	0	0	.286
Feb 09	vs UT Martin	*of	2	4	4	1	Ö	ő	1	1	0	ŏ	0	0	0	0	0	4	0	0	.333
Feb 16		*of	3	0	- 1	1	0	0	0	- 1	0	0	0	0	-	0	0	0	_	0	.333
	vs Bowling Green	*of	3	0	0	0	0	ő	0	- 1	0	0		0	0	0	4	0	0	0	
Feb 16	vs Rhode Island		3	U		U	_	_	_	- 1	-	_	0	_	_	_	,	U	_	-	.267
Feb 17	vs Mount St. Mary's	*of	2	1	0	0	0	0	0	1	0	0	0	0	0	0	0	1	0	0	.235
Feb 18	at Elon	*of	2	U	U	U	0	0	U	U	0	0	0	0	0	0	0	3	0	0	.211
Feb 24	PRAIRIE VIEW A&M	*dh	1	1	1	2	0	0	1	1	0	0	0	0	0	0	0	0	0	0	.250
Feb 24	GRAMBLING	*of	3	1	2	3	0	0	1	0	0	0	0	0	0	0	0	2	0	0	.304
Feb 25	GRAMBLING	*of	3	1	0	1	0	0	0	0	0	0	0	0	0	0	0	1	0	0	.269
Feb 25	PRAIRIE VIEW A&M	*dh/of	1	0	0	1	0	0	0	0	0	0	0	1	1	0	0	0	0	0	.259
Mar 02	UNIVERSITY OF TULS	*of	3	0	0	0	0	0	0	0	1	0	0	0	0	0	1	0	0	0	.233
Mar 03	UT ARLINGTON	*of	1	0	1	0	0	0	0	1	0	0	0	0	0	0	0	1	0	0	.258
Mar 03	NICHOLLS	*of	3	1	1	1	0	0	1	0	0	0	0	0	0	0	0	1	0	0	.265
Mar 04	NICHOLLS	*of	4	- 1	1	4	0	0	1	0	0	0	0	0	0	0	0	1	0	0	.263
Mar 04	UT ARLINGTON	*of	3	1	2	2	0	0	1	1	0	0	0	0	0	0	0	0	0	0	.293
Mar 10	CHARLOTTE-1	*of	3	0	1	0	0	0	0	0	0	0	0	0	0	0	2	0	0	0	.295
Mar 10	CHARLOTTE-2	*of/p	3	1	1	1	1	0	0	0	0	0	0	0	0	0	0	2	0	0	.298
Mar 11	CHARLOTTE	*of	3	0	0	0	0	0	0	0	0	0	0	0	0	0	0	2	0	0	.280
Mar 13	PACIFIC	*of	3	0	3	2	0	0	0	- 1	0	0	0	0	0	0	0	1	0	1	.321
Mar 13	UCONN	*of	3	0	0	0	0	0	0	0	0	0	0	0	0	0	1	3	0	0	.304
Mar 14	IOWA STATE-1	*of/p	3	0	0	0	0	0	0	0	0	0	0	0	0	0	- 1	1	0	0	.288
Mar 14	IOWA STATE-2	*of	4	1	3	2	0	0	1	0	0	0	0	0	0	0	1	1	0	0	.317
Mar 17	at UTSA-1	*of	3	0	0	0	0	0	0	1	0	0	0	0	0	0	2	1	0	0	.303
Mar 17	at UTSA-2	*of	3	1	1	0	0	0	0	0	0	0	0	0	0	0	1	3	0	0	.304
Mar 18	at UTSA	*of	3	0	1	0	0	0	0	0	0	0	0	0	0	0	0	3	0	1	.306
Mar 20	at Baylor	*of	3	0	0	0	0	0	0	0	0	0	0	0	0	0	0	2	0	0	.293
Mar 24	LA TÉCH-1	*of	3	1	1	1	0	0	1	0	0	0	0	0	0	0	1	0	0	0	.295
Mar 24	LA TECH-2	*of	1	1	0	0	0	0	0	2	0	0	0	0	0	1	0	1	0	0	.291
Mar 25	LA TECH	*of	2	- 1	1	1	0	0	0	1	0	0	0	0	0	0	0	1	0	0	.296
Mar 28	TEXAS SOUTHERN-1	*of	1	0	0	1	0	0	0	1	0	0	0	0	0	0	0	0	0	0	.293
Mar 30	at Florida Atlantic-1	*of	3	0	1	0	0	0	0	0	0	0	0	0	0	0	0	3	0	0	.294
Mar 30	at Florida Atlantic-2	*of	2	0	0	0	0	0	0	0	0	0	0	0	0	0	1	2	0	0	.287
Mar 31	at Florida Atlantic	*of	2	0	2	Õ	0	Ő	0	0	Ö	Õ	Ö	1	0	Õ	0	2	0	0	.303
Apr 04	SAM HOUSTON STAT	*of	3	0	ō	ŏ	Õ	Õ	0	Õ	Õ	Õ	ŏ	Ó	Õ	Õ	1	2	Õ	0	.293
Apr 07	at Mississippi Valley	*of	1	1	1	2	1	ŏ	ő	Õ	1	ŏ	ő	ő	Õ	ŏ	Ó	ō	Ö	Õ	.301
Apr 08	at Mississippi Valley-1	*of	3	1	2	ō	ò	1	0	1	1	ŏ	ŏ	ő	0	ő	1	2	0	ő	.312
Totals	or managinal valid) 1	37gs	96	18	30	26	2	1	9	14	4	ő	Ŏ	2	1	1	16	45	Ö	2	.312

On base pct. .396 • Slugging pct. .635

#8 REBAR, Hanna - 2 appearances (All games)

	Date Mar 10 Mar 14	Opponent CHARLOT IOWA STA			GS	0.1 0.1	0	0 0	0 0	0 0	0 1	2B 0 0	3B 0 0	HR 0	0 1		0 0	0 0	4-7 3-7		0-0 0-0	0 0	0.00 0.00	3 6		
	Totals				0	0.2	2 0	U	U	U		U	U	U	1		J U	U	7-1	4	0-0	U	0.00	-		
Year		avg	gp-ga	ab	г	h	2b	3b	hr	rbi	tb	alg?	6	bb	hbp	80	gdp	ob%	sf	ah	ab-att	2	ро	а	0	fid%
2017		.213	51-46	122	19	26	3	0	5	20	44	.36	1 (21	2	36	0	.338	0	3	3-5		55	0	2	.965
2018		.313	37-37	96	18	30	2	1	9	26	61	.635	5	14	0	16	1	.396	1	2	4-4		45	0	2	.957
TOTAL		.257	88-83	218	37	56	5	1	14	46	105	.482	2	35	2	52	1	.363	1	5	7-9		100	0	4	.962
Year		era	w-l	арр	ga	cg	aho	sv		ip	h	г	өг	bb	80	21	3b	hr	183	bf	bavg	wp	hbp	bk	afa	sha
2018		0.00	0-0	2	0	0	0/0	0	(0.2	0	0	0	0	1	(0	0		3	.000	1	0	0	0	0
TOTAL		0.00	0-0	2	0	0	0/0	0	(0.2	0	0	0	0	1	0	0	0)	3	.000	1	0	0	0	0



Hope Trautwein

Pitcher

Fr. ▶ 5-11 ▶ R/R
Pflugerville, TX ▶ (Hendrickson HS)

- Leads the team in ERA (2.35), opposing BA (.245) and wins (12)
- Has 0 ER in her last 27 IP; 5-0, 39 strikeouts, 0.67 WHIP in that span
- Her 119 strikeouts are the 3rd most by a freshman in program history

Date Feb 08	Opponent at UL Monroe	GS	IP 4.0	H 2	R 3	ER 3	BB 4	SO 1	2B 0	3B 0	HR 0	WP	BK 0	HBP 0	IBB 0	Score 10-12	W-L 0-0	Sv 0	ERA 5.25	NP
Feb 08	vs Central Arkansas	*	2.2	4	2	2	0	3	2	1	ŏ	Ó	ŏ	1	Ö	4-5	0-0	0	5.25	
Feb 09	vs UT Martin	*	4.2	À	5	2	2	5	1	ó	1	ŏ	Õ	0	Õ	5-2	1-0	ő.	4.32	
Feb 16	vs Bowling Green	*	5.1	5	1	1	ō	7	3	ŏ	Ó	ŏ	ŏ	ő	Ö	2-3	1-0	0	3.36	
Feb 16	vs Rhode Island		3.0	3	1	0	2	4	2	Õ	ŏ	ŏ	Õ	Õ	Õ	7-5	2-0	0	2.85	
Feb 18	at Elon	*	6.0	9	6	6	1	4	2	1	ŏ	1	Õ	2	Ö	1-6	2-1	ő	3.82	
Feb 24	GRAMBLING	*	7.0	2	1	1	- 1	13	ō	ó	1	ó	ŏ	ō	Õ	3-1	3-1	0	3.21	98
Feb 25	PRAIRIE VIEW A&M		2.0	2	2	2	3	2	Ö	ŏ	1	ŏ	ŏ	ŏ	Ö	3-2	3-1	0	3.43	
Mar 02	UNIVERSITY OF TULS		0.2	ō	ō	ō	Õ	5	o.	Õ	Ó	1	Õ	0	ő	3-4	3-1	Õ	3.37	14
Mar 03	UT ARLINGTON	*	4.1	7	3	3	Ö	4	o o	1	ő	- 1	ŏ	1	0	0-10	3-2	ő	3.53	
Mar 03	NICHOLLS		0.2	1	1	1	0	2	Õ	ó	1	ó	Õ	0	Ö	1-6	3-2	0	3.64	
Mar 04	NICHOLLS		3.2	5	2	2	o.	5	2	ŏ	Ó	ŏ	ŏ	1	0	7-10	3-2	ő	3.66	
Mar 10	CHARLOTTE-1	*	7.0	6	ō	0	1	5	5	Õ	ŏ	ŏ	Õ	0	0	1-0	4-2	Ő.	3.16	114
Mar 10	CHARLOTTE-2		0.2	2	2	1	1	Ö	1	Õ	Ŏ	ŏ	Ö	0	1	4-7	4-2	0	3.25	
Mar 11	CHARLOTTE	*	3.0	6	3	3	3	1	Ó	Õ	Õ	ŏ	Õ	0	Ó	0-4	4-3	Ő.	3.46	
Mar 13	UCONN	*	7.0	7	2	2	2	5	Ö	Õ	Õ	ŏ	ŏ	Õ	Ö	1-2	4-4	Ö	3.29	
Mar 14	IOWA STATE-1	*	6.2	12	7	6	2	2	3	1	1	Õ	0	1	Õ	3-7	4-5	Ö	3.59	
Mar 17	at UTSA-1	*	7.0	7	2	2	ō	5	3	Ó	0	1	0	1	Õ	4-2	5-5	Ö	3.44	
Mar 17	at UTSA-2		0.0	1	1	1	0	Ö	0	Õ	1	Ó	0	0	Õ	6-9	5-5	0	3.53	
Mar 18	at UTSA	*	7.0	3	1	0	5	5	0	0	Ó	0	0	0	0	2-1	6-5	0	3.23	
Mar 20	at Baylor	*	6.0	7	2	0	3	2	1	ō	0	Ŏ.	0	0	1	0-2	6-6	0	3.01	100
Mar 24	LA TÉCH-1	*	6.0	7	2	0	3	3	2	0	0	1	0	1	0	6-2	7-6	0	2.82	
Mar 24	LA TECH-2		1.0	1	0	0	1	0	0	0	0	0	0	0	0	4-3	7-6	1	2.79	
Mar 25	LA TECH	*	0.0	2	3	3	0	0	1	0	1	0	0	1	0	9-7	7-6	1	3.01	14
Mar 28	TEXAS SOUTHERN-1	*	4.0	2	0	0	1	7	0	0	0	0	0	1	0	7-0	8-6	1	2.89	78
Mar 30	at Florida Atlantic-1	*	8.0	3	0	0	5	9	0	0	0	0	0	0	0	1-0	9-6	1	2.67	130
Mar 31	at Florida Atlantic	*	7.0	4	1	0	1	7	1	0	0	0	0	0	0	2-1	10-6	1	2.51	80
Apr 07	at Mississippi Valley	*	5.0	0	0	0	1	10	Ö	0	0	0	0	0	0	11-0	11-6	1	2.41	60
Apr 08	at Mississippi Valley-2		3.0	0	0	0	1	6	0	0	0	0	0	0	0	7-4	12-6	1	2.35	
Totals		19	122.1	114	50	41	43	119	26	4	7	6	0	10	2	114-117	12-6	1	2.35	

Year	era	W-I	app	ga	cg	aho	87	ip	h	r	er	bb	80	2b	3b	hr	bf	bavg	wp	hbp	bk	afa :	sha
2018	2.35	12-6	29	19	9	3/1	1	122.1	114	50	41	43	119	26	4	7	534	.245	6	10	0	2	13
TOTAL	2.35	12-6	29	19	9	3/1	1	122.1	114	50	41	43	119	26	4	7	534	.245	6	10	0	2	13



Briana Valdez

Infield

Fr. ▶ 5-4 ▶ R/R El Paso, TX ▶ (Eastlake HS)

- Recorded her first collegiate hit against Rhode Island on Feb. 16
- District 2-5A Co-MVP in 2017 and the District 2-5A Pitcher of the Year in 2016

Date	Opponent	Pos	AB	R	Н	RBI	2B	3B	HR	ВВ	SB	CS	HBP	SAC	SF	GDP	K	PO	A	E	Avg
Feb 08	vs Central Arkansas	pr/3b	1	0	0	0	0	0	0	0	0	0	0	0	0	0	0	0	0	0	.000
Feb 16	vs Rhode Island	*3b	2	2	1	0	0	0	0	1	0	0	0	0	0	0	0	0	2	0	.333
Feb 18	at Elon	ph	0	0	0	0	0	0	0	1	0	0	0	0	0	0	0	0	0	0	.333
Feb 24	PRAIRIE VIEW A&M	3b	1	0	0	0	0	0	0	0	0	0	0	0	0	0	0	0	0	0	.250
Mar 03	UT ARLINGTON	ph	1	0	0	0	0	0	0	0	0	0	0	0	0	0	1	0	0	0	.200
Mar 13	PACIFIC	ph	1	0	0	0	0	0	0	0	0	0	0	0	0	0	1	0	0	0	.167
Mar 18	at UTSA	*3b	3	1	1	0	0	0	0	0	0	0	0	0	0	0	0	0	1	0	.222
Mar 28	TEXAS SOUTHERN-1	3b	1	0	0	0	0	0	0	0	0	0	0	0	0	0	1	0	1	0	.200
Mar 30	at Florida Atlantic-2	ph	0	1	0	0	0	0	0	0	0	0	1	0	0	0	0	0	0	0	.200
Apr 07	at Mississippi Valley	3b	2	1	0	0	0	0	0	1	0	0	0	0	0	0	0	0	0	1	.167
Apr 08	at Mississippi Valley-2	*3b	2	0	0	0	0	0	0	0	0	0	0	0	0	0	1	1	1	0	.143
Totals		3as	14	5	2	0	0	0	0	3	0	0	1	0	0	0	4	1	5	1	.143

On base pct. .333 • Slugging pct. .143

Year	avg	gp-ga	ab	E	h	2b	3b	hr	rbi	tb	alg%	bb	hbp	80	gdp	ob%	8	- 8h	ab-att	ро	3	0	fid%
2018	.143	11-3	14	5	2	0	0	0	0	2	.143	3	1	4	0	.333	0	0	0-0	1	5	1	.857
TOTAL	.143	11-3	14	5	2	0	0	0	0	2	.143	3	1	4	0	.333	0	0	0-0	1	5	1	.857



Kourtney Williams

Utility

Fr. ▶ 5-2 ▶ R/R Keller, TX ▶ (Keller HS)

- Set or tied career single-game highs in hits (2), runs (2) and RBI (1) on two occasions vs. MVSU
- Went 5-for-8 (.625) with five runs, two RBI and two SB vs. MVSU

Date Feb 08	Opponent at UL Monroe	Pos	AB	R	H 0	RBI 0	2B 0	3B	HR 0	ВВ	SB 0	CS	HBP SA		FG	SDP	K	PO 0	A	E	Avg
Feb 09	vs UT Martin	ph *2b	2	2	1	0	0	0	0	1	0	0	0		0	0	0	0	1	0	.000
Feb 16	vs Bowling Green	*dh	-	4	0	0	0	0	ŏ	0	0	0	0	(0	0	2	0	0	ŏ	.125
	vs Mount St. Mary's		2	0	1	1	0	0	0	0	0	0	0		0	0	2	1	3	Ö	.182
Feb 17	vs Mount St. Mary's	*SS	3	0	- 1		0	0	V	V	0	V	0		0	0	0	-	0	0	
Feb 18	at Elon	ph	1	U		U	Ü	U	Ų	Ü	0	U	0		U	0	U	U	Ų	U	.250
Feb 24	PRAIRIE VIEW A&M	*2b	3	1	2	1	Ü	0	1	Ü	1	U	0		0	0	0	- 2	1	0	.333
Feb 24	GRAMBLING	*2b	3	0	Ů.	0	U	0	0	U	0	0	0		U	0	U	1	0	U	.278
Feb 25	GRAMBLING	*2b/ss	3	1	0	1	0	0	0	0	0	0	0)	0	0	0	1	2	1	.238
Mar 02	UNIVERSITY OF TULS	рh	0	0	0	0	0	0	0	1	1	0	0)	0	0	0	0	0	0	.238
Mar 03	UT ARLINGTON	*2b	2	0	0	0	0	0	0	0	0	0	0)	0	0	0	1	0	1	.217
Mar 04	NICHOLLS	ph	1	0	0	0	0	0	0	0	0	0	0)	0	0	1	0	0	0	.208
Mar 10	CHARLOTTE-2	ph/2b	1	0	0	0	0	0	0	0	0	0	0)	0	0	0	0	0	0	.200
Mar 13	PACIFIC	*2b	2	0	0	0	0	0	0	0	0	0	0)	0	0	1	2	1	0	.185
Mar 13	UCONN	ph	0	0	0	0	0	0	0	0	0	0	0		0	0	0	0	0	0	.185
Mar 20	at Baylor	pr	0	0	0	0	0	0	0	0	0	0	0)	0	0	0	0	0	0	.185
Mar 24	LA TÉCH-1	ph	0	0	0	0	0	0	0	0	0	0	0		0	0	0	0	0	0	.185
Mar 24	LA TECH-2	ph *2b	2	0	0	0	0	0	0	0	0	0	0)	0	0	0	0	2	1	.172
Mar 25	LA TECH	ph	0	1	0	0	0	0	0	0	0	0	1)	0	0	0	0	0	0	.172
Mar 28	TEXAS SOUTHERN-1	2b	2	0	1	0	0	0	0	0	0	0	0)	0	0	0	1	1	0	.194
Mar 30	at Florida Atlantic-2	pr/2b	1	0	0	0	0	0	0	0	0	0	0)	0	0	0	0	0	0	.188
Apr 04	SAM HOUSTON STAT	pr	Ó	Õ	Õ	Õ	Õ.	Õ	ŏ	ŏ	0	ō	Õ)	Õ	0	0	Õ	Õ	O.	.188
Apr 07	at Mississippi Valley	2b	3	2	2	1	0	Õ.	Õ	Õ	1	0	Õ)	ŏ	0	0	Õ	1	ŏ	.229
Apr 08	at Mississippi Valley-1	*2b	4	5	5	1	Õ	ŏ	ŏ	ŏ	1	ő	ő	1	ň	Õ	1	1	1	ő	.256
Apr 08	at Mississippi Valley-2	ph/dh	1	1	1	0	ő	Õ	ŏ	ñ	0	ñ	Õ	í	1	ñ	0	ó	ó	ő	.275
Totals	or misosoppi valicy 2	10gs	40	11	11	5	0	Ö	1	2	4	0	1	2	1	Ö	5	10	13	3	.275

On base pct. .318 . Slugging pct. .350

Year	avg	gp-ga	ab	Г	h	2b	3b	hr	rbi	tb	alg%	bb	hbp	80	gdp	ob%	af	ah	ab-att	ро	а	0	fid%
2018	.275	24-10	40	11	11	0	0	1	5	14	.350	2	1	5	0	.318	1	2	4.4	10	13	3	.885
TOTAL	.275	24-10	40	11	11	0	0	1	5	14	.350	2	1	5	0	.318	1	2	4-4	10	13	3	.885

SITUATION RECORDS

Score by innings	1	2	3	4	5	6	7	8	9	Total
North Texas	28	29	18	31	33	28	7	5	0	179
Opponents	25	14	19	20	28	25	26	4	1	162

Record when			
Overall	21-17	After 4 leading	13-2
Conference	8-4	trailing	2-9
Non-Conference	13-13	tied	6-6
	11-10	After 5 leading	16-3
Home games	7-5		
Away games		trailing	1-11
Neutral site	3-2	tied	2-2
Day games	19-13	After 6 leading	17-2
Night games	2-4	trailing	0-12
vs Left starter	1-1	tied	1-1
vs Right starter	20-16		
1-Run games	7-5	Hit 0 home runs	4-8
2-Run games	4-2	1 home run	8-5
5+Run games	5-5	2+ home runs	9-4
Extra innings	2-2		_
Shutouts	6-3	Opponent 0 home runs	15-9
Silatouts	0 5	1 home run	5-3
Scoring 0-2 runs	4-7	2+ HRs	1-5
3-5 runs	5-7	21 1113	1 3
6-9 runs	10-2	Made 0 errors	4-5
10+ runs		1 error	
10+ runs	2-1	=	10-8
0	14.2	2+ errors	7-4
Opponent 0-2 runs	14-2		
3-5 runs	4-5	Opp. made 0 errors	6-9
6-9 runs	3-5	1 error	7-4
10+ runs	0-5	2+ errors	8-4
Scored in 1st inning	9-4	Out-hit opponent	17-0
Opp. scored in 1st	4-5	Out-hit by opponent	4-15
Scores first	14-6	Hits are tied	0-2
Opp. scores first	7-11		· -
5 pp. 555.55 msc	,		

Record when team scores:

Runs	0	1	2	3	4	5	6	7	8	9	10+
W-L	0-3	2-3	2-1	2-3	2-4	1-0	2-1	4-1	0-0	4-0	2-1

Record when opponent scores:

Runs	0	Ĩ	2	3	4	5	6	7	8	9	10+
W-L	6-0	3-0	5-2	2-1	1-3	1-1	1-2	1-2	1-0	0-1	0-5

Record when leading after:

Record when trailing after:

Inn.	1	2	3	4	5	6
W-L	4-5	5-5	3-7	2-9	1-11	0-12

Record when tied after:

Current winning streak: 3 Longest winning streak: 5 Longest losing streak: 5

Home attendance : 4389 (21 dates avg = 209) Away attendance : 2525 (15 dates avg = 168) Total attendance: 6914 (36 dates avg = 192)

#GMG 32 @MeanGreenSB ® 🔊 🖪

TEAM ANALYSIS

pressure i	ř.		vs left		varight		w/r	unners	w/l	bases	empty	w/t	aseslo	oaded		asle	adoff	fly	gnd	fly/
Player	h	ab	avg	h ab		h	ab	avg	h	ab	avg	h	ab	avg	rch (ps	pct	out	out	gnd
6 BLAGG, Grace	0	0	.000	2 9	.222	2	6	.333	0	3	.000	1	1	1.000	0	2	.000	2	4	0.5
4 CLARK, Katie	3	6	.500	40 107	.374	15	38	.395	28	75	.373	1	5	.200	22	51	.431	30	32	0.9
5 GASTELO, Sally	0	2	.000	14 59		8	36	.222	6	25	.240	0	3	.000	4	10	.400	13	21	0.6
4 GERECKE, Hannah	1	2	.500	13 53	.245	5	28	.179	9	27	.333	0	3	.000	2	8	.250	20	13	1.5
GRAHMANN, Camille	0	2	.000	11 45		3	19	.158	8	28	.286	0	1	.000	12	19	.632	9	19	0.5
GREGORY, Lacy	2	6	.333	30 103	0.00	19	54	.352	13	55	.236	2	6	.333	13	25	.520	35	35	1.0
2 GREGORY, Lindsay	2	7	.286	28 90		15	44	.341	15	53	.283	2	3	.667	7	19	.368	38	23	1.7
9 HOLGUIN, Miranda	ō	1	.000	2 15		2	7	.286	ő	9	.000	ō	1	.000	2	5	400	4	2	2.0
1 MAKAWE, Rhylie	1	4	.250	25 78	100000000000000000000000000000000000000	17	45	.378	9	37	.243	2	5	400	10	23	435	23	23	1.0
10CHOTNICKI, Nicole	2	8	.250	34 105		19	58	.328	17	55	.309	1	4	.250	8	16	.500	28	39	0.7
3 PERELLA, Harley	2	4	.500	17 79		7	45	.156	12	38	.316	- 1	5	200	6	15	400	23	28	0.8
18 REA, Sam	2	5	.400	13 63		8	36	.222	7	32	.219	1	2	.500	5	14	.357	13	20	0.6
		3	.000	30 93		18	45	.400	12	51		2	5	400	13	26	.500	31		
8 REBAR, Hanna	0										.235								19	1.6
7 VALDEZ, Briana	0	0	.000	2 14		1	4	.250	- 1	10	.100	0	2	.000	3	6	.500	3	4	0.8
5 WILLIAMS, Kourtney	0	3	.000	11 37	.297	1	27	.259	4	13	.308	0	5	.000	4	10	.400	13	13	1.0
otals	15	53	.283	272 950	286	146	492	297	141	511	.276	13	51	.255	111	249	.446	285	295	1.0
pponents	0	0	.000	290 1050	.276	148	529	280	142	521	.273	10	28	.357	84	256	.328	275	294	0.9
1			Ī	w/	runners	w/r	unne	ron3rd					su	ccess	2-	rnrs				
	1	pinch	hitting	insco	ringpos		and L	T2 out		with	2 outs		advru	nners	out	adv	rnrs	rch	rch	
Player	h	ab	avg	h ab		rbi	ops	pct	h	ab	avg	adv	ops	pct	rbiv	v/out	lob	err	fc	kl
6 BLAGG, Grace	0	3	.000	2 6		1	1	1.000	- 1	4	.250	6	9	.667	1	4	4	1	0	- 1
4 CLARK, Katie	1	1	1.000	11 25	.440	4	7	.571	13	29	.448	25	46	.543	5	9	20	4	5	3
5 GASTELO, Sally	1	9	.111	5 24	.208	2	7	.286	6	24	.250	15	38	.395	5	2	11	3	4	1
4 GERECKE, Hannah	1	3	.333	2 19		1	4	.250	4	21	.190	15	34	.441	1	2	20	2	3	5
OGRAHMANN, Camille	1	2	.500	2 15	. 133	0	1	.000	2	18	.111	9	25	.360	0	6	19	3	1	5
6 GREGORY, Lacy	0	0	.000	14 38	.368	5	8	.625	9	46	.196	32	63	.508	9	11	31	5	1	2
2 GREGORY, Lindsay	0	0	.000	10 31		5	10	.500	10	27	.370	26	54	.481	6	13	14	2	1	6
9 HOLGUIN, Miranda	0	0	.000	2 6		1	4	.250	1	4	.250	3	7	429	1	0	2	4	0	2
1 MAKAWE, Rhylie	1	1	1.000	11 26		4	7	.571	8	27	.296	29	54	.537	5	6	23	2	3	4
10CHOTNICKI, Nicole	0	0	.000	13 37		5	11	.455	11	35	.314	43	73	.589	8	20	11	3	6	3
3 PERELLA, Harley	ŏ	ŏ	.000	6 33		ŏ	3	.000	7	30	233	19	50	380	4	10	27	1	5	2
8 REA, Sam	1	6	.167	6 23		2	3	.667	3	23	.130	16	38	.421	3	3	19	2	5	7
8 REBAR, Hanna	Ö	ŏ	.000	14 32		6	11	.545	10	33	.303	25	50	.500	3	4	15	3	1	5
	0	2	.000	0 3		0	3	.000	0	0	.000	3	6	.500	0	0	0	1	0	1
17 VALDEZ, Briana	2	5	400	6 21		3	6	.500	3	13	.231	17	31	.548	2	6	19	1	4	- 1
15 WILLIAMS, Kourtney rotals	8	32	.250	104 339		39	86	.300	88	334	.263	283	578	.340	53	96	241	37	39	48
Opponents	6	28	.214	104 355	30 000	34	70	.486	94	356	264	272	593	.459	64	81	261	39	29	53
	13. (15)	5.7	977.570	(11.5)	200 10 110 0.00	200	23.52	500		erion.	2000	2 7/5	0.000	255000		,08s			0.770	678
	Î		vs left		vsright		win	unners	w/h	129696	empty		vale	adoff	,	with 2	outs	fly	gnd f	lv/
Player	h	ab	avg	h at	3.0	h	ab	avg		ab	avg	rch		pct	h		avg		out gr	Extra Contract
12LINDSEY, Ally	9		.409	23 73			54	.370		41	.293	9	21	.429	15		417	27	22 1	
20 PRIEST, Maria	38		.286	106 353			252	.298	69		.295		112	348	37 1		.236	93	187	
8 REBAR, Hanna	0	0	.000	0 3		0	3	.000	0	0	.000	0	0	.000		3	.000	0		0.0
7 TRAUTWEIN, Hope	51		.327	63 310			220	.241	61		.248		123	.293	42 1		.263	155	83 1	
MINORS -	98		.315	192 739			529	.241	142		273	84	256	.328	94 3		264	275	-	0.9
	3000		48.93		3338			2030			- 150			2000			5.9898			
Totals	36	154	.234	251 849	296	146	492	.297	141	511	.276	111	249	.446	88 3	334	.263	285	295	1.0
Opponents	÷.							1.	12h/a				a telephone		1000					
Opponents Player ap	gs c	ip/a			*er/g *b									g *bf/g			pct			
Opponents Player ap 12LINDSEY, Ally 12	gs 2 3	1.	81 10.3	4 7.75	6.46	.49	3.88	0.7	2.58	0.32	0.97	8.72	7.1	38.45	3	6	.500			
Opponents Player ar 12LINDSEY, Ally 12 20 PRIEST, Maria 25	gs 2 3 5 16	1.		4 7.75	6.46 5 3.95 1	.49 1.85		0.7 1.7			0.97	8.72 5.74	7.1	1 38.45 5 33.17	12	6 14	.500 .857			
Opponents Player ap 12LINDSEY, Ally 12 20 PRIEST, Maria 25 8 REBAR, Hanna 2	9 gs 2 3 5 16 2 0	4.	81 10.3	4 7.75 9 5.44	6.46 5 3.95 1	i.49 i.85	3.88	0.7	2.58	0.32	0.97	8.72 5.74	7.1	38.45	12	6 14	.500			
Opponents Player ap 12LINDSEY, Ally 12 20 PRIEST, Maria 25 8 REBAR, Hanna 2	gs 2 3 5 16	1. 4. 0.	81 10.3 53 8.8	7.75 9 5.44 0 0.00	6.46 5 3.95 1 0.00 0	5.49 1.85 1.00 1	3.88 3.15	0.7 1.7	2.58 1.79	0.32	0.97 0.74 0.00	8.72 5.74	7.1 11.5 21.0	1 38.45 5 33.17	12 0	6 14 0	.500 .857			
Opponents Player ap 12LINDSEY, Ally 12 20 PRIEST, Maria 25 8 REBAR, Hanna 2	2 3 5 16 2 0 9 19	1. 4. 0. 4.	81 10.3 53 8.8 33 0.0	7.75 9 5.44 0 0.00 62 2.86	6.46 5 3.95 1 0.00 0 2.35 2	5.49 1.85 1.00 10 2.46	3.88 3.15 0.50	0.7 1.7 99.0	2.58 1.79 0.00	0.32 0.12 0.00	0.97 0.74 0.00	8.72 5.74 0.00	7.1 11.5 21.0 4.7	1 38.45 5 33.17 0 31.50 5 30.56	12 0 11	6 14 0 14	.500 .857 .000			

MISCELLANEOUS STATS

Longest Winning Streak......11 games February 9-23, 2014 Longest Losing Streak14 games (twice) Feb. 16-March 6, 2007 April 13-May 7, 2016 Largest Margin of Victory......18 runs vs. Prairie View A&M, 18-0 Largest Margin of Defeat14 runs vs. Middle Tennessee (4/18/2004) Longest Game Played (innings) 13 vs. Trov (5/9/08) Home Runs In One Inning......3 last vs. Iowa State (3/14/18) in the fourth inning Most Hits In A Doubleheader 31 vs. Northwestern State (4/2/08) Most Doubles In A Doubleheader 10 vs. Northwestern State (4/2/08) Back-to-Back Triples In a Single Game Middle Tennessee (4/14/06)

Home Run in First Hit of Season

Susan Waters vs. Texas A&M (2/4/04)

Jessica Lynn vs. UTA (3/17/09)

Caitlin Grimes vs. Sam Houston (2/11/12)

Sarah McGann vs. Memphis (2/9/13)

Taylor Schoblocher vs. Texas Southern (2/6/15)

Kelli Schkade at Arizona (2/12/16)

Hanna Rebar vs. UMass Lowell (2/12/17)

Hanna Rebar at Louisiana Monroe (2/8/18)

Most Home Runs In A Single Game

4; vs. James Madison; Feb. 7, 2014

4; vs. Austin Peay; March 3, 2012

4; at Western Kentucky; April 19, 2009

4; at Middle Tennessee; Apr 16, 2005

4; vs Louisiana-Monroe; Feb 24, 2006

4; at Florida Atlantic; Mar 25, 2007

4; Northern Colorado; Mar 27, 2004

Lead-off Game with Home Run

Katya Muller, five times

Mariza Martinez vs. Texas State (2/10/08)

Mariza Martinez vs. FIU (3/29/09)

Brooke Foster vs. Baylor (2/24/13)

Brooke Foster at Texas Tech (3/28/14)

Brooke Foster at UTEP (3/30/14)

Kelli Schkade vs. Southern Miss (3/14/15)

Kat Strunk vs. UTEP (5/3/15)

Kelli Schkade, seven times

Katie Clark at UTSA (3/17/18)

Inside The Park Home Run

Stephanie Cranmer vs. New Mexico State (4/30/05) at Denia Park Stephanie Cranmer vs. Western Kentucky (5/8/05) at Denia Park Karly Williams vs. Troy (3/16/13) at Lovelace Stadium

Pinch-Hit Home Run

Christen Jonse vs. Louisiana-Monroe (3/11/07)

Christen Jonse vs. Central Arkansas (3/21/07)

Jessica Lynn vs. UTA (3/17/09)

Caitlin Grimes vs. FIU (3/28/09)

Taylor Schoblocher vs. Troy (3/16/13)

Jackie Miller vs. Middle Tennessee (4/20/13)

No Hitter

Kristina Fowler vs. Louisiana Monroe (3/1/06)

Ashley Lail vs. South Alabama (3/13/09)

Ashley Lail vs. Troy (4/11/09)

Ashley Kirk/Lauren Poole vs. Troy (4/11)

Ashley Kirk vs. ULM (4/27/13)

Ashley Kirk vs. ULM (4/29/13)

Hope Trautwein at Mississippi Valley (4/7/18)

Grand Slams

Katya Muller vs. Sam Houston State (2/12/06)

Rebecca Waters vs. UTSA (3/19/08)

Lisa Johnson vs. Baylor (3/31/09)

Rebecca Waters vs. Colorado State (2/20/10)

Rebecca Waters vs. Troy (4/17/10)

Mallory Cantler vs. Baylor (3/16/11)

Lisa Johnson vs. Austin Peay (3/3/12)

Dani Hoff vs. Middle Tennessee (3/18/12)

Jordan Terry vs. WKU (3/23/13)

Brooke Foster vs. Middle Tennessee (4/21/13)

Taylor Schoblocher vs. UTA (4/30/13)

Brooke Foster vs. Tulsa (5/4/14)

Kat Strunk at Marshall (4/4/15)

Brooke Foster vs. UTEP (5/3/15)

Hanna Rebar vs. Nicholls (3/4/18)

Two Home Runs In A Single Game

Christen Jonse vs. Central Arkansas (3/21/07)

Katya Muller, three times

Kelei Walker, twice

Susan Waters, eight times

Jonna Williams vs. St. Mary's College (3/31/06)

Jennifer Smith vs. ULL (4/26/09)

Mallory Cantler, twice

Maddelyn Fraley vs. UTSA (2/25/11)

Mariza Martinez vs. FAU (4/9/11)

Caitlin Grimes, twice

Ashley McCarroll, twice

Brooke Foster vs. FIU (3/25/12)

Taylor Schoblocher vs. Troy (3/17/13)

Jordan Terry vs. WKU (3/23/13)

Kat Strunk vs. UTSA (3/15/14)

Kelli Schkade vs. Nebraska-Omaha (2/12/16)

Lindsay Gregory at Texas Tech (3/5/17)

Lacy Gregory at Louisiana Monroe (2/8/18)

Sally Gastelo vs. UT Arlington (3/4/18)

Katie Clark at UTSA (3/17/18)

Sam Rea at UTSA (3/1718)

Four-Hit Single-Game Performances

Stephanie Cranmer, twice

Monica Garcia vs. Texas A&M-CC (2/16/07)

Katya Muller, four times

Mariza Martinez vs. UC Riverside (2/28/10)

Lisa Johnson, twice

Brooke Foster, twice

Taylor Schoblocher, three times

Kelli Schkade, twice

Karley Williams vs. UTSA (3/12/16)

Harley Perella vs. Georgia Tech (4/10/16)

Lindsay Gregory vs. Southern Miss (4/9/17)

Lacy Gregory at Louisiana Monroe (2/8/18)

Katie Clark vs. LA Tech (3/24/18)

#GMG @MeanGreenSB @ 🕬 🖪

2018 HITTING SUPERLATIVES

Battingavg 1. 4CLARK,Katie 2. 110CHOTNICKI,Nicole 3. 21MAKAWE,Rhylie 4. 8REBAR,Hanna 5. 2GREGORY,Lindsay	.381 .319 .317 .313	Sluggingpct 1. 8REBAR, Hanna 2. 18 REA, Sam 3. 6GREGORY, Lacy 4. 4CLARK, Katie 5. 110CHOTNICKI, Nicole	.635 .574 .569 .558	Onbase pct 1. 21 MAKAWE, Rhylie 2. 4 CLARK, Katie 3. 8 REBAR, Hanna 4. 2 GREGORY, Lindsay 5. 6 GREGORY, Lacy	.429 .397 .396 .393
Runsscored 1. 4CLARK, Katie 2. 6GREGORY, Lacy 3. 8REBAR, Hanna 4. 21MAKAWE, Rhylie 5. 2GREGORY, Lindsay	25 21 18 17 16	Hits 1. 4CLARK, Katie 2. 11OCHOTNICKI, Nicole 3. 6GREGORY, Lacy 4. 2GREGORY, Lindsay 8 REBAR, Hanna	43 36 32 30 30	Runsbatted in 1. 6GREGORY, Lacy 2. 8REBAR, Hanna 3. 110CHOTNICKI, Nicole 2GREGORY, Lindsay 5. 18 REA, Sam	28 26 17 17 16
Doubles 1. 2GREGORY,Lindsay 2. 6GREGORY,Lacy 3. 21MAKAWE,Rhylie 5GASTELO,Sally 5. 2 tied at	8 7 5 5 4	Triples 1. 2GREGORY,Lindsay 0GRAHMANN,Camille 3. 4 tied at	2 2 1	Homeruns 1. 8REBAR, Hanna 2. 18 REA, Sam 3. 6GREGORY, Lacy 4. 4CLARK, Katie 5. 11OCHOTNICKI, Nicole	9 8 7 5 4
Totabases 1. 4CLARK, Katie 2. 6GREGORY, Lacy 3. 8REBAR, Hanna 4. 11OCHOTNICKI, Nicole 5. 2GREGORY, Lindsay	63 62 61 52 42	Walks 1. 8REBAR, Hanna 2. 2GREGORY, Lindsay 3. 6GREGORY, Lacy 4. 21 MAKAWE, Rhylie 5. 2 tied at	14 12 11 10 7	Hitby pitch 1. 21 MAKAWE, Rhylie 2. 6GREGORY, Lacy 110CHOTNICKI, Nicole 2GREGORY, Lindsay 3 PERELLA, Harley	6 2 2 2 2
Sacbunts 1. 110CHOTNICKI,Nicole 2. 2GREGORY,Lindsay 3. 6GREGORY,Lacy 0GRAHMANN,Camille 5. 2 tied at	10 9 5 5 4	Sacflies 1. 4CLARK, Katie 2. 11OCHOTNICKI, Nicole 3. 4 tied at	3 2 1	Stolerbases 1. 4CLARK, Katie 2. 0GRAHMANN, Camille 3. 3PERELLA, Harley 4. 11OCHOTNICKI, Nicole 5. 3 tied at	14 7 6 5 4
Earnedrunavg 1. 7TRAUTWEIN, Hope 2. 20 PRIEST, Maria 3. 12 LINDSEY, Ally	2.35 3.95 6.46	Opposingbatavg 1. 7TRAUTWEIN, Hope 2. 20 PRIEST, Maria 3. 12 LINDSEY, Ally	.245 .296 .337	Won-losspct 1. 7TRAUTWEIN, Hope 2. 20PRIEST, Maria 3. 12LINDSEY, Ally	.667 .450 .000
Wins 1. 7TRAUTWEIN,Hope 2. 20PRIEST,Maria	12 9	Losses 1. 20 PRIEST, Maria 2. 7TRAUTWEIN, Hope	11 6	Saves 1. 20 PRIEST, Maria 2. 7TRAUTWEIN, Hope	2
Inningspitched 1. 7TRAUTWEIN, Hope 2. 20PRIEST, Maria 3. 12LINDSEY, Ally	122.1 113.1 21.2	Battersstruckout 1. 7TRAUTWEIN, Hope 2. 20PRIEST, Maria 3. 12LINDSEY, Ally 4. 8REBAR, Hanna	119 51 12 1	Appearances 1. 7TRAUTWEIN, Hope 2. 20PRIEST, Maria 3. 12LINDSEY, Ally 4. 8REBAR, Hanna	29 25 12 2
Fieldingpct 1. 4CLARK, Katie 16BLAGG, Grace 3. 21MAKAWE, Rhylie 4. 14GERECKE, Hannah 5. 11OCHOTNICKI, Nicole	1.000 1.000 .985 .975 .969	Chances 1. 110CHOTNICKI,Nicole 2. 21MAKAWE,Rhylie 3. 2GREGORY,Lindsay 4. 6GREGORY,Lacy 5. 3PERELLA,Harley	224 205 132 92 87	Putouts 1. 110CHOTNICKI,Nicole 2. 21MAKAWE,Rhylie 3. 2GREGORY,Lindsay 4. 18 REA, Sam 5. 6GREGORY,Lacy	196 191 68 58 51
Assists 1. 2GREGORY, Lindsay 2. 20PRIEST, Maria 3PERELLA, Harley 4. 6GREGORY, Lacy 5. 9HOLGUIN, Miranda	54 47 47 38 23	Errors 1. 3PERELLA, Harley 2. 2GREGORY, Lindsay 3. 11OCHOTNICKI, Nicole 4. 9HOLGUIN, Miranda 5. 4 tied at	12 10 7 4 3	Fieldingdoubleplays 1. 21 MAKAWE, Rhylie 2. 3 PERELLA, Harley 3. 6 GREGORY, Lacy 4. 4 tied at	5 4 2 1
@MeanGreenSB 🕪 🖪		35			#GMG