

# NORTH TEXAS SOFTBALL

Communications Assistant (Softball contact): Josh Yonis

Phone: (817) 899-6499 • Email: josh.yonis@unt.edu

Website: MeanGreenSports.com • Facebook: Faceb

### **GAMES 36-38**

# 2018 SCHEDULE

Overall: 18-17 • C-USA: 8-4

| DATE | OPPONENT                 | TIME/RESULT     |
|------|--------------------------|-----------------|
| 2/8  | UL Monroe!               | L, 12-10        |
| 2/8  | Central Arkansas!        | L, 5-4          |
| 2/9  | TennMartin!              | W, 5-2          |
| 2/16 | Bowling Green #          | L, 3-2 (9)      |
| 2/16 | Rhode Island #           | W, 7-5          |
| 2/17 | Mount St. Mary's #       | W, 6-2          |
| 2/18 | Elon #                   | L, 6-1          |
| 2/24 | Prairie View A&M %       | W, 7-0          |
| 2/24 | Grambling %              | W, 3-1          |
| 2/25 | Grambling %              | W, 14-3 (5)     |
| 2/25 | Prairie View A&M %       | W, 3-2          |
| 3/2  | Tulsa ^                  | L, 4-3 (8)      |
| 3/3  | UT Arlington ^           | L, 10-0 (6)     |
| 3/3  | Nicholls ^               | L, 6-1          |
| 3/4  | Nicholls ^               | L, 10-7         |
| 3/4  | UT Arlington ^           | W, 9-8 (8)      |
| 3/10 | Charlotte *              | W, 1-0/L, 7-4   |
| 3/11 | Charlotte *              | L, 4-0          |
| 3/13 | Pacific                  | L, 10-4         |
| 3/13 | UConn                    | L, 2-1          |
| 3/14 | Iowa State               | L, 7-3/W, 9-6   |
| 3/17 | UT San Antonio *         | W, 4-2/L, 9-6   |
| 3/18 | UT San Antonio *         | W, 2-1          |
| 3/20 | #12 Baylor               | L, 2-0          |
| 3/24 | LA Tech *                | W, 6-2/W, 4-3   |
| 3/25 | LA Tech *                | W, 9-7          |
| 3/28 | Texas Southern           | W, 7-0          |
| 3/30 |                          | 1-0/L, 12-4 (6) |
| 3/31 | FAU *                    | W, 2-1          |
| 4/4  | Sam Houston State        | L, 4-3          |
| 4/7  | Mississippi Valley State |                 |
| 4/8  | Mississippi Valley State |                 |
| 4/11 | Houston Baptist          | 6:00 p.m.       |
| 4/14 | UTEP *                   | 2/4:00 p.m.     |
| 4/15 | UTEP *                   | 2:00 p.m.       |
| 4/18 | Abilene Christian        | 6:00 p.m.       |
| 4/21 | Florida International *  | , p             |
| 4/22 | Florida International *  |                 |
| 4/25 | Oklahoma                 | 6:00 p.m.       |
| 4/28 | Southern Mississippi *   |                 |
| 4/29 | Southern Mississippi *   |                 |
| 5/5  | UAB *                    | 1/3:00 p.m.     |
| 5/6  | UAB *                    | Noon            |
| 5/10 | Conference USA Tourn     | ament Begins    |

### Bold denotes home game

- \* Conference USA game
- ! Mardi Gras Classic
- # Elon Softball Classic
- % Schutt Invitational
- ^ North Texas Invitational

ALL GAME TIMES ARE CENTRAL

@MeanGreenSB







## NORTH TEXAS AT MISS. VALLEY STATE



## at Mississippi Valley State



### **PREVIEW**

North Texas returns to the road for a threegame series with Mississippi Valley State, beginning with a double-header Saturday at 1 and 3 p.m.

The Mean Green are coming off a 4-3 loss to Sam Houston State on Wednesday evening which snapped a five-game home winning streak.

Maria Priest went the distance for the fifth time, allowing two earned runs on seven hits with two strikeouts. The Bearkats scored three runs on two fourth-inning errors.

Lindsay Gregory got UNT back in the game with a two-run single in the sixth and Sam Rea homered to lead off the seventh. The Mean Green left the bases loaded in the end.

### NORTH TEXAS STORYLINES

### CHICKS DIG THE LONG BALL

Through 35 games, North Texas has hit 41 home runs and rank 11th in Division I with 1.17 home runs per game.

The squad is currently on pace for 62 home runs, which would break the previous program record of 52.

In games one and two against FAU, North Texas was held without a home run in back-to-back games for just the fourth time all season.

Sam Rea leads the team and ranks in the top-60 nationally at 0.30 home runs per game. She has hit seven of her eight home runs over the last 15 games, averaging 0.47 per game in that stretch.

### A NEW HOPE

Freshman pitcher Hope Trautwein has found her footing as the ace of the Mean Green pitching staff over the last month.

She currently hasn't allowed an earned run over 19 innings and went 2-0 with an unblemished ERA and one extra base hit allowed against FAU.

Trautwein leads the team in ERA (2.51), opposing BA (.258), wins (10), innings pitched (114.1), appearances (27) and starts (18).

Over her last eight appearances, she's 5-1 with a 0.54 ERA and 33 strikeouts over 39 innings pitched.

## BY THE NUMBERS

## 1.17

With 41 home runs through 35 games, North Texas ranks 11th in Division I in home runs per game.

## 7

North Texas already has seven players with multiple home runs, topping last season's total of six. Lacy Gregory, Harley Perella and Hanna Rebar are among those who fit the bill for both years.

## .478

Katie Clark has been the epitome of the team's goal to manufacture runs, hitting 11-for-23 with runners in scoring position.

## 1

Junior third baseman Harley Perella needs just one hit to reach 100 career hits.

## 3

Head coach Tracey Kee is just three wins shy of becoming the 32nd active coach with 800 career wins.

## 44

The Mean Green lead C-USA with 43 sacrifice hits. Lindsay Gregory and Nicole Ochotnicki pace the team with nine sac bunts apiece, while Katie Clark's three sac flies lead the team

### MARCH MADNESS

March was kind to junior Rhylie Makawe, who hit .314 (16-for-51) over 22 games in the month after batting just .263 in her first nine games.

In the team's 12 C-USA games in March, she led the team in batting average (.345) and on-base percentage (.457).

The team leader in OBP (.420), Makawe recorded a .426 OBP in March with 16 hits, five walks, five HBP and three sac bunts.

She single-game career highs in runs (two) and home runs (one), and tied single-game season highs in hits (two) and RBI (two).

### **CONFERENCE LEADERS**

The Mean Green top Conference USA in multiple offensive statistical categories including home runs (41), total bases (416), and sacrific hits (44).

#### CLIMBING THE LADDER

North Texas head coach Tracey Kee currently sits at No. 32 among active Division I coaches with 797 career wins under her belt. In 2018, the Mean Green will face off against nine coaches in the top 60 for active wins.

### PRESEASON HONOR

Sophomore Lacy Gregory was named one of 16 players on Conference USA's Preseason All-Conference Team.

Gregory earned C-USA All-Freshman honors in 2017, batting .317 with 53 hits, seven home runs and team highs in doubles (11) and RBI (34).

It marks the second year in a row that a North Texas softball player has garnered preseason all-conference honors after former Mean Green star Kelli Schkade was named Preseason All-C-USA in 2017.

Florida Atlantic's Emily Lochten was named the Preseason Player of the Year and Florida International's Shannon Saile was named the Preseason Pitcher of the Year.

### **EIGHT IS GREAT**

North Texas was picked to finish eighth in the league standings, behind Western Kentucky and just ahead of Southern Mississippi. Louisiana Tech, the reigning conference tournament champion, was selected as the preseason favorite with four first-place votes.

#### 2018 Preseason Poll

- 1. Louisiana Tech (4)
- 2. FIU (7)
- 3. Florida Atlantic
- 4. Charlotte
- 5. Marshall
- 6. UAB
- 7. WKU
- 8. North Texas
- 9. Southern Miss
- 10. UTSA
- 11. Middle Tennessee
- 12. UTEP

#### NEW KIDS ON THE BLOCK

North Texas' 2018 roster features nine new faces, including six signees, two junior college transfers and one Division I transfer.

### FRESHMEN

Miranda Holguin, Utility Ally Lindsey, Pitcher Maria Priest, Infield/Pitcher Hope Trautwein, Pitcher Briana Valdez, Infield Kourtney Williams, Utility

### **TRANSFERS**

Katie Clark, Outfield (Stephen F. Austin) Sally Gastelo, Outfield (Arizona Western) Sam Rea, First Base (Phoenix College)

### **TOURNAMENT TEAMS**

Head coach Tracey Kee is a firm believer in building a program through a tough schedule and the 2018 slate epitomizes that belief.

The Mean Green will face the two-time defending national champion Oklahoma Sooners on April 25, and has games scheduled versus three other NCAA tournament teams from a year ago: Baylor, Louisiana Tech and Tulsa.

## **LOOKING FORWARD**

- North Texas returns home for a mid-week tilt against Houston Baptist at 6 p.m. on April 11.
- The Mean Green return to the road for a three-game series at UTEP on April 14 & 15.
- For the fifth straight week, North Texas will square off against an in-state foe in a mid-week contest when it hosts Abilene Christian April 18 at 6 p.m.

#### **NORTH TEXAS MEDIA SERVICES**

Who to contact:

**Josh Yonis:** 940-369-8329 (Office) 817-899-6499 (Cell)

817-899-6499 (Cell) E-mail: josh.yonis@unt.edu

Eric Capper: 940-565-2476 (Office)

940-367-0727 (Cell) E-mail: eric.capper@unt.edu

#### **Practice Coverage**

Media must contact Josh Yonis 24 hours prior to view, film or photograph practices.

#### **Credentials For Media**

Those wishing to cover North Texas must contact Josh Yonis for credentials for home and away games.

#### Post-Practice Interviews

There are no interviews following practice. Special exemptions may be granted to those who make a request more than 24 hours in advance.

All out of town media with request for coach Kee, assistant coaches or players must contact Josh Yonis.

#### **Post-Game Interviews**

The North Texas locker room is closed to all members of the media. Head coach Tracey Kee and requested players will be available for interviews following a brief cooling off period. Postgame interviews at Lovelace Stadium will be held at the field.

#### **GOOD COMPANY**

Coach Kee rounded out her 2018 coaching staff with the hiring of former Stephen F. Austin head coach Gay McNutt as a volunteer assistant coach.

McNutt served as a Division I head coach for 22 seasons between Northwestern State, Southern Mississippi and SFA, compiling a 565-649 record (.465).

Between Kee and McNutt, the Mean Green coaching staff has combined for 1,354 wins at the Division I level.

### **REUNITED**

Sophomores Hanna Rebar and Katie Clark are reuniting in Denton after both transferred in from Stephen F. Austin. Rebar came in as a mid-year transfer in 2017, and Clark joins the Mean Green as a mid-year transfer for 2018.

The two were roommates in Nacogdoches and are once again living together in Denton. The duo was recruited by volunteer assistant coach Gay McNutt, who coached the Lady Jacks from 2008-16.

#### **REWRITING HISTORY**

The Mean Green are looking to avoid a fourth-straight losing season for the first time since 2006-09, when the team went 97-135 (.418).

| <b>NORTH TEXAS QUICK FACTS</b>           |
|--|
| LOCATION DENTON, TEXAS                   |
| FOUNDED                                  |
| PRESIDENT DR. NEAL SMATRESK              |
| ENROLLMENT 37,973                        |
| FOUNDED 1890                             |
| ATHLETIC DIRECTOR WREN BAKER             |
| NICKNAME MEAN GREEN                      |
| COLORSGREEN AND WHITE                    |
| HOME ARENA LOVELACE STADIUM              |
| CAPACITY                                 |
| FIRST YEAR OF SOFTBALL IN NEW ERA 2004   |
| CONFERENCE USA                           |
| HEAD COACHTRACEY KEE                     |
| OVERALL RECORD 797-496-1 (20 seasons)    |
| RECORD AT NORTH TEXAS115-134 (4 seasons) |

#### **MEAN GREEN TEAM RECORD**

| BEST SINGLE SEASON RECORD | 31-22     |
|---------------------------|-----------|
| NEW ERA                   | 357-464-1 |
| OVERALL                   | 394-570-1 |

#### **CURRENT TEAM STREAKS**

| WINS                  | 0 |
|-----------------------|---|
| HOME WINS             | 0 |
| AWAY WINS             | 1 |
| NEUTRAL WINS          | 2 |
| C-USA Wins            | 1 |
| C-USA Losses          | 0 |
| HOME LOSSES           | 1 |
| AWAY LOSSES           | 0 |
| NEUTRAL LOSSES        | 0 |
| NON-CONFERENCE WINS   | 0 |
| Non-Conference Losses | 1 |
|                       |   |

#### **THE MEAN GREEN**

ALL NORTH TEXAS ATHLETIC TEAMS ARE REFERRED TO AS "NORTH TEXAS" AND THE "MEAN GREEN." DO NOT USE THE TERMS "UNT," "NORTH TEXAS STATE," OR "EAGLES", TO DESCRIBE A NORTH TEXAS ATHLETIC TEAM.

### NORTH TEXAS SOFTBALL



## Tracey Kee

## **Head Coach**

#### Fifth Year → East Carolina '90

Tracey Kee is entering her fifth season at North Texas as one of the

winningest active coaches in NCAA Division I, boasting a career record of 781-479-1. Hired in August 2013, she became the fourth Mean Green softball head coach in the current era. In her four years, Kee has led the program to record heights and several program records and firsts.

The 2017 squad rebounded after a disappointing 2016 campaign, securing 25 wins with the 10th-toughest non-conference schedule in the nation and the 36th-toughest overall schedule. The Mean Green tallied 11 conference wins, good for the No. 7 seed in the Conference USA Championship tournament, its third under Kee. Three players garnered all-conference honors as Kelli Schkade was named to the first team, while Lindsay and Lacy Gregory were named to the All-Freshman squad. Schkade went on to become the program's first All-American.

The 2016 team set a program record for steals in a season (81) and matched the highest batting average mark (.279). The 81 steals was good for an average of 1.47 a game, the 47th best mark in Division 1.

In three of Kee's four seasons at North Texas, the team's defense has been ranked in the top-50 nationally, peaking at No. 5 in the 2015 season (.978).

In 2014, Kee took the Mean Green to the most wins in the program's 12-year history with 31 victories. In 2015, North Texas upset No. 7 Baylor on the road in Waco, the highest ranked team that the Mean Green have defeated in program history and just their second-ever top-25 win. And then, in 2016, North Texas received votes in one of the national polls for the first time in school history after knocking off No. 21 Baylor two times in Waco. The Mean Green knocked-off a nationally-ranked Baylor yet again in 2017, securing a 3-2 extra-inning victory in Waco.

Under Kee, North Texas has had first-team All-Conference USA selections in four straight years and six all-conference selections overall in three years, including Kat Strunk, a two-time honoree and the 2014 C-USA Newcomer of the Year, the first specialty award in program history. Schkade also garnered first-team honors in 2016-17.

In 2015, Taylor Schoblocher earned Amateur Softball Association/USA Softball National Player of the Week honors, the program's first national award.

As a team, under Kee, the Mean Green have set several records, including the most conference wins (14, 2014), most runs scored (272, 2014), most RBI (242, 2014), highest batting average (.279, 2014, '16), highest fielding percentage (.978, 2015) and fewest errors committed (30, 2015).

In 2014, Ashley Kirk broke the single-season wins record with 22 victories and single-season strikeout record with 214. In 2015, Schoblocher set the single-season marks for on-base percentage (.477), slugging percentage (.833) and finished with the second-best single-season batting average (.389), second-most home runs (17) and total bases (120).

Off the field, North Texas softball graduates Lauren Poole and Madison Thompson were awarded the Jim Castaneda Postgraduate Scholarship in consecutive years, the first and second North Texas athletes to receive the honor in school's first two years of conference membership.

Kee has also coached six National Fastpitch Coaches Association All-America Scholar Athletes at North Texas (Sarah Barker, Mackenzie Grimes, Jami Schkade, Kelli Schkade, Shelbie Smith and Madison Thompson).

Prior to North Texas, Kee compiled a 684-362 record in 16 seasons as the East Carolina head coach, and guided the Pirates to four NCAA Tournament appearances including three in her last five years. Kee and her staff were also named a NFCA Mideast Region Coaching Staff of the Year honoree twice.

She also captured nine league championships, with back-to-back C-USA Tournament titles in 2010 and 2011. From 2009 to 2011, no Conference USA program won more games than East Carolina's 125.

Kee played her high school ball at Saint Gertrude in Richmond, Va., from 1983-86 before a stellar career for East Carolina from 1987-1990. In 2009, she was inducted into the St. Gertrude Athletic Hall of Fame. In 2014, she was inducted into the Central Virginia Amateur Softball Association Hall of Fame.

She graduated from ECU in May 1990 with a bachelor's degree in physical education and, in 1995, earned her master's degree from ECU in exercise and sport science with a concentration in physical education.

### The Kee File

Hometown: Richmond, Virginia

**High School:** Saint Gertrude (Va.) H.S.

Alma Mater

East Carolina University, 1990 (B.S.) East Carolina University, 1995 (M.E.)

### **Coaching Career**

Overall Record: 797-496-1 (20 years)
At North Texas: 115-134 (Four years)

### **Coaching Experience**

**2013-present:** University of North Texas, Head Coach

**1997-2012:** East Carolina University, Head Coach

**1991-96:** East Carolina University, Assistant Coach

### Championships Won

1997 - Big South Regular Season

1998 - Big South Regular Season

1999 - Big South Regular Season Big South Tournament

2000 - East Coast Athletic Conference Tournament

2001 - East Coast Athletic Conference Tournament

2010 - Conference USA Regular Season Conference USA Tournament

2011 - Conference USA Tournament

### **Coaching Awards**

2010 & 2011- NCAA Mideast Coaching Staff of the Year

2005, 2009 & 2010 - Conference USA Coach of the Year

**1997 -** Big South Conference Coach of the Year

### Collegiate Experience

1987-1990: East Carolina

\* Four-year starter at catcher or third base, two-time captain, recipient of the Texas Gulf Outstanding Female Scholar-Athlete Award

### **Accolades**

\* Inducted into the Saint Gertrude High School Athletic Hall of Fame in Richmond, Virgina

\* Inducted into into the Central Virginia ASA Hall of Fame

\* Won three USSSA All-World titles in slow-pitch

#GMG 4 @MeanGreenSB © # r

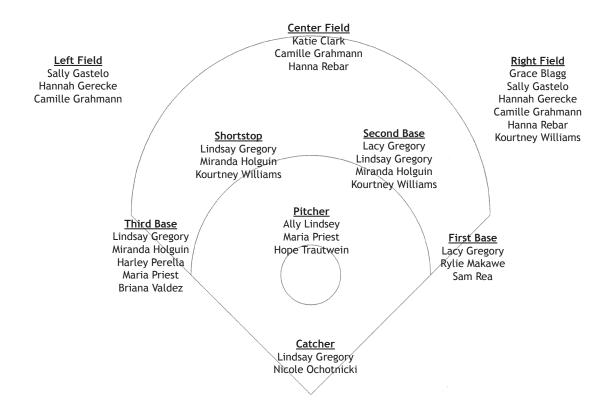
## 2018 Roster

### **→** ALPHABETICAL ROSTER

| No. | Player            | Ht.   | Cl. | Pos. | B/T | Hometown (Last School)                   |
|-----|-------------------|-------|-----|------|-----|--|
| 16  | Grace Blagg       | 5-3   | Sr. | OF   | L/R | Denton, TX (North Central Texas College) |
| 4   | Katie Clark       | 5-3   | So. | OF   | L/L | Katy, TX (Katy HS)                       |
| 10  | Lauren Craine     | 5-7   | Jr. | P    | R/R | Aledo, TX (Aledo HS)                     |
| 5   | Sally Gastelo     | 5-5   | Jr. | OF   | R/R | Yuma, AZ (Arizona Western College)       |
| 14  | Hannah Gerecke    | 5-7   | Jr. | OF   | R/R | La Grange, TX (La Grange HS)             |
| 00  | Camille Grahmann  | 5-2   | So. | OF   | L/R | Hallettsville, TX (Hallettsville HS)     |
| 6   | Lacy Gregory      | 5-5   | So. | IF   | R/R | Kingwood, TX (Kingwood HS)               |
| 2   | Lindsay Gregory   | 5-5   | So. | UT   | R/R | Kingwood, TX (Kingwood HS)               |
| 9   | Miranda Holguin   | 5-1   | Fr. | UT   | R/R | Cibolo, TX (Steele HS)                   |
| 12  | Ally Lindsey      | 5-9   | Fr. | P    | R/R | Flower Mound, TX (Marcus HS)             |
| 21  | Rhylie Makawe     | 5-5.5 | Jr. | IF   | R/R | Aledo, TX (Aledo HS)                     |
| 11  | Nicole Ochotnicki | 5-8   | So. | C    | R/R | Cedar Park, TX (Vista Ridge HS)          |
| 3   | Harley Perella    | 5-5   | Jr  | IF   | R/R | Frisco, TX (Heritage HS)                 |
| 20  | Maria Priest      | 5-9   | Fr. | IF/P | R/R | Stonewall, OK (Latta HS)                 |
| 18  | Sam Rea           | 5-6   | Jr. | 1B   | L/L | Scottsdale, AZ (Phoenix College)         |
| 8   | Hanna Rebar       | 5-8   | So. | OF   | R/R | San Antonio, TX (Stephen F. Austin)      |
| 7   | Hope Trautwein    | 5-11  | Fr. | P    | R/R | Pflugerville, TX (Hendrickson HS)        |
| 17  | Briana Valdez     | 5-4   | Fr. | IF   | R/R | El Paso, TX (Eastlake HS)                |
| 15  | Kourtney Williams | 5-3   | Fr. | UT   | R/R | Keller, TX (Keller HS)                   |

Head Coach: Tracey Kee

Associate Head Coach: Natalie Kozlowski Assistant Coach: Christina Merrida Volunteer Assistant: Gay McNutt



## **Overall Statistics**

Record: 18-17 Home: 11-10 Away: 4-5 Neutral: 3-2 C-USA: 8-4

| Player                | avg  | gp-gs | ab  | r   | h   | 2b | 3b | hr | rbi | tb  | slg% | bb | hp | so  | gdp | ob%  | sf | sh | sb-att | ро  | а   | е  | fld%  |
|-----------------------|------|-------|-----|-----|-----|----|----|----|-----|-----|------|----|----|-----|-----|------|----|----|--------|-----|-----|----|-------|
| 4 CLARK, Katie        | .385 | 32-31 | 109 | 24  | 42  | 3  | 1  | 5  | 14  | 62  | .569 | 4  | 0  | 9   | 0   | .397 | 3  | 3  | 12-13  | 33  | 1   | 0  | 1.000 |
| 11 OCHOTNICKI, Nicole | .314 | 35-35 | 102 | 10  | 32  | 3  | 0  | 4  | 14  | 47  | .461 | 7  | 2  | 18  | 1   | .363 | 2  | 9  | 2-2    | 177 | 19  | 7  | .966  |
| 21 MAKAWE, Rhylie     | .301 | 32-30 | 73  | 13  | 22  | 4  | 0  | 1  | 11  | 29  | .397 | 9  | 6  | 12  | 0   | .420 | 0  | 4  | 0-0    | 180 | 10  | 3  | .984  |
| 2 GREGORY, Lindsay    | .295 | 33-33 | 88  | 14  | 26  | 7  | 1  | 0  | 11  | 35  | .398 | 12 | 2  | 12  | 0   | .388 | 1  | 9  | 3-5    | 59  | 53  | 10 | .918  |
| 8 REBAR, Hanna        | .293 | 35-35 | 92  | 16  | 27  | 1  | 0  | 9  | 24  | 55  | .598 | 13 | 0  | 15  | 1   | .377 | 1  | 2  | 2-2    | 43  | 0   | 2  | .956  |
| 6 GREGORY, Lacy       | .286 | 35-35 | 105 | 19  | 30  | 7  | 1  | 6  | 27  | 57  | .543 | 10 | 2  | 9   | 1   | .356 | 1  | 5  | 1-1    | 49  | 38  | 2  | .978  |
| 14 GERECKE, Hannah    | .250 | 30-20 | 48  | 8   | 12  | 3  | 0  | 1  | 2   | 18  | .375 | 3  | 1  | 8   | 0   | .308 | 0  | 1  | 1-2    | 36  | 1   | 1  | .974  |
| 3 PERELLA, Harley     | .241 | 33-30 | 79  | 10  | 19  | 1  | 1  | 3  | 8   | 31  | .392 | 3  | 2  | 15  | 0   | .286 | 0  | 4  | 5-7    | 28  | 46  | 12 | .860  |
| 5 GASTELO, Sally      | .218 | 26-14 | 55  | 9   | 12  | 4  | 0  | 3  | 11  | 25  | .455 | 1  | 1  | 10  | 0   | .246 | 0  | 1  | 2-2    | 10  | 0   | 2  | .833  |
| 18 REA, Sam           | .206 | 27-21 | 63  | 8   | 13  | 0  | 0  | 8  | 16  | 37  | .587 | 3  | 1  | 16  | 0   | .254 | 0  | 0  | 1-1    | 56  | 0   | 2  | .966  |
| 0 GRAHMANN, Camille   | .205 | 24-16 | 39  | 9   | 8   | 0  | 0  | 0  | 0   | 8   | .205 | 7  | 0  | 9   | 0   | .326 | 0  | 4  | 4-6    | 17  | 0   | 1  | .944  |
| 15 WILLIAMS, Kourtney | .188 | 21-9  | 32  | 6   | 6   | 0  | 0  | 1  | 3   | 9   | .281 | 2  | 1  | 4   | 0   | .257 | 0  | 2  | 2-2    | 9   | 11  | 3  | .870  |
|                       |      |       |     |     |     |    |    |    |     |     |      |    |    |     |     |      |    |    |        |     |     |    |       |
| 17 VALDEZ, Briana     | .200 | 9-2   | 10  | 4   | 2   | 0  | 0  | 0  | 0   | 2   | .200 | 2  | 1  | 3   | 0   | .385 | 0  | 0  | 0-0    | 0   | 4   | 0  | 1.000 |
| 9 HOLGUIN, Miranda    | .091 | 23-4  | 11  | 2   | 1   | 0  | 0  | 0  | 1   | 1   | .091 | 1  | 0  | 2   | 0   | .167 | 0  | 0  | 0-0    | 18  | 21  | 3  | .929  |
| 16 BLAGG, Grace       | .000 | 16-0  | 5   | 0   | 0   | 0  | 0  | 0  | 0   | 0   | .000 | 2  | 0  | 1   | 0   | .286 | 0  | 0  | 0-0    | 1   | 0   | 0  | 1.000 |
| Totals                | .277 | 35    | 911 | 152 | 252 | 33 | 4  | 41 | 142 | 416 | .457 | 79 | 19 | 143 | 3   | .344 | 8  | 44 | 35-43  | 720 | 266 | 48 | .954  |
| Opponents             | .285 | 35    | 986 | 158 | 281 | 61 | 6  | 22 | 142 | 420 | .426 | 85 | 20 | 160 | 0   | .352 | 5  | 25 | 26-32  | 698 | 270 | 35 | .965  |

LOB - Team (216), Opp (248). DPs turned - Team (8), Opp (6). CI - Team (1), Ochotnicki 1, Opp (1). IBB - Team (0), Opp (2).

### (All games Sorted by Earned run avg)

| Player            | era  | w-l   | app gs | сg | sho | sv | ip    | h   | r   | er  | bb | so  | 2b | 3b | hr | b/avg | wp | hp | bk s | fa | sha_ |
|-------------------|------|-------|--------|----|-----|----|-------|-----|-----|-----|----|-----|----|----|----|-------|----|----|------|----|------|
| 7 TRAUTWEIN, Hope | 2.51 | 10-6  | 27 18  | 8  | 2/1 | 1  | 114.1 | 114 | 50  | 41  | 41 | 103 | 26 | 4  | 7  | .258  | 6  | 10 | 0    | 2  | 12   |
| 20 PRIEST, Maria  | 4.17 | 8-11  | 24 15  | 5  | 1/1 | 2  | 107.1 | 142 | 88  | 64  | 27 | 47  | 28 | 2  | 12 | .305  | 5  | 6  | 0    | 2  | 12   |
| 12 LINDSEY, Ally  | 7.13 | 0-0   | 11 2   | 0  | 0/0 | 0  | 17.2  | 25  | 20  | 18  | 17 | 9   | 7  | 0  | 3  | .329  | 3  | 4  | 0    | 1  | 1    |
|                   |      |       |        |    |     |    |       |     |     |     |    |     |    |    |    |       |    |    |      |    |      |
| 8 REBAR, Hanna    | 0.00 | 0-0   | 2 0    | 0  | 0/0 | 0  | 0.2   | 0   | 0   | 0   | 0  | 1   | 0  | 0  | 0  | .000  | 1  | 0  | 0    | 0  | 0    |
| Totals            | 3.59 | 18-17 | 35 35  | 13 | 4/1 | 3  | 240.0 | 281 | 158 | 123 | 85 | 160 | 61 | 6  | 22 | .285  | 15 | 20 | 0    | 5  | 25   |
| Opponents         | 3.79 | 17-18 | 35 35  | 11 | 3/0 | 2  | 232.2 | 252 | 152 | 126 | 79 | 143 | 33 | 4  | 41 | .277  | 9  | 19 | 1    | 8  | 44   |

PB - Team (2), Ochotnicki 2, Opp (2). Pickoffs - Team (1), Ochotnicki 1. SBA/ATT - Ochotnicki (26-32), Priest (12-14), Trautwein (11-14), Lindsey (3-4).

#GMG @MeanGreenSB ®® n

## **Conference USA Statistics**

Record: 8-4 Home: 4-2 Away: 4-2 C-USA: 8-4

| Player                | avg  | gp-gs | ab  | r  | h  | 2b | 3b | hr | rbi | tb  | slg% | bb | hp | so ( | gdp | ob%   | sf | sh | sb-att | ро  | а  | е  | fld%  |
|-----------------------|------|-------|-----|----|----|----|----|----|-----|-----|------|----|----|------|-----|-------|----|----|--------|-----|----|----|-------|
| 21 MAKAWE, Rhylie     | .345 | 12-12 | 29  | 5  | 10 | 1  | 0  | 0  | 5   | 11  | .379 | 2  | 4  | 4    | 0   | .457  | 0  | 2  | 0-0    | 70  | 6  | 1  | .987  |
| 6 GREGORY, Lacy       | .342 | 12-12 | 38  | 5  | 13 | 2  | 0  | 2  | 5   | 21  | .553 | 1  | 1  | 5    | 1   | .375  | 0  | 1  | 0-0    | 12  | 11 | 0  | 1.000 |
| 4 CLARK, Katie        | .341 | 12-12 | 41  | 6  | 14 | 3  | 0  | 2  | 7   | 23  | .561 | 3  | 0  | 3    | 0   | .370  | 2  | 1  | 3-3    | 17  | 1  | 0  | 1.000 |
| 11 OCHOTNICKI, Nicole | .294 | 12-12 | 34  | 3  | 10 | 1  | 0  | 1  | 5   | 14  | .412 | 2  | 0  | 5    | 1   | .316  | 2  | 3  | 0-0    | 58  | 7  | 3  | .956  |
| 14 GERECKE, Hannah    | .294 | 10-7  | 17  | 2  | 5  | 2  | 0  | 0  | 0   | 7   | .412 | 2  | 1  | 2    | 0   | .400  | 0  | 0  | 0-0    | 16  | 1  | 1  | .944  |
| 8 REBAR, Hanna        | .290 | 12-12 | 31  | 5  | 9  | 1  | 0  | 1  | 3   | 13  | .419 | 4  | 0  | 7    | 1   | .371  | 0  | 1  | 0-0    | 20  | 0  | 1  | .952  |
| 18 REA, Sam           | .261 | 10-8  | 23  | 4  | 6  | 0  | 0  | 4  | 9   | 18  | .783 | 2  | 0  | 6    | 0   | .320  | 0  | 0  | 0-0    | 0   | 0  | 0  | .000  |
| 2 GREGORY, Lindsay    | .229 | 12-12 | 35  | 5  | 8  | 3  | 0  | 0  | 3   | 11  | .314 | 6  | 1  | 4    | 0   | .357  | 0  | 3  | 0-1    | 18  | 14 | 3  | .914  |
| 3 PERELLA, Harley     | .207 | 11-11 | 29  | 2  | 6  | 1  | 0  | 1  | 3   | 10  | .345 | 1  | 1  | 4    | 0   | .258  | 0  | 2  | 0-1    | 10  | 16 | 6  | .813  |
|                       |      |       |     |    |    |    |    |    |     |     |      |    |    |      |     |       |    |    |        |     |    |    |       |
| 0 GRAHMANN, Camille   | .500 | 7-3   | 6   | 2  | 3  | 0  | 0  | 0  | 0   | 3   | .500 | 1  | 0  | 2    | 0   | .571  | 0  | 0  | 0-0    | 5   | 0  | 0  | 1.000 |
| 17 VALDEZ, Briana     | .333 | 2-1   | 3   | 2  | 1  | 0  | 0  | 0  | 0   | 1   | .333 | 0  | 1  | 0    | 0   | .500  | 0  | 0  | 0-0    | 0   | 1  | 0  | 1.000 |
| 5 GASTELO, Sally      | .125 | 6-2   | 8   | 0  | 1  | 0  | 0  | 0  | 0   | 1   | .125 | 1  | 0  | 2    | 0   | .222  | 0  | 0  | 0-0    | 7   | 0  | 0  | 1.000 |
| 9 HOLGUIN, Miranda    | .000 | 10-3  | 6   | 1  | 0  | 0  | 0  | 0  | 0   | 0   | .000 | 1  | 0  | 1    | 0   | .143  | 0  | 0  | 0-0    | 12  | 5  | 0  | 1.000 |
| 15 WILLIAMS, Kourtney | .000 | 5-1   | 4   | 1  | 0  | 0  | 0  | 0  | 0   | 0   | .000 | 0  | 1  | 0    | 0   | .200  | 0  | 1  | 0-0    | 0   | 2  | 1  | .667  |
| 16 BLAGG, Grace       | .000 | 2-0   | 0   | 0  | 0  | 0  | 0  | 0  | 0   | 0   | .000 | 1  | 0  | 0    | 0   | 1.000 | 0  | 0  | 0-0    | 0   | 0  | 0  | .000  |
| Totals                | .283 | 12    | 304 | 43 | 86 | 14 | 0  | 11 | 40  | 133 | .438 | 27 | 10 | 45   | 3   | .357  | 4  | 14 | 3-5    | 245 | 77 | 16 | .953  |
| Opponents             | .283 | 12    | 332 | 48 | 94 | 22 | 1  | 10 | 43  | 148 | .446 | 35 | 5  | 48   | 0   | .360  | 0  | 8  | 14-16  | 237 | 85 | 7  | .979  |

LOB - Team (80), Opp (87). DPs turned - Team (3), Opp (4). CI - Team (0), Opp (1). IBB - Team (0), Opp (1).

## (C-USA games only Sorted by Earned run avg)

| Player            | era  | w-l | app gs | сg | sho | sv | ip   | h  | r  | er | bb | so | 2b | 3b | hr | b/avg | wp | hp | bk s | sfa | <u>sha</u> |
|-------------------|------|-----|--------|----|-----|----|------|----|----|----|----|----|----|----|----|-------|----|----|------|-----|------------|
| 7 TRAUTWEIN, Hope | 1.50 | 6-1 | 11 8   | 5  | 2/0 | 1  | 46.2 | 42 | 15 | 10 | 20 | 35 | 10 | 0  | 2  | .240  | 2  | 3  | 0    | 0   | 5          |
| 20 PRIEST, Maria  | 5.66 | 2-3 | 7 4    | 0  | 0/0 | 0  | 29.2 | 41 | 27 | 24 | 10 | 10 | 8  | 1  | 7  | .318  | 0  | 1  | 0    | 0   | 3          |
| 12 LINDSEY, Ally  | 8.40 | 0-0 | 4 0    | 0  | 0/0 | 0  | 5.0  | 11 | 6  | 6  | 5  | 3  | 4  | 0  | 1  | .407  | 1  | 1  | 0    | 0   | 0          |
|                   |      |     |        |    |     |    |      |    |    |    |    |    |    |    |    |       |    |    |      |     |            |
| 8 REBAR, Hanna    | 0.00 | 0-0 | 1 0    | 0  | 0/0 | 0  | 0.1  | 0  | 0  | 0  | 0  | 0  | 0  | 0  | 0  | .000  | 0  | 0  | 0    | 0   | 0          |
| Totals            | 3.43 | 8-4 | 12 12  | 5  | 2/0 | 1  | 81.2 | 94 | 48 | 40 | 35 | 48 | 22 | 1  | 10 | .283  | 3  | 5  | 0    | 0   | 8          |
| Opponents         | 3.54 | 4-8 | 12 12  | 5  | 1/0 | o  | 79.0 | 86 | 43 | 40 | 27 | 45 | 14 | 0  | 11 | .283  | 1  | 10 | 0    | 4   | 14         |

PB - Team (0), Opp (1). SBA/ATT - Ochotnicki (14-16), Priest (7-8), Trautwein (6-7), Lindsey (1-1).

## 2018 CONFERENCE USA STANDINGS

|                  |                          | C-USA    | A Games                  |            |                          | Overa    | 11       |            |            |           |
|------------------|--------------------------|----------|--------------------------|------------|--------------------------|----------|----------|------------|------------|-----------|
| West             | $\underline{\mathbf{W}}$ | <u>L</u> | $\underline{\mathbf{T}}$ | <b>PCT</b> | $\underline{\mathbf{W}}$ | <u>L</u> | <u>T</u> | <u>PCT</u> | <u>L10</u> | <u>ST</u> |
| North Texas      | 8                        | 4        | 0                        | .667       | 18                       | 17       | 0        | .514       | 7-3        | L1        |
| UAB              | 5                        | 3        | 1                        | .611       | 13                       | 23       | 1        | .365       | 5-5        | L2        |
| Louisiana Tech   | 7                        | 5        | 0                        | .583       | 20                       | 17       | 0        | .541       | 6-4        | W4        |
| UTSA             | 4                        | 5        | 0                        | .444       | 15                       | 16       | 0        | .484       | 3-7        | L1        |
| Southern Miss    | 4                        | 8        | 0                        | .333       | 14                       | 27       | 0        | .341       | 3-7        | L7        |
| UTEP             | 3                        | 9        | 0                        | .250       | 13                       | 24       | 0        | .351       | 3-7        | L1        |
| East             |                          |          |                          |            |                          |          |          |            |            |           |
| FAU              | 8                        | 4        | 0                        | .667       | 20                       | 18       | 0        | .526       | 5-5        | L1        |
| WKU              | 5                        | 4        | 0                        | .556       | 21                       | 13       | 0        | .618       | 4-6        | L2        |
| Marshall         | 6                        | 5        | 1                        | .456       | 16                       | 19       | 1        | .458       | 4-6        | W1        |
| Middle Tennessee | 6                        | 6        | 0                        | .500       | 25                       | 13       | 0        | .658       | 6-4        | L1        |
| FIU              | 4                        | 5        | 0                        | .444       | 20                       | 20       | 0        | .500       | 6-4        | W4        |
| Charlotte        | 5                        | 7        | 0                        | .417       | 11                       | 23       | 0        | .324       | 2-8        | L2        |

### **Team Leaders**

Runs.......24, Katie Clark Home Runs.......9, Hanna Rebar Wins ...... 10, Hope Trautwein 

Fielding ...... 1.000, Maria Priest

### **Conference Leaders**

Triples......4, Natalie Erwin (UAB) Walks......28, Jordan Thomas (WKU) ERA .......0.00, Sarah Pinkston (Middle Tennessee) IP......133.2, Haley Wiseman (Charlotte) K......185, Shannon Saile (FIU) Wins ...... 13, Shelby Nunn (WKU) 

#GMG @MeanGreenSB

| GAM  | (T | SIIN         | 11    | ſΔ | DV           |
|------|----|--------------|-------|----|--------------|
| JAIV |    | <b>3</b> U 1 | VI IV | Ш  | $\mathbf{I}$ |

| Date   | Opponent  | ab   | r   | h   | rbi   | 2b  | 3b  | hr  | tb   | bb i  | bb | sb   | CS  | hbp   | sac   | sf  | gdp  | k.  | po   | a   | e  | lob   | avg   |
|--|---|--|---|---|---|---|---|---|--|---|----|--|---|---|---|---|--|---|--|---|--|---|---|
| Feb 25   | GRAMBLING   | 26   | 14  | 12  | 14  | 1   | 2   | 2   | 23   | 2   | 0  | 4  | 0   | 1   | 0   | 1   | 0  | 2   | 15   | 10  | 1  | 4   | .272  |
| Feb 25   | PRAIRIEVIEWA&M  | 23   | 3   | 9   | 3   | 1   | 2   | 1   | 17   | 3   | 0  | 1  | 1   | 0   | 3   | 1   | 0  | 1   | 21   | 8   | 0  | 8   | .282  |
| Mar 02   | UNIVERSITY OF TULS  | 28   | 3   | 3   | 2   | 0   | 0   | 2   | 9  | 1   | 0  | 2  | 0   | 0   | 0   | 0   | 0  | 11  | 24   | 7   | 1  | 3   | .266  |
| Mar 03   | UTARLINGTON   | 22   | 0   | 6   | 0   | 1   | 0   | 0   | 7  | 1   | 0  | 0  | 0   | 0   | 1   | 0   | 0  | 3   | 18   | 6   | 1  | 6   | .266  |
| Mar 03   | NICHOLLS  | 24   | 1   | 4   | 1   | 1   | 0   | 1   | 8  | 0   | 0  | 0  | 0   | 1   | 1   | 0   | 0  | 4   | 21   | 11  | 0  | 4   | .260  |
| Mar 04   | NICHOLLS  | 31   | 7   | 9   | 6   | 2   | 0   | 2   | 17   | 5   | 0  | 2  | 0   | 0   | 0   | 0   | 0  | 6   | 21   | 8   | 0  | 8   | .262  |
| Mar 04   | UTARLINGTON   | 32   | 9   | 14  | 9   | 2   | 0   | 3   | 25   | 2   | 0  | 0  | 0   | 2   | 3   | 0   | 0  | 2   | 24   | 11  | 4  | 9   | .276  |
| *Mar 10  | CHARLOTTE   | 21   | 1   | 4   | 1   | 0   | 0   | 0   | 4  | 6   | 0  | 0  | 0   | 0   | 1   | 1   | 0  | 8   | 21   | 6   | 1  | 10  | .271  |
| *Mar 10  | CHARLOTTE   | 30   | 4   | 9   | 4   | 2   | 0   | 0   | 11   | 0   | 0  | 1  | 0   | 0   | 0   | 0   | 1  | 3   | 21   | 8   | 2  | 5   | .273  |
| *Mar 11  | CHARLOTTE   | 25   | 0   | 5   | 0   | 2   | 0   | 0   | 7  | 2   | 0  | 0  | 0   | 0   | 1   | 0   | 0  | 4   | 21   | 8   | 0  | 7   | .270  |
| Mar 13   | PACIFIC   | 30   | 4   | 13  | 4   | 0   | 0   | 0   | 13   | 4   | 0  | 4  | 1   | 0   | 1   | 1   | 0  | 6   | 21   | 13  | 1  | 11  | .279  |
| Mar 13   | UCONN   | 23   | 1   | 3   | 1   | 0   | 0   | 1   | 6  | 1   | 0  | 0  | 0   | 0   | 1   | 0   | 0  | 5   | 21   | 6   | 1  | 3   | .273  |
| Mar 14   | IOWA STATE  | 25   | 3   | 6   | 3   | 1   | 0   | 1   | 10   | 1   | 0  | 0  | 0   | 0   | 3   | 0   | 0  | 7   | 21   | 5   | 0  | 5   | .271  |
| Mar 14   | IOWA STATE  | 28   | 9   | 12  | 9   | 1   | 0   | 3   | 22   | 2   | 0  | 2  | 0   | 0   | 3   | 0   | 0  | 3   | 21   | 14  | 5  | 6   | .279  |
| *Mar 17  | at UTSA   | 30   | 4   | 8   | 4   | 3   | 0   | 2   | 17   | 2   | 0  | 0  | 0   | 0   | 0   | 0   | 0  | 5   | 21   | 3   | 0  | 7   | .278  |
| *Mar 17  | at UTSA   | 27   | 6   | 8   | 5   | 0   | 0   | 2   | 14   | 1   | 0  | 0  | 0   | 0   | 1   | 1   | 0  | 3   | 18   | 5   | 1  | 3   | .279  |
| *Mar 18  | at UTSA   | 25   | 2   | 5   | 2   | 0   | 0   | 1   | 8  | 4   | 0  | 1  | 0   | 0   | 1   | 0   | 0  | 4   | 21   | 4   | 2  | 7   | .276  |
| Mar 20   | at Baylor   | 23   | 0   | 2   | 0   | 0   | 0   | 0   | 2  | 0   | 0  | 0  | 1   | 1   | 0   | 0   | 0  | 10  | 18   | 5   | 1  | 3   | .270  |
| *Mar 24  | LATECH  | 24   | 6   | 11  | 5   | 2   | 0   | 2   | 19   | 1   | 0  | 0  | 1   | 1   | 3   | 0   | 0  | 5   | 21   | 4   | 3  | 5   | .276  |
| *Mar 24  | LATECH  | 22   | 4   | 6   | 4   | 1   | 0   | 1   | 10   | 3   | 0  | 0  | 0   | 3   | 1   | 1   | 1  | 4   | 21   | 13  | 1  | 8   | .276  |
| *Mar 25  | LATECH  | 30   | 9   | 13  | 9   | 4   | 0   | 2   | 23   | 1   | 0  | 0  | 0   | 2   | 1   | 0   | 0  | 3   | 21   | 9   | 3  | 7   | .282  |
| Mar 28   | TEXASSOUTHERN   | 29   | 7   | 7   | 5   | 1   | 0   | 1   | 11   | 2   | 0  | 3  | 0   | 1   | 0   | 0   | 0  | 4   | 21   | 10  | 1  | 7   | .280  |
| *Mar 30  | at Florida Atlantic   | 25   | 1   | 5   | 1   | 0   | 0   | 0   | 5  | 2   | 0  | 0  | 1   | 0   | 3   | 1   | 0  | 3   | 24   | 6   | 1  | 6   | .278  |
| *Mar 30  | at Florida Atlantic   | 20   | 4   | 6   | 3   | 0   | 0   | 0   | 6  | 3   | 0  | 0  | 0   | 2   | 0   | 0   | 0  | 2   | 14   | 4   | 1  | 7   | .279  |
| *Mar 31  | at Florida Atlantic   | 25   | 2   | 6   | 2   | 0   | 0   | 1   | 9  | 2   | 0  | 1  | 0   | 2   | 2   | 0   | 1  | 1   | 21   | 7   | 1  | 8   | .277  |
| Apr 04   | SAMHOUSTONSTATE   | 28   | 3   | 7   | 3   | 0   | 0   | 1   | 10   | 2   | 0  | 1  | 0   | 0   | 1   | 0   | 0  | 2   | 21   | 13  | 3  | 7   | .277  |
| Totals   |   | 911  | 152   | 252   | 142   | 33  | 4   | 41  | 416  | 79  | 0  | 35   | 8   | 19  | 44  | 8   | 3  | 143   | 720  | 266   | 48   | 216   | .277  |
|  |   |  |   |   |   |   |   |   |  |   |    |  |   |   |   |   |  |   |  |   |  |   |   |
| Date   | Opponent  | ij   | 0   | h   | r   | er  | bb  | 30  | 2b   | 3b  | h  | r v  | wp  | bk  | hbp   | d   | p ib   | b s   | core   | W-  | 1  | sv  | era   |
| Date<br>Feb 25   | Opponent PRAIRIEVIEWA&M   | ij<br>7.   | 0.00  | h<br>3  | r<br>2  | er<br>2   | bb<br>5   | <b>90</b>   | (i) (ii)   | 3b  |    | 1  | wp<br>0   | bk<br>0   | hbp   | d   | lp ib  | b s   | core<br>3-2  | 0.00  | I<br>'-4   | sv<br>1   | era . 2.73  |
| THE RESERVE OF THE PERSON NAMED IN   | and the second second second  | 100  | 0   | 100000  | 277   | 2   |   | 5   | 1  | 100   |    | 1 0  | 0   | 7.90  | hbp<br>(                                    |   | p ib   | 0.7   |  | 7   | 0.00   | sv<br>1   | 1000000   |
| Feb 25<br>Mar 02   | PRAIRIEVIEWA&M<br>UNIVERSITY OF TULS  | 7.<br>8.   | 0   | 3<br>7  | 2 4   | 2 2   |   | 5   | 1 4  | 0   |    | 1  | 0   | 0   |   |   | 1  | 0   | 3-2<br>3-4   | 7   | '-4<br>'-5   | 1<br>1  | 2.73<br>2.64  |
| Feb 25<br>Mar 02<br>Mar 03   | PRAIRIEVIEWA&M<br>UNIVERSITYOFTULS<br>UTARLINGTON   | 7.<br>8.<br>6.   | 0 0 0   | 3<br>7<br>14  | 2   | 2 2 8   |   | 5<br>6<br>5   | 1<br>4<br>1  | 0 0 1   |    | 1  | 0 2 2   | 0 0   |   | )   | 1 0 1  | 0   | 3-2<br>3-4<br>0-10   | 7 7 7   | '-4<br>'-5<br>'-6  | 1<br>1<br>1   | 2.73<br>2.64<br>3.09  |
| Feb 25<br>Mar 02<br>Mar 03<br>Mar 03   | PRAIRIEVIEWA&M<br>UNIVERSITY OF TULS<br>UTARLINGTON<br>NICHOLLS   | 7.<br>8.<br>6.<br>7.   | 0 0 0 0   | 3<br>7<br>14<br>10  | 2<br>4<br>10  | 2<br>2<br>8<br>6  | 5 1 1   | 5   | 1<br>4<br>1<br>4   | 0<br>0<br>1   |    | 1 0 1  | 0   | 0   | (   | )   | 1  | 0   | 3-2<br>3-4<br>0-10<br>1-6  | 7<br>7<br>7   | '-4<br>'-5<br>'-6<br>'-7   | 1<br>1<br>1<br>1  | 2.73<br>2.64<br>3.09<br>3.30  |
| Feb 25<br>Mar 02<br>Mar 03<br>Mar 03<br>Mar 04   | PRAIRIEVIEWA&M UNIVERSITYOFTULS UTARLINGTON NICHOLLS NICHOLLS   | 7.<br>8.<br>6.<br>7.   | 0 0 0 0 0 0 0   | 3<br>7<br>14<br>10<br>12  | 2<br>4<br>10<br>6<br>10   | 2<br>2<br>8<br>6  | 5 1 1   | 5<br>6<br>5<br>2<br>6   | 1<br>4<br>1<br>4<br>3  | 0<br>0<br>1<br>0  |    | 1  | 0 2 2 0 1   | 0 0 0   | (   | )   | 1 0 1 0  | 0 0 0   | 3-2<br>3-4<br>0-10<br>1-6<br>7-10  | 7<br>7<br>7<br>7  | '-4<br>'-5<br>'-6<br>'-7<br>'-8  | 1<br>1<br>1<br>1<br>1<br>1  | 2.73<br>2.64<br>3.09<br>3.30<br>3.76  |
| Feb 25<br>Mar 02<br>Mar 03<br>Mar 03<br>Mar 04<br>Mar 04   | PRAIRIEVIEWA&M UNIVERSITY OF TULS UTARLINGTON NICHOLLS NICHOLLS UTARLINGTON   | 7.<br>8.<br>6.<br>7.<br>7.<br>8.   | 0<br>0<br>0<br>0<br>0   | 3<br>7<br>14<br>10<br>12<br>10  | 2<br>4<br>10<br>6   | 2<br>2<br>8<br>6  | 5 1 1   | 5<br>6<br>5<br>2<br>6   | 1<br>4<br>1<br>4<br>3  | 0<br>0<br>1<br>0<br>0   |    | 1 0 1  | 0 2 2   | 0 0 0 0   | (   | )   | 1 0 1 0  | 0 0 0 0 0   | 3-2<br>3-4<br>0-10<br>1-6<br>7-10<br>9-8   | 7<br>7<br>7<br>7<br>7   | -4<br>-5<br>-6<br>-7<br>-8<br>-8   | 1<br>1<br>1<br>1<br>1<br>1  | 2.73<br>2.64<br>3.09<br>3.30<br>3.76<br>3.74  |
| Feb 25<br>Mar 02<br>Mar 03<br>Mar 03<br>Mar 04<br>Mar 04<br>*Mar 10  | PRAIRIEVIEWA&M UNIVERSITY OF TULS UTARLINGTON NICHOLLS NICHOLLS UTARLINGTON CHARLOTTE   | 7.<br>8.<br>6.<br>7.<br>7.<br>8.   | 0   | 3<br>7<br>14<br>10<br>12<br>10<br>6   | 2<br>4<br>10<br>6<br>10<br>8<br>0   | 2<br>8<br>6<br>10<br>4  | 5<br>1<br>1<br>0<br>4<br>1  | 5<br>6<br>5<br>2<br>6<br>2<br>5   | 1<br>4<br>1<br>4<br>3<br>1<br>2  | 0<br>0<br>1<br>0<br>0<br>0  |    | 1<br>0<br>1<br>1<br>2<br>1<br>0  | 0<br>2<br>2<br>0<br>1   | 0<br>0<br>0<br>0<br>0   | (   | <br> <br> <br> <br>                       | 1<br>0<br>1<br>0<br>0<br>0   | 0 0 0 0 0 0 0   | 3-2<br>3-4<br>0-10<br>1-6<br>7-10<br>9-8<br>1-0  | 7<br>7<br>7<br>7<br>7<br>7<br>8   | '-5<br>'-6<br>'-7<br>'-8<br> -8  | 1<br>1<br>1<br>1<br>1<br>1<br>1   | 2.73<br>2.64<br>3.09<br>3.30<br>3.76<br>3.74<br>3.52  |
| Feb 25<br>Mar 02<br>Mar 03<br>Mar 03<br>Mar 04<br>Mar 04<br>*Mar 10  | PRAIRIEVIEWA&M UNIVERSITY OF TULS UTARLINGTON NICHOLLS NICHOLLS UTARLINGTON CHARLOTTE CHARLOTTE   | 7.<br>8.<br>6.<br>7.<br>7.<br>8.<br>7.   | 0<br>0<br>0<br>0<br>0<br>0  | 3<br>7<br>14<br>10<br>12<br>10<br>6   | 2<br>4<br>10<br>6<br>10<br>8<br>0<br>7  | 2<br>8<br>6<br>10<br>4<br>0<br>6  | 5<br>1<br>0<br>4<br>1<br>1<br>3   | 5<br>6<br>5<br>2<br>6<br>2<br>5<br>3                                    | 1<br>4<br>1<br>4<br>3<br>1<br>2  | 0<br>0<br>1<br>0<br>0<br>0  |    | 1<br>0<br>1<br>1<br>2<br>1<br>0<br>2   | 0<br>2<br>2<br>0<br>1<br>0<br>0   | 0<br>0<br>0<br>0<br>0   | 1 (   | <br> <br> <br> <br> <br>                  | 1<br>0<br>1<br>0<br>0<br>1<br>0<br>0   | 0<br>0<br>0<br>0<br>0<br>0<br>0   | 3-2<br>3-4<br>0-10<br>1-6<br>7-10<br>9-8<br>1-0<br>4-7   | 77<br>77<br>77<br>77<br>88<br>99  | '-4<br>'-5<br>'-6<br>'-7<br>'-8<br> -8<br> -8  | 1 1 1 1 1 1 1 1 1 1 1 1 1 1 1 1 1 1 1   | 2.73<br>2.64<br>3.09<br>3.30<br>3.76<br>3.74<br>3.52<br>3.66  |
| Feb 25<br>Mar 02<br>Mar 03<br>Mar 03<br>Mar 04<br>Mar 04<br>"Mar 10<br>"Mar 10<br>"Mar 11  | PRAIRIEVIEWA&M UNIVERSITY OF TULS UTARLINGTON NICHOLLS NICHOLLS UTARLINGTON CHARLOTTE CHARLOTTE CHARLOTTE   | 7.<br>8.<br>6.<br>7.<br>7.<br>8.<br>7.<br>7.   | 0<br>0<br>0<br>0<br>0<br>0<br>0   | 3<br>7<br>14<br>10<br>12<br>10<br>6<br>10   | 2<br>4<br>10<br>6<br>10<br>8<br>0<br>7<br>4   | 2<br>2<br>8<br>6<br>10<br>4<br>0<br>6<br>4  | 5<br>1<br>1<br>0<br>4<br>1<br>1<br>3<br>5   | 5<br>6<br>5<br>2<br>6<br>2<br>5<br>3<br>2                               | 1<br>4<br>1<br>4<br>3<br>1<br>2<br>4   | 0<br>0<br>1<br>0<br>0<br>0<br>0   |    | 1<br>0<br>1<br>1<br>2<br>1<br>0<br>2   | 0<br>2<br>2<br>0<br>1<br>0<br>0<br>1  | 0<br>0<br>0<br>0<br>0<br>0  | 1     | <br> <br> <br> <br> <br> <br>             | 1<br>0<br>1<br>0<br>0<br>1<br>0<br>0   | 0<br>0<br>0<br>0<br>0<br>0<br>0   | 3-2<br>3-4<br>0-10<br>1-6<br>7-10<br>9-8<br>1-0<br>4-7<br>0-4  | 77<br>77<br>77<br>77<br>88<br>99  | '-4<br>'-5<br>'-6<br>'-7<br>'-8<br> -8<br> -8<br> -9<br> -10   | 1<br>1<br>1<br>1<br>1<br>1<br>1<br>1<br>1   | 2.73<br>2.64<br>3.09<br>3.30<br>3.76<br>3.74<br>3.52<br>3.66<br>3.68  |
| Feb 25<br>Mar 02<br>Mar 03<br>Mar 03<br>Mar 04<br>Mar 04<br>"Mar 10<br>"Mar 10<br>"Mar 11<br>Mar 13  | PRAIRIEVIEWA&M UNIVERSITY OF TULS UTARLINGTON NICHOLLS NICHOLLS UTARLINGTON CHARLOTTE CHARLOTTE CHARLOTTE PACIFIC   | 7.<br>8.<br>6.<br>7.<br>7.<br>8.<br>7.<br>7.<br>7.   | 0<br>0<br>0<br>0<br>0<br>0<br>0   | 3<br>7<br>14<br>10<br>12<br>10<br>6<br>10<br>11<br>14   | 2<br>4<br>10<br>6<br>10<br>8<br>0<br>7<br>4   | 2<br>2<br>8<br>6<br>10<br>4<br>0<br>6<br>4  | 5<br>1<br>1<br>0<br>4<br>1<br>1<br>3<br>5<br>4  | 5<br>6<br>5<br>2<br>6<br>2<br>5<br>3<br>2<br>4                          | 1<br>4<br>1<br>4<br>3<br>1<br>2<br>4<br>1  | 0<br>0<br>1<br>0<br>0<br>0<br>0<br>0  |    | 1<br>0<br>1<br>1<br>2<br>1<br>0<br>2<br>0<br>2   | 0<br>2<br>2<br>0<br>1<br>0<br>0<br>1  | 0<br>0<br>0<br>0<br>0<br>0<br>0   | 1 1 1 ( ( ( ( ( ( ( ( ( ( ( ( ( ( ( ( (     | <br>   <br>   <br>   <br>                 | 1<br>0<br>1<br>0<br>0<br>1<br>0<br>0<br>0  | 0<br>0<br>0<br>0<br>0<br>0<br>0<br>0  | 3-2<br>3-4<br>0-10<br>1-6<br>7-10<br>9-8<br>1-0<br>4-7<br>0-4<br>4-10  | 7<br>7<br>7<br>7<br>7<br>8<br>9<br>9  | '-4<br>'-5<br>'-6<br>'-7<br>'-8<br> -8<br> -8<br> -9<br> -10   | 1<br>1<br>1<br>1<br>1<br>1<br>1<br>1<br>1<br>1  | 2.73<br>2.64<br>3.09<br>3.30<br>3.76<br>3.74<br>3.52<br>3.66<br>3.68<br>4.00  |
| Feb 25<br>Mar 02<br>Mar 03<br>Mar 04<br>Mar 04<br>*Mar 10<br>*Mar 10<br>*Mar 11<br>Mar 13<br>Mar 13  | PRAIRIEVIEWA&M UNIVERSITY OF TULS UTARLINGTON NICHOLLS NICHOLLS UTARLINGTON CHARLOTTE CHARLOTTE CHARLOTTE PACIFIC UCONN   | 7.<br>8.<br>6.<br>7.<br>7.<br>8.<br>7.<br>7.<br>7.<br>7.   | 0<br>0<br>0<br>0<br>0<br>0<br>0<br>0<br>0   | 3<br>7<br>14<br>10<br>12<br>10<br>6<br>10<br>11<br>14<br>7  | 2<br>4<br>10<br>6<br>10<br>8<br>0<br>7<br>4<br>10<br>2  | 2<br>2<br>8<br>6<br>10<br>4<br>0<br>6<br>4<br>10<br>2   | 5<br>1<br>1<br>0<br>4<br>1<br>1<br>3<br>5<br>4<br>2   | 5<br>6<br>5<br>2<br>6<br>2<br>5<br>3<br>2<br>4<br>5                     | 1<br>4<br>1<br>4<br>3<br>1<br>2<br>4<br>1<br>1   | 0<br>0<br>1<br>0<br>0<br>0<br>0<br>0  |    | 1<br>0<br>1<br>1<br>2<br>1<br>0<br>2   | 0<br>2<br>2<br>0<br>1<br>0<br>0<br>1  | 0<br>0<br>0<br>0<br>0<br>0<br>0<br>0  | 1 (0 (1 (1 (1 (1 (1 (1 (1 (1 (1 (1 (1 (1 (1 | <br>   <br>   <br>   <br>                 | 1<br>0<br>1<br>0<br>0<br>1<br>0<br>0<br>0<br>0<br>0  | 0<br>0<br>0<br>0<br>0<br>0<br>0<br>0  | 3-2<br>3-4<br>0-10<br>1-6<br>7-10<br>9-8<br>1-0<br>4-7<br>0-4<br>4-10<br>1-2   | 77<br>77<br>77<br>77<br>8<br>9<br>9<br>9  | 7-4<br>7-5<br>7-6<br>7-7<br>7-8<br>3-8<br>3-8<br>3-9<br>1-10<br>1-11   | 1 1 1 1 1 1 1 1 1 1 1 1 1 1 1 1 1 1 1   | 2.73<br>2.64<br>3.09<br>3.30<br>3.76<br>3.74<br>3.52<br>3.66<br>3.68<br>4.00<br>3.90  |
| Feb 25<br>Mar 02<br>Mar 03<br>Mar 04<br>Mar 04<br>*Mar 10<br>*Mar 10<br>*Mar 11<br>Mar 13<br>Mar 13<br>Mar 14  | PRAIRIEVIEWA&M UNIVERSITY OF TULS UTARLINGTON NICHOLLS NICHOLLS UTARLINGTON CHARLOTTE CHARLOTTE CHARLOTTE CHARLOTTE PACIFIC UCONN IOWA STATE  | 7<br>8<br>6<br>7<br>7<br>8<br>7<br>7<br>7<br>7   | 0<br>0<br>0<br>0<br>0<br>0<br>0<br>0<br>0<br>0  | 3<br>7<br>14<br>10<br>12<br>10<br>6<br>10<br>11<br>14<br>7  | 2<br>4<br>10<br>6<br>10<br>8<br>0<br>7<br>4<br>10<br>2<br>7   | 2<br>2<br>8<br>6<br>10<br>4<br>0<br>6<br>4<br>10<br>2<br>6  | 5<br>1<br>1<br>0<br>4<br>1<br>1<br>3<br>5<br>4<br>2<br>2  | 5<br>6<br>5<br>2<br>6<br>2<br>5<br>3<br>2<br>4                          | 1<br>4<br>1<br>3<br>1<br>2<br>4<br>1<br>1<br>0<br>3  | 0<br>0<br>1<br>0<br>0<br>0<br>0<br>0<br>0   |    | 1<br>0<br>1<br>1<br>2<br>1<br>0<br>2<br>0<br>2   | 0<br>2<br>2<br>0<br>1<br>0<br>0<br>1  | 0<br>0<br>0<br>0<br>0<br>0<br>0<br>0  | 1 1 ( ( ( ( ( ( ( ( ( ( ( ( ( ( ( ( ( (     | <br>   <br>   <br>   <br>                 | 1<br>0<br>1<br>0<br>0<br>1<br>0<br>0<br>0<br>0<br>0<br>0   | 0<br>0<br>0<br>0<br>0<br>0<br>0<br>0<br>1<br>0<br>0   | 3-2<br>3-4<br>0-10<br>1-6<br>7-10<br>9-8<br>1-0<br>4-7<br>0-4<br>4-10<br>1-2<br>3-7  | 77<br>77<br>77<br>77<br>88<br>99<br>99<br>99  | 7-4<br>7-5<br>7-6<br>7-7<br>7-8<br>1-8<br>1-8<br>1-9<br>1-10<br>1-11<br>1-12   | 1 1 1 1 1 1 1 1 1 1 1 1 1 1 1 1 1 1 1   | 2.73<br>2.64<br>3.09<br>3.30<br>3.76<br>3.74<br>3.52<br>3.66<br>3.68<br>4.00<br>3.90<br>4.00  |
| Feb 25<br>Mar 02<br>Mar 03<br>Mar 04<br>Mar 04<br>"Mar 10<br>"Mar 10<br>"Mar 11<br>Mar 13<br>Mar 13<br>Mar 14  | PRAIRIEVIEWA&M UNIVERSITY OF TULS UTARLINGTON NICHOLLS NICHOLLS UTARLINGTON CHARLOTTE CHARLOTTE CHARLOTTE CHARLOTTE UCONN IOWA STATE IOWA STATE   | 7<br>8<br>6<br>7<br>7<br>8<br>7<br>7<br>7<br>7   | 0<br>0<br>0<br>0<br>0<br>0<br>0<br>0<br>0<br>0  | 3<br>7<br>14<br>10<br>12<br>10<br>6<br>10<br>11<br>14<br>7<br>12<br>8   | 2<br>4<br>10<br>6<br>10<br>8<br>0<br>7<br>4<br>10<br>2<br>7<br>6  | 2<br>8<br>6<br>10<br>4<br>0<br>6<br>4<br>10<br>2<br>6<br>4  | 5<br>1<br>1<br>0<br>4<br>1<br>1<br>3<br>5<br>4<br>2<br>2<br>3   | 5<br>6<br>5<br>2<br>6<br>2<br>5<br>3<br>2<br>4<br>5<br>3                | 1<br>4<br>1<br>4<br>3<br>1<br>2<br>4<br>1<br>1<br>0<br>3<br>3  | 0<br>0<br>1<br>0<br>0<br>0<br>0<br>0<br>0<br>0<br>0   |    | 1<br>0<br>1<br>1<br>2<br>1<br>0<br>2<br>0<br>2<br>0  | 0<br>2<br>2<br>0<br>1<br>0<br>0<br>1  | 0<br>0<br>0<br>0<br>0<br>0<br>0<br>0<br>0   |   | <br>   <br>   <br>   <br>                 | 1<br>0<br>1<br>0<br>0<br>1<br>0<br>0<br>0<br>0<br>0<br>0<br>0<br>0<br>0                          | 0<br>0<br>0<br>0<br>0<br>0<br>0<br>0<br>1<br>0<br>0<br>0                                    | 3-2<br>3-4<br>0-10<br>1-6<br>7-10<br>9-8<br>1-0<br>4-7<br>0-4<br>4-10<br>1-2<br>3-7<br>9-6   | 77<br>77<br>77<br>77<br>78<br>89<br>99<br>99<br>99  | '-4<br>'-5<br>'-6<br>'-7<br>'-8<br>i-8<br>i-8<br>i-9<br>i-10<br>i-11<br>i-12<br>i-13   | 1 1 1 1 1 1 1 1 1 1 1 1 1 1 1 1 1 1 1   | 2.73<br>2.64<br>3.09<br>3.30<br>3.76<br>3.74<br>3.52<br>3.66<br>3.68<br>4.00<br>3.90<br>4.00  |
| Feb 25<br>Mar 02<br>Mar 03<br>Mar 04<br>Mar 04<br>*Mar 10<br>*Mar 10<br>*Mar 11<br>Mar 13<br>Mar 13<br>Mar 14<br>Mar 14  | PRAIRIEVIEWA&M UNIVERSITY OF TULS UTARLINGTON NICHOLLS NICHOLLS UTARLINGTON CHARLOTTE CHARLOTTE CHARLOTTE CHARLOTTE PACIFIC UCONN IOWA STATE IOWA STATE at UTSA   | 7<br>8<br>6<br>7<br>7<br>8<br>7<br>7<br>7<br>7<br>7  | 0<br>0<br>0<br>0<br>0<br>0<br>0<br>0<br>0<br>0<br>0   | 3<br>7<br>14<br>10<br>12<br>10<br>6<br>10<br>11<br>14<br>7<br>12<br>8<br>7  | 2<br>4<br>10<br>6<br>10<br>8<br>0<br>7<br>4<br>10<br>2<br>7<br>6<br>2   | 2<br>2<br>8<br>6<br>10<br>4<br>0<br>6<br>4<br>10<br>2<br>6<br>4<br>2  | 5<br>1<br>1<br>0<br>4<br>1<br>1<br>3<br>5<br>4<br>2<br>2  | 5 6 6 5 2 2 6 6 2 2 5 5 3 2 2 4 4 5 5 3 1 1 5 5                         | 1<br>4<br>1<br>4<br>3<br>1<br>1<br>2<br>4<br>1<br>1<br>0<br>3<br>3<br>3<br>3   | 0<br>0<br>0<br>0<br>0<br>0<br>0<br>0<br>0<br>0<br>0<br>0                                    |    | 1<br>0<br>1<br>1<br>2<br>1<br>0<br>2<br>0<br>2<br>0<br>1<br>0<br>0   | 0<br>2<br>2<br>0<br>1<br>0<br>0<br>0<br>1<br>0<br>0<br>0  | 0<br>0<br>0<br>0<br>0<br>0<br>0<br>0<br>0<br>0  |   | <br>   <br>   <br>   <br>                 | 1<br>0<br>1<br>0<br>0<br>1<br>0<br>0<br>0<br>0<br>0<br>0<br>0<br>0<br>0<br>0<br>0<br>0<br>0<br>0 | 0<br>0<br>0<br>0<br>0<br>0<br>0<br>0<br>1<br>0<br>0<br>0<br>0                               | 3-2<br>3-4<br>0-10<br>1-6<br>7-10<br>9-8<br>1-0<br>4-7<br>0-4<br>4-10<br>1-2<br>3-7<br>9-6<br>4-2  | 77<br>77<br>77<br>77<br>8<br>9<br>9<br>9<br>9<br>9  | '.4<br>'.5<br>'.6<br>'.7<br>'.8<br>!.8<br>!.9<br>!.10<br>!.11<br>!.12<br>!.13<br>!.13  | 1 1 1 1 1 1 1 1 1 1 1 1 1 1 1 1 1 1 1   | 2.73<br>2.64<br>3.09<br>3.30<br>3.76<br>3.74<br>3.52<br>3.66<br>3.68<br>4.00<br>3.90<br>4.00<br>3.91  |
| Feb 25<br>Mar 02<br>Mar 03<br>Mar 04<br>Mar 04<br>*Mar 10<br>*Mar 10<br>*Mar 11<br>Mar 13<br>Mar 13<br>Mar 14<br>*Mar 14<br>*Mar 17                            | PRAIRIEVIEWA&M UNIVERSITY OF TULS UTARLINGTON NICHOLLS NICHOLLS UTARLINGTON CHARLOTTE CHARLOTTE CHARLOTTE CHARLOTTE PACIFIC UCONN IOWA STATE IOWA STATE at UTSA at UTSA   | 7,<br>8,<br>6,<br>7,<br>7,<br>7,<br>7,<br>7,<br>7,<br>7,<br>7,<br>7,<br>7,<br>7,<br>7,<br>7,   | 0<br>0<br>0<br>0<br>0<br>0<br>0<br>0<br>0<br>0<br>0<br>0<br>0<br>0                          | 3<br>7<br>14<br>10<br>12<br>10<br>6<br>10<br>11<br>14<br>7<br>12<br>8<br>7  | 2<br>4<br>10<br>6<br>10<br>8<br>0<br>7<br>4<br>10<br>2<br>7<br>6<br>2<br>9  | 2<br>2<br>8<br>6<br>10<br>4<br>0<br>6<br>4<br>10<br>2<br>6<br>4<br>2<br>8   | 5<br>1<br>1<br>0<br>4<br>1<br>1<br>3<br>5<br>4<br>2<br>2<br>3<br>0<br>1   | 5 6 6 5 5 2 6 6 2 2 5 5 3 2 2 4 4 5 5 3 3 1 5 5 2 2                     | 1<br>4<br>1<br>4<br>3<br>1<br>2<br>4<br>1<br>1<br>0<br>3<br>3<br>3<br>3<br>3<br>3<br>3<br>3<br>3<br>3<br>3<br>3<br>3<br>3<br>3<br>3<br>3   | 0<br>0<br>0<br>0<br>0<br>0<br>0<br>0<br>0<br>0<br>0<br>0<br>0<br>0<br>0<br>0<br>0<br>0<br>0 |    | 1<br>0<br>1<br>1<br>2<br>1<br>0<br>2<br>0<br>2<br>0<br>1<br>0<br>0<br>3  | 0<br>2<br>2<br>0<br>1<br>0<br>0<br>0<br>1<br>0<br>0<br>0<br>1<br>1<br>0<br>0  | 0 0 0 0 0 0 0 0 0 0 0 0 0 0 0 0 0 0 0   |   | )<br>)<br>)<br>)<br>)<br>)<br>)<br>)<br>) | 1<br>0<br>1<br>0<br>0<br>0<br>1<br>0<br>0<br>0<br>0<br>0<br>0<br>0<br>0<br>0<br>0<br>0<br>0      | 0<br>0<br>0<br>0<br>0<br>0<br>0<br>0<br>0<br>0<br>0<br>0                                    | 3-2<br>3-4<br>0-10<br>1-6<br>7-10<br>9-8<br>1-0<br>4-7<br>0-4<br>4-10<br>1-2<br>3-7<br>9-6<br>4-2<br>6-9   | 77<br>77<br>77<br>77<br>77<br>88<br>99<br>99<br>99<br>99<br>91<br>111   | '-4<br>'-5<br>'-6<br>'-7<br>'-8<br> -8<br> -8<br> -9<br> -10<br> -11<br> -12<br> -13<br> -13<br> -13   | 1 1 1 1 1 1 1 1 1 1 1 1 1 1 1 1 1 1 1   | 2.73<br>2.64<br>3.09<br>3.30<br>3.76<br>3.74<br>3.52<br>3.66<br>3.68<br>4.00<br>4.00<br>4.00<br>3.91<br>4.10  |
| Feb 25<br>Mar 02<br>Mar 03<br>Mar 04<br>Mar 04<br>*Mar 10<br>*Mar 10<br>*Mar 11<br>Mar 13<br>Mar 13<br>Mar 14<br>*Mar 17<br>*Mar 17                            | PRAIRIEVIEWA&M UNIVERSITY OF TULS UTARLINGTON NICHOLLS NICHOLLS UTARLINGTON CHARLOTTE CHARLOTTE CHARLOTTE PACIFIC UCONN IOWA STATE IOWA STATE at UTSA at UTSA at UTSA   | 7,<br>8,<br>6,<br>7,<br>7,<br>7,<br>7,<br>7,<br>7,<br>7,<br>7,<br>7,<br>7,<br>7,<br>7,<br>7,   | 0<br>0<br>0<br>0<br>0<br>0<br>0<br>0<br>0<br>0<br>0<br>0<br>0<br>0<br>0<br>0                | 3<br>7<br>14<br>10<br>12<br>10<br>6<br>10<br>11<br>14<br>7<br>12<br>8<br>7  | 2<br>4<br>10<br>6<br>10<br>8<br>0<br>7<br>4<br>10<br>2<br>7<br>6<br>2<br>9  | 2<br>2<br>8<br>6<br>10<br>4<br>0<br>6<br>4<br>10<br>2<br>6<br>4<br>2<br>8<br>0  | 5<br>1<br>1<br>0<br>4<br>1<br>1<br>3<br>5<br>4<br>2<br>2<br>3<br>0<br>1<br>5  | 5 6 6 5 2 2 6 6 2 2 5 3 3 2 2 4 4 5 5 3 1 1 5 5 2 5 5                   | 11 44 11 44 33 11 22 44 11 11 00 33 33 33 00   | 0<br>0<br>0<br>0<br>0<br>0<br>0<br>0<br>0<br>0<br>0<br>0<br>0<br>0<br>0<br>0<br>0<br>0<br>0 |    | 1<br>0<br>1<br>1<br>2<br>1<br>0<br>2<br>0<br>2<br>0<br>1<br>0<br>0<br>0<br>3<br>0<br>0<br>0<br>0<br>0<br>0   | 0<br>2<br>2<br>0<br>1<br>0<br>0<br>0<br>1<br>0<br>0<br>0<br>1<br>1<br>0<br>0<br>0   | 0 0 0 0 0 0 0 0 0 0 0 0 0 0 0 0 0 0 0   |   |   | 1<br>0<br>1<br>0<br>0<br>0<br>1<br>0<br>0<br>0<br>0<br>0<br>0<br>0<br>0<br>0<br>0<br>0<br>0<br>0 | 0<br>0<br>0<br>0<br>0<br>0<br>0<br>0<br>1<br>0<br>0<br>0<br>0                               | 3-2<br>3-4<br>0-10<br>1-6<br>7-10<br>9-8<br>1-0<br>4-7<br>0-4<br>4-10<br>1-2<br>3-7<br>9-6<br>4-2<br>6-9<br>2-1  | 77<br>77<br>77<br>77<br>77<br>78<br>89<br>99<br>99<br>99<br>99<br>10  | 7-4<br>7-5<br>7-6<br>7-7<br>7-8<br>1-8<br>1-8<br>1-9<br>1-10<br>1-11<br>1-12<br>1-13<br>1-13<br>1-14   | 1   | 2.73<br>2.64<br>3.09<br>3.30<br>3.76<br>3.74<br>3.52<br>3.66<br>3.68<br>4.00<br>3.90<br>4.00<br>4.00<br>3.91<br>4.10<br>3.94  |
| Feb 25 Mar 02 Mar 03 Mar 03 Mar 04 Mar 04 *Mar 10 *Mar 10 *Mar 11 Mar 13 Mar 13 Mar 14 *Mar 17 *Mar 17 *Mar 17 *Mar 18 Mar 20                                  | PRAIRIEVIEWA&M UNIVERSITY OF TULS UTARLINGTON NICHOLLS NICHOLLS UTARLINGTON CHARLOTTE CHARLOTTE CHARLOTTE CHARLOTTE PACIFIC UCONN IOWA STATE IOWA STATE at UTSA at UTSA at Baylor   | 7<br>8<br>6<br>7<br>7<br>7<br>7<br>7<br>7<br>7<br>7<br>7<br>7<br>7<br>7<br>7<br>7  | 0<br>0<br>0<br>0<br>0<br>0<br>0<br>0<br>0<br>0<br>0<br>0<br>0<br>0<br>0<br>0<br>0<br>0<br>0 | 3<br>7<br>14<br>10<br>12<br>10<br>6<br>10<br>11<br>14<br>7<br>12<br>8<br>7<br>11<br>3<br>7  | 2<br>4<br>10<br>6<br>10<br>8<br>0<br>7<br>4<br>10<br>2<br>7<br>6<br>2<br>9<br>1   | 2<br>2<br>8<br>6<br>10<br>4<br>0<br>6<br>4<br>10<br>2<br>6<br>4<br>2<br>8<br>0<br>0   | 5<br>1<br>1<br>0<br>4<br>1<br>1<br>3<br>5<br>4<br>2<br>2<br>2<br>3<br>0<br>1<br>5<br>3  | 5 6 6 5 2 2 6 6 2 2 5 3 3 2 2 4 4 5 5 2 2 5 5 2 2                       | 11 44 11 44 33 11 22 44 11 11 00 33 33 33 30 01 11   | 0<br>0<br>0<br>0<br>0<br>0<br>0<br>0<br>0<br>0<br>0<br>0<br>0<br>0<br>0<br>0<br>0<br>0<br>0 |    | 1<br>0<br>1<br>1<br>1<br>2<br>0<br>2<br>0<br>2<br>0<br>1<br>0<br>0<br>3<br>0<br>0  | 0<br>2<br>2<br>0<br>1<br>0<br>0<br>0<br>0<br>1<br>0<br>0<br>0<br>1<br>1<br>0<br>0<br>0<br>0<br>0  | 0 0 0 0 0 0 0 0 0 0 0 0 0 0 0 0 0 0 0   |   |   | 1<br>0<br>1<br>0<br>0<br>0<br>1<br>0<br>0<br>0<br>0<br>0<br>0<br>0<br>0<br>0<br>0<br>0<br>0<br>0 | 0<br>0<br>0<br>0<br>0<br>0<br>0<br>0<br>0<br>0<br>0<br>0<br>0<br>0<br>0<br>0<br>0<br>0<br>0 | 3-2<br>3-4<br>0-10<br>1-6<br>7-10<br>9-8<br>1-0<br>4-7<br>0-4<br>4-10<br>1-2<br>3-7<br>9-6<br>4-2<br>6-9<br>2-1<br>0-2   | 77<br>77<br>77<br>77<br>77<br>77<br>79<br>99<br>99<br>99<br>91<br>10<br>111<br>112<br>122   | 7-4<br>7-5<br>7-6<br>7-7<br>7-8<br>3-8<br>3-8<br>3-9<br>3-10<br>1-12<br>1-13<br>1-13<br>1-14<br>2-14   | 1   | 2.73<br>2.64<br>3.09<br>3.30<br>3.76<br>3.74<br>3.52<br>3.66<br>3.68<br>4.00<br>3.90<br>4.00<br>4.00<br>3.91<br>4.10<br>3.94<br>3.81  |
| Feb 25 Mar 02 Mar 03 Mar 03 Mar 04 Mar 04 *Mar 10 *Mar 10 *Mar 11 Mar 13 Mar 13 Mar 14 *Mar 17 *Mar 17 *Mar 17 *Mar 18 Mar 20 *Mar 24                          | PRAIRIEVIEWA&M UNIVERSITY OF TULS UTARLINGTON NICHOLLS NICHOLLS UTARLINGTON CHARLOTTE CHARLOTTE CHARLOTTE CHARLOTTE UCONN IOWA STATE IOWA STATE at UTSA at UTSA at Baylor LATECH  | 7<br>8<br>6<br>7<br>7<br>8<br>7<br>7<br>7<br>7<br>7<br>7<br>7<br>7<br>6  | 0<br>0<br>0<br>0<br>0<br>0<br>0<br>0<br>0<br>0<br>0<br>0<br>0<br>0<br>0<br>0<br>0<br>0<br>0 | 3<br>7<br>14<br>10<br>12<br>10<br>6<br>10<br>11<br>14<br>7<br>12<br>8<br>7<br>11<br>3<br>7  | 2<br>4<br>10<br>6<br>10<br>8<br>0<br>7<br>4<br>10<br>2<br>7<br>6<br>2<br>9<br>1<br>1<br>2<br>2  | 2<br>2<br>8<br>6<br>10<br>4<br>0<br>6<br>4<br>10<br>2<br>6<br>4<br>2<br>8<br>0<br>0<br>0  | 5<br>1<br>1<br>0<br>4<br>1<br>1<br>3<br>5<br>4<br>2<br>2<br>3<br>0<br>1<br>5<br>3<br>3<br>3<br>3<br>3<br>3<br>3<br>3<br>3<br>3<br>3<br>3<br>3<br>3<br>3<br>3<br>3<br>3      | 5 6 6 5 2 2 6 6 2 2 5 3 3 2 2 4 4 5 5 3 1 1 5 5 2 5 5                   | 11<br>44<br>11<br>44<br>33<br>11<br>22<br>44<br>11<br>11<br>00<br>33<br>33<br>33<br>00<br>11<br>22   | 0<br>0<br>0<br>0<br>0<br>0<br>0<br>0<br>0<br>0<br>0<br>0<br>0<br>0<br>0<br>0<br>0<br>0<br>0 |    | 1<br>0<br>1<br>1<br>2<br>1<br>0<br>2<br>0<br>2<br>0<br>1<br>0<br>0<br>3<br>0<br>0<br>0   | 0<br>2<br>2<br>0<br>1<br>0<br>0<br>0<br>0<br>1<br>0<br>0<br>0<br>1<br>1<br>0<br>0<br>0<br>1<br>1<br>1<br>0<br>0<br>0<br>1<br>1  | 00<br>00<br>00<br>00<br>00<br>00<br>00<br>00<br>00<br>00<br>00<br>00<br>00                  |   |   | 1<br>0<br>1<br>0<br>0<br>0<br>0<br>0<br>0<br>0<br>0<br>0<br>0<br>0<br>0<br>0<br>0<br>0<br>0<br>0 | 0<br>0<br>0<br>0<br>0<br>0<br>0<br>0<br>0<br>0<br>0<br>0<br>0<br>0<br>0<br>0<br>0<br>0<br>0 | 3-2<br>3-4<br>0-10<br>1-6<br>7-10<br>9-8<br>1-0<br>4-7<br>0-4<br>4-10<br>1-2<br>3-7<br>9-6<br>4-2<br>6-9<br>2-1<br>0-2<br>6-2  | 77<br>77<br>77<br>77<br>77<br>77<br>77<br>99<br>99<br>99<br>91<br>10<br>111<br>112<br>122<br>123  | 7-4<br>7-5<br>7-6<br>7-7<br>7-8<br>1-8<br>1-8<br>1-9<br>1-10<br>1-11<br>1-12<br>1-13<br>1-13<br>1-14<br>1-14<br>1-15   | 1   | 2.73<br>2.64<br>3.09<br>3.30<br>3.76<br>3.74<br>3.52<br>3.66<br>3.68<br>4.00<br>4.00<br>4.00<br>4.00<br>3.91<br>4.10<br>3.94<br>3.81<br>3.68  |
| Feb 25 Mar 02 Mar 03 Mar 04 Mar 04 *Mar 10 *Mar 10 *Mar 11 Mar 13 Mar 13 Mar 14 *Mar 17 *Mar 17 *Mar 17 *Mar 18 Mar 20 *Mar 24                                 | PRAIRIEVIEWA&M UNIVERSITY OF TULS UTARLINGTON NICHOLLS NICHOLLS UTARLINGTON CHARLOTTE CHARLOTTE CHARLOTTE CHARLOTTE PACIFIC UCONN IOWA STATE IOWA STATE at UTSA at UTSA at Baylor LATECH LATECH   | 7<br>8<br>6<br>7<br>7<br>8<br>7<br>7<br>7<br>7<br>7<br>7<br>7<br>7<br>6<br>6   | 0<br>0<br>0<br>0<br>0<br>0<br>0<br>0<br>0<br>0<br>0<br>0<br>0<br>0<br>0<br>0<br>0<br>0<br>0 | 3<br>7<br>14<br>10<br>12<br>10<br>6<br>10<br>11<br>14<br>7<br>12<br>8<br>7<br>11<br>3<br>7  | 2<br>4<br>10<br>6<br>10<br>8<br>0<br>7<br>4<br>10<br>2<br>7<br>6<br>2<br>9<br>1<br>1<br>2<br>2<br>3   | 2<br>2<br>8<br>6<br>10<br>4<br>0<br>6<br>4<br>10<br>2<br>6<br>4<br>2<br>8<br>0<br>0<br>0<br>0<br>0<br>0<br>0<br>0<br>0<br>0<br>0<br>0<br>0<br>0<br>0<br>0<br>0<br>0           | 5<br>1<br>1<br>0<br>4<br>1<br>1<br>3<br>5<br>4<br>2<br>2<br>2<br>3<br>0<br>1<br>5<br>3<br>3<br>3<br>3<br>3<br>3<br>3<br>3<br>3<br>3<br>3<br>3<br>3<br>3<br>3<br>3<br>3<br>3 | 5 6 6 5 2 2 6 6 2 5 5 3 2 2 4 4 5 5 5 2 2 3 3 1 1                       | 11 44 33 11 22 44 11 11 00 33 33 33 30 00 11 22 22   | 0 0 0 0 0 0 0 0 0 0 0 0 0 0 0 0 0 0 0   |    | 1<br>0<br>1<br>1<br>2<br>1<br>0<br>2<br>0<br>2<br>0<br>1<br>0<br>0<br>3<br>0<br>0<br>0<br>0<br>0   | 0<br>2<br>2<br>0<br>1<br>0<br>0<br>0<br>1<br>0<br>0<br>0<br>1<br>1<br>1<br>0<br>0<br>0<br>1<br>1<br>1<br>0<br>0<br>0<br>0<br>0<br>0   | 00<br>00<br>00<br>00<br>00<br>00<br>00<br>00<br>00<br>00<br>00<br>00<br>00                  |   |   | 1<br>0<br>1<br>0<br>0<br>0<br>1<br>0<br>0<br>0<br>0<br>0<br>0<br>0<br>0<br>0<br>0<br>0<br>0<br>0 | 0<br>0<br>0<br>0<br>0<br>0<br>0<br>0<br>0<br>0<br>0<br>0<br>0<br>0<br>0<br>0<br>0<br>0<br>0 | 3-2<br>3-4<br>0-10<br>1-6<br>7-10<br>9-8<br>1-0<br>4-7<br>0-4<br>4-10<br>1-2<br>3-7<br>9-6<br>4-2<br>6-9<br>2-1<br>0-2<br>6-2<br>4-3                                     | 77<br>77<br>77<br>77<br>77<br>77<br>77<br>77<br>99<br>99<br>99<br>99<br>100<br>111<br>112<br>122<br>133   | 7-4<br>7-5<br>7-6<br>7-7<br>7-8<br>1-8<br>1-8<br>1-9<br>1-10<br>1-11<br>1-12<br>1-13<br>1-13<br>1-13<br>1-14<br>1-14<br>1-15<br>1-15                         | 1   | 2.73<br>2.64<br>3.09<br>3.30<br>3.76<br>3.74<br>3.52<br>3.66<br>3.68<br>4.00<br>4.00<br>4.00<br>4.00<br>3.91<br>4.10<br>3.94<br>3.81<br>3.68<br>3.68<br>3.68  |
| Feb 25 Mar 02 Mar 03 Mar 04 Mar 04 "Mar 10 "Mar 10 "Mar 11 Mar 13 Mar 14 Mar 14 "Mar 17 "Mar 17 "Mar 17 "Mar 20 "Mar 24 "Mar 24 "Mar 24                        | PRAIRIEVIEWA&M UNIVERSITY OF TULS UTARLINGTON NICHOLLS NICHOLLS UTARLINGTON CHARLOTTE CHARLOTTE CHARLOTTE CHARLOTTE PACIFIC UCONN IOWA STATE IOWA STATE at UTSA at UTSA at UTSA at Baylor LATECH LATECH   | 7<br>8<br>6<br>7<br>7<br>8<br>7<br>7<br>7<br>7<br>7<br>7<br>7<br>6<br>7  | 0   | 3<br>7<br>14<br>10<br>12<br>10<br>6<br>10<br>11<br>14<br>7<br>12<br>8<br>7<br>11<br>3<br>7<br>7                                     | 2<br>4<br>10<br>6<br>10<br>8<br>0<br>7<br>4<br>10<br>2<br>7<br>6<br>2<br>9<br>1<br>2<br>2<br>3<br>7   | 2<br>2<br>8<br>6<br>10<br>4<br>0<br>6<br>4<br>10<br>2<br>6<br>4<br>2<br>8<br>0<br>0<br>0<br>0<br>0<br>0<br>0<br>0<br>0<br>0<br>0<br>0<br>0<br>0<br>0<br>0<br>0<br>0           | 5<br>1<br>1<br>0<br>4<br>1<br>1<br>3<br>5<br>4<br>2<br>2<br>3<br>0<br>1<br>5<br>3<br>3<br>3<br>3<br>3<br>3<br>3<br>3<br>3<br>3<br>3<br>3<br>3<br>3<br>3<br>3<br>3<br>3      | 5 6 6 5 2 6 6 2 5 5 3 3 2 4 5 5 2 5 2 5 2 3 3 1 1 3 3                   | 11<br>44<br>11<br>43<br>33<br>11<br>22<br>44<br>11<br>11<br>00<br>33<br>33<br>33<br>33<br>00<br>11<br>22<br>22<br>22   | 0<br>0<br>0<br>0<br>0<br>0<br>0<br>0<br>0<br>0<br>0<br>0<br>0<br>0<br>0<br>0<br>0<br>0<br>0 |    | 1<br>0<br>1<br>1<br>2<br>1<br>0<br>2<br>0<br>2<br>0<br>1<br>0<br>0<br>0<br>0<br>0<br>0<br>0<br>0   | 0<br>2<br>2<br>0<br>1<br>0<br>0<br>0<br>0<br>0<br>1<br>1<br>0<br>0<br>0<br>0<br>1<br>1<br>1<br>0<br>0<br>0<br>0<br>0<br>0<br>0<br>0<br>0<br>0<br>0  | 0<br>0<br>0<br>0<br>0<br>0<br>0<br>0<br>0<br>0<br>0<br>0<br>0<br>0<br>0<br>0<br>0<br>0<br>0 |   |   | 1<br>0<br>1<br>0<br>0<br>0<br>0<br>0<br>0<br>0<br>0<br>0<br>0<br>0<br>0<br>0<br>0<br>0<br>0<br>0 | 0<br>0<br>0<br>0<br>0<br>0<br>0<br>0<br>0<br>0<br>0<br>0<br>0<br>0<br>0<br>0<br>0<br>0<br>0 | 3-2<br>3-4<br>0-10<br>1-6<br>7-10<br>9-8<br>1-0<br>4-7<br>0-4<br>4-10<br>1-2<br>3-7<br>9-6<br>4-2<br>6-9<br>2-1<br>0-2<br>6-2<br>4-3<br>9-7                              | 77<br>77<br>77<br>77<br>77<br>77<br>77<br>77<br>79<br>99<br>99<br>99<br>99<br>100<br>111<br>112<br>122<br>133<br>144<br>155   | 7-4<br>7-5<br>7-6<br>7-7<br>7-8<br>8-8<br>8-8<br>9-9<br>9-10<br>1-12<br>1-13<br>1-13<br>1-14<br>2-14<br>2-15<br>1-15<br>1-15                                 | 1<br>1<br>1<br>1<br>1<br>1<br>1<br>1<br>1<br>1<br>1<br>1<br>1<br>1<br>1<br>1<br>1<br>1<br>1 | 2.73<br>2.64<br>3.09<br>3.30<br>3.76<br>3.74<br>3.52<br>3.66<br>3.68<br>4.00<br>3.90<br>4.00<br>4.00<br>3.91<br>4.10<br>3.81<br>3.68<br>3.68<br>3.68<br>3.68<br>3.74  |
| Feb 25 Mar 02 Mar 03 Mar 04 Mar 04 *Mar 10 *Mar 10 *Mar 11 Mar 13 Mar 14 Mar 14 *Mar 17 *Mar 17 *Mar 17 *Mar 24 *Mar 24 *Mar 24 *Mar 25 Mar 28                 | PRAIRIEVIEWA&M UNIVERSITY OF TULS UTARLINGTON NICHOLLS NICHOLLS UTARLINGTON CHARLOTTE CHARLOTTE CHARLOTTE CHARLOTTE PACIFIC UCONN IOWA STATE IOWA STATE at UTSA at UTSA at UTSA at Baylor LATECH LATECH LATECH TEXASSOUTHERN  | 7,<br>8,<br>6,<br>7,<br>7,<br>7,<br>7,<br>7,<br>7,<br>7,<br>6,<br>7,<br>7,<br>7,<br>7,<br>7,<br>7,<br>7,<br>7,<br>7,<br>7,<br>7,<br>7,<br>7, | 0   | 3<br>7<br>14<br>10<br>12<br>10<br>6<br>10<br>11<br>14<br>7<br>12<br>8<br>7<br>11<br>3<br>7<br>7<br>8<br>9<br>3                      | 2<br>4<br>10<br>6<br>10<br>8<br>0<br>7<br>4<br>10<br>2<br>7<br>6<br>2<br>9<br>1<br>2<br>2<br>3<br>7<br>0  | 2<br>2<br>8<br>6<br>10<br>4<br>0<br>6<br>4<br>10<br>2<br>6<br>4<br>2<br>8<br>0<br>0<br>0<br>0<br>0<br>0<br>0<br>0<br>0<br>0<br>0<br>0<br>0<br>0<br>0<br>0<br>0<br>0           | 5<br>1<br>1<br>0<br>4<br>1<br>1<br>3<br>5<br>4<br>2<br>2<br>3<br>0<br>1<br>5<br>3<br>3<br>3<br>5<br>1   | 5 6 6 5 2 2 6 6 2 2 5 3 3 2 2 4 4 5 5 2 2 3 3 1 1 3 3 9 9               | 11<br>44<br>11<br>43<br>33<br>11<br>22<br>44<br>11<br>11<br>00<br>33<br>33<br>33<br>33<br>33<br>00<br>11<br>22<br>22<br>22<br>20<br>00<br>00<br>00<br>00<br>00<br>00<br>00<br>00<br>00 | 0<br>0<br>0<br>0<br>0<br>0<br>0<br>0<br>0<br>0<br>0<br>0<br>0<br>0<br>0<br>0<br>0<br>0<br>0 |    | 1<br>0<br>1<br>1<br>2<br>1<br>0<br>2<br>0<br>2<br>0<br>1<br>0<br>0<br>0<br>3<br>0<br>0<br>0<br>0<br>0<br>0<br>0<br>0<br>0<br>0<br>0<br>0<br>0<br>0 | 0<br>2<br>2<br>0<br>1<br>0<br>0<br>0<br>0<br>1<br>1<br>0<br>0<br>0<br>0<br>1<br>1<br>1<br>0<br>0<br>0<br>0  | 0 0 0 0 0 0 0 0 0 0 0 0 0 0 0 0 0 0 0   |   |   | 1<br>0<br>1<br>0<br>0<br>0<br>0<br>0<br>0<br>0<br>0<br>0<br>0<br>0<br>0<br>0<br>0<br>0<br>0<br>0 | 0<br>0<br>0<br>0<br>0<br>0<br>0<br>0<br>0<br>0<br>0<br>0<br>0<br>0<br>0<br>0<br>0<br>0<br>0 | 3-2<br>3-4<br>0-10<br>1-6<br>7-10<br>9-8<br>1-0<br>4-7<br>0-4<br>4-10<br>1-2<br>3-7<br>9-6<br>4-2<br>6-9<br>2-1<br>0-2<br>6-2<br>4-3<br>9-7<br>7-0                       | 77<br>77<br>77<br>77<br>77<br>77<br>77<br>77<br>77<br>79<br>99<br>99<br>99<br>9   | 7-4<br>7-5<br>7-6<br>7-8<br>8-8<br>9-9<br>10<br>-11<br>-12<br>-13<br>1-13<br>1-13<br>1-14<br>2-15<br>1-15<br>1-15<br>1-15<br>1-15                            | 1<br>1<br>1<br>1<br>1<br>1<br>1<br>1<br>1<br>1<br>1<br>1<br>1<br>1<br>1<br>1<br>1<br>1<br>1 | 2.73<br>2.64<br>3.09<br>3.30<br>3.76<br>3.74<br>3.52<br>3.66<br>3.68<br>4.00<br>4.00<br>4.00<br>3.91<br>4.10<br>3.94<br>3.81<br>3.68<br>3.62<br>3.70<br>3.58  |
| Feb 25 Mar 02 Mar 03 Mar 03 Mar 04 Mar 04 *Mar 10 *Mar 10 *Mar 11 Mar 13 Mar 13 Mar 14 *Mar 17 *Mar 17 *Mar 17 *Mar 20 *Mar 24 *Mar 24 *Mar 24 *Mar 28 *Mar 30 | PRAIRIEVIEWA&M UNIVERSITY OF TULS UTARLINGTON NICHOLLS NICHOLLS UTARLINGTON CHARLOTTE CHARLOTTE CHARLOTTE CHARLOTTE PACIFIC UCONN IOWA STATE IOWA STATE at UTSA at UTSA at UTSA at Baylor LATECH LATECH LATECH TEXASSOUTHERN at Florida Atlantic  | 7,<br>8,<br>6,<br>7,<br>7,<br>7,<br>7,<br>7,<br>7,<br>7,<br>6,<br>7,<br>7,<br>7,<br>7,<br>7,<br>7,<br>7,<br>7,<br>7,<br>7,<br>7,<br>7,<br>7, | 0   | 3<br>7<br>14<br>10<br>12<br>10<br>6<br>10<br>11<br>14<br>7<br>12<br>8<br>7<br>11<br>3<br>7<br>7<br>8<br>9<br>3                      | 2<br>4<br>10<br>6<br>10<br>8<br>0<br>7<br>4<br>10<br>2<br>7<br>6<br>2<br>9<br>1<br>2<br>2<br>3<br>7<br>0<br>0   | 2<br>2<br>8<br>6<br>10<br>4<br>0<br>6<br>4<br>4<br>10<br>2<br>6<br>4<br>4<br>2<br>8<br>0<br>0<br>0<br>0<br>0<br>0<br>0<br>0<br>0<br>0<br>0<br>0<br>0<br>0<br>0<br>0<br>0<br>0 | 5<br>1<br>1<br>0<br>4<br>1<br>1<br>3<br>5<br>4<br>2<br>2<br>3<br>0<br>1<br>5<br>3<br>3<br>5<br>1<br>5<br>1<br>5<br>1<br>5<br>1<br>5<br>1<br>5<br>1<br>5<br>1<br>5<br>1      | 5 6 6 5 2 2 6 6 2 2 5 3 3 2 2 5 5 2 2 3 3 1 3 3 9 9 9                   | 11<br>44<br>11<br>43<br>33<br>11<br>22<br>44<br>11<br>11<br>00<br>33<br>33<br>33<br>33<br>33<br>33<br>22<br>22<br>22<br>00<br>00<br>00<br>00<br>00<br>00<br>00<br>00<br>00<br>00       | 0<br>0<br>0<br>0<br>0<br>0<br>0<br>0<br>0<br>0<br>0<br>0<br>0<br>0<br>0<br>0<br>0<br>0<br>0 |    | 1<br>0<br>1<br>1<br>2<br>1<br>0<br>2<br>0<br>2<br>0<br>1<br>0<br>0<br>0<br>0<br>0<br>0<br>0<br>0   | 0<br>2<br>2<br>0<br>1<br>0<br>0<br>0<br>1<br>0<br>0<br>0<br>1<br>1<br>1<br>1<br>0<br>0<br>0<br>0  | 0 0 0 0 0 0 0 0 0 0 0 0 0 0 0 0 0 0 0   |   |   | 1<br>0<br>1<br>0<br>0<br>0<br>0<br>0<br>0<br>0<br>0<br>0<br>0<br>0<br>0<br>0<br>0<br>0<br>0<br>0 | 0<br>0<br>0<br>0<br>0<br>0<br>0<br>0<br>0<br>0<br>0<br>0<br>0<br>0<br>0<br>0<br>0<br>0<br>0 | 3-2<br>3-4<br>0-10<br>1-6<br>7-10<br>9-8<br>1-0<br>4-7<br>0-4<br>4-10<br>1-2<br>3-7<br>9-6<br>4-2<br>6-9<br>2-1<br>0-2<br>6-2<br>4-3<br>9-7<br>7-0<br>1-0                | 77<br>77<br>77<br>77<br>77<br>77<br>77<br>77<br>79<br>99<br>99<br>99<br>99<br>100<br>111<br>112<br>122<br>123<br>131<br>144<br>155<br>166<br>167<br>178<br>178<br>178<br>178<br>178<br>178<br>178<br>178<br>178<br>17 | 7-4<br>7-5<br>7-6<br>7-7<br>7-8<br>8-8<br>8-9<br>9-10<br>1-13<br>1-13<br>1-13<br>1-14<br>1-15<br>1-15<br>1-15<br>1-15<br>1-15                                | 1<br>1<br>1<br>1<br>1<br>1<br>1<br>1<br>1<br>1<br>1<br>1<br>1<br>1<br>1<br>1<br>1<br>1<br>1 | 2.73<br>2.64<br>3.09<br>3.30<br>3.76<br>3.74<br>3.52<br>3.66<br>3.68<br>4.00<br>4.00<br>4.00<br>3.91<br>4.10<br>3.94<br>3.81<br>3.68<br>3.68<br>3.68<br>3.68<br>3.91<br>4.10<br>3.94<br>3.81<br>3.68<br>3.70<br>3.70<br>3.70<br>3.70<br>3.70<br>4.70<br>3.70<br>3.70<br>4.70<br>3.70<br>4.70<br>3.70<br>4.70<br>3.70<br>4.70<br>3.70<br>4.70<br>3.70<br>4.70<br>3.70<br>4.70<br>3.70<br>4.70<br>3.70<br>4.70<br>3.70<br>4.70<br>3.70<br>4.70<br>3.70<br>4.70<br>3.70<br>4.70<br>3.70<br>4.70<br>3.70<br>4.70<br>3.70<br>4.70<br>3.70<br>4.70<br>3.70<br>4.70<br>4.70<br>5.70<br>5.70<br>5.70<br>5.70<br>5.70<br>5.70<br>5.70<br>5 |
| Feb 25 Mar 02 Mar 03 Mar 03 Mar 04 Mar 04 *Mar 10 *Mar 10 *Mar 11 Mar 13 Mar 13 Mar 14 *Mar 17 *Mar 17 *Mar 17 *Mar 24 *Mar 24 *Mar 24 *Mar 28 *Mar 30 *Mar 30 | PRAIRIEVIEWA&M UNIVERSITYOFTULS UTARLINGTON NICHOLLS NICHOLLS UTARLINGTON CHARLOTTE CHARLOTTE CHARLOTTE CHARLOTTE PACIFIC UCONN IOWA STATE IOWA STATE at UTSA at UTSA at UTSA at UTSA at ESA at UTSA at UTSA at UTSA at ESA at UTSA at ITSA at UTSA at ITSA at UTSA | 7<br>8<br>6<br>7<br>7<br>8<br>7<br>7<br>7<br>7<br>7<br>7<br>7<br>6<br>6<br>7<br>7<br>7   | 0<br>0<br>0<br>0<br>0<br>0<br>0<br>0<br>0<br>0<br>0<br>0<br>0<br>0<br>0<br>0<br>0<br>0<br>0 | 3<br>7<br>14<br>10<br>12<br>10<br>6<br>10<br>11<br>14<br>7<br>12<br>8<br>7<br>11<br>3<br>7<br>7<br>8<br>9<br>3<br>3<br>15           | 2<br>4<br>10<br>6<br>10<br>8<br>0<br>7<br>4<br>10<br>2<br>7<br>6<br>2<br>9<br>1<br>2<br>2<br>3<br>7<br>0  | 2<br>2<br>8<br>6<br>10<br>4<br>0<br>6<br>4<br>4<br>10<br>2<br>6<br>4<br>2<br>8<br>0<br>0<br>0<br>0<br>0<br>0<br>0<br>0<br>0<br>0<br>0<br>0<br>0<br>0<br>0<br>0<br>0<br>0      | 5<br>1<br>1<br>0<br>4<br>1<br>1<br>3<br>5<br>4<br>2<br>2<br>3<br>0<br>1<br>5<br>3<br>3<br>3<br>5<br>1   | 5 6 6 5 2 2 6 6 2 2 5 3 3 2 2 4 4 5 5 3 3 1 1 5 2 2 3 3 1 3 3 9 9 9 3 3 | 11 44 11 44 33 11 22 44 11 11 11 11 11 11 11 11 11 11 11 11  | 0<br>0<br>0<br>0<br>0<br>0<br>0<br>0<br>0<br>0<br>0<br>0<br>0<br>0<br>0<br>0<br>0<br>0<br>0 |    | 1<br>0<br>1<br>1<br>2<br>0<br>2<br>0<br>2<br>0<br>0<br>2<br>0<br>0<br>0<br>0<br>0<br>0<br>0<br>0   | 0<br>2<br>2<br>0<br>1<br>0<br>0<br>0<br>1<br>0<br>0<br>0<br>1<br>1<br>1<br>0<br>0<br>0<br>0<br>1<br>1<br>0<br>0<br>0<br>0<br>0<br>0<br>0<br>0<br>0<br>0<br>0<br>0<br>0<br>0<br>0<br>0<br>0<br>0<br>0<br>0 | 00<br>00<br>00<br>00<br>00<br>00<br>00<br>00<br>00<br>00<br>00<br>00<br>00                  |   |   | 1<br>0<br>1<br>0<br>0<br>0<br>0<br>0<br>0<br>0<br>0<br>0<br>0<br>0<br>0<br>0<br>0<br>0<br>0<br>0 | 0<br>0<br>0<br>0<br>0<br>0<br>0<br>0<br>0<br>0<br>0<br>0<br>0<br>0<br>0<br>0<br>0<br>0<br>0 | 3-2<br>3-4<br>0-10<br>1-6<br>7-10<br>9-8<br>1-0<br>4-7<br>0-4<br>4-10<br>1-2<br>3-7<br>9-6<br>4-2<br>6-9<br>2-1<br>0-2<br>6-2<br>4-3<br>9-7<br>7-0<br>1-0<br>4-12        | 77<br>77<br>77<br>77<br>77<br>77<br>77<br>77<br>79<br>99<br>99<br>99<br>99<br>100<br>111<br>112<br>122<br>133<br>144<br>155<br>166<br>177<br>177  | 7-4<br>7-5<br>7-6<br>7-7<br>7-8<br>1-8<br>1-8<br>1-9<br>1-10<br>1-11<br>1-12<br>1-13<br>1-13<br>1-14<br>1-15<br>1-15<br>1-15<br>1-15<br>1-15<br>1-15<br>1-15 | 1<br>1<br>1<br>1<br>1<br>1<br>1<br>1<br>1<br>1<br>1<br>1<br>1<br>1<br>1<br>1<br>1<br>1<br>1 | 2.73<br>2.64<br>3.09<br>3.30<br>3.76<br>3.74<br>3.52<br>3.66<br>3.68<br>4.00<br>4.00<br>4.00<br>3.91<br>4.10<br>3.94<br>3.81<br>3.68<br>3.62<br>3.70<br>3.58<br>3.75  |
| Feb 25 Mar 02 Mar 03 Mar 04 Mar 04 *Mar 10 *Mar 10 *Mar 11 Mar 13 Mar 13 Mar 14 *Mar 17 *Mar 17 *Mar 17 *Mar 20 *Mar 24 *Mar 25 Mar 26 *Mar 30 *Mar 30 *Mar 31 | PRAIRIEVIEWA&M UNIVERSITY OF TULS UTARLINGTON NICHOLLS NICHOLLS UTARLINGTON CHARLOTTE CHARLOTTE CHARLOTTE CHARLOTTE PACIFIC UCONN IOWA STATE IOWA STATE at UTSA at UTSA at UTSA at Baylor LATECH LATECH LATECH LATECH TEXASSOUTHERN at Florida Atlantic at Florida Atlantic at Florida Atlantic   | 7<br>8<br>6<br>7<br>7<br>8<br>7<br>7<br>7<br>7<br>7<br>7<br>6<br>6<br>7<br>7<br>7<br>8<br>8  | 0<br>0<br>0<br>0<br>0<br>0<br>0<br>0<br>0<br>0<br>0<br>0<br>0<br>0<br>0<br>0<br>0<br>0<br>0 | 3<br>7<br>14<br>10<br>12<br>10<br>6<br>10<br>11<br>14<br>7<br>12<br>8<br>7<br>11<br>3<br>7<br>7<br>8<br>9<br>3<br>3<br>15<br>4      | 2<br>4<br>10<br>6<br>10<br>8<br>0<br>7<br>4<br>10<br>2<br>7<br>6<br>2<br>9<br>1<br>2<br>2<br>3<br>7<br>0<br>0<br>1<br>1<br>1<br>1<br>1<br>1<br>1<br>1<br>1<br>1<br>1<br>1<br>1<br>1<br>1<br>1<br>1      | 2<br>2<br>8<br>6<br>10<br>4<br>0<br>6<br>4<br>10<br>2<br>6<br>4<br>2<br>8<br>0<br>0<br>0<br>0<br>0<br>1<br>0<br>0<br>0<br>1<br>0<br>0<br>0<br>0<br>0<br>0<br>0<br>0<br>0      | 5<br>1<br>1<br>0<br>4<br>1<br>1<br>3<br>5<br>4<br>2<br>2<br>3<br>0<br>1<br>5<br>3<br>3<br>5<br>1<br>5<br>1<br>5<br>1<br>5<br>1<br>5<br>1<br>5<br>1<br>5<br>1<br>5<br>1      | 5 6 6 5 2 2 6 6 2 2 5 3 3 2 2 5 5 2 2 3 3 1 3 3 9 9 9 3 3 7 7           | 11 44 11 44 33 11 22 44 11 11 10 00 33 33 33 33 00 11 22 22 20 00 22 11  | 0<br>0<br>0<br>0<br>0<br>0<br>0<br>0<br>0<br>0<br>0<br>0<br>0<br>0<br>0<br>0<br>0<br>0<br>0 |    | 1<br>0<br>1<br>1<br>2<br>0<br>2<br>0<br>2<br>0<br>0<br>0<br>0<br>0<br>0<br>0<br>0<br>0<br>0<br>0   | 0<br>2<br>2<br>0<br>1<br>0<br>0<br>0<br>1<br>0<br>0<br>0<br>1<br>1<br>1<br>1<br>0<br>0<br>0<br>0  | 00<br>00<br>00<br>00<br>00<br>00<br>00<br>00<br>00<br>00<br>00<br>00<br>00                  |   |   | 1<br>0<br>1<br>0<br>0<br>0<br>0<br>0<br>0<br>0<br>0<br>0<br>0<br>0<br>0<br>0<br>0<br>0<br>0<br>0 | 0<br>0<br>0<br>0<br>0<br>0<br>0<br>0<br>0<br>0<br>0<br>0<br>0<br>0<br>0<br>0<br>0<br>0<br>0 | 3-2<br>3-4<br>0-10<br>1-6<br>7-10<br>9-8<br>1-0<br>4-7<br>0-4<br>4-10<br>1-2<br>3-7<br>9-6<br>4-2<br>6-9<br>2-1<br>0-2<br>6-2<br>4-3<br>9-7<br>7-0<br>1-0<br>4-12<br>2-1 | 77<br>77<br>77<br>77<br>77<br>77<br>77<br>77<br>77<br>99<br>99<br>99<br>99<br>100<br>111<br>112<br>122<br>133<br>144<br>155<br>166<br>177<br>177<br>177<br>177<br>177<br>177<br>177<br>177<br>177                     | 7-4<br>7-5<br>7-6<br>7-7<br>7-8<br>8-8<br>8-9<br>9-10<br>1-11<br>1-12<br>1-13<br>1-13<br>1-14<br>1-15<br>1-15<br>1-15<br>1-15<br>1-15<br>1-16<br>1-16        | 1<br>1<br>1<br>1<br>1<br>1<br>1<br>1<br>1<br>1<br>1<br>1<br>1<br>1<br>1<br>1<br>1<br>1<br>1 | 2.73<br>2.64<br>3.09<br>3.30<br>3.76<br>3.74<br>3.52<br>3.66<br>3.68<br>4.00<br>4.00<br>4.00<br>3.91<br>4.10<br>3.94<br>3.81<br>3.68<br>3.62<br>3.70<br>3.58<br>3.45<br>3.75<br>3.64  |
| Feb 25 Mar 02 Mar 03 Mar 03 Mar 04 Mar 04 *Mar 10 *Mar 10 *Mar 11 Mar 13 Mar 13 Mar 14 *Mar 17 *Mar 17 *Mar 17 *Mar 24 *Mar 24 *Mar 24 *Mar 28 *Mar 30 *Mar 30 | PRAIRIEVIEWA&M UNIVERSITYOFTULS UTARLINGTON NICHOLLS NICHOLLS UTARLINGTON CHARLOTTE CHARLOTTE CHARLOTTE CHARLOTTE PACIFIC UCONN IOWA STATE IOWA STATE at UTSA at UTSA at UTSA at UTSA at ESA at UTSA at UTSA at UTSA at ESA at UTSA at ITSA at UTSA at ITSA at UTSA | 7<br>8<br>6<br>7<br>7<br>8<br>7<br>7<br>7<br>7<br>7<br>7<br>7<br>6<br>6<br>7<br>7<br>7   | 0<br>0<br>0<br>0<br>0<br>0<br>0<br>0<br>0<br>0<br>0<br>0<br>0<br>0<br>0<br>0<br>0<br>0<br>0 | 3<br>7<br>14<br>10<br>12<br>10<br>6<br>10<br>11<br>14<br>7<br>12<br>8<br>7<br>11<br>3<br>7<br>7<br>8<br>9<br>3<br>3<br>15<br>4<br>7 | 2<br>4<br>10<br>6<br>10<br>8<br>0<br>7<br>4<br>10<br>2<br>7<br>6<br>2<br>9<br>1<br>1<br>2<br>2<br>3<br>7<br>0<br>0<br>1<br>1<br>1<br>1<br>1<br>1<br>1<br>1<br>1<br>1<br>1<br>1<br>1<br>1<br>1<br>1<br>1 | 2<br>2<br>8<br>6<br>10<br>4<br>0<br>6<br>4<br>4<br>10<br>2<br>6<br>4<br>2<br>8<br>0<br>0<br>0<br>0<br>0<br>0<br>0<br>0<br>0<br>0<br>0<br>0<br>0<br>0<br>0<br>0<br>0<br>0      | 5<br>1<br>1<br>0<br>4<br>1<br>1<br>3<br>5<br>4<br>2<br>2<br>3<br>0<br>1<br>5<br>3<br>3<br>5<br>1<br>5<br>1<br>5<br>1<br>5<br>1<br>5<br>1<br>5<br>1<br>5<br>1<br>5<br>1      | 5 6 6 5 2 2 6 6 2 2 5 3 3 2 2 4 4 5 5 3 3 1 1 5 2 2 3 3 1 3 3 9 9 9 3 3 | 11 44 11 44 33 11 22 44 11 11 00 33 33 33 30 00 11 22 22 20 00 22 11 22  | 0<br>0<br>0<br>0<br>0<br>0<br>0<br>0<br>0<br>0<br>0<br>0<br>0<br>0<br>0<br>0<br>0<br>0<br>0 |    | 1<br>0<br>1<br>1<br>2<br>0<br>2<br>0<br>2<br>0<br>0<br>2<br>0<br>0<br>0<br>0<br>0<br>0<br>0<br>0   | 0<br>2<br>2<br>0<br>1<br>0<br>0<br>0<br>1<br>0<br>0<br>0<br>1<br>1<br>1<br>0<br>0<br>0<br>0<br>1<br>1<br>0<br>0<br>0<br>0<br>0<br>0<br>0<br>0<br>0<br>0<br>0<br>0<br>0<br>0<br>0<br>0<br>0<br>0<br>0<br>0 | 00<br>00<br>00<br>00<br>00<br>00<br>00<br>00<br>00<br>00<br>00<br>00<br>00                  |   |   | 1<br>0<br>1<br>0<br>0<br>0<br>0<br>0<br>0<br>0<br>0<br>0<br>0<br>0<br>0<br>0<br>0<br>0<br>0<br>0 | 0<br>0<br>0<br>0<br>0<br>0<br>0<br>0<br>0<br>0<br>0<br>0<br>0<br>0<br>0<br>0<br>0<br>0<br>0 | 3-2<br>3-4<br>0-10<br>1-6<br>7-10<br>9-8<br>1-0<br>4-7<br>0-4<br>4-10<br>1-2<br>3-7<br>9-6<br>4-2<br>6-9<br>2-1<br>0-2<br>6-2<br>4-3<br>9-7<br>7-0<br>1-0<br>4-12        | 77 77 77 77 77 77 77 77 79 99 99 99 10 111 112 122 133 144 155 166 177 177 188 188  | 7-4<br>7-5<br>7-6<br>7-7<br>7-8<br>1-8<br>1-8<br>1-9<br>1-10<br>1-11<br>1-12<br>1-13<br>1-13<br>1-14<br>1-15<br>1-15<br>1-15<br>1-15<br>1-15<br>1-15<br>1-15 | 1<br>1<br>1<br>1<br>1<br>1<br>1<br>1<br>1<br>1<br>1<br>1<br>1<br>1<br>1<br>1<br>1<br>1<br>1 | 2.73<br>2.64<br>3.09<br>3.30<br>3.76<br>3.74<br>3.52<br>3.66<br>3.68<br>4.00<br>4.00<br>4.00<br>3.91<br>4.10<br>3.94<br>3.81<br>3.68<br>3.62<br>3.70<br>3.58<br>3.75  |

## **BROADCAST BIOS**



**CAMILLE GRAHMANN** CAREER GAME HIGHS

GRAH-MIN SO • Outfield • 5-2 Hallettsville, Texas Hallettsville HS CAREER GAME HIGHS
Runs, 3, at Texas Tech (3/5/17)
Hits: 3, at Texas Tech (3/5/17)
HR: 0

RBI: 2 at LA Tech (4/30/17) TB: 4, last at LA Tech (4/30/17) 2018 SEASON GAME HIGHS Runs, 1, last at FAU (3/30/18) Hits: 2, last at FAU (3/31/18) HR: 0 RBI: 0

TB: 2, last at FAU (3/31/18)



LINDSAY SO a Inf

LINDSAY GREGORY

SO • Infield • 5-5 Kingwood, Texas Kingwood HS **CAREER GAME HIGHS** 

Runs: 2, last vs. Iowa State (3/14/18) Hits: 4, vs. Southern Miss (4/9/17) HR: 2, at Texas Tech (3/4/17) RBI: 3, last vs. Grambling (2/25/18) TB: 9, at Texas Tech (3/4/17) 2018 SEASON GAME HIGHS Runs: 2, last vs. Iowa State (3/14/18)

Hits: 2, last vs. SHSU (4/4/18) HR: 0

RBI: 3, vs Grambling (2/25/18) TB: 4, vs. Nicholls (3/4/18)



3

**HARLEY PERELLA** 

PUH-REL-LA JR • Infield • 5-5 Frisco, Texas Heritage HS **CAREER GAME HIGHS** 

Runs: 3, last vs. Wichita State (3/4/17) Hits: 4 vs. Georgia Tech (4/10/16) HR: 1, last vs. LA Tech (3/24/18) RBI: 4, last vs. UTEP (3/11/17) TB: 6, last vs. UMBC (2/25/17) 2018 SEASON GAME HIGHS

Runs: 2, last vs. Grambling (2/25/18) Hits: 2, last vs. Nicholls (3/4/18) HR: 1, last vs. LA Tech (3/24/18) RBI: 2, vs. Mount St. Mary's (2/17/18) TB: 5, vs. Nicholls (3/4/18)



4

KATIE CLARK
SO • Outfield • 5-3
Katy, Texas
Stephen F. Austin

**CAREER GAME HIGHS** 

Runs: 2, last vs. Texas Southern (3/28/18) Hits: 4, vs. LA Tech (3/24/18) HR: 2, at UTSA (3/17/18) RBI: 2, last at UTSA (3/17/18) TB: 8, at UTSA (3/17/18) 2018 SEASON GAME HIGHS

Runs: 2, last vs. Texas Southern (3/28/18) Hits: 4, vs. LA Tech (3/24/18) HR: 2, at UTSA (3/17/18) RBI: 2, last at UTSA (3/17/18) TB: 8, at UTSA (3/17/18)



5

**SALLY GASTELO** 

JR • Outfield • 5-5 Yuma, Ariz. Arizona Western **CAREER GAME HIGHS\*** 

Runs: 4, at Eastern Arizona (4/29/17) Hits: 4, last at Eastern Arizona (4/29/17) HR: 2, vs. UT Arlington (3/4/18) RBI: 7, at Chandler-Gilbert (3/21/17) TB: 8, vs. UT Arlington (3/4/18)

\* - some statistics from junior college

2018 SEASON GAME HIGHS

Runs: 2, vs. UT Arlington (3/4/18) Hits: 2, vs. UT Arlington (3/4/18) HR: 2, vs. UT Arlington (3/4/18) RBI: 4, vs. UT Arlington (3/4/18) TB: 8, vs. UT Arlington (3/4/18)



6

**LACY GREGORY** 

SO • Infield • 5-5 Kingwood, Texas Kingwood HS CAREER GAME HIGHS

Runs: 3, last vs. LA Tech (3/25/18) Hits: 4, at ULM (2/8/18) HR: 2, at ULM (2/8/18) RBI: 8, at ULM (2/8/18) TB: 11, at ULM (2/8/18) 2018 SEASON GAME HIGHS

Runs: 3, last vs. LA Tech (3/25/18) Hits: 4, at ULM (2/8/18) HR: 2, at ULM (2/8/18) RBI: 8, at ULM (2/8/18) TB: 11, at ULM (2/8/18)



7

**HOPE TRAUTWEIN** 

TROUT-WINE
FR • Pitcher • 5-11
Pflugerville, Texas
Hendrickson HS

CAREER GAME HIGHS IP: 8.0, last at FAU (3/30/18) K: 13, vs. Grambling (2/24/18) 2018 SEASON GAME HIGHS IP: 8.0, last at FAU (3/30/18) K: 13, vs. Grambling (2/24/18)

## **BROADCAST BIOS**



8

HANNA REBAR
SO • Outfield • 5-8
San Antonio, Texas
Stephen F. Austin

CAREER GAME HIGHS
Runs: 1, last vs. LA Tech (3/25/18)
Hits: 3, last vs. Iowa State (3/14/18)
HR: 1, last vs. LA Tech (3/24/18)
RBI: 4, vs. Nicholls (3/4/18)
TB: 6, vs. Iowa State (3/14/18)

IP: 0.1, last vs. Iowa State (3/14/18)

2018 SEASON GAME HIGHS Runs: 1, last vs. LA Tech (3/25/18) Hits: 3, last vs. Iowa State (3/14/18) HR: 1, last vs. LA Tech (3/24/18) RBI: 4, vs. Nicholls (3/4/18) TB: 6, vs. Iowa State (3/14/18)

IP: 0.1, last vs. Iowa State (3/14/18)



9

### **MIRANDA HOLGUIN**

OL-GEEN
FR • Utility • 5-0
Cibolo, Texas
Steele HS

#### CAREER GAME HIGHS

Runs: 1, vs. Texas Southern (3/28/18) Hits: 1, vs. Texas Southern (3/28/18) HR: N/A

RBI: 1, vs. Texas Southern (3/28/18) TB: N/A

2018 SEASON GAME HIGHS Runs: 1, last at FAU (3/30/18)

Hits: 1, vs. Texas Southern (3/28/18)
HR: N/A

RBI: 1, vs. Texas Southern (3/28/18) TB: N/A



10

### **LAUREN CRAINE**

JR • Pitcher • 5-7 Aledo, Texas Aledo HS CAREER GAME HIGHS

IP: 7, last vs. UTSA (3/25/17) K: 6, vs. Appalachian State (2/25/17) 2017 SEASON GAME HIGHS IP: 7, last vs. UTSA (3/25/17) K: 6, vs. Appalachian State (2/25/17)



11

### **NICOLE OCHOTNICKI**

OHCH-OTT-NICKI SO • Catcher • 5-8 Cedar Park, Texas Vista Ridge HS **CAREER GAME HIGHS** 

Runs: 2, vs. Iowa State (3/14/18) Hits: 3, last vs. Iowa State (3/14/18) HR: 1, last at FAU (3/31/18) RBI: 2, last at FAU (3/31/18) TB: 5, vs. Rhode Island (2/16/18) 2018 SEASON GAME HIGHS

Runs: 2, vs. Iowa State (3/14/18) Hits: 3, last vs. Iowa State (3/14/18) HR: 1, last at FAU (3/31/18) RBI: 2, last at FAU (3/31/18) TB: 5, vs. Rhode Island (2/16/18)



12

## **ALLY LINDSEY**

FR • Pitcher • 5-9 Flower Mound, Texas Marcus HS CAREER GAME HIGHS
IP: 4.0, last at FAU (3/30/18)
K: 3, last at FAU (3/30/18)

2018 SEASON GAME HIGHS IP: 4.0, last at FAU (3/30/18) K: 3, last at FAU (3/30/18)



14

## HANNAH GERECKE

GER-KEY
JR • Outfield • 5-7
La Grange, Texas
La Grange HS

CAREER GAME HIGHS

Runs: 2, vs. Wichita State (3/4/17) Hits: 3 vs. FIU (4/3/16) HR: 1, last vs. Prairie View (2/25/18) RBI: 2, vs. Southern Miss (4/9/17) TB: 6, at Texas Tech (3/5/17) 2018 SEASON GAME HIGHS

Runs: 1, last vs. Tulsa (3/2/18) Hits: 2, last vs. LA Tech (3/24/18) HR: 1, vs. Prairie View (2/25/18) RBI: 1, last vs. Prairie View (2/25/18) TB: 5, vs. Prairie View (2/25/18)



15

### **KOURTNEY WILLIAMS**

FR • Utility • 5-2 Keller, Texas Keller HS

#### CAREER GAME HIGHS

11

Runs: 2, vs. UT Martin (2/9/18) Hits: 2, vs. Prairie View (2/24/18) HR: 1, vs. Prairie View (2/24/18) RBI: 1, last vs. Grambling (2/25/18) TB: 5, vs. Prairie View (2/24/18)

### 2018 SEASON GAME HIGHS

Runs: 2, vs. UT Martin (2/9/18) Hits: 2, vs. Prairie View (2/24/18) HR: 1, vs. Prairie View (2/24/18) RBI: 1, last vs. Grambling (2/25/18) TB: 5, vs. Prairie View (2/24/18)

## **BROADCAST BIOS**



16

GRACE BLAGG
SR • Outfield • 5-3
Denton, Texas
NCTC

CAREER GAME HIGHS
Runs: 1, last vs. Charlotte (5/10/17)
Hits: 0
HR: 0
RBI: 0
TB: 0

2018 SEASON GAME HIGHS Runs: 0 Hits: 0 HR: 0 RBI: 0 TB: 0



**17** 

BRIANA VALDEZ
FR • Infield • 5-4
El Paso, Texas
Eastlake HS

CAREER GAME HIGHS Runs: 2, vs. Rhode Island (2/16/18) Hits: 1, last at UTSA (3/17/18) HR: N/A RBI: N/A TB: 1, last at UTSA (3/17/18)

Hits: 1, last at UTSA (3/17/18) HR: N/A RBI: N/A

Runs: 2, vs. Rhode Island (2/16/18)

2018 SEASON GAME HIGHS

TB: 1, last at UTSA (3/17/18)



18

SAM REA

RAY

JR • First Base • 5-6

Scottsdale, Ariz.

Phoenix College

CAREER GAME HIGHS\*

Runs: 4, vs. Central Arizona (2/23/16) Hits: 3, last vs. Chandler-Gilbert (4/23/17) HR: 2, at UTSA (3/17/18) RBI: 5, last vs. LA Tech (3/25/18) TB: 8, last at UTSA (3/17/18)

\* - some statistics from junior college

2018 SEASON GAME HIGHS Runs: 2, at UTSA (3/17/18) Hits: 2, last vs. LA Tech (3/25/18) HR: 2, at UTSA (3/17/18) RBI: 5, vs. LA Tech (3/25/18) TB: 8, at UTSA (3/17/18)



20

MARIA PRIEST
FR • Infield/Pitcher • 5-9
Stonewall, Okla.
Latta HS

CAREER GAME HIGHS
IP: 8.0, vs. UT Arlington (3/4/18)
K: 6, vs. Prairie View (2/24/18)

2018 SEASON GAME HIGHS IP: 8.0, vs. UT Arlington (3/4/18) K: 6, vs. Prairie View (2/24/18)



21

MA-KA-WEE

JR • Infield • 5-5.5

Aledo, Texas

Aledo HS

CAREER GAME HIGHS
Runs: 2, last vs. UT Arlington (3/4/18)
Hits: 3, at Texas Tech (3/5/17)
HR: 1, last vs. Iowa State (3/14/18)
RBI: 3, vs. Houston Baptist (3/6/16)
TB: 6, (two times)

2018 SEASON GAME HIGHS Runs: 2, last vs. UT Arlington (3/4/18) Hits: 2, last at FAU (3/30/18) HR: 1, last vs. Iowa State (3/14/18) RBI: 2, last at FAU (3/30/18) TB: 4, vs. Iowa State (3/14/18)

#GMG 12 @MeanGreenSB © 🗷 II



Grace Blagg


Outfield

Sr. → 5-3 → L/R Denton, TX → (NCTC)

- Appeared in 16 games this season as a pinch runner or pinch hitter
- Earned a spot as a walk-on in 2016
- Only returning senior on the team

| Date   | Opponent              | Pos   | AB | R | H | RBI | 2B | 3B | HR | ВВ | SB | CS | HBP | SAC | SF | GDP | K | PO | A | E | Avg  |
|--------|-----------------------|-------|----|---|---|-----|----|----|----|----|----|----|-----|-----|----|-----|---|----|---|---|------|
| Feb 08 | at UL Monroe          | pr    | 0  | 0 | 0 | 0   | 0  | 0  | 0  | 0  | 0  | 0  | 0   | 0   | 0  | 0   | 0 | 0  | 0 | 0 | .000 |
| Feb 09 | vs UT Martin          | pr    | 0  | 0 | 0 | 0   | 0  | 0  | 0  | 0  | 0  | 0  | 0   | 0   | 0  | 0   | 0 | 0  | 0 | 0 | .000 |
| Feb 16 | vs Bowling Green      | pr    | 0  | 0 | 0 | 0   | 0  | 0  | 0  | 0  | 0  | 0  | 0   | 0   | 0  | 0   | 0 | 0  | 0 | 0 | .000 |
| Feb 16 | vs Rhode Island       | pr    | 0  | 0 | 0 | 0   | 0  | 0  | 0  | 0  | 0  | 0  | 0   | 0   | 0  | 0   | 0 | 0  | 0 | 0 | .000 |
| Feb 17 | vs Mount St. Mary's   | ph/of | 0  | 0 | 0 | 0   | 0  | 0  | 0  | 1  | 0  | 0  | 0   | 0   | 0  | 0   | 0 | 1  | 0 | 0 | .000 |
| Feb 18 | at Elon               | ph    | 1  | 0 | 0 | 0   | 0  | 0  | 0  | 0  | 0  | 0  | 0   | 0   | 0  | 0   | 0 | 0  | 0 | 0 | .000 |
| Feb 24 | PRAIRIE VIEW A&M      | of    | 1  | 0 | 0 | 0   | 0  | 0  | 0  | 0  | 0  | 0  | 0   | 0   | 0  | 0   | 0 | 0  | 0 | 0 | .000 |
| Feb 25 | GRAMBLING             | ph    | 1  | 0 | 0 | 0   | 0  | 0  | 0  | 0  | 0  | 0  | 0   | 0   | 0  | 0   | 0 | 0  | 0 | 0 | .000 |
| Feb 25 | PRAIRIE VIEW A&M      | Ċ     | 0  | 0 | 0 | 0   | 0  | 0  | 0  | 0  | 0  | 0  | 0   | 0   | 0  | 0   | 0 | 0  | 0 | 0 | .000 |
| Mar 03 | UT ARLINGTON          | ph    | 1  | 0 | 0 | 0   | 0  | 0  | 0  | 0  | 0  | 0  | 0   | 0   | 0  | 0   | 0 | 0  | 0 | 0 | .000 |
| Mar 04 | NICHOLLS              | pr    | 0  | 0 | 0 | 0   | 0  | 0  | 0  | 0  | 0  | 0  | 0   | 0   | 0  | 0   | 0 | 0  | 0 | 0 | .000 |
| Mar 10 | CHARLOTTE-2           | of    | 0  | 0 | 0 | 0   | 0  | 0  | 0  | 0  | 0  | 0  | 0   | 0   | 0  | 0   | 0 | 0  | 0 | 0 | .000 |
| Mar 13 | PACIFIC               | pr    | 0  | 0 | 0 | 0   | 0  | 0  | 0  | 0  | 0  | 0  | 0   | 0   | 0  | 0   | 0 | 0  | 0 | 0 | .000 |
| Mar 14 | IOWA STATE-1          | of    | 0  | 0 | 0 | 0   | 0  | 0  | 0  | 0  | 0  | 0  | 0   | 0   | 0  | 0   | 0 | 0  | 0 | 0 | .000 |
| Mar 28 | TEXAS SOUTHERN-1      | of    | 1  | 0 | 0 | 0   | 0  | 0  | 0  | 0  | 0  | 0  | 0   | 0   | 0  | 0   | 1 | 0  | 0 | 0 | .000 |
| Mar 30 | at Florida Atlantic-2 | ph    | 0  | 0 | 0 | 0   | 0  | 0  | 0  | 1  | 0  | 0  | 0   | 0   | 0  | 0   | 0 | 0  | 0 | 0 | .000 |
| Totals |                       | 0gs   | 5  | 0 | 0 | 0   | 0  | 0  | 0  | 2  | 0  | 0  | 0   | 0   | 0  | 0   | 1 | 1  | 0 | 0 | .000 |

On base pct. .286 • Slugging pct. .000



## Katie Clark

## Outfield

So. ► 5-3 ► L/L Katy, TX ► (Stephen F. Austin)

- Leads the team in BA (.385), runs (24), hits (42), total bases (62) sac flies (3) and stolen bases (12)
- Currently has a six-game hit streak; 8-21 (.381), 5 R, 2B, HR in streak

| Date   | Opponent              | Pos   | AB  | R  | Н  | RBI | 2B | 3B | HR | ВВ | SB | CS | HBP SA | C | SF ( | GDP | K | PO | A | E | Avg   |
|--------|-----------------------|-------|-----|----|----|-----|----|----|----|----|----|----|--------|---|------|-----|---|----|---|---|-------|
| Feb 16 | vs Bowling Green      | ph    | 1   | 0  | 1  | 0   | 0  | 0  | 0  | 0  | 0  | 0  | 0      | 0 | 0    | 0   | 0 | 0  | 0 | 0 | 1.000 |
| Feb 16 | vs Rhode Island       | *of   | 3   | 1  | 1  | 0   | 0  | 0  | 0  | 0  | 1  | 0  | 0      | 1 | 0    | 0   | 0 | 1  | 0 | 0 | .500  |
| Feb 17 | vs Mount St. Mary's   | *of   | 4   | 1  | 1  | 1   | 0  | 0  | 0  | 0  | 2  | 0  | 0      | 0 | 0    | 0   | 2 | 0  | 0 | 0 | .375  |
| Feb 18 | at Elon               | *of   | 3   | 1  | 1  | 1   | 0  | 0  | 1  | 0  | 0  | 0  | 0      | 0 | 0    | 0   | 1 | 0  | 0 | 0 | .364  |
| Feb 24 | PRAIRIE VIEW A&M      | *of   | 4   | 1  | 3  | 0   | 0  | 0  | 0  | 0  | 2  | 0  | 0      | 0 | 0    | 0   | 0 | 1  | 0 | 0 | .467  |
| Feb 24 | GRAMBLING             | *of   | 3   | 0  | 0  | 0   | 0  | 0  | 0  | 0  | 0  | 0  | 0      | 0 | 0    | 0   | 0 | 1  | 0 | 0 | .389  |
| Feb 25 | GRAMBLING             | *of   | 3   | 2  | 3  | 2   | 0  | 0  | 0  | 0  | 1  | 0  | 0      | 0 | 1    | 0   | 0 | 0  | 0 | 0 | .476  |
| Feb 25 | PRAIRIE VIEW A&M      | *of   | 4   | 1  | 2  | 0   | 0  | 1  | 0  | 0  | 0  | 0  | 0      | 0 | 0    | 0   | 0 | 0  | 0 | 0 | .480  |
| Mar 02 | UNIVERSITY OF TULS    | *of   | 4   | 1  | 2  | 1   | 0  | Ó  | 1  | 0  | 0  | 0  | 0      | 0 | 0    | 0   | 0 | 2  | 0 | 0 | .483  |
| Mar 03 | UT ARLINGTON          | *of   | 3   | 0  | 1  | 0   | 0  | 0  | 0  | 0  | 0  | 0  | 0      | 0 | 0    | 0   | 1 | 0  | 0 | 0 | .469  |
| Mar 03 | NICHOLLS              | *of   | 3   | 0  | 1  | 0   | 0  | 0  | 0  | 0  | 0  | 0  | 0      | 0 | 0    | 0   | 0 | 1  | 0 | 0 | .457  |
| Mar 04 | NICHOLLS              | *of   | 4   | 2  | 2  | 0   | 0  | 0  | 0  | 0  | 1  | 0  | 0      | 0 | 0    | 0   | 0 | 1  | 0 | 0 | .462  |
| Mar 04 | UT ARLINGTON          | *of   | 4   | 1  | 2  | 1   | 0  | 0  | 0  | 0  | 0  | 0  | 0      | 1 | 0    | 0   | 0 | 2  | 0 | 0 | .465  |
| Mar 10 | CHARLOTTE-1           | *of   | 3   | 0  | 0  | - 1 | 0  | 0  | 0  | 0  | 0  | 0  | 0      | 0 | 1    | 0   | 0 | 3  | 0 | 0 | .435  |
| Mar 10 | CHARLOTTE-2           | *of   | 4   | 0  | 1  | 0   | 0  | 0  | 0  | 0  | 1  | 0  | 0      | 0 | 0    | 0   | 1 | 1  | 0 | 0 | .420  |
| Mar 11 | CHARLOTTE             | *of   | 4   | 0  | 1  | 0   | 1  | 0  | 0  | 0  | 0  | 0  | 0      | 0 | 0    | 0   | 0 | 0  | 0 | 0 | .407  |
| Mar 13 | PACIFIC               | *of   | 4   | 2  | 3  | 0   | 0  | 0  | 0  | 0  | 0  | 1  | 0      | 0 | 0    | 0   | 0 | 1  | 0 | 0 | .431  |
| Mar 13 | UCONN                 | *of   | 3   | 0  | 0  | 0   | 0  | 0  | 0  | 0  | 0  | 0  | 0      | 0 | 0    | 0   | 1 | 0  | 0 | 0 | .410  |
| Mar 14 | IOWA STATE-1          | *of   | 4   | 0  | 1  | 0   | 0  | 0  | 0  | 0  | 0  | 0  | 0      | 0 | 0    | 0   | 1 | 4  | 0 | 0 | .400  |
| Mar 14 | IOWA STATE-2          | *of   | 4   | 2  | 1  | 0   | 0  | 0  | 0  | 0  | 0  | 0  | 0      | 0 | 0    | 0   | 0 | 1  | 0 | 0 | .391  |
| Mar 17 | at UTSA-1             | *of   | 4   | 2  | 2  | 2   | 0  | 0  | 2  | 0  | 0  | 0  | 0      | 0 | 0    | 0   | 0 | 2  | 0 | 0 | .397  |
| Mar 17 | at UTSA-2             | *of   | 4   | 0  | 0  | 0   | 0  | 0  | 0  | 0  | 0  | 0  | 0      | 0 | 0    | 0   | 0 | 2  | 0 | 0 | .377  |
| Mar 18 | at UTSA               | *of   | 2   | 0  | 1  | 1   | 0  | 0  | 0  | 2  | 1  | 0  | 0      | 0 | 0    | 0   | 0 | 1  | 0 | 0 | .380  |
| Mar 20 | at Baylor             | *of   | 3   | 0  | 0  | 0   | 0  | 0  | 0  | 0  | 0  | 0  | 0      | 0 | 0    | 0   | 0 | 1  | 0 | 0 | .366  |
| Mar 24 | LA TÉCH-1             | *of   | 4   | 1  | 4  | 1   | 1  | 0  | 0  | 0  | 0  | 0  | 0      | 0 | 0    | 0   | 0 | 2  | 0 | 0 | .395  |
| Mar 24 | LA TECH-2             | *of   | 2   | 1  | 0  | 1   | 0  | 0  | 0  | 1  | 0  | 0  | 0      | 0 | 1    | 0   | 1 | 3  | 1 | 0 | .386  |
| Mar 25 | LA TECH               | *of   | 4   | 1  | 2  | 1   | 1  | 0  | 0  | 0  | 0  | 0  | 0      | 0 | 0    | 0   | 1 | 2  | 0 | 0 | .391  |
| Mar 28 | TEXAS SOUTHERN-1      | *of   | 4   | 2  | 2  | 1   | 0  | 0  | 1  | 0  | 1  | 0  | 0      | 0 | 0    | 0   | 0 | 0  | 0 | 0 | .396  |
| Mar 30 | at Florida Atlantic-1 | *of   | 4   | 0  | 1  | 0   | 0  | 0  | 0  | 0  | 0  | 0  | 0      | 0 | 0    | 0   | 0 | 1  | 0 | 0 | .390  |
| Mar 30 | at Florida Atlantic-2 | *of   | 3   | 1  | 1  | 0   | 0  | 0  | 0  | 0  | 0  | 0  | 0      | 0 | 0    | 0   | 0 | 0  | 0 | 0 | .388  |
| Mar 31 | at Florida Atlantic   | *of   | 3   | 0  | 1  | 0   | Ō  | 0  | 0  | 0  | 1  | 0  | 0      | 1 | 0    | 0   | 0 | 0  | 0 | 0 | .387  |
| Apr 04 | SAM HOUSTON STAT      | *of   | 3   | 1  | 1  | 0   | 0  | 0  | 0  | 1  | 1  | 0  | 0      | 0 | 0    | 0   | 0 | 0  | 0 | 0 | .385  |
| Totals |                       | 31gs  | 109 | 24 | 42 | 14  | 3  | 1  | 5  | 4  | 12 | 1  | 0      | 3 | 3    | 0   | 9 | 33 | 1 | 0 | .385  |
|        |                       | 77.00 |     |    |    |     |    |    |    |    |    |    |        |   |      |     |   |    |   |   |       |

On base pct. .397 • Slugging pct. .569

| Year  | avg  | gp-ga | ab  | r  | h  | 2b | 3b | hr | rbi | tb | alg% | bb | hbp | 80 | gdp | ob%  | af | ah | ab-att | ро | а | 0 | fid%  |
|-------|------|-------|-----|----|----|----|----|----|-----|----|------|----|-----|----|-----|------|----|----|--------|----|---|---|-------|
| 2018  | .385 | 32-31 | 109 | 24 | 42 | 3  | 1  | 5  | 14  | 62 | .569 | 4  | 0   | 9  | 0   | .397 | 3  | 3  | 12-13  | 33 | 1 | 0 | 1.000 |
| TOTAL | .385 | 32-31 | 109 | 24 | 42 | 3  | 1  | 5  | 14  | 62 | .569 | 4  | 0   | 9  | 0   | .397 | 3  | 3  | 12-13  | 33 | 1 | 0 | 1.000 |

#GMG @MeanGreenSB @ w 1



## Lauren Craine

## Pitcher

Jr. ▶ 5-7 ▶ R/R Aledo, TX ▶ (Aledo HS)

- Redshirting in 2018 due to injury
- Team's only returning pitcher
- Career highs in wins (5), IP (81.2) and K (34) in 2017

|       |      |       |     |    |    |     |    | CRA   | INE, | Lau | iren  |    |     |    |     |      |    |    |        |    |     |    |     |       |
|-------|------|-------|-----|----|----|-----|----|-------|------|-----|-------|----|-----|----|-----|------|----|----|--------|----|-----|----|-----|-------|
| Year  | avg  | gp-ga | ab  | r  | h  | 2b  | 3b | hr    | rbi  | tb  | alg%  | bb | hbp | 80 | gdp | ob%  | af | ah | ab-att |    | ро  | а  | 0   | fid%  |
| 2016  | .000 | 0-0   | 0   | 0  | 0  | 0   | 0  | 0     | 0    | 0   | .000  | 0  | 0   | 0  | 0   | .000 | 0  | 0  | 0-0    |    | 0   | 14 | 0   | 1.000 |
| 2017  | .000 | 0-0   | 0   | 0  | 0  | 0   | 0  | 0     | 0    | 0   | .000  | 0  | 0   | 0  | 0   | .000 | 0  | 0  | 0-0    |    | 3   | 4  | 0   | 1.000 |
| TOTAL | .000 | 0-0   | 0   | 0  | 0  | 0   | 0  | 0     | 0    | 0   | .000  | 0  | 0   | 0  | 0   | .000 | 0  | 0  | 0-0    |    | 3   | 18 | 0   | 1.000 |
| Year  | era  | W-I   | арр | ga | cg | aho | sv | ip    | h    | ř   | r er  | bb | 80  | 26 | 3b  | hr   | 9  | bf | bavg   | wp | hbp | bk | af: | a sha |
| 2016  | 6.54 | 1-6   | 28  | 5  | 0  | 0/0 | 1  | 63.1  | 99   | - 5 | 1 46  | 16 | 16  | 18 | 2   | 14   | 30 | 08 | .349   | 2  | 3   | 1  | 1   | 2 3   |
| 2017  | 8.16 | 5-6   | 27  | 12 | 3  | 2/0 | 0  | 81.2  | 108  | 8   | 0 74  | 36 | 34  | 25 | 2   | 16   | 39 | 98 | .314   | 3  | 8   | 0  | -   | 2 8   |
| TOTAL | 7.45 | 6-12  | 55  | 17 | 3  | 2/0 | 1  | 145.0 | 207  | 13  | 1 120 | 52 | 50  | 43 | 4   | 30   | 70 | 06 | .330   | 5  | 11  | 1  | 4   | 1 11  |



## Sally Gastelo

## Outfield

Jr. → 5-5 → R/R Yuma, AZ → (Arizona Western)

- Earned her first start in eight games vs. SHSU, going 1-for-3 in the loss
- Started in 14 of 35 games for the Mean Green this season
- Played with Sam Rea at Phoenix College her freshman year

| Date<br>Feb 08 | Opponent<br>at UL Monroe | Pos<br>pr/of | AB  | R   | H  | RBI | 2B  | 3B | HR<br>0 | BB | SB<br>0 | CS<br>0 | HBP S | AC<br>0 | SF<br>0 | GDP<br>0 | <b>K</b> | PO | A | E | Avg<br>1.000 |
|----------------|--------------------------|--------------|-----|-----|----|-----|-----|----|---------|----|---------|---------|-------|---------|---------|----------|----------|----|---|---|--------------|
| Feb 08         |                          | *of          | - 1 | 4   | 4  | 0   | - 1 | 0  | U       | U  | 0       | 0       | 0     | 0       | U       | 0        | 0        | 4  | U | 0 |              |
|                | vs Central Arkansas      |              | 4   | - 1 |    | 0   | 1   | 0  | v       | 0  | 0       | 0       | 0     | V       | V       | 0        | 0        | 1  | U | U | .400         |
| Feb 09         | vs UT Martin             | *of          | 3   | 1   |    | U   | U   | U  | U       | U  | U       | U       | U     | Ü       | U       | U        | U        | U  | U | 1 | .375         |
| Feb 16         | vs Bowling Green         | *of          | 4   | U   | 1  | 1   | U   | U  | U       | 0  | 0       | 0       | U     | U       | 0       | 0        | 1        | U  | U | 0 | .333         |
| Feb 16         | vs Rhode Island          | *dh          | 4   | 1   | 1  | 2   | 0   | 0  | 1       | 0  | 0       | 0       | 0     | 0       | 0       | 0        | 0        | 0  | 0 | 0 | .312         |
| Feb 17         | vs Mount St. Mary's      | *dh          | 2   | 1   | 0  | 1   | 0   | 0  | 0       | 0  | 0       | 0       | 1     | 0       | 0       | 0        | 0        | 0  | 0 | 0 | .278         |
| Feb 18         | at Elon                  | ph           | 1   | 0   | 0  | 0   | 0   | 0  | 0       | 0  | 0       | 0       | 0     | 0       | 0       | 0        | 0        | 0  | 0 | 0 | .263         |
| Feb 24         | PRAIRIE VIEW A&M         | *of/dh       | 3   | - 1 | 1  | 1   | 1   | 0  | 0       | 0  | 0       | 0       | 0     | 0       | 0       | 0        | 0        | 0  | 0 | 0 | .273         |
| Feb 25         | GRAMBLING                | *of          | 3   | 1   | 1  | 0   | 0   | 0  | 0       | 0  | 2       | 0       | 0     | 0       | 0       | 0        | 1        | 0  | 0 | 0 | .280         |
| Feb 25         | PRAIRIE VIEW A&M         | ph           | 1   | 0   | 0  | 0   | 0   | 0  | 0       | 0  | 0       | 0       | 0     | 0       | 0       | 0        | 0        | 0  | 0 | 0 | .269         |
| Mar 02         | UNIVERSITY OF TULS       | *dh          | 2   | 0   | 0  | 0   | 0   | 0  | 0       | 0  | 0       | 0       | 0     | 0       | 0       | 0        | 2        | 0  | 0 | 0 | .250         |
| Mar 03         | NICHOLLS                 | *dh          | 3   | 0   | 0  | 0   | 0   | 0  | 0       | 0  | 0       | 0       | 0     | 0       | 0       | 0        | 1        | 0  | 0 | 0 | .226         |
| Mar 04         | NICHOLLS                 | ph           | 1   | 0   | 0  | 0   | 0   | 0  | 0       | 0  | 0       | 0       | 0     | 0       | 0       | 0        | 0        | 0  | 0 | 0 | .219         |
| Mar 04         | UT ARLINGTON             | *dh          | 3   | 2   | 2  | 4   | 0   | 0  | 2       | 0  | 0       | 0       | 0     | 1       | 0       | 0        | 0        | 0  | 0 | 0 | .257         |
| Mar 10         | CHARLOTTE-1              | ph/of        | 1   | 0   | 0  | 0   | 0   | 0  | 0       | 0  | 0       | 0       | 0     | 0       | 0       | 0        | 0        | 2  | 0 | 0 | .250         |
| Mar 10         | CHARLOTTE-2              | *of          | 2   | 0   | 0  | 0   | 0   | 0  | 0       | 0  | 0       | 0       | 0     | 0       | 0       | 0        | 1        | 0  | 0 | 0 | .237         |
| Mar 11         | CHARLOTTE                | ph           | 1   | 0   | 1  | 0   | 0   | 0  | 0       | 0  | 0       | 0       | 0     | 0       | 0       | 0        | 0        | 0  | 0 | 0 | .256         |
| Mar 13         | PACIFIC                  | ph/of        | 2   | 0   | 0  | 0   | 0   | 0  | 0       | 0  | 0       | 0       | 0     | 0       | 0       | 0        | 1        | 0  | 0 | 0 | .244         |
| Mar 13         | UCONN                    | *of          | 3   | 0   | 0  | 0   | 0   | 0  | 0       | 0  | 0       | 0       | 0     | 0       | 0       | 0        | 0        | 1  | 0 | 1 | .227         |
| Mar 14         | IOWA STATE-1             | ph           | 1   | 0   | 0  | 0   | 0   | 0  | 0       | 0  | 0       | 0       | 0     | 0       | 0       | 0        | 1        | 0  | 0 | 0 | .222         |
| Mar 17         | at UTSA-2                | ph           | 1   | 0   | 0  | 0   | 0   | 0  | 0       | 0  | 0       | 0       | 0     | 0       | 0       | 0        | 0        | 0  | 0 | 0 | .217         |
| Mar 18         | at UTSA                  | *of          | 2   | 0   | 0  | 0   | 0   | 0  | 0       | 1  | 0       | 0       | 0     | 0       | 0       | 0        | 1        | 5  | 0 | 0 | .208         |
| Mar 20         | at Baylor                | ph           | 1   | 0   | 0  | 0   | 0   | 0  | 0       | 0  | 0       | 0       | 0     | 0       | 0       | 0        | 1        | 0  | 0 | 0 | .204         |
| Mar 28         | TEXAS SOUTHERN-1         | dh           | 2   | 0   | 1  | 1   | 1   | 0  | 0       | 0  | 0       | 0       | 0     | 0       | 0       | 0        | 0        | 0  | 0 | 0 | .216         |
| Mar 30         | at Florida Atlantic-2    | of           | 1   | 0   | 0  | 0   | 0   | 0  | 0       | 0  | 0       | 0       | 0     | 0       | 0       | 0        | 0        | 0  | 0 | 0 | .212         |
| Apr 04         | SAM HOUSTON STAT         | *dh          | 3   | 0   | 1  | 0   | 0   | 0  | 0       | 0  | 0       | 0       | 0     | 0       | 0       | 0        | 0        | 0  | 0 | 0 | .218         |
| Totals         | NA TOTAL PROPERTY.       | 14gs         | 55  | 9   | 12 | 11  | 4   | 0  | 3       | 1  | 2       | 0       | 1     | 1       | 0       | 0        | 10       | 10 | 0 | 2 | .218         |

On base pct. .246 • Slugging pct. .455

| Year  | avg  | gp-ga | ab | Г | h  | 2b | 3b | hr | rbi | tb | alg% | bb | hbp | 80 | gdp | ob%  | af | ah | ab-att | ро | а | 0 | fid% |
|-------|------|-------|----|---|----|----|----|----|-----|----|------|----|-----|----|-----|------|----|----|--------|----|---|---|------|
| 2018  | .218 | 26-14 | 55 | 9 | 12 | 4  | 0  | 3  | 11  | 25 | .455 | 1  | 1   | 10 | 0   | .246 | 0  | 1  | 2-2    | 10 | 0 | 2 | .833 |
| TOTAL | .218 | 26-14 | 55 | 9 | 12 | 4  | 0  | 3  | 11  | 25 | .455 | 1  | 1   | 10 | 0   | .246 | 0  | 1  | 2-2    | 10 | 0 | 2 | .833 |

#GMG @MeanGreenSB ® • If



## Hannah Gerecke

## Outfield

Jr. ▶ 5-7 ▶ R/R La Grange, TX ▶ (La Grange HS)

- Started in 20 of 35 games for the Mean Green this season, including eight straight before the series finale against FAU
- Recorded a season-high two hits in game one vs. LA Tech

| Date     | Opponent              | Pos    | AB | R | Н   | RBI | 2B | 3B | HR | ВВ | SB  |   | нвр : |   |   | GDP | K | PO | A | E | Avg  |
|----------|-----------------------|--------|----|---|-----|-----|----|----|----|----|-----|---|-------|---|---|-----|---|----|---|---|------|
| Feb 08   | at UL Monroe          | *of    | 3  |   | 1   | 0   | ,  | 0  | 0  | 0  | -   | 0 | 0     | 0 | 0 | 0   | 1 | 0  | 0 | 0 | .333 |
| Feb 08   | vs Central Arkansas   | *of    | 3  | 0 | 1   | 0   | 0  | 0  | 0  | 0  | 0   | 1 | 0     | 0 | 0 | 0   | 0 | U  | 0 | 0 | .333 |
| Feb 09   | vs UT Martin          | *of    | 2  | U | U   | 0   | 0  | 0  | 0  | U  | 0   | U | 0     | 0 | U | 0   | 2 | 1  | 0 | 0 | .250 |
| Feb 16   | vs Bowling Green      | pr     | U  | 1 | U   | 0   | 0  | 0  | 0  | 0  | 0   | 0 | U     | 0 | 0 | 0   | 0 | U  | 0 | 0 | .250 |
| Feb 16   | vs Rhode Island       | *of    | 2  | 1 | 1   | 0   | 0  | 0  | 0  | 0  | 0   | 0 | 0     | 1 | 0 | 0   | 0 | 2  | 0 | 0 | .300 |
| Feb 17   | vs Mount St. Mary's   | ph/of  | 0  | 0 | 0   | 1   | 0  | 0  | 0  | 1  | 0   | 0 | 0     | 0 | 0 | 0   | 0 | 0  | 0 | 0 | .300 |
| Feb 18   | at Elon               | *of    | 2  | 0 | 0   | 0   | 0  | 0  | 0  | 0  | 0   | 0 | 0     | 0 | 0 | 0   | 0 | 0  | 0 | 0 | .250 |
| Feb 24   | PRAIRIE VIEW A&M      | *of    | 2  | 0 | 0   | 0   | 0  | 0  | 0  | 0  | 0   | 0 | 0     | 0 | 0 | 0   | 0 | 0  | 0 | 0 | .214 |
| Feb 24   | GRAMBLING             | pr     | 0  | 1 | 0   | 0   | 0  | 0  | 0  | 0  | 0   | 0 | 0     | 0 | 0 | 0   | 0 | 0  | 0 | 0 | .214 |
| Feb 25   | PRAIRIE VIEW A&M      | *of/of | 3  | 1 | 2   | 1   | 0  | 0  | 1  | 0  | 0   | 0 | 0     | 0 | 0 | 0   | 0 | 1  | 0 | 0 | .294 |
| Mar 02   | UNIVERSITY OF TULS    | *of    | 3  | 1 | 0   | 0   | 0  | 0  | 0  | 0  | 0   | 0 | 0     | 0 | 0 | 0   | 1 | 5  | 0 | 0 | .250 |
| Mar 03   | UT ARLINGTON          | *of    | 2  | 0 | 0   | 0   | 0  | 0  | 0  | 0  | 0   | 0 | 0     | 0 | 0 | 0   | 0 | 2  | 0 | 0 | .227 |
| Mar 04   | NICHOLLS              | *of    | 3  | 0 | 1   | 0   | 0  | 0  | 0  | 0  | 0   | 0 | 0     | 0 | 0 | 0   | 1 | 3  | 0 | 0 | .240 |
| Mar 04   | UT ARLINGTON          | of     | 1  | 0 | 0   | 0   | 0  | 0  | 0  | 0  | 0   | 0 | 0     | 0 | 0 | 0   | 0 | 0  | 0 | 0 | .231 |
| Mar 10   | CHARLOTTE-2           | of     | 1  | 0 | 1   | 0   | 0  | 0  | 0  | 0  | 0   | 0 | 0     | 0 | 0 | 0   | 0 | 1  | 0 | 0 | .259 |
| Mar 11   | CHARLOTTE             | *of    | 2  | 0 | 0   | 0   | 0  | 0  | 0  | 1  | 0   | 0 | 0     | 0 | 0 | 0   | 2 | 1  | 0 | 0 | .241 |
| Mar 13   | PACIFIC               | ph     | 1  | 0 | 1   | 0   | 0  | 0  | 0  | 0  | 0   | 0 | 0     | 0 | 0 | 0   | 0 | 0  | 0 | 0 | .267 |
| Mar 13   | UCONN                 | of     | 0  | 0 | 0   | 0   | 0  | 0  | 0  | 0  | 0   | 0 | 0     | 0 | 0 | 0   | 0 | 1  | 0 | 0 | .267 |
| Mar 14   | IOWA STATE-1          | *of    | 2  | 0 | 0   | 0   | 0  | 0  | 0  | 0  | 0   | 0 | 0     | 0 | 0 | 0   | 1 | 1  | 0 | 0 | .250 |
| Mar 14   | IOWA STATE-2          | of     | 0  | 0 | 0   | 0   | 0  | 0  | 0  | 0  | 0   | 0 | 0     | 0 | 0 | 0   | 0 | 0  | 0 | 0 | .250 |
| Mar 17   | at UTSA-1             | ph/of  | 2  | 0 | 0   | 0   | Ō  | 0  | 0  | 0  | 0   | 0 | 0     | 0 | 0 | 0   | 0 | 3  | 0 | 0 | .235 |
| Mar 17   | at UTSA-2             | *of    | 2  | 0 | 0   | 0   | Ō  | Õ  | 0  | 0  | 0   | ō | 0     | 0 | 0 | 0   | Ō | 4  | 0 | 0 | .222 |
| Mar 20   | at Baylor             | *of    | 1  | 0 | Õ   | ŏ   | ŏ  | ŏ  | Õ  | 0  | Õ   | ŏ | Õ     | 0 | Õ | ŏ   | Õ | 3  | 0 | Õ | .216 |
| Mar 24   | LA TECH-1             | *of    | 2  | 2 | 2   | Ö   | 1  | ű. | 0  | 1  | 0   | 0 | Õ     | 0 | 0 | Ö   | Õ | 5  | 1 | 1 | .256 |
| Mar 24   | LA TECH-2             | *of    | 5  | ō | 1   | ŏ   | 1  | ŏ  | Õ  | 0  | Õ   | ŏ | 1     | Õ | 0 | ő   | ŏ | 1  | Ó | 0 | .268 |
| Mar 25   | LA TECH               | *of    | 2  | ñ | - 1 | ň   | ò  | ň  | ñ  | ŏ  | ň   | ŏ | Ó     | Ö | n | ñ   | ŏ | Ó  | Ö | ñ | .273 |
| Mar 28   | TEXAS SOUTHERN-1      | *of    | 1  | 0 | 0   | ŏ   | ň  | ň  | 0  | 0  | ŏ   | ň | ŏ     | 0 | 0 | ŏ   | ŏ | 1  | 0 | 0 | .267 |
| Mar 30   | at Florida Atlantic-1 | *of    | 2  | 0 | 0   | ŏ   | 0  | ŏ  | 0  | ő  | o o | ň | ŏ     | 0 | 0 | Ö   | ŏ | 1  | Ö | 0 | .255 |
| Mar 30   | at Florida Atlantic-2 | *of/of | 1  | 0 | 0   | ŏ   | ő  | ŏ  | 0  | 0  | 0   | ŏ | Ŏ     | 0 | 0 | 0   | ŏ | ò  | 0 | 0 | .250 |
| Mar 31   | at Florida Atlantic   | pr/of  | 0  | 0 | 0   | ŏ   | ő  | 0  | 0  | 0  | 0   | 0 | 0     | 0 | 0 | 0   | 0 | 0  | 0 | 0 | .250 |
| Totals   | at I WING ANGING      |        | 48 | 8 | 12  | 2   | 3  | 0  | 1  | 3  | 1   | 1 | 1     | 1 | 0 | 0   | 8 | 36 | 1 | 1 | .250 |
| I Utalis |                       | 20gs   | 40 | 0 | 12  | 2   | 3  | U  |    | 3  | 1   |   |       | 1 | U | U   | 0 | 30 | 1 |   | .200 |

On base pct. .308 • Slugging pct. .375



## Camille Grahmann

## **Outfield**

So. ► 5-2 ► L/R Hallettsville, TX ► (Hallettsville HS)

- Started in 16 of 35 games for the Mean Green this season
- Ranks third on the team with four stolen bases
- Batting 4-for-6 (.667) with two runs scored in the last three games

| Date   | Opponent              | Pos    | AB | R  | H | RBI | 2B | 3B | HR | ВВ | SB | CS  | HBP SA | S | F ( | GDP | K | PO | A | E | Avg  |
|--------|-----------------------|--------|----|----|---|-----|----|----|----|----|----|-----|--------|---|-----|-----|---|----|---|---|------|
| Feb 08 | at UL Monroe          | *of    | 1  | 1  | U | 0   | 0  | 0  | U  | 1  | 0  | 0   | 0      | 1 | U   | 0   | 1 | 2  | U | 0 | .000 |
| Feb 08 | vs Central Arkansas   | *dh    | 3  | -1 | 0 | 0   | 0  | 0  | 0  | 1  | 0  | - 1 | 0      | ) | 0   | 0   | 0 | 0  | 0 | 0 | .000 |
| Feb 16 | vs Bowling Green      | *of    | 3  | 0  | 0 | 0   | 0  | 0  | 0  | 0  | 0  | 0   | 0      | 1 | 0   | 0   | 1 | 1  | 0 | 0 | .000 |
| Feb 17 | vs Mount St. Mary's   | *of    | 3  | 0  | 0 | 0   | 0  | 0  | 0  | 0  | 0  | 0   | 0      | 0 | 0   | 0   | 1 | 0  | 0 | 0 | .000 |
| Feb 24 | PRAIRIE VIEW A&M      | pr/of  | 1  | 0  | 0 | 0   | 0  | 0  | 0  | 0  | 0  | 0   | 0      | ) | 0   | 0   | 0 | 0  | 0 | 0 | .000 |
| Feb 24 | GRAMBLING             | *of    | 3  | 0  | 0 | 0   | 0  | 0  | 0  | 0  | 0  | 0   | 0      | ) | 0   | 0   | 1 | 0  | 0 | 0 | .000 |
| Feb 25 | PRAIRIE VIEW A&M      | *of/dh | 3  | 0  | 2 | 0   | 0  | 0  | 0  | 0  | 1  | 1   | 0      | 0 | 0   | 0   | 0 | 1  | 0 | 0 | .118 |
| Mar 03 | UT ARLINGTON          | *dh    | 2  | 0  | 1 | 0   | 0  | 0  | 0  | 0  | 0  | 0   | 0      | 0 | 0   | 0   | 0 | 0  | 0 | 0 | .158 |
| Mar 03 | NICHOLLS              | *of    | 3  | 0  | 0 | 0   | 0  | 0  | 0  | 0  | 0  | 0   | 0      | 0 | 0   | 0   | 1 | 0  | 0 | 0 | .136 |
| Mar 04 | NICHOLLS              | *dh    | 0  | 1  | 0 | 0   | 0  | 0  | 0  | 3  | 1  | 0   | 0      | ) | 0   | 0   | 0 | 0  | 0 | 0 | .136 |
| Mar 04 | UT ARLINGTON          | *of    | 2  | 1  | 1 | 0   | 0  | 0  | 0  | 0  | 0  | 0   | 0      | 1 | 0   | 0   | 0 | 4  | 0 | 0 | .167 |
| Mar 10 | CHARLOTTE-1           | *of    | 1  | 0  | 0 | 0   | 0  | 0  | 0  | 1  | 0  | 0   | 0      | 0 | 0   | 0   | 1 | 2  | 0 | 0 | .160 |
| Mar 11 | CHARLOTTE             | pr     | 0  | 0  | 0 | 0   | 0  | 0  | 0  | 0  | 0  | 0   | 0      | 0 | 0   | 0   | 0 | 0  | 0 | 0 | .160 |
| Mar 13 | PACIFIC               | *of    | 1  | 1  | 0 | 0   | 0  | 0  | 0  | 1  | 1  | 0   | 0      | 0 | 0   | 0   | 1 | 0  | 0 | 0 | .154 |
| Mar 14 | IOWA STATE-1          | pr     | 0  | 0  | 0 | 0   | 0  | 0  | 0  | 0  | 0  | 0   | 0      | ) | 0   | 0   | 0 | 0  | 0 | 0 | .154 |
| Mar 14 | IOWA STATE-2          | *of    | 2  | 0  | 0 | 0   | 0  | 0  | 0  | 0  | 0  | 0   | 0      | 1 | 0   | 0   | 0 | 1  | 0 | 1 | .143 |
| Mar 17 | at UTSA-1             | *of    | 1  | 0  | 0 | 0   | 0  | 0  | 0  | 0  | 0  | 0   | 0      | ) | 0   | 0   | 1 | 1  | 0 | 0 | .138 |
| Mar 17 | at UTSA-2             | pr     | 0  | 1  | 0 | 0   | 0  | 0  | 0  | 0  | 0  | 0   | 0      | ) | 0   | 0   | 0 | 0  | 0 | 0 | .138 |
| Mar 18 | at UTSA               | pr     | 0  | 0  | 0 | 0   | 0  | 0  | 0  | 0  | 0  | 0   | 0      | 0 | 0   | 0   | 0 | 0  | 0 | 0 | .138 |
| Mar 20 | at Baylor             | ph     | 1  | 0  | 0 | 0   | 0  | 0  | 0  | 0  | 0  | 0   | 0      | 0 | 0   | 0   | 1 | 0  | 0 | 0 | .133 |
| Mar 28 | TEXAS SOUTHERN-1      | of     | 2  | 1  | 1 | 0   | 0  | 0  | 0  | 0  | 1  | 0   | 0      | 0 | 0   | 0   | 0 | 1  | 0 | 0 | .156 |
| Mar 30 | at Florida Atlantic-1 | ph     | 1  | 1  | 1 | 0   | 0  | 0  | 0  | 0  | 0  | 0   | 0      | 0 | 0   | 0   | 0 | 0  | 0 | 0 | .182 |
| Mar 31 | at Florida Atlantic   | *of    | 3  | 0  | 2 | 0   | 0  | 0  | 0  | 0  | 0  | 0   | 0      | ) | 0   | 0   | 0 | 2  | 0 | 0 | .222 |
| Apr 04 | SAM HOUSTON STAT      | *of    | 3  | 1  | 0 | 0   | 0  | 0  | 0  | 0  | 0  | 0   | 0      | 0 | 0   | 0   | 0 | 2  | 0 | 0 | .205 |
| Totals |                       | 16gs   | 39 | 9  | 8 | 0   | 0  | 0  | 0  | 7  | 4  | 2   | 0      | 4 | 0   | 0   | 9 | 17 | 0 | 1 | .205 |

On base pct. .326 • Slugging pct. .205

| Year  | avq  | qp-qs | ab  | r  | h  | 2b | 3b | hr | rbi | tb | sig% | bb | hbp | 80 | qdp | ob%  | af | ah | ab-att | po | a | 9 | fid%  |
|-------|------|-------|-----|----|----|----|----|----|-----|----|------|----|-----|----|-----|------|----|----|--------|----|---|---|-------|
| 2017  | .240 | 47-31 | 100 | 16 | 24 | 0  | 2  | 0  | 3   | 28 | .280 | 6  | 2   | 23 | 1   | .296 | 0  | 0  | 10-12  | 19 | 0 | 0 | 1.000 |
| 2018  | .205 | 24-16 | 39  | 9  | 8  | 0  | 0  | 0  | 0   | 8  | .205 | 7  | 0   | 9  | 0   | .326 | 0  | 4  | 4-6    | 17 | 0 | 1 | .944  |
| TOTAL | .230 | 71-47 | 139 | 25 | 32 | 0  | 2  | 0  | 3   | 36 | .259 | 13 | 2   | 32 | 1   | .305 | 0  | 4  | 14-18  | 36 | 0 | 1 | .973  |

#GMG @MeanGreenSB @ w 1



## Lacy Gregory

## Infield

So. ► 5-5 ► R/R Kingwood, TX ► (Kingwood HS)

- Leads the team in RBI (27), doubles (7) and plate appearances (123)
- Hitting just 2-for-12 (.167) with one RBI over the team's last five games

| Date   | Opponent              | Pos    | AB  | R  | Н   | RBI | 2B | 3B | HR  | ВВ  | SB | CS | HBP SA | С | SF | GDP | K | PO | A  | E | Avg   |
|--------|-----------------------|--------|-----|----|-----|-----|----|----|-----|-----|----|----|--------|---|----|-----|---|----|----|---|-------|
| Feb 08 | at UL Monroe          | *2b    | 4   | 2  | 4   | 8   | 1  | 0  | 2   | 0   | 0  | 0  | 0      | 0 | 0  | 0   | 0 | 0  | 2  | 0 | 1.000 |
| Feb 08 | vs Central Arkansas   | *2b    | 3   | 0  | 1   | 2   | 1  | 0  | 0   | 1   | 0  | 0  | 0      | 0 | 0  | 0   | 0 | 1  | 1  | 0 | .714  |
| Feb 09 | vs UT Martin          | *dh    | 3   | 0  | 2   | 2   | 0  | 0  | 0   | 0   | 0  | 0  | 0      | 0 | 0  | 0   | 0 | 0  | 0  | 0 | .700  |
| Feb 16 | vs Bowling Green      | *2b    | 3   | 0  | 0   | 0   | 0  | 0  | 0   | - 1 | 0  | 0  | 0      | 0 | 0  | 0   | 0 | 4  | 0  | 0 | .538  |
| Feb 16 | vs Rhode Island       | *2b    | 3   | 1  | 1   | 2   | 0  | 0  | 0   | 1   | 0  | 0  | 0      | 0 | 0  | 0   | 0 | 1  | 0  | 0 | .500  |
| Feb 17 | vs Mount St. Mary's   | *2b    | 3   | 0  | 0   | 0   | 0  | 0  | 0   | 1   | 0  | 0  | 0      | 0 | 0  | 0   | 0 | 1  | 3  | 0 | .421  |
| Feb 18 | at Elon               | *2b    | 3   | 0  | 0   | 0   | 0  | 0  | 0   | 0   | 0  | 0  | 0      | 0 | 0  | 0   | 0 | 2  | 0  | 0 | .364  |
| Feb 24 | PRAIRIE VIEW A&M      | *1b    | 1   | 2  | 0   | 0   | 0  | 0  | 0   | 2   | 1  | 0  | 0      | 1 | 0  | 0   | 0 | 12 | 0  | 0 | .348  |
| Feb 24 | GRAMBLING             | *dh    | 3   | 1  | 1   | 0   | 0  | 0  | 0   | 0   | 0  | 0  | 0      | 0 | 0  | 0   | 0 | 0  | 0  | 0 | .346  |
| Feb 25 | GRAMBLING             | *dh    | 3   | 3  | 2   | 3   | 0  | 1  | - 1 | 1   | 0  | 0  | 0      | 0 | 0  | 0   | 0 | 0  | 0  | 0 | .379  |
| Feb 25 | PRAIRIE VIEW A&M      | *2b/ss | 3   | 1  | 1   | 0   | 1  | 0  | 0   | 0   | 0  | 0  | 0      | 1 | 0  | 0   | 0 | 1  | 3  | 0 | .375  |
| Mar 02 | UNIVERSITY OF TULS    | *2b    | 4   | 0  | 0   | 0   | 0  | 0  | 0   | 0   | 0  | 0  | 0      | 0 | 0  | 0   | 0 | 0  | 3  | 0 | .333  |
| Mar 03 | UT ARLINGTON          | *1b    | 3   | 0  | 1   | 0   | 1  | 0  | 0   | 0   | 0  | 0  | 0      | 0 | 0  | 0   | 0 | 4  | 0  | 0 | .333  |
| Mar 03 | NICHOLLS              | *2b    | 3   | 0  | 0   | 0   | 0  | 0  | 0   | 0   | 0  | 0  | 0      | 0 | 0  | 0   | 0 | 1  | 1  | 0 | 310   |
| Mar 04 | NICHOLLS              | *2b    | 3   | 1  | 0   | 1   | 0  | 0  | 0   | 1   | 0  | 0  | 0      | 0 | 0  | 0   | 0 | 1  | 2  | 0 | .289  |
| Mar 04 | UT ARLINGTON          | *2b    | 4   | 0  | 0   | 0   | 0  | 0  | 0   | 0   | 0  | 0  | 0      | 0 | 0  | 0   | 0 | 3  | 1  | 2 | .265  |
| Mar 10 | CHARLOTTE-1           | *dh    | 1   | 0  | 0   | 0   | 0  | 0  | 0   | 1   | 0  | 0  | 0      | 1 | 0  | 0   | 1 | 0  | 0  | 0 | .260  |
| Mar 10 | CHARLOTTE-2           | *dh    | 3   | 1  | 1   | 1   | 0  | 0  | 0   | 0   | 0  | 0  | 0      | 0 | 0  | 0   | 0 | 0  | 0  | 0 | .264  |
| Mar 11 | CHARLOTTE             | *dh    | 3   | 0  | 1   | 0   | 0  | 0  | 0   | 0   | 0  | 0  | 0      | 0 | 0  | 0   | 0 | 0  | 0  | 0 | .268  |
| Mar 13 | PACIFIC               | *dh/2b | 3   | 0  | - 1 | 1   | 0  | 0  | 0   | 0   | 0  | 0  | 0      | 0 | 1  | 0   | 1 | 0  | 0  | 0 | .271  |
| Mar 13 | UCONN                 | *2b    | 3   | 0  | 1   | 0   | 0  | 0  | 0   | 0   | 0  | 0  | 0      | 0 | 0  | 0   | 1 | 1  | 1  | 0 | .274  |
| Mar 14 | IOWA STATE-1          | *2b    | 2   | 1  | 1   | 0   | 1  | 0  | 0   | 1   | 0  | 0  | 0      | 0 | 0  | 0   | 0 | 2  | 0  | 0 | .281  |
| Mar 14 | IOWA STATE-2          | *2b    | 3   | 1  | 1   | 3   | 0  | 0  | 1   | 0   | 0  | 0  | 0      | 1 | 0  | 0   | 0 | 0  | 4  | 0 | .284  |
| Mar 17 | at UTSA-1             | *2b    | 4   | 0  | 2   | 1   | 1  | 0  | 0   | 0   | 0  | 0  | 0      | 0 | 0  | 0   | 0 | 1  | 2  | 0 | .296  |
| Mar 17 | at UTSA-2             | *2b    | 4   | 0  | 1   | 0   | 0  | 0  | 0   | 0   | 0  | 0  | 0      | 0 | 0  | 0   | 0 | 1  | 3  | 0 | .293  |
| Mar 18 | at UTSA               | *2b    | 4   | 0  | - 1 | 0   | 0  | 0  | 0   | 0   | 0  | 0  | 0      | 0 | 0  | 0   | 1 | 1  | 0  | 0 | .291  |
| Mar 20 | at Baylor             | *2b    | 3   | 0  | 0   | 0   | 0  | 0  | 0   | 0   | 0  | 0  | 0      | 0 | 0  | 0   | 1 | 2  | 1  | 0 | .280  |
| Mar 24 | LA TÉCH-1             | *2b    | 3   | 0  | 0   | 0   | 0  | 0  | 0   | 0   | 0  | 0  | 0      | 0 | 0  | 0   | 2 | 1  | 0  | 0 | .271  |
| Mar 24 | LA TECH-2             | *dh    | 3   | 1  | 2   | 1   | 0  | 0  | 1   | 0   | 0  | 0  | 0      | 0 | 0  | 0   | ō | Ö  | 0  | 0 | .284  |
| Mar 25 | LA TECH               | *2b    | 4   | 3  | 3   | 1   | 1  | 0  | 1   | 0   | 0  | 0  | 0      | 0 | 0  | 0   | 0 | 1  | 0  | 0 | .304  |
| Mar 28 | TEXAS SOUTHERN-1      | *2b    | 1   | 1  | 0   | 0   | 0  | 0  | 0   | 0   | 0  | 0  | 1      | 0 | 0  | 0   | 0 | 0  | 0  | 0 | .301  |
| Mar 30 | at Florida Atlantic-1 | *2b    | 4   | 0  | 0   | 0   | 0  | 0  | 0   | 0   | 0  | 0  | 0      | 0 | 0  | 0   | 1 | 2  | 4  | 0 | .289  |
| Mar 30 | at Florida Atlantic-2 | *2b/dh | 2   | 0  | 2   | 1   | 0  | 0  | 0   | 0   | 0  | 0  | 0      | 0 | 0  | 0   | 0 | 1  | 1  | 0 | .303  |
| Mar 31 | at Florida Atlantic   | *2b    | 3   | 0  | 0   | 0   | 0  | 0  | 0   | 0   | 0  | 0  | 1      | 0 | 0  | 1   | 0 | 4  | 1  | 0 | .294  |
| Apr 04 | SAM HOUSTON STAT      | *2b/ss | 3   | 0  | 0   | 0   | 0  | 0  | 0   | 0   | 0  | 0  | 0      | 1 | 0  | 0   | 1 | 1  | 5  | 0 | .286  |
| Totals |                       | 35gs   | 105 | 19 | 30  | 27  | 7  | 1  | 6   | 10  | 1  | 0  | 2      | 5 | 1  | 1   | 9 | 49 | 38 | 2 | .286  |

On base pct. .356 . Slugging pct. .543

| Year  | avg  | gp-ga | ab  | г  | h  | 2b | 3b | hr | rbi | tb  | alg% | bb | hbp | 80 | gdp | ob%  | af | ah | ab-att | po  | а  | 8 | fld% |
|-------|------|-------|-----|----|----|----|----|----|-----|-----|------|----|-----|----|-----|------|----|----|--------|-----|----|---|------|
| 2017  | .317 | 56-56 | 167 | 22 | 53 | 11 | 1  | 7  | 34  | 87  | .521 | 16 | 4   | 27 | 2   | .386 | 2  | 5  | 4-4    | 100 | 28 | 4 | .970 |
| 2018  | .286 | 35-35 | 105 | 19 | 30 | 7  | 1  | 6  | 27  | 57  | .543 | 10 | 2   | 9  | 1   | .356 | 1  | 5  | 1-1    | 49  | 38 | 2 | .978 |
| TOTAL | .305 | 91-91 | 272 | 41 | 83 | 18 | 2  | 13 | 61  | 144 | .529 | 26 | 6   | 36 | 3   | .375 | 3  | 10 | 5-5    | 149 | 66 | 6 | .973 |



## Lindsay Gregory

## Utility

So. ► 5-5 ► R/R Kingwood, TX ► (Kingwood HS)


- Tied for the team lead in doubles (7) and sac bunts (9)
- Started 29 straight games at shortstop for the Mean Green
- Named to the C-USA All-Freshman Team in 2017

| Date   | Opponent              | Pos    | AB | R  | Н  | RBI | 2B | 3B | HR | ВВ | SB | - | HBP S |   | SF ( |   | K  | PO | A  | E  | Avg  |
|--------|-----------------------|--------|----|----|----|-----|----|----|----|----|----|---|-------|---|------|---|----|----|----|----|------|
| Feb 08 | at UL Monroe          | *SS    | 3  | 2  | 1  | 0   | 0  | 0  | 0  | 1  | 0  | 0 | 0     | 0 | 0    | 0 | 0  | 3  | 1  | 2  | .333 |
| Feb 08 | vs Central Arkansas   | *SS    | 4  | 1  | 1  | 0   | 0  | 0  | 0  | 0  | 0  | 0 | 0     | 0 | 0    | 0 | 0  | 1  | 4  | 0  | .286 |
| Feb 09 | vs UT Martin          | *SS    | 1  | 0  | 0  | 0   | 0  | 0  | 0  | 0  | 0  | 0 | 0     | 2 | 0    | 0 | 0  | 2  | 3  | 0  | .250 |
| Feb 16 | vs Rhode Island       | *SS    | 3  | 0  | 0  | 1   | 0  | 0  | 0  | 0  | 0  | 0 | 0     | 0 | 1    | 0 | 1  | 3  | 0  | 1  | .182 |
| Feb 18 | at Elon               | *SS    | 2  | 0  | 0  | 0   | 0  | 0  | 0  | 0  | 0  | 0 | 0     | 0 | 0    | 0 | 1  | 5  | 0  | 0  | .154 |
| Feb 24 | PRAIRIE VIEW A&M      | *SS    | 3  | 0  | 1  | 0   | 0  | 0  | 0  | 0  | 0  | 1 | 0     | 0 | 0    | 0 | 0  | 0  | 3  | 0  | .188 |
| Feb 24 | GRAMBLING             | *SS    | 2  | 0  | 2  | 0   | 1  | 0  | 0  | 0  | 2  | 0 | 0     | 0 | 0    | 0 | 0  | 2  | 0  | 0  | .278 |
| Feb 25 | GRAMBLING             | *ss/dh | 3  | 1  | 1  | 3   | 0  | 1  | 0  | 0  | 0  | 0 | 0     | 0 | 0    | 0 | 1  | 1  | 2  | 0  | .286 |
| Feb 25 | PRAIRIE VIEW A&M      | *SS    | 1  | 0  | 0  | 0   | 0  | 0  | 0  | 1  | 0  | 0 | 0     | 0 | 0    | 0 | 1  | 2  | 1  | 0  | .273 |
| Mar 02 | UNIVERSITY OF TULS    | *SS    | 3  | 0  | 0  | 0   | 0  | 0  | 0  | 0  | 0  | 0 | 0     | 0 | 0    | 0 | 1  | 1  | 1  | 0  | .240 |
| Mar 03 | UT ARLINGTON          | *SS    | 2  | 0  | 1  | 0   | 0  | 0  | 0  | 0  | 0  | 0 | 0     | 0 | 0    | 0 | 0  | 1  | 1  | 0  | .259 |
| Mar 03 | NICHOLLS              | *SS    | 1  | 0  | 0  | 0   | 0  | 0  | 0  | 0  | 0  | 0 | 0     | 1 | 0    | 0 | 0  | 2  | 3  | 0  | .250 |
| Mar 04 | NICHOLLS              | *SS    | 3  | 1  | 2  | 0   | 2  | 0  | 0  | 1  | 0  | 0 | 0     | 0 | 0    | 0 | 0  | 3  | 2  | 0  | .290 |
| Mar 04 | UT ARLINGTON          | *SS    | 4  | 1  | 2  | 1   | 1  | 0  | 0  | 1  | 0  | 0 | 0     | 0 | 0    | 0 | 0  | 1  | 2  | 1  | .314 |
| Mar 10 | CHARLOTTE-1           | *SS    | 2  | 0  | 0  | Ó   | Ó  | 0  | 0  | 2  | 0  | 0 | 0     | 0 | 0    | 0 | 1  | Ó  | 1  | 0  | .297 |
| Mar 10 | CHARLOTTE-2           | *SS    | 4  | 1  | 2  | Ō   | 1  | 0  | 0  | ō  | Ō  | Ö | 0     | 0 | 0    | 0 | Ó  | 1  | 2  | 0  | .317 |
| Mar 11 | CHARLOTTE             | *SS    | 3  | Ö  | 0  | Õ   | Ó  | Õ  | 0  | Õ  | ō  | Õ | Õ     | 0 | Ō    | Õ | 1  | 1  | 2  | Õ  | .295 |
| Mar 13 | PACIFIC               | *SS    | 2  | 1  | 2  | 1   | Ŏ  | Õ  | Ö  | 1  | 1  | Ŏ | Õ     | 1 | 0    | 0 | Ó  | 0  | 3  | 0  | .326 |
| Mar 13 | UCONN                 | *SS    | 3  | Ö  | 1  | Ó   | Ō  | 0  | 0  | 0  | Ó  | Ō | Ō     | 0 | 0    | 0 | Õ  | 3  | 3  | 0  | .327 |
| Mar 14 | IOWA STATE-1          | *SS    | 3  | 0  | 0  | 0   | 0  | 0  | 0  | 0  | 0  | 0 | 0     | 1 | 0    | 0 | 1  | 4  | 1  | 0  | .308 |
| Mar 14 | IOWA STATE-2          | *SS    | 2  | 2  | 1  | 0   | 0  | 0  | 0  | 1  | 0  | 0 | 0     | 1 | 0    | 0 | Ó  | 4  | 4  | 2  | .315 |
| Mar 17 | at UTSA-1             | *SS    | 4  | 1  | 1  | 0   | 1  | 0  | 0  | 0  | 0  | 0 | 0     | 0 | 0    | 0 | 1  | 1  | 0  | 0  | .310 |
| Mar 17 | at UTSA-2             | *SS    | 3  | 1  | 1  | 0   | 0  | 0  | 0  | 1  | 0  | 0 | 0     | 0 | 0    | 0 | 0  | 0  | 1  | 0  | .311 |
| Mar 18 | at UTSA               | *SS    | 4  | 0  | 0  | 0   | 0  | 0  | 0  | 0  | 0  | 0 | 0     | 0 | 0    | 0 | 1  | 1  | 1  | 0  | .292 |
| Mar 20 | at Baylor             | *SS    | 2  | 0  | 1  | 0   | 0  | 0  | 0  | 0  | 0  | 0 | 1     | 0 | 0    | 0 | 1  | 3  | 0  | 0  | .299 |
| Mar 24 | LA TÉCH-1             | *SS    | 3  | 0  | 2  | 2   | 0  | 0  | 0  | 0  | 0  | 1 | 0     | 1 | 0    | 0 | 0  | 5  | 1  | 0  | .314 |
| Mar 24 | LA TECH-2             | *SS    | 2  | 0  | 0  | 0   | 0  | 0  | 0  | 0  | 0  | 0 | 1     | 1 | 0    | 0 | 0  | 2  | 3  | 0  | .306 |
| Mar 25 | LA TECH               | *SS    | 4  | 0  | 1  | 1   | 1  | 0  | 0  | 0  | 0  | 0 | 0     | 0 | 0    | 0 | 0  | 4  | 0  | 2  | .303 |
| Mar 28 | TEXAS SOUTHERN-1      | *SS    | 2  | 0  | 0  | 0   | 0  | 0  | 0  | 0  | 0  | 0 | 0     | 0 | 0    | 0 | 1  | 0  | 1  | 0  | .295 |
| Mar 30 | at Florida Atlantic-1 | *SS    | 2  | 0  | 1  | 0   | 0  | 0  | 0  | 1  | 0  | 0 | 0     | 1 | 0    | 0 | 0  | 1  | 1  | 1  | .300 |
| Mar 30 | at Florida Atlantic-2 | *SS    | 1  | 1  | 0  | 0   | 0  | 0  | 0  | 1  | 0  | 0 | 0     | 0 | 0    | 0 | 0  | 2  | 0  | 0  | .296 |
| Mar 31 | at Florida Atlantic   | *SS    | 3  | 1  | 0  | 0   | 0  | 0  | 0  | 1  | 0  | 0 | 0     | 0 | 0    | 0 | 0  | 0  | 2  | 0  | .286 |
| Apr 04 | SAM HOUSTON STAT      | *ss/2b | 4  | 0  | 2  | 2   | 0  | 0  | 0  | 0  | 0  | 0 | 0     | 0 | 0    | 0 | 0  | 0  | 4  | 1  | .295 |
| Totals |                       | 33gs   | 88 | 14 | 26 | 11  | 7  | 1  | 0  | 12 | 3  | 2 | 2     | 9 | 1    | 0 | 12 | 59 | 53 | 10 | .295 |

On base pct. .388 • Slugging pct. .398

| Year  | avg  | gp-ga | ab  | г  | h  | 2b | 3b | hr | rbi | tb  | alg% | bb | hbp | 80 | gdp | ob%  | af | ah | ab-att | ро  | 3   | 0  | fid% |
|-------|------|-------|-----|----|----|----|----|----|-----|-----|------|----|-----|----|-----|------|----|----|--------|-----|-----|----|------|
| 2017  | .307 | 55-54 | 163 | 19 | 50 | 10 | 0  | 3  | 22  | 69  | .423 | 13 | 5   | 24 | 0   | .374 | 1  | 11 | 9-10   | 123 | 65  | 7  | .964 |
| 2018  | .295 | 33-33 | 88  | 14 | 26 | 7  | 1  | 0  | 11  | 35  | .398 | 12 | 2   | 12 | 0   | .388 | 1  | 9  | 3-5    | 59  | 53  | 10 | .918 |
| TOTAL | .303 | 88-87 | 251 | 33 | 76 | 17 | 1  | 3  | 33  | 104 | 414  | 25 | 7   | 36 | 0   | .379 | 2  | 20 | 12-15  | 182 | 118 | 17 | .946 |

#GMG 20 @MeanGreenSB © \*\* II



## Miranda Holguin

## Utility

Fr. ▶ 5-0 ▶ R/R Cibolo, TX ▶ (Steele HS)

- Recorded her first collegiate hit, RBI and run against Texas Southern
- Appeared in 23 of the Mean Green's 35 games, including the team's last eight games

| Date<br>Feb 08 | Opponent<br>at UL Monroe | Pos<br>2b | AB | <b>R</b> 0 | <b>H</b> | RBI<br>0 | 2B<br>0 | 3B<br>0 | HR<br>0 | ВВ | SB<br>0 | CS | HBP S | AC<br>0 | SF  | GDP<br>0 | K  | PO | A  | E | Avg<br>.000 |
|----------------|--------------------------|-----------|----|------------|----------|----------|---------|---------|---------|----|---------|----|-------|---------|-----|----------|----|----|----|---|-------------|
| Feb 08         | vs Central Arkansas      | SS        | 0  | 0          | 0        | ŏ        | ň       | 0       | 0       | 0  | 0       | ň  | 0     | 0       | 0   | 0        | ň  | 0  | 0  | 2 | .000        |
| Feb 16         | vs Bowling Green         | *SS       | 3  | 0          | 0        | ŏ        | ň       | ň       | ň       | 0  | ŏ       | ň  | ň     | ñ       | ň   | ŏ        | 1  | 2  | 5  | 1 | .000        |
| Feb 16         | vs Rhode Island          | 2b        | Õ  | 0          | ň        | ő        | ň       | 0       | 0       | 0  | ő       | ň  | ő     | ñ       | 0   | 0        | ó  | 0  | 0  | 0 | .000        |
| Feb 17         | vs Mount St. Mary's      | 2b        | 0  | 0          | 0        | ŏ        | 0       | 0       | 0       | 0  | 0       | ň  | 0     | 0       | 0   | ŏ        | ň  | 0  | 2  | 0 | .000        |
| Feb 25         | GRAMBLING                | pr/2b     | 0  | 0          | 0        | o o      | 0       | 0       | 0       | 0  | 0       | 0  | 0     | 0       | ŏ   | ŏ        | ŏ  | 0  | 0  | 0 | .000        |
| Feb 25         | PRAIRIE VIEW A&M         | 2b        | 0  | 0          | 0        | ŏ        | 0       | 0       | 0       | 0  | 0       | 0  | 0     | 0       | 0   | ŏ        | 0  | 0  | ŏ  | 0 | .000        |
| Mar 04         | UT ARLINGTON             | 2b        | 0  | 0          | 0        | ŭ        | 0       | 0       | 0       | 0  | 0       | 0  | 0     | 0       | , o | ŏ        | Ů, | 0  | 1  | 0 | .000        |
| Mar 10         | CHARLOTTE-1              | *2b       | 2  | 0          | 0        | 0        | 0       | 0       | 0       | 0  | 0       | Ů, | 0     | 0       | 0   | Ů,       | 4  | 0  | 4  | 0 | .000        |
| Mar 10         |                          |           | 3  | 0          | 0        | Ü        | 0       | 0       | 0       | 0  | U       | Ü  | 0     | 0       | , o | Ü        | 0  | 2  | 4  | 0 |             |
|                | CHARLOTTE-2              | *2b       | 4  | 0          | 0        | 0        | 0       | V       | 0       | 0  | 0       | 0  | Ů,    | 0       | 0   | 0        | 0  | 3  |    | 0 | .000        |
| Mar 11         | CHARLOTTE                | *2b       | 1  | U          | 0        | U        | Ů.      | U       | U       | 0  | U       | Ü  | 0     | U       | 0   | U        | U  | 0  | 2  | 0 | .000        |
| Mar 13         | UCONN                    | 2b        | U  | U          | U        | U        | Ü       | U       | U       | U  | 0       | U  | 0     | U       | U   | 0        | U  | 1  | U  | U | .000        |
| Mar 14         | IOWA STATE-1             | 2b        | 0  | 0          | 0        | 0        | 0       | 0       | 0       | 0  | 0       | 0  | 0     | 0       | 0   | 0        | 0  | 0  | 1  | 0 | .000        |
| Mar 14         | IOWA STATE-2             | 2b        | 0  | 0          | 0        | 0        | 0       | 0       | 0       | 0  | 0       | 0  | 0     | 0       | 0   | 0        | 0  | 0  | 1  | 0 | .000        |
| Mar 18         | at UTSA                  | pr/2b     | 0  | 0          | 0        | 0        | 0       | 0       | 0       | 0  | 0       | 0  | 0     | 0       | 0   | 0        | 0  | 1  | 0  | 0 | .000        |
| Mar 24         | LA TECH-1                | 2b        | 0  | 0          | 0        | 0        | 0       | 0       | 0       | 0  | 0       | 0  | 0     | 0       | 0   | 0        | 0  | 0  | 0  | 0 | .000        |
| Mar 24         | LA TECH-2                | 2b        | 0  | 0          | 0        | 0        | 0       | 0       | 0       | 0  | 0       | 0  | 0     | 0       | 0   | 0        | 0  | 1  | 1  | 0 | .000        |
| Mar 25         | LA TECH                  | pr        | 0  | 0          | 0        | 0        | 0       | 0       | 0       | 0  | 0       | 0  | 0     | 0       | 0   | 0        | 0  | 0  | 0  | 0 | .000        |
| Mar 28         | TEXAS SOUTHERN-1         | SS        | 2  | 1          | 1        | 1        | 0       | 0       | 0       | 0  | 0       | 0  | 0     | 0       | 0   | 0        | 0  | 2  | 3  | 0 | .091        |
| Mar 30         | at Florida Atlantic-1    | 2b        | 0  | 0          | 0        | 0        | 0       | 0       | 0       | 0  | 0       | 0  | 0     | 0       | 0   | 0        | 0  | 0  | 0  | 0 | .091        |
| Mar 30         | at Florida Atlantic-2    | ph/ss     | 0  | 1          | 0        | 0        | 0       | 0       | 0       | 1  | 0       | 0  | 0     | 0       | 0   | 0        | 0  | 0  | 0  | 0 | .091        |
| Mar 31         | at Florida Atlantic      | 2b        | 0  | 0          | 0        | 0        | 0       | 0       | 0       | 0  | 0       | 0  | 0     | 0       | 0   | 0        | 0  | 0  | 0  | 0 | .091        |
| Apr 04         | SAM HOUSTON STAT         | SS        | 0  | 0          | 0        | 0        | 0       | 0       | 0       | 0  | 0       | 0  | 0     | 0       | 0   | 0        | 0  | 0  | 2  | 0 | .091        |
| Totals         |                          | 4qs       | 11 | 2          | 1        | 1        | 0       | 0       | 0       | 1  | 0       | 0  | 0     | 0       | 0   | 0        | 2  | 18 | 21 | 3 | .091        |

On base pct. .167 • Slugging pct. .091

| Year  | avg  | gp-ga | ab | г | h | 2b | 3b | hr | rbi | tb | alg% | bb | hbp | 80 | gdp | ob%  | 8f | ah | ab-att | ро | 3  | 0 | fid% |
|-------|------|-------|----|---|---|----|----|----|-----|----|------|----|-----|----|-----|------|----|----|--------|----|----|---|------|
| 2018  | .091 | 23-4  | 11 | 2 | 1 | 0  | 0  | 0  | 1   | 1  | .091 | 1  | 0   | 2  | 0   | .167 | 0  | 0  | 0-0    | 18 | 21 | 3 | .929 |
| TOTAL | .091 | 23-4  | 11 | 2 | 1 | 0  | 0  | 0  | 1   | 1  | .091 | 1  | 0   | 2  | 0   | .167 | 0  | 0  | 0-0    | 18 | 21 | 3 | .929 |



# Ally Lindsey

## Pitcher

Fr. ▶ 5-9 ▶ R/R Flower Mound, TX ▶ (Marcus HS)

- Tied her career high with four innings pitched and three strikeouts against Florida Atlantic on March 30
- District 5-6A Pitcher of the Year in 2017

| Date   | Opponent              | GS   | IP   | Н  | R  | ER | ВВ | SO | 2B | 3B | HR | WP | BK | HBP | IBB | Score | W-L | Sv | ERA   | NP |
|--------|-----------------------|------|------|----|----|----|----|----|----|----|----|----|----|-----|-----|-------|-----|----|-------|----|
| Feb 16 | vs Rhode Island       |      | 1.0  | 0  | 2  | 2  | 2  | 0  | 0  | 0  | 0  | 0  | 0  | 1   | 0   | 7-5   | 0-0 | 0  | 14.00 | 24 |
| Feb 18 | at Elon               |      | 0.0  | 1  | 0  | 0  | 1  | 0  | 0  | 0  | 0  | 0  | 0  | 1   | 0   | 1-6   | 0-0 | 0  | 14.00 | 7  |
| Feb 25 | GRAMBLING             |      | 1.0  | 1  | 0  | 0  | 0  | 0  | 0  | 0  | 0  | 1  | 0  | 0   | 0   | 14-3  | 0-0 | 0  | 7.00  | 12 |
| Feb 25 | PRAIRIE VIEW A&M      | *    | 4.0  | 1  | 0  | 0  | 2  | 2  | 1  | 0  | 0  | 0  | 0  | 1   | 0   | 3-2   | 0-0 | 0  | 2.33  | 51 |
| Mar 03 | UT ARLINGTON          |      | 1.2  | 7  | 7  | 5  | 1  | 1  | 1  | 0  | 1  | 1  | 0  | 0   | 0   | 0-10  | 0-0 | 0  | 6.39  | 56 |
| Mar 04 | NICHOLLS              | *    | 2.0  | 3  | 3  | 3  | 3  | 0  | 1  | 0  | 1  | 0  | 0  | 0   | 0   | 7-10  | 0-0 | 0  | 7.24  | 37 |
| Mar 10 | CHARLOTTE-2           |      | 0.0  | 1  | 0  | 0  | 1  | 0  | 1  | 0  | 0  | 1  | 0  | 1   | 0   | 4-7   | 0-0 | 0  | 7.24  | 7  |
| Mar 13 | PACIFIC               |      | 3.0  | 1  | 2  | 2  | 3  | 3  | 0  | 0  | 0  | 0  | 0  | 0   | 0   | 4-10  | 0-0 | 0  | 6.63  | 65 |
| Mar 17 | at UTSA-2             |      | 0.2  | 1  | 0  | 0  | 0  | 0  | 1  | 0  | 0  | 0  | 0  | 0   | 0   | 6-9   | 0-0 | 0  | 6.30  | 10 |
| Mar 25 | LA TECH               |      | 0.1  | 1  | 2  | 2  | 2  | 0  | 0  | 0  | 1  | 0  | 0  | 0   | 0   | 9-7   | 0-0 | 0  | 7.17  | 21 |
| Mar 30 | at Florida Atlantic-2 | ,000 | 4.0  | 8  | 4  | 4  | 2  | 3  | 2  | 0  | 0  | 0  | 0  | 0   | 0   | 4-12  | 0-0 | 0  | 7.13  | 87 |
| Totals |                       | 2    | 17.2 | 25 | 20 | 18 | 17 | 9  | 7  | 0  | 3  | 3  | 0  | 4   | 0   | 59-81 | 0-0 | 0  | 7.13  | 12 |

| Year  | ега  | W-I | app | ga | cg | aho | 87 | ip   | h  | г  | er | bb | 80 | 2b | 3b | hr | bf | bavg | wp | hbp | bk | əfa | sha |
|-------|------|-----|-----|----|----|-----|----|------|----|----|----|----|----|----|----|----|----|------|----|-----|----|-----|-----|
| 2018  | 7.13 | 0-0 | 11  | 2  | 0  | 0/0 | 0  | 17.2 | 25 | 20 | 18 | 17 | 9  | 7  | 0  | 3  | 99 | .329 | 3  | 4   | 0  | 1   | 1   |
| TOTAL | 7.13 | 0-0 | 11  | 2  | 0  | 0/0 | 0  | 17.2 | 25 | 20 | 18 | 17 | 9  | 7  | 0  | 3  | 99 | .329 | 3  | 4   | 0  | 1   | 1   |

#GMG 22 @MeanGreenSB ® > r



## Rhylie Makawe

## Infield


Jr. → 5-5.5 → R/R Aledo, TX → (Aledo HS)

- Leads the team in on-base percentage (.420) and hit-by-pitches (6)
- Started at 3B vs. Sam Houston after starting last 20 games at 1B
- Hit .314 in the month of March (16-for-51); hit .263 in February

| Date   | Opponent              | Pos    | AB | R   | Н  | RBI | 2B | 3B | HR | ВВ  | SB |   | HBP SA |   | SF ( |   | K  | PO  | A   | E  | Avg  |
|--------|-----------------------|--------|----|-----|----|-----|----|----|----|-----|----|---|--------|---|------|---|----|-----|-----|----|------|
| Feb 08 | at UL Monroe          | *1b    | 3  | 0   | 0  | 0   | 0  | 0  | 0  | 0   | 0  | 0 | 0      | 0 | 0    | 0 | 0  | 5   | 0   | 1  | .000 |
| Feb 08 | vs Central Arkansas   | *1b    | 2  | 0   | 1  | 1   | 0  | 0  | 0  | 1   | 0  | 0 | 0      | 0 | 0    | 0 | 0  | 8   | 0   | 0  | .200 |
| Feb 09 | vs UT Martin          | *3b    | 2  | 0   | 0  | 0   | 0  | 0  | 0  | 0   | 0  | 0 | 0      | 0 | 0    | 0 | 1  | 1   | 0   | 0  | .143 |
| Feb 16 | vs Bowling Green      | ph     | 1  | 0   | 1  | 1   | 0  | 0  | 0  | 0   | 0  | 0 | 0      | 0 | 0    | 0 | 0  | 0   | 0   | 0  | .250 |
| Feb 16 | vs Rhode Island       | *1b    | 4  | 0   | 1  | 0   | 1  | 0  | 0  | 0   | 0  | 0 | 0      | 0 | 0    | 0 | 1  | 5   | 0   | 0  | .250 |
| Feb 17 | vs Mount St. Mary's   | *1b    | 2  | 1   | 0  | 0   | 0  | 0  | 0  | 1   | 0  | 0 | 0      | 1 | 0    | 0 | 0  | 14  | 0   | 0  | .214 |
| Feb 18 | at Elon               | *1b    | 0  | 0   | 0  | 0   | 0  | 0  | 0  | - 1 | 0  | 0 | 1      | 0 | 0    | 0 | 0  | 3   | 0   | 0  | .214 |
| Feb 24 | GRAMBLING             | *3b    | 3  | 0   | 0  | 0   | 0  | 0  | 0  | 0   | 0  | 0 | 0      | 0 | 0    | 0 | 0  | 1   | 0   | 0  | .176 |
| Feb 25 | GRAMBLING             | *1b    | 2  | 2   | 2  | 1   | 1  | 0  | 0  | 1   | 0  | 0 | 0      | 0 | 0    | 0 | 0  | 8   | 0   | 0  | .263 |
| Mar 02 | UNIVERSITY OF TULS    | *1b    | 3  | 0   | 0  | 0   | Ó  | Õ  | 0  | 0   | 0  | ŏ | Õ      | 0 | 0    | Ō | 3  | 7   | 0   | 1  | .227 |
| Mar 03 | UT ARLINGTON          | 1b     | Õ  | Õ   | 0  | Õ   | ŏ  | Õ  | Õ  | 0   | Õ  | ŏ | ő      | 0 | 0    | Õ | ŏ  | 1   | 0   | 0  | .227 |
| Mar 04 | NICHOLLS              | *1b    | 4  | Õ   | 1  | Õ   | ŏ  | Õ  | 0  | Õ   | Õ  | ŏ | ŏ      | 0 | Õ    | 0 | ŏ  | 6   | 0   | 0  | .231 |
| Mar 04 | UT ARLINGTON          | *1b    | 3  | 2   | 2  | Õ   | 1  | ő  | Ö  | Õ   | Õ  | Õ | 1      | 0 | 0    | Õ | ŏ  | 10  | 2   | 0  | .276 |
| Mar 10 | CHARLOTTE-1           | *1b    | 2  | 1   | ō  | 0   | Ó  | ñ  | 0  | 1   | Ö  | ŏ | Ó      | Õ | 0    | 0 | 2  | 6   | ō   | 0  | .258 |
| Mar 10 | CHARLOTTE-2           | *1b    | 3  | ó   | 2  | 2   | ŏ  | ŏ  | Õ  | Ó   | Õ  | ŏ | ŏ      | Õ | ñ    | Õ | ō  | 7   | 1   | Ő. | .294 |
| Mar 11 | CHARLOTTE             | *1b    | 3  | Õ   | 1  | ō   | ŏ  | ő  | 0  | Õ   | ő  | ŏ | ő      | ŏ | ñ    | ñ | ŏ  | 8   | 2   | ñ  | 297  |
| Mar 13 | PACIFIC               | *1b    | 2  | ň   | Ó  | ŏ   | ŏ  | ň  | ŏ  | 1   | Õ  | ň | ő      | 0 | 0    | Õ | ŏ  | 11  | 1   | Õ  | .282 |
| Mar 13 | UCONN                 | *1b    | 5  | ň   | ñ  | ň   | ŏ  | ň  | ň  | 'n  | ŏ  | ň | ő      | 0 | n    | ň | ŏ  | 4   | ń   | ň  | .268 |
| Mar 14 | IOWA STATE-1          | *1b    | 5  | 1   | 2  | 1   | ŏ  | ň  | ŏ  | ň   | ŏ  | ŏ | ő      | 1 | 0    | Ŏ | ň  | 6   | ő   | 0  | .302 |
| Mar 14 | IOWA STATE-2          | *1b    | 2  | - 1 | 1  | 1   | ŏ  | ň  | 1  | 1   | 0  | ŏ | 0      | 0 | 0    | ň | 1  | 12  | 0   | 0  | .304 |
| Mar 17 | at UTSA-1             | *1b    | 2  | - 1 | 2  | ó   | ő  | ŏ  | ó  | 0   | ő  | ŏ | Ŏ      | 0 | 0    | 0 | ó  | 5   | 0   | 0  | .327 |
| Mar 17 | at UTSA-2             | *1b    | 3  | 4   | 2  | 4   | Ŏ  | Ö  | 0  | 0   | ŏ  | ŏ | ő      | 0 | 0    | ő | Ö  | 6   | 0   | 0  | 346  |
| Mar 18 | at UTSA               | *1b    | 3  | ,   | 0  | 0   | 0  | 0  | 0  | 0   | ő  | ŏ | 0      | 0 | 0    | 0 | 4  | 3   | 1   | 1  | .327 |
| Mar 20 | at Baylor             | *1b    | 3  | 0   | 0  | Ů,  | ŭ  | 0  | 0  | 0   | ő  | ŭ | 0      | 0 | 0    | 0 | 2  | 5   | 0   | 0  | .316 |
| Mar 24 | LA TECH-1             | *1b    | 2  | 4   | 0  | 0   | 0  | 0  | 0  | 0   |    | V | 0      | 0 | 0    | 0 | 2  | 3   | 0   | 0  | .305 |
|        |                       |        | 2  | - 0 | 0  | Ü   | ~  | U  | 0  | 0   | 0  | V | 1      | 0 | 0    | 0 | U  | _   | - 4 | 0  |      |
| Mar 24 | LA TECH-2             | *1b    | 3  | U   | U  | 0   | 0  | 0  | 0  | 0   | 0  | 0 | 0      | 0 | 0    | 0 | 0  | 9   | 1   | 0  | .290 |
| Mar 25 | LA TECH               | *1b    | 2  | _]  | 1  | 0   | 1  | 0  | 0  | 0   | 0  | 0 | 1      | 1 | 0    | 0 | 0  | 8   | 0   | 0  | .297 |
| Mar 28 | TEXAS SOUTHERN-1      | *1b/dh | 1  | 1   | 0  | 1   | 0  | 0  | 0  | ]   | 0  | 0 | 0      | 0 | 0    | 0 | Ų  | 2   | 0   | 0  | .292 |
| Mar 30 | at Florida Atlantic-1 | *1b    | 1  | 0   | 0  | 0   | 0  | 0  | 0  | 1   | 0  | 0 | 0      | 1 | 0    | 0 | 1  | 0   | 0   | 0  | .288 |
| Mar 30 | at Florida Atlantic-2 | *1b    | 2  | 0   | 2  | 2   | 0  | 0  | 0  | 0   | 0  | 0 | 1      | 0 | 0    | 0 | 0  | 6   | 0   | 0  | .309 |
| Mar 31 | at Florida Atlantic   | *1b    | 2  | 0   | 0  | 0   | 0  | 0  | 0  | 0   | 0  | 0 | 1      | 0 | 0    | 0 | 0  | 3   | _1  | 0  | .300 |
| Apr 04 | SAM HOUSTON STAT      | *3b    | 3  | 0   | _1 | 0   | 0  | 0  | 0  | 0   | 0  | 0 | 0      | 0 | 0    | 0 | 0  | 1_  | _1_ | 0  | .301 |
| Totals |                       | 30gs   | 73 | 13  | 22 | 11  | 4  | 0  | 1  | 9   | 0  | 0 | 6      | 4 | 0    | 0 | 12 | 180 | 10  | 3  | .301 |

On base pct. .420 • Slugging pct. .397

| Year  | avg  | gp-gs   | ab  | T/S | h  | 2b | 3b | hr | rbi | tb  | alg% | bb | hbp | 80 | gdp | ob%  | af | ah | ab-att | ро  | 3  | 0  | fid% |
|-------|------|---------|-----|-----|----|----|----|----|-----|-----|------|----|-----|----|-----|------|----|----|--------|-----|----|----|------|
| 2016  | .280 | 54-54   | 143 | 17  | 40 | 8  | 0  | 6  | 25  | 66  | .462 | 19 | 10  | 29 | - 1 | .397 | 2  | 8  | 4-5    | 330 | 17 | 7  | .980 |
| 2017  | .152 | 43-42   | 99  | 11  | 15 | 0  | 0  | 0  | 6   | 15  | .152 | 16 | 10  | 26 | 1   | .328 | 0  | 4  | 1-2    | 249 | 17 | 3  | .989 |
| 2018  | .301 | 32-30   | 73  | 13  | 22 | 4  | 0  | 1  | 11  | 29  | .397 | 9  | 6   | 12 | 0   | .420 | 0  | 4  | 0-0    | 180 | 10 | 3  | .984 |
| TOTAL | .244 | 129-126 | 315 | 41  | 77 | 12 | 0  | 7  | 42  | 110 | .349 | 44 | 26  | 67 | 2   | .380 | 2  | 16 | 5-7    | 759 | 44 | 13 | .984 |



## Nicole Ochotnicki

## Catcher

So. ▶ 5-8 ▶ R/R Cedar Park, TX ▶ (Vista Ridge HS)

- Tied with Lindsay Gregory for the team lead in sacrifice bunts (9)
- Started all 35 games for the Mean Green at catcher
- Hit her first home run in 24 games against FAU on March 31

| Date   | Opponent              | Pos  | AB  | R  | н   | RBI | 2B | 3B | HR | ВВ | SB | CS | HBP S | AC | SF ( | GDP | K  | PO  | Α  | E | Avg  |
|--------|-----------------------|------|-----|----|-----|-----|----|----|----|----|----|----|-------|----|------|-----|----|-----|----|---|------|
| Feb 08 | at UL Monroe          | *c   | 4   | 0  | 3   | 0   | 0  | 0  | 0  | 0  | 0  | 0  | 0     | 0  | 0    | 0   | 0  | 2   | 0  | 2 | .750 |
| Feb 08 | vs Central Arkansas   | *c   | 3   | 0  | 1   | 0   | 0  | 0  | 0  | 0  | 0  | 0  | 0     | 0  | 0    | 0   | 1  | 6   | 1  | 0 | .571 |
| Feb 09 | vs UT Martin          | *c   | 2   | 0  | 0   | 0   | 0  | 0  | 0  | 0  | 0  | 0  | 0     | 1  | 0    | 0   | 1  | 6   | 1  | 0 | 444  |
| Feb 16 | vs Bowling Green      | *C   | 3   | 0  | 1   | 0   | 0  | 0  | 0  | 0  | 0  | 0  | 0     | 1  | 0    | 0   | 0  | 10  | 0  | 0 | .417 |
| Feb 16 | vs Rhode Island       | *c   | 4   | 1  | 2   | 1   | 0  | 0  | 1  | 0  | 0  | 0  | 0     | 0  | 0    | 0   | 2  | 9   | 0  | 0 | .438 |
| Feb 17 | vs Mount St. Mary's   | *c   | 3   | 1  | 1   | 0   | 0  | 0  | 0  | 1  | 0  | 0  | 0     | 0  | 0    | 0   | 1  | 3   | 0  | 0 | .421 |
| Feb 18 | at Elon               | *c   | 3   | 0  | 0   | 0   | 0  | 0  | 0  | 0  | 0  | 0  | 0     | 0  | 0    | 0   | 0  | 5   | 0  | 0 | .364 |
| Feb 24 | PRAIRIE VIEW A&M      | *C   | 3   | 1  | 1   | 2   | 0  | 0  | 1  | 0  | 0  | 0  | 0     | 0  | 0    | 0   | 0  | 6   | 1  | 0 | .360 |
| Feb 24 | GRAMBLING             | *c   | 0   | 0  | 0   | 0   | 0  | 0  | 0  | 1  | 0  | Ō  | 0     | 2  | 0    | 0   | 0  | 14  | 0  | 0 | .360 |
| Feb 25 | GRAMBLING             | *c   | 2   | 1  | 1   | 2   | 0  | 0  | 1  | 0  | 0  | 0  | 1     | 0  | 0    | 0   | 0  | 3   | 2  | 0 | .370 |
| Feb 25 | PRAIRIE VIEW A&M      | *c   | 1   | 0  | 1   | 1   | 0  | 0  | 0  | 2  | 0  | 0  | 0     | 1  | 0    | 0   | 0  | 5   | 1  | 0 | .393 |
| Mar 02 | UNIVERSITY OF TULS    | *c   | 3   | 0  | 0   | 0   | 0  | 0  | 0  | 0  | 0  | 0  | 0     | 0  | 0    | 0   | 1  | 7   | 0  | 0 | .355 |
| Mar 03 | UT ARLINGTON          | *c   | 2   | 0  | 1   | 0   | 0  | 0  | 0  | 0  | 0  | 0  | 0     | 1  | 0    | 0   | 0  | 5   | 0  | 0 | .364 |
| Mar 03 | NICHOLLS              | *c   | 3   | 0  | 1   | 0   | 1  | 0  | 0  | 0  | 0  | 0  | 0     | 0  | 0    | 0   | 0  | 4   | 0  | 0 | .361 |
| Mar 04 | NICHOLLS              | *c   | 4   | 0  | 0   | 0   | Ó  | 0  | 0  | 0  | 0  | 0  | 0     | 0  | 0    | 0   | 2  | 6   | 1  | 0 | .325 |
| Mar 04 | UT ARLINGTON          | *c   | 4   | 0  | 2   | 1   | 0  | 0  | 0  | 0  | 0  | 0  | 1     | 0  | 0    | 0   | 1  | 2   | 0  | 0 | .341 |
| Mar 10 | CHARLOTTE-1           | *c   | 3   | 0  | 3   | Ó   | Õ  | 0  | 0  | 0  | 0  | Ö  | Ó     | 0  | 0    | 0   | Ó  | 6   | 1  | 0 | .383 |
| Mar 10 | CHARLOTTE-2           | *c   | 4   | 1  | 0   | 0   | 0  | 0  | 0  | 0  | 0  | 0  | 0     | 0  | 0    | 1   | 1  | 5   | 1  | 1 | .353 |
| Mar 11 | CHARLOTTE             | *c   | 2   | 0  | 1   | ŏ   | 1  | Õ  | Õ  | 1  | Õ  | ŏ  | ŏ     | Õ  | Õ    | 0   | Ó  | 4   | 1  | 0 | .358 |
| Mar 13 | PACIFIC               | *C   | 4   | 0  | - 1 | Ö   | Ó  | 0  | 0  | 0  | 1  | Ō  | 0     | 0  | 0    | 0   | 0  | 4   | 1  | 0 | .351 |
| Mar 13 | UCONN                 | *c   | 3   | 0  | 0   | 0   | Ō  | 0  | 0  | 0  | 0  | Ö  | 0     | 0  | 0    | 0   | 1  | 6   | 1  | 0 | .333 |
| Mar 14 | IOWA STATE-1          | *c   | 3   | 0  | 1   | 0   | 0  | 0  | 0  | 0  | 0  | 0  | 0     | 0  | 0    | 0   | 2  | 2   | 0  | 0 | .333 |
| Mar 14 | IOWA STATE-2          | *c   | 4   | 2  | 3   | 2   | 1  | Õ  | Õ  | 0  | 1  | Õ  | Õ     | Õ  | Õ    | Õ   | ō  | 1   | 0  | 0 | .358 |
| Mar 17 | at UTSA-1             | *c   | 3   | 0  | 0   | ō   | Ó  | 0  | 0  | 1  | 0  | 0  | 0     | 0  | 0    | 0   | Ō  | 7   | 0  | 0 | .343 |
| Mar 17 | at UTSA-2             | *c   | 2   | 0  | 1   | 1   | Ō  | 0  | 0  | 0  | 0  | Ö  | 0     | 0  | 1    | 0   | Ō  | 2   | 0  | 0 | .347 |
| Mar 18 | at UTSA               | *c   | 2   | 0  | 0   | 0   | 0  | 0  | 0  | 0  | 0  | 0  | 0     | 1  | 0    | 0   | 0  | 6   | 0  | 0 | .338 |
| Mar 20 | at Baylor             | *c   | 3   | 0  | 0   | 0   | 0  | 0  | 0  | 0  | 0  | 0  | 0     | 0  | 0    | 0   | 1  | 2   | 1  | 1 | .325 |
| Mar 24 | LA TECH-1             | *c   | 2   | 0  | 1   | 0   | 0  | 0  | 0  | 0  | 0  | 0  | 0     | 1  | 0    | 0   | 0  | 3   | 1  | 1 | .329 |
| Mar 24 | LA TECH-2             | *c   | 4   | 0  | 2   | 1   | Ō  | 0  | 0  | 0  | 0  | Ō  | 0     | 0  | 0    | 0   | 2  | 3   | 1  | 0 | .337 |
| Mar 25 | LA TECH               | *c   | 4   | -1 | 1   | 0   | 0  | 0  | 0  | 0  | 0  | 0  | 0     | 0  | 0    | 0   | 1  | 3   | 0  | 0 | .333 |
| Mar 28 | TEXAS SOUTHERN-1      | *c   | 4   | 1  | 1   | Õ   | Õ  | Õ  | 0  | 0  | Õ  | Õ  | Õ     | 0  | 0    | Õ   | Ó  | 8   | 2  | 0 | .330 |
| Mar 30 | at Florida Atlantic-1 | *C   | 2   | 0  | 0   | 1   | 0  | 0  | 0  | 0  | 0  | 0  | 0     | 1  | 1    | 0   | 0  | 9   | 0  | 0 | .323 |
| Mar 30 | at Florida Atlantic-2 | *c   | 2   | 0  | 0   | 0   | Ō  | 0  | 0  | 0  | 0  | Ō  | 0     | 0  | 0    | 0   | 1  | 2   | 1  | 0 | .316 |
| Mar 31 | at Florida Atlantic   | *c   | 4   | 1  | 1   | 2   | Õ  | Õ  | 1  | 0  | Ö  | Õ  | Õ     | 0  | 0    | Ö   | Ö  | 8   | 1  | 1 | .313 |
| Apr 04 | SAM HOUSTON STAT      | *c   | 3   | 0  | 1   | ō   | 0  | 0  | 0  | 1  | 0  | 0  | 0     | 0  | 0    | 0   | 0  | 3   | 0  | 1 | .314 |
| Totals |                       | 35gs | 102 | 10 | 32  | 14  | 3  | 0  | 4  | 7  | 2  | 0  | 2     | 9  | 2    | 1   | 18 | 177 | 19 | 7 | .314 |

On base pct. 363 . Slugging pct. 461

| Year  | avg  | gp-gs | ab  | r, | h  | 2b | 3b | hr | rbi | tb | alg% | bb | hbp | 80 | gdp | ob%  | af | ah | ab-att | po  | 3  | 0  | fid% |
|-------|------|-------|-----|----|----|----|----|----|-----|----|------|----|-----|----|-----|------|----|----|--------|-----|----|----|------|
| 2017  | .202 | 49-46 | 119 | 5  | 24 | 7  | 0  | 1  | 7   | 34 | .286 | 8  | 5   | 36 | - 1 | .280 | 0  | 5  | 0-1    | 167 | 24 | 4  | .979 |
| 2018  | .314 | 35-35 | 102 | 10 | 32 | 3  | 0  | 4  | 14  | 47 | .461 | 7  | 2   | 18 | 1   | .363 | 2  | 9  | 2-2    | 177 | 19 | 7  | .966 |
| TOTAL | .253 | 84-81 | 221 | 15 | 56 | 10 | 0  | 5  | 21  | 81 | .367 | 15 | 7   | 54 | 2   | .318 | 2  | 14 | 2-3    | 344 | 43 | 11 | .972 |

#GMG 24 @MeanGreenSB ® \*\* II



## Harley Perella


## Infield

Jr. → 5-5 → R/R Frisco, TX → (Heritage HS)

- One hit from reaching 100 in her career
- Started 24 of the last 26 games at the third base for the Mean Green
- Committed six errors in the last 12 games

| Date   | Opponent              | Pos  | AB | R  | H   |     | 2B | 3B | HR | BB | SB |     | HBP S |   |   | GDP | K   | PO | A  | E  | Avg  |
|--------|-----------------------|------|----|----|-----|-----|----|----|----|----|----|-----|-------|---|---|-----|-----|----|----|----|------|
| Feb 08 | at UL Monroe          | *3b  | 4  | 2  | 1   | 0   | 0  | 0  | 0  | 0  | 0  | 0   | 0     | 0 | 0 | 0   | 0   | 2  | 1  | 1  | .250 |
| Feb 08 | vs Central Arkansas   | *3b  | 2  | 0  | 0   | 0   | 0  | 0  | 0  | 0  | 0  | 0   | 0     | 0 | 0 | 0   | 0   | 0  | 0  | 0  | .167 |
| Feb 09 | vs UT Martin          | 3b   | 1  | 0  | 0   | 0   | 0  | 0  | 0  | 0  | 0  | 0   | 0     | 0 | 0 | 0   | 0   | 1  | 1  | 1  | .143 |
| Feb 16 | vs Bowling Green      | *3b  | 2  | 0  | 0   | 0   | 0  | 0  | 0  | 0  | 0  | 0   | 1     | 0 | 0 | 0   | 0   | 0  | 3  | 0  | .111 |
| Feb 16 | vs Rhode Island       | 3b   | 0  | 0  | 0   | 0   | 0  | 0  | 0  | 0  | 0  | 0   | 0     | 0 | 0 | 0   | 0   | 0  | 0  | 0  | .111 |
| Feb 17 | vs Mount St. Mary's   | *3b  | 2  | 1  | 2   | 2   | 0  | 0  | 0  | 1  | 1  | 0   | 0     | 0 | 0 | 0   | 0   | 0  | 2  | 0  | .273 |
| Feb 18 | at Elon               | *3b  | 1  | 0  | 0   | 0   | 0  | 0  | 0  | 0  | 1  | 0   | 0     | 1 | 0 | 0   | 0   | 0  | 1  | 0  | .250 |
| Feb 24 | PRAIRIE VIEW A&M      | *3b  | 2  | 0  | 0   | 0   | 0  | 0  | 0  | 0  | 0  | 0   | 0     | 0 | 0 | 0   | 0   | 0  | 2  | 1  | .214 |
| Feb 25 | GRAMBLING             | *3b  | 3  | 2  | 2   | 1   | 0  | 0  | 0  | 0  | 1  | 0   | 0     | 0 | 0 | 0   | 0   | 1  | 2  | 0  | .294 |
| Feb 25 | PRAIRIE VIEW A&M      | *3b  | 3  | 0  | 1   | 0   | 0  | 1  | 0  | 0  | 0  | 0   | 0     | 0 | 0 | 0   | 0   | 1  | 1  | 0  | .300 |
| Mar 02 | UNIVERSITY OF TULS    | *3b  | 3  | 1  | 1   | 1   | 0  | 0  | 1  | 0  | 0  | 0   | 0     | 0 | 0 | 0   | 2   | 2  | 1  | 0  | .304 |
| Mar 03 | UT ARLINGTON          | *3b  | 2  | 0  | 0   | 0   | 0  | 0  | 0  | 0  | 0  | 0   | 0     | 0 | 0 | 0   | 1   | 3  | 3  | 0  | .280 |
| Mar 03 | NICHOLLS              | *3b  | 3  | 0  | 1   | 0   | Ō  | 0  | 0  | 0  | 0  | Ō   | 0     | 0 | 0 | 0   | 1   | 1  | 4  | 0  | .286 |
| Mar 04 | NICHOLLS              | *3b  | 4  | 1  | 2   | 1   | Õ  | 0  | 1  | o. | 0  | Õ   | Ő.    | 0 | 0 | Ö   | 2   | 0  | 1  | Ö  | .312 |
| Mar 04 | UT ARLINGTON          | *3b  | 4  | 1  | 1   | Ó   | ŏ  | Õ  | 0  | Õ  | Õ  | ŏ   | ŏ     | Õ | 0 | Õ   | 1   | 2  | 1  | 1  | .306 |
| Mar 10 | CHARLOTTE-1           | *3b  | 2  | 0  | 0   | ŏ   | ŏ  | Õ  | 0  | 1  | 0  | ñ   | Õ     | 0 | 0 | Õ   | Ó   | ō  | 2  | 1  | .289 |
| Mar 10 | CHARLOTTE-2           | *3b  | 3  | 0  | 1   | Õ   | ŏ  | ŏ  | ő  | Ó  | Õ  | ŏ   | ő     | Õ | ň | ŏ   | ŏ   | 1  | 1  | 1  | .293 |
| Mar 11 | CHARLOTTE             | *3b  | 2  | Ő. | 0   | ň   | ŏ  | ň  | ŏ  | ñ  | ň  | ň   | ň     | 1 | 0 | ŏ   | ň   | Ó  | Ó  | 0  | .279 |
| Mar 13 | PACIFIC               | *3b  | 2  | 0  | 1   | ŏ   | ň  | ň  | ñ  | ň  | 1  | ň   | ŏ     | n | ň | ŏ   | 1   | 2  | 4  | ň  | .283 |
| Mar 13 | UCONN                 | *3b  | 2  | 0  | 0   | ŏ   | ŏ  | ŏ  | Ö  | 1  | ò  | ň   | ŏ     | 0 | 0 | ŏ   | 4   | 1  | ō  | ő  | .271 |
| Mar 14 | IOWA STATE-1          | *3b  | 2  | 0  | 0   | ŏ   | ŏ  | ň  | 0  | 0  | 0  | ŏ   | ů.    | 1 | 0 | ŏ   | ó   | 4  | 1  | 0  | .260 |
| Mar 14 | IOWA STATE-2          | *3b  | 2  | 0  | 0   | ŏ   | 0  | 0  | 0  | 0  | ő  | 0   | 0     | 0 | 0 | ő   | 4   | 4  | 4  | 2  | .245 |
| Mar 17 | at UTSA-1             | *3b  | 3  | 0  | 1   | 4   | 4  | 0  | 0  | 0  | 0  | , o | Ů,    | 0 | 0 | 0   | 4   |    | 4  | 2  | .250 |
|        | at UTSA-1             | *3b  | 0  | 0  | - 1 | - 1 |    | 0  | 0  | 0  | 0  | 0   | 0     | 1 | 0 | 0   | - 1 | 0  | 4  | 1  |      |
| Mar 17 |                       |      | 2  | 0  | 0   | Ü   | V  | Ü  | 0  | 0  | 0  | 4   | 0     | 1 | 0 | 0   | 1   | 0  |    | 1  | .241 |
| Mar 20 | at Baylor             | *3b  | 2  | U  | 1   | U   | U  | 0  | U  | 0  | U  | 1   | 0     | 0 | 0 | 0   | 1   | 0  | 1  | U  | .250 |
| Mar 24 | LA TÉCH-1             | *3b  | 3  |    | 1   | 1   | 0  | 0  | 1  | 0  | 0  | 0   | 0     | 0 | 0 | 0   | 0   | 2  | 1  | 1  | .254 |
| Mar 24 | LA TECH-2             | *3b  | 2  | 1  | 1   | 1.  | 0  | 0  | 0  | 0  | 0  | 0   | 1     | 0 | 0 | 0   | 1   | 1  | 3  | 0  | .262 |
| Mar 25 | LA TECH               | *3b  | 3  | 0  | - 1 | 0   | 0  | 0  | 0  | 0  | 0  | 0   | 0     | 0 | 0 | 0   | 0   | 2  | 3  | 1  | .265 |
| Mar 28 | TEXAS SOUTHERN-1      | *3b  | 2  | 0  | 0   | 0   | 0  | 0  | 0  | 0  | 1  | 0   | 0     | 0 | 0 | 0   | 0   | 0  | 0  | 0  | .257 |
| Mar 30 | at Florida Atlantic-1 | *3b  | 3  | 0  | 1   | 0   | 0  | 0  | 0  | 0  | 0  | 1   | 0     | 0 | 0 | 0   | 0   | 1  | 1  | 0  | .260 |
| Mar 30 | at Florida Atlantic-2 | *3b  | 3  | 0  | 0   | 0   | 0  | 0  | 0  | 0  | 0  | 0   | 0     | 0 | 0 | 0   | 0   | 1  | 1  | 1  | .250 |
| Mar 31 | at Florida Atlantic   | *3b  | 3  | 0  | 0   | 0   | 0  | 0  | 0  | 0  | 0  | 0   | 0     | 0 | 0 | 0   | 1   | 2  | 2  | 0  | .241 |
| Apr 04 | SAM HOUSTON STAT      | pr   | 0  | 0  | 0   | 0   | 0  | 0  | 0  | 0  | 0  | 0   | 0     | 0 | 0 | 0   | 0   | 0  | 0  | 0  | .241 |
| Totals |                       | 30gs | 79 | 10 | 19  | 8   | 1  | 1  | 3  | 3  | 5  | 2   | 2     | 4 | 0 | 0   | 15  | 28 | 46 | 12 | .241 |

| Year  | avg  | gp-ga   | ab  | r  | h  | 2b | 3b | hr | rbi | tb  | alg% | bb | hbp | 80 | gdp | ob%  | af | ah | ab-att | ро  | 3   | 0  | fid% |
|-------|------|---------|-----|----|----|----|----|----|-----|-----|------|----|-----|----|-----|------|----|----|--------|-----|-----|----|------|
| 2016  | .292 | 54-53   | 161 | 20 | 47 | 10 | 0  | 5  | 28  | 72  | .447 | 7  | 7   | 35 | 0   | .347 | 1  | 2  | 6-9    | 40  | 72  | 6  | .949 |
| 2017  | .234 | 55-51   | 141 | 16 | 33 | 9  | 1  | 4  | 23  | 56  | .397 | 9  | 9   | 38 | 0   | .317 | 2  | 2  | 6-8    | 54  | 94  | 11 | .931 |
| 2018  | .241 | 33-30   | 79  | 10 | 19 | 1  | 1  | 3  | 8   | 31  | .392 | 3  | 2   | 15 | 0   | .286 | 0  | 4  | 5-7    | 28  | 46  | 12 | .860 |
| TOTAL | .260 | 142-134 | 381 | 46 | 99 | 20 | 2  | 12 | 59  | 159 | .417 | 19 | 18  | 88 | 0   | .323 | 3  | 8  | 17-24  | 122 | 212 | 29 | .920 |



Maria Priest

Pitcher/Infield

Fr. → 5-9 → R/R Stonewall, OK → (Latta HS)

- Leads the team in saves (2), games finished (10) and HR allowed (12)
- Made 15 starts and nine relief appearances for the Mean Green
- Tied for the most saves by a freshman pitcher in program history

| Date<br>Feb 08 | Opponent<br>at UL Monroe | GS | 2.0   | H<br>10 | R<br>9 | ER<br>3 | BB  | SO<br>O | 2B<br>3 | 3B<br>0 | HR<br>0 | WP<br>0 | BK H | BP<br>0 | IBB<br>0 | Score<br>10-12 | W-L<br>0-1 | Sv<br>0 | ERA<br>10.50 | NP  |
|----------------|--------------------------|----|-------|---------|--------|---------|-----|---------|---------|---------|---------|---------|------|---------|----------|----------------|------------|---------|--------------|-----|
| Feb 08         | vs Central Arkansas      |    | 3.2   | 5       | 3      | 1       | 1   | 3       | 0       | Õ       | Ö       | ő       | Õ    | Ö       | 0        | 4-5            | 0-2        | 0       | 4.94         | _   |
| Feb 09         | vs UT Martin             |    | 2.1   | 3       | ŏ      | ò       | 0   | ŏ       | ŏ       | ŏ       | ŏ       | ŏ       | ň    | 0       | ň        | 5-2            | 0-2        | 1       | 3.50         |     |
| Feb 16         | vs Bowling Green         |    | 3.2   | 2       | 2      | ŏ       | ñ   | 2       | 0       | ň       | ŏ       | ŏ       | Ŏ    | ŏ       | ň        | 2-3            | 0-3        | 4       | 2.40         | 36  |
| Feb 16         | vs Rhode Island          | *  | 3.0   | 4       | 5      | 2       | 2   | 5       | 0       | 0       | ŏ       | 1       | 0    | 0       | 0        | 7-5            | 0-3        | - 1     | 2.86         | 72  |
|                |                          |    |       | 7       | 2      | 2       | 0   | 0       | 1       | 4       | Ü       | ,       | 0    | 0       | 0        |                |            | - 1     |              | 98  |
| Feb 17         | vs Mount St. Mary's      |    | 7.0   | ',      | 2      | 2       | 2   | 3       | 1       | 1       | U       | 0       | Ů,   | 2       | 0        | 6-2            | 1-3        | - 1     | 2.58         |     |
| Feb 24         | PRAIRIE VIEW A&M         | *  | 7.0   | 4       | 0      | 0       | 0   | b       | 1       | U       | U       | 0       | 0    | U       | 0        | 7-0            | 2-3        | 1       | 1.95         | 100 |
| Feb 25         | GRAMBLING                |    | 4.0   | /       | 3      | 2       | 1   | 3       | 0       | 0       | 1       | 0       | 0    | 1       | 0        | 14-3           | 3-3        | - 1     | 2.14         | 59  |
| Feb 25         | PRAIRIE VIEW A&M         |    | 1.0   | 0       | 0      | 0       | 0   | 1       | 0       | 0       | 0       | 0       | 0    | 0       | 0        | 3-2            | 4-3        | 1       | 2.08         | 12  |
| Mar 02         | UNIVERSITY OF TULS       | *  | 7.1   | 7       | 4      | 2       | 1   | 4       | 4       | 0       | 0       | 1       | 0    | 0       | 0        | 3-4            | 4-4        | - 1     | 2.05         | 106 |
| Mar 03         | NICHOLLS                 | *  | 6.1   | 9       | 5      | 5       | 0   | 0       | 4       | 0       | 0       | 0       | 0    | 0       | 0        | 1-6            | 4-5        | 1       | 2.51         | 70  |
| Mar 04         | NICHOLLS                 |    | 1.1   | 4       | 5      | 5       | - 1 | 1       | 0       | 0       | 1       | 1       | 0    | 0       | 0        | 7-10           | 4-6        | 1       | 3.16         | 32  |
| Mar 04         | UT ARLINGTON             | *  | 8.0   | 10      | 8      | 4       | 1   | 2       | 1       | 0       | 1       | 0       | 0    | 1       | 0        | 9-8            | 5-6        | 1       | 3.21         | 132 |
| Mar 10         | CHARLOTTE-2              | *  | 6.0   | 7       | 5      | 5       | 1   | 3       | 2       | 0       | 2       | 0       | 0    | 0       | 0        | 4-7            | 5-7        | - 1     | 3.46         | 107 |
| Mar 11         | CHARLOTTE                |    | 4.0   | 5       | 1      | 1       | 2   | 1       | 1       | 0       | 0       | 0       | 0    | 0       | 0        | 0-4            | 5-7        | 1       | 3.36         | 68  |
| Mar 13         | PACIFIC                  | *  | 4.0   | 13      | 8      | 8       | 1   | 1       | 1       | Õ       | 2       | ŏ       | 0    | 0       | 0        | 4-10           | 5-8        | 1       | 3.96         | 104 |
| Mar 14         | IOWA STATE-2             | *  | 7.0   | 8       | 6      | 4       | 3   | 1       | 3       | ŏ       | ō       | 1       | Õ    | 1       | Õ        | 9-6            | 6-8        | 1       | 3.97         | 119 |
| Mar 17         | at UTSA-2                | *  | 5.1   | 9       | 8      | 7       | 1   | 2       | 2       | Õ       | ž       | Ó       | Õ    | 1       | Ů.       | 6-9            | 6-9        | 1       | 4.30         | 76  |
| Mar 24         | LA TECH-1                |    | 1.0   | ŏ       | ŏ      | n       | 0   | ñ       | ñ       | ŏ       | ñ       | ŏ       | ň    | n       | ň        | 6-2            | 6-9        | - 1     | 4.25         | 8   |
| Mar 24         | LA TECH-2                | *  | 6.0   | 7       | 3      | 2       | 2   | 1       | 2       | 1       | ŏ       | ő       | ŏ    | n       | ň        | 4-3            | 7-9        | - 1     | 4.12         | 97  |
| Mar 25         | LA TECH                  |    | 6.2   | 6       | 2      | 4       | 2   | 2       | 4       | 0       | 4       | ŏ       | 0    | 0       | 0        | 9-7            | 8-9        | - 1     | 3.91         | 106 |
|                |                          |    |       | 4       | 6      | - 0     | 0   | 0       |         | 0       |         | 0       | 0    | Ö       | 0        | 7-0            |            | 2       |              | 33  |
| Mar 28         | TEXAS SOUTHERN-1         |    | 3.0   | 1       | Ü      | U       | U   | 2       | U       | V       | Ü       | Ü       | U    | U       | U        |                | 8-9        | 2       | 3.79         |     |
| Mar 30         | at Florida Atlantic-2    |    | 0.2   | 1       | 8      | 8       | 1   | 0       | 0       | U       | 2       | U       | 0    | U       | 0        | 4-12           | 8-10       | 2       | 4.33         | 34  |
| Apr 04         | SAM HOUSTON STAT         |    | 7.0   |         | 4      | 2       | 1   | .2      | 2       | 0       | 0       | 1_      | 0    | 0       | 0        | 3-4            | 8-11       | 2       | 4.17         | 99  |
| Totals         |                          | 15 | 107.1 | 142     | 88     | 64      | 27  | 47      | 28      | 2       | 12      | 5       | 0    | 6       | 0        | 134-126        | 8-11       | 2       | 4.17         | - 5 |

| Year  | era  | W-I  | app | ga | cg | aho | SV | ip    | h   | -: 0 | өг | bb | 80 | 2b | 3b | hr | bf  | bavg | wp | hbp | bk | afa | aha |
|-------|------|------|-----|----|----|-----|----|-------|-----|------|----|----|----|----|----|----|-----|------|----|-----|----|-----|-----|
| 2018  | 4.17 | 8-11 | 24  | 15 | 5  | 1/1 | 2  | 107.1 | 142 | 88   | 64 | 27 | 47 | 28 | 2  | 12 | 513 | .305 | 5  | 6   | 0  | 2   | 12  |
| TOTAL | 4.17 | 8-11 | 24  | 15 | 5  | 1/1 | 2  | 107.1 | 142 | 88   | 64 | 27 | 47 | 28 | 2  | 12 | 513 | .305 | 5  | 6   | 0  | 2   | 12  |

#GMG @MeanGreenSB @ w 1



Sam Rea

## First Base

Jr. ▶ 5-6 ▶ L/L Scottsdale, AZ ▶ (Phoenix College)

- Second to Hanna Rebar on the team with eight home runs
- Ranks third on the team in RBI (16)
- Started 14 of the last 15 games for the Mean Green at DH/1B

| Date   | Opponent              | Pos    | AB | R | Н  | RBI | 2B | 3B | HR | ВВ | SB  | CS |   | SAC |   | GDP | K   | РО | A | E | Avg  |
|--------|-----------------------|--------|----|---|----|-----|----|----|----|----|-----|----|---|-----|---|-----|-----|----|---|---|------|
| Feb 08 | at UL Monroe          | *dh    | 4  | 0 | 0  | U   | 0  | 0  | 0  | 0  | 0   | 0  | U | 0   | 0 | U   |     | 0  | 0 | U | .000 |
| Feb 09 | vs UT Martin          | *1b    | 3  | 1 | 1  | 2   | 0  | 0  | 1  | 0  | 0   | 0  | 0 | 0   | 0 | 0   | 1   | 9  | 0 | 0 | .143 |
| Feb 16 | vs Bowling Green      | *1b    | 3  | 0 | 0  | 0   | 0  | 0  | 0  | 1  | 0   | 0  | 0 | 0   | 0 | 0   | 2   | 10 | 0 | 0 | .100 |
| Feb 16 | vs Rhode Island       | ph     | 1  | 0 | 0  | 0   | 0  | 0  | 0  | 0  | 0   | 0  | 0 | 0   | 0 | 0   | 1   | 0  | 0 | 0 | .091 |
| Feb 17 | vs Mount St. Mary's   | ph     | 1  | 0 | 0  | 0   | 0  | 0  | 0  | 0  | 0   | 0  | 0 | 0   | 0 | 0   | 0   | 0  | 0 | 0 | .083 |
| Feb 18 | at Elon               | *dh    | 3  | 0 | 0  | 0   | 0  | 0  | 0  | 0  | 0   | 0  | 0 | 0   | 0 | 0   | - 1 | 0  | 0 | 0 | .067 |
| Feb 24 | GRAMBLING             | *1b    | 2  | 0 | 0  | 0   | 0  | 0  | 0  | 0  | 0   | 0  | 0 | 0   | 0 | 0   | 0   | 0  | 0 | 0 | .059 |
| Feb 25 | PRAIRIE VIEW A&M      | *1b    | 3  | 0 | 0  | 0   | 0  | 0  | 0  | 0  | 0   | 0  | 0 | 0   | 0 | 0   | 0   | 9  | 0 | 0 | .050 |
| Mar 03 | UT ARLINGTON          | ph     | 1  | 0 | 0  | 0   | 0  | 0  | 0  | 0  | 0   | 0  | 0 | 0   | 0 | 0   | 0   | 0  | 0 | 0 | .048 |
| Mar 03 | NICHOLLS              | *1b    | 2  | 0 | 0  | 0   | 0  | 0  | 0  | 0  | 0   | 0  | 1 | 0   | 0 | 0   | 1   | 11 | 0 | 0 | .043 |
| Mar 11 | CHARLOTTE             | ph     | 1  | 0 | 0  | 0   | 0  | 0  | 0  | 0  | 0   | 0  | 0 | 0   | 0 | 0   | 1   | 0  | 0 | 0 | .042 |
| Mar 13 | PACIFIC               | ph/dh  | 2  | 0 | 1  | 0   | 0  | 0  | 0  | 0  | 0   | 0  | 0 | 0   | 0 | 0   | 0   | 0  | 0 | 0 | .077 |
| Mar 13 | UCONN                 | *dh    | 1  | 1 | 1  | 1   | 0  | 0  | 1  | 0  | 0   | 0  | 0 | 0   | 0 | 0   | 0   | 0  | 0 | 0 | .111 |
| Mar 14 | IOWA STATE-1          | *dh    | 3  | 1 | 1  | 2   | 0  | 0  | 1  | 0  | 0   | 0  | 0 | 0   | 0 | 0   | 0   | 0  | 0 | 0 | .133 |
| Mar 14 | IOWA STATE-2          | *dh    | 3  | 0 | 2  | 1   | 0  | 0  | 0  | 0  | 1   | 0  | 0 | 0   | 0 | 0   | 0   | 0  | 0 | 0 | .182 |
| Mar 17 | at UTSA-1             | *dh    | 3  | 0 | ō  | 0   | 0  | 0  | 0  | 0  | 0   | 0  | 0 | 0   | 0 | 0   | 0   | 0  | 0 | 0 | .167 |
| Mar 17 | at UTSA-2             | *dh    | 3  | 2 | 2  | 3   | 0  | 0  | 2  | 0  | 0   | 0  | 0 | 0   | 0 | 0   | 1   | 0  | 0 | 0 | .205 |
| Mar 18 | at UTSA               | *dh    | 2  | 1 | 1  | 1   | 0  | 0  | 1  | 1  | 0   | 0  | 0 | 0   | 0 | 0   | 0   | 0  | 0 | 0 | .220 |
| Mar 20 | at Baylor             | *dh    | 2  | 0 | Ó  | Ó   | 0  | 0  | 0  | Ó  | Õ   | Õ  | Õ | ō   | Õ | Õ   | 2   | Õ  | Õ | Õ | .209 |
| Mar 24 | LA TECH-1             | *dh    | 2  | 0 | Õ  | Õ   | 0  | 0  | 0  | ō  | Õ   | 0  | 0 | 0   | Õ | Õ   | 2   | 0  | 0 | Ō | .200 |
| Mar 24 | LA TECH-2             | ph     | 1  | 0 | Õ  | Õ   | Õ  | 0  | Õ  | ŏ  | Õ   | Õ  | Õ | Õ   | Õ | Õ   | ō   | Õ  | Õ | Õ | .196 |
| Mar 25 | LA TECH               | *dh    | 4  | 1 | ž  | 5   | 0  | 0  | 1  | Õ  | 0   | 0  | 0 | 0   | Õ | Õ   | 1   | 0  | Ö | Õ | .220 |
| Mar 28 | TEXAS SOUTHERN-1      | *dh/1b | 3  | 0 | ō  | ő   | Õ  | Õ  | Ó  | Õ  | Õ   | Õ  | Õ | Õ   | Õ | ŏ   | 1   | 6  | ŏ | 1 | .208 |
| Mar 30 | at Florida Atlantic-1 | *dh    | 3  | 0 | Õ  | Õ   | 0  | 0  | Õ  | ő  | 0   | 0  | 0 | 0   | Õ | Õ   | 1   | 0  | Ö | Ó | .196 |
| Mar 30 | at Florida Atlantic-2 | *dh    | 2  | ŏ | 1  | ŏ   | ŏ  | ň  | ŏ  | ŏ  | ŏ   | ŏ  | ñ | ŏ   | ŏ | ő   | 0   | ñ  | Õ | ŏ | .207 |
| Mar 31 | at Florida Atlantic   | *dh    | 2  | ň | ó  | ŏ   | Ö  | 0  | ň  | 1  | ñ   | ñ  | ñ | o.  | ŏ | ñ   | 0   | ñ  | ő | ŏ | .200 |
| Apr 04 | SAM HOUSTON STAT      | *1b    | 3  | 1 | 1  | 1   | 0  | 0  | 1  | ó  | 0   | 0  | ñ | ŏ   | ŏ | Ů.  | 0   | 11 | ő | 1 | .206 |
| Totals | OAW HOOSTON STAT      | 21gs   | 63 | 8 | 13 | 16  | 0  | 0  | 8  | 3  | 1   | 0  | 1 | 0   | ő | 0   | 16  | 56 | 0 | 2 | .206 |
| LOGIS  |                       | 2195   | 00 | 0 | 10 | 10  | U  | U  | 0  | 0  | - 1 | U  |   | U   | U | U   | 10  | 00 | 0 | 2 | .200 |

On base pct. .254 • Slugging pct. .587

| Year  | avg  | gp-ga | ab | г | h  | 2b | 3b | hr | rbi | tb | alg% | bb | hbp | 80 | gdp | ob%  | af | ah | ab-att | po | 3 |   | fid% |
|-------|------|-------|----|---|----|----|----|----|-----|----|------|----|-----|----|-----|------|----|----|--------|----|---|---|------|
| 2018  | .206 | 27-21 | 63 | 8 | 13 | 0  | 0  | 8  | 16  | 37 | .587 | 3  | 1   | 16 | 0   | .254 | 0  | 0  | 1-1    | 56 | 0 | 2 | .966 |
| TOTAL | .206 | 27-21 | 63 | 8 | 13 | 0  | 0  | 8  | 16  | 37 | .587 | 3  | 1   | 16 | 0   | .254 | 0  | 0  | 1-1    | 56 | 0 | 2 | .966 |



## Hanna Rebar

## **Outfield**

So. ▶ 5-8 ▶ R/R San Antonio HS → (Stephen F. Austin)


- Leads the team in slugging % (.598), home runs (9) and walks (13)
- Batting 12-for-30 (.400) with runners in scoring position
- Started all 35 games for the Mean Green

| 100000           | CONTRACTOR OF THE PARTY OF THE |        | -  |    |    | 4.2.5 |    |    |    |    |    |    |       |    |      |     |     | 112 |   |   |      |
|------------------|---|--------|----|----|----|-------|----|----|----|----|----|----|-------|----|------|-----|-----|-----|---|---|------|
| Date             | Opponent  | Pos    | AB | R  | Н  | RBI   | 2B | 3B | HR | BB | SB | CS | HBP S | AC | SF C | GDP | K   | PO  | A | E | Avg  |
| Feb 08           | at UL Monroe  | *of    | 4  | 1  | 1  | 1     | 0  | 0  | 1  | 0  | 0  | 0  | 0     | 0  | 0    | 0   | 0   | 1   | 0 | 0 | .250 |
| Feb 08           | vs Central Arkansas   | *of    | 3  | 1  | 1  | 0     | 0  | 0  | 0  | 0  | 1  | 0  | 0     | 0  | 0    | 0   | 2   | 1   | 0 | 0 | .286 |
| Feb 09           | vs UT Martin  | *of    | 2  | 1  | 1  | 1     | 0  | 0  | 1  | 1  | 0  | 0  | 0     | 0  | 0    | 0   | 0   | 1   | 0 | 0 | .333 |
| Feb 16           | vs Bowling Green  | *of    | 3  | 0  | 1  | 0     | 0  | 0  | 0  | 1  | 0  | 0  | 0     | 0  | 0    | 0   | 0   | 0   | 0 | 0 | .333 |
| Feb 16           | vs Rhode Island   | *of    | 3  | 0  | 0  | Ō     | 0  | 0  | 0  | 1  | 0  | 0  | 0     | 0  | Ō    | Ō   | 1   | 0   | 0 | 0 | .267 |
| Feb 17           | vs Mount St. Mary's   | *of    | 2  | 1  | 0  | 0     | 0  | 0  | 0  | 1  | 0  | 0  | 0     | 0  | 0    | 0   | 0   | 1   | 0 | 0 | .235 |
| Feb 18           | at Elon   | *of    | 2  | 0  | 0  | Ō     | 0  | 0  | 0  | 0  | 0  | 0  | 0     | 0  | Ō    | 0   | 0   | 3   | 0 | 0 | .211 |
| Feb 24           | PRAIRIE VIEW A&M  | *dh    | 1  | 1  | 1  | 2     | 0  | 0  | 1  | 1  | 0  | 0  | 0     | 0  | 0    | 0   | 0   | 0   | 0 | 0 | .250 |
| Feb 24           | GRAMBLING   | *of    | 3  | 1  | 2  | 3     | Õ  | 0  | 1  | 0  | ŏ  | ŏ  | Ö     | 0  | ŏ    | ŏ   | Õ   | 2   | Õ | Õ | .304 |
| Feb 25           | GRAMBLING   | *of    | 3  | 1  | ō  | 1     | ŏ  | Õ  | Ó  | 0  | ŏ  | ŏ  | Õ     | 0  | ŏ    | ŏ   | ŏ   | 1   | 0 | Õ | .269 |
| Feb 25           | PRAIRIE VIEW A&M  | *dh/of | 1  | Ó  | Õ  | 1     | ŏ  | Õ  | Õ  | Õ  | ŏ  | ŏ  | ŏ     | 1  | 1    | ŏ   | ŏ   | ó   | 0 | Õ | .259 |
| Mar 02           | UNIVERSITY OF TULS  | *of    | 3  | 0  | o. | ó     | ŏ  | Õ  | Ö  | ů. | 1  | ŏ  | 0     | 0  | ó    | ŏ   | 1   | 0   | 0 | 0 | .233 |
| Mar 03           | UT ARLINGTON  | *of    | 1  | Õ  | 1  | ŏ     | ň  | Õ  | 0  | 1  | Ó  | ŏ  | 0     | 0  | ŏ    | ŏ   | Ó   | 1   | 0 | Õ | .258 |
| Mar 03           | NICHOLLS  | *of    | 3  | 1  | 1  | 1     | ŏ  | 0  | 1  | 0  | Õ  | ŏ  | Õ     | 0  | Ő.   | ŏ   | ŏ   | 1   | 0 | Õ | .265 |
| Mar 04           | NICHOLLS  | *of    | 4  | 1  | 1  | 4     | ŏ  | ŏ  | 1  | Õ  | ŏ  | ŏ  | ŏ     | Õ  | ŏ    | ŏ   | ŏ   | 1   | Õ | ő | .263 |
| Mar 04           | UT ARLINGTON  | *of    | 3  | 1  | 2  | 2     | ŏ  | ő  | 1  | 1  | ŏ  | ŏ  | Õ     | 0  | ő    | ŏ   | ŏ   | 0   | Õ | ő | .293 |
| Mar 10           | CHARLOTTE-1   | *of    | 3  | 0  | 1  | ō     | ŏ  | Ö  | 0  | 0  | ŏ  | ŏ  | Õ     | ő  | ŏ    | ŏ   | 2   | ŏ   | ŏ | ŏ | .295 |
| Mar 10           | CHARLOTTE-2   | *of/p  | 3  | 1  | 1  | 1     | 1  | ŏ  | Ö  | ő. | ŏ  | ŏ  | ŏ     | Ö  | ŏ    | ŏ   | ō   | 2   | Õ | ő | .298 |
| Mar 11           | CHARLOTTE   | *of    | 3  | Ó  | 0  | ó     | ó  | ŏ  | ŏ  | 0  | ŏ  | ŏ  | ŏ     | ŏ  | ŏ    | ŏ   | ŏ   | 2   | ŏ | ŏ | .280 |
| Mar 13           | PACIFIC   | *of    | 3  | ñ  | 3  | 2     | ŏ  | ŏ  | ŏ  | 1  | ŏ  | ŏ  | ŏ     | Ö  | ŏ    | ŏ   | ň   | 1   | ŏ | 1 | .321 |
| Mar 13           | UCONN   | *of    | 3  | ň  | ň  | ñ     | ň  | ŏ  | ŏ  | 0  | ŏ  | ŏ  | ŏ     | ŏ  | ŏ    | ŏ   | 1   | 3   | ñ | Ó | .304 |
| Mar 14           | IOWA STATE-1  | *of/p  | 3  | ň  | ŏ  | ŏ     | ŏ  | ŏ  | ŏ  | ŏ  | ŏ  | ŏ  | ŏ     | ŏ  | ŏ    | ŏ   | 1   | 1   | ŏ | ŏ | .288 |
| Mar 14           | IOWA STATE-2  | *of    | 1  | 1  | 3  | ž     | ŏ  | ŏ  | 1  | ő  | ŏ  | ŏ  | ŏ     | ő  | ő    | ŏ   | - 1 | 1   | 0 | ŏ | .317 |
| Mar 17           | at UTSA-1   | *of    | 3  | 0  | 0  | ñ     | ŏ  | ŏ  | 0  | 1  | ŏ  | ŏ  | ŏ     | Ö  | ŏ    | ŏ   | 2   | 1   | ŏ | ŏ | .303 |
| Mar 17           | at UTSA-2   | *of    | 3  | 1  | 1  | ŏ     | ŏ  | ő  | ŏ  | 0  | ŏ  | ŏ  | ő     | ŏ  | ŏ    | ŏ   | 1   | 3   | ŏ | ŏ | 304  |
| Mar 18           | at UTSA   | *of    | 3  | 0  | 1  | ŏ     | ŏ  | ő  | ő  | ő  | ŏ  | ŏ  | ŏ     | ŏ  | ő    | ŏ   | Ó   | 3   | ŏ | 1 | .306 |
| Mar 20           | at Baylor   | *of    | 3  | 0  | 0  | ŏ     | ŏ  | ŏ  | ő  | ő  | ŏ  | ŏ  | ŏ     | ő  | ő    | ŏ   | ň   | 2   | ő | ó | .293 |
| Mar 24           | LA TECH-1   | *of    | 3  | 1  | 1  | 4     | ŏ  | ő  | 1  | 0  | ŏ  | ŏ  | ő     | Ö  | ő    | Ö   | 1   | ő   | ő | ő | .295 |
| Mar 24           | LA TECH-1   | *of    | 1  | 4  | 0  | ó     | Ů, | Ö  | Ó  | 2  | ŏ  | ŏ  | ő     | 0  | ő    | 1   | 0   | 1   | 0 | ő | .291 |
| Mar 25           | LA TECH   | *of    | 2  | 4  | 1  | 4     | 0  | Ö  | 0  | 4  | ő  | ő  | Ö     | 0  | ő    | Ó   | ő   | 4   | 0 | 0 | .296 |
| Mar 28           | TEXAS SOUTHERN-1  | *of    | 4  | 0  | 0  | 4     | ŭ  | ő  | 0  | 4  | ő  | ŏ  | ő     | 0  | 0    | Ŏ   | ŭ   | 0   | 0 | 0 | .293 |
| Mar 30           | at Florida Atlantic-1   | *of    | 3  | 0  | 1  | ó     | ő  | Ö  | 0  |    | ő  | ŏ  | Ö     | 0  | ő    | Ö   | ŭ   | 3   | 0 | 0 | .294 |
| Mar 30           | at Florida Atlantic-2   | *of    | 3  | 0  | 0  | V     | Ů, | 0  | 0  | Ö  | ŏ  | ŏ  | Ö     | 0  | ő    | V   | 4   | 2   | 0 | 0 | .287 |
|                  |   |        | 2  | 0  | 2  | 0     | 0  | 0  | 0  | 0  | 0  | _  | 0     | 1  | (5)  | 0   |     | 2   | 0 | 0 |      |
| Mar 31<br>Apr 04 | at Florida Atlantic   | *of    | 2  | 0  | 2  | 0     | 0  | 0  | 0  | 0  | ~  | 0  | 200   | 0  | 0    | 0   | 1   | 2   | 0 |   | .303 |
|                  | SAM HOUSTON STAT  | *of    | 92 | 16 | 27 | 24    | 1  | 0  | 9  | 13 | 2  | 0  | 0     | 2  | 1    | 1   | 15  | 43  | 0 | 2 | .293 |
| Totals           |   | 35gs   | 92 | 10 | 21 | 24    |    | U  | 9  | 13 | 2  | U  | U     | 2  | - 12 | - L | 10  | 43  | 0 | 2 | .293 |

On base pct. .377 . Slugging pct. .598

### #8 REBAR, Hanna - 2 appearances (All games)

|       | Date<br>Mar 10<br>Mar 14<br>Totals | Opponent<br>CHARLOTT<br>IOWA STAT |       | G   | 0  | 0.1<br>0.1<br>0.2 | 0<br>0<br>0 | 0<br>0<br>0 | 0<br>0<br>0 | 0<br>0<br>0 | 0<br>1 | 2B<br>0<br>0 | 3B<br>0<br>0 | H  | R V<br>0<br>0 | 0<br>1 | 0<br>0<br>0 | 0<br>0<br>0 | 0<br>0<br>0 | Sc. 4-<br>3-<br>7- | -7 | W-L<br>0-0<br>0-0<br>0-0 | S  | 0   | 0.00<br>0.00<br>0.00 | NP<br>3<br>6 |      |
|-------|------------------------------------|-----------------------------------|-------|-----|----|-------------------|-------------|-------------|-------------|-------------|--------|--------------|--------------|----|---------------|--------|-------------|-------------|-------------|--------------------|----|--------------------------|----|-----|----------------------|--------------|------|
| Year  | 4020056                            | avg                               | gp-gs | ab  | г  | h                 | 2b          | 3b          | hr          | rb          | tb     | alg?         | 6            | bb | hbp           | 80     | gd          | р           | ob%         | af                 | ah | ab-aft                   |    | ро  | а                    | 0            | fid% |
| 2017  |                                    | .213                              | 51-46 | 122 | 19 | 26                | 3           | 0           | 5           | 20          | 44     | .36          | 1            | 21 | 2             | 36     | (           | 0           | .338        | 0                  | 3  | 3-5                      |    | 55  | 0                    | 2            | .965 |
| 2018  |                                    | .293                              | 35-35 | 92  | 16 | 27                | 1           | 0           | 9           | 24          | 55     | .598         | 8            | 13 | 0             | 15     |             | 1           | .377        | 1                  | 2  | 2-2                      |    | 43  | 0                    | 2            | .956 |
| TOTAL |                                    | .248                              | 86-81 | 214 | 35 | 53                | 4           | 0           | 14          | 44          | 99     | .46          | 3            | 34 | 2             | 51     | - 3         | 1           | .355        | 1                  | 5  | 5-7                      |    | 98  | 0                    | 4            | .961 |
| Year  |                                    | era                               | w-l   | арр | ga | cg                | aho         | 87          | Ÿ.          | ip          | h      | r            | өг           | bb | 80            | 2      | 2b          | 3b          | hr          | 1                  | bf | bavg                     | wp | hbp | b bi                 | afa          | sha  |
| 2018  |                                    | 0.00                              | 0-0   | 2   | 0  | 0                 | 0/0         | 0           |             | 0.2         | 0      | 0            | 0            | 0  | 1             |        | 0           | 0           | 0           |                    | 3  | .000                     | 1  | (   | ) (                  | 0            | 0    |
| TOTAL |                                    | 0.00                              | 0-0   | 2   | 0  | 0                 | 0/0         | 0           |             | 0.2         | 0      | 0            | 0            | 0  | 1             |        | 0           | 0           | 0           |                    | 3  | .000                     | 1  | (   | ) (                  | 0            | 0    |



## Hope Trautwein


## Pitcher

Fr. ▶ 5-11 ▶ R/R
Pflugerville, TX ▶ (Hendrickson HS)

- Leads the team in ERA (2.51), opposing BA (.258) and wins (10)
- Has 0 ER in her last 19 IP; 3-0, 23 strikeouts, 0.84 WHIP in that span
- Her 103 strikeouts are the 4th most by a freshman in program history

| Date<br>Feb 08 | Opponent<br>at UL Monroe | GS | IP<br>4.0 | Н<br>2 | R<br>3 | ER<br>3 | BB<br>4 | SO<br>1 | 2B<br>0 | 3B<br>0 | HR<br>0 | WP<br>1 | BK<br>0 | HBP<br>0 | IBB<br>0 | Score<br>10-12 | W-L<br>0-0 | Sv<br>0 | ERA<br>5.25 |                       |
|----------------|--------------------------|----|-----------|--------|--------|---------|---------|---------|---------|---------|---------|---------|---------|----------|----------|----------------|------------|---------|-------------|-----------------------|
| Feb 08         | vs Central Arkansas      | *  | 2.2       | 4      | 2      | 2       | 0       | 3       | 2       | 1       | ŏ       | Ó       | Ö       | 1        | ŏ        | 4-5            | 0-0        | Ö       | 5.25        |                       |
| Feb 09         | vs UT Martin             | *  | 4.2       | 4      | 5      | 2       | 2       | 5       | 1       | Ó       | 1       | ŏ       | ŏ       | 0        | ŏ        | 5-2            | 1-0        | Ö       | 4.32        | _                     |
| Feb 16         | vs Bowling Green         | *  | 5.1       | 5      | 1      | 1       | ō       | 7       | 3       | Õ       | Ó       | ñ       | ñ       | 0        | ŏ        | 2-3            | 1-0        | 0       | 3.36        | 88                    |
| Feb 16         | vs Rhode Island          |    | 3.0       | 3      | 1      | Ó       | 2       | A       | 2       | ň       | ŏ       | ň       | ň       | ň        | ŏ        | 7-5            | 2-0        | ñ       | 2.85        |                       |
| Feb 18         | at Elon                  | *  | 6.0       | 9      | 6      | 6       | 1       | Ä       | 2       | 1       | ŏ       | 1       | ŏ       | 2        | ŏ        | 1-6            | 2-1        | ŏ       | 3.82        |                       |
| Feb 24         | GRAMBLING                | *  | 7.0       | ž      | 1      | 1       | - 1     | 13      | ñ       | ó       | 1       | ó       | ŏ       | ñ        | ŏ        | 3-1            | 3-1        | ň       | 3.21        | 98                    |
| Feb 25         | PRAIRIE VIEW A&M         |    | 2.0       | 2      | 2      | 2       | 3       | 2       | ŏ       | ň       | 1       | ŏ       | ŏ       | 0        | ŏ        | 3-2            | 3-1        | 0       | 3.43        |                       |
| Mar 02         | UNIVERSITY OF TULS       |    | 0.2       | á      | 6      | 6       | 0       | 5       | 0       | ň       | ò       | 1       | ŏ       | 0        | ő        | 3-4            | 3-1        | ŏ       | 3.37        | 14                    |
| Mar 03         | UT ARLINGTON             | *  | 4.1       | 7      | 2      | 2       | 0       | 4       | 0       | 1       | ŏ       | 4       | ő       | 1        | 0        | 0-10           | 3-2        | 0       | 3.53        |                       |
| Mar 03         | NICHOLLS                 |    | 0.2       | 1      | 4      | 1       | 0       | 7       | 0       | 0       | 4       | 0       | ŏ       | 0        | ő        | 1-6            | 3-2        | 0       | 3.64        | 12                    |
| Mar 04         | NICHOLLS                 |    | 3.2       | į.     | 1      | 2       | 0       | 2       | 2       | V       | ,       | 0       | Ö       | 1        | 0        | 7-10           | 3-2        | 0       | 3.66        |                       |
|                |                          |    |           | 5      | 0      | 2       | 4       | 5       | 2       | V       | V       | V       | V       | 0        | - 2      |                |            | 0       |             | A STATE OF THE PARTY. |
| Mar 10         | CHARLOTTE-1              |    | 7.0       | 0      |        | 0       | 1       | 0       | 2       | U       | Ü       | Ü       | 0       | U        | 0        | 1-0            | 4-2        | U       | 3.16        |                       |
| Mar 10         | CHARLOTTE-2              |    | 0.2       | 2      | 2      | 1       | 1       | 0       | 1       | Ů,      | Ü       | Ü       | 0       | 0        | 1        | 4-7            | 4-2        | 0       | 3.25        |                       |
| Mar 11         | CHARLOTTE                | *  | 3.0       | 0      | 3      | 3       | 3       | 1       | 0       | U       | U       | Ü       | Ü       | U        | 0        | 0-4            | 4-3        | U       | 3.46        |                       |
| Mar 13         | UCONN                    |    | 7.0       |        | 2      | 2       | 2       | 5       | 0       | 0       | 0       | 0       | 0       | 0        | 0        | 1-2            | 4-4        | 0       | 3.29        |                       |
| Mar 14         | IOWA STATE-1             |    | 6.2       | 12     | /      | 6       | 2       | 2       | 3       | 1       | 1       | 0       | 0       | 1        | 0        | 3-7            | 4-5        | 0       | 3.59        |                       |
| Mar 17         | at UTSA-1                | *  | 7.0       | 1      | 2      | 2       | 0       | 5       | 3       | 0       | 0       | 1       | 0       | 1        | 0        | 4-2            | 5-5        | 0       | 3.44        | 101                   |
| Mar 17         | at UTSA-2                |    | 0.0       | 1      | 1      | 1       | 0       | 0       | 0       | 0       | 1       | 0       | 0       | 0        | 0        | 6-9            | 5-5        | 0       | 3.53        | 1                     |
| Mar 18         | at UTSA                  | *  | 7.0       | 3      | 1      | 0       | 5       | 5       | 0       | 0       | 0       | 0       | 0       | 0        | 0        | 2-1            | 6-5        | 0       | 3.23        |                       |
| Mar 20         | at Baylor                | *  | 6.0       | 7      | 2      | 0       | 3       | 2       | 1       | 0       | 0       | 0       | 0       | 0        | 1        | 0-2            | 6-6        | 0       | 3.01        | 100                   |
| Mar 24         | LA TÉCH-1                | *  | 6.0       | 7      | 2      | 0       | 3       | 3       | 2       | 0       | 0       | 1       | 0       | 1        | 0        | 6-2            | 7-6        | 0       | 2.82        |                       |
| Mar 24         | LA TECH-2                |    | 1.0       | 1      | 0      | 0       | 1       | 0       | 0       | 0       | 0       | 0       | 0       | 0        | 0        | 4-3            | 7-6        | 1       | 2.79        | 17                    |
| Mar 25         | LA TECH                  | *  | 0.0       | 2      | 3      | 3       | 0       | 0       | 1       | 0       | 1       | 0       | 0       | 1        | 0        | 9-7            | 7-6        | 1       | 3.01        | 14                    |
| Mar 28         | TEXAS SOUTHERN-1         | *  | 4.0       | 2      | 0      | 0       | 1       | 7       | 0       | 0       | 0       | 0       | 0       | 1        | 0        | 7-0            | 8-6        | 1       | 2.89        | 78                    |
| Mar 30         | at Florida Atlantic-1    | *  | 8.0       | 3      | 0      | 0       | 5       | 9       | 0       | 0       | 0       | 0       | 0       | 0        | 0        | 1-0            | 9-6        | 1       | 2.67        | 130                   |
| Mar 31         | at Florida Atlantic      | *  | 7.0       | 4      | 1      | 0       | 1       | 7       | 1       | 0       | 0       | 0       | 0       | 0        | 0        | 2-1            | 10-6       | 1       | 2.51        | 80                    |
| Totals         | ZIII                     | 18 | 114.1     | 114    | 50     | 41      | 41      | 103     | 26      | 4       | 7       | 6       | 0       | 10       | 2        | 96-113         | 10-6       | 1       | 2.51        | -                     |

| Year  | өга  | w-l  | app | gs | cg | sho | 87 | ip    | h   | r  | er | bb | 80  | 2b | 3b | hr | bf  | bavg | wp | hbp | bk | afa | aha |
|-------|------|------|-----|----|----|-----|----|-------|-----|----|----|----|-----|----|----|----|-----|------|----|-----|----|-----|-----|
| 2018  | 2.51 | 10-6 | 27  | 18 | 8  | 2/1 | 1  | 114.1 | 114 | 50 | 41 | 41 | 103 | 26 | 4  | 7  | 507 | .258 | 6  | 10  | 0  | 2   | 12  |
| TOTAL | 2.51 | 10-6 | 27  | 18 | 8  | 2/1 | 1  | 114.1 | 114 | 50 | 41 | 41 | 103 | 26 | 4  | 7  | 507 | .258 | 6  | 10  | 0  | 2   | 12  |



## Briana Valdez

## Infield

Fr. ▶ 5-4 ▶ R/R El Paso, TX ▶ (Eastlake HS)

- Recorded her first collegiate hit against Rhode Island on Feb. 16
- District 2-5A Co-MVP in 2017 and the District 2-5A Pitcher of the Year in 2016

| Date   | Opponent              | Pos   | AB | R | Н | RBI | 2B | 3B | HR | ВВ | SB | CS | HBP | SAC | SF | GDP | K | PO | A | E | Avg  |
|--------|-----------------------|-------|----|---|---|-----|----|----|----|----|----|----|-----|-----|----|-----|---|----|---|---|------|
| Feb 08 | vs Central Arkansas   | pr/3b | 1  | 0 | 0 | 0   | 0  | 0  | 0  | 0  | 0  | 0  | 0   | 0   | 0  | 0   | 0 | 0  | 0 | 0 | .000 |
| Feb 16 | vs Rhode Island       | *3b   | 2  | 2 | 1 | 0   | 0  | 0  | 0  | 1  | 0  | 0  | 0   | 0   | 0  | 0   | 0 | 0  | 2 | 0 | .333 |
| Feb 18 | at Elon               | ph    | 0  | 0 | 0 | 0   | 0  | 0  | 0  | 1  | 0  | 0  | 0   | 0   | 0  | 0   | 0 | 0  | 0 | 0 | .333 |
| Feb 24 | PRAIRIE VIEW A&M      | 3b    | 1  | 0 | 0 | 0   | 0  | 0  | 0  | 0  | 0  | 0  | 0   | 0   | 0  | 0   | 0 | 0  | 0 | 0 | .250 |
| Mar 03 | UT ARLINGTON          | ph    | 1  | 0 | 0 | 0   | 0  | 0  | 0  | 0  | 0  | 0  | 0   | 0   | 0  | 0   | 1 | 0  | 0 | 0 | .200 |
| Mar 13 | PACIFIC               | ph    | 1  | 0 | 0 | 0   | 0  | 0  | 0  | 0  | 0  | 0  | 0   | 0   | 0  | 0   | 1 | 0  | 0 | 0 | .167 |
| Mar 18 | at UTSA               | *3b   | 3  | 1 | 1 | 0   | 0  | 0  | 0  | 0  | 0  | 0  | 0   | 0   | 0  | 0   | 0 | 0  | 1 | 0 | .222 |
| Mar 28 | TEXAS SOUTHERN-1      | 3b    | 1  | 0 | 0 | 0   | 0  | 0  | 0  | 0  | 0  | 0  | 0   | 0   | 0  | 0   | 1 | 0  | 1 | 0 | .200 |
| Mar 30 | at Florida Atlantic-2 | ph    | 0  | 1 | 0 | 0   | 0  | 0  | 0  | 0  | 0  | 0  | 1   | 0   | 0  | 0   | 0 | 0  | 0 | 0 | .200 |
| Totals |                       | 2gs   | 10 | 4 | 2 | 0   | 0  | 0  | 0  | 2  | 0  | 0  | 1   | 0   | 0  | 0   | 3 | 0  | 4 | 0 | .200 |

On base pct. .385 . Slugging pct. .200

| Year  | avg  | gp-ga | ab | T <sub>S</sub> | h | 2b | 3b | hr | rbi | tb | alg% | bb | hbp | 80 | gdp | ob%  | əf | ah | ab-att | po | а | 0 | fid%  |
|-------|------|-------|----|----------------|---|----|----|----|-----|----|------|----|-----|----|-----|------|----|----|--------|----|---|---|-------|
| 2018  | .200 | 9-2   | 10 | 4              | 2 | 0  | 0  | 0  | 0   | 2  | .200 | 2  | - 1 | 3  | 0   | .385 | 0  | 0  | 0-0    | 0  | 4 | 0 | 1.000 |
| TOTAL | .200 | 9-2   | 10 | 4              | 2 | 0  | 0  | 0  | 0   | 2  | .200 | 2  | 1   | 3  | 0   | .385 | 0  | 0  | 0-0    | 0  | 4 | 0 | 1.000 |



## Kourtney Williams

## Utility

Fr. → 5-2 → R/R Keller, TX → (Keller HS)

- Snapped an 0-for-14 slump with a single against Texas Southern
- Hit her first collegiate home run against Prairie View on Feb. 24
- Member of back-to-back state champion teams at Keller

| Date<br>Feb 08 | Opponent<br>at UL Monroe | Pos       | AB | R | H | RBI | 2B | 3B | HR<br>0 | ВВ | SB<br>0 | CS | HBP SA | C | SF | GDP<br>0 | K | <b>PO</b> 0 | A  | E | Avg<br>.000 |
|----------------|--------------------------|-----------|----|---|---|-----|----|----|---------|----|---------|----|--------|---|----|----------|---|-------------|----|---|-------------|
| Feb 09         | vs UT Martin             | ph<br>*2b | 2  | 2 | 1 | 0   | ñ  | 0  | ő       | 1  | 0       | ő. | ő      | ň | ŏ  | ŏ        | ŏ | 0           | 1  | 0 | .333        |
| Feb 16         | vs Bowling Green         | *dh       | 5  | 1 | ó | ŏ   | Õ  | ő  | ŏ       | Ó  | ŏ       | ŏ  | ŏ      | ŏ | ŏ  | ŏ        | 2 | ŏ           | ó  | ŏ | .125        |
| Feb 17         | vs Mount St. Mary's      | *SS       | 3  | Ó | 1 | 1   | Õ  | 0  | ŏ       | Õ  | 0       | ő. | ő      | Õ | ŏ  | ŏ        | ō | 1           | 3  | 0 | .182        |
| Feb 18         | at Elon                  | ph        | ĭ  | ŏ | 1 | Ó   | Õ  | 0  | ŏ       | 0  | 0       | ŏ  | ŏ      | ñ | Õ  | Õ        | ŏ | ó           | Õ  | Õ | .250        |
| Feb 24         | PRAIRIE VIEW A&M         | *2b       | 3  | 1 | 2 | 1   | 0  | 0  | ĭ       | ű. | 1       | ő. | ő      | ŏ | ŏ  | ŏ        | Õ | 2           | 1  | Õ | .333        |
| Feb 24         | GRAMBLING                | *2b       | 3  | Ó | ō | ó   | 0  | 0  | Ó       | Õ  | Ó       | Õ  | ŏ      | Õ | Õ  | ŏ        | Õ | 1           | Ó  | Õ | .278        |
| Feb 25         | GRAMBLING                | *2b/ss    | 3  | 1 | Õ | 1   | 0  | 0  | Õ       | 0  | 0       | Ő. | ő      | 0 | Õ  | ŏ        | Õ | 1           | 2  | 1 | .238        |
| Mar 02         | UNIVERSITY OF TULS       |           | Õ  | 0 | Õ | Ó   | Õ  | 0  | Õ       | 1  | 1       | Õ  | ŏ      | 0 | 0  | Õ        | Õ | ó           | ō  | Ó | .238        |
| Mar 03         | UT ARLINGTON             | ph<br>*2b | 2  | Õ | Õ | Õ   | 0  | 0  | Õ       | 0  | 0       | Ő. | ő      | Õ | Õ  | Õ        | Õ | 1           | Õ  | 1 | .217        |
| Mar 04         | NICHOLLS                 | ph        | 1  | Õ | ŏ | ŏ   | Õ  | 0  | Õ       | Õ  | Õ       | Õ  | ŏ      | Õ | Õ  | ŏ        | 1 | ó           | Õ  | Ó | .208        |
| Mar 10         | CHARLOTTE-2              | ph/2b     | 1  | Õ | Õ | Õ   | 0  | 0  | Õ       | 0  | 0       | Õ. | Õ      | 0 | Õ  | Õ        | Ó | Õ           | Õ  | 0 | .200        |
| Mar 13         | PACIFIC                  | *2b       | 2  | ŏ | ŏ | ŏ   | Õ  | Õ  | ŏ       | 0  | 0       | ŏ  | ŏ      | ŏ | Õ  | ŏ        | 1 | 2           | 1  | Õ | .185        |
| Mar 13         | UCONN                    | ph        | õ  | Õ | Õ | 0   | 0  | 0  | Õ       | Õ  | 0       | Õ. | Õ      | 1 | Õ  | Ő.       | 0 | õ           | Ó  | Õ | .185        |
| Mar 20         | at Baylor                | pr        | Õ  | Õ | ŏ | ŏ   | Õ  | 0  | Õ       | Õ  | Õ       | Õ  | ŏ      | Ó | Õ  | ŏ        | Õ | Õ           | Õ  | Õ | .185        |
| Mar 24         | LA TECH-1                | ph        | Õ  | Õ | Õ | o o | 0  | 0  | Õ       | 0  | 0       | Õ. | Õ      | 1 | Õ  | o o      | Õ | Õ           | Õ  | 0 | .185        |
| Mar 24         | LA TECH-2                | ph<br>*2b | 2  | Õ | Õ | Õ   | Õ  | 0  | Õ       | 0  | 0       | Õ  | ŏ      | Ó | Õ  | Õ        | ŏ | Õ           | 2  | 1 | .172        |
| Mar 25         | LA TECH                  |           | õ  | 1 | 0 | 0   | 0  | 0  | Õ       | 0  | 0       | Õ. | ĭ      | 0 | 0  | Ő.       | 0 | Õ           | ō  | 0 | .172        |
| Mar 28         | TEXAS SOUTHERN-1         | ph<br>2b  | 2  | Ó | 1 | ŏ   | Õ  | 0  | Õ       | Õ  | Õ       | Õ  | ó      | Õ | Õ  | ŏ        | Õ | 1           | 1  | Õ | .194        |
| Mar 30         | at Florida Atlantic-2    | pr/2b     | 1  | 0 | 0 | 0   | 0  | 0  | 0       | 0  | 0       | Õ  | Õ      | 0 | 0  | Ő.       | Õ | Ó           | Ó  | 0 | .188        |
| Apr 04         | SAM HOUSTON STAT         | pr        | Ó  | 0 | Ö | Õ   | Õ  | 0  | Õ       | 0  | 0       | Õ  | Õ      | 0 | Ö  | Õ        | Õ | Õ           | Õ  | 0 | .188        |
| Totals         |                          | 9gs       | 32 | 6 | 6 | 3   | 0  | 0  | 1       | 2  | 2       | Ō  | 1      | 2 | 0  | 0        | 4 | 9           | 11 | 3 | .188        |

On base pct. .257 . Slugging pct. .281

## SITUATION RECORDS

| Score by innings | 1  | 2  | 3  | 4  | 5  | 6  | 7  | 8 | 9 | Total |
|------------------|----|----|----|----|----|----|----|---|---|-------|
| North Texas      | 22 | 25 | 17 | 29 | 26 | 21 | 7  | 5 | 0 | 152   |
| Opponents        | 23 | 12 | 19 | 20 | 28 | 25 | 26 | 4 | 1 | 158   |

| Record when          |       |                      |      |
|----------------------|-------|----------------------|------|
| Overall              | 18-17 | After 4 leading      | 11-2 |
| Conference           | 8-4   | trailing             | 1-9  |
| Non-Conference       | 10-13 | tied                 | 6-6  |
| Home games           | 11-10 | After 5 leading      | 15-3 |
| Away games           | 4-5   | trailing             | 0-11 |
| Neutral site         | 3-2   | tied                 | 2-2  |
| Day games            | 16-13 | After 6 leading      | 16-2 |
| Night games          | 2-4   | trailing             | 0-12 |
| vs Left starter      | 1-1   | tied                 | 1-1  |
| vs Right starter     | 17-16 |                      |      |
| 1-Run games          | 7-5   | Hit 0 home runs      | 3-8  |
| 2-Run games          | 4-2   | 1 home run           | 6-5  |
| 5+Run games          | 3-5   | 2+ home runs         | 9-4  |
| Extra innings        | 2-2   |                      |      |
| Shutouts             | 4-3   | Opponent 0 home runs | 12-9 |
|                      |       | 1 home run           | 5-3  |
| Scoring 0-2 runs     | 4-7   | 2+ HRs               | 1-5  |
| 3-5 runs             | 5-7   |                      |      |
| 6-9 runs             | 8-2   | Made 0 errors        | 4-5  |
| 10+ runs             | 1-1   | 1 error              | 8-8  |
| 0                    | 12.2  | 2+ errors            | 6-4  |
| Opponent 0-2 runs    | 12-2  | 0                    | 6.0  |
| 3-5 runs             | 3-5   | Opp. made 0 errors   | 6-9  |
| 6-9 runs             | 3-5   | 1 error              | 7-4  |
| 10+ runs             | 0-5   | 2+ errors            | 5-4  |
| Scored in 1st inning | 7-4   | Out-hit opponent     | 14-0 |
| Opp. scored in 1st   | 3-5   | Out-hit by opponent  | 4-15 |
| Scores first         | 12-6  | Hits are tied        | 0-2  |
| Opp. scores first    | 6-11  | This are tied        | 0 2  |
| 5 pp. 500100 11100   | ~     |                      |      |

### **Record when team scores:**

| Runs | 0   | 1   | 2   | 3   | 4   | 5   | 6   | 7   | 8   | 9   | 10+ |
|------|-----|-----|-----|-----|-----|-----|-----|-----|-----|-----|-----|
| W-L  | 0-3 | 2-3 | 2-1 | 2-3 | 2-4 | 1-0 | 2-1 | 3-1 | 0-0 | 3-0 | 1-1 |

### **Record when opponent scores:**

| Runs |  |  | 4 | 5 | 6 | 7 | 8 | 9 | 10+ |
|------|--|--|---|---|---|---|---|---|-----|
| W-L  |  |  |   |   |   |   |   |   |     |

### Record when leading after:

| ınn. | 1   | 2   | 3   | 4    | 5    | 6    |
|------|-----|-----|-----|------|------|------|
| W-L  | 6-1 | 9-2 | 9-3 | 11-2 | 15-3 | 16-2 |

### Record when trailing after:

| Inn. | 1   | 2   | 3   | 4   | 5    | 6    |
|------|-----|-----|-----|-----|------|------|
| W-L  | 3-5 | 4-5 | 2-7 | 1-9 | 0-11 | 0-12 |

### Record when tied after:

Current losing streak: 1 Longest winning streak: 5 Longest losing streak: 5

Home attendance : 4389 ( 21 dates avg = 209 ) Away attendance : 2307 ( 12 dates avg = 192 ) Total attendance: 6696 ( 33 dates avg = 202 )

#GMG @MeanGreenSB ®® n

# **TEAM ANALYSIS**

|  | 1           | vs left  |         | vsright | w/ri      | unners | w/bases | empty | w/base  | sloaded           | asl        | eadoff | fly | gnd | fly/    |
|--|-------------|----------|---------|---------|-----------|--------|---------|-------|---------|-------------------|------------|--------|-----|-----|---------|
| Player   | h ab        | avo      | h ab    | avg     | h ab      | avg    | h ab    | avg   | h ab    | CALL STATE OF THE | rch ops    | pct    | out | out | gnd     |
| 16 BLAGG, Grace  | 0 0         | .000     | 0 5     | .000    | 0 3       | .000   | 0 2     | .000  | 0 0     |                   | 0 2        | .000   | 1   | 3   | 0.3     |
| 4 CLARK, Katie   | 3 6         | .500     | 39 103  | .379    | 15 36     | .417   | 27 73   | .370  | 1 5     |                   | 20 48      | .417   | 28  | 31  | 0.9     |
| 5 GASTELO, Sally   | 0 2         |          | 12 53   | .226    | 8 33      | .242   | 4 22    | .182  | 0 2     |                   | 3 9        | .333   | 11  | 21  | 0.5     |
| 14 GERECKE, Hannah   | 1 2         | .500     | 11 46   | .239    | 3 21      | .143   | 9 27    | .333  | 0 0     |                   | 2 8        | .250   | 15  | 12  | 1.2     |
|  | 0 2         |          |         | .216    | 3 15      | .200   | 5 24    | .208  | 0 0     | Re                | 9 16       | .563   | 6   | 17  | 0.4     |
| 0GRAHMANN, Camille   |             |          |         |         |           |        |         |       |         |                   |            |        |     |     |         |
| 6 GREGORY, Lacy  | 2 6         |          | 28 99   | . 283   | 18 51     | .353   | 12 54   | .222  | 2 6     |                   | 12 24      | .500   | 34  | 34  | 1.0     |
| 2 GREGORY, Lindsay   | 2 7         |          | 24 81   | . 296   | 11 38     | .289   | 15 50   | .300  | 1 2     |                   | 7 18       | .389   | 35  | 23  | 1.5     |
| 9 HOLGUIN, Miranda   | 0 1         | .000     | 1 10    | .100    | 1 3       | .333   | 0 8     | .000  | 0 1     | .000              | 1 4        | .250   | 4   | 2   | 2.0     |
| 21 MAKAWE, Rhylie  | 1 4         | .250     | 21 69   | .304    | 14 38     | .368   | 8 35    | .229  | 1 4     | . 250             | 9 22       | .409   | 21  | 22  | 1.0     |
| 11 OCHOTNICKI, Nicole  | 2 8         | .250     | 30 94   | .319    | 16 50     | .320   | 16 52   | .308  | 0 3     | .000              | 8 16       | .500   | 26  | 35  | 0.7     |
| 3 PERELLA, Harley  | 2 4         |          | 17 75   | .227    | 7 41      | .171   | 12 38   | .316  | 1 5     |                   | 6 15       | .400   | 23  | 25  | 0.9     |
| 18 REA, Sam  | 2 5         |          | 11 58   | .190    | 7 34      | .206   | 6 29    | .207  | 1 2     |                   | 5 12       | .417   | 13  | 19  | 0.7     |
|  |             |          | 27 89   | .303    | 16 43     | .372   | 11 49   | .224  | 2 5     |                   | 12 25      | .480   | 31  | 19  |         |
| 8 REBAR, Hanna   |             |          |         |         |           |        |         |       |         |                   |            |        |     |     | 1.6     |
| 17 VALDEZ, Briana  | 0 0         |          | 2 10    | .200    | 1 1       | 1.000  | 1 9     | .111  | 0 0     |                   | 2 4        | .500   | 0   | 4   | 0.0     |
| 15 WILLIAMS, Kourtney  | 0 3         |          | 6 29    | .207    | 3 21      | .143   | 3 11    | .273  | 0 4     |                   | 3 8        | .375   | 11  | 12  | 0.9     |
| Totals   | 15 53       | .283     | 237 858 | .276    | 123 428   | .287   | 129 483 | .267  | 9 39    | .231              | 99 231     | .429   | 259 | 279 | 0.9     |
| Opponents  | 0 0         | .000     | 281 986 | .285    | 143 503   | .284   | 138 483 | .286  | 10 28   | .357              | 80 238     | .336   | 262 | 278 | 0.9     |
|  | 1           | Ì        | w/r     | unners  | w/runne   | ron3rd |         | 39    | l a     | success           | 2- rnrs    |        |     |     |         |
|  | ping        | thitting | inscori | ingpos  | and L     | T2 out | with    | 2outs | adv     | runners           | out adv    | rnra   | rch | rch |         |
| Player   | h ab        |          | h ab    | avg     | rbi ops   | pct    | h ab    | avg   | adv ops | pct               | rbi w/out  | lob    | err | fc  | kl      |
| 16 BLAGG, Grace  | 0 3         | .000     | 0 3     | .000    | 0 0       | .000   | 0 2     | .000  | 2 4     | _                 | 0 2        |        | 0   | 0   | 1       |
|  | 1 1         | 1.000    | 11 23   | .478    | 4 6       | .667   | 13 29   | .448  | 25 44   |                   | 5 9        |        | 4   | 5   | 3       |
| 4 CLARK, Katie   | - 18        |          |         |         |           |        |         |       |         |                   |            |        |     |     |         |
| 5 GASTELO, Sally   | 1 9         |          | 5 22    | .227    | 2 6       | .333   | 6 23    | .261  | 12 34   |                   | 5 2        |        | 1   | 4   | 1       |
| 14 GERECKE, Hannah   | 1 2         |          | 1 13    | .077    | 0 1       | .000   | 4 18    | .222  | 12 26   |                   | 1 1        | 10     | 2   | 3   | 5       |
| 0GRAHMANN, Camille   | 1 2         |          | 2 11    | .182    | 0 1       | .000   | 2 14    | .143  | 8 20    |                   | 0 4        | 11     | 2   | - 1 | 5       |
| 6 GREGORY, Lacy  | 0 0         | .000     | 13 35   | .371    | 5 8       | .625   | 8 43    | .186  | 31 60   | .517              | 9 11       | 29     | 5   | - 1 | 2       |
| 2 GREGORY, Lindsay   | 0 0         | .000     | 6 25    | .240    | 3 8       | .375   | 9 25    | .360  | 22 48   | .458              | 5 13       | 13     | 2   | - 1 | 4       |
| 9 HOLGUIN, Miranda   | 0 0         |          | 1 2     | .500    | 1 2       | .500   | 0 2     | .000  | 2 3     |                   | 0 0        |        | 2   | 0   | 0       |
| 21 MAKAWE, Rhylie  | 1 1         | 1.000    | 8 20    | .400    | 3 3       | 1.000  | 8 26    | .308  | 24 46   |                   | 5 6        |        | ō   | 3   | 4       |
|  | 15.         |          | 10 29   | .345    | 3 8       | .375   | 10 33   | .303  | 37 64   |                   | 7 16       |        | 2   | 6   | 3       |
| 11 OCHOTNICKI, Nicole  | 0 0         |          |         |         |           |        |         |       |         |                   |            |        |     |     | 2       |
| 3 PERELLA, Harley  | 0 0         | //       | 6 29    | .207    | 0 2       | .000   | 7 30    | .233  | 16 46   |                   | 4 8        |        | 1   | 4   | 2       |
| 18 REA, Sam  | 1 6         |          | 5 21    | .238    | 2 3       | .667   | 3 22    | .136  | 15 36   |                   | 3 3        |        | 2   | 5   | 6       |
| 8 REBAR, Hanna   | 0 0         |          | 12 30   | .400    | 5 10      | .500   | 10 32   | .313  | 23 48   |                   | 3 4        |        | 3   | 1   | 5       |
| 17 VALDEZ, Briana  | 0 2         | .000     | 0 0     | .000    | 0 0       | .000   | 0 0     | .000  | 3 3     | 1.000             | 0 0        | 0      | 1   | 0   | 1       |
| 15 WILLIAMS, Kourtney  | 1 4         | .250     | 2 15    | .133    | 1 2       | .500   | 3 13    | .231  | 12 24   | .500              | 2 5        | 17     | - 1 | 4   | 1       |
| Totals   | 7 30        |          | 82 278  | .295    | 29 60     | .483   | 83 312  | .266  | 244 506 | 0.00              | 49 84      | 216    | 28  | 38  | 43      |
| Opponents  | 6 28        |          | 97 349  | .278    | 32 68     | .471   | 92 335  | .275  | 262 565 |                   | 62 76      |        | 34  | 27  | 48      |
| AND  |             | o 000 a. |         |         |           |        |         |       |         | K Selection.      |            |        |     |     |         |
|  | 1<br>100 mm | vs left  |         | vsright | 500       | unners | w/bases | empty |         | sleadoff          | with       | 2 outs |     | gnd |         |
| Player   | h ab        |          | h ab    | avg     | h ab      | avg    | h ab    | avg   | rch ops | pct               | h ab       | avg    | out | out | and gdp |
| 12LINDSEY, Ally  | 9 22        |          | 16 54   | . 296   | 15 42     | .357   | 10 34   | .294  | 8 17    |                   | 13 31      | .419   | 23  |     | 1.2 0   |
| 20 PRIEST, Maria   | 38 133      | .286     | 104 332 | .313    | 75 242    | .310   | 67 223  | .300  | 37 106  | .349              | 37 150     | .247   | 88  | 178 | 0.5 0   |
| 8 REBAR, Hanna   | 0 (         |          | 0 3     | .000    | 0 3       | .000   | 0 0     | .000  | 0 0     |                   | 0 3        | .000   | 0   |     | 0.0     |
| 7TRAUTWEIN, Hope   | 51 156      |          | 63 286  | .220    | 53 216    | .245   | 61 226  | 270   | 35 115  |                   | 42 151     | .278   | 151 |     | 1.9 0   |
| Totals   | 98 311      |          | 183 675 | .271    | 143 503   | .284   | 138 483 | .286  | 80 238  |                   | 92 335     | .275   | 262 | 278 |         |
| Opponents  | 28 133      |          |         | .288    | 123 428   | .287   | 129 483 | .267  | 99 231  | .429              | 83 312     | .266   | 259 | 279 |         |
| A Control of the Cont |             | 36       |         |         |           |        |         |       |         |                   |            |        |     |     |         |
| Player   | app gs      | ip/app   |         | *r/g    | *er/g *bb |        |         | *2b/g |         |                   | o/g *go/g  | *bf/g  |     | att | pct     |
| 12LINDSEY, Ally  | 11 2        | 1.6      |         | 7.92    | 7.13 6.   |        |         | 2.77  | 0.00    |                   | 9.11 7.53  | 39.23  |     |     | .750    |
| 20 PRIEST, Maria   | 24 15       | 4.4      | 7 9.26  | 5.74    | 4.17 1.   | 76 3.0 | 07 1.7  | 1.83  | 0.13    | 0.78              | 5.74 11.61 | 33.46  | 12  | 14  | .857    |
| 8 REBAR, Hanna   | 2 0         | 0.33     |         | 0.00    | 0.00 0.0  |        |         | 0.00  | 0.00    |                   | 0.00 21.00 | 31.50  |     |     | .000    |
| 7 TRAUTWEIN, Hope  | 27 18       | 4.2      |         | 3.06    | 2.51 2.   |        |         | 1.59  |         |                   | 9.24 4.84  | 31.04  |     |     | .786    |
| Totals   | 35 35       | 6.8      |         | 4.61    | 3.59 2.4  |        |         | 1.78  | 0.17    |                   | 7.64 8.11  | 32.72  |     |     | .813    |
|  |             |          |         |         |           |        |         |       |         |                   |            |        |     |     |         |
| Opponents  | 35 35       | 6.6      | 7.58    | 4.57    | 3.79 2.   | 38 4.  | 30 1.8  | 0.99  | 0.12    | 1.23              | 7.79 8.39  | 31.95  | 35  | 43  | .814    |
|  |             |          |         |         |           |        |         |       |         |                   |            |        |     |     |         |

# **MISCELLANEOUS STATS**

Longest Winning Streak......11 games February 9-23, 2014 Longest Losing Streak ......14 games (twice) Feb. 16-March 6, 2007 April 13-May 7, 2016 Largest Margin of Victory......18 runs vs. Prairie View A&M, 18-0 Largest Margin of Defeat ......14 runs vs. Middle Tennessee (4/18/2004) Longest Game Played (innings) ...... 13 vs. Trov (5/9/08) Home Runs In One Inning......3 last vs. Iowa State (3/14/18) in the fourth inning Most Hits In A Doubleheader ...... 31 vs. Northwestern State (4/2/08) Most Doubles In A Doubleheader ...... 10 vs. Northwestern State (4/2/08) Back-to-Back Triples In a Single Game Middle Tennessee (4/14/06)

#### Home Run in First Hit of Season

Susan Waters vs. Texas A&M (2/4/04) Jessica Lynn vs. UTA (3/17/09) Caitlin Grimes vs. Sam Houston (2/11/12) Sarah McGann vs. Memphis (2/9/13) Taylor Schoblocher vs. Texas Southern (2/6/15) Kelli Schkade at Arizona (2/12/16) Hanna Rebar vs. UMass Lowell (2/12/17)

Hanna Rebar at Louisiana Monroe (2/8/18)

#### Most Home Runs In A Single Game

4; vs. James Madison; Feb. 7, 2014 4; vs. Austin Peay; March 3, 2012 4; at Western Kentucky; April 19, 2009 4; at Middle Tennessee; Apr 16, 2005 4; vs Louisiana-Monroe; Feb 24, 2006 4; at Florida Atlantic; Mar 25, 2007 4; Northern Colorado; Mar 27, 2004

#### Lead-off Game with Home Run

Katya Muller, five times Mariza Martinez vs. Texas State (2/10/08) Mariza Martinez vs. FIU (3/29/09) Brooke Foster vs. Baylor (2/24/13) Brooke Foster at Texas Tech (3/28/14) Brooke Foster at UTEP (3/30/14) Kelli Schkade vs. Southern Miss (3/14/15) Kat Strunk vs. UTEP (5/3/15) Kelli Schkade, seven times Katie Clark at UTSA (3/17/18)

### Inside The Park Home Run

Stephanie Cranmer vs. New Mexico State (4/30/05) at Denia Park Stephanie Cranmer vs. Western Kentucky (5/8/05) at Denia Park Karly Williams vs. Troy (3/16/13) at Lovelace Stadium

#### Pinch-Hit Home Run

Christen Jonse vs. Louisiana-Monroe (3/11/07) Christen Jonse vs. Central Arkansas (3/21/07) Jessica Lynn vs. UTA (3/17/09) Caitlin Grimes vs. FIU (3/28/09) Taylor Schoblocher vs. Troy (3/16/13) Jackie Miller vs. Middle Tennessee (4/20/13)

Kristina Fowler vs. Louisiana Monroe (3/1/06) Ashley Lail vs. South Alabama (3/13/09) Ashley Lail vs. Troy (4/11/09) Ashley Kirk/Lauren Poole vs. Troy (4/11) Ashley Kirk vs. ULM (4/27/13) Ashley Kirk vs. ULM (4/29/13)

Katya Muller vs. Sam Houston State (2/12/06)

#### **Grand Slams**

Rebecca Waters vs. UTSA (3/19/08) Lisa Johnson vs. Baylor (3/31/09) Rebecca Waters vs. Colorado State (2/20/10) Rebecca Waters vs. Troy (4/17/10) Mallory Cantler vs. Baylor (3/16/11) Lisa Johnson vs. Austin Peay (3/3/12) Dani Hoff vs. Middle Tennessee (3/18/12) Jordan Terry vs. WKU (3/23/13) Brooke Foster vs. Middle Tennessee (4/21/13) Taylor Schoblocher vs. UTA (4/30/13) Brooke Foster vs. Tulsa (5/4/14) Kat Strunk at Marshall (4/4/15) Brooke Foster vs. UTEP (5/3/15)

Hanna Rebar vs. Nicholls (3/4/18) Two Home Runs In A Single Games Christen Jonse vs. Central Arkansas (3/21/07) Katya Muller, three times Kelei Walker, twice Susan Waters, eight times Jonna Williams vs. St. Mary's College (3/31/06) Jennifer Smith vs. ULL (4/26/09) Mallory Cantler, twice Maddelyn Fraley vs. UTSA (2/25/11) Mariza Martinez vs. FAU (4/9/11) Caitlin Grimes, twice Ashley McCarroll, twice Brooke Foster vs. FIU (3/25/12) Taylor Schoblocher vs. Troy (3/17/13) Jordan Terry vs. WKU (3/23/13) Kat Strunk vs. UTSA (3/15/14)

Kelli Schkade vs. Nebraska-Omaha (2/12/16) Lindsay Gregory at Texas Tech (3/5/17) Lacy Gregory at Louisiana Monroe (2/8/18) Sally Gastelo vs. UT Arlington (3/4/18) Katie Clark at UTSA (3/17/18) Sam Rea at UTSA (3/1718)

### Four-Hit Single-Game Performances

Stephanie Cranmer, twice Monica Garcia vs. Texas A&M-CC (2/16/07) Katya Muller, four times Mariza Martinez vs. UC Riverside (2/28/10) Lisa Johnson, twice Brooke Foster, twice Taylor Schoblocher, three times Kelli Schkade, twice Karley Williams vs. UTSA (3/12/16) Harley Perella vs. Georgia Tech (4/10/16) Lindsay Gregory vs. Southern Miss (4/9/17) Lacy Gregory at Louisiana Monroe (2/8/18) Katie Clark vs. LA Tech (3/24/18)

#GMG 34 @MeanGreenSB

# 2018 HITTING SUPERLATIVES

| Battingavg 1. 4CLARK,Katie 2. 11OCHOTNICKI,Nicole 3. 21MAKAWE,Rhylie 4. 2GREGORY,Lindsay 5. 8REBAR,Hanna | .385<br>.314<br>.301<br>.295<br>.293    | Sluggingpct 1. 8REBAR, Hanna 2. 18 REA, Sam 3. 4CLARK, Katie 4. 6GREGORY, Lacy 5. 110CHOTNICKI, Nicole    | .598<br>.587<br>.569<br>.543<br>.461 | Onbase pct 1. 21 MAKAWE, Rhylie 2. 4 CLARK, Katie 3. 2GREGORY, Lindsay 4. 8 REBAR, Hanna 5. 110 CHOTNICKI, Nicole | .420<br>.397<br>.388<br>.377<br>.363 |
|--|---|---|--------------------------------------|---|--------------------------------------|
| Runsscored 1. 4CLARK,Katie 2. 6GREGORY,Lacy 3. 8REBAR,Hanna 4. 2GREGORY,Lindsay 5. 21MAKAWE,Rhylie       | 24<br>19<br>16<br>14                    | Hits 1. 4CLARK, Katie 2. 110CHOTNICKI, Nicole 3. 6GREGORY, Lacy 4. 8REBAR, Hanna 5. 2GREGORY, Lindsay     | 42<br>32<br>30<br>27<br>26           | Runsbatted in 1. 6GREGORY, Lacy 2. 8REBAR, Hanna 3. 18 REA, Sam 4. 110CHOTNICKI, Nicole 4CLARK, Katie             | 27<br>24<br>16<br>14                 |
| Doubles  1. 2GREGORY, Lindsay 6GREGORY, Lacy 3. 21 MAKAWE, Rhylie 5GASTELO, Sally 5. 3 tied at           | 7<br>7<br>4<br>4<br>3                   | Triples  1. 2GREGORY, Lindsay 3PERELLA, Harley 6GREGORY, Lacy 4CLARK, Katie                               | 1<br>1<br>1<br>1                     | Homeruns 1. 8REBAR, Hanna 2. 18 REA, Sam 3. 6GREGORY, Lacy 4. 4CLARK, Katie 5. 11OCHOTNICKI, Nicole               | 9<br>8<br>6<br>5<br>4                |
| Totabases 1. 4CLARK,Katie 2. 6GREGORY,Lacy 3. 8REBAR,Hanna 4. 11OCHOTNICKI,Nicole 5. 18 REA, Sam         | 62<br>57<br>55<br>47<br>37              | Walks 1. 8REBAR, Hanna 2. 2GREGORY, Lindsay 3. 6GREGORY, Lacy 4. 21 MAKAWE, Rhylie 5. 2 tied at           | 13<br>12<br>10<br>9<br>7             | Hitby pitch  1. 21 MAKAWE, Rhylie  2. 6 GREGORY, Lacy 110 CHOTNICKI, Nicole 3 PERELLA, Harley 2 GREGORY, Lindsay  | 6<br>2<br>2<br>2<br>2                |
| Sacbunts 1. 2GREGORY,Lindsay 110CHOTNICKI,Nicole 3. 6GREGORY,Lacy 4. 3 tied at                           | 9<br>9<br>5<br>4                        | Sacflies 1. 4CLARK, Katie 2. 110CHOTNICKI, Nicole 3. 8REBAR, Hanna 2GREGORY, Lindsay 6GREGORY, Lacy       | 3<br>2<br>1<br>1                     | Stolerbases 1. 4CLARK,Katie 2. 3PERELLA,Harley 3. 0GRAHMANN,Camille 4. 2GREGORY,Lindsay 5. 4 tied at              | 12<br>5<br>4<br>3<br>2               |
| Earnedrunavg 1. 7TRAUTWEIN, Hope 2. 20 PRIEST, Maria 3. 12 LINDSEY, Ally                                 | 2.51<br>4.17<br>7.13                    | Opposingbatavg 1. 7TRAUTWEIN, Hope 2. 20PRIEST, Maria 3. 12LINDSEY, Ally                                  | .258<br>.305<br>.329                 | Won-losspct 1. 7TRAUTWEIN, Hope 2. 20PRIEST, Maria 3. 12LINDSEY, Ally   | .625<br>.421<br>.000                 |
| Wins  1. 7TRAUTWEIN, Hope 2. 20 PRIEST, Maria  | 10<br>8                                 | Losses 1. 20 PRIEST, Maria 2. 7TRAUTWEIN, Hope  | 11<br>6                              | Saves 1. 20 PRIEST, Maria 2. 7TRAUTWEIN, Hope   | 2                                    |
| Inningspitched  1. 7TRAUTWEIN, Hope  2. 20 PRIEST, Maria  3. 12 LINDSEY, Ally                            | 114.1<br>107.1<br>17.2                  | Battersstruckout 1. 7TRAUTWEIN, Hope 2. 20PRIEST, Maria 3. 12LINDSEY, Ally 4. 8REBAR, Hanna               | 103<br>47<br>9<br>1                  | Appearances 1. 7TRAUTWEIN, Hope 2. 20 PRIEST, Maria 3. 12 LINDSEY, Ally 4. 8REBAR, Hanna                          | 27<br>24<br>11<br>2                  |
| Fieldingpct  1. 4CLARK,Katie 17VALDEZ,Briana 16BLAGG,Grace 4. 21MAKAWE,Rhylie 5. 6GREGORY,Lacy           | 1.000<br>1.000<br>1.000<br>.984<br>.978 | Chances 1. 110CHOTNICKI,Nicole 2. 21MAKAWE,Rhylie 3. 2GREGORY,Lindsay 4. 6GREGORY,Lacy 5. 3PERELLA,Harley | 203<br>193<br>122<br>89<br>86        | Putouts 1. 21 MAKAWE, Rhylie 2. 11 OCHOTNICKI, Nicole 3. 2GREGORY, Lindsay 4. 18 REA, Sam 5. 6GREGORY, Lacy       | 180<br>177<br>59<br>56<br>49         |
| Assists 1. 2GREGORY,Lindsay 2. 3PERELLA,Harley 3. 20PRIEST,Maria 4. 6GREGORY,Lacy 5. 9HOLGUIN,Miranda    | 53<br>46<br>45<br>38<br>21              | Errors 1. 3PERELLA, Harley 2. 2GREGORY, Lindsay 3. 11OCHOTNICKI, Nicole 4. 3 tied at                      | 12<br>10<br>7<br>3                   | Fieldingdoubleplays 1. 21 MAKAWE, Rhylie 2. 3 PERELLA, Harley 3. 6 GREGORY, Lacy 4. 4 tied at                     | 5<br>4<br>2<br>1                     |
| @MeanGreenSB ® > F   |   | 35  |                                      |   | #GMG                                 |