

NORTH TEXAS SOFTBALL

Communications Assistant (Softball contact): Josh Yonis

Phone: (817) 899-6499 • Email: josh.yonis@unt.edu

Website: MeanGreenSports.com • Facebook: Faceb

GAME 35

2018 SCHEDULE

Overall: 18-16 • C-USA: 8-4

DATE OPPONENT TIME/RESULT 2/8 UL Monroe! L, 12-10 2/8 Central Arkansas! L, 5-4 2/9 TennMartin! W, 5-2 2/16 Bowling Green # L, 3-2 (9) 2/16 Rhode Island # W, 7-5 2/17 Mount St. Mary's # W, 6-2 2/18 Elon # L, 6-1 2/24 Prairie View A&M % W, 7-0 2/24 Grambling % W, 3-1
2/8 Central Arkansas ! L, 5-4 2/9 TennMartin ! W, 5-2 2/16 Bowling Green # L, 3-2 (9) 2/16 Rhode Island # W, 7-5 2/17 Mount St. Mary's # W, 6-2 2/18 Elon # L, 6-1 2/24 Prairie View A&M % W, 7-0
2/16 Bowling Green # L, 3-2 (9) 2/16 Rhode Island # W, 7-5 2/17 Mount St. Mary's # W, 6-2 2/18 Elon # L, 6-1 2/24 Prairie View A&M % W, 7-0
2/16 Bowling Green # L, 3-2 (9) 2/16 Rhode Island # W, 7-5 2/17 Mount St. Mary's # W, 6-2 2/18 Elon # L, 6-1 2/24 Prairie View A&M % W, 7-0
2/16 Rhode Island # W, 7-5 2/17 Mount St. Mary's # W, 6-2 2/18 Elon # L, 6-1 2/24 Prairie View A&M % W, 7-0
2/17 Mount St. Mary's # W, 6-2 2/18 Elon # L, 6-1 2/24 Prairie View A&M % W, 7-0
2/18 Elon # L, 6-1 2/24 Prairie View A&M % W, 7-0
2/24 Prairie View A&M % W, 7-0
2/25 Grambling % W, 14-3 (5)
2/25 Prairie View A&M % W, 3-2
3/2 Tulsa ^ L, 4-3 (8)
3/3 UT Arlington ^ L, 10-0 (6)
3/3 Nicholls ^ L, 6-1
3/4 Nicholls ^ L, 10-7
3/4 UT Arlington ^ W, 9-8 (8) 3/10 Charlotte * W, 1-0/L, 7-4
3/10 Charlotte * W, 1-0/L, 7-4 3/11 Charlotte * L, 4-0
3/13 Pacific L, 10-4
3/13 UConn L, 2-1
3/14 Iowa State L, 7-3/W, 9-6
3/17 UT San Antonio * W, 4-2/L, 9-6
3/18 UT San Antonio * W, 2-1
3/20 #12 Baylor L, 2-0
3/24 LA Tech * W, 6-2/W, 4-3
3/25 LA Tech * W, 9-7
3/28 Texas Southern W, 7-0
3/30 FAU * W, 1-0/L, 12-4
3/31 FAU * W, 2-1
4/4 Sam Houston State 6:00 p.m.
4/7 Mississippi Valley State 1/3:00 p.m.
4/8 Mississippi Valley State Noon
4/11 Houston Baptist 6:00 p.m.
4/14 UTEP * 2/4:00 p.m.
4/15 UTEP * 2:00 p.m. 4/18 Abilene Christian 6:00 p.m.
4/18 Abilene Christian 6:00 p.m. 4/21 Florida International * 1/3:00 p.m.
4/22 Florida International * Noon
4/25 Oklahoma 6:00 p.m.
4/28 Southern Mississippi * 1/3:00 p.m.
4/29 Southern Mississippi * 1:00 p.m.
5/5 UAB * 1/3:00 p.m.
5/6 UAB * Noon
5/10 Conference USA Tournament Begins

Bold denotes home game

- * Conference USA game
- ! Mardi Gras Classic
- # Elon Softball Classic
- % Schutt Invitational
- ^ North Texas Invitational

ALL GAME TIMES ARE CENTRAL

0





North Texas vs. Sam Houston State



vs. Sam Houston State Date April 4 | 6 p.m. Series......SHSU leads 8-4 Venue......Lovelace Stadium Location....Denton, Texas BroadcastC-USA TV Live StatsStatBroadcast Live Tweets ...@MeanGreenSB



PREVIEW

North Texas returns home for a mid-week tilt against Sam Houston State at 6 p.m. Wednesday at Lovelace Stadium in Denton, Texas.

The Mean Green are coming off a 2-1 series victory over Florida Atlantic in Boca Raton, Fla. Hope Trautwein pitched a pair of complete games and extended her streak of not allowing an earned run to 19 innings.

Nicole Ochotnicki had the gamewinning sac fly in game one and her two-run home run in the fifth inning of game three led North Texas to a 2-1 victory in the series finale.

The Mean Green are 4-8 all-time against SHSU and split the last two meetings in the 2016 North Texas Invitational. UNT won game one 5-2, but dropped the second 5-4.

NORTH TEXAS STORYLINES

CHICKS DIG THE LONG BALL

Through 34 games, North Texas has hit 40 home runs and rank 11th in Division I with 1.18 home runs per game.

The squad is currently on pace for 62 home runs, which would break the previous program record of 52.

In games one and two against FAU, North Texas was held without a home run in back-to-back games for just the fourth time all season.

Sam Rea and Hanna Rebar rank in the top-60 nationally at 0.27 and 0.26 home runs per game, respectively.

A NEW HOPE

Freshman pitcher Hope Trautwein has found her footing as the ace of the Mean Green pitching staff over the last month.

She currently hasn't allowed an earned run over 19 innings and went 2-0 with an unblemished ERA and one extra base hit allowed against FAU.

Trautwein leads the team in ERA (2.51), opposing BA (.258), wins (10), innings pitched (114.1), appearances (27) and starts (18).

Over her last eight appearances, she's 5-1 with a 0.54 ERA and 33 strikeouts over 39 innings pitched.

BY THE NUMBERS

1.18

With 40 home runs through 34 games, North Texas ranks 11th in Division I in home runs per game.

7

North Texas already has seven players with multiple home runs, topping last season's total of six. Lacy Gregory, Harley Perella and Hanna Rebar are among those who fit the bill for both years.

.478

Through 34 games, Katie Clark has been the epitome of the team's goal to manufacture runs, hitting 11-for-23 with runners in scoring position.

1

Junior third baseman Harley Perella needs just one hit to reach 100 career hits.

3

Head coach Tracey Kee is just three wins shy of becoming the 32nd active coach with 800 career wins.

43

The Mean Green lead C-USA with 43 sacrifice hits. Lindsay Gregory and Nicole Ochotnicki pace the team with nine sac bunts apiece, while Katie Clark's three sac flies lead the team.

MARCH MADNESS

March was kind to junior Rhylie Makawe, who hit .314 (16-for-51) over 22 games in the month after batting just .263 in her first nine games.

In the team's 12 C-USA games in March, she led the team in batting average (.345) and on-base percentage (.457).

The team leader in OBP (.424), Makawe recorded a .426 OBP in March with 16 hits, five walks, five HBP and three sac bunts.

She single-game career highs in runs (two) and home runs (one), and tied single-game season highs in hits (two) and RBI (two).

CONFERENCE LEADERS

The Mean Green top Conference USA in multiple offensive statistical categories including home runs (40), total bases (406), and sacrific hits (43).

CLIMBING THE LADDER

North Texas head coach Tracey Kee currently sits at No. 32 among active Division I coaches with 797 career wins under her belt. In 2018, the Mean Green will face off against nine coaches in the top 60 for active wins.

PRESEASON HONOR

Sophomore Lacy Gregory was named one of 16 players on Conference USA's Preseason All-Conference Team.

Gregory earned C-USA All-Freshman honors in 2017, batting .317 with 53 hits, seven home runs and team highs in doubles (11) and RBI (34).

It marks the second year in a row that a North Texas softball player has garnered preseason all-conference honors after former Mean Green star Kelli Schkade was named Preseason All-C-USA in 2017.

Florida Atlantic's Emily Lochten was named the Preseason Player of the Year and Florida International's Shannon Saile was named the Preseason Pitcher of the Year.

EIGHT IS GREAT

North Texas was picked to finish eighth in the league standings, behind Western Kentucky and just ahead of Southern Mississippi. Louisiana Tech, the reigning conference tournament champion, was selected as the preseason favorite with four first-place votes.

2018 Preseason Poll

- 1. Louisiana Tech (4)
- 2. FIU (7)
- 3. Florida Atlantic
- 4. Charlotte
- 5. Marshall
- 6. UAB
- 7. WKU
- 8. North Texas
- 9. Southern Miss
- 10. UTSA
- 11. Middle Tennessee
- 12. UTEP

NEW KIDS ON THE BLOCK

North Texas' 2018 roster features nine new faces, including six signees, two junior college transfers and one Division I transfer.

FRESHMEN

Miranda Holguin, Utility Ally Lindsey, Pitcher Maria Priest, Infield/Pitcher Hope Trautwein, Pitcher Briana Valdez, Infield Kourtney Williams, Utility

TRANSFERS

Katie Clark, Outfield (Stephen F. Austin) Sally Gastelo, Outfield (Arizona Western) Sam Rea, First Base (Phoenix College)

TOURNAMENT TEAMS

Head coach Tracey Kee is a firm believer in building a program through a tough schedule and the 2018 slate epitomizes that belief.

The Mean Green will face the two-time defending national champion Oklahoma Sooners on April 25, and has games scheduled versus three other NCAA tournament teams from a year ago: Baylor, Louisiana Tech and Tulsa.

LOOKING FORWARD

- The Mean Green go back on the road for a three-game series at Mississippi Valley State on April 7 & 8.
- North Texas returns home for a mid-week tilt against Houston Baptist at 6 p.m. on April 11.
- The Mean Green return to the road for a three-game series at UTEP on April 14 & 15.

NORTH TEXAS MEDIA SERVICES

Who to contact:

Josh Yonis: 940-369-8329 (Office) 817-899-6499 (Cell)

817-899-6499 (Cell) E-mail: josh.yonis@unt.edu

Eric Capper: 940-565-2476 (Office)

940-367-0727 (Cell) E-mail: eric.capper@unt.edu

Practice Coverage

Media must contact Josh Yonis 24 hours prior to view, film or photograph practices.

Credentials For Media

Those wishing to cover North Texas must contact Josh Yonis for credentials for home and away games.

Post-Practice Interviews

There are no interviews following practice. Special exemptions may be granted to those who make a request more than 24 hours in advance.

All out of town media with request for coach Kee, assistant coaches or players must contact Josh Yonis.

Post-Game Interviews

The North Texas locker room is closed to all members of the media. Head coach Tracey Kee and requested players will be available for interviews following a brief cooling off period. Postgame interviews at Lovelace Stadium will be held at the field.

GOOD COMPANY

Coach Kee rounded out her 2018 coaching staff with the hiring of former Stephen F. Austin head coach Gay McNutt as a volunteer assistant coach.

McNutt served as a Division I head coach for 22 seasons between Northwestern State, Southern Mississippi and SFA, compiling a 565-649 record (.465).

Between Kee and McNutt, the Mean Green coaching staff has combined for 1,354 wins at the Division I level.

REUNITED

Sophomores Hanna Rebar and Katie Clark are reuniting in Denton after both transferred in from Stephen F. Austin. Rebar came in as a mid-year transfer in 2017, and Clark joins the Mean Green as a mid-year transfer for 2018.

The two were roommates in Nacogdoches and are once again living together in Denton. The duo was recruited by volunteer assistant coach Gay McNutt, who coached the Lady Jacks from 2008-16.

REWRITING HISTORY

The Mean Green are looking to avoid a fourth-straight losing season for the first time since 2006-09, when the team went 97-135 (.418).

NORTH TEXAS	QUICK FACTS
LOCATION	DENTON, TEXAS
FOUNDED	1890
PRESIDENT	DR. NEAL SMATRESK
ENROLLMENT	37,973
FOUNDED	1890
ATHLETIC DIRECTOR	WREN BAKER
NICKNAME	MEAN GREEN
COLORS	GREEN AND WHITE
HOME ARENA	LOVELACE STADIUM
CAPACITY	371
FIRST YEAR OF SOFTBALL	IN NEW ERA 2004
CONFERENCE	CONFERENCE USA
HEAD COACH	TRACEY KEE
OVERALL RECORD 7	97-495-1 (20 seasons)
RECORD AT NORTH TEXAS	115-133 (4 seasons)

MEAN GREEN TEAM RECORD

BEST SINGLE SEASON RECORD	31-22
New Era	357-463-1
OVERALL	394-569-1

CURRENT TEAM STREAKS

WINS	1
HOME WINS	5
AWAY WINS	1
NEUTRAL WINS	2
C-USA WINS	1
C-USA LOSSES	0
HOME LOSSES	0
AWAY LOSSES	0
NEUTRAL LOSSES	0
NON-CONFERENCE WINS	1
NON-CONFERENCE LOSSES	0

THE MEAN GREEN

ALL NORTH TEXAS ATHLETIC TEAMS ARE REFERRED TO AS "NORTH TEXAS" AND THE "MEAN GREEN." DO NOT USE THE TERMS "UNT," "NORTH TEXAS STATE," OR "EAGLES", TO DESCRIBE A NORTH TEXAS ATHLETIC TEAM.

NORTH TEXAS SOFTBALL



Tracey Kee

Head Coach

Fifth Year → East Carolina '90

Tracey Kee is entering her fifth season at North Texas as one of the

winningest active coaches in NCAA Division I, boasting a career record of 781-479-1. Hired in August 2013, she became the fourth Mean Green softball head coach in the current era. In her four years, Kee has led the program to record heights and several program records and firsts.

The 2017 squad rebounded after a disappointing 2016 campaign, securing 25 wins with the 10th-toughest non-conference schedule in the nation and the 36th-toughest overall schedule. The Mean Green tallied 11 conference wins, good for the No. 7 seed in the Conference USA Championship tournament, its third under Kee. Three players garnered all-conference honors as Kelli Schkade was named to the first team, while Lindsay and Lacy Gregory were named to the All-Freshman squad. Schkade went on to become the program's first All-American.

The 2016 team set a program record for steals in a season (81) and matched the highest batting average mark (.279). The 81 steals was good for an average of 1.47 a game, the 47th best mark in Division 1.

In three of Kee's four seasons at North Texas, the team's defense has been ranked in the top-50 nationally, peaking at No. 5 in the 2015 season (.978).

In 2014, Kee took the Mean Green to the most wins in the program's 12-year history with 31 victories. In 2015, North Texas upset No. 7 Baylor on the road in Waco, the highest ranked team that the Mean Green have defeated in program history and just their second-ever top-25 win. And then, in 2016, North Texas received votes in one of the national polls for the first time in school history after knocking off No. 21 Baylor two times in Waco. The Mean Green knocked-off a nationally-ranked Baylor yet again in 2017, securing a 3-2 extra-inning victory in Waco.

Under Kee, North Texas has had first-team All-Conference USA selections in four straight years and six all-conference selections overall in three years, including Kat Strunk, a two-time honoree and the 2014 C-USA Newcomer of the Year, the first specialty award in program history. Schkade also garnered first-team honors in 2016-17.

In 2015, Taylor Schoblocher earned Amateur Softball Association/USA Softball National Player of the Week honors, the program's first national award.

As a team, under Kee, the Mean Green have set several records, including the most conference wins (14, 2014), most runs scored (272, 2014), most RBI (242, 2014), highest batting average (.279, 2014, '16), highest fielding percentage (.978, 2015) and fewest errors committed (30, 2015).

In 2014, Ashley Kirk broke the single-season wins record with 22 victories and single-season strikeout record with 214. In 2015, Schoblocher set the single-season marks for on-base percentage (.477), slugging percentage (.833) and finished with the second-best single-season batting average (.389), second-most home runs (17) and total bases (120).

Off the field, North Texas softball graduates Lauren Poole and Madison Thompson were awarded the Jim Castaneda Postgraduate Scholarship in consecutive years, the first and second North Texas athletes to receive the honor in school's first two years of conference membership.

Kee has also coached six National Fastpitch Coaches Association All-America Scholar Athletes at North Texas (Sarah Barker, Mackenzie Grimes, Jami Schkade, Kelli Schkade, Shelbie Smith and Madison Thompson).

Prior to North Texas, Kee compiled a 684-362 record in 16 seasons as the East Carolina head coach, and guided the Pirates to four NCAA Tournament appearances including three in her last five years. Kee and her staff were also named a NFCA Mideast Region Coaching Staff of the Year honoree twice.

She also captured nine league championships, with back-to-back C-USA Tournament titles in 2010 and 2011. From 2009 to 2011, no Conference USA program won more games than East Carolina's 125.

Kee played her high school ball at Saint Gertrude in Richmond, Va., from 1983-86 before a stellar career for East Carolina from 1987-1990. In 2009, she was inducted into the St. Gertrude Athletic Hall of Fame. In 2014, she was inducted into the Central Virginia Amateur Softball Association Hall of Fame.

She graduated from ECU in May 1990 with a bachelor's degree in physical education and, in 1995, earned her master's degree from ECU in exercise and sport science with a concentration in physical education.

The Kee File

Hometown: Richmond, Virginia

High School: Saint Gertrude (Va.) H.S.

Alma Mater

East Carolina University, 1990 (B.S.) East Carolina University, 1995 (M.E.)

Coaching Career

Overall Record: 797-495-1 (20 years)
At North Texas: 115-133 (Four years)

Coaching Experience

2013-present: University of North Texas,

Head Coach

1997-2012: East Carolina University, Head Coach

1991-96: East Carolina University, Assistant Coach

Championships Won

1997 - Big South Regular Season

1998 - Big South Regular Season

1999 - Big South Regular Season Big South Tournament

2000 - East Coast Athletic Conference Tournament

2001 - East Coast Athletic Conference Tournament

2010 - Conference USA Regular Season Conference USA Tournament

2011 - Conference USA Tournament

Coaching Awards

2010 & 2011- NCAA Mideast Coaching Staff of the Year

2005, 2009 & 2010 - Conference USA Coach of the Year

1997 - Big South Conference Coach of the Year

Collegiate Experience

1987-1990: East Carolina

* Four-year starter at catcher or third base, two-time captain, recipient of the Texas Gulf Outstanding Female Scholar-Athlete Award

Accolades

* Inducted into the Saint Gertrude High School Athletic Hall of Fame in Richmond, Virgina

* Inducted into into the Central Virginia ASA Hall of Fame

* Won three USSSA All-World titles in slow-pitch

#GMG 4 @MeanGreenSB © # r

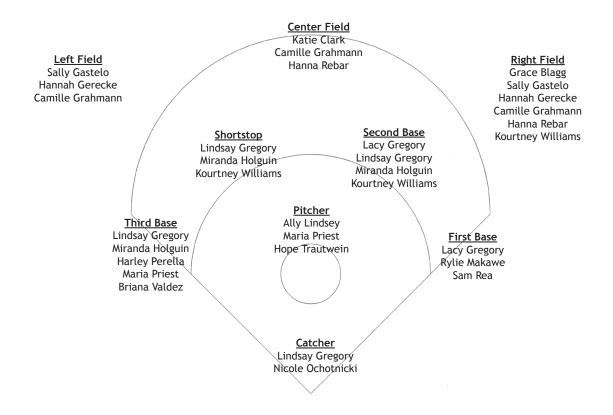
2018 Roster

→ ALPHABETICAL ROSTER

No.	Player	Ht.	Cl.	Pos.	B/T	Hometown (Last School)
16	Grace Blagg	5-3	Sr.	OF	L/R	Denton, TX (North Central Texas College)
4	Katie Clark	5-3	So.	OF	L/L	Katy, TX (Katy HS)
10	Lauren Craine	5-7	Jr.	P	R/R	Aledo, TX (Aledo HS)
5	Sally Gastelo	5-5	Jr.	OF	R/R	Yuma, AZ (Arizona Western College)
14	Hannah Gerecke	5-7	Jr.	OF	R/R	La Grange, TX (La Grange HS)
00	Camille Grahmann	5-2	So.	OF	L/R	Hallettsville, TX (Hallettsville HS)
6	Lacy Gregory	5-5	So.	IF	R/R	Kingwood, TX (Kingwood HS)
2	Lindsay Gregory	5-5	So.	UT	R/R	Kingwood, TX (Kingwood HS)
9	Miranda Holguin	5-1	Fr.	UT	R/R	Cibolo, TX (Steele HS)
12	Ally Lindsey	5-9	Fr.	P	R/R	Flower Mound, TX (Marcus HS)
21	Rhylie Makawe	5-5.5	Jr.	IF	R/R	Aledo, TX (Aledo HS)
11	Nicole Ochotnicki	5-8	So.	C	R/R	Cedar Park, TX (Vista Ridge HS)
3	Harley Perella	5-5	Jr	IF	R/R	Frisco, TX (Heritage HS)
20	Maria Priest	5-9	Fr.	IF/P	R/R	Stonewall, OK (Latta HS)
18	Sam Rea	5-6	Jr.	1B	L/L	Scottsdale, AZ (Phoenix College)
8	Hanna Rebar	5-8	So.	OF	R/R	San Antonio, TX (Stephen F. Austin)
7	Hope Trautwein	5-11	Fr.	P	R/R	Pflugerville, TX (Hendrickson HS)
17	Briana Valdez	5-4	Fr.	IF	R/R	El Paso, TX (Eastlake HS)
15	Kourtney Williams	5-3	Fr.	UT	R/R	Keller, TX (Keller HS)

Head Coach: Tracey Kee

Associate Head Coach: Natalie Kozlowski Assistant Coach: Christina Merrida Volunteer Assistant: Gay McNutt



Overall Statistics

Record: 18-16 Home: 11-9 Away: 4-5 Neutral: 3-2 C-USA: 8-4

Player	avg	gp-gs	ab	r	h	2b	3b	hr	rbi	tb	slg%	bb	hp	so	gdp	ob%	sf	sh	sb-att	ро	а	е	fld%
4 CLARK, Katie	.387	31-30	106	23	41	3	1	5	14	61	.575	3	0	9	0	.393	3	3	11-12	33	1	0	1.000
11 OCHOTNICKI, Nicole	.313	34-34	99	10	31	3	0	4	14	46	.465	6	2	18	1	.358	2	9	2-2	174	19	6	.970
8 REBAR, Hanna	.303	34-34	89	16	27	1	0	9	24	55	.618	13	0	14	1	.388	1	2	2-2	41	0	2	.953
21 MAKAWE, Rhylie	.300	31-29	70	13	21	4	0	1	11	28	.400	9	6	12	0	.424	0	4	0-0	179	9	3	.984
6 GREGORY, Lacy	.294	34-34	102	19	30	7	1	6	27	57	.559	10	2	8	1	.365	1	4	1-1	48	33	2	.976
2 GREGORY, Lindsay	.286	32-32	84	14	24	7	1	0	9	33	.393	12	2	12	0	.384	1	9	3-5	59	49	9	.923
14 GERECKE, Hannah	.250	30-20	48	8	12	3	0	1	2	18	.375	3	1	8	0	.308	0	1	1-2	36	1	1	.974
3 PERELLA, Harley	.241	32-30	79	10	19	1	1	3	8	31	.392	3	2	15	0	.286	0	4	5-7	28	46	12	.860
0 GRAHMANN, Camille	.222	23-15	36	8	8	0	0	0	0	8	.222	7	0	9	0	.349	0	4	4-6	15	0	1	.938
5 GASTELO, Sally	.212	25-13	52	9	11	4	0	3	11	24	.462	1	1	10	0	.241	0	1	2-2	10	0	2	.833
18 REA, Sam	.200	26-20	60	7	12	0	0	7	15	33	.550	3	1	16	0	.250	0	0	1-1	45	0	1	.978
15 WILLIAMS, Kourtney	.188	20-9	32	6	6	0	0	1	3	9	.281	2	1	4	0	.257	0	2	2-2	9	11	3	.870
17 VALDEZ, Briana	.200	9-2	10	4	2	0	0	0	0	2	.200	2	1	3	0	.385	0	0	0-0	0	4	0	1.000
9 HOLGUIN, Miranda	.091	22-4	11	2	1	0	0	0	1	1	.091	1	0	2	0	.167	0	0	0-0	18	19	3	.925
16 BLAGG, Grace	.000	16-0	5	0	0	0	0	0	0	0	.000	2	0	1	0	.286	0	0	0-0	1	0	0	1.000
Totals	.277	34	883	149	245	33	4	40	139	406	.460	77	19	141	3	.345	8	43	34-42	699	253	45	.955
Opponents	.286	34	958	154	274	59	6	22	139	411	.429	84	20	158	0	.354	5	24	25-31	677	264	33	.966

LOB - Team (209), Opp (242). DPs turned - Team (8), Opp (6). CI - Team (0), Opp (1). IBB - Team (0), Opp (2).

(All games Sorted by Earned run avg)

Player	era	w-l	app gs	сg	sho	sv	ip	h	r	er	bb	so	2b	3b	hr	b/avg	wp	hp	bk s	fa	<u>sha</u>
7 TRAUTWEIN, Hope	2.51	10-6	27 18	8	2/1	1	114.1	114	50	41	41	103	26	4	7	.258	6	10	0	2	12
20 PRIEST, Maria	4.33	8-10	23 14	4	1/1	2	100.1	135	84	62	26	45	26	2	12	.309	4	6	0	2	11
12 LINDSEY, Ally	7.13	0-0	11 2	0	0/0	0	17.2	25	20	18	17	9	7	0	3	.329	3	4	0	1	1
	1																				
8 REBAR, Hanna	0.00	0-0	2 0	0	0/0	0	0.2	0	0	0	0	1	0	0	0	.000	1	0	0	0	0
Totals	3.64	18-16	34 34	12	4/1	3	233.0	274	154	121	84	158	59	6	22	.286	14	20	0	5	24
Opponents	3.85	16-18	34 34	11	3/0	1	225.2	245	149	124	77	141	33	4	40	.277	9	19	1	8	43

PB - Team (2), Ochotnicki 2, Opp (2). Pickoffs - Team (1), Ochotnicki 1. SBA/ATT - Ochotnicki (25-31), Trautwein (11-14), Priest (11-13), Lindsey (3-4).

#GMG @MeanGreenSB ®® n

Conference USA Statistics

Record: 8-4 Home: 4-2 Away: 4-2 C-USA: 8-4

Player	avg	gp-gs	ab	r	h	2b	3b	hr	rbi	tb	slg%	bb	hp	so (gdp	ob%	sf	sh	sb-att	ро	а	е	fld%
21 MAKAWE, Rhylie	.345	12-12	29	5	10	1	0	0	5	11	.379	2	4	4	0	.457	0	2	0-0	70	6	1	.987
6 GREGORY, Lacy	.342	12-12	38	5	13	2	0	2	5	21	.553	1	1	5	1	.375	0	1	0-0	12	11	0	1.000
4 CLARK, Katie	.341	12-12	41	6	14	3	0	2	7	23	.561	3	0	3	0	.370	2	1	3-3	17	1	0	1.000
11 OCHOTNICKI, Nicole	.294	12-12	34	3	10	1	0	1	5	14	.412	2	0	5	1	.316	2	3	0-0	58	7	3	.956
14 GERECKE, Hannah	.294	10-7	17	2	5	2	0	0	0	7	.412	2	1	2	0	.400	0	0	0-0	16	1	1	.944
8 REBAR, Hanna	.290	12-12	31	5	9	1	0	1	3	13	.419	4	0	7	1	.371	0	1	0-0	20	0	1	.952
18 REA, Sam	.261	10-8	23	4	6	0	0	4	9	18	.783	2	0	6	0	.320	0	0	0-0	0	0	0	.000
2 GREGORY, Lindsay	.229	12-12	35	5	8	3	0	0	3	11	.314	6	1	4	0	.357	0	3	0-1	18	14	3	.914
3 PERELLA, Harley	.207	11-11	29	2	6	1	0	1	3	10	.345	1	1	4	0	.258	0	2	0-1	10	16	6	.813
0 GRAHMANN, Camille	.500	7-3	6	2	3	0	0	0	0	3	.500	1	0	2	0	.571	0	0	0-0	5	0	0	1.000
17 VALDEZ, Briana	.333	2-1	3	2	1	0	0	0	0	1	.333	0	1	0	0	.500	0	0	0-0	0	1	0	1.000
5 GASTELO, Sally	.125	6-2	8	0	1	0	0	0	0	1	.125	1	0	2	0	.222	0	0	0-0	7	0	0	1.000
9 HOLGUIN, Miranda	.000	10-3	6	1	0	0	0	0	0	0	.000	1	0	1	0	.143	0	0	0-0	12	5	0	1.000
15 WILLIAMS, Kourtney	.000	5-1	4	1	0	0	0	0	0	0	.000	0	1	0	0	.200	0	1	0-0	0	2	1	.667
16 BLAGG, Grace	.000	2-0	0	0	0	0	0	0	0	0	.000	1	0	0	0	1.000	0	0	0-0	0	0	0	.000
Totals	.283	12	304	43	86	14	0	11	40	133	.438	27	10	45	3	.357	4	14	3-5	245	77	16	.953
Opponents	.283	12	332	48	94	22	1	10	43	148	.446	35	5	48	0	.360	0	8	14-16	237	85	7	.979

LOB - Team (80), Opp (87). DPs turned - Team (3), Opp (4). CI - Team (0), Opp (1). IBB - Team (0), Opp (1).

(C-USA games only Sorted by Earned run avg)

Player	era	w-l	app gs	сg	sho	sv	ip	h	r	er	bb	so	2b	3b	hr I	b/avg	wp	hp	bk s	sfa :	sha_
7 TRAUTWEIN, Hope	1.50	6-1	11 8	5	2/0	1	46.2	42	15	10	20	35	10	0	2	.240	2	3	0	0	5
20 PRIEST, Maria	5.66	2-3	7 4	0	0/0	0	29.2	41	27	24	10	10	8	1	7	.318	0	1	0	0	3
12 LINDSEY, Ally	8.40	0-0	4 0	0	0/0	0	5.0	11	6	6	5	3	4	0	1	.407	1	1	0	0	0
8 REBAR, Hanna	0.00	0-0	1 0	0	0/0	0	0.1	0	0	0	0	0	0	0	0	.000	0	0	0	0	0
Totals	3.43	8-4	12 12	5	2/0	1	81.2	94	48	40	35	48	22	1	10	.283	3	5	0	0	8
Opponents	3.54	4-8	12 12	5	1/0	0	79.0	86	43	40	27	45	14	0	11	.283	1	10	0	4	14

PB - Team (0), Opp (1). SBA/ATT - Ochotnicki (14-16), Priest (7-8), Trautwein (6-7), Lindsey (1-1).

2018 CONFERENCE USA STANDINGS

		C-USA	A Games			Overal	11			
<u>West</u>	$\underline{\mathbf{W}}$	<u>L</u>	<u>T</u>	<u>PCT</u>	$\underline{\mathbf{W}}$	<u>L</u>	<u>T</u>	<u>PCT</u>	<u>L10</u>	<u>ST</u>
North Texas	8	4	0	.667	18	16	0	.529	7-3	W1
UAB	5	3	1	.611	13	22	1	.375	5-4-1	L1
Louisiana Tech	7	5	0	.583	19	17	0	.528	6-4	W3
UTSA	4	4	0	.500	15	14	0	.517	5-5	W1
Southern Miss	4	8	0	.333	14	25	0	.359	3-7	L5
UTEP	3	9	0	.250	13	24	0	.351	3-7	L1
<u>East</u>										
FAU	8	4	0	.667	20	18	0	.526	5-5	L1
WKU	5	4	0	.556	21	12	0	.636	3-7	L1
Marshall	6	5	1	.456	15	18	1	.456	5-5	L2
Middle Tennessee	6	6	0	.500	25	12	0	.676	6-4	W2
FIU	4	5	0	.444	18	20	0	.474	4-6	W2
Charlotte	5	7	0	.417	11	21	0	.344	3-7	W1

Team Leaders

Stolen Bases......11, Katie Clark IP......114.1, Hope Trautwein Wins 10, Hope Trautwein

Conference Leaders

BA	()
Slugging 1.000, Shelby Nunn (WKU	()
OBP	1)
Runs	()
Hits 51, Jackie Shoff (FIU	()
RBI	()
Doubles14, Taylor McCord (Marshall	1)
Triples4, Natalie Erwin (UAE	3)
Home Runs	()
Walks28, Jordan Thomas (WKU	()
Stolen Bases36, Madisyn Palmer (FAU	()
ERA0.00, Sarah Pinkston (Middle Tennessee	e)
IP129.2, Haley Wiseman (Charlotte	e)
K173, Shannon Saile (FIU	(۱
Wins	(۱
Saves)
Fielding 1.000, four tie	d

#GMG @MeanGreenSB

GAME SUMMARY

					<u> </u>	7 7 7 7			O 1.V.	, v	<i>4</i>	1(1											
Feb 24	GRAMBLING	22	3	5	3	1	0	1	9	1	0	2	0	0	2	0	0	1	21	0	0	4	.251
Feb 25	GRAMBLING	26	14	12	14	1	2	2	23	2	0	4	0	1	0	1	0	2	15	10	1	4	.272
Feb 25	PRAIRIEVIEWA&M	23	3	9	3	1	2	1	17	3	0	1	1	0	3	1	0	1	21	8	0	8	.282
Mar 02	UNIVERSITYOFTULS	28	3	3	2	0	0	2	9	1	0	2	0	0	0	0	0	11	24	7	1	3	.266
Mar 03	UTARLINGTON	22	0	6	0	1	0	0	7	1	0	0	0	0	1	0	0	3	18	6	1	6	.266
Mar 03	NICHOLLS	24	1	4	1	1	0	1	8	0	0	0	0	1	1	0	0	4	21	11	0	4	.260
Mar 04	NICHOLLS	31	7	9	6	2	0	2	17	5	0	2	0	0	0	0	0	6	21	8	0	8	.262
Mar 04	UTARLINGTON	32	9	14	9	2	0	3	25	2	0	0	0	2	3	0	0	2	24	11	4	9	.276
*Mar 10	CHARLOTTE	21	1	4	1	0	0	0	4	6	0	0	0	0	1	1	0	8	21	6	1	10	.271
*Mar 10	CHARLOTTE	30	4	9	4	2	0	0	11	0	0	1	0	0	0	0	1	3	21	8	2	5	.273
*Mar 11	CHARLOTTE	25	0		0	2	0	0	7	2	0	0	0	0	1	0	0	4	21	8	0	7	.270
Mar 13	PACIFIC	30	4	13	4	0	0	0	13	4	0	4	1	0	1	1	0	6	21	13	1	11	.279
Mar 13	UCONN	23	1	3	1	0	0	1	6	1	0	0	0	0	1	0	0	5	21	6	1	3	.273
Mar 14	IOWA STATE	25	3	6	3	1	0	1	10	1	0	0	0	0	3	0	0	7	21	5	0	5	.271
Mar 14	IOWA STATE	28	9	12	9	1	0	3	22	2	0	2	0	0	3	0	0	3	21	14	5	6	.279
*Mar 17	at UTSA	30	4	8	4	3	0	2	17	2	0	0	0	0	0	0	0	5	21	3	0	7	.278
*Mar 17	at UTSA	27	6	8	5	0	0	2	14	1	0	0	0	0	1	1	0	3	18	5	1	3	.279
*Mar 18	at UTSA	25	2		2	0	0	1	8	4	0	1	0	0	1	0	0	4	21	4	2	7	.276
Mar 20	at Baylor	23	0		0	0	0	0	2	0	0	0	1	1	0	0	0	10	18	5	1	3	.270
*Mar 24	LATECH	24	6	11	5	2	0	2	19	1	0	0	1	1	3	0	0	5	21	4	3	5	.276
*Mar 24	LATECH	22	4	6	4	1	0	1	10	3	0	0	0	3	1	1	1	4	21	13	1	8	.276
*Mar 25	LATECH	30	9	13	9	4	0	2	23	1	0	0	0	2	1	0	0	3	21	9	3	7	.282
Mar 28	TEXASSOUTHERN	29	7	7	5	1	0	1	11	2	0	3	0	1	0	0	0	4	21	10	1	7	.280
*Mar 30	at Florida Atlantic	25	1	5	1	0	0	0	5	2	0	0	1	0	3	1	0	3	24	6	1	6	.278
*Mar 30	at Florida Atlantic	20	4	6	3	0	0	0	6	3	0	0	0	2	0	0	0	2	14	4	1	7	.279
*Mar 31	at Florida Atlantic	25	2	6	2	0	0	1	9	2	0	1	0	2	2	0	1	1	21	/	1	8	.277
Totals		883	149	245	139	33	4	40	406	77	0	34	8	19	43	8	3	141	699	253	45	209	.277
Feb 24	GRAMBLING	- 1	7.0	2	1	1	1	13	0	0		1	0	0	()	0	0	3-1	E	-4	1	2.81
Feb 25	GRAMBLING		5.0	8	3	2	1	3		0		1	1	0		1	0	0	14-3		4	1	2.81
Feb 25	PRAIRIEVIEWA&M		7.0	3	2	2	5	5		0		1	0	0		1	1	0	3-2		4	1	2.73
Mar 02	UNIVERSITYOFTULS		8.0	7	4	2	1	6		0		0	2	0	()	0	0	3-4		-5	1	2.64
Mar 03	UTARLINGTON		6.0	14	10	8	1	5		1		1	2	0		1	1	0	0-10		7-6	1	3.09
Mar 03	NICHOLLS		7.0	10	6	6	0	2		0		1	0	0	()	0	0	1-6		7-7	1	3.30
Mar 04	NICHOLLS		7.0	12	10	10	4	6		0		2	1	0		1	0	0	7-10		7-8	1	3.76
Mar 04	UTARLINGTON		8.0	10	8	4	1	2		0		1	0	0		1	1	0	9-8		3-8	1	3.74
*Mar 10	CHARLOTTE		7.0	6	0	0	1	5		0		0	0	0	-)	Ó	0	1-0		1-8	1	3.52
*Mar 10	CHARLOTTE		7.0	10	7	6	3	3		0		2	1	0		1	0	1	4-7		-9	1	3.66
*Mar 11	CHARLOTTE		7.0	11	4	4	5	2		0		0	0	0	-	,	0	0	0-4		-10	- 1	3.68
Mar 13	PACIFIC		7.0	14	10	10	4	4		0		2	0	0)	0	0	4-10		-11	1	4.00
Mar 13	UCONN		7.0	7	2	2	2	5		0		0	0	0)	0	0	1-2		-12	- 1	3.90
Mar 14	IOWA STATE		7.0	12	7	6	2	3		1		1	1	0		1	0	0	3-7		-13	1	4.00
Mar 14	IOWA STATE		7.0	8	6	4	3	1		0		Ô	4	0		1	0	0	9-6)-13	- 1	4.00
*Mar 17	at UTSA		7.0	7	2	2	0	5		0		0	1	0		1	0	0	4-2		-13	1	3.91
*Mar 17	at UTSA		5.0	11	9	8	1	2		0		3	0	0		1	0	0	6-9		-14	- 1	4.10
*Mar 18	at UTSA		7.0	3	1	0	5	5		0		0	0	0	-)	0	0	2-1		2-14	1	3.94
Mar 20	at Baylor		6.0	7	2	0	3	2		0		0	0	0)	0	1	0-2		2-15	- 1	3.81
*Mar 24	LATECH		7.0	7	2	0	3	3		0		0	1	0		1	0	0	6-2		1-15	1	3.68
*Mar 24	LATECH		7.0	8	3	2	3	1	2	1		0	0	0	-)	1	0	4-3		1-15	2	3.62
*Mar 25	LATECH		7.0	9	7	6	5	3		0		3	0	0		1	1	0	9-7		-15	2	3.70
Mar 28	TEXASSOUTHERN		7.0	3	0	0	1	9		0		0	0	0		1	0	0	7-0		-15	3	3.58
*Mar 30	at Florida Atlantic		8.0	3	0	0	5	9		0		0	0	0	-)	0	0	1-0		7-15	3	3.45
*Mar 30	at Florida Atlantic		4.2	15	12	12	3	3		0		2	0	0)	0	0	4-12		7-16	3	3.75
*Mar 31	at Florida Atlantic		7.0	4	1	0	1	7		0		0	0	0	-)	1	0	2-1		3-16	3	3.64
Totals	at I lutida MaafaC		_		154	121	84	158		6		22	14	0	2		8		149-154		3-16	3	3.64
LOCALO																							4.04

BROADCAST BIOS



CAMILLE GRAHMANN CAREER GAME HIGHS

GRAH-MIN
SO • Outfield • 5-2
Hallettsville, Texas
Hallettsville HS

CAREER GAME HIGHS Runs, 3, at Texas Tech (3/5/17) Hits: 3, at Texas Tech (3/5/17) HR: 0

RBI: 2 at LA Tech (4/30/17) TB: 4, last at LA Tech (4/30/17) 2018 SEASON GAME HIGHS Runs, 1, last at FAU (3/30/18) Hits: 2, last at FAU (3/31/18) HR: 0 RBI: 0

TB: 2, last at FAU (3/31/18)



7

LINDSAY GREGORY

SO • Infield • 5-5 Kingwood, Texas Kingwood HS

CAREER GAME HIGHS

Runs: 2, last vs. Iowa State (3/14/18) Hits: 4, vs. Southern Miss (4/9/17) HR: 2, at Texas Tech (3/4/17) RBI: 3, last vs. Grambling (2/25/18) TB: 9, at Texas Tech (3/4/17) 2018 SEASON GAME HIGHS Runs: 2, last vs. Iowa State (3/14/18) Hits: 2, last vs. LA Tech (3/24/18) HR: 0

RBI: 3, vs Grambling (2/25/18) TB: 4, vs. Nicholls (3/4/18)



3

HARLEY PERELLA

PUH-REL-LA JR • Infield • 5-5 Frisco, Texas Heritage HS

CAREER GAME HIGHS

Runs: 3, last vs. Wichita State (3/4/17) Hits: 4 vs. Georgia Tech (4/10/16) HR: 1, last vs. LA Tech (3/24/18) RBI: 4, last vs. UTEP (3/11/17) TB: 6, last vs. UMBC (2/25/17) 2018 SEASON GAME HIGHS

Runs: 2, last vs. Grambling (2/25/18) Hits: 2, last vs. Nicholls (3/4/18) HR: 1, last vs. LA Tech (3/24/18) RBI: 2, vs. Mount St. Mary's (2/17/18) TB: 5, vs. Nicholls (3/4/18)



4

KATIE CLARK

SO • Outfield • 5-3 Katy, Texas Stephen F. Austin

CAREER GAME HIGHS

Runs: 2, last vs. Texas Southern (3/28/18) Hits: 4, vs. LA Tech (3/24/18) HR: 2, at UTSA (3/17/18) RBI: 2, last at UTSA (3/17/18) TB: 8, at UTSA (3/17/18) 2018 SEASON GAME HIGHS

Runs: 2, last vs. Texas Southern (3/28/18) Hits: 4, vs. LA Tech (3/24/18) HR: 2, at UTSA (3/17/18) RBI: 2, last at UTSA (3/17/18) TB: 8, at UTSA (3/17/18)



5

SALLY GASTELO

JR • Outfield • 5-5 Yuma, Ariz. Arizona Western

CAREER GAME HIGHS*

Runs: 4, at Eastern Arizona (4/29/17) Hits: 4, last at Eastern Arizona (4/29/17) HR: 2, vs. UT Arlington (3/4/18) RBI: 7, at Chandler-Gilbert (3/21/17) TB: 8, vs. UT Arlington (3/4/18)

* - some statistics from junior college

2018 SEASON GAME HIGHS

Runs: 2, vs. UT Arlington (3/4/18) Hits: 2, vs. UT Arlington (3/4/18) HR: 2, vs. UT Arlington (3/4/18) RBI: 4, vs. UT Arlington (3/4/18) TB: 8, vs. UT Arlington (3/4/18)



6

LACY GREGORY

SO • Infield • 5-5 Kingwood, Texas Kingwood HS CAREER GAME HIGHS

Hits: 4, at ULM (2/8/18)
HR: 2, at ULM (2/8/18)
HR: 2, at ULM (2/8/18)
RBI: 8, at ULM (2/8/18)
TB: 11, at ULM (2/8/18)

2018 SEASON GAME HIGHS

Runs: 3, last vs. LA Tech (3/25/18) Hits: 4, at ULM (2/8/18) HR: 2, at ULM (2/8/18) RBI: 8, at ULM (2/8/18) TB: 11, at ULM (2/8/18)



7

HOPE TRAUTWEIN

TROUT-WINE
FR • Pitcher • 5-11
Pflugerville, Texas
Hendrickson HS

CAREER GAME HIGHS IP: 8.0, last at FAU (3/30/18) K: 13, vs. Grambling (2/24/18) 2018 SEASON GAME HIGHS IP: 8.0, last at FAU (3/30/18) K: 13, vs. Grambling (2/24/18)

HR: N/A

BROADCAST BIOS



8

HANNA REBAR SO • Outfield • 5-8 San Antonio, Texas Stephen F. Austin CAREER GAME HIGHS
Runs: 1, last vs. LA Tech (3/25/18)
Hits: 3, last vs. lowa State (3/14/18)
HR: 1, last vs. LA Tech (3/24/18)
RBI: 4, vs. Nicholls (3/4/18)
TB: 6, vs. lowa State (3/14/18)

IP: 0.1, last vs. Iowa State (3/14/18)

2018 SEASON GAME HIGHS Runs: 1, last vs. LA Tech (3/25/18) Hits: 3, last vs. Iowa State (3/14/18) HR: 1, last vs. LA Tech (3/24/18) RBI: 4, vs. Nicholls (3/4/18) TB: 6, vs. Iowa State (3/14/18)

IP: 0.1, last vs. Iowa State (3/14/18)



9

MIRANDA HOLGUIN

OL-GEEN
FR • Utility • 5-0
Cibolo, Texas
Steele HS

CAREER GAME HIGHS

Runs: 1, vs. Texas Southern (3/28/18) Hits: 1, vs. Texas Southern (3/28/18) HR: N/A

RBI: 1, vs. Texas Southern (3/28/18) TB: N/A 2018 SEASON GAME HIGHS Runs: 1, last at FAU (3/30/18) Hits: 1, vs. Texas Southern (3/28/18)

RBI: 1, vs. Texas Southern (3/28/18) TB: N/A



10

LAUREN CRAINE

JR • Pitcher • 5-7 Aledo, Texas Aledo HS CAREER GAME HIGHS

IP: 7, last vs. UTSA (3/25/17) K: 6, vs. Appalachian State (2/25/17) 2017 SEASON GAME HIGHS IP: 7, last vs. UTSA (3/25/17) K: 6, vs. Appalachian State (2/25/17)



11

NICOLE OCHOTNICKI

OHCH-OTT-NICKI SO • Catcher • 5-8 Cedar Park, Texas Vista Ridge HS CAREER GAME HIGHS

Runs: 2, vs. Iowa State (3/14/18) Hits: 3, last vs. Iowa State (3/14/18) HR: 1, last at FAU (3/31/18) RBI: 2, last at FAU (3/31/18) TB: 5, vs. Rhode Island (2/16/18) 2018 SEASON GAME HIGHS

Runs: 2, vs. Iowa State (3/14/18) Hits: 3, last vs. Iowa State (3/14/18) HR: 1, last at FAU (3/31/18) RBI: 2, last at FAU (3/31/18) TB: 5, vs. Rhode Island (2/16/18)



12

ALLY LINDSEY

FR • Pitcher • 5-9
Flower Mound, Texas
Marcus HS

CAREER GAME HIGHS IP: 4.0, last at FAU (3/30/18)

K: 3, last at FAU (3/30/18)

2018 SEASON GAME HIGHS IP: 4.0, last at FAU (3/30/18) K: 3, last at FAU (3/30/18)



14

HANNAH GERECKE

GER-KEY
JR • Outfield • 5-7
La Grange, Texas
La Grange HS

CAREER GAME HIGHS

Runs: 2, vs. Wichita State (3/4/17) Hits: 3 vs. FIU (4/3/16) HR: 1, last vs. Prairie View (2/25/18) RBI: 2, vs. Southern Miss (4/9/17) TB: 6, at Texas Tech (3/5/17) 2018 SEASON GAME HIGHS

Runs: 1, last vs. Tulsa (3/2/18) Hits: 2, last vs. LA Tech (3/24/18) HR: 1, vs. Prairie View (2/25/18) RBI: 1, last vs. Prairie View (2/25/18) TB: 5, vs. Prairie View (2/25/18)



15

KOURTNEY WILLIAMS

FR • Utility • 5-2 Keller, Texas Keller HS CAREER GAME HIGHS

Runs: 2, vs. UT Martin (2/9/18) Hits: 2, vs. Prairie View (2/24/18) HR: 1, vs. Prairie View (2/24/18) RBI: 1, last vs. Grambling (2/25/18) TB: 5, vs. Prairie View (2/24/18) 2018 SEASON GAME HIGHS

Runs: 2, vs. UT Martin (2/9/18) Hits: 2, vs. Prairie View (2/24/18) HR: 1, vs. Prairie View (2/24/18) RBI: 1, last vs. Grambling (2/25/18) TB: 5, vs. Prairie View (2/24/18)

BROADCAST BIOS

TB: 0



16

GRACE BLAGG
SR • Outfield • 5-3
Denton, Texas
NCTC

CAREER GAME HIGHS
Runs: 1, last vs. Charlotte (5/10/17)
Hits: 0
HR: 0
RBI: 0

Runs: 0 Hits: 0 HR: 0 RBI: 0 TB: 0



17

BRIANA VALDEZ
FR • Infield • 5-4
El Paso, Texas
Eastlake HS

CAREER GAME HIGHS Runs: 2, vs. Rhode Island (2/16/18) Hits: 1, last at UTSA (3/17/18) HR: N/A RBI: N/A TB: 1, last at UTSA (3/17/18) 2018 SEASON GAME HIGHS Runs: 2, vs. Rhode Island (2/16/18) Hits: 1, last at UTSA (3/17/18) HR: N/A RBI: N/A TB: 1, last at UTSA (3/17/18)

2018 SEASON GAME HIGHS



18

SAM REA
RAY
JR • First Base • 5-6
Scottsdale, Ariz.
Phoenix College

CAREER GAME HIGHS*
Runs: 4, vs. Central Arizona (2/23/16)
Hits: 3, last vs. Chandler-Gilbert (4/23/17)
HR: 2, at UTSA (3/17/18)
RBI: 5, last vs. LA Tech (3/25/18)
TB: 8, last at UTSA (3/17/18)

* - some statistics from junior college

2018 SEASON GAME HIGHS Runs: 2, at UTSA (3/17/18) Hits: 2, last vs. LA Tech (3/25/18) HR: 2, at UTSA (3/17/18) RBI: 5, vs. LA Tech (3/25/18) TB: 8, at UTSA (3/17/18)



20

MARIA PRIEST
FR • Infield/Pitcher • 5-9
Stonewall, Okla.
Latta HS

CAREER GAME HIGHS
IP: 8.0, vs. UT Arlington (3/4/18)
K: 6, vs. Prairie View (2/24/18)

2018 SEASON GAME HIGHS IP: 8.0, vs. UT Arlington (3/4/18) K: 6, vs. Prairie View (2/24/18)



21

MA-KA-WEE

JR • Infield • 5-5.5

Aledo, Texas

Aledo HS

CAREER GAME HIGHS
Runs: 2, last vs. UT Arlington (3/4/18)
Hits: 3, at Texas Tech (3/5/17)
HR: 1, last vs. Iowa State (3/14/18)
RBI: 3, vs. Houston Baptist (3/6/16)
TB: 6, (two times)

2018 SEASON GAME HIGHS Runs: 2, last vs. UT Arlington (3/4/18) Hits: 2, last at FAU (3/30/18) HR: 1, last vs. Iowa State (3/14/18) RBI: 2, last at FAU (3/30/18) TB: 4, vs. Iowa State (3/14/18)

#GMG 12 @MeanGreenSB ® 🕬 🖪



Grace Blagg

Outfield

Sr. → 5-3 → L/R Denton, TX → (NCTC)

- Appeared in 16 games this season as a pinch runner or pinch hitter
- Earned a spot as a walk-on in 2016
- Only returning senior on the team

Date	Opponent	Pos	AB	R	H	RBI	2B	3B	HR	ВВ	SB	CS	HBP	SAC	SF	GDP	K	PO	A	E	Avg
Feb 08	at UL Monroe	pr	0	0	0	0	0	0	0	0	0	0	0	0	0	0	0	0	0	0	.000
Feb 09	vs UT Martin	pr	0	0	0	0	0	0	0	0	0	0	0	0	0	0	0	0	0	0	.000
Feb 16	vs Bowling Green	pr	0	0	0	0	0	0	0	0	0	0	0	0	0	0	0	0	0	0	.000
Feb 16	vs Rhode Island	pr	0	0	0	0	0	0	0	0	0	0	0	0	0	0	0	0	0	0	.000
Feb 17	vs Mount St. Mary's	ph/of	0	0	0	0	0	0	0	1	0	0	0	0	0	0	0	1	0	0	.000
Feb 18	at Elon	ph	1	0	0	0	0	0	0	0	0	0	0	0	0	0	0	0	0	0	.000
Feb 24	PRAIRIE VIEW A&M	of	1	0	0	0	0	0	0	0	0	0	0	0	0	0	0	0	0	0	.000
Feb 25	GRAMBLING	ph	1	0	0	0	0	0	0	0	0	0	0	0	0	0	0	0	0	0	.000
Feb 25	PRAIRIE VIEW A&M	Ċ	0	0	0	0	0	0	0	0	0	0	0	0	0	0	0	0	0	0	.000
Mar 03	UT ARLINGTON	ph	1	0	0	0	0	0	0	0	0	0	0	0	0	0	0	0	0	0	.000
Mar 04	NICHOLLS	pr	0	0	0	0	0	0	0	0	0	0	0	0	0	0	0	0	0	0	.000
Mar 10	CHARLOTTE-2	of	0	0	0	0	0	0	0	0	0	0	0	0	0	0	0	0	0	0	.000
Mar 13	PACIFIC	pr	0	0	0	0	0	0	0	0	0	0	0	0	0	0	0	0	0	0	.000
Mar 14	IOWA STATE-1	of	0	0	0	0	0	0	0	0	0	0	0	0	0	0	0	0	0	0	.000
Mar 28	TEXAS SOUTHERN-1	of	1	0	0	0	0	0	0	0	0	0	0	0	0	0	1	0	0	0	.000
Mar 30	at Florida Atlantic-2	ph	0	0	0	0	0	0	0	1	0	0	0	0	0	0	0	0	0	0	.000
Totals		0gs	5	0	0	0	0	0	0	2	0	0	0	0	0	0	1	1	0	0	.000

On base pct. .286 • Slugging pct. .000

Year	avg	gp-ga	ab	r	h	2b	3b	hr	rbi	tb	alg%	bb	hbp	80	gdp	ob%	af	sh	ab-att	ро	а	0	fid%
2017	.000	24-2	12	5	0	0	0	0	0	0	.000	0	0	7	0	.000	0	0	1-3	3	0	0	1.000
2018	.000	16-0	5	0	0	0	0	0	0	0	.000	2	0	1	0	.286	0	0	0-0	1	0	0	1.000
TOTAL	.000	40-2	17	5	0	0	0	0	0	0	.000	2	0	8	0	.105	0	0	1-3	4	0	0	1.000



Katie Clark

Outfield

So. ► 5-3 ► L/L Katy, TX ► (Stephen F. Austin)


- Leads the team in BA (.387), runs (23), hits (41), total bases (61) sac flies (3) and stolen bases (11)
- Currently has a five-game hit streak; 7-18 (.389), 4 R, 2B, HR in streak

Date	Opponent	Pos	AB	R	н	RBI	2B	3B	HR	ВВ	SB	CS	HBP SAC	SF	GDP	K	PO	A	E	Avg
Feb 16	vs Bowling Green	ph	1	0	1	0	0	0	0	0	0	0	0 0		0	0	0	0	ō	1.000
Feb 16	vs Rhode Island	*of	3	1	1	0	0	0	0	0	1	0	0 1	0	0	0	1	0	0	.500
Feb 17	vs Mount St. Mary's	*of	4	1	1	1	0	0	0	0	2	0	0 0	0	0	2	0	0	0	.375
Feb 18	at Elon	*of	3	1	1	1	0	0	1	0	0	0	0 0	0	0	1	0	0	0	.364
Feb 24	PRAIRIE VIEW A&M	*of	4	1	3	0	0	0	0	0	2	0	0 0	0	0	0	1	0	0	.467
Feb 24	GRAMBLING	*of	3	0	0	0	0	0	0	0	0	0	0 0	0	0	0	1	0	0	.389
Feb 25	GRAMBLING	*of	3	2	3	2	0	0	0	0	1	0	0 0	1	0	0	0	0	0	.476
Feb 25	PRAIRIE VIEW A&M	*of	4	1	2	0	0	1	0	0	0	0	0 0	0	0	0	0	0	0	.480
Mar 02	UNIVERSITY OF TULS	*of	4	1	2	1	Ō	0	1	0	0	Ō	0 0	0	0	Ō	2	0	0	.483
Mar 03	UT ARLINGTON	*of	3	0	1	0	0	0	0	0	0	0	0 0	0	0	1	0	0	0	.469
Mar 03	NICHOLLS	*of	3	0	1	0	0	0	0	0	0	0	0 0		0	0	1	0	0	.457
Mar 04	NICHOLLS	*of	4	2	2	0	0	0	0	0	1	0	0 0	0	0	0	1	0	0	.462
Mar 04	UT ARLINGTON	*of	4	1	2	1	0	0	0	0	0	0	0 1	0	0	0	2	0	0	.465
Mar 10	CHARLOTTE-1	*of	3	0	0	1	0	0	0	0	0	0	0 0	1	0	0	3	0	0	.435
Mar 10	CHARLOTTE-2	*of	4	0	1	0	0	0	0	0	1	0	0 0	0	0	1	1	0	0	.420
Mar 11	CHARLOTTE	*of	4	0	1	0	1	0	0	0	0	0	0 0	0	0	0	0	0	0	.407
Mar 13	PACIFIC	*of	4	2	3	0	0	0	0	0	0	1	0 0	0	0	0	1	0	0	.431
Mar 13	UCONN	*of	3	0	0	0	0	0	0	0	0	0	0 0	0	0	1	0	0	0	.410
Mar 14	IOWA STATE-1	*of	4	0	1	0	Ö	0	0	0	0	0	0 0	0	0	1	4	0	0	.400
Mar 14	IOWA STATE-2	*of	4	2	1	0	0	0	0	0	0	0	0 0	0	0	0	1	0	0	.391
Mar 17	at UTSA-1	*of	4	2	2	2	0	0	2	0	0	0	0 0	0	0	0	2	0	0	.397
Mar 17	at UTSA-2	*of	4	0	0	0	0	0	0	0	0	0	0 0	0	0	0	2	0	0	.377
Mar 18	at UTSA	*of	2	0	1	1	0	0	0	2	1	0	0 0	0	0	0	1	0	0	.380
Mar 20	at Baylor	*of	3	0	0	0	0	0	0	0	0	0	0 0	0	0	0	1	0	0	.366
Mar 24	LA TÉCH-1	*of	4	1	4	1	1	0	0	0	0	0	0 0	0	0	0	2	0	0	.395
Mar 24	LA TECH-2	*of	2	1	0	1	0	0	0	1	0	0	0 0	1	0	1	3	1	0	.386
Mar 25	LA TECH	*of	4	1	2	1	1	0	0	0	0	0	0 0	0	0	1	2	0	0	.391
Mar 28	TEXAS SOUTHERN-1	*of	4	2	2	1	0	0	1	0	1	0	0 0	0	0	0	0	0	0	.396
Mar 30	at Florida Atlantic-1	*of	4	0	1	0	0	0	0	0	0	0	0 0	0	0	0	1	0	0	.390
Mar 30	at Florida Atlantic-2	*of	3	1	1	0	0	0	0	0	0	0	0 0	0	0	0	0	0	0	.388
Mar 31	at Florida Atlantic	*of	3	0	1	0	0	0	0	0	1	0	0 1	0	0	0	0	0	0	.387
Totals		30gs	106	23	41	14	3	1	5	3	11	1	0 3	3	0	9	33	1	0	.387

On base pct. .393 • Slugging pct. .575

Year	avg	gp-ga	ab	r	h	2b	3b	hr	rbi	tb	alg%	bb	hbp	80	gdp	ob%	af	ah	ab-att	ро	а	8	fid%
2018	.387	31-30	106	23	41	3	1	5	14	61	.575	3	0	9	0	.393	3	3	11-12	33	1	0	1.000
TOTAL	.387	31-30	106	23	41	3	1	5	14	61	.575	3	0	9	0	.393	3	3	11-12	33	1	0	1.000

#GMG @MeanGreenSB ® > •



Lauren Craine

Pitcher

Jr. ▶ 5-7 ▶ R/R Aledo, TX ▶ (Aledo HS)

- Redshirting in 2018 due to injury
- Team's only returning pitcher
- Career highs in wins (5), IP (81.2) and K (34) in 2017

								CRA	INE,	Lau	ren													
Year	avg	gp-ga	ab	r	h	2b	3b	hr	rbi	tb	alg%	bb	hbp	80	gdp	ob%	af	ah	ab-att		ро	а	0	fid%
2016	.000	0-0	0	0	0	0	0	0	0	0	.000	0	0	0	0	.000	0	0	0-0		0	14	0	1.000
2017	.000	0-0	0	0	0	0	0	0	0	0	.000	0	0	0	0	.000	0	0	0-0		3	4	0	1.000
TOTAL	.000	0-0	0	0	0	0	0	0	0	0	.000	0	0	0	0	.000	0	0	0-0		3	18	0	1.000
Year	era	W-I	арр	ga	cg	aho	sv	ip	h		r er	bb	80	20	3b	hr	1 3	bf	bavg	wp	hbp	bk	af	a sha
2016	6.54	1-6	28	5	0	0/0	1	63.1	99	- 5	1 46	16	16	18	2	14	3	08	.349	2	3	1	17	2 3
2017	8.16	5-6	27	12	3	2/0	0	81.2	108	8	0 74	36	34	25	2	16	3	98	.314	3	8	0	1	2 8
TOTAL	7.45	6-12	55	17	3	2/0	1	145.0	207	13	1 120	52	50	43	4	30	7	06	.330	5	11	1	4	4 11



Sally Gastelo

Outfield

Jr. → 5-5 → R/R Yuma, AZ → (Arizona Western)

- Snapped an 0-for-10 slump with an RBI double vs. Texas Southern
- Started in 13 of 34 games for the Mean Green this season
- Played with Sam Rea at Phoenix College her freshman year

Date	Opponent	Pos	AB	R	H	RBI	2B	3B	HR	ВВ	SB		HBP SA	AC.	SF (_	K	PO	A	E	Avg
Feb 08	at UL Monroe	pr/of	1	1	1	1	1	0	0	0	0	0	0	U	0	0	U		U	U	1.000
Feb 08	vs Central Arkansas	*of	4	1	- 1	0	1	0	0	0	0	0	0	0	0	0	0	1	0	0	.400
Feb 09	vs UT Martin	*of	3	1	1	0	0	0	0	0	0	0	0	0	0	0	0	0	0	1	.375
Feb 16	vs Bowling Green	*of	4	0	1	1	0	0	0	0	0	0	0	0	0	0	1	0	0	0	.333
Feb 16	vs Rhode Island	*dh	4	1	1	2	0	0	1	0	0	0	0	0	0	0	0	0	0	0	.312
Feb 17	vs Mount St. Mary's	*dh	2	1	0	1	0	0	0	0	0	0	1	0	0	0	0	0	0	0	.278
Feb 18	at Elon	ph	1	0	0	0	0	0	0	0	0	0	0	0	0	0	0	0	0	0	.263
Feb 24	PRAIRIE VIEW A&M	*of/dh	3	1	1	1	1	0	0	0	0	0	0	0	0	0	0	0	0	0	.273
Feb 25	GRAMBLING	*of	3	1	1	0	0	0	0	0	2	0	0	0	0	0	1	0	0	0	.280
Feb 25	PRAIRIE VIEW A&M	ph	1	0	0	0	0	0	0	0	0	0	0	0	0	0	0	0	0	0	.269
Mar 02	UNIVERSITY OF TULS	*dh	2	0	0	0	0	0	0	0	0	0	0	0	0	0	2	0	0	0	.250
Mar 03	NICHOLLS	*dh	3	0	0	0	0	0	0	0	0	0	0	0	0	0	1	0	0	0	.226
Mar 04	NICHOLLS	ph	1	0	0	Õ	Õ	0	0	Õ	Õ	Õ	0	0	0	Õ	0	0	0	0	.219
Mar 04	UT ARLINGTON	*dh	3	2	2	4	Õ	0	2	Õ	Õ	Õ	0	1	Ö	Õ	0	0	0	0	.257
Mar 10	CHARLOTTE-1	ph/of	1	ō	ō	0	ŏ	0	ō	ŏ	Õ	Õ	Õ	0	ŏ	Õ	0	2	Õ	Õ	.250
Mar 10	CHARLOTTE-2	*of	2	0	Õ	Õ	Õ	0	Õ	Õ	0	Õ	0	0	ŏ	Õ	1	ō	0	Õ	.237
Mar 11	CHARLOTTE	ph	1	Õ	1	Õ	ŏ	0	Õ	ŏ	Õ	Õ	Õ	0	ŏ	Õ	0	0	Õ	Õ	.256
Mar 13	PACIFIC	ph/of	2	Õ	Ó	o o	ñ	0	Õ	ŏ	0	Õ	0	Õ	ŏ	0	1	0	Õ	Õ	.244
Mar 13	UCONN	*of	3	ň	ŏ	ŏ	ŏ	Õ	ŏ	ŏ	Õ	Õ	Õ	ň	ŏ	Õ	Ó	1	ň	1	227
Mar 14	IOWA STATE-1	ph	1	ŏ	ŏ	ñ	ñ	ñ	ŏ	ŏ	ñ	ñ	ů.	ň	ŏ	0	1	0	ŏ	0	.222
Mar 17	at UTSA-2	ph	1	ň	ŏ	ň	ŏ	ň	ň	ŏ	ň	ň	Õ	ň	ŏ	ň	Ó	0	ň	ŏ	.217
Mar 18	at UTSA	*of	2	ŏ	ň	ő	ñ	0	ŏ	1	0	ň	0	ň	ŏ	0	1	5	ň	ň	.208
Mar 20	at Baylor	-	1	ň	0	ŏ	0	0	ň	6	0	0	0	0	ŏ	0	- 1	0	ň	0	204
Mar 28	TEXAS SOUTHERN-1	ph dh	2	0	1	1	1	0	0	ŏ	0	0	0	0	ŏ	0	0	0	0	0	.216
			4	0	0	,	0	0	- v	, o	0	0	0	0	0	0	0	0	0	0	
Mar 30	at Florida Atlantic-2	of 12aa	E2	9	11	11	U	0	3	4	2	0	1	1	0	0	10	10	0	2	.212
Totals		13gs	52	9	11	11	4	U	3	- 1	2	U	- 31		U	0	10	10	U	2	.212

On base pct. .241 • Slugging pct. .462

Year	avg	gp-ga	ab	г	h	2b	3b	hr	rbi	tb	alg%	bb	hbp	80	gdp	ob%	af	ah	ab-aff	po	а		fid%
2018	.212	25-13	52	9	11	4	0	3	11	24	.462	1	1	10	0	.241	0	1	2-2	10	0	2	.833
TOTAL	.212	25-13	52	9	11	4	0	3	11	24	.462	1	1	10	0	.241	0	1	2-2	10	0	2	.833

#GMG @MeanGreenSB ® • If



Hannah Gerecke

Outfield

Jr. ▶ 5-7 ▶ R/R La Grange, TX ▶ (La Grange HS)

- Started in 20 of 34 games for the Mean Green this season, including eight straight before the series finale against FAU
- Recorded a season-high two hits in game one vs. LA Tech

Date Feb 08	Opponent at UL Monroe	Pos *of	AB 3	R	H	RBI 0	2B	3B 0	HR 0	BB 0	SB	CS 0	нвр 9	SAC 0	SF (GDP 0	K	PO 0	A 0	E	Avg .333
Feb 08	vs Central Arkansas	*of	3	n	- 1	ŏ	Ó	ŏ	ő	ő	Ó	1	ň	Ö	ñ	ő	Ó	ň	0	ň	.333
Feb 09	vs UT Martin	*of	2	0	0	ŏ	ň	ň	0	ŏ	ň	ó	ŏ	0	ň	ň	2	1	0	ň	.250
Feb 16	vs Bowling Green	pr	ñ	1	ñ	ŏ	ő	ñ	ñ	ő	Ŏ.	ŏ	ŏ	0	ñ	0	ō	Ó	Ö	Õ	.250
Feb 16	vs Rhode Island	*of	2	4	1	ŏ	ŏ	ň	0	ň	ň	ŏ	ŏ	1	ň	ŏ	ő	2	Ö	ň	.300
Feb 17	vs Mount St. Mary's	ph/of	6	0	Ó	1	0	ŏ	0	1	0	0	0	0	0	0	0	6	0	0	.300
Feb 18	at Elon	*of	2	0	0	6	0	0	0	0	0	ŏ	ŏ	0	0	0	ŏ	0	0	0	.250
Feb 24	PRAIRIE VIEW A&M	*of	2	0	0	ŏ	0	0	0	0	0	ŏ	ŏ	0	0	0	0	ŏ	0	0	.214
Feb 24	GRAMBLING	200	2	1	0	0	ŏ	0	0	0	0	Ů,	0	0	0	0	Ö	0	0	0	214
Feb 25	PRAIRIE VIEW A&M	pr *of/of	U	1	0	- 1	0	Ü	1	_	0	0	Ů,	0	0	0	Ü	4		0	
		*of	3	4	2	1	0	0	0	0	0	V	0	0	0	0	4	Ļ	0	0	.294
Mar 02	UNIVERSITY OF TULS		3	0	0	Ů.	0	0	0	0	0	0	0	0	0	0		0	0	0	.250
Mar 03	UT ARLINGTON	*of	2	0	0	0	0	0	0	0	0	0	0	0	0	0	0	2	0	0	.227
Mar 04	NICHOLLS	*of	3	0	- 0	0	0	0	0		0	U	Ů.	0	0	0		3	0	0	.240
Mar 04	UT ARLINGTON	of	1	0	U	0	0	U	0	0	0	Ü	U	0	0	0	0	U	U	0	.231
Mar 10	CHARLOTTE-2	of	1	0	1	0	U	0	U	U	0	0	0	U	0	U	U	1	U	0	.259
Mar 11	CHARLOTTE	*of	2	0	0	0	0	0	0	1	0	0	0	0	0	0	2	1	0	0	.241
Mar 13	PACIFIC	ph	1	0	1	0	0	0	0	0	0	0	0	0	0	0	0	0	0	0	.267
Mar 13	UCONN	of	0	0	0	0	0	0	0	0	0	0	0	0	0	0	0	1	0	0	.267
Mar 14	IOWA STATE-1	*of	2	0	0	0	0	0	0	0	0	0	0	0	0	0	1	1	0	0	.250
Mar 14	IOWA STATE-2	of	0	0	0	0	0	0	0	0	0	0	0	0	0	0	0	0	0	0	.250
Mar 17	at UTSA-1	ph/of	2	0	0	0	0	0	0	0	0	0	0	0	0	0	0	3	0	0	.235
Mar 17	at UTSA-2	*of	2	0	0	0	0	0	0	0	0	0	0	0	0	0	0	4	0	0	.222
Mar 20	at Baylor	*of	1	0	0	0	0	0	0	0	0	0	0	0	0	0	0	3	0	0	.216
Mar 24	LA TÉCH-1	*of	2	2	2	0	- 1	0	0	1	0	0	0	0	0	0	0	5	1	1	.256
Mar 24	LA TECH-2	*of	2	0	- 1	0	1	0	0	0	0	0	1	0	0	0	0	1	0	0	.268
Mar 25	LA TECH	*of	3	0	1	0	0	0	0	0	0	0	0	0	0	0	0	0	0	0	.273
Mar 28	TEXAS SOUTHERN-1	*of	1	0	0	0	0	0	0	0	0	0	0	0	0	0	0	1	0	0	.267
Mar 30	at Florida Atlantic-1	*of	2	0	0	0	0	0	0	0	0	0	0	0	0	0	0	1	0	0	.255
Mar 30	at Florida Atlantic-2	*of/of	1	0	0	0	0	0	0	0	0	0	0	0	0	0	0	0	0	0	.250
Mar 31	at Florida Atlantic	pr/of	0	0	0	0	0	0	0	0	0	0	0	0	0	0	0	0	0	0	.250
Totals		20gs	48	8	12	2	3	0	1	3	1	1	1	1	0	0	8	36	1	1	.250

On base pct. .308 • Slugging pct. .375



Camille Grahmann

Outfield

So. ► 5-2 ► L/R Hallettsville, TX ► (Hallettsville HS)

- Started in 15 of 34 games for the Mean Green this season
- Ranks third on the team with four stolen bases
- Batting 4-for-6 (.667) with two runs scored in the last three games

Date Feb 00	Opponent	Pos	AB	R	Н	RBI	2B	3B	HR	BB	SB	CS	HBP S	AC	SF	GDP	K	PO	A	E	Avg
Feb 08	at UL Monroe	*of	1	- 1	U	0	0	U	U	- !	U	U	U		U	U	_	2	U	U	.000
Feb 08	vs Central Arkansas	*dh	3	1	U	0	U	0	0	1	0	- 1	U	0	0	0	U	U	0	U	.000
Feb 16	vs Bowling Green	*of	3	0	0	0	0	0	0	0	0	0	0	1	0	0	1	1	0	0	.000
Feb 17	vs Mount St. Mary's	*of	3	0	0	0	0	0	0	0	0	0	0	0	0	0	1	0	0	0	.000
Feb 24	PRAIRIE VIEW A&M	pr/of	1	0	0	0	0	0	0	0	0	0	0	0	0	0	0	0	0	0	.000
Feb 24	GRAMBLING	*of	3	0	0	0	0	0	0	0	0	0	0	0	0	0	1	0	0	0	.000
Feb 25	PRAIRIE VIEW A&M	*of/dh	3	0	2	0	0	0	0	0	1	1	0	0	0	0	0	1	0	0	.118
Mar 03	UT ARLINGTON	*dh	2	0	1	0	0	0	0	0	0	0	0	0	0	0	0	0	0	0	.158
Mar 03	NICHOLLS	*of	3	0	0	Ō	Ō	0	0	0	0	0	0	0	0	Õ	1	0	0	Ö	.136
Mar 04	NICHOLLS	*dh	0	1	0	Õ	0	0	0	3	1	0	0	0	ō	Õ	0	0	0	0	.136
Mar 04	UT ARLINGTON	*of	2	1	1	Õ	Õ	Õ	Õ	Õ	Ó	0	Õ	1	Õ	Õ	0	4	Õ	ŏ	.167
Mar 10	CHARLOTTE-1	*of	1	0	ò	Õ	o o	0	0	1	0	0	0	0	0	Õ	1	2	0	ő	.160
Mar 11	CHARLOTTE	pr	0	Õ	ň	ő	Õ	Õ	Õ	ó	Õ	Õ	Õ	ŏ	ň	Õ	Ó	ō	Õ	ŏ	.160
Mar 13	PACIFIC	*of	1	1	ő	Ő.	0	ñ	Õ	1	1	o.	Õ	ŏ	o.	Õ	1	0	Ů.	Õ	.154
Mar 14	IOWA STATE-1	pr	Ó	Ó	ŏ	ŏ	Õ	ŏ	ŏ	ó	Ó	ñ	ő	ŏ	ŏ	ŏ	Ó	Õ	ŏ	ŏ	154
Mar 14	IOWA STATE-2	*of	2	ň	ň	ŏ	ñ	ñ	ň	ő	ñ	ñ	ñ	1	ñ	ŏ	ñ	1	n	1	.143
Mar 17	at UTSA-1	*of	1	0	ŏ	ŏ	ŏ	ň	Õ	ŏ	ŏ	o o	ň	ó	ŏ	ŏ	1	1	0	ò	138
Mar 17	at UTSA-2	pr	n	1	ŏ	ŏ	0	ň	ŏ	ŏ	ŏ	0	0	ň	0	ŏ	0	0	0	ŏ	.138
Mar 18	at UTSA		0	6	0	0	0	0	ŏ	ŏ	0	0	0	ď	0	0	0	0	0	0	.138
		pr	4	0	v	0	0	0	Ů.	Ü	0	0	0	V	0	0	4	0	U	0	
Mar 20	at Baylor	ph	1	U	Ų	U	U	0	U	U	U	U	0	U	Ü	U	1	U	U	Ü	.133
Mar 28	TEXAS SOUTHERN-1	of	2	1	1	0	0	0	0	0	1	0	0	0	0	0	0	1	0	0	.156
Mar 30	at Florida Atlantic-1	ph	1	1	- 1	0	0	0	0	0	0	0	0	0	0	0	0	0	0	0	.182
Mar 31	at Florida Atlantic	*of	3	0	2	- 0	0	0	0	0	0	0	0	0	0	0	0	2	0	0	.222
Totals		15gs	36	8	8	0	0	0	0	7	4	2	0	4	0	0	9	15	0	1	.222

On base pct. .349 . Slugging pct. .222

Year	avg	gp-ga	ab	г	h	2b	3b	hr	rbi	tb	alg%	bb	hbp	80	gdp	ob%	af	ah	ab-att	po	3	. 0	fid%
2017	.240	47-31	100	16	24	0	2	0	3	28	.280	6	2	23	1	.296	0	0	10-12	19	0	0	1.000
2018	.222	23-15	36	8	8	0	0	0	0	8	.222	7	0	9	0	.349	0	4	4-6	15	0	1	.938
TOTAL	.235	70-46	136	24	32	0	2	0	3	36	.265	13	2	32	1	.311	0	4	14-18	34	0	1	.971



Lacy Gregory

Infield

So. ► 5-5 ► R/R Kingwood, TX ► (Kingwood HS)

- Leads the team in RBI (27), doubles (7) and plate appearances (119)
- Three multi-hit performances in the last six games (7-for-17); had four in the previous 28 games

Date	Opponent	Pos	AB	R	н	RBI	2B	3B	HR	ВВ	SB		HBP S			GDP	K	PO	A	E	Avg
Feb 08	at UL Monroe	*2b	4	2	4	8	1	0	2	0	0	0		0	0	0	0	0	2	0	1.000
Feb 08	vs Central Arkansas	*2b	3	0	1	2	1	0	0	1	0	0	0	0	0	0	0	1	1	0	.714
Feb 09	vs UT Martin	*dh	3	0	2	2	0	0	0	0	0	0	0	0	0	0	0	0	0	0	.700
Feb 16	vs Bowling Green	*2b	3	0	0	0	0	0	0	- 1	0	0	0	0	0	0	0	4	0	0	.538
Feb 16	vs Rhode Island	*2b	3	1	1	2	0	0	0	1	0	0	0	0	0	0	0	1	0	0	.500
Feb 17	vs Mount St. Marv's	*2b	3	0	0	0	0	0	0	1	0	0	0	0	0	0	0	1	3	0	.421
Feb 18	at Elon	*2b	3	0	0	0	0	0	0	0	0	0	0	0	0	0	0	2	0	0	.364
Feb 24	PRAIRIE VIEW A&M	*1b	1	2	0	0	0	0	0	2	1	0	0	1	0	0	0	12	0	0	.348
Feb 24	GRAMBLING	*dh	3	1	1	0	0	0	0	0	0	0		0	0	0	0	0	0	0	.346
Feb 25	GRAMBLING	*dh	3	3	2	3	0	1	1	1	0	Ō		0	0	0	0	0	0	0	.379
Feb 25	PRAIRIE VIEW A&M	*2b/ss	3	1	1	0	1	0	0	0	0	0		1	0	0	0	1	3	0	.375
Mar 02	UNIVERSITY OF TULS	*2b	4	0	0	0	0	0	0	0	0	Ö		0	0	0	Ō	0	3	0	.333
Mar 03	UT ARLINGTON	*1b	3	0	1	Õ	1	Õ	Ö	Õ	Õ	ŏ		Õ	0	Õ	ŏ	4	0	0	.333
Mar 03	NICHOLLS	*2b	3	ñ	Ó	Õ	Ó	ŏ	Ŏ	0	0	ŏ		Õ	Ö	ŏ	ŏ	1	1	0	.310
Mar 04	NICHOLLS	*2b	3	1	0	1	ŏ	ŏ	ŏ	1	Õ	ŏ		ŏ	Ö	ŏ	ŏ	1	2	Ö	289
Mar 04	UT ARLINGTON	*2b	4	n	ő	Ó	ŏ	ŏ	ŏ	ó	ŏ	ŏ		ŏ	ŏ	ŏ	ŏ	3	1	2	.265
Mar 10	CHARLOTTE-1	*dh	1	0	ň	ŏ	ŏ	ŏ	ŏ	1	0	ŏ		1	ŏ	ŏ	1	ŏ	Ó	ō	260
Mar 10	CHARLOTTE-2	*dh	2	1	1	1	ŏ	ŏ	Ö	Ó	ő	ŏ		Ó	ő	ŏ	ó	ŏ	ŏ	Ö	.264
Mar 11	CHARLOTTE	*dh	3	0	4	0	ŏ	ŏ	Ö	0	ŏ	ŏ		ő	ő	ŏ	ŏ	ŏ	ő	0	.268
Mar 13	PACIFIC	*dh/2b	3	0	4	4	0	ő	0	0	ŏ	ő	0	0	1	ŏ	4	ŏ	0	0	.271
Mar 13	UCONN	*2b	3	0	4	- 1	V	ŏ	0	o o	ŏ	ŏ		0	0	ŏ	4	1	1	0	274
Mar 14	IOWA STATE-1	*2b	3	1	4	Ů.	4		0	- 1	0	0	0	0	_		ó	2	0	0	
			2	1	1	0	1	0	0	1	_			0	0	0	_	2		0	.281
Mar 14	IOWA STATE-2	*2b	3	1	1	3	Ų	U	1	U	0	0		1	0	0	0	U	4	U	.284
Mar 17	at UTSA-1	*2b	4	0	4	1	1	0	0	0	0	0		0	0	0	0	1	2	0	.296
Mar 17	at UTSA-2	*2b	4	0	1	0	0	0	0	0	0	0		0	0	0	Ų	1	3	0	.293
Mar 18	at UTSA	*2b	4	0	1	0	0	0	0	0	0	0	0	0	0	0	1	1	0	0	.291
Mar 20	at Baylor	*2b	3	0	0	0	0	0	0	0	0	0		0	0	0	1	2	1	0	.280
Mar 24	LA TECH-1	*2b	3	0	0	0	0	0	0	0	0	0		0	0	0	2	1	0	0	.271
Mar 24	LA TECH-2	*dh	3	1	2	1	0	0	1	0	0	0		0	0	0	0	0	0	0	.284
Mar 25	LA TECH	*2b	4	3	3	1	1	0	1	0	0	0	0	0	0	0	0	1	0	0	.304
Mar 28	TEXAS SOUTHERN-1	*2b	1	1	0	0	0	0	0	0	0	0	1	0	0	0	0	0	0	0	.301
Mar 30	at Florida Atlantic-1	*2b	4	0	0	0	0	0	0	0	0	0	0	0	0	0	1	2	4	0	.289
Mar 30	at Florida Atlantic-2	*2b/dh	2	0	2	1.	0	0	0	0	0	0	0	0	0	0	0	1	1	0	.303
Mar 31	at Florida Atlantic	*2b	3	0	0	0	0	0	0	0	0	0	1	0	0	1	0	4	1	0	.294
Totals		34gs	102	19	30	27	7	1	6	10	1	0	2	4	1	1.	8	48	33	2	.294

On base pct. .365 • Slugging pct. .559

Year	avg	gp-ga	ab	г	h	2b	3b	hr	rbi	tb	alg%	bb	hbp	80	gdp	ob%	af	ah	ab-att	ро	a	8	fid%
2017	.317	56-56	167	22	53	11	1	7	34	87	.521	16	4	27	2	.386	2	5	4.4	100	28	4	.970
2018	.294	34-34	102	19	30	7	1	6	27	57	.559	10	2	8	1	.365	1	4	1-1	48	33	2	.976
TOTAL	.309	90-90	269	41	83	18	2	13	61	144	.535	26	6	35	3	.378	3	9	5-5	148	61	6	.972



Lindsay Gregory

Utility

So. ► 5-5 ► R/R Kingwood, TX ► (Kingwood HS)

- Tied for the team lead in doubles (7) and sac bunts (9)
- Started 28 straight games at shortstop for the Mean Green
- Named to the C-USA All-Freshman Team in 2017

Date Feb 08	Opponent at UL Monroe	Pos *SS	AB 3	R 2	H	RBI 0	2B 0	3B 0	HR 0	BB	SB	CS 0	HBP 0	SAC	SF 0	GDP 0	0	PO 3	A	E ₂	Avg .333
Feb 08	vs Central Arkansas		3	4	- 1	0	0		ő		-	0				0		1	4	0	
	vs UT Martin	*SS	- 4		,	0	0	0	V	0	0		0	0	0	0	0	2	3	0	.286
Feb 09		*SS	1	0	U	0		0	0	_	0	0	0		U	0	0		- TOTAL	0	
Feb 16	vs Rhode Island	*SS	3	0	0	1	0	0	0	0	0	0	0	0	1	0	- 1	3	0	1	.182
Feb 18	at Elon	*SS	2	U	Ų	0	Ü	0	U	0	0	0	0	U	0	0	1	5	0	0	.154
Feb 24	PRAIRIE VIEW A&M	*SS	3	0	1	0	0	0	0	0	0	1	0	0	0	0	0	0	3	0	.188
Feb 24	GRAMBLING	*SS	2	0	2	0	1	0	0	0	2	0	0	0	0	0	0	2	0	0	.278
Feb 25	GRAMBLING	*ss/dh	3	-1	1	3	0	1	0	0	0	0	0	0	0	0	1	1	2	0	.286
Feb 25	PRAIRIE VIEW A&M	*SS	1	0	0	0	0	0	0	1	0	0	0	0	0	0	1	2	1	0	.273
Mar 02	UNIVERSITY OF TULS	*SS	3	0	0	0	0	0	0	0	0	0	0	0	0	0	1	1	1	0	.240
Mar 03	UT ARLINGTON	*SS	2	0	1	0	0	0	0	0	0	0	0	0	0	0	0	1	1	0	.259
Mar 03	NICHOLLS	*SS	1	0	0	0	0	0	0	0	0	0	0	- 1	0	0	0	2	3	0	.250
Mar 04	NICHOLLS	*SS	3	1	2	0	2	0	0	1	0	0	0	0	0	0	0	3	2	0	.290
Mar 04	UT ARLINGTON	*SS	4	1	2	1	1	0	0	1	0	0	0	0	0	0	0	1	2	1	.314
Mar 10	CHARLOTTE-1	*SS	2	0	0	0	0	0	0	2	0	0	0	0	0	0	1	0	1	0	.297
Mar 10	CHARLOTTE-2	*SS	4	1	2	0	1	0	0	0	0	0	0	0	0	0	0	1	2	0	.317
Mar 11	CHARLOTTE	*SS	3	0	0	0	0	0	0	0	0	0	0	0	0	0	1	1	2	0	.295
Mar 13	PACIFIC	*SS	2	1	2	1	0	0	0	1	1	0	0	- 1	0	0	0	0	3	0	.326
Mar 13	UCONN	*SS	3	0	1	0	0	0	0	0	0	0	0	0	0	0	0	3	3	0	.327
Mar 14	IOWA STATE-1	*SS	3	0	0	0	0	0	0	0	0	0	0	1	0	0	1	4	1	0	.308
Mar 14	IOWA STATE-2	*SS	2	2	1	0	0	0	0	1	0	0	0	1	0	0	0	4	4	2	.315
Mar 17	at UTSA-1	*SS	4	1	1	0	1	0	0	0	0	0	0	0	0	0	1	1	0	0	.310
Mar 17	at UTSA-2	*SS	3	1	1	0	0	0	0	1	0	0	0	0	0	0	0	0	1	0	.311
Mar 18	at UTSA	*SS	4	0	0	0	0	0	0	0	0	0	0	0	0	0	1	1	1	0	.292
Mar 20	at Baylor	*SS	2	0	1	0	0	0	0	0	0	0	1	0	0	0	1	3	0	0	.299
Mar 24	LA TÉCH-1	*SS	3	0	2	2	0	0	0	0	0	1	0	1	0	0	0	5	1	0	.314
Mar 24	LA TECH-2	*SS	2	0	0	0	0	0	0	0	0	0	1	1	0	0	0	2	3	0	.306
Mar 25	LA TECH	*SS	4	0	1	1	1	0	0	0	0	0	0	0	0	0	0	4	0	2	.303
Mar 28	TEXAS SOUTHERN-1	*SS	2	0	0	0	0	0	0	0	0	0	0	0	0	0	1	0	1	0	.295
Mar 30	at Florida Atlantic-1	*SS	2	0	1	0	0	0	0	1	0	0	0	- 1	0	0	0	1	1	1	.300
Mar 30	at Florida Atlantic-2	*SS	1	1	0	0	0	0	0	1	0	0	0	0	0	0	0	2	0	0	.296
Mar 31	at Florida Atlantic	*SS	3	1	0	0	0	0	0	1	0	0	0	0	0	0	0	0	2	0	.286
Totals		32gs	84	14	24	9	7	1	0	12	3	2	2	9	1	0	12	59	49	9	.286

On base pct. .384 • Slugging pct. .393

Year	avg	gp-ga	ab	г	h	2b	3b	hr	rbi	tb	alg%	bb	hbp	80	gdp	ob%	af	ah	ab-att	ро	3	0	fid%
2017	.307	55-54	163	19	50	10	0	3	22	69	.423	13	5	24	0	.374	1	11	9-10	123	65	7	.964
2018	.286	32-32	84	14	24	7	1	0	9	33	.393	12	2	12	0	.384	1	9	3-5	59	49	9	.923
TOTAL	.300	87-86	247	33	74	17	1	3	31	102	.413	25	7	36	0	.377	2	20	12-15	182	114	16	.949

#GMG 20 @MeanGreenSB © ** II



Miranda Holguin

Utility

Fr. → 5-0 → R/R Cibolo, TX → (Steele HS)

- Recorded her first collegiate hit, RBI and run against Texas Southern
- Appeared in 22 of the Mean Green's 34 games, including the team's last seven games

Date Feb 08	Opponent at UL Monroe	Pos 2b	AB	R 0	H 0	RBI	2B	3B	HR 0	BB	SB	CS	НВР О	SAC 0	SF	GDP	K	PO 1	A	E	Avg .000
Feb 08	vs Central Arkansas	SS	ŏ	ő	ő	ŏ	ŏ	ŏ	ő	ő	Ö	ő	ő	ő	Ö	Ö	ŏ	0	Õ	2	.000
Feb 16	vs Bowling Green	*SS	3	Õ	Ö	ŏ	ŏ	ŏ	Ö	Ŏ	ŏ	ŏ	Ŏ	Õ	Õ	ŏ	1	2	5	1	.000
Feb 16	vs Rhode Island	2b	0	0	0	0	0	0	0	0	0	0	0	0	0	0	0	0	0	0	.000
Feb 17	vs Mount St. Mary's	2b	0	0	0	0	0	0	0	0	0	0	0	0	0	0	0	0	3	0	.000
Feb 25	GRAMBLING	pr/2b	0	0	0	0	0	0	0	0	0	0	0	0	0	0	0	0	0	0	.000
Feb 25	PRAIRIE VIEW A&M	2b	0	0	0	0	0	0	0	0	0	0	0	0	0	0	0	0	0	0	.000
Mar 04	UT ARLINGTON	2b	0	0	0	0	0	0	0	0	0	0	0	0	0	0	0	0	1	0	.000
Mar 10	CHARLOTTE-1	*2b	3	0	0	0	0	0	0	0	0	0	0	0	0	0	1	2	1	0	.000
Mar 10	CHARLOTTE-2	*2b	2	0	0	0	0	0	0	0	0	0	0	0	0	0	0	3	1	0	.000
Mar 11	CHARLOTTE	*2b	1	0	0	0	0	0	0	0	0	0	0	0	0	0	0	5	2	0	.000
Mar 13	UCONN	2b	0	0	0	0	0	0	0	0	0	0	0	0	0	0	0	1	0	0	.000
Mar 14	IOWA STATE-1	2b	0	0	0	0	0	0	0	0	0	0	0	0	0	0	0	0	1	0	.000
Mar 14	IOWA STATE-2	2b	0	0	0	0	0	0	0	0	0	0	0	0	0	0	0	0	1	0	.000
Mar 18	at UTSA	pr/2b	0	0	0	0	0	0	0	0	0	0	0	0	0	0	0	1	0	0	.000
Mar 24	LA TECH-1	2b	0	0	0	0	0	0	0	0	0	0	0	0	0	0	0	0	0	0	.000
Mar 24	LA TECH-2	2b	0	0	0	0	0	0	0	0	0	0	0	0	0	0	0	1	1	0	.000
Mar 25	LA TECH	pr	0	0	0	0	0	0	0	0	0	0	0	0	0	0	0	0	0	0	.000
Mar 28	TEXAS SOUTHERN-1	SS	2	1	1	1	0	0	0	0	0	0	0	0	0	0	0	2	3	0	.091
Mar 30	at Florida Atlantic-1	2b	0	0	0	0	0	0	0	0	0	0	0	0	0	0	0	0	0	0	.091
Mar 30	at Florida Atlantic-2	ph/ss	0	1	0	0	0	0	0	1	0	0	0	0	0	0	0	0	0	0	.091
Mar 31	at Florida Atlantic	2b	0	0	0	0	0	0	0	0	0	0	0	0	0	0	0	0	0	0	.091
Totals		4gs	11	2	1	1	0	0	0	1	0	0	0	0	0	0	2	18	19	3	.091

On base pct. .167 • Slugging pct. .091

Year	avg	gp-ga	ab	r	h	2b	3b	hr	rbi	tb	alg%	bb	hbp	80	gdp	ob%	af	sh	ab-att	ро	а	. 0	fid%
2018	.091	22-4	11	2	1	0	0	0	1	1	.091	1	0	2	0	.167	0	0	0-0	18	19	3	.925
TOTAL	.091	22-4	11	2	1	0	0	0	1	1	.091	1	0	2	0	.167	0	0	0-0	18	19	3	.925



Ally Lindsey

Pitcher

Fr. ▶ 5-9 ▶ R/R Flower Mound, TX ▶ (Marcus HS)

- Tied her career high with four innings pitched and three strikeouts against Florida Atlantic on March 30
- District 5-6A Pitcher of the Year in 2017

Date	Opponent	GS	IP	Н	R	ER	ВВ	SO	2B	3B	HR	WP	вк нв	P IBI	Score	W-L	Sv	ERA	NP
Feb 16	vs Rhode Island		1.0	0	2	2	2	0	0	0	0	0	0	1	7-5	0-0	0	14.00	24
Feb 18	at Elon		0.0	1	0	0	1	0	0	0	0	0	0	1 (1-6	0-0	0	14.00	7
Feb 25	GRAMBLING		1.0	1	0	0	0	0	0	0	0	1	0) (14-3	0-0	0	7.00	12
Feb 25	PRAIRIE VIEW A&M	*	4.0	1	0	0	2	2	1	0	0	0	0	1 (3-2	0-0	0	2.33	51
Mar 03	UT ARLINGTON		1.2	7	7	5	1	1	1	0	1	1	0) (0-10	0-0	0	6.39	56
Mar 04	NICHOLLS	*	2.0	3	3	3	3	0	1	0	1	0	0) (7-10	0-0	0	7.24	37
Mar 10	CHARLOTTE-2		0.0	1	0	0	1	0	1	0	0	1	0	1	4-7	0-0	0	7.24	7
Mar 13	PACIFIC		3.0	1	2	2	3	3	0	0	0	0	0) (4-10	0-0	0	6.63	65
Mar 17	at UTSA-2		0.2	1	0	0	0	0	1	0	0	0	0) (6-9	0-0	0	6.30	10
Mar 25	LA TECH		0.1	1	2	2	2	0	0	0	1	0	0) (9-7	0-0	0	7.17	21
Mar 30	at Florida Atlantic-2	300	4.0	8	4	4	2	3	2	0	0	0	0) (4-12	0-0	0	7.13	87
Totals		2	17.2	25	20	18	17	9	7	0	3	3	0	1 (59-81	0-0	0	7.13	-

Year	ега	W-I	app	ga	cg	aho	87	ip	h	г	er	bb	80	2b	3b	hr	bf	bavg	wp	hbp	bk	əfa	sha
2018	7.13	0-0	11	2	0	0/0	0	17.2	25	20	18	17	9	7	0	3	99	.329	3	4	0	1	1
TOTAL	7.13	0-0	11	2	0	0/0	0	17.2	25	20	18	17	9	7	0	3	99	.329	3	4	0	1	1

#GMG 22 @MeanGreenSB ® > r



Rhylie Makawe

Infield

Jr. → 5-5.5 → R/R Aledo, TX → (Aledo HS)

- Leads the team in on-base percentage (.424) and hit-by-pitches (6)
- Started the last 20 games at first base for the Mean Green
- Hit .314 in the month of March (16-for-51); hit .263 in February

Date Feb 08	Opponent at UL Monroe	Pos *1b	AB 3	R	H 0	RBI 0	2B 0	3B 0	HR 0	ВВ	SB 0	CS 0	HBP S	AC 0	SF 0	GDP 0	K	PO 5	A	E	Avg .000
Feb 08	vs Central Arkansas	*1b	2	ŏ	1	1	ŏ	ő	ŏ	1	ő	ŏ	ő	ŏ	ŏ	Ö	ő	8	ŏ	ò	.200
Feb 09	vs UT Martin	*3b	5	ŏ	Ó	ó	ŏ	ŏ	ŏ	ó	ő	ŏ	ň	ŏ	ŏ	ŏ	1	1	ŏ	ŏ	.143
Feb 16	vs Bowling Green	ph	1	ŏ	1	1	Õ	ő	ŏ	ŏ	Ö	ŏ	ő	Ö	o o	ŏ	Ó	0	ŏ	ŏ	.250
Feb 16	vs Rhode Island	*1b	,	ŏ	- 1	ó	1	ň	ŏ	ň	ő	ŏ	ŏ	ŏ	ň	ő	1	5	ŏ	ŏ	.250
Feb 17	vs Mount St. Mary's	*1b	2	1	ò	ő	ó	ő	ŏ	1	ő	ő	ň	1	ŏ	Ö	ó	14	ŏ	ŏ	.214
Feb 18	at Elon	*1b	5	ò	0	0	ő	ň	ŏ	4	0	ő	1	ó	0	ŏ	ŏ	17	ŏ	0	214
Feb 24	GRAMBLING	*3b	2	ő	ŏ	0	0	0	Ö	0	0	ő	ó	Ö	0	0	ő	1	ő	ő	176
Feb 25	GRAMBLING	*1b	2	2	2	1	1	0	0	1	0	ň	0	0	0	0	ő	0	0	0	.263
Mar 02	UNIVERSITY OF TULS	*1b	2	6	6	0	0	0	0	0	0	Ů,	0	Ö	0	0	3	7	ŏ	1	.203
	UNIVERSITY OF TUES		3	0	0	0	0	0	U	0	0	0	0		0	0		4		-	227
Mar 03	UT ARLINGTON	1b	0	0	1	0	0	0	U	0	0	_	0	0	0	0	0	6	0	0	.227
Mar 04	NICHOLLS	*1b	4	0		0	4	0	0	0	0	0	0	0	0	0			0	0	.231
Mar 04	UT ARLINGTON	*1b	3	4	2	0	1	0	0	0	0	0	1	0	U	0	0	10	2	0	.276
Mar 10	CHARLOTTE-1	*1b	2	1	0	0	0	0	0	1	0	0	0	0	0	0	2	6	0	0	.258
Mar 10	CHARLOTTE-2	*1b	3	0	2	2	0	0	0	0	0	0	0	0	0	0	0	/	1	0	.294
Mar 11	CHARLOTTE	*1b	3	0	1	0	0	0	0	0	0	0	0	0	0	0	0	8	2	0	.297
Mar 13	PACIFIC	*1b	2	0	0	0	0	0	0	1	0	0	0	0	0	0	0	11	1	0	.282
Mar 13	UCONN	*1b	2	0	0	0	0	0	0	0	0	0	0	0	0	0	0	4	0	0	.268
Mar 14	IOWA STATE-1	*1b	2	1	2	1	0	0	0	0	0	0	0	1	0	0	0	6	0	0	.302
Mar 14	IOWA STATE-2	*1b	3	1	1	1	0	0	1	1	0	0	0	0	0	0	1	12	0	0	.304
Mar 17	at UTSA-1	*1b	3	1	2	0	0	0	0	0	0	0	0	0	0	0	0	5	0	0	.327
Mar 17	at UTSA-2	*1b	3	1	2	1	0	0	0	0	0	0	0	0	0	0	0	6	0	0	.346
Mar 18	at UTSA	*1b	3	0	0	0	0	0	0	0	0	0	0	0	0	0	1	3	1	1	.327
Mar 20	at Baylor	*1b	2	0	0	0	0	0	0	0	0	0	0	0	0	0	2	5	0	0	.316
Mar 24	LA TÉCH-1	*1b	2	1	0	0	0	0	0	0	0	0	1	0	0	0	0	3	0	0	.305
Mar 24	LA TECH-2	*1b	3	0	0	0	0	0	0	0	0	0	0	0	0	0	0	9	1	0	.290
Mar 25	LA TECH	*1b	2	1	1	0	1	0	0	0	0	0	1	1	0	0	0	8	0	0	.297
Mar 28	TEXAS SOUTHERN-1	*1b/dh	1	1	0	1	0	0	0	1	0	0	0	0	0	0	0	2	0	0	.292
Mar 30	at Florida Atlantic-1	*1b	1	0	0	0	0	0	0	1	0	0	0	1	0	0	1	6	0	0	.288
Mar 30	at Florida Atlantic-2	*1b	2	0	2	2	0	0	0	0	0	0	1	0	0	0	0	6	0	0	.309
Mar 31	at Florida Atlantic	*1b	2	0	0	0	0	0	0	0	0	0	1	0	0	0	0	3	1	0	.300
Totals		29gs	70	13	21	11	4	0	1	9	0	0	6	4	0	0	12	179	9	3	.300

On base pct. .424 . Slugging pct. .400



Nicole Ochotnicki

Catcher

So. ▶ 5-8 ▶ R/R Cedar Park, TX ▶ (Vista Ridge HS)


- Tied with Lindsay Gregory for the team lead in sacrifice bunts (9)
- Started all 34 games for the Mean Green at catcher
- Hit her first home run in 24 games against FAU on March 31

Date	Opponent	Pos	AB	R		RBI	2B	3B	HR	ВВ	SB		HBP S		SF (K	PO	A	E	Avg
Feb 08	at UL Monroe	*C	4	0	3	0	0	0	0	0	0	0	0	0	0	0	0	2	0	2	.750
Feb 08	vs Central Arkansas	*c	3	0	1	0	0	0	0	0	0	0	0	0	0	0	1	6	1	0	.571
Feb 09	vs UT Martin	*c	2	0	0	0	0	0	0	0	0	0	0	1	0	0	1	6	1	0	.444
Feb 16	vs Bowling Green	*C	3	0	1	0	0	0	0	0	0	0	0	1	0	0	0	10	0	0	.417
Feb 16	vs Rhode Island	*c	4	1	2	1	0	0	1	0	0	0	0	0	0	0	2	9	0	0	.438
Feb 17	vs Mount St. Mary's	*c	3	1	1	0	0	0	0	1	0	0	0	0	0	0	1	3	0	0	.421
Feb 18	at Elon	*c	3	0	0	0	0	0	0	0	0	0	0	0	0	0	0	5	0	0	.364
Feb 24	PRAIRIE VIEW A&M	*C	3	1	1	2	0	0	1	0	0	0	0	0	0	0	0	6	1	0	.360
Feb 24	GRAMBLING	*c	0	0	0	0	0	0	0	1	0	0	0	2	0	0	0	14	0	0	.360
Feb 25	GRAMBLING	*c	2	1	1	2	0	0	1	0	0	0	1	0	0	0	0	3	2	0	.370
Feb 25	PRAIRIE VIEW A&M	*c	1	0	1	1	0	0	0	2	0	0	0	1	0	0	0	5	1	0	.393
Mar 02	UNIVERSITY OF TULS	*c	3	0	0	Ó	Õ	Ö	Õ	ō	Ŏ	ŏ	Õ	0	Õ	ŏ	1	7	Ö	Ŏ.	.355
Mar 03	UT ARLINGTON	*C	2	0	1	ŏ	Õ	Õ	Õ	Õ	Õ	Õ	Õ	1	ŏ	ŏ	Ó	5	0	Õ	.364
Mar 03	NICHOLLS	*c	3	Õ	1	0	ĭ	ŏ	Õ	0	Ö	ŏ	ŏ	Ó	Õ	ŏ	ŏ	4	Õ	0	.361
Mar 04	NICHOLLS	*c	4	0	Ó	ŏ	ó	Õ	Õ	Õ	Õ	ŏ	Õ	0	ŏ	ŏ	2	6	1	Õ	.325
Mar 04	UT ARLINGTON	*c	4	0	2	1	Õ	Õ	Õ	Õ	Ŏ	ő	1	Õ	Õ	ŏ	ī	2	Ó	0	.341
Mar 10	CHARLOTTE-1	*c	3	ñ	3	ó	ő	ŏ	Õ	ŏ	Õ	ŏ	Ó	Õ	ŏ	ŏ	ó	6	1	ŏ	.383
Mar 10	CHARLOTTE-2	*c	4	1	0	Ö	Õ	ŏ	Õ	0	Ŏ	ŏ	ŏ	Õ	Õ	1	ĭ	5	1	1	.353
Mar 11	CHARLOTTE	*c	2	0	1	ŏ	1	ŏ	Õ	1	Õ	ŏ	ŏ	Õ	ŏ	ó	ó	4	1	ó	.358
Mar 13	PACIFIC	*c	4	ň	1	ő	Ó	ő	ŏ	Ó	1	ő	ő	ŏ	ŏ	ŏ	ŏ	4	1	ñ	.351
Mar 13	UCONN	*c	3	ŏ	ó	ŏ	ő	ŏ	ŏ	ŏ	ó	ŏ	ŏ	Ö	ŏ	ŏ	1	6	1	ŏ	.333
Mar 14	IOWA STATE-1	*c	3	ŏ	1	ŏ	ő	ň	ŏ	ŏ	ő	ŏ	ŏ	ŏ	ŏ	ŏ	2	2	Ó	ň	.333
Mar 14	IOWA STATE-2	*c	1	2	3	2	1	ň	Õ	Õ	1	ő	ŏ	0	ŏ	ő	õ	1	0	ŏ	.358
Mar 17	at UTSA-1	*C	3	ō	0	ő	ó	ň	ő	1	Ó	ő	ŏ	Ö	ŏ	ő	ŏ	7	ő	ŏ	.343
Mar 17	at UTSA-2	*c	2	0	1	1	0	0	ő	0	ő	0	0	0	1	ő	ŏ	2	0	ŏ	.347
Mar 18	at UTSA	*c	2	0	Ó	ó	0	ň	0	0	ő	ő	ŏ	1	0	ŏ	ő	6	0	0	.338
Mar 20	at Baylor	*C	2	ŏ	ő	ŏ	ő	0	ő	0	0	ő	0	0	ő	ő	1	2	1	1	.325
Mar 24	LA TECH-1	*C	0	0	4	ŭ	ő	0	0	0	ő	ő	ő	1	0	ŭ	ó	3	4	4	.329
Mar 24	LA TECH-2	*C	4	0	2	1	ő	0	ő	Ö	Ö	ő	0	0	ŏ	ő	2	3	4	0	.337
Mar 25	LA TECH	*c	4	4	4	ó	0	U	0	Ö	ő	ŏ	Ö	0	0	V	1	3	ó	0	.333
Mar 28	TEXAS SOUTHERN-1	*C	4	- 1	- 1	V	0	0	0	0	0	0	0	0	0	0	ó	8	2	0	
	TEXAS SOUTHERN-T		4	1	1	0	_	U		-		_	0	4	4	_		-	1.0	0	.330
Mar 30	at Florida Atlantic-1	*C	2	0	0	0	0	0	0	0	0	0	0	-	0	0	0	9	0	0	.323
Mar 30	at Florida Atlantic-2	*C	4	0	0	0	0	0	0	U	0	0	0	0	0	Ü	1	2	1	U	.316
Mar 31	at Florida Atlantic	*C	4	40	24	11	0	0	-	U	0	0	0	0	0	1	0	8	40	-	.313
Totals		34gs	99	10	31	14	3	0	4	6	2	0	2	9	2	-	18	174	19	6	.313

On base pct. .358 • Slugging pct. .465

Year	avg	gp-gs	ab	r	h	2b	3b	hr	rbi	tb	alg%	bb	hbp	80	gdp	ob%	af	ah	ab-aft	ро	а	8	fid%
2017	.202	49-46	119	5	24	7	0	1	7	34	.286	8	5	36	1	.280	0	5	0-1	167	24	4	.979
2018	.313	34-34	99	10	31	3	0	4	14	46	.465	6	2	18	1	.358	2	9	2-2	174	19	6	.970
TOTAL	.252	83-80	218	15	55	10	0	5	21	80	.367	14	7	54	2	.315	2	14	2-3	341	43	10	.975

#GMG 24 @MeanGreenSB @ w 1



Harley Perella

Infield


Jr. → 5-5 → R/R Frisco, TX → (Heritage HS)

- One hit from reaching 100 in her career
- Started 24 of the last 25 games at the third base for the Mean Green
- Committed six errors in the last 11 games

Date	Opponent	Pos	AB	R	H		2B	3B	HR	ВВ	SB		HBP :			GDP	K	PO	A	E	Avg
Feb 08	at UL Monroe	*3b	4	2	1	0	0	0	0	0	0	0	0	0	0	0	0	2	1	1	.250
Feb 08	vs Central Arkansas	*3b	2	0	0	0	0	0	0	0	0	0	0	0	0	0	0	0	0	0	.167
Feb 09	vs UT Martin	3b	1	0	0	0	0	0	0	0	0	0	0	0	0	0	0	1	1	1	.143
Feb 16	vs Bowling Green	*3b	2	0	0	0	0	0	0	0	0	0	- 1	0	0	0	0	0	3	0	.111
Feb 16	vs Rhode Island	3b	0	0	0	0	0	0	0	0	0	0	0	0	0	0	0	0	0	0	.111
Feb 17	vs Mount St. Mary's	*3b	2	1	2	2	0	0	0	1	1	0	0	0	0	0	0	0	2	0	.273
Feb 18	at Elon	*3b	1	0	0	0	0	0	0	0	1	0	0	1	0	0	0	0	1	0	.250
Feb 24	PRAIRIE VIEW A&M	*3b	2	0	0	0	0	0	0	0	0	0	0	0	0	0	0	0	2	1	.214
Feb 25	GRAMBLING	*3b	3	2	2	1	0	0	0	0	1	0	0	0	0	0	0	1	2	0	.294
Feb 25	PRAIRIE VIEW A&M	*3b	3	0	1	0	0	1	0	0	0	0	0	0	0	0	0	1	1	0	.300
Mar 02	UNIVERSITY OF TULS	*3b	3	1	1	1	0	0	1	0	0	0	0	0	0	0	2	2	1	0	.304
Mar 03	UT ARLINGTON	*3b	2	0	0	0	0	0	0	0	0	0	0	0	0	0	1	3	3	0	.280
Mar 03	NICHOLLS	*3b	3	0	1	0	0	0	0	0	0	0	0	0	0	0	1	1	4	0	.286
Mar 04	NICHOLLS	*3b	4	1	2	1	0	0	1	0	0	0	0	0	0	0	2	0	1	0	.312
Mar 04	UT ARLINGTON	*3b	4	1	1	Ó	0	0	0	0	0	0	0	Õ	0	Õ	1	2	1	1	.306
Mar 10	CHARLOTTE-1	*3b	2	0	Ô	Õ	0	0	0	1	Õ	0	0	0	Õ	Ö	0	0	2	1	.289
Mar 10	CHARLOTTE-2	*3b	3	Õ	1	Õ	0	0	Õ	ó	Õ	Õ	Õ	Õ	Õ	Õ	0	1	1	1	.293
Mar 11	CHARLOTTE	*3b	2	0	0	Õ	0	0	0	Õ	0	0	0	1	ő	Õ	0	0	0	Ó	.279
Mar 13	PACIFIC	*3b	3	Õ	1	ő	Õ	Õ	ő	ŏ	1	Õ	Õ	ó	ŏ	ő	1	2	ă	ŏ	.283
Mar 13	UCONN	*3b	2	0	ò	ŏ	Õ	ñ	0	1	Ó	ő	ñ	ŏ	ŏ	Ő.	- 1	1	0	Õ	.271
Mar 14	IOWA STATE-1	*3b	5	Õ	ŏ	ŏ	ŏ	ő	ŏ	ó	ŏ	ő	ő	1	ŏ	ŏ	0	1	1	ŏ	.260
Mar 14	IOWA STATE-2	*3b	2	ŏ	ŏ	ŏ	0	ñ	0	ŏ	ň	0	ñ	Ó	ŏ	ñ	1	- 1	1	2	.245
Mar 17	at UTSA-1	*3b	3	0	1	1	1	0	ő	ŏ	Õ	ő	ŏ	ň	ŏ	ŏ	- 1	0	1	ñ	250
Mar 17	at UTSA-2	*3b	2	Ů.	ó	ó	0	0	Ö	ŏ	ŏ	ñ	ő	1	ň	ő	- 1	Õ	1	1	.241
Mar 20	at Baylor	*3b	2	0	1	ŏ	0	ň	0	ŏ	ŏ	1	ő	ò	ŏ	ŏ	- 1	n	1	ò	250
Mar 24	LA TECH-1	*3b	3	1	4	1	ő	0	1	ő	0	0	o o	ŏ	ň	ő	0	2	1	1	.254
Mar 24	LA TECH-2	*3b	2	1	4	1	0	0	ó	ő	ő	0	1	ŏ	ŏ	ŏ	1	1	3	ó	262
Mar 25	LA TECH	*3b	3	0	4	0	0	0	ŏ	0	0	0	0	0	0	ő	0	2	3	1	.265
Mar 28	TEXAS SOUTHERN-1	*3b	0	0		0	ő	0	Ö	ŏ	4	0	0	ő	V	0	0	0	0	0	.257
		*3b	2	V	4	0		0	_		,	4	0	_	U	0	_	4	4	0	
Mar 30	at Florida Atlantic-1		3	0	1	0	0	0	0	0	0	1	0	0	V	0	0	1	- 1	0	.260
Mar 30	at Florida Atlantic-2	*3b	3	U	U	U	0	U	U	0	U	U	U	0	U	U	U	1	1	1	.250
Mar 31	at Florida Atlantic	*3b	3	10	40	0	1	- 0	2	3	5	2	2	4	0	0	15	20	40	40	.241
Totals		30gs	79	10	19	8			3	3	5	2	2	4	U	0	15	28	46	12	.241

On base pct. .286 • Slugging pct. .392

Year	avg	gp-ga	ab	г	h	2b	3b	hr	rbi	tb	alg%	bb	hbp	80	gdp	ob%	af	ah	ab-att	ро	а	0	fid%
2016	.292	54-53	161	20	47	10	0	5	28	72	.447	7	7	35	0	.347	1	2	6-9	40	72	6	.949
2017	.234	55-51	141	16	33	9	1	4	23	56	.397	9	9	38	0	.317	2	2	6-8	54	94	11	.931
2018	.241	32-30	79	10	19	1	1	3	8	31	.392	3	2	15	0	.286	0	4	5-7	28	46	12	.860
TOTAL	.260	141-134	381	46	99	20	2	12	59	159	.417	19	18	88	0	.323	3	8	17-24	122	212	29	.920



Maria Priest

Pitcher/Infield

Fr. → 5-9 → R/R Stonewall, OK → (Latta HS)

- Leads the team in saves (2), games finished (9) and HR allowed (12)
- Made 14 starts and nine relief appearances for the Mean Green
- Tied for the most saves by a freshman pitcher in program history

Date Feb 08	Opponent at UL Monroe	GS	1P 2.0	10	R 9	ER 3	BB	SO 0	2B 3	3B	HR	WP 0	BK H	BP 0	IBB 0	Score 10-12	W-L 0-1	Sv	ERA 10.50	NP
Feb 08	vs Central Arkansas		3.2	5	3	1	1	3	Õ	0	ŏ	ñ	Õ	0	0	4-5	0-2	Ő.	4.94	- 3
Feb 09	vs UT Martin		2.1	3	ŏ	Ó	0	ŏ	Õ	ŏ	ŏ	ŏ	Õ	Õ	ŏ	5-2	0-2	1	3.50	_
Feb 16	vs Bowling Green		3.2	2	2	ñ	ñ	3	o.	0	ŏ	ñ	Õ	0	0	2-3	0-3	1	2.40	36
Feb 16	vs Rhode Island	*	3.0	4	5	2	3	5	ő	ŏ	ŏ	1	0	ŏ	ő	7-5	0-3	1	2.86	72
Feb 17	vs Mount St. Marv's	*	7.0	7	5	2	2	3	1	1	ŏ	Ó	Õ	2	0	6-2	1-3	1	2.58	98
Feb 24	PRAIRIE VIEW A&M	*	7.0	4	ō	ō	ō	6	1	ò	ŏ	ŏ	ő	ō	ŏ	7-0	2-3	1	1.95	100
Feb 25	GRAMBLING	*	4.0	7	3	2	1	3	Ó	Õ	1	ő	ŏ	1	Õ	14-3	3-3	1	2.14	59
Feb 25	PRAIRIE VIEW A&M		1.0	ń	ŏ	ō	Ó	1	ő	ŏ	ó	ŏ	0	0	ŏ	3-2	4-3	1	2.08	12
Mar 02	UNIVERSITY OF TULS	*	7.1	7	4	2	1	4	4	Õ	ŏ	1	ő	n	o.	3-4	4-4	1	2.05	106
Mar 03	NICHOLLS	*	6.1	à	5	5	0	ō	4	ŏ	ŏ	ó	Õ	ŏ	ŏ	1-6	4-5	1	2.51	70
Mar 04	NICHOLLS		1.1	4	5	5	1	1	Ö	ñ	1	1	ŏ	0	0	7-10	4-6	1	3.16	
Mar 04	UT ARLINGTON	*	8.0	10	o o	4	1	2	1	ň	1	ó	ő	1	0	9-8	5-6	1	3.21	132
Mar 10	CHARLOTTE-2		6.0	7	5	5	1	3	2	ñ	2	ŏ	ő	n	0	4-7	5-7	1	3.46	
Mar 11	CHARLOTTE		4.0	5	1	ĭ	2	1	1	ŏ	ō	ŏ	Õ	ŏ	ŏ	0-4	5-7	1	3.36	68
Mar 13	PACIFIC	*	4.0	13	ģ	à	1	1	1	Õ	ž	ŏ	ŏ	0	0	4-10	5-8	1	3.96	
Mar 14	IOWA STATE-2	*	7.0	8	6	4	3	1	3	ň	ō	1	0	1	ő	9-6	6-8	1	3.97	119
Mar 17	at UTSA-2	*	5.1	ŏ	ă	7	1	2	2	ŏ	ž	ó	ŏ	1	0	6-9	6-9	1	4.30	76
Mar 24	LA TECH-1		1.0	ŏ	ŏ	0	0	ō	ō	ŏ	ō	ŏ	Õ	0	ő	6-2	6-9	1	4.25	0
Mar 24	LA TECH-2	*	6.0	7	3	2	2	1	2	1	ŏ	ő	ő	ñ	o.	4-3	7-9	1	4.12	97
Mar 25	LA TECH		6.2	6	2	1	3	3	1	Ó	1	ŏ	Õ	Õ	ő	9-7	8-9	1	3.91	106
Mar 28	TEXAS SOUTHERN-1		3.0	1	ō	Ó	ñ	2	Ó	Õ	Ó	ň	ñ	ñ	o.	7-0	8-9	2	3.79	33
Mar 30	at Florida Atlantic-2	*	0.2	7	8	8	1	ō	Õ	ŏ	2	ŏ	Õ	Õ	ŏ	4-12	8-10	5	4.33	34
Totals	or i forest redited 2	14	100.1	135	84	62	26	45	26	2	12	4	Ö	6	0	131-122	8-10	2	4.33	Ĭ-

Year	era	w-I	app	ga	cg	sho	8V	ip	h	г	er	bb	80	2b	3b	hr	bf	bavg	wp	hbp	bk	8fa	aha
2018	4.33	8-10	23	14	4	1/1	2	100.1	135	84	62	26	45	26	2	12	482	.309	4	6	0	2	11
TOTAL	4.33	8-10	23	14	4	1/1	2	100.1	135	84	62	26	45	26	2	12	482	.309	4	6	0	2	11

#GMG 26 @MeanGreenSB ® > *



Sam Rea

First Base

Jr. ▶ 5-6 ▶ L/L Scottsdale, AZ ▶ (Phoenix College)

- Second to Hanna Rebar on the team with seven home runs
- Ranks third on the team in RBI (15)
- Started 13 of the last 14 games at designated hitter

Date	Opponent	Pos	AB	R	H		2B	3B	HR	ВВ	SB		HBP S			GDP	K	PO	A	E	Avg
Feb 08	at UL Monroe	*dh	4	0	0	0	0	0	0	0	0	0	0	0	0	0	1	0	0	0	.000
Feb 09	vs UT Martin	*1b	3	1	1	2	0	0	1	0	0	0	0	0	0	0	1	9	0	0	.143
Feb 16	vs Bowling Green	*1b	3	0	0	0	0	0	0	1	0	0	0	0	0	0	2	10	0	0	.100
Feb 16	vs Rhode Island	ph	1	0	0	0	0	0	0	0	0	0	0	0	0	0	1	0	0	0	.091
Feb 17	vs Mount St. Mary's	ph	1	0	0	0	0	0	0	0	0	0	0	0	0	0	0	0	0	0	.083
Feb 18	at Elon	*dh	3	0	0	0	0	0	0	0	0	0	0	0	0	0	1	0	0	0	.067
Feb 24	GRAMBLING	*1b	2	0	0	0	0	0	0	0	0	0	0	0	0	0	0	0	0	0	.059
Feb 25	PRAIRIE VIEW A&M	*1b	3	0	0	0	0	0	0	0	0	0	0	0	0	0	0	9	0	0	.050
Mar 03	UT ARLINGTON	ph	1	0	0	0	0	0	0	0	0	0	0	0	0	0	0	0	0	0	.048
Mar 03	NICHOLLS	*1b	2	0	0	0	0	0	0	0	0	0	1	0	0	0	- 1	11	0	0	.043
Mar 11	CHARLOTTE	ph	1	0	0	0	0	0	0	0	0	0	0	0	0	0	1	0	0	0	.042
Mar 13	PACIFIC	ph/dh	2	0	1	0	0	0	0	0	0	0	0	0	0	0	0	0	0	0	.077
Mar 13	UCONN	*dh	1	1	1	1	0	0	1	0	0	0	0	0	0	0	0	0	0	0	.111
Mar 14	IOWA STATE-1	*dh	3	1	1	2	0	0	1	0	0	0	0	0	0	0	0	0	0	0	.133
Mar 14	IOWA STATE-2	*dh	3	0	2	1	0	0	0	0	1	0	0	0	0	0	0	0	0	0	.182
Mar 17	at UTSA-1	*dh	3	0	0	0	0	0	0	0	0	0	0	0	0	0	0	0	0	0	.167
Mar 17	at UTSA-2	*dh	3	2	2	3	0	0	2	0	0	0	0	0	0	0	1	0	0	0	.205
Mar 18	at UTSA	*dh	2	1	1	1	0	0	1	1	0	0	0	0	0	0	0	0	0	0	.220
Mar 20	at Baylor	*dh	2	0	0	0	0	0	0	0	0	0	0	0	0	0	2	0	0	0	.209
Mar 24	LA TÉCH-1	*dh	2	0	0	0	0	0	0	0	0	0	0	0	0	0	2	0	0	0	.200
Mar 24	LA TECH-2	ph	1	0	0	0	0	0	0	0	0	0	0	0	0	0	0	0	0	0	.196
Mar 25	LA TECH	*dh	4	1	2	5	0	0	1	0	0	0	0	0	0	0	- 1	0	0	0	.220
Mar 28	TEXAS SOUTHERN-1	*dh/1b	3	0	0	0	0	0	0	0	0	0	0	0	0	0	1	6	0	1	.208
Mar 30	at Florida Atlantic-1	*dh	3	0	0	0	0	0	0	0	0	0	0	0	0	0	- 1	0	0	0	.196
Mar 30	at Florida Atlantic-2	*dh	2	0	1	0	0	0	0	0	0	0	0	0	0	0	0	0	0	0	.207
Mar 31	at Florida Atlantic	*dh	2	0	0	0	0	0	0	1	0	0	0	0	0	0	0	0	0	0	.200
Totals	PA V.	20gs	60	7	12	15	0	0	7	3	1	0	1	0	0	0	16	45	0	1	.200

On base pct. .250 • Slugging pct. .550

Year	avg	gp-gs	ab	г	h	2b	3b	hr	rbi	tb	alg%	bb	hbp	80	gdp	ob%	af	ah	ab-att	po	3	0	fld%
2018	.200	26-20	60	7	12	0	0	7	15	33	.550	3	1	16	0	.250	0	0	1-1	45	0	1	.978
TOTAL	.200	26-20	60	7	12	0	0	7	15	33	.550	3	1	16	0	.250	0	0	1-1	45	0	1	.978



Hanna Rebar

Outfield

So. ► 5-8 ► R/R San Antonio HS ► (Stephen F. Austin)


- Leads the team in slugging % (.618), home runs (9) and walks (13)
- Recorded a .533 on-base percentage over the last six games
- Started all 34 games for the Mean Green

Date	Opponent	Pos	AB	R	Н		2B	3B	HR	ВВ	SB		HBP S			GDP	K	PO	A	E	Avg
Feb 08	at UL Monroe	*of	4	1	1	1	0	0	1	0	0	0	0	0	0	0	0	1	0	0	.250
Feb 08	vs Central Arkansas	*of	3	- 1	1	0	0	0	0	0	1	0	0	0	0	0	2	1	0	0	.286
Feb 09	vs UT Martin	*of	2	1	1	1	0	0	1	1	0	0	0	0	0	0	0	1	0	0	.333
Feb 16	vs Bowling Green	*of	3	0	1	0	0	0	0	1	0	0	0	0	0	0	0	0	0	0	.333
Feb 16	vs Rhode Island	*of	3	0	0	0	0	0	0	1	0	0	0	0	0	0	1	0	0	0	.267
Feb 17	vs Mount St. Mary's	*of	2	1	0	0	0	0	0	1	0	0	0	0	0	0	0	1	0	0	.235
Feb 18	at Elon	*of	2	0	0	0	0	0	0	0	0	0	0	0	0	0	0	3	0	0	.211
Feb 24	PRAIRIE VIEW A&M	*dh	1	1	1	2	0	0	- 1	1	0	0	0	0	0	0	0	0	0	0	.250
Feb 24	GRAMBLING	*of	3	1	2	3	0	0	1	0	0	0	0	0	0	0	0	2	0	0	.304
Feb 25	GRAMBLING	*of	3	1	0	1	0	0	0	0	0	0	0	0	0	0	0	1	0	0	.269
Feb 25	PRAIRIE VIEW A&M	*dh/of	1	0	0	1	0	0	0	0	0	0	0	1	1	0	0	0	0	0	.259
Mar 02	UNIVERSITY OF TULS	*of	3	0	0	Ó	0	0	0	0	1	0	0	0	0	0	- 1	0	0	0	.233
Mar 03	UT ARLINGTON	*of	1	0	1	Õ	0	0	0	1	0	Õ	0	0	0	0	Ó	1	0	Õ	.258
Mar 03	NICHOLLS	*of	3	1	1	1	Õ	0	1	0	0	ŏ	0	0	0	0	Õ	1	0	Ö.	.265
Mar 04	NICHOLLS	*of	4	1	1	4	ŏ	Õ	1	Õ	ő	Õ	ŏ	Õ	Õ	ő	ŏ	1	Õ	ŏ	263
Mar 04	UT ARLINGTON	*of	3	1	2	2	Õ	Õ	1	1	0	Õ	Õ	0	0	0	Õ	Ó	0	Õ	.293
Mar 10	CHARLOTTE-1	*of	3	0	1	ō	ŏ	0	0	0	0	ŏ	Õ	0	Õ	Õ	2	Õ	Õ	ő	.295
Mar 10	CHARLOTTE-2	*of/p	3	1	1	1	ĭ	ŏ	ŏ	Ő.	Õ	ŏ	ŏ	ŏ	ő	ő	ō	2	Õ	0	.298
Mar 11	CHARLOTTE	*of	3	0	0	ó	ó	ŏ	Õ	ñ	ň	ŏ	ŏ	ŏ	Õ	ŏ	ŏ	5	Õ	ñ	.280
Mar 13	PACIFIC	*of	3	Õ	3	2	ŏ	ŏ	Õ	ĭ	ő	ŏ	ŏ	ŏ	Õ	ő	ŏ	1	ŏ	1	.321
Mar 13	UCONN	*of	3	ŏ	ŏ	ñ	ŏ	ň	ŏ	Ó	ŏ	ŏ	Õ	ŏ	ŏ	ŏ	1	3	ŏ	ó	304
Mar 14	IOWA STATE-1	*of/p	3	ñ	ő	ŏ	ŏ	ŏ	ñ	ñ	ñ	ŏ	ŏ	ŏ	ő	ŏ	- 1	1	ñ	ñ	.288
Mar 14	IOWA STATE-2	*of	4	1	3	2	ň	ň	1	ñ	ŏ	ň	ň	ŏ	0	ŏ	- 1	1	ñ	ŏ	.317
Mar 17	at UTSA-1	*of	3	n	0	ñ	ň	ŏ	n	1	ň	ň	ŏ	ŏ	Ö	ň	2	1	ñ	ő	.303
Mar 17	at UTSA-2	*of	3	1	1	ŏ	ň	ň	ő	0	Ŏ	ň	ŏ	ň	ň	ŏ	1	2	ň	ŏ	.304
Mar 18	at UTSA	*of	3	0	- 1	0	ŏ	0	0	0	0	ŏ	o o	0	0	0	0	2	0	1	.306
Mar 20	at Baylor	*of	2	0	0	ŏ	Ŏ	0	0	0	0	0	0	ő	0	0	0	2	0	0	.293
Mar 24	LA TECH-1	*of	2	4	4	1	ŭ	0	4	0	0	ŭ	0	0	0	0	4	2	ő	0	.295
	LA TECH-2	*of	3	4	0	1	0	0	0	2	0	V	0	0	0	4	,	1	0	0	.293
Mar 24	LA TECH		1	4	4	4	U	U	0	4	0	U	_	_	_	,	0	4	0	_	
Mar 25		*of	4	1	-	1	U	Ů,	0	1	0	0	0	0	0	0	0	1	0	0	.296
Mar 28	TEXAS SOUTHERN-1	*of	1	0	0	1	0	0	0	1	0	0	0	0	0	0	0	0	0	0	.293
Mar 30	at Florida Atlantic-1	*of	3	0	1	0	0	0	0	0	0	0	0	0	0	0	0	3	0	0	.294
Mar 30	at Florida Atlantic-2	*of	2	0	0	0	0	0	0	0	0	0	0	0	0	0	1	2	0	0	.287
Mar 31	at Florida Atlantic	*of	2	0	2	0	0	0	0	0	0	0	0	1	0	0	0	2	0	0	.303
Totals		34gs	89	16	27	24	1	0	9	13	2	0	0	2	1	1	14	41	0	2	.303

On base pct. .388 • Slugging pct. .618

#8 REBAR, Hanna - 2 appearances (All games)

Date Mar 10 Mar 14 Totals	Opponent CHARLOTTE- IOWA STATE		GS 0		0.1 0.1 0.2	0 0 0	0 0	0 0	0 0 0	0 1	2B 0 0	3B 0 0	Н	R 0 0	0 1	0 0 0	0 0	0 0		core 4-7 3-7	0-0 0-0)	0 0 0	0.00 0.00 0.00	NP 3 6	
Year	avg	gp-ga	ab	r	h	2b	3b	hr	rb	i tb	alg*	%	bb	hbp	80	gdp	p 0	b%	af		ab-att		ро	а	8	fid%
2017	.213	51-46	122	19	26	3	0	5	20) 44	.36	1	21	2	36	(0 .	338	0	3	3-5		55	0	2	.965
2018	.303	34-34	89	16	27	1	0	9	24	55	.61	8	13	0	14	1	1 .	388	1	2	2-2		41	0	2	.953
TOTAL	.251	85-80	211	35	53	4	0	14	44	99	.46	9	34	2	50	1	1 .	359	1	5	5-7		96	0	4	.960
Year	era	W-I	арр	ga	cg	sho	8V		ip	h	г	er	bb	80	2	b .	3b	hr		bf	bavg	wp	hbp	bk	afa	sha
2018	0.00	0-0	2	0	0	0/0	0	5 3	0.2	0	0	0	0	331	[(0	0	0		3	.000	1	0	0	0	0
TOTAL	0.00	0-0	2	0	0	0/0	0		0.2	0	0	0	0	6	1 (0	0	0		3	.000	1	0	0	0	0



Hope Trautwein


Pitcher

Fr. ▶ 5-11 ▶ R/R
Pflugerville, TX ▶ (Hendrickson HS)

- Leads the team in ERA (2.51), opposing BA (.258) and wins (10)
- Has 0 ER in her last 19 IP; 3-0, 23 strikeouts, 0.84 WHIP in that span
- Her 103 strikeouts are the 4th most by a freshman in program history

Date Feb 08	Opponent at UL Monroe	GS	1P 4.0	H	R 3	ER 3	BB 4	SO 1	2B 0	3B	HR 0	WP 1	BK 0	HBP 0	IBB 0	Score 10-12	W-L 0-0	Sv 0	ERA 5.25	
Feb 08	vs Central Arkansas	*	2.2	4	2	2	0	3	2	1	ŏ	Ó	Õ	1	Õ	4-5	0-0	Ů.	5.25	
Feb 09	vs UT Martin	*	4.2	4	5	2	2	5	ī	ó	1	ŏ	Õ	0	Õ	5-2	1-0	Õ	4.32	
Feb 16	vs Bowling Green	*	5.1	5	1	1	0	7	3	Õ	Ó	Õ	0	0	Õ	2-3	1-0	0	3.36	
Feb 16	vs Rhode Island		3.0	3	1	0	2	4	2	Õ	ŏ	ŏ	ŏ	0	Õ	7-5	2-0	Õ	2.85	
Feb 18	at Elon	*	6.0	9	6	6	1	Á	2	1	ŏ	1	Ö	2	Õ	1-6	2-1	0	3.82	
Feb 24	GRAMBLING	*	7.0	2	1	1	1	13	ō	ó	1	Ó	Õ	ō	Õ	3-1	3-1	Õ	3.21	98
Feb 25	PRAIRIE VIEW A&M		2.0	2	2	2	3	2	Õ	0	1	Ō	Ō	0	Õ	3-2	3-1	0	3.43	
Mar 02	UNIVERSITY OF TULS		0.2	ō	ō	ō	0	2	Õ	Õ	Ó	1	0	Õ	Õ	3-4	3-1	Ö	3.37	14
Mar 03	UT ARLINGTON	*	4.1	7	3	3	0	4	Ö	1	0	1	0	1	0	0-10	3-2	0	3.53	100
Mar 03	NICHOLLS		0.2	1	1	1	0	2	0	Ó	1	Ó	0	0	0	1-6	3-2	0	3.64	12
Mar 04	NICHOLLS		3.2	5	2	2	0	5	2	0	0	0	0	1	0	7-10	3-2	0	3.66	69
Mar 10	CHARLOTTE-1	*	7.0	6	0	0	1	5	2	0	0	0	0	0	0	1-0	4-2	0	3.16	
Mar 10	CHARLOTTE-2		0.2	2	2	1	1	0	1	0	0	0	0	0	1	4-7	4-2	0	3.25	15
Mar 11	CHARLOTTE	*	3.0	6	3	3	3	1	0	0	0	0	0	0	0	0-4	4-3	0	3.46	86
Mar 13	UCONN	*	7.0	7	2	2	2	5	0	0	0	0	0	0	0	1-2	4-4	0	3.29	127
Mar 14	IOWA STATE-1	*	6.2	12	7	6	2	2	3	1	1	0	0	1	0	3-7	4-5	0	3.59	
Mar 17	at UTSA-1	*	7.0	7	2	2	0	5	3	0	0	1	0	1	0	4-2	5-5	0	3.44	101
Mar 17	at UTSA-2		0.0	1	1	1	0	0	0	0	1	0	0	0	0	6-9	5-5	0	3.53	1
Mar 18	at UTSA	*	7.0	3	1	0	5	5	0	0	0	0	0	0	0	2-1	6-5	0	3.23	130
Mar 20	at Baylor	*	6.0	7	2	0	3	2	1	0	0	0	0	0	1	0-2	6-6	0	3.01	100
Mar 24	LA TÉCH-1	*	6.0	7	2	0	3	3	2	0	0	1	0	1	0	6-2	7-6	0	2.82	114
Mar 24	LA TECH-2		1.0	1	0	0	1	0	0	0	0	0	0	0	0	4-3	7-6	1	2.79	17
Mar 25	LA TECH	*	0.0	2	3	3	0	0	1	0	1	0	0	1	0	9-7	7-6	1	3.01	14
Mar 28	TEXAS SOUTHERN-1	*	4.0	2	0	0	1	7	0	0	0	0	0	1	0	7-0	8-6	1	2.89	78
Mar 30	at Florida Atlantic-1	*	8.0	3	0	0	5	9	0	0	0	0	0	0	0	1-0	9-6	1	2.67	130
Mar 31	at Florida Atlantic	*	7.0	4	1	0	1	7	1	0	0	0	0	0	0	2-1	10-6	1	2.51	80
Totals	All III	18	114.1	114	50	41	41	103	26	4	7	6	0	10	2	96-113	10-6	1	2.51	-

Year	era	W-I	app	gs:	cg	aho	87	ip	h	r	er	bb	80	2b	3b	hr	bf	bavg	wp	hbp	bk	afa	aha
2018	2.51	10-6	27	18	8	2/1	1	114.1	114	50	41	41	103	26	4	7	507	.258	6	10	0	2	12
TOTAL	2.51	10-6	27	18	8	2/1	1	114.1	114	50	41	41	103	26	4	7	507	.258	6	10	0	2	12



Briana Valdez

Infield

Fr. ▶ 5-4 ▶ R/R El Paso, TX ▶ (Eastlake HS)

- Recorded her first collegiate hit against Rhode Island on Feb. 16
- District 2-5A Co-MVP in 2017 and the District 2-5A Pitcher of the Year in 2016

Date	Opponent	Pos	AB	R	H	RBI	2B	3B	HR	BB	SB	CS	HBP :	SAC	SF	GDP	K	PO	A	E	Avg
Feb 08	vs Central Arkansas	pr/3b	1	0	0	0	0	0	0	0	0	0	0	0	0	0	0	0	0	0	.000
Feb 16	vs Rhode Island	*3b	2	2	1	0	0	0	0	1	0	0	0	0	0	0	0	0	2	0	.333
Feb 18	at Elon	ph	0	0	0	0	0	0	0	1	0	0	0	0	0	0	0	0	0	0	.333
Feb 24	PRAIRIE VIEW A&M	3b	1	0	0	0	0	0	0	0	0	0	0	0	0	0	0	0	0	0	.250
Mar 03	UT ARLINGTON	ph	1	0	0	0	0	0	0	0	0	0	0	0	0	0	1	0	0	0	.200
Mar 13	PACIFIC	ph	1	0	0	0	0	0	0	0	0	0	0	0	0	0	1	0	0	0	.167
Mar 18	at UTSA	*3b	3	1	1	0	0	0	0	0	0	0	0	0	0	0	0	0	1	0	.222
Mar 28	TEXAS SOUTHERN-1	3b	1	0	0	0	0	0	0	0	0	0	0	0	0	0	1	0	1	0	.200
Mar 30	at Florida Atlantic-2	ph	0	1	0	0	0	0	0	0	0	0	1	0	0	0	0	0	0	0	.200
Totals		2gs	10	4	2	0	0	0	0	2	0	0	1	0	0	0	3	0	4	0	.200

On base pct. .385 . Slugging pct. .200

Year	avg	gp-ga	ab	T _S	h	2b	3b	hr	rbi	tb	alg%	bb	hbp	80	gdp	ob%	əf	ah	ab-att	po	а	0	fid%
2018	.200	9-2	10	4	2	0	0	0	0	2	.200	2	- 1	3	0	.385	0	0	0-0	0	4	0	1.000
TOTAL	.200	9-2	10	4	2	0	0	0	0	2	.200	2	1	3	0	.385	0	0	0-0	0	4	0	1.000



Kourtney Williams

Utility

Fr. ▶ 5-2 ▶ R/R Keller, TX ▶ (Keller HS)

- Snapped an 0-for-14 slump with a single against Texas Southern
- Hit her first collegiate home run against Prairie View on Feb. 24
- Member of back-to-back state champion teams at Keller

Date Feb 08	Opponent at UL Monroe	Pos ph	AB 1	R	H	RBI	2B 0	3B 0	HR 0	BB	SB	CS	HBP 0	SAC	SF 0	GDP	K	PO 0	A 0	E 0	Avg .000
Feb 09	vs UT Martin	*2b	2	2	1	Õ	Õ	0	0	1	0	Õ	Õ	Ő.	0	Õ	Õ	Õ	1	Õ	.333
Feb 16	vs Bowling Green	*dh	5	1	0	ŏ	Õ	Ō	0	0	Õ	Õ	Õ	Õ	Õ	ŏ	2	Ö	0	Õ	.125
Feb 17	vs Mount St. Mary's	*SS	3	0	1	1	Õ	0	0	0	Õ	Õ	O.	0	Õ	ŏ	ō	1	3	Õ	.182
Feb 18	at Elon	ph	1	0	1	Ó	Õ	0	0	Õ	ŏ	ŏ	Ö	0	Õ	ŏ	Õ	Ó	0	Õ	.250
Feb 24	PRAIRIE VIEW A&M	*2b	3	1	2	1	Õ	0	1	0	1	Õ	Õ	0	Õ	ŏ	Õ	2	1	Õ	.333
Feb 24	GRAMBLING	*2b	3	0	0	Ó	Õ	Ō	0	Õ	Ó	Õ	Ö	Õ	Õ	ŏ	Õ	1	0	Õ	.278
Feb 25	GRAMBLING	*2b/ss	3	1	Õ	1	Õ	0	0	0	Õ	Õ	0	0	Õ	ŏ	Õ	1	2	1	.238
Mar 02	UNIVERSITY OF TULS	ph	Ö	0	Õ	Ó	Õ	0	0	1	1	Õ	Ö	0	Õ	ŏ	Õ	0	0	Ö	.238
Mar 03	UT ARLINGTON	*2b	2	0	0	0	0	0	0	0	0	0	0	0	0	0	0	1	0	1	.217
Mar 04	NICHOLLS	ph	1	0	0	0	0	0	0	0	Ō	0	0	0	0	Ō	1	0	0	0	.208
Mar 10	CHARLOTTE-2	ph/2b	1	0	0	0	0	0	0	0	0	0	0	0	0	0	0	0	0	0	.200
Mar 13	PACIFIC	*2b	2	0	0	0	0	0	0	0	Ō	0	0	0	0	Ō	1	2	1	0	.185
Mar 13	UCONN	ph	0	0	0	0	0	0	0	0	0	0	0	1	0	0	0	0	0	0	.185
Mar 20	at Baylor	pr	0	0	0	0	0	0	0	0	Ö	0	0	0	0	Ö	0	0	0	0	.185
Mar 24	LA TÉCH-1	ph	0	0	0	0	0	0	0	0	0	0	0	1	0	0	0	0	0	0	.185
Mar 24	LA TECH-2	*2b	2	0	0	0	0	0	0	0	0	0	0	0	0	0	0	0	2	1	.172
Mar 25	LA TECH	ph	0	1	0	0	0	0	0	0	0	0	1	0	0	0	0	0	0	0	.172
Mar 28	TEXAS SOUTHERN-1	2b	2	0	1	0	0	0	0	0	0	0	0	0	0	0	0	1	1	0	.194
Mar 30	at Florida Atlantic-2	pr/2b	1	0	0	0	0	0	0	0	0	0	0	0	0	0	0	0	0	0	.188
Totals		9gs	32	6	6	3	0	0	1	2	2	0	1	2	0	0	4	9	11	3	.188

On base pct. .257 • Slugging pct. .281

Year	avg	gp-ga	ab	r:	h	2b	3b	hr	rbi	tb	alg%	bb	hbp	80	gdp	ob%	af	ah	ab-aff	ро	а	θ	fid%
2018	.188	20-9	32	6	6	0	0	1	3	9	.281	2	1	4	0	.257	0	2	2-2	9	11	3	.870
TOTAL	.188	20-9	32	6	6	0	0	1	3	9	.281	2	1	4	0	.257	0	2	2-2	9	11	3	.870

SITUATION RECORDS

Score by innings	1	2	3	4	5	6	7	8	9	Total
North Texas	22	25	17	29	26	19	6	5	0	149
Opponents	23	12	19	17	27	25	26	4	1	154

Record when			
Overall Conference	18-16 8-4	After 4 leading	11-2
	• .	trailing	1-8
Non-Conference	10-12	tied	6-6
Home games	11-9	After 5 leading	15-3
Away games	4-5	trailing	0-10
Neutral site	3-2	tied	2-2
Day games	16-13	After 6 leading	16-2
Night games	2-3	trailing	0-11
vs Left starter	1-0	tied	1-1
vs Right starter	17-16		
1-Run games	7-4	Hit 0 home runs	3-8
2-Run games	4-2	1 home run	6-4
5+Run games	3-5	2+ home runs	9-4
Extra innings	2-2		
Shutouts	4-3	Opponent 0 home runs	12-8
		1 home run	5-3
Scoring 0-2 runs	4-7	2+ HRs	1-5
3-5 runs	5-6		
6-9 runs	8-2	Made 0 errors	4-5
10+ runs	1-1	1 error	8-8
		2+ errors	6-3
Opponent 0-2 runs	12-2		
ໍ່ 3-5 runs	3-4	Opp. made 0 errors	6-9
6-9 runs	3-5	1 error	7-4
10+ runs	0-5	2+ errors	5-3
Scored in 1st inning	7-4	Out-hit opponent	14-0
Opp. scored in 1st	3-5	Out-hit by opponent	4-15
Scores first	12-6	Hits are tied	0-1
Opp. scores first	6-10	310 1104	
3pp. 555.55 mst	0 10		

Record when team scores:

Runs	0	1	2	3	4	5	6	7	8	9	10+
W-L	0-3	2-3	2-1	2-2	2-4	1-0	2-1	3-1	0-0	3-0	1-1

Record when opponent scores:

Runs	0	1	2	3	4	5	6	7	8	9	10+
W-L											

Record when leading after:

Inn.	1	2	3	4	5	6
W-L	6-1	9-2	9-3	11-2	15-3	16-2

Record when trailing after:

Inn.	1	2	3	4	5	6
W-L	3-5	4-5	2-7	1-8	0-10	0-11

Record when tied after:

Current winning streak: 1 Longest winning streak: 5 Longest losing streak: 5

Home attendance : 4255 (20 dates avg = 212) Away attendance : 2307 (12 dates avg = 192) Total attendance: 6562 (32 dates avg = 205)

#GMG @MeanGreenSB ®® n

TEAM ANALYSIS

	Ì		vs left	· ,	/sright		w/rur	nners	w/I	oases	empty	w/t	oases	oaded	Ê	asle	adoff	fly	gnd	fly/
Player	h	ab	avg	h ab	avg	h	ab	avg	h		avg	h	ab	avg	rch	ops	pct	out	out	gnd
16 BLAGG, Grace	Ö	0	.000	0 5	.000	0	3	.000	0	2	.000	0	0	.000	0	2	.000	1	3	0.3
4 CLARK, Katie	2	4	.500	39 102	.382		35	.429	26	71	.366	1	5	.200	19	47	.404	27	30	0.9
	0	0	.000	11 52	.212		32	.250	3	20	.150	0	2	.000	3	9	.333	10	20	0.5
5 GASTELO, Sally	_									27				.000						
14 GERECKE, Hannah	1	2	.500	11 46	.239		21	.143	9		.333	0	0		2	8	.250	15	12	1.2
0GRAHMANN, Camille	0	0	.000	8 36	.222	_	14	.214	5	22	.227	0	0	.000	8	14	.571	5	16	0.3
6 GREGORY, Lacy	2	4	.500	28 98	.286		49	.367	12	53	.226	2	5	.400	12	24	.500	33	32	1.0
2 GREGORY, Lindsay	1	4	.250	23 80	. 288	9	35	.257	15	49	.306	1	2	.500	7	18	.389	34	22	1.5
9 HOLGUIN, Miranda	0	1	.000	1 10	.100	1	3	.333	0	8	.000	0	1	.000	1	4	.250	4	2	2.0
21 MAKAWE, Rhylie	0	2	.000	21 68	.309	14	37	.378	7	33	.212	1	4	.250	9	21	.429	19	22	0.9
11 OCHOTNICKI, Nicole	1	5	.200	30 94	.319		48	.313	16	51	314	0	3	.000	8	15	.533	24	35	0.7
		4	.500	17 75	.227		41	171	12	38	316	1	5	.200	6	15	400	23	25	0.9
3 PERELLA, Harley	2											-								
18 REA, Sam	2	3	.667	10 57	. 175		33	.212	5	27	.185		2	.500	4	11	.364	12	18	0.7
8 REBAR, Hanna	0	1	.000	27 88	.307		42	.381	11	47	.234	2	5	.400	12	24	.500	30	18	1.7
17 VALDEZ, Briana	0	0	.000	2 10	.200	1		1.000	1	9	.111	0	0	.000	2	4	.500	0	4	0.0
15 WILLIAMS, Kourtney	0	3	.000	6 29	.207	3	21	.143	3	11	.273	0	4	.000	3	8	.375	11	12	0.9
Totals	11	33	.333	234 850	.275	120 4	15	.289	125	468	.267	9	38	.237	96	224	.429	248	271	0.9
Opponents	0	0	.000	274 958	.286	138 4		.282	136		.290	10	28	.357		231	.338		266	1.0
	ĺ		i i	w/ru	unners	w/rui	nnero	on3rd					31	uccess	2-	rnrs				
		pinch	hitting	inscori	ngpos	ar	ndLT	2 out		with	2 outs		advru	inners	out	adv	rnrs	rch	rch	
Player	h	ab	avg	h ab	avg	rbi o	ps	pct	h	ab	avg	adv	ops	pct	rbi	w/out	lob	err	fc	kl
16 BLAGG, Grace	0	3	.000	0 3	.000	0	0	.000	0	2	.000	2	4	.500	0	2	4	0	0	1
4 CLARK, Katie	1	1	1.000	11 23	.478	4	6	.667	13	29	.448	24	42	.571	5	9	20	4	4	3
	- 1	9	.111	5 22	.227	2	6	.333	6	21	.286	12	33	.364	5	2	9	1	4	1
5 GASTELO, Sally							0													
14 GERECKE, Hannah	1	2	.500	1 13	.077	0		.000	4	18	.222	12	26	.462	1	- 1	13	2	3	5
0GRAHMANN, Camille	1	2	.500	2 11	.182	0	1	.000	2	14	.143	8	19	.421	0	4	11	1	1	5
6 GREGORY, Lacy	0	0	.000	13 33	.394	5	8	.625	8	41	.195	30	57	.526	9	9	25	5	1	1
2 GREGORY, Lindsay	0	0	.000	5 24	.208	3	8	.375	8	23	.348	20	45	.444	5	13	13	2	1	4
9 HOLGUIN, Miranda	0	0	.000	1 2	.500	1	2	.500	0	2	.000	2	3	.667	0	0	0	2	0	0
21 MAKAWE, Rhylie	1	1	1.000	8 19	421	3		1.000	8	25	.320	24	45	.533	5	6	21	0	3	4
Control of the Contro	0	0	.000	9 27	.333	3	8	.375	10	33	.303	36	61	.590	7	16	11	2	6	3
11 OCHOTNICKI, Nicole			.000															4	4	
3 PERELLA, Harley	0	0			.207	0	2	.000	7	30	.233	16	46	.348	4	8	27	1		2
18 REA, Sam	1	6	.167	5 21	. 238	2	3	.667	3	22	.136	15	35	.429	3	3	17	2	5	6
8 REBAR, Hanna	0	0	.000	12 29	.414	5	9	.556	10	31	.323	23	47	.489	3	4	15	3	1	5
17 VALDEZ, Briana	0	2	.000	0 0	.000	0	0	.000	0	0	.000	3	3	1.000	0	0	0	1	0	1
15 WILLIAMS, Kourtney	1	4	.250	2 15	. 133	1	2	.500	3	13	.231	12	24	.500	2	5	17	1	4	1
Totals	7	30	.233	80 271	.295	29	59	.492		304	.270	239	490	.488	49	82	209	27	37	42
Opponents	6	27	.222	94 339	.277		65	492		327	.278	255	550	.464	61	73	242	33	26	48
	1		vs left		vsright	1	w/rur	ners	w/b	ases	empty		vsl	eadoff		with 2	outs	fly	gnd f	ly/
Player	h		avg	h ab	avg	h a		avg	h	ab	avg	rch	орз	pct	h	ab	avg	out	out g	nd gdp
12LINDSEY, Ally	9		.409	16 54	.296	15		.357	10	34	.294	8	17	.471	13	31	.419	23	19	1.2
20 PRIEST, Maria	35		.287	100 315	.317	70 2		.307	65		.311	35	99	.354	36		.254	82	166	
8 REBAR, Hanna	0	-	.000	0 3	.000		3	.000	0	0	.000	0	0	.000	0	3	.000	0	2	
CONTRACTOR AND ADDRESS OF THE PARTY OF THE P	51		.327	63 286		53 2		.245	61		.270		115	.304	42		.278	151		
7TRAUTWEIN, Hope					.220															
Totals Opponents	95 27		.317	179 658 218 756	.272	138 4 120 4		.282	136 125		.290 .267	78 96		.338	91 82		.278	256 248		1.0 0 0.9 3
	areases	CONTRACTOR OF THE PARTY OF THE	NO PARK		10000000			3000000			STATE OF THE PARTY						7772	1		
Player		gs	ip/app		*r/g		*bb/g			/bb	*2b/g	*3b/g			o/g *		*bf/g			pct
12LINDSEY, Ally	11	2	1.6		7.92	7.13	6.74			0.5	2.77	0.00).11	7.53	39.23			.750
20 PRIEST, Maria	23	14	4.36	9.42	5.86	4.33	1.81	3.1	4	1.7	1.81	0.14	1 0	.84 5	.72	11.58	33.63	11	13	.846
8 REBAR, Hanna	2	0	0.33		0.00	0.00	0.00			9.0	0.00	0.00				21.00	31.50		0	.000
7 TRAUTWEIN, Hope	27	18	4.2		3.06	2.51	2.51			2.5	1.59	0.24			24	4.84	31.04		14	.786
Totals	34	34	6.8		4.63	3.64	2.52			1.9	1.77	0.18			.69	7.99	32.78			.806
	34	34	6.64		4.62	3.85	2.39			1.8	1.02	0.12			7.69	8.41	31.98			.810
Opponents	34	34	0.04	1.00	4.02	0.00	L.33	4.	21	1.0	1.02	U. 14	1 1	.24	.03	0.41	31.30	1 34	4/	OU

MISCELLANEOUS STATS

Longest Winning Streak......11 games February 9-23, 2014 Longest Losing Streak14 games (twice) Feb. 16-March 6, 2007 April 13-May 7, 2016 Largest Margin of Victory......18 runs vs. Prairie View A&M, 18-0 Largest Margin of Defeat14 runs vs. Middle Tennessee (4/18/2004) Longest Game Played (innings) 13 vs. Trov (5/9/08) Home Runs In One Inning......3 last vs. Iowa State (3/14/18) in the fourth inning Most Hits In A Doubleheader 31 vs. Northwestern State (4/2/08) Most Doubles In A Doubleheader 10 vs. Northwestern State (4/2/08) Back-to-Back Triples In a Single Game Middle Tennessee (4/14/06)

Home Run in First Hit of Season

Susan Waters vs. Texas A&M (2/4/04) Jessica Lynn vs. UTA (3/17/09) Caitlin Grimes vs. Sam Houston (2/11/12) Sarah McGann vs. Memphis (2/9/13) Taylor Schoblocher vs. Texas Southern (2/6/15) Kelli Schkade at Arizona (2/12/16) Hanna Rebar vs. UMass Lowell (2/12/17)

Hanna Rebar at Louisiana Monroe (2/8/18)

Most Home Runs In A Single Game

4; vs. James Madison; Feb. 7, 2014 4; vs. Austin Peay; March 3, 2012 4; at Western Kentucky; April 19, 2009 4; at Middle Tennessee; Apr 16, 2005 4; vs Louisiana-Monroe; Feb 24, 2006 4; at Florida Atlantic; Mar 25, 2007

4; Northern Colorado; Mar 27, 2004 Lead-off Game with Home Run

Katya Muller, five times Mariza Martinez vs. Texas State (2/10/08) Mariza Martinez vs. FIU (3/29/09) Brooke Foster vs. Baylor (2/24/13) Brooke Foster at Texas Tech (3/28/14) Brooke Foster at UTEP (3/30/14) Kelli Schkade vs. Southern Miss (3/14/15) Kat Strunk vs. UTEP (5/3/15) Kelli Schkade, seven times Katie Clark at UTSA (3/17/18)

Inside The Park Home Run

Stephanie Cranmer vs. New Mexico State (4/30/05) at Denia Park Stephanie Cranmer vs. Western Kentucky (5/8/05) at Denia Park Karly Williams vs. Troy (3/16/13) at Lovelace Stadium

Pinch-Hit Home Run

Christen Jonse vs. Louisiana-Monroe (3/11/07) Christen Jonse vs. Central Arkansas (3/21/07) Jessica Lynn vs. UTA (3/17/09) Caitlin Grimes vs. FIU (3/28/09) Taylor Schoblocher vs. Troy (3/16/13) Jackie Miller vs. Middle Tennessee (4/20/13)

Kristina Fowler vs. Louisiana Monroe (3/1/06) Ashley Lail vs. South Alabama (3/13/09) Ashley Lail vs. Troy (4/11/09) Ashley Kirk/Lauren Poole vs. Troy (4/11) Ashley Kirk vs. ULM (4/27/13) Ashley Kirk vs. ULM (4/29/13)

Katya Muller vs. Sam Houston State (2/12/06)

Grand Slams

Rebecca Waters vs. UTSA (3/19/08) Lisa Johnson vs. Baylor (3/31/09) Rebecca Waters vs. Colorado State (2/20/10) Rebecca Waters vs. Troy (4/17/10) Mallory Cantler vs. Baylor (3/16/11) Lisa Johnson vs. Austin Peay (3/3/12) Dani Hoff vs. Middle Tennessee (3/18/12) Jordan Terry vs. WKU (3/23/13) Brooke Foster vs. Middle Tennessee (4/21/13) Taylor Schoblocher vs. UTA (4/30/13) Brooke Foster vs. Tulsa (5/4/14) Kat Strunk at Marshall (4/4/15) Brooke Foster vs. UTEP (5/3/15)

Hanna Rebar vs. Nicholls (3/4/18) Two Home Runs In A Single Games Christen Jonse vs. Central Arkansas (3/21/07) Katya Muller, three times Kelei Walker, twice Susan Waters, eight times Jonna Williams vs. St. Mary's College (3/31/06) Jennifer Smith vs. ULL (4/26/09) Mallory Cantler, twice Maddelyn Fraley vs. UTSA (2/25/11) Mariza Martinez vs. FAU (4/9/11) Caitlin Grimes, twice Ashley McCarroll, twice Brooke Foster vs. FIU (3/25/12) Taylor Schoblocher vs. Troy (3/17/13) Jordan Terry vs. WKU (3/23/13)

Kat Strunk vs. UTSA (3/15/14) Kelli Schkade vs. Nebraska-Omaha (2/12/16) Lindsay Gregory at Texas Tech (3/5/17) Lacy Gregory at Louisiana Monroe (2/8/18) Sally Gastelo vs. UT Arlington (3/4/18) Katie Clark at UTSA (3/17/18) Sam Rea at UTSA (3/1718)

Four-Hit Single-Game Performances

Stephanie Cranmer, twice Monica Garcia vs. Texas A&M-CC (2/16/07) Katya Muller, four times Mariza Martinez vs. UC Riverside (2/28/10) Lisa Johnson, twice Brooke Foster, twice Taylor Schoblocher, three times Kelli Schkade, twice Karley Williams vs. UTSA (3/12/16) Harley Perella vs. Georgia Tech (4/10/16) Lindsay Gregory vs. Southern Miss (4/9/17) Lacy Gregory at Louisiana Monroe (2/8/18) Katie Clark vs. LA Tech (3/24/18)

#GMG 34 @MeanGreenSB

2018 HITTING SUPERLATIVES

Battingavg 1. 4CLARK, Katie 2. 11OCHOTNICKI, Nicole 3. 8REBAR, Hanna 4. 21MAKAWE, Rhylie 5. 6GREGORY, Lacy	.387 .313 .303 .300 .294	Sluggingpct 1. 8REBAR, Hanna 2. 4CLARK, Katie 3. 6GREGORY, Lacy 4. 18 REA, Sam 5. 11OCHOTNICKI, Nicole	.618 .575 .559 .550 .465	Onbase pct 1. 21 MAKAWE, Rhylie 2. 4 CLARK, Katie 3. 8 REBAR, Hanna 4. 2 GREGORY, Lindsay 5. 6 GREGORY, Lacy	.424 .393 .388 .384
Runsscored 1. 4CLARK,Katie 2. 6GREGORY,Lacy 3. 8REBAR,Hanna 4. 2GREGORY,Lindsay 5. 21MAKAWE,Rhylie	23 19 16 14	Hits 1. 4CLARK, Katie 2. 11OCHOTNICKI, Nicole 3. 6GREGORY, Lacy 4. 8REBAR, Hanna 5. 2GREGORY, Lindsay	41 31 30 27 24	Runs batted in 1. 6GREGORY, Lacy 2. 8REBAR, Hanna 3. 18 REA, Sam 4. 11OCHOTNICKI, Nicole 4CLARK, Katie	27 24 15 14
Doubles 1. 2GREGORY, Lindsay 6GREGORY, Lacy 3. 21 MAKAWE, Rhylie 5GASTELO, Sally 5. 3 tied at	7 7 4 4 3	Triples 1. 2GREGORY, Lindsay 3PERELLA, Harley 6GREGORY, Lacy 4CLARK, Katie	1 1 1	Homeruns 1. 8REBAR, Hanna 2. 18 REA, Sam 3. 6GREGORY, Lacy 4. 4CLARK, Katie 5. 110CHOTNICKI, Nicole	9 7 6 5 4
Totabases 1. 4CLARK, Katie 2. 6GREGORY, Lacy 3. 8REBAR, Hanna 4. 11OCHOTNICKI, Nicole 5. 2 tied at	61 57 55 46 33	Walks 1. 8REBAR, Hanna 2. 2GREGORY, Lindsay 3. 6GREGORY, Lacy 4. 21 MAKAWE, Rhylie 5. 0GRAHMANN, Camille	13 12 10 9 7	Hitby pitch 1. 21 MAKAWE, Rhylie 2. 2GREGORY, Lindsay 110CHOTNICKI, Nicole 6GREGORY, Lacy 3 PERELLA, Harley	6 2 2 2 2
Sacbunts 1. 2GREGORY, Lindsay 110CHOTNICKI, Nicole 3. 4 tied at	9 9 4	Sacflies 1. 4CLARK, Katie 2. 11OCHOTNICKI, Nicole 3. 8REBAR, Hanna 2GREGORY, Lindsay 6GREGORY, Lacy	3 2 1 1 1	Stolerbases 1. 4CLARK, Katie 2. 3PERELLA, Harley 3. 0GRAHMANN, Camille 4. 2GREGORY, Lindsay 5. 4 tied at	11 5 4 3 2
Earnedrunavg 1. 7TRAUTWEIN, Hope 2. 20 PRIEST, Maria 3. 12 LINDSEY, Ally	2.51 4.33 7.13	Opposingbatavg 1. 7TRAUTWEIN, Hope 2. 20 PRIEST, Maria 3. 12LINDSEY, Ally	.258 .309 .329	Won-losspct 1. 7TRAUTWEIN, Hope 2. 20 PRIEST, Maria 3. 12 LINDSEY, Ally	.625 .444 .000
Wins 1. 7TRAUTWEIN, Hope 2. 20 PRIEST, Maria	10 8	Losses 1. 20 PRIEST, Maria 2. 7 TRAUTWEIN, Hope	10 6	Saves 1. 20 PRIEST, Maria 2. 7TRAUTWEIN, Hope	2
Inningspitched 1. 7TRAUTWEIN, Hope 2. 20 PRIEST, Maria 3. 12LINDSEY, Ally	114.1 100.1 17.2	Battersstruckout 1. 7TRAUTWEIN, Hope 2. 20 PRIEST, Maria 3. 12LINDSEY, Ally 4. 8REBAR, Hanna	103 45 9 1	Appearances 1. 7TRAUTWEIN, Hope 2. 20PRIEST, Maria 3. 12LINDSEY, Ally 4. 8REBAR, Hanna	27 23 11 2
Fieldingpct 1. 4CLARK,Katie 17VALDEZ,Briana 16BLAGG,Grace 4. 21MAKAWE,Rhylie 5. 18 REA, Sam	1.000 1.000 1.000 .984 .978	Chances 1. 110CHOTNICKI,Nicole 2. 21MAKAWE,Rhylie 3. 2GREGORY,Lindsay 4. 3PERELLA,Harley 5. 6GREGORY,Lacy	199 191 117 86 83	Putouts 1. 21 MAKAWE, Rhylie 2. 11 OCHOTNICKI, Nicole 3. 2GREGORY, Lindsay 4. 6GREGORY, Lacy 5. 18 REA, Sam	179 174 59 48 45
Assists 1. 2GREGORY,Lindsay 2. 3PERELLA,Harley 3. 20PRIEST,Maria 4. 6GREGORY,Lacy 5. 2 tied at	49 46 44 33 19	Errors 1. 3PERELLA, Harley 2. 2GREGORY, Lindsay 3. 11OCHOTNICKI, Nicole 4. 3 tied at	12 9 6 3	Fieldingdoubleplays 1. 21 MAKAWE, Rhylie 2. 3 PERELLA, Harley 3. 6 GREGORY, Lacy 4. 4 tied at	5 4 2 1
@MeanGreenSB 🕪 🛭		35			#GMG