

NORTH TEXAS SOFTBALL

Communications Assistant (Softball contact): Josh Yonis

Phone: (817) 899-6499 • Email: josh.yonis@unt.edu

Website: MeanGreenSports.com • Facebook: Faceb

GAME 27

2018 SCHEDULE

Overall: 12-14 • C-USA: 3-3

DATE	OPPONENT	TIME/RESULT
2/8	UL Monroe!	L, 12-10
2/8	Central Arkansas!	L, 5-4
2/9	TennMartin!	W, 5-2
2/16	Bowling Green #	L, 3-2 (9) W, 7-5
2/16	Rhode Island #	W, 7-5
2/17	Mount St. Mary's #	W, 6-2
2/18	Elon #	L, 6-1 W, 7-0
2/24	Prairie View A&M %	W, 7-0
2/24	Grambling %	W, 3-1
2/25	Grambling %	W, 14-3 (5)
2/25	Prairie View A&M %	W, 3-2
3/2	Tulsa ^	L, 4-3 (8)
3/3	UT Arlington ^	L, 10-0 (6)
3/3	Nicholls ^ Nicholls ^	L, 6-1
3/4		L, 10-7
3/4 3/10	UT Arlington ^ Charlotte *	W, 9-8 (8) W, 1-0/L, 7-4
3/10	Charlotte *	L, 4-0
3/13	Pacific	L, 10-4
3/13	UConn	L, 10-4 L, 2-1
3/14	Iowa State	L, 7-3/W, 9-6
3/17	UT San Antonio *	W, 4-2/L, 9-6
3/18	UT San Antonio *	W. 2-1
3/20	Baylor	6:00 p.m.
3/24	LA Tech *	1/3:00 p.m.
3/25	LA Tech *	1:00 p.m.
3/28	Texas Southern	3/5:00 p.m.
3/30	FAU *	3/5:00 p.m.
3/31	FAU *	11:00 a.m.
4/4	Sam Houston State	6:00 p.m.
4/7	Mississippi Valley State	1/3:00 p.m.
4/8	Mississippi Valley State	Noon
4/11	Houston Baptist	6:00 p.m.
4/14	UTEP *	2/4:00 p.m.
4/15	UTEP *	2:00 p.m.
4/18	Abilene Christian	6:00 p.m.
4/21	Florida International *	,
4/22	Florida International *	Noon
4/25	Oklahoma	6:00 p.m.
4/28	Southern Mississippi *	1/3:00 p.m.
4/29	Southern Mississippi *	1:00 p.m.
5/5	UAB *	1/3:00 p.m.
5/6	UAB *	Noon
5/10	Conference USA Tourn	ament Begins

Bold denotes home game

- * Conference USA game
- ! Mardi Gras Classic
- # Elon Softball Classic
- % Schutt Invitational
- ^ North Texas Invitational

ALL GAME TIMES ARE CENTRAL

@MeanGreenSB







NORTH TEXAS AT BAYLOR



BroadcastFSSW Plus (John Morris, Jordan Strickland)
Live Stats StatBroadcast
Live Tweets ... @MeanGreenSB



PREVIEW

The North Texas softball team takes the field for the 11th time in 11 days as they face No. 11 Baylor at 6 p.m. Tuesday at Getterman Stadium in Waco.

The Mean Green are coming off a 2-1 series victory over UT San Antonio, the first Conference USA series win on the road since March 25-26, 2016, at Western Kentucky.

Hope Trautwein pitched a pair of complete games, combining for 10 strikeouts and three earned runs. Sam Rea hit three of her six home runs in the series, including a two-homer performance in game two.

North Texas is 9-16 all-time against the Lady Bears but 4-2 over the last three seasons, including a win each year over a ranked squad.

NORTH TEXAS STORYLINES

CHICKS DIG THE LONG BALL

Through 26 games, North Texas has hit 33 home runs and rank 10th in Division I with 1.27 home runs per game.

The Mean Green hit 32 home runs all of 2017 and the 2018 squad is currently on pace for 68 home runs, which would break the previous program record of 52.

Sam Rea leads the team and ranks in the top 30 nationally with 0.33 home runs per game. She hit five long balls in seven games this past week for a rate of 0.71 per game.

In the team's second game against UTSA, North Texas recorded their third straight multihome run game. The Mean Green have 11 multi-homer games this season.

BEAR TRAINERS

Over the last three seasons, the Mean Green have played five contests against Baylor in Waco and are 4-1 against the Lady Bears in that span.

2/19/17 - def. No. 23 Baylor, 3-2 (8)

3/30/16 - lost to No. 19 Baylor, 2-0

2/21/16 - def. No. 21 Baylor, 7-6

2/20/16 - def. No. 21 Baylor, 7-5

2/20/15 - def. No. 7 Baylor, 1-0

A NEW HOPE

In four Conference USA starts, freshman pitcher Hope Trautwein is 3-1 with three complete games, 24 innings pitched, 16 strikeouts and a 1.46 ERA.

Trautwein has gone the distance in four of her last six overall starts. She leads the team in ERA (3.59), strikeouts (65) and opposing BA (.280).

BY THE NUMBERS

1.27

With 33 home runs through 26 games, North Texas is tied for sixth in Division I in home runs per game (1.27).

7

North Texas already has seven players with multiple home runs, topping last season's total of six. Lacy Gregory, Harley Perella and Hanna Rebar are among those who fit the bill for both years.

.500

Through 26 games, Lacy Gregory has been the epitome of the team's goal to manufacture runs, hitting 12-for-24 with the bases loaded this year.

8

A year after finishing seventh in the C-USA standings, the Mean Green were picked to finish eighth in the C-USA preseason poll.

9

With a single in the series finale against UTSA, Lacy Gregory extended her hit streak to nine games, the longest by a North Texas player this season.

11

With Sam Rea's two-homer performance in game two against UTSA, the Mean Green recorded their 11th multi-home run game of the season. The team is 7-4 in those games.

PRESEASON HONOR

Sophomore Lacy Gregory was named one of 16 players on Conference USA's Preseason All-Conference Team.

Gregory earned C-USA All-Freshman honors in 2017, batting .317 with 53 hits, seven home runs and team highs in doubles (11) and RBI (34).

It marks the second year in a row that a North Texas softball player has garnered preseason all-conference honors after former Mean Green star Kelli Schkade was named Preseason All-C-USA in 2017

Florida Atlantic's Emily Lochten was named the Preseason Player of the Year and Florida International's Shannon Saile was named the Preseason Pitcher of the Year.

TURN OF THE CENTURY

With a 6-2 win over Mount St. Mary's on Feb. 17, coach Kee collected her 100th win during her tenure at North Texas. She also became the second coach in program history to record 100 wins (TJ Hubbard, 161).

EIGHT IS GREAT

North Texas was picked to finish eighth in the league standings, behind Western Kentucky and just ahead of Southern Mississippi. Louisiana Tech, the reigning conference tournament champion, was selected as the preseason favorite with four first-place votes.

2018 Preseason Poll

- 1. Louisiana Tech (4)
- 2. FIU (7)
- 3. Florida Atlantic
- 4. Charlotte
- 5. Marshall
- 6. UAB
- 7. WKU 8. North Texas
- 9. Southern Miss
- 10. UTSA
- 11. Middle Tennessee
- 12. UTEP

NEW KIDS ON THE BLOCK

North Texas' 2017 roster features nine new faces, including six signees, two junior college transfers and one Division I transfer.

FRESHMEN

Miranda Holguin, Utility Ally Lindsey, Pitcher Maria Priest, Infield/Pitcher Hope Trautwein, Pitcher Briana Valdez, Infield Kourtney Williams, Utility

TRANSFERS

Katie Clark, Outfield (Stephen F. Austin) Sally Gastelo, Outfield (Arizona Western) Sam Rea, First Base (Phoenix College)

TOURNAMENT TEAMS

Head coach Tracey Kee is a firm believer in building a program through a tough schedule and the 2018 slate epitomizes that belief.

The Mean Green will face the two-time defending national champion Oklahoma Sooners on April 25, and has games scheduled versus three other NCAA tournament teams from a year ago: Baylor, Louisiana Tech and Tulsa.

CLIMBING THE LADDER

North Texas head coach Tracey Kee currently sits at No. 32 among active Division I coaches with 789 career wins under her belt. In 2018, the Mean Green will face off against nine coaches in the top 60 for active wins.

GOOD COMPANY

Coach Kee rounded out her 2018 coaching staff with the hiring of former Stephen F. Austin head coach Gay McNutt as a volunteer assistant coach.

McNutt served as a Division I head coach for 22 seasons between Northwestern State, Southern Mississippi and SFA, compiling a 565-649 record (.465).

Between Kee and McNutt, the Mean Green coaching staff has combined for 1,354 wins at the Division I level.

LOOKING FORWARD

- The Mean Green host reigning Conference USA tournament champion LA Tech in a three-game series on March 24 & 25.
- North Texas closes out a five-game home stretch with a Wednesday afternoon double-header against Texas Southern on March 28 at 3 & 5 p.m.
- The Mean Green head to the Sunshine State to take on Florida Atlantic in a three-game series on March 30 & 31.

NORTH TEXAS MEDIA SERVICES

Who to contact:

Josh Yonis: 940-369-8329 (Office) 817-899-6499 (Cell)

E-mail: josh.yonis@unt.edu

Eric Capper: 940-565-2476 (Office) 940-367-0727 (Cell) E-mail: eric.capper@unt.edu

Practice Coverage

Media must contact Josh Yonis 24 hours prior to view, film or photograph practices.

Credentials For Media

Those wishing to cover North Texas must contact Josh Yonis for credentials for home and away games.

Post-Practice Interviews

There are no interviews following practice. Special exemptions may be granted to those who make a request more than 24 hours in advance.

All out of town media with request for coach Kee, assistant coaches or players must contact Josh Yonis.

Post-Game Interviews

The North Texas locker room is closed to all members of the media. Head coach Tracey Kee and requested players will be available for interviews following a brief cooling off period. Postgame interviews at Lovelace Stadium will be held at the field.

UNI SWAG

North Texas is making the move from Russell Athletic to Nike uniforms in 2018 and will don six jerseys and three pairs of pants for a total of 18 different uniform combinations.

SMARTY PANTS

Four North Texas softball players earned National Fastpitch Coaches Association (NFCA) Division I All-America Scholar-Athlete honors for the 2016-17 season

The student-athletes who received the recognition are Camille Grahmann, Lacy Gregory, Nicole Ochotnicki and Kelli Schkade. In order to make the list, student-athletes must maintain at least a 3.5 grade point average or higher.

REUNITED

Sophomores Hanna Rebar and Katie Clark are reuniting in Denton after both transferred in from Stephen F. Austin. Rebar came in as a mid-year transfer in 2017, and Clark joins the Mean Green as a mid-year transfer for 2018.

The two were roommates in Nacogdoches and are once again living together in Denton. The duo was recruited by volunteer assistant coach Gay McNutt, who coached the Lady Jacks from 2008-16.

REWRITING HISTORY

The Mean Green are looking to avoid a fourth-straight losing season for the first time since 2006-09, when the team went 97-135 (.418).

NORTH TEXAS QUICK FACTS
LOCATION DENTON, TEXAS
FOUNDED 1890
PRESIDENT DR. NEAL SMATRESK
ENROLLMENT 37,973
FOUNDED
ATHLETIC DIRECTOR WREN BAKER
NICKNAMEMEAN GREEN
COLORSGREEN AND WHITE
HOME ARENA LOVELACE STADIUM
CAPACITY371
FIRST YEAR OF SOFTBALL IN NEW ERA 2004
CONFERENCE USA
HEAD COACHTRACEY KEE
OVERALL RECORD 791-493-1 (20 seasons)
RECORD AT NORTH TEXAS109-131 (4 seasons)

CURRENT TEAM STREAKS

CORNEINI TEAINI STREAKS	
WINS	.1
HOME WINS	.1
AWAY WINS	.1
NEUTRAL WINS	.2
C-USA WINS	.1
C-USA LOSSES	.0
HOME LOSSES	.0
AWAY LOSSES	.0
NEUTRAL LOSSES	.0
NON-CONFERENCE WINS	.1
NON-CONFERENCE LOSSES	.0

THE MEAN GREEN

ALL NORTH TEXAS ATHLETIC TEAMS ARE REFERRED TO AS "NORTH TEXAS" AND THE "MEAN GREEN." DO NOT USE THE TERMS "UNT," "NORTH TEXAS STATE," OR "EAGLES", TO DESCRIBE A NORTH TEXAS ATHLETIC TEAM.

NORTH TEXAS SOFTBALL



Tracey Kee

Head Coach

Fifth Year → East Carolina '90

Tracey Kee is entering her fifth season at North Texas as one of the

winningest active coaches in NCAA Division I, boasting a career record of 781-479-1. Hired in August 2013, she became the fourth Mean Green softball head coach in the current era. In her four years, Kee has led the program to record heights and several program records and firsts.

The 2017 squad rebounded after a disappointing 2016 campaign, securing 25 wins with the 10th-toughest non-conference schedule in the nation and the 36th-toughest overall schedule. The Mean Green tallied 11 conference wins, good for the No. 7 seed in the Conference USA Championship tournament, its third under Kee. Three players garnered all-conference honors as Kelli Schkade was named to the first team, while Lindsay and Lacy Gregory were named to the All-Freshman squad. Schkade went on to become the program's first All-American.

The 2016 team set a program record for steals in a season (81) and matched the highest batting average mark (.279). The 81 steals was good for an average of 1.47 a game, the 47th best mark in Division 1.

In three of Kee's four seasons at North Texas, the team's defense has been ranked in the top-50 nationally, peaking at No. 5 in the 2015 season (.978).

In 2014, Kee took the Mean Green to the most wins in the program's 12-year history with 31 victories. In 2015, North Texas upset No. 7 Baylor on the road in Waco, the highest ranked team that the Mean Green have defeated in program history and just their second-ever top-25 win. And then, in 2016, North Texas received votes in one of the national polls for the first time in school history after knocking off No. 21 Baylor two times in Waco. The Mean Green knocked-off a nationally-ranked Baylor yet again in 2017, securing a 3-2 extra-inning victory in Waco.

Under Kee, North Texas has had first-team All-Conference USA selections in four straight years and six all-conference selections overall in three years, including Kat Strunk, a two-time honoree and the 2014 C-USA Newcomer of the Year, the first specialty award in program history. Schkade also garnered first-team honors in 2016-17.

In 2015, Taylor Schoblocher earned Amateur Softball Association/USA Softball National Player of the Week honors, the program's first national award.

As a team, under Kee, the Mean Green have set several records, including the most conference wins (14, 2014), most runs scored (272, 2014), most RBI (242, 2014), highest batting average (.279, 2014, '16), highest fielding percentage (.978, 2015) and fewest errors committed (30, 2015).

In 2014, Ashley Kirk broke the single-season wins record with 22 victories and single-season strikeout record with 214. In 2015, Schoblocher set the single-season marks for on-base percentage (.477), slugging percentage (.833) and finished with the second-best single-season batting average (.389), second-most home runs (17) and total bases (120).

Off the field, North Texas softball graduates Lauren Poole and Madison Thompson were awarded the Jim Castaneda Postgraduate Scholarship in consecutive years, the first and second North Texas athletes to receive the honor in school's first two years of conference membership.

Kee has also coached six National Fastpitch Coaches Association All-America Scholar Athletes at North Texas (Sarah Barker, Mackenzie Grimes, Jami Schkade, Kelli Schkade, Shelbie Smith and Madison Thompson).

Prior to North Texas, Kee compiled a 684-362 record in 16 seasons as the East Carolina head coach, and guided the Pirates to four NCAA Tournament appearances including three in her last five years. Kee and her staff were also named a NFCA Mideast Region Coaching Staff of the Year honoree twice.

She also captured nine league championships, with back-to-back C-USA Tournament titles in 2010 and 2011. From 2009 to 2011, no Conference USA program won more games than East Carolina's 125.

Kee played her high school ball at Saint Gertrude in Richmond, Va., from 1983-86 before a stellar career for East Carolina from 1987-1990. In 2009, she was inducted into the St. Gertrude Athletic Hall of Fame. In 2014, she was inducted into the Central Virginia Amateur Softball Association Hall of Fame.

She graduated from ECU in May 1990 with a bachelor's degree in physical education and, in 1995, earned her master's degree from ECU in exercise and sport science with a concentration in physical education.

The Kee File

Hometown: Richmond, Virginia

High School: Saint Gertrude (Va.) H.S.

Alma Mater

East Carolina University, 1990 (B.S.) East Carolina University, 1995 (M.E.)

Coaching Career

Overall Record: 791-493-1 (20 years)
At North Texas: 109-131 (Four years)

Coaching Experience

2013-present: University of North Texas, Head Coach

Head Coach

1997-2012: East Carolina University, Head Coach

1991-96: East Carolina University, Assistant Coach

Championships Won

1997 - Big South Regular Season

1998 - Big South Regular Season

1999 - Big South Regular Season Big South Tournament

2000 - East Coast Athletic Conference Tournament

2001 - East Coast Athletic Conference Tournament

2010 - Conference USA Regular Season Conference USA Tournament

2011 - Conference USA Tournament

Coaching Awards

 ${\bf 2010~\&~2011}\text{-}~\text{NCAA}$ Mideast Coaching Staff of the Year

2005, 2009 & 2010 - Conference USA Coach of the Year

1997 - Big South Conference Coach of the Year

Collegiate Experience

1987-1990: East Carolina

* Four-year starter at catcher or third base, two-time captain, recipient of the Texas Gulf Outstanding Female Scholar-Athlete Award

Accolades

* Inducted into the Saint Gertrude High School Athletic Hall of Fame in Richmond, Virgina

* Inducted into into the Central Virginia ASA Hall of Fame

* Won three USSSA All-World titles in slow-pitch

#GMG 4 @MeanGreenSB © # r

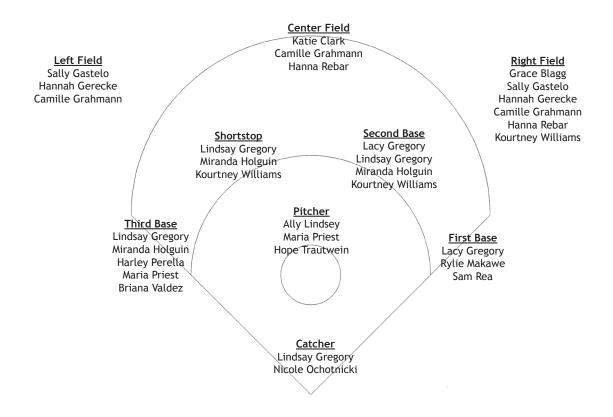
2018 Roster

→ ALPHABETICAL ROSTER

No.	Player	Ht.	Cl.	Pos.	B/T	Hometown (Last School)
16	Grace Blagg	5-3	Sr.	OF	L/R	Denton, TX (North Central Texas College)
4	Katie Clark	5-3	So.	OF	L/L	Katy, TX (Katy HS)
10	Lauren Craine	5-7	Jr.	P	R/R	Aledo, TX (Aledo HS)
5	Sally Gastelo	5-5	Jr.	OF	R/R	Yuma, AZ (Arizona Western College)
14	Hannah Gerecke	5-7	Jr.	OF	R/R	La Grange, TX (La Grange HS)
00	Camille Grahmann	5-2	So.	OF	L/R	Hallettsville, TX (Hallettsville HS)
6	Lacy Gregory	5-5	So.	IF	R/R	Kingwood, TX (Kingwood HS)
2	Lindsay Gregory	5-5	So.	UT	R/R	Kingwood, TX (Kingwood HS)
9	Miranda Holguin	5-1	Fr.	UT	R/R	Cibolo, TX (Steele HS)
12	Ally Lindsey	5-9	Fr.	P	R/R	Flower Mound, TX (Marcus HS)
21	Rhylie Makawe	5-5.5	Jr.	IF	R/R	Aledo, TX (Aledo HS)
11	Nicole Ochotnicki	5-8	So.	C	R/R	Cedar Park, TX (Vista Ridge HS)
3	Harley Perella	5-5	Jr	IF	R/R	Frisco, TX (Heritage HS)
20	Maria Priest	5-9	Fr.	IF/P	R/R	Stonewall, OK (Latta HS)
18	Sam Rea	5-6	Jr.	1B	L/L	Scottsdale, AZ (Phoenix College)
8	Hanna Rebar	5-8	So.	OF	R/R	San Antonio, TX (Stephen F. Austin)
7	Hope Trautwein	5-11	Fr.	P	R/R	Pflugerville, TX (Hendrickson HS)
17	Briana Valdez	5-4	Fr.	IF	R/R	El Paso, TX (Eastlake HS)
15	Kourtney Williams	5-3	Fr.	UT	R/R	Keller, TX (Keller HS)

Head Coach: Tracey Kee

Associate Head Coach: Natalie Kozlowski Assistant Coach: Christina Merrida Volunteer Assistant: Gay McNutt



Overall Statistics

Record: 12-14 Home: 7-9 Away: 2-3 Neutral: 3-2 C-USA: 3-3

Player	avg	gp-gs	ab	r	h	2b	3b	hr	rbi	tb	slg%	bb	hp	so g	gdp	ob%	sf	sh	sb-att	ро	а	е	fld%
4 CLARK, Katie	.380	23-22	79	17	30	1	1	4	10	45	.570	2	0	7	0	.386	2	2	9-10	24	0	0	1.000
11 OCHOTNICKI, Nicole	.338	26-26	74	7	25	3	0	3	10	37	.500	6	2	13	1	.398	1	7	2-2	136	12	3	.980
21 MAKAWE, Rhylie	.327	23-21	55	10	18	3	0	1	8	24	.436	7	2	9	0	.422	0	2	0-0	137	7	3	.980
8 REBAR, Hanna	.306	26-26	72	13	22	1	0	8	21	47	.653	9	0	12	0	.378	1	1	2-2	30	0	2	.938
2 GREGORY, Lindsay	.292	24-24	65	12	19	6	1	0	6	27	.415	9	0	10	0	.373	1	6	3-4	42	41	6	.933
6 GREGORY, Lacy	.291	26-26	79	14	23	6	1	4	24	43	.544	10	0	4	0	.367	1	4	1-1	37	26	2	.969
3 PERELLA, Harley	.241	24-22	58	8	14	1	1	2	6	23	.397	3	1	12	0	.290	0	4	4-4	19	34	9	.855
14 GERECKE, Hannah	.222	22-13	36	6	8	1	0	1	2	12	.333	2	0	8	0	.263	0	1	1-2	25	0	0	1.000
18 REA, Sam	.220	18-13	41	6	9	0	0	6	10	27	.659	2	1	9	0	.273	0	0	1-1	39	0	0	1.000
5 GASTELO, Sally	.208	22-13	48	9	10	3	0	3	10	22	.458	1	1	9	0	.240	0	1	2-2	10	0	2	.833
15 WILLIAMS, Kourtney	.185	14-8	27	5	5	0	0	1	3	8	.296	2	0	4	0	.241	0	1	2-2	8	8	2	.889
0 GRAHMANN, Camille	.138	19-14	29	6	4	0	0	0	0	4	.138	7	0	8	0	.306	0	4	3-5	12	0	1	.923
17 VALDEZ, Briana	.222	7-2	9	3	2	0	0	0	0	2	.222	2	0	2	0	.364	0	0	0-0	0	3	0	1.000
9 HOLGUIN, Miranda	.000	15-4	9	0	0	0	0	0	0	0	.000	0	0	2	0	.000	0	0	0-0	15	15	3	.909
16 BLAGG, Grace	.000	14-0	4	0	0	0	0	0	0	0	.000	1	0	0	0	.200	0	0	0-0	1	0	0	1.000
Totals	.276	26	685	116	189	25	4	33	110	321	.469	63	7	109	1	.340	6	33	30-35	538	195	33	.957
Opponents	.291	26	748	127	218	49	5	17	115	328	.439	60	17	121	0	.356	4	20	12-15	524	207	23	.969

LOB - Team (158), Opp (188). DPs turned - Team (5), Opp (3). IBB - Team (0), Opp (1).

(All games Sorted by Earned run avg)

Player	era	w-l	app gs	сg	sho	sv	ip	h	r	er	bb	so	2b	3b	hr	b/avg	wp	hp	bk s	fa	<u>sha</u>
7 TRAUTWEIN, Hope	3.23	6-5	20 12	5	1/0	0	82.1	88	42	38	27	75	21	4	6	.268	5	7	0	1	8
20 PRIEST, Maria	4.30	6-9	18 12	4	1/0	1	83.0	114	71	51	20	39	23	1	9	.313	4	6	0	2	11
12 LINDSEY, Ally	6.30	0-0	9 2	0	0/0	0	13.1	16	14	12	13	6	5	0	2	.302	3	4	0	1	1
	•																				
8 REBAR, Hanna	0.00	0-0	2 0	0	0/0	0	0.2	0	0	0	0	1	0	0	0	.000	1	0	0	0	0
Totals	3.94	12-14	26 26	9	2/0	1	179.1	218	127	101	60	121	49	5	17	.291	13	17	0	4	20
Opponents	3.85	14-12	26 26	9	2/0	1	174.2	189	116	96	63	109	25	4	33	.276	8	7	1	6	33

PB - Team (2), Ochotnicki 2, Opp (2). Pickoffs - Team (1), Ochotnicki 1. SBA/ATT - Ochotnicki (12-15), Priest (5-6), Trautwein (5-6), Lindsey (2-3).

#GMG @MeanGreenSB @ # r

Conference USA Statistics

Record: 3-3 Home: 1-2 Away: 2-1 C-USA: 3-3

Player	avg	gp-gs	ab	r	h	2b	3b	hr	rbi	tb	slg%	bb	hp	so	gdp	ob%	sf	sh	sb-att	ро	а	e fld%
21 MAKAWE, Rhylie	.412	6-6	17	3	7	0	0	0	3	7	.412	1	0	3	0	.444	0	0	0-0	35	4	1 .975
6 GREGORY, Lacy	.316	6-6	19	1	6	1	0	0	2	7	.368	1	0	2	0	.350	0	1	0-0	3	5	0 1.000
11 OCHOTNICKI, Nicole	.313	6-6	16	1	5	1	0	0	1	6	.375	2	0	1	1	.368	1	1	0-0	30	3	1 .971
4 CLARK, Katie	.238	6-6	21	2	5	1	0	2	4	12	.571	2	0	1	0	.292	1	0	2-2	9	0	0 1.000
8 REBAR, Hanna	.222	6-6	18	2	4	1	0	0	1	5	.278	1	0	5	0	.263	0	0	0-0	11	0	1 .917
2 GREGORY, Lindsay	.200	6-6	20	3	4	2	0	0	0	6	.300	3	0	4	0	.304	0	0	0-0	4	7	0 1.000
18 REA, Sam	.333	4-3	9	3	3	0	0	3	4	12	1.333	1	0	2	0	.400	0	0	0-0	0	0	0 .000
17 VALDEZ, Briana	.333	1-1	3	1	1	0	0	0	0	1	.333	0	0	0	0	.333	0	0	0-0	0	1	0 1.000
3 PERELLA, Harley	.167	5-5	12	0	2	1	0	0	1	3	.250	1	0	2	0	.231	0	2	0-0	1	5	3 .667
14 GERECKE, Hannah	.143	4-2	7	0	1	0	0	0	0	1	.143	1	0	2	0	.250	0	0	0-0	9	0	0 1.000
5 GASTELO, Sally	.143	5-2	7	0	1	0	0	0	0	1	.143	1	0	2	0	.250	0	0	0-0	7	0	0 1.000
9 HOLGUIN, Miranda	.000	4-3	6	0	0	0	0	0	0	0	.000	0	0	1	0	.000	0	0	0-0	11	4	0 1.000
0 GRAHMANN, Camille	.000	5-2	2	1	0	0	0	0	0	0	.000	1	0	2	0	.333	0	0	0-0	3	0	0 1.000
15 WILLIAMS, Kourtney	.000	1-0	1	0	0	0	0	0	0	0	.000	0	0	0	0	.000	0	0	0-0	0	0	0 .000
16 BLAGG, Grace	.000	1-0	0	0	0	0	0	0	0	0	.000	0	0	0	0	.000	0	0	0-0	0	0	0 .000
Totals	.247	6	158	17	39	7	0	5	16	61	.386	15	0	27	1	.309	2	4	2-2	123	34	6 .963
Opponents	.284	6	169	23	48	13	0	5	21	76	.450	15	3	22	0	.353	0	5	3-3	123	38	2 .988

LOB - Team (39), Opp (46). DPs turned - Team (0), Opp (1). IBB - Team (0), Opp (1).

(C-USA games only Sorted by Earned run avg)

Player	era	w-l	app gs	сg	sho	sv	ip	h	r	er	bb	so	2b	3b	hr	b/avg	wp	hp	bk s	sfa s	<u>sha</u>
7 TRAUTWEIN, Hope	1.99	3-1	6 4	3	1/0	0	24.2	25	9	7	10	16	6	0	1	.255	1	1	0	0	2
20 PRIEST, Maria	5.93	0-2	3 2	0	0/0	0	15.1	21	14	13	4	6	5	0	4	.318	0	1	0	0	3
12 LINDSEY, Ally	0.00	0-0	2 0	0	0/0	0	0.2	2	0	0	1	0	2	0	0	.500	1	1	0	0	0
8 REBAR, Hanna	0.00	0-0	1 0	0	0/0	0	0.1	0	0	0	0	0	0	0	0	.000	0	0	0	0	0
Totals	3.41	3-3	6 6	3	1/0	0	41.0	48	23	20	15	22	13	0	5	.284	2	3	0	0	5
Opponents	2.90	3-3	6 6	4	1/0	0	41.0	39	17	17	15	27	7	0	5	.247	0	0	0	2	4

PB - Team (0), Opp (1). SBA/ATT - Ochotnicki (3-3), Priest (2-2), Trautwein (1-1).

2018 CONFERENCE USA STANDINGS

		C-US	A Games			Overal	1			
<u>West</u>	$\underline{\mathbf{W}}$	L	<u>T</u>	<u>PCT</u>	$\underline{\mathbf{W}}$	<u>L</u>	<u>T</u>	<u>PCT</u>	<u>L10</u>	<u>ST</u>
LA Tech	4	2	0	.667	15	14	0	.517	5-5	L1
UAB	3	2	1	.583	10	19	1	.350	4-5-1	L1
North Texas	3	3	0	.500	12	14	0	.462	4-6	W1
UTSA	3	3	0	.500	14	13	0	.519	5-5	L1
UTEP	1	5	0	.167	11	18	0	.379	2-8	W1
Southern Miss	1	5	0	.167	11	20	0	.355	2-8	L3
<u>East</u>										
FAU	5	1	0	.833	17	15	0	.531	6-4	W2
Marshall	4	1	1	.750	12	13	1	.481	4-5-1	W4
Middle Tennessee	3	3	0	.500	20	9	0	.690	7-3	W1
WKU	3	3	0	.500	18	11	0	.621	5-5	L1
Charlotte	3	3	0	.500	9	16	0	.360	3-7	L2
FIU	2	4	0	.333	15	18	0	.455	3-7	W1

Team Leaders

RBI......24, Lacy Gregory ERA 3.23, Hope Trautwein Wins 6, Maria Priest/Hope Trautwein

Conference Leaders

3A
Slugging 1.000, Shelby Nunn (WKU)
OBP
Runs
Hits 43, Summer Burgess (Middle Tennessee)
RBI
Doubles12, Jordan Thomas (WKU)
Triples4, Natalie Erwin (UAB)
Home Runs
Walks25, Jordan Thomas (WKU)
Stolen Bases
ERA0.00, Sarah Pinkston (Middle Tennessee)
P
K
Wins
Saves
Fielding 1.000, three tied

#GMG @MeanGreenSB

GAME SUMMARY

Date	Opponent	ab	r	h	rbi	2b	3b	hr	tb	bb ib		o cs	hbp	sac	_	dp	k	ро	a	e	lob	avg
Feb 08	at UL Monroe	32	10	12	10	3	0	3	24	2	0	1 0	0	1	0	0	3	18	6	6	4	.37
Feb 08	vs Central Arkansas	28	4	7	3	2	0	0	9	3	0	1 2	0	0	0	0	3	19	7	2	6	.31
Feb 09	vs UT Martin	21	5	6	5	0	0	2	12	2	0	0 0	0	3	0	0	5	21	8	2	3	.30
Feb 16	vs Bowling Green	31	2	5	2	0	0	0	5	3	0	0 0	1	2	0	0	7	27	11	1	10	.26
Feb 16	vs Rhode Island	29	7	8	6	1	0	2	15	3	0	1 0	0	2	1	0	6	21	2	1	7	.27
Feb 17	vs Mount St. Mary's	25	6	5	6	0	0	0	5	7	0	3 0	1	1	0	0	4	21	13	0	10	.25
Feb 18	at Elon	22	1	2	- 1	0	0	1	5	2	0	1 0	1	1	0	0	3	18	3	0	4	.23
Feb 24	PRAIRIEVIEWA&M	25	7	9	6	1	0	3	19	3	0	4 1	0	1	0	0	0	21	12	1	4	.25
Feb 24	GRAMBLING	22	3	5	3	1	0	1	9	1	0	2 0	0	2	0	0	1	21	0	0	4	.25
Feb 25	GRAMBLING	26	14	12	14	1	2	2	23	2	0	4 0	1	0	1	0	2	15	10	1	4	.27
Feb 25	PRAIRIEVIEWA&M	23	3	9	3	1	2	1	17	3	0	1 1	0	3	1	0	1	21	8	0	8	.28
Mar 02	UNIVERSITYOFTULS	28	3	3	2	0	0	2	9	1	0	2 0	0	0	0	0	11	24	7	1	3	.26
Mar 03	UTARLINGTON	22	0	6	0	1	0	0	7	1	0	0 0	0	1	0	0	3	18	6	1	6	.26
Mar 03	NICHOLLS	24	1	4	1	1	0	1	8	0	0	0 0	1	1	0	0	4	21	11	0	4	.26
Mar 04	NICHOLLS	31	7	9	6	2	0	2	17	5	0	2 0	0	0	0	0	6	21	8	0	8	.26
Mar 04	UTARLINGTON	32	9	14	9	2	0	3	25	2	0	0 0	2	3	0	0	2	24	11	4	9	.27
*Mar 10	CHARLOTTE	21	1	4	- 1	0	0	0	4	6	0	0 0	0	1	1	0	8	21	6	1	10	.27
*Mar 10	CHARLOTTE	30	4	9	4	2	0	0	11	0	0	1 0	0	0	0	1	3	21	8	2	5	.27
*Mar 11	CHARLOTTE	25	0	5	0	2	0	0	7	2		0 0	0	1	0	0	4	21	8	0	7	.27
Mar 13	PACIFIC	30	4	13	4	0	0	0	13	4	-	4 1	0	1	1	0	6	21	13	1	11	.27
Mar 13	UCONN	23	1	3	1	0	0	1	6	1	23 3	0 0	0	1	0	0	5	21	6	1	3	.27
Mar 14	IOWA STATE	25	3	6	3	1	0	1	10	1	-	0 0	0	3	0	0	7	21	5	0	5	.27
Mar 14	IOWA STATE	28	9	12	9	1	0	3	22	2	70	2 0	0	3	0	0	3	21	14	5	6	.27
*Mar 17	at UTSA	30	4	8	4	3	0	2	17	2		0 0	0	0	0	0	5	21	3	0	7	.27
IVICAL LY		27	6	8	5	0	0	2	14	1	73	0 0	0	1	1	0	3	18	5	1	3	.27
The state of the s	at LITQA				-	v	v	-		-			-					1 S S S S S S S S S S S S S S S S S S S		-		.27
*Mar 17 *Mar 18	at UTSA at UTSA	25 685	116	5 189	110	25	0	33	321	63	0 3	1 0	7	33	6	1	109	538	195	33	158	
*Mar 17 *Mar 18 Totals	at UTSA	25	116	189	110	25	4		321	63	0 3	0 5	7		6	1	109	538	195	33	158	.27
*Mar 17 *Mar 18 Totals	at UTSA Opponent	25	2 116 ip	189 h	110 r	25 er		33 so		100	7.1		7	33 hbp		1 it	109 ob	538 score	195 w	33	158 sv	.27 era
*Mar 17 *Mar 18 Totals Date Feb 08	Opponent at UL Monroe	25	2 116 ip 6.0	189 h 12	110 r 12	25 er 6	4 bb	90	321 2b 3	63 3b	0 3 hr	0 5 wp	7 bk 0	hbp	6 dp	1 it	109 0	538 score 10-12	195 w 0-	33 -1	158 sv 0	.27 era 7.00
*Mar 17 *Mar 18 Totals Date Feb 08 Feb 08	Opponent at UL Monroe vs Central Arkansas	25	2 116 ip 6.0 6.1	189 h	110 r 12 5	25 er 6 3	4 bb 6	so 1 6	321 2b	63 3b 0	0 3	0 5 wp 1	7 bk 0 0	hbp 0	6 dp 0	1 0 it	109 0 0	538 score 10-12 4-5	195 w 0- 0-	33 -1 -1 -2	158 sv	.27 era 7.00 5.11
*Mar 17 *Mar 18 Totals Date Feb 08 Feb 08 Feb 09	Opponent at UL Monroe vs Central Arkansas vs UT Martin	25	2 116 ip 6.0 6.1 7.0	189 h 12 9 7	110 r 12 5 2	25 er 6 3 2	4 bb 6 1 2	30 1 6 5	321 2b 3 2	63 3b 0 1	0 3 hr 0 0	0 5 wp 1 0	7 bk 0 0	0 1 0	6 dp 0	1 it	109 0 0 0	538 score 10-12 4-5 5-2	195 w 0- 0- 1-	33 -1 -1 -2 -2	158 sv 0	.27 era 7.00 5.11 3.98
*Mar 17 *Mar 18 Totals Date Feb 08 Feb 08 Feb 09 Feb 16	Opponent at UL Monroe vs Central Arkansas vs UT Martin vs Bowling Green	25	2 116 ip 6.0 6.1 7.0 9.0	189 h 12 9 7 7	110 r 12 5 2 3	25 er 6 3 2	4 bb 6 1 2	90 1 6 5	321 2b 3 2 1 3	63 3b 0 1 0	0 3 hr 0 0	0 5 wp 1	7 bk 0 0 0	hbp 0	6 dp 0 1 0 0 0	1 it	109 0 0 0	538 score 10-12 4-5 5-2 2-3	195 W- 0- 0- 1-	33 -1 -1 -2 -2 -3	158 sv 0	.27 era 7.00 5.11 3.98 2.96
*Mar 17 *Mar 18 Totals Date Feb 08 Feb 09 Feb 16 Feb 16	Opponent at UL Monroe vs Central Arkansas vs UT Martin vs Bowling Green vs Rhode Island	25	2 116 ip 6.0 6.1 7.0 9.0 7.0	189 h 12 9 7 7	110 r 12 5 2 3 5	25 er 6 3 2 1 4	4 bb 6 1 2 0 7	1 6 5 10 9	321 2b 3 2 1 3 2	63 3b 0 1 0 0	0 3 hr 0 0 1 0	0 5 wp 1 0 0 0	7 bk 0 0 0 0	0 1 0 0	6 dp 0 1 0 0 0 0 0	1 it	109 0 0 0 0	538 score 10-12 4-5 5-2 2-3 7-5	195 w 0- 0- 1- 1- 2-	33 -1 -1 -2 -2 -3 -3	158 sv 0	.27 era 7.00 5.11 3.98 2.96 3.17
*Mar 17 *Mar 18 Totals Date Feb 08 Feb 08 Feb 09 Feb 16 Feb 16 Feb 17	Opponent at UL Monroe vs Central Arkansas vs UT Martin vs Bowling Green vs Rhode Island vs Mount St. Mary's	25	2 116 ip 6.0 6.1 7.0 9.0 7.0	189 h 12 9 7 7 7	110 r 12 5 2 3 5 2	25 er 6 3 2 1 4 2	4 bb 6 1 2 0 7 2	5 10 9 3	321 2b 3 2 1 3 2	63 3b 0 1 0	0 3 hr 0 0 1 0 0 0	0 5 wp 1 0 0 0	7 bk 0 0 0 0 0	0 1 0 0 1 2	6 dp 0 1 0 0 0 0 0 1 1	1 it	109 0 0 0 0 0	538 score 10-12 4-5 5-2 2-3 7-5 6-2	195 0- 0- 1- 1- 2- 3-	33 -1 -1 -2 -2 -3 -3 -3	158 sv 0	.27 era 7.00 5.11 3.98 2.96 3.17 2.98
*Mar 17 *Mar 18 Totals Date Feb 08 Feb 08 Feb 09 Feb 16 Feb 16 Feb 17 Feb 18	opponent at UL Monroe vs Central Arkansas vs UT Martin vs Bowling Green vs Rhode Island vs Mount St. Mary's at Elon	25	2 116 ip 6.0 6.1 7.0 9.0 7.0 7.0 6.0	189 h 12 9 7 7 7 7	110 r 12 5 2 3 5 2 6	25 er 6 3 2 1 4 2 6	4 bb 6 1 2 0 7 2 2	9 3 4	321 2b 3 2 1 3 2 1 2	63 3b 0 1 0 0 0	0 3 hr 0 0 1 0 0 0	0 5 wp 1 0 0 0 1 0	7 bk 0 0 0 0 0 0	0 1 0 0 1 2 3	6 dp	1 itb)	109 0 0 0 0 0 0	538 score 10-12 4-5 5-2 2-3 7-5 6-2 1-6	195 0- 0- 1- 1- 2- 3- 3-	33 -1 -1 -2 -2 -3 -3 -3 -4	158 sv 0	.27 era 7.00 5.11 3.98 2.96 3.17 2.98 3.48
*Mar 17 *Mar 18 Totals Date Feb 08 Feb 08 Feb 09 Feb 16 Feb 16 Feb 17 Feb 18 Feb 24	opponent at UL Monroe vs Central Arkansas vs UT Martin vs Bowling Green vs Rhode Island vs Mount St. Mary's at Elon PRAIRIEVIEWA&M	25	2 116 ip 6.0 6.1 7.0 9.0 7.0 7.0 6.0 7.0	189 h 12 9 7 7 7 7 10 4	110 r 12 5 2 3 5 2	25 er 6 3 2 1 4 2	4 bb 6 1 2 0 7 2	1 6 5 10 9 3 4 6	321 3 2 1 3 2 1 2 1 2	63 3b 0 1 0 0 0 1 1 1	0 3 hr 0 0 1 0 0 0	0 5 wp 1 0 0 0 1 0 1 0	7 bk 0 0 0 0 0 0 0	0 1 0 0 1 2 3	6 dp	1 itt	109 0 0 0 0 0 0	538 score 10-12 4-5 5-2 2-3 7-5 6-2 1-6 7-0	195 0- 0- 1- 1- 2- 3- 3-	33 -1 -1 -2 -2 -3 -3 -3 -4 -4	158 sv 0	.27 7.00 5.11 3.98 2.96 3.17 2.98 3.48 3.04
*Mar 17 *Mar 18 Totals Date Feb 08 Feb 08 Feb 09 Feb 16 Feb 16 Feb 17 Feb 18 Feb 24 Feb 24	opponent at UL Monroe vs Central Arkansas vs UT Martin vs Bowling Green vs Rhode Island vs Mount St. Mary's at Elon PRAIRIEVIEWA&M GRAMBLING	25	2 116 ip 6.0 6.1 7.0 9.0 7.0 7.0 7.0 7.0 7.0	189 h 12 9 7 7 7 7 10 4 2	110 r 12 5 2 3 5 2 6 0	25 er 6 3 2 1 4 2 6 0	4 bb 6 1 2 0 7 2 2	1 6 5 10 9 3 4 6 13	321 3 2 1 3 2 1 2 1 2 1 0	63 3b 0 1 0 0 0 1 1 1	0 3 hr 0 0 1 0 0 0	0 5 wp 1 0 0 0 1 0	7 0 0 0 0 0 0 0 0	0 1 0 0 1 2 3	6 dp	1 itt	109 0 0 0 0 0 0 0	538 score 10-12 4-5 5-2 2-3 7-5 6-2 1-6 7-0 3-1	195 0- 0- 1- 1- 2- 3- 3- 4- 5-	33 -1 1 2 2 2 3 3 3 3 4 4 4 4	158 sv 0	.27 era 7.00 5.11 3.98 2.96 3.17 2.98 3.48 3.04 2.81
*Mar 17 *Mar 18 Totals Date Feb 08 Feb 08 Feb 09 Feb 16 Feb 16 Feb 17 Feb 18 Feb 24 Feb 24 Feb 25	opponent at UL Monroe vs Central Arkansas vs UT Martin vs Bowling Green vs Rhode Island vs Mount St. Mary's at Elon PRAIRIEVIEWA&M GRAMBLING GRAMBLING	25	2 116 ip 6.0 6.1 7.0 9.0 7.0 7.0 7.0 7.0 5.0	189 h 12 9 7 7 7 7 10 4 2 8	110 r 12 5 2 3 5 2 6 0 1 3	25 er 6 3 2 1 4 2 6 0 1 2	4 bb 6 1 2 0 7 2 2 0 1 1	1 6 5 10 9 3 4 6 13 3	321 2b 3 2 1 3 2 1 2 1 0 0	63 3b 0 1 0 0 0 1 1 0 0	0 3 hr 0 0 1 0 0 0 0 0 1 1 1	0 5 wp 1 0 0 0 1 0 1 0 0 1	7 0 0 0 0 0 0 0 0 0 0 0 0	0 1 0 0 1 2 3 0 0	6 dpp 0 0 0 0 0 0 0 0 0 0 0 0 0 0 0 0 0 0	1 it	109 0 0 0 0 0 0 0 0 0 0	538 score 10-12 4-5 5-2 2-3 7-5 6-2 1-6 7-0 3-1 14-3	195 0- 0- 1- 1- 2- 3- 3- 4- 5- 6-	33 1-1 2 2 2 3 3 3 3 4 4 4 4 4	158 sv 0	.277 era 7.000 5.11 3.98 2.96 3.17 2.98 3.48 3.04 2.81 2.81
*Mar 17 *Mar 18 Totals Date Feb 08 Feb 09 Feb 16 Feb 16 Feb 17 Feb 18 Feb 24 Feb 24 Feb 25 Feb 25	opponent at UL Monroe vs Central Arkansas vs UT Martin vs Bowling Green vs Rhode Island vs Mount St. Mary's at Elon PRAIRIEVIEWA&M GRAMBLING GRAMBLING PRAIRIEVIEWA&M	25	2 116 ip 6.0 6.1 7.0 9.0 7.0 6.0 7.0 7.0 5.0 7.0	189 h 12 9 7 7 7 7 7 10 4 2 8 3	110 r 12 5 2 3 5 2 6 0 1 3 2	25 er 6 3 2 1 4 2 6 0 1 2 2	4 bb 6 1 2 0 7 2 2 0 1 1 1 5	1 6 5 10 9 3 4 6 13 3 5	321 2b 3 2 1 3 2 1 2 1 0 0	63 3b 0 1 0 0 0 1 1 0 0 0 0	0 3 hr 0 0 0 0 0 0 0 0 0 0 0 1 1 1 1 1 1	0 5 wp 1 0 0 0 1 0 1 0 0	7 bk 0 0 0 0 0 0 0 0 0 0	0 1 0 0 1 2 3 0 0	6 dp 0 0 0 0 0 0 0 0 0 0 0 0 0 0 0 0 0 0	1 it	109 0 0 0 0 0 0 0 0 0 0 0	538 score 10-12 4-5 5-2 2-3 7-5 6-2 1-6 7-0 3-1 14-3 3-2	195 0- 0- 1- 1- 2- 3- 3- 4- 5- 6- 7-	33 1-1 1 2 2 2 3 3 3 4 4 4 4 4	158 sv 0	.27 7.00 5.11 3.98 2.96 3.17 2.98 3.48 3.04 2.81 2.73
*Mar 17 *Mar 18 Totals Date Feb 08 Feb 09 Feb 16 Feb 17 Feb 18 Feb 24 Feb 24 Feb 25 Feb 25 Mar 02	opponent at UL Monroe vs Central Arkansas vs UT Martin vs Bowling Green vs Rhode Island vs Mount St. Mary's at Elon PRAIRIEVIEWA&M GRAMBLING GRAMBLING PRAIRIEVIEWA&M UNIVERSITY OFTULS	25	2 116 ip 6.0 6.1 7.0 9.0 7.0 7.0 6.0 7.0 7.0 5.0 7.0 8.0	189 h 12 9 7 7 7 7 10 4 2 8 3 7	110 r 12 5 2 3 5 2 6 0 1 1 3 2 4	25 er 6 3 2 1 4 2 6 0 1 2 2 2 2 2 2 2 2 2 2 2 2 2 2 2 2 2 2	4 bb 6 1 2 0 7 2 2 0 1 1 1 5	1 6 5 10 9 3 4 6 13 3 5 6	321 2b 3 2 1 3 2 1 2 1 0 0	63 3b 0 1 0 0 0 1 1 1 0 0 0 0	0 3 hr 0 0 0 0 0 0 0 0 0 0 0 1 1 1 1 0 0	wp 1 1 0 0 0 0 0 0 0 0 0 0 0 0 0 0 0 0 0	7 bk 0 0 0 0 0 0 0 0 0 0 0 0 0 0 0 0 0 0	hbp 0 1 0 0 0 1 1 2 3 0 0 0 1 1 1 0 0	6 dp 0 0 0 0 0 0 0 0 0 0 0 0 0 0 0 0 0 0	1 it	109 0 0 0 0 0 0 0 0 0 0 0 0 0	538 score 10-12 4-5 5-2 2-3 7-5 6-2 1-6 7-0 3-1 14-3 3-2 3-4	195 0- 0- 1- 1- 2- 3- 3- 4- 5- 6- 7-	33 -1 -1 -1 -2 -2 -3 -3 -3 -4 -4 -4 -4 -4 -4 -5	158 sv 0	.27 7.00 5.11 3.98 2.96 3.17 2.98 3.48 3.04 2.81 2.73 2.64
*Mar 17 *Mar 18 Totals Date Feb 08 Feb 09 Feb 16 Feb 16 Feb 17 Feb 18 Feb 24 Feb 24 Feb 25 Feb 25 Mar 02 Mar 03	opponent at UL Monroe vs Central Arkansas vs UT Martin vs Bowling Green vs Rhode Island vs Mount St. Mary's at Elon PRAIRIEVIEWA&M GRAMBLING GRAMBLING PRAIRIEVIEWA&M UNIVERSITY OFTULS UTARLINGTON	25	2 116 ip 6.0 6.1 7.0 9.0 7.0 7.0 6.0 7.0 7.0 8.0 6.0	189 h 12 9 7 7 7 7 10 4 2 8 3 7 14	110 r 12 5 2 3 5 2 6 0 1 1 3 2 4 10	25 er 6 3 2 1 4 2 6 0 0 1 2 2 2 8	4 bb 6 1 2 0 7 2 2 0 1 1 5 1	30 1 6 5 10 9 3 4 4 6 6 13 3 5 6 6 5	321 2b 3 2 1 3 2 1 2 1 0 0 1 4 1	63 3b 0 1 0 0 0 0 1 1 1 0 0 0 0 0 0 1 1 0	hr 0 3 hr 0 0 0 0 0 0 0 0 0 0 1 1 1 1 1 1 1 1 1	wp 1 0 0 0 0 0 0 0 0 0 0 0 0 0 0 0 0 0 0	7 bk 0 0 0 0 0 0 0 0 0 0 0 0 0 0 0 0 0 0	0 1 0 0 1 2 3 0 0 0 1 1 2 3 1 0 0 1 1 0 0 0 1 1 0 0 0 0 0 0 0 0 0	6 dp 0 0 0 0 0 0 0 0 0 0 0 0 0 0 0 0 0 0	1 it	109 0 0 0 0 0 0 0 0 0 0 0 0 0 0 0 0 0 0	538 score 10-12 4-5 5-2 2-3 7-5 6-2 1-6 7-0 3-1 14-3 3-2 3-4 0-10	195 w 0- 0- 1- 1- 2- 3- 3- 4- 5- 6- 7- 7-	33 -1 -1 -1 -2 -2 -3 -3 -3 -3 -4 -4 -4 -4 -4 -4 -4 -5 -6 -6	158 sv 0	.27 7.000 5.11 3.98 2.96 3.17 2.98 3.48 2.81 2.73 2.64 3.09
*Mar 17 *Mar 18 Totals Date Feb 08 Feb 09 Feb 16 Feb 16 Feb 17 Feb 18 Feb 24 Feb 24 Feb 25 Feb 25 Mar 02 Mar 03 Mar 03	opponent at UL Monroe vs Central Arkansas vs UT Martin vs Bowling Green vs Rhode Island vs Mount St. Mary's at Elon PRAIRIEVIEWA&M GRAMBLING GRAMBLING PRAIRIEVIEWA&M UNIVERSITY OFTULS UTARLINGTON NICHOLLS	25	2 116 ip 6.0 6.1 7.0 9.0 7.0 7.0 6.0 7.0 7.0 8.0 6.0 7.0	189 h 12 9 7 7 7 7 10 4 2 8 3 7 14	110 r 12 5 2 3 5 2 6 0 1 1 3 2 4 10 6	25 er 6 3 2 1 4 2 6 0 0 1 2 2 2 8 6	4 bb 6 1 2 0 7 2 2 0 1 1 5 1	so 1 1 6 5 10 10 9 9 3 4 4 6 6 6 5 5 6 5 5 2	321 2b 3 2 1 3 2 1 2 1 0 0 0 1 4 1 4	63 3b 0 1 0 0 0 0 1 1 1 0 0 0 0 0 0 0 0 0 0 0	hr 0 3 hr 0 0 0 0 0 0 0 0 0 0 0 1 1 1 1 1 1 1 1	wp 1 0 0 0 0 0 0 0 0 0 0 0 0 0 0 0 0 0 0	7 bk 0 0 0 0 0 0 0 0 0 0 0 0 0 0 0 0 0 0	hbp 0 1 0 0 0 1 1 2 3 0 0 0 1 1 1 0 0	6 dp 0 0 0 0 0 0 0 0 0 0 0 0 0 0 0 0 0 0	1 it	109 0 0 0 0 0 0 0 0 0 0 0 0 0 0 0 0 0 0	538 score 10-12 4-5 5-2 2-3 7-5 6-2 1-6 7-0 3-1 14-3 3-2 3-4 0-10 1-6	195 w. 0-0-0-1-1-2-3-3-4-5-6-7-7-7-7-7-	33 -1 -1 -1 -2 -2 -2 -3 -3 -3 -3 -4 -4 -4 -4 -4 -4 -5 -6 -6 -7	158 sv 0	27 7.00 5.11 3.98 2.96 3.17 2.98 3.48 3.04 2.81 2.73 2.64 3.09 3.30 3.30
*Mar 17 *Mar 18 Totals Date Feb 08 Feb 09 Feb 16 Feb 16 Feb 17 Feb 18 Feb 24 Feb 24 Feb 25 Feb 25 Mar 02 Mar 03 Mar 03 Mar 04	opponent at UL Monroe vs Central Arkansas vs UT Martin vs Bowling Green vs Rhode Island vs Mount St. Mary's at Elon PRAIRIEVIEWA&M GRAMBLING PRAIRIEVIEWA&M UNIVERSITY OFTULS UTARLINGTON NICHOLLS NICHOLLS	25	2 116 ip 6.0 6.1 7.0 9.0 7.0 7.0 6.0 7.0 7.0 8.0 6.0 7.0 7.0	189 h 12 9 7 7 7 7 7 10 4 2 8 3 7 14 10 12	110 r 12 5 2 3 5 2 6 0 0 1 3 2 4 10 6 10	er 6 3 2 1 4 2 6 0 1 1 2 2 2 8 6 10	4 bb 6 1 2 0 7 7 2 2 2 0 1 1 5 1 1 0 4	30 1 1 6 5 1 10 9 9 3 3 4 4 6 6 13 3 3 5 6 6 5 5 1 2 2 6	321 2b 3 2 1 3 2 1 2 1 0 0 0 1 4 1 4 3	63 3b 0 1 0 0 0 0 0 1 1 1 0 0 0 0 0 0 0 0 0 0	hrr 0 0 0 1 0 0 0 0 0 0 0 0 0 1 1 1 1 1 2 2	wp p 1 1 0 0 0 0 1 1 0 0 0 0 1 1 0 0 0 0	7 bk 0 0 0 0 0 0 0 0 0 0 0 0 0 0 0 0 0 0	hbpp 0 1 1 0 0 0 1 1 2 2 3 3 0 0 0 1 1 1 0 0 0 1 1 1 0 0 1 1 1 1	6 dp 0 0 0 0 0 0 0 0 0 0 0 0 0 0 0 0 0 0	1	109 0 0 0 0 0 0 0 0 0 0 0 0 0 0 0 0 0 0	538 score 10-12 4-5 5-2 2-3 7-5 6-2 1-6 7-0 3-1 14-3 3-2 3-4 0-10 1-6 7-10	195 w. 0- 0- 1- 1- 2- 3- 3- 4- 5- 6- 7- 7- 7-	33 -1 -1 -2 -2 -2 -3 -3 -3 -4 -4 -4 -4 -4 -4 -7 -8	158 sv 0	.27 7.00 5.11 3.98 2.96 3.17 2.98 3.48 4.2.81 2.73 2.64 3.09 3.30 3.76
*Mar 17 *Mar 18 Totals Date Feb 08 Feb 09 Feb 16 Feb 16 Feb 17 Feb 18 Feb 24 Feb 24 Feb 25 Feb 25 Mar 02 Mar 03 Mar 03 Mar 04 Mar 04	opponent at UL Monroe vs Central Arkansas vs UT Martin vs Bowling Green vs Rhode Island vs Mount St. Mary's at Elon PRAIRIEVIEWA&M GRAMBLING PRAIRIEVIEWA&M UNIVERSITY OFTULS UTARLINGTON NICHOLLS UTARLINGTON	25	2 116 ip 6.0 6.1 7.0 9.0 7.0 7.0 6.0 7.0 7.0 8.0 6.0 7.0 7.0 8.0 8.0 8.0 8.0 8.0 8.0 8.0 8.0 8.0 8	189 h 12 9 7 7 7 7 7 10 4 2 8 3 7 14 10 12 10	110 r 12 5 2 3 5 2 6 0 1 3 2 4 10 6 10 8	25 er 6 3 2 1 4 2 6 0 0 1 2 2 2 8 6 10 4 4 10 4 10 10 10 10 10 10 10 10 10 10 10 10 10	4 bb 6 1 2 0 7 2 2 2 0 1 1 5 1 1 0 4 4 1	30 1 1 6 5 1 10 9 9 3 3 4 4 6 6 13 3 5 5 6 6 5 2 2 6 2 2	321 2b 3 2 1 3 2 1 2 1 0 0 1 4 1 4 3 1	63 3b 0 1 0 0 0 0 1 1 1 0 0 0 0 0 0 0 0 0 0 0	hrr 0 0 0 1 0 0 0 0 0 0 0 0 1 1 1 1 1 2 1 1	wp p 1 1 0 0 0 0 1 1 0 0 0 0 1 1 0 0 0 0	7 bk 0 0 0 0 0 0 0 0 0 0 0 0 0 0 0 0 0 0	hbp 0 1 1 0 0 0 1 1 2 2 3 3 0 0 0 1 1 1 0 0 1 1 1 1 1 1	6 dp 0 0 0 0 0 0 0 0 0 0 0 0 0 0 0 0 0 0	1 it	109 0 0 0 0 0 0 0 0 0 0 0 0 0 0 0 0 0 0	538 score 10-12 4-5 5-2 2-3 7-5 6-2 1-6 7-0 3-1 14-3 3-2 3-4 0-10 1-6 7-10 9-8	195 w. 0-0-0-1-1-1-2-3-3-3-4-5-6-7-7-7-7-8-	33 -1 -1 -2 -2 -3 -3 -3 -3 -4 -4 -4 -4 -4 -4 -5 -6 -6 -7 -8 -8 -8 -8 -8 -8 -8 -8 -8 -8 -8 -8 -8	158 sv 0	.27 7.00 5.11 3.98 2.96 3.17 2.98 3.48 3.04 2.81 2.73 2.64 3.09 3.30 3.76 3.74
*Mar 17 *Mar 18 Totals Date Feb 08 Feb 09 Feb 16 Feb 16 Feb 17 Feb 18 Feb 24 Feb 24 Feb 25 Feb 25 Mar 02 Mar 03 Mar 03 Mar 04 Mar 04 *Mar 10	opponent at UL Monroe vs Central Arkansas vs UT Martin vs Bowling Green vs Rhode Island vs Mount St. Mary's at Elon PRAIRIEVIEWA&M GRAMBLING GRAMBLING PRAIRIEVIEWA&M UNIVERSITY OFTULS UTARLINGTON NICHOLLS UTARLINGTON CHARLOTTE	25	2 116 ip 6.0 6.1 7.0 9.0 7.0 7.0 7.0 7.0 8.0 7.0 7.0 8.0 7.0 7.0 8.0 7.0 7.0	189 h 12 9 7 7 7 7 7 10 4 2 8 3 3 7 14 10 12 10 10 10 10 10 10 10 10 10 10 10 10 10	110 r 12 5 2 3 5 2 6 0 1 3 2 4 10 6 10 8 0 0	25 er 6 3 2 1 4 2 6 0 0 1 2 2 2 8 6 10 4 0 0 10 10 10 10 10 10 10 10 10 10 10 10	4 bb 6 1 2 0 7 2 2 2 0 1 1 1 5 1 1 0 4 1 1	30 1 1 6 5 1 10 9 3 3 4 4 6 13 3 3 5 6 6 5 2 6 6 2 2 5 5	321 2b 3 2 1 3 2 1 2 1 0 0 0 1 4 1 4 3 1 2 1 2 1 2 1 2 1 2 1 2 1 3 4 4 4 4 4 4 4 4 4 4 4 4 4	63 3b 0 1 0 0 0 0 1 1 1 0 0 0 0 0 0 0 0 0 0 0	hrr 0 0 0 1 0 0 0 0 0 0 0 0 1 1 1 1 1 2 2 1 1 0 0	wp p 1 1 0 0 0 0 1 1 0 0 0 0 1 1 0 0 0 0	7 bk 0 0 0 0 0 0 0 0 0 0 0 0 0 0 0 0 0 0	hbp 0 0 1 1 0 0 0 1 1 1 1 0 0 1 1 1 0 0 0 1 1 1 0 0 0 1 1 1 0 0 0 1 1 1 0 0 0 0 1 1 1 0 0 0 0 0 1 1 1 0	6 dp 0 0 0 0 0 0 0 0 0 0 0 0 0 0 0 0 0 0	1 it	109 0 0 0 0 0 0 0 0 0 0 0 0 0 0 0 0 0 0	538 score 10-12 4-5 5-2 2-3 7-5 6-2 1-6 7-0 3-1 14-3 3-2 3-4 0-10 9-8 1-0	195 w. 0-0-0-1-1-1-2-3-3-3-4-5-6-7-7-7-7-8-9-0-1-1-1-1-1-1-1-1-1-1-1-1-1-1-1-1-1-1	33 -1 -1 -1 -2 -2 -3 -3 -3 -3 -4 -4 -4 -4 -4 -4 -4 -5 -6 -6 -7 -7 -8 -8 -8 -8 -8 -8 -8 -8 -8 -8 -8 -8 -8	158 sv 0	.27 7.00 5.11 3.98 2.96 3.17 2.98 3.04 2.81 2.73 2.64 3.09 3.30 3.76 3.74 3.52
*Mar 17 *Mar 18 Totals Date Feb 08 Feb 08 Feb 16 Feb 16 Feb 17 Feb 18 Feb 24 Feb 24 Feb 25 Feb 25 Mar 02 Mar 03 Mar 03 Mar 04 Mar 04 *Mar 10 *Mar 10	opponent at UL Monroe vs Central Arkansas vs UT Martin vs Bowling Green vs Rhode Island vs Mount St. Mary's at Elon PRAIRIEVIEWA&M GRAMBLING GRAMBLING PRAIRIEVIEWA&M UNIVERSITY OF TULS UTARLINGTON NICHOLLS UTARLINGTON CHARLOTTE CHARLOTTE	25	2 116 ip 6.0 6.1 7.0 9.0 7.0 7.0 6.0 7.0 7.0 8.0 7.0 7.0 8.0 7.0 7.0 8.0 7.0 7.0	189 h 12 9 7 7 7 7 7 10 4 2 8 3 3 7 14 10 12 10 6 10 10 10 10 10 10 10 10 10 10 10 10 10	110 r 12 5 2 3 5 2 6 0 1 1 3 2 4 10 6 10 8 0 7	25 er 6 3 2 1 4 2 6 0 0 1 2 2 2 8 6 10 4 0 0 6 10 0 10 10 10 10 10 10 10 10 10 10 10 1	4 bb 6 1 2 0 7 2 2 0 1 1 1 5 1 1 0 4 1 1 3	30 1 1 6 5 5 1 10 9 9 3 3 4 4 6 6 13 3 3 5 6 6 5 2 2 6 6 2 2 5 5 3	321 2b 3 2 1 3 2 1 2 1 0 0 0 1 4 1 4 3 2 4 4 4 4 4 4 4 4 4 4 4 4 4	63 3b 0 1 1 0 0 0 0 1 1 1 0 0 0 0 0 1 1 0 0 0 0	hr 0 3 hr 0 0 0 0 0 0 0 0 0 0 1 1 1 1 1 2 2 1 1 0 0 2 2	wp p 1 1 0 0 0 0 1 1 0 0 0 0 1 1 0 0 0 0	7 bk 0 0 0 0 0 0 0 0 0 0 0 0 0 0 0 0 0 0	hbp 0 1 1 0 0 1 1 1 0 0 1 1 1 0 0 1 1 1 0 0 1 1 1 1 0 0 1 1 1 1 0 0 1 1 1 1 0 0 1 1 1 1 0 0 1	6 dpp 6 11 00 00 00 00 11 10 00 00 00 11 00 00	1 it	109 0 0 0 0 0 0 0 0 0 0 0 0 0 0 0 0 0 0	538 score 10-12 4-5 5-2 2-3 7-5 6-2 1-6 7-0 3-1 14-3 3-2 3-4 0-10 1-6 7-10 9-8 1-0 4-7	195 ww. 0-0-0-1-1-1-2-3-3-3-4-5-6-7-7-7-7-9-9-9-9-1-1-1-1-1-1-1-1-1-1-1-1	33 -1 1 2 2 3 3 3 4 4 4 4 4 4 4 5 6 6 7 7 8 8 8 8 8 9 9 9	158 sv 0	27 7.00 5.11 3.98 2.96 3.17 2.98 3.04 2.81 2.73 2.64 3.09 3.37 6.37 4.3.52 3.66
*Mar 17 *Mar 18 Totals Date Feb 08 Feb 08 Feb 16 Feb 16 Feb 17 Feb 18 Feb 24 Feb 24 Feb 25 Feb 25 Mar 02 Mar 03 Mar 03 Mar 04 Mar 04 *Mar 10 *Mar 10 *Mar 10 *Mar 11	opponent at UL Monroe vs Central Arkansas vs UT Martin vs Bowling Green vs Rhode Island vs Mount St. Mary's at Elon PRAIRIEVIEWA&M GRAMBLING GRAMBLING PRAIRIEVIEWA&M UNIVERSITY OFTULS UTARLINGTON NICHOLLS UTARLINGTON CHARLOTTE CHARLOTTE	25	2 116 ip 6.0 6.1 7.0 9.0 7.0 7.0 7.0 7.0 8.0 7.0 7.0 8.0 7.0 7.0 7.0 8.0 7.0 7.0 7.0 7.0 7.0 7.0 7.0 7.0 7.0 7	189 h 12 9 7 7 7 7 7 10 4 2 8 3 3 7 14 10 12 10 6 10 11	110 r 12 5 2 3 5 2 6 0 1 1 3 2 4 10 6 10 8 0 7 4	er 6 3 2 1 4 2 2 6 0 1 2 2 2 8 6 10 4 0 6 4	4 bb 6 1 2 0 7 2 2 0 1 1 1 5 1 1 0 4 1 1 1 3 3 5 5 1 1 1 1 1 1 1 1 1 1 1 1 1	30 1 1 6 5 5 1 10 9 9 3 3 4 4 6 6 13 3 3 5 6 6 5 2 2 6 6 2 2 5 5 3 3 2 2	321 2b 3 2 1 3 2 1 2 1 0 0 0 1 4 1 4 3 1 2 1 4 1 1 1 1 1 1 1 1 1 1 1 1 1	63 3b 0 1 1 0 0 0 0 1 1 1 0 0 0 0 0 0 1 1 0 0 0 0	hr 0 3 hr 0 0 0 0 0 0 0 0 0 0 1 1 1 1 1 0 0 1 1 1 0 0 2 0 0 0 0	wp yp 1 1 0 0 0 0 1 1 0 0 0 0 0 0 0 0 0 0 0	7 bk 0 0 0 0 0 0 0 0 0 0 0 0 0 0 0 0 0 0	hbp 0 1 1 0 0 1 1 1 0 0 1 1 1 0 0 1 1 0 0 1 1 0 0 1 1 0 0 1 1 1 0 0 1 1 1 0 0 1 0 1 0 0 1 0 1 0 0 1 0 0 1 0 0 1 0 0 1 0 0 1 0 0 1 0 0 1 0 0 1 0 0 1 0 0 1 0 0 1 0 0 1 0 0 1 0 0 1 0 0 0 1 0 0 0 1 0 0 0 1 0 0 0 1 0 0 0 1 0 0 0 1 0 0 0 1 0 0 0 0 1 0	6 dpp 6 0 0 0 0 0 0 0 0 0 0 0 0 0 0 0 0 0 0	1 it	109 0 0 0 0 0 0 0 0 0 0 0 0 0 0 0 0 0 0 0	538 score 10-12 4-5 5-2 2-3 7-5 6-2 1-6 7-0 3-1 14-3 3-2 3-4 0-10 1-6 7-10 9-8 1-0 4-7 0-4	195 ww. 0-0-0-1-1-1-2-3-3-3-4-5-6-7-7-7-7-9-9-9-9-1-1-1-1-1-1-1-1-1-1-1-1	33 -1 1 2 2 3 3 3 4 4 4 4 4 4 4 4 4 5 6 6 7 7 8 8 8 8 8 8 8 8 9 9 10 10 10 10 10 10 10 10 10 10 10 10 10	158 sv 0	27 7.00 5.11 3.98 2.96 3.17 2.98 3.48 3.04 2.81 2.73 2.64 3.30 3.76 3.74 3.52 3.66 3.68
*Mar 17 *Mar 18 Totals Date Feb 08 Feb 08 Feb 16 Feb 16 Feb 17 Feb 18 Feb 24 Feb 24 Feb 25 Feb 25 Mar 02 Mar 03 Mar 03 Mar 04 *Mar 10 *Mar 10 *Mar 10 *Mar 11 Mar 13	Opponent at UL Monroe vs Central Arkansas vs UT Martin vs Bowling Green vs Rhode Island vs Mount St. Mary's at Elon PRAIRIEVIEWA&M GRAMBLING GRAMBLING PRAIRIEVIEWA&M UNIVERSITY OFTULS UTARLINGTON NICHOLLS NICHOLLS UTARLINGTON CHARLOTTE CHARLOTTE CHARLOTTE PACIFIC	25	2 116 ip 6.0 6.1 7.0 9.0 7.0 7.0 7.0 7.0 7.0 8.0 7.0 7.0 8.0 7.0 7.0 7.0 7.0 7.0 7.0 7.0 7.0 7.0 7	189 h 12 9 7 7 7 7 7 10 4 2 8 3 3 7 14 10 6 10 11 11	110 r 12 5 2 3 5 2 6 0 1 3 2 4 10 6 10 8 0 7 4 10	25 er 6 3 2 1 4 2 6 0 0 1 2 2 2 8 6 10 4 0 6 10 6 10 10 10 10 10 10 10 10 10 10 10 10 10	4 bb 6 1 2 0 7 2 2 0 1 1 1 5 1 1 0 4 1 1 3 5 4 4 1 1 1 1 1 1 1 1 1 1 1 1 1 1 1 1 1	30 1 6 5 10 9 3 3 4 4 6 6 13 3 3 5 6 6 5 2 2 6 6 2 2 5 5 3 2 2 4 4	321 2b 3 2 1 3 2 1 2 1 0 0 0 1 4 4 3 1 2 1 1 1 1 1 1 1 1 1 1 1 1 1	63 3b 0 1 0 0 0 0 1 1 0 0 0 0 0 0 0 0 0 0 0 0 0	hr 0 3 hr 0 0 0 0 0 0 0 0 0 0 1 1 1 1 1 0 0 2 2 0 2 2	wp p 1 1 0 0 0 0 1 1 0 0 0 0 1 1 0 0 0 0	7 bk 0 0 0 0 0 0 0 0 0 0 0 0 0 0 0 0 0 0	hbp 0 1 1 0 0 1 1 1 0 0 1 1 1 0 0 0 0 0 0	6 dpp 6 11 00 00 00 11 00 00 00 00 00 00 00 00	1 it	109 0 0 0 0 0 0 0 0 0 0 0 0 0 0 0 0 0 0	538 score 10-12 4-5 5-2 2-3 7-5 6-2 1-6 7-0 3-1 14-3 3-2 3-4 0-10 1-6 7-10 9-8 1-0 4-7 0-4 4-10	195 	33 	158 sv 0	27 7.00 5.11 3.98 2.96 3.17 2.98 3.48 3.04 2.81 2.73 2.64 3.30 3.37 3.74 3.52 3.66 3.68 4.00
*Mar 17 *Mar 18 Totals Date Feb 08 Feb 08 Feb 16 Feb 16 Feb 17 Feb 18 Feb 24 Feb 24 Feb 25 Feb 25 Mar 02 Mar 03 Mar 03 Mar 04 *Mar 10 *Mar 10 *Mar 10 *Mar 11 Mar 13 Mar 13	Opponent at UL Monroe vs Central Arkansas vs UT Martin vs Bowling Green vs Rhode Island vs Mount St. Mary's at Elon PRAIRIEVIEWA&M GRAMBLING PRAIRIEVIEWA&M UNIVERSITY OF TULS UTARLINGTON NICHOLLS NICHOLLS UTARLINGTON CHARLOTTE CHARLOTTE CHARLOTTE PACIFIC UCONN	25	2 116 ip 6.0 6.1 7.0 9.0 7.0 7.0 7.0 7.0 7.0 7.0 8.0 7.0 7.0 7.0 7.0 7.0 7.0 7.0 7.0 7.0 7	189 h 12 9 7 7 7 7 7 10 4 2 8 3 3 7 14 10 6 10 11 11 14 7	110 r 12 5 2 3 5 2 6 0 1 3 2 4 10 6 10 8 0 7 4 10 10 10 10 10 10 10 10 10 10	25 er 6 3 2 1 4 2 6 0 0 1 2 2 2 8 6 10 4 0 6 4 0 0 6 10 4 0 0 6 10 0 0 0 0 0 0 0 0 0 0 0 0 0 0 0	4 bb 6 1 2 0 7 2 2 0 1 1 1 5 1 1 0 4 1 1 3 5 4 4 2 1 1 1 1 1 1 1 1 1 1 1 1 1 1 1 1 1	30 1 6 5 10 9 3 3 4 4 6 6 5 5 2 6 6 2 2 5 5 3 2 2 4 5 5	321 2b 3 2 1 3 2 1 2 1 0 0 1 4 4 3 1 2 1 0 0 1 1 1 1 1 1 1 1 1 1 1 1 1	63 3b 0 1 0 0 0 1 1 0 0 0 0 0 0 0 0 0 0 0 0 0	0 3 hr 0 0 0 0 0 0 0 0 0 0 0 1 1 1 1 1 0 0 2 2 0 0 0 0	wp.p. 1 1 0 0 0 0 1 1 0 0 0 0 0 0 0 0 0 0 0	7 bk 0 0 0 0 0 0 0 0 0 0 0 0 0 0 0 0 0 0	hbp 0 1 1 0 0 1 1 1 0 0 1 1 1 0 0 0 0 0 0	6 dpp 0 0 0 0 0 0 0 0 0 0 0 0 0 0 0 0 0 0	1 it	109 0 0 0 0 0 0 0 0 0 0 0 0 0 0 0 0 0 0	538 score 10-12 4-5 5-2 2-3 7-5 6-2 1-6 7-0 3-1 14-3 3-2 3-4 0-10 1-6 7-10 9-8 1-0 4-7 0-4 4-10 1-2	195 ww.0-0-0-1-1-1-2-3-3-3-4-5-6-7-7-7-7-9-9-9-9-9-1-1-1-1-1-1-1-1-1-1-1	33 -1 -1 -2 -2 -2 -3 -3 -3 -3 -4 -4 -4 -4 -4 -4 -4 -4 -4 -4 -4 -6 -6 -6 -7 -7 -8 -8 -8 -8 -9 -9 -9 -1 -1 -1 -1 -1 -1 -1 -1 -1 -1 -1 -1 -1	158 sv 0	277 7.00 5.11 3.98 2.96 3.17 2.98 3.48 3.04 2.81 2.73 2.64 3.30 3.37 3.74 3.52 3.66 3.68 4.00 3.90 3.90 3.90 3.90 3.70 3.70 3.70 3.70 3.70 3.70 3.70 3.7
Mar 17 Mar 18 Totals Date Feb 08 Feb 08 Feb 16 Feb 16 Feb 17 Feb 18 Feb 24 Feb 24 Feb 25 Mar 02 Mar 03 Mar 03 Mar 04 Mar 04 *Mar 10 *Mar 10 *Mar 10 *Mar 11 Mar 13 Mar 13 Mar 14	Opponent at UL Monroe vs Central Arkansas vs UT Martin vs Bowling Green vs Rhode Island vs Mount St. Mary's at Elon PRAIRIEVIEWA&M GRAMBLING PRAIRIEVIEWA&M UNIVERSITY OFTULS UTARLINGTON NICHOLLS NICHOLLS UTARLINGTON CHARLOTTE CHARLOTTE CHARLOTTE CHARLOTTE PACIFIC UCONN IOWA STATE	25	2 116 ip 6.0 6.1 7.0 9.0 7.0 7.0 7.0 7.0 8.0 7.0 7.0 7.0 7.0 7.0 7.0 7.0 7.0 7.0 7	189 h 12 9 7 7 7 7 7 10 4 2 8 3 7 14 10 6 10 11 11 14 7	110 r 12 5 2 3 5 2 6 0 1 3 2 4 10 6 10 8 0 7 4 10 2 7	25 er 6 3 2 1 4 2 6 0 0 1 2 2 2 8 6 6 10 4 0 6 10 4 0 10 10 10 10 10 10 10 10 10 10 10 10 1	4 bb 6 1 2 0 7 2 2 0 1 1 1 5 1 1 1 0 4 1 1 1 3 5 4 4 2 2 2 2 2 2 2 2 3 4 4 4 4 4 4 4 4 4	30 1 6 5 10 9 3 3 4 4 6 6 13 3 3 5 6 6 5 2 2 6 6 2 2 5 5 3 3 2 2 4 4	321 2b 3 2 1 3 2 1 2 1 0 0 1 4 4 3 1 2 1 0 0 1 1 1 1 1 1 1 1 1 1 1 1 1	63 3b 0 1 0 0 0 1 1 0 0 0 0 0 0 0 0 0 0 0 0 0	0 3 hr 0 0 0 0 0 0 0 0 0 0 0 1 1 1 1 1 2 2 0 0 2 2 0 0 1 1	wp.p. 1 1 0 0 0 0 1 1 0 0 0 0 0 0 0 0 0 0 0	7 bk 0 0 0 0 0 0 0 0 0 0 0 0 0 0 0 0 0 0	hbp 0 1 1 0 0 1 1 1 0 0 1 1 1 0 0 0 0 0 0	6 dpp 0 0 0 0 0 0 0 0 0 0 0 0 0 0 0 0 0 0	1 it	109 0 0 0 0 0 0 0 0 0 0 0 0 0 0 0 0 0 0	538 score 10-12 4-5 5-2 2-3 7-5 6-2 1-6 7-0 3-1 14-3 3-2 3-4 0-10 1-6 7-10 9-8 1-0 4-7 0-4 4-7 0-4 4-10 1-2 3-7	195 w 0-0-0-1-1-1-2-3-3-3-4-5-6-7-7-7-7-8-9-9-9-9-9-9-1-1-1-1-1-1-1-1-1-1-1-1-1	33 	158 sv 0	27 7.00 5.11 3.98 2.96 3.17 2.98 3.48 3.04 2.81 2.73 2.64 3.30 3.76 3.74 3.52 3.66 3.68 4.00 3.90 4.00
*Mar 17 *Mar 18 Totals Date Feb 08 Feb 08 Feb 16 Feb 16 Feb 17 Feb 18 Feb 24 Feb 24 Feb 25 Feb 25 Mar 02 Mar 03 Mar 03 Mar 04 *Mar 10 *Mar 10 *Mar 10 *Mar 11 Mar 13 Mar 13 Mar 14 Mar 14	Opponent at UL Monroe vs Central Arkansas vs UT Martin vs Bowling Green vs Rhode Island vs Mount St. Mary's at Elon PRAIRIEVIEWA&M GRAMBLING PRAIRIEVIEWA&M UNIVERSITY OFTULS UTARLINGTON NICHOLLS NICHOLLS UTARLINGTON CHARLOTTE CHARLOTTE CHARLOTTE CHARLOTTE PACIFIC UCONN IOWA STATE IOWA STATE	25	2 116 ip 6.0 6.1 7.0 9.0 7.0 7.0 6.0 7.0 7.0 8.0 6.0 7.0 7.0 7.0 7.0 7.0 7.0 7.0 7.0 7.0 7	189 h 12 9 7 7 7 7 7 10 4 2 8 3 7 14 10 6 10 11 11 14 7	110 r 12 5 2 3 5 2 6 0 1 3 2 4 10 6 10 8 0 7 4 10 2 7 6	25 er 6 3 2 1 4 2 6 0 0 1 2 2 2 8 6 6 0 1 0 4 0 0 6 1 0 0 6 4 0 1 0 0 6 4 0 1 0 0 0 0 0 0 0 0 0 0 0 0 0 0 0 0 0	4 bb 6 1 2 0 7 2 2 0 1 1 1 5 1 1 1 0 4 1 1 1 3 5 4 2 2 3 3 5 4 4 1 1 1 1 1 1 1 1 1 1 1 1 1 1 1 1 1	30 1 1 6 5 5 1 10 9 9 3 3 4 4 6 6 5 5 6 6 5 2 2 6 6 2 5 5 3 3 2 2 4 4 5 5 3 3 1 1	321 2b 3 2 1 3 2 1 2 1 0 0 1 4 4 3 1 2 4 1 1 0 0 1 1 1 1 1 1 1 1 1 1 1 1 1	63 3b 0 1 0 0 0 1 1 0 0 0 0 0 0 0 0 0 0 0 0 0	0 3 hr 0 0 0 0 0 0 0 0 0 0 0 1 1 1 1 1 2 2 0 0 0 2 2 0 0 1 1 0 0 0 0	wp.p. 1 1 0 0 0 0 1 1 0 0 0 0 0 0 0 0 0 0 0	7 bk 0 0 0 0 0 0 0 0 0 0 0 0 0 0 0 0 0 0	hbp 0 1 1 0 0 1 1 1 0 0 1 1 1 0 0 0 0 0 0	6 dpp 0 0 0 0 0 0 0 0 0 0 0 0 0 0 0 0 0 0	1 it	109 0 0 0 0 0 0 0 0 0 0 0 0 0 0 0 0 0 0	538 score 10-12 4-5 5-2 2-3 7-5 6-2 1-6 7-0 3-1 14-3 3-2 3-4 0-10 1-6 7-10 9-8 1-0 4-7 0-4 4-10 1-2 3-7 9-6	195 w-0-0-0-1-1-1-2-3-3-3-4-5-6-7-7-7-7-7-9-9-9-10-10-10-10-10-10-10-10-10-10-10-10-10-	33 -1 -1 -2 -2 -3 -3 -3 -4 -4 -4 -4 -4 -4 -5 -6 -7 -8 -8 -8 -8 -9 -10 -10 -10 -10 -10 -10 -10 -10	158 sv 0	27 7.00 5.11 3.98 2.96 3.17 2.98 3.48 3.04 2.81 2.73 2.64 3.30 3.76 3.74 3.52 3.66 3.68 4.00 3.90 4.00 4.00
*Mar 17 *Mar 18 Totals Date Feb 08 Feb 08 Feb 09 Feb 16 Feb 17 Feb 18 Feb 24 Feb 24 Feb 25 Feb 25 Mar 02 Mar 03 Mar 03 Mar 04 *Mar 10 *Mar 10 *Mar 11 Mar 13 Mar 13 Mar 14 Mar 14 *Mar 17	Opponent at UL Monroe vs Central Arkansas vs UT Martin vs Bowling Green vs Rhode Island vs Mount St. Mary's at Elon PRAIRIEVIEWA&M GRAMBLING GRAMBLING PRAIRIEVIEWA&M UNIVERSITY OFTULS UTARLINGTON NICHOLLS NICHOLLS UTARLINGTON CHARLOTTE CHARLOTTE CHARLOTTE CHARLOTTE PACIFIC UCONN IOWA STATE at UTSA	25	2 116 ip 6.0 6.1 7.0 9.0 7.0 7.0 7.0 7.0 7.0 8.0 7.0 7.0 7.0 7.0 7.0 7.0 7.0 7.0 7.0 7	189 h 12 9 7 7 7 7 7 10 4 2 8 3 7 14 10 6 10 11 14 7 12 8 7 7 7 7 7 14 15 16 16 16 16 16 16 16 16 16 16	110 r 12 5 2 3 5 2 6 0 1 3 2 4 10 6 10 8 0 7 4 10 2 7 6 6 6 7 6 7 7 8 7 8 8 8 8 9 8 9 9 8 9 8 9 8 9 8 9 8 9 8 9 8 9 8 9 8 9 8 9 9 9 9 9 9 9 9 9 9 9 9 9	25 er 6 3 2 1 4 2 6 0 0 1 2 2 2 8 6 6 10 4 0 6 10 6 10 6 10 6 10 6 10 6 1	4 bb 6 1 2 0 7 2 2 0 1 1 1 5 1 1 1 3 5 4 4 2 2 3 0 0 4 1 1 1 1 1 1 1 1 1 1 1 1 1 1 1 1 1	30 1 1 6 5 5 1 10 9 9 3 3 4 4 6 6 5 5 2 6 6 2 5 5 3 3 2 2 4 4 5 5 3 1 1 5 5	321 2b 3 2 1 3 2 1 2 1 0 0 1 4 4 1 1 0 3 3 2 1 1 2 1 1 1 1 1 1 1 1 1 1 1 1 1	63 3b 0 1 0 0 0 1 1 0 0 0 0 0 0 0 0 0 0 0 0 0	0 3 hr 0 0 0 0 0 0 0 0 0 0 0 0 1 1 1 1 1 2 2 1 1 0 0 2 2 0 0 0 1 1 0 0 0 0	wp p 1 1 0 0 0 1 1 0 0 0 0 0 0 1 1 1 1 1	7 bk 0 0 0 0 0 0 0 0 0 0 0 0 0 0 0 0 0 0	hbp 0 1 1 0 0 1 1 1 0 0 1 1 1 0 0 0 0 0 0	6 dpp 0 0 0 0 0 0 0 0 0 0 0 0 0 0 0 0 0 0	1 it	109 0 0 0 0 0 0 0 0 0 0 0 0 0	538 score 10-12 4-5 5-2 2-3 7-5 6-2 1-6 7-0 3-1 14-3 3-2 3-4 0-10 1-6 7-10 9-8 1-0 4-7 0-4 4-10 1-2 3-7 9-6 4-2	195 w-0-0-0-1-1-1-2-3-3-3-4-5-6-7-7-7-7-7-9-9-9-10-11-1-1-1-1-1-1-1-1-1-1-1-1-1-1	33 -1 -1 -2 -2 -2 -3 -3 -3 -4 -4 -4 -4 -4 -4 -4 -4 -6 -6 -7 -7 -8 -8 -8 -8 -9 -9 -10 -10 -10 -10 -10 -10 -10 -10	158 sv 0	27 7.00 5.11 3.98 2.96 3.17 2.98 3.48 3.04 2.81 2.73 2.64 3.30 3.76 3.74 3.52 3.66 3.68 4.00 3.90 4.00 4.00 3.91
*Mar 17 *Mar 18 Totals Date Feb 08 Feb 08 Feb 16 Feb 16 Feb 17 Feb 18 Feb 24 Feb 24 Feb 25 Feb 25 Mar 02 Mar 03 Mar 03 Mar 04 *Mar 10 *Mar 10 *Mar 10 *Mar 11 Mar 13 Mar 13 Mar 14 Mar 14	Opponent at UL Monroe vs Central Arkansas vs UT Martin vs Bowling Green vs Rhode Island vs Mount St. Mary's at Elon PRAIRIEVIEWA&M GRAMBLING PRAIRIEVIEWA&M UNIVERSITY OFTULS UTARLINGTON NICHOLLS NICHOLLS UTARLINGTON CHARLOTTE CHARLOTTE CHARLOTTE CHARLOTTE PACIFIC UCONN IOWA STATE IOWA STATE	25	2 116 ip 6.0 6.1 7.0 9.0 7.0 7.0 6.0 7.0 7.0 8.0 6.0 7.0 7.0 7.0 7.0 7.0 7.0 7.0 7.0 7.0 7	189 h 12 9 7 7 7 7 7 10 4 2 8 3 7 14 10 6 10 11 11 14 7	110 r 12 5 2 3 5 2 6 0 1 3 2 4 10 6 10 8 0 7 4 10 2 7 6	25 er 6 3 2 1 4 2 6 0 0 1 2 2 2 8 6 6 0 1 0 4 0 0 6 1 0 0 6 4 0 1 0 0 6 4 0 1 0 0 0 0 0 0 0 0 0 0 0 0 0 0 0 0 0	4 bb 6 1 2 0 7 2 2 0 1 1 1 5 1 1 1 0 4 1 1 1 3 5 4 2 2 3 3 5 4 4 1 1 1 1 1 1 1 1 1 1 1 1 1 1 1 1 1	30 1 1 6 5 5 1 10 9 9 3 3 4 4 6 6 5 5 6 6 5 2 2 6 6 2 5 5 3 3 2 2 4 4 5 5 3 3 1 1	321 2b 3 2 1 3 2 1 2 1 0 0 1 4 4 3 1 2 4 1 1 0 0 1 1 1 1 1 1 1 1 1 1 1 1 1	63 3b 0 1 0 0 0 1 1 0 0 0 0 0 0 0 0 0 0 0 0 0	0 3 hr 0 0 0 0 0 0 0 0 0 0 0 1 1 1 1 1 2 2 0 0 0 2 2 0 0 1 1 0 0 0 0	wp p 1 1 0 0 0 1 1 0 0 0 0 0 0 1 1 1 1 1	7 bk 0 0 0 0 0 0 0 0 0 0 0 0 0 0 0 0 0 0	hbp 0 1 1 0 0 1 1 1 0 0 1 1 1 0 0 0 0 0 0	6 dpp 0 0 0 0 0 0 0 0 0 0 0 0 0 0 0 0 0 0	1 it	109 0 0 0 0 0 0 0 0 0 0 0 0 0 0 0 0 0 0	538 score 10-12 4-5 5-2 2-3 7-5 6-2 1-6 7-0 3-1 14-3 3-2 3-4 0-10 1-6 7-10 9-8 1-0 4-7 0-4 4-10 1-2 3-7 9-6	195 w-0-0-0-1-1-1-2-3-3-3-4-5-6-7-7-7-7-7-9-9-9-10-10-10-10-10-10-10-10-10-10-10-10-10-	33 -1 -1 -2 -2 -3 -3 -3 -4 -4 -4 -4 -4 -4 -5 -6 -7 -8 -8 -8 -8 -9 -10 -10 -10 -10 -10 -10 -10 -10	158 sv 0	era 7.00 5.11 3.98 2.96 3.17 2.98 3.48 3.04 2.81 2.73 2.64 3.09 3.30 3.76 3.74 3.52 3.66 3.68 4.00 3.91 4.00 3.91 4.00 3.94

BROADCAST BIOS



CAMILLE GRAHMANN CAREER GAME HIGHS

GRAH-MIN SO • Outfield • 5-2 Hallettsville, Texas Hallettsville HS

Runs, 3, at Texas Tech (3/5/17) Hits: 3, at Texas Tech (3/5/17)

RBI: 2 at LA Tech (4/30/17) TB: 4, last at LA Tech (4/30/17) 2018 SEASON GAME HIGHS Runs, 1, last at UTSA (3/17/18) Hits: 2, vs. Prairie View (2/25/18) HR: 0 RBI: 0

TB: 2, vs. Prairie View (2/25/18)



LINDSAY GREGORY

SO • Infield • 5-5 Kingwood, Texas Kingwood HS

CAREER GAME HIGHS

Runs: 2, last vs. Iowa State (3/14/18) Hits: 4, vs. Southern Miss (4/9/17) HR: 2. at Texas Tech (3/4/17) RBI: 3, last vs. Grambling (2/25/18) TB: 9, at Texas Tech (3/4/17)

2018 SEASON GAME HIGHS Runs: 2, last vs. Iowa State (3/14/18) Hits: 2, last vs. Charlotte (3/10/18) HR: 0

RBI: 3, vs Grambling (2/25/18) TB: 4, vs. Nicholls (3/4/18)



HARLEY PERELLA

PUH-REL-LA JR • Infield • 5-5 Frisco, Texas **Heritage HS**

CAREER GAME HIGHS

Runs: 3, last vs. Wichita State (3/4/17) Hits: 4 vs. Georgia Tech (4/10/16) HR: 1, last vs. Nicholls (3/4/18) RBI: 4, last vs. UTEP (3/11/17) TB: 6, last vs. UMBC (2/25/17)

2018 SEASON GAME HIGHS

Runs: 2, last vs. Grambling (2/25/18) Hits: 2, last vs. Nicholls (3/4/18) HR: 1, last vs. Nicholls (3/4/18) RBI: 2, vs. Mount St. Mary's (2/17/18) TB: 5, vs. Nicholls (3/4/18)



KATIE CLARK

SO • Outfield • 5-3 Katy, Texas Stephen F. Austin

CAREER GAME HIGHS

Runs: 2, last at UTSA (3/17/18) Hits: 3, last vs. Pacific (3/13/18) HR: 2, at UTSA (3/17/18) RBI: 2, last at UTSA (3/17/18) TB: 8, at UTSA (3/17/18)

2018 SEASON GAME HIGHS Runs: 2, last at UTSA (3/17/18) Hits: 3, last vs. Pacific (3/13/18) HR: 2, at UTSA (3/17/18)

RBI: 2, last at UTSA (3/17/18) TB: 8, at UTSA (3/17/18)



SALLY GASTELO

JR • Outfield • 5-5 Yuma, Ariz. **Arizona Western**

CAREER GAME HIGHS*

Runs: 4, at Eastern Arizona (4/29/17) Hits: 4, last at Eastern Arizona (4/29/17) HR: 2, vs. UT Arlington (3/4/18) RBI: 7, at Chandler-Gilbert (3/21/17) TB: 8, vs. UT Arlington (3/4/18)

* - some statistics from junior college

2018 SEASON GAME HIGHS

Runs: 2, vs. UT Arlington (3/4/18) Hits: 2, vs. UT Arlington (3/4/18) HR: 2, vs. UT Arlington (3/4/18) RBI: 4, vs. UT Arlington (3/4/18) TB: 8, vs. UT Arlington (3/4/18)



LACY GREGORY

SO • Infield • 5-5 Kingwood, Texas Kingwood HS

CAREER GAME HIGHS

Runs: 3, vs. Grambling (2/25/18) Hits: 4, at ULM (2/8/18) HR: 2, at ULM (2/8/18) RBI: 8, at ULM (2/8/18) TB: 11, at ULM (2/8/18)

2018 SEASON GAME HIGHS

Runs: 3, vs. Grambling (2/25/18) Hits: 4, at ULM (2/8/18) HR: 2, at ULM (2/8/18) RBI: 8, at ULM (2/8/18) TB: 11, at ULM (2/8/18)



HOPE TRAUTWEIN

TROUT-WINE FR • Pitcher • 5-11 Pflugerville, Texas **Hendrickson HS**

CAREER GAME HIGHS IP: 7.0, last at UTSA (3/18/18) K: 13, vs. Grambling (2/24/18) 2018 SEASON GAME HIGHS IP: 7.0, last at UTSA (3/18/18) K: 13, vs. Grambling (2/24/18)

BROADCAST BIOS



8

HANNA REBAR SO • Outfield • 5-8 San Antonio, Texas Stephen F. Austin CAREER GAME HIGHS
Runs: 1, last vs. Iowa State (3/14/18)
Hits: 3, last vs. Iowa State (3/14/18)
HR: 1, last vs. Iowa State (3/14/18)
RBI: 4, vs. Nicholls (3/4/18)
TB: 6, vs. Iowa State (3/14/18)

IP: 0.1, last vs. Iowa State (3/14/18)

2018 SEASON GAME HIGHS Runs: 1, last at UTSA (3/17/18) Hits: 3, last vs. Iowa State (3/14/18) HR: 1, last vs. Iowa State (3/14/18) RBI: 4, vs. Nicholls (3/4/18) TB: 6, vs. Iowa State (3/14/18)

IP: 0.1, last vs. Iowa State (3/14/18)



9

MIRANDA HOLGUIN

OL-GEEN
FR • Utility • 5-0
Cibolo, Texas
Steele HS

CAREER GAME HIGHS

Runs: N/A Hits: N/A HR: N/A RBI: N/A TB: N/A 2018 SEASON GAME HIGHS

Runs: N/A Hits: N/A HR: N/A RBI: N/A TB: N/A



10

LAUREN CRAINE

JR • Pitcher • 5-7 Aledo, Texas Aledo HS CAREER GAME HIGHS

IP: 7, last vs. UTSA (3/25/17) K: 6, vs. Appalachian State (2/25/17) 2017 SEASON GAME HIGHS IP: 7, last vs. UTSA (3/25/17) K: 6, vs. Appalachian State (2/25/17)



11

NICOLE OCHOTNICKI

OHCH-OTT-NICKI SO • Catcher • 5-8 Cedar Park, Texas Vista Ridge HS CAREER GAME HIGHS

Runs: 2, vs. Iowa State (3/14/18) Hits: 3, last vs. Iowa State (3/14/18) HR: 1, last vs. Grambling (2/25/18) RBI: 2, last vs. Grambling (2/25/18) TB: 5, vs. Rhode Island (2/16/18) 2018 SEASON GAME HIGHS

Runs: 2, vs. Iowa State (3/14/18) Hits: 3, last vs. Iowa State (3/14/18) HR: 1, last vs. Grambling (2/25/18) RBI: 2, last vs. Grambling (2/25/18) TB: 5, vs. Rhode Island (2/16/18)



12

ALLY LINDSEY

FR • Pitcher • 5-9
Flower Mound, Texas
Marcus HS

CAREER GAME HIGHS

IP: 4.0, vs. Prairie View (2/25/18) K: 3, vs. Pacific (3/13/18) 2018 SEASON GAME HIGHS IP: 4.0, vs. Prairie View (2/25/18) K: 3, vs. Pacific (3/13/18)



14

HANNAH GERECKE

GER-KEY
JR • Outfield • 5-7
La Grange, Texas
La Grange HS

CAREER GAME HIGHS

Runs: 2, vs. Wichita State (3/4/17) Hits: 3 vs. FIU (4/3/16) HR: 1, last vs. Prairie View (2/25/18) RBI: 2, vs. Southern Miss (4/9/17) TB: 6, at Texas Tech (3/5/17) 2018 SEASON GAME HIGHS

Runs: 1, last vs. Tulsa (3/2/18) Hits: 2, vs. Prairie View (2/25/18) HR: 1, vs. Prairie View (2/25/18) RBI: 1, last vs. Prairie View (2/25/18) TB: 5, vs. Prairie View (2/25/18)



15

KOURTNEY WILLIAMS

FR • Utility • 5-2 Keller, Texas Keller HS CAREER GAME HIGHS

Runs: 2, vs. UT Martin (2/9/18) Hits: 2, vs. Prairie View (2/24/18) HR: 1, vs. Prairie View (2/24/18) RBI: 1, last vs. Grambling (2/25/18) TB: 5, vs. Prairie View (2/24/18) 2018 SEASON GAME HIGHS

Runs: 2, vs. UT Martin (2/9/18) Hits: 2, vs. Prairie View (2/24/18) HR: 1, vs. Prairie View (2/24/18) RBI: 1, last vs. Grambling (2/25/18) TB: 5, vs. Prairie View (2/24/18)

BROADCAST BIOS



16

GRACE BLAGG
SR • Outfield • 5-3
Denton, Texas
NCTC

CAREER GAME HIGHS
Runs: 1, last vs. Charlotte (5/10/17)
Hits: 0
HR: 0
RBI: 0
TB: 0

2018 SEASON GAME HIGHS Runs: 0 Hits: 0 HR: 0 RBI: 0 TB: 0



17

BRIANA VALDEZ
FR • Infield • 5-4
El Paso, Texas
Eastlake HS

CAREER GAME HIGHS Runs: 2, vs. Rhode Island (2/16/18) Hits: 1, last at UTSA (3/17/18) HR: N/A RBI: N/A

TB: 1, last at UTSA (3/17/18)

2018 SEASON GAME HIGHS Runs: 2, vs. Rhode Island (2/16/18) Hits: 1, last at UTSA (3/17/18) HR: N/A

RBI: N/A

TB: 1, last at UTSA (3/17/18)



18

SAM REA

RAY

JR • First Base • 5-6

Scottsdale, Ariz.

Phoenix College

CAREER GAME HIGHS*

Runs: 4, vs. Central Arizona (2/23/16) Hits: 3, last vs. Chandler-Gilbert (4/23/17) HR: 2, at UTSA (3/17/18) RBI: 5, at Paradise Valley CC (3/18/17) TB: 8, last at UTSA (3/17/18)

* - some statistics from junior college

2018 SEASON GAME HIGHS Runs: 2, at UTSA (3/17/18) Hits: 2, last at UTSA (3/17/18) HR: 2, at UTSA (3/17/18) RBI: 3, at UTSA (3/17/18) TB: 8, at UTSA (3/17/18)



20

MARIA PRIEST
FR • Infield/Pitcher • 5-9
Stonewall, Okla.
Latta HS

CAREER GAME HIGHS
IP: 8.0, vs. UT Arlington (3/4/18)
K: 6, vs. Prairie View (2/24/18)

2018 SEASON GAME HIGHS IP: 8.0, vs. UT Arlington (3/4/18) K: 6, vs. Prairie View (2/24/18)



21

MA-KA-WEE

JR • Infield • 5-5.5

Aledo, Texas

Aledo HS

CAREER GAME HIGHS
Runs: 2, last vs. UT Arlington (3/4/18)
Hits: 3, at Texas Tech (3/5/17)
HR: 1, last vs. Iowa State (3/14/18)
RBI: 3, vs. Houston Baptist (3/6/16)
TB: 6, (two times)

2018 SEASON GAME HIGHS Runs: 2, last vs. UT Arlington (3/4/18) Hits: 2, last at UTSA (3/17/18) HR: 1, last vs. Iowa State (3/14/18) RBI: 2, vs. Charlotte (3/10/18) TB: 4, vs. Iowa State (3/14/18)

#GMG 12 @MeanGreenSB © 🗷 II



Grace Blagg

Outfield

Sr. → 5-3 → L/R Denton, TX → (NCTC)

- Appeared in 14 games this season as a pinch runner or pinch hitter
- Earned a spot as a walk-on in 2016
- Only returning senior on the team

Date	Opponent	Pos	AB	R	Н	RBI	2B	3B	HR	ВВ	SB	CS	HBP	SAC	SF	GDP	K	PO	A	E	Avg
Feb 08	at UL Monroe	pr	0	0	0	0	0	0	0	0	0	0	0	0	0	0	0	0	0	0	.000
Feb 09	vs UT Martin	pr	0	0	0	0	0	0	0	0	0	0	0	0	0	0	0	0	0	0	.000
Feb 16	vs Bowling Green	pr	0	0	0	0	0	0	0	0	0	0	0	0	0	0	0	0	0	0	.000
Feb 16	vs Rhode Island	pr	0	0	0	0	0	0	0	0	0	0	0	0	0	0	0	0	0	0	.000
Feb 17	vs Mount St. Mary's	ph/of	0	0	0	0	0	0	0	1	0	0	0	0	0	0	0	1	0	0	.000
Feb 18	at Elon	ph	1	0	0	0	0	0	0	0	0	0	0	0	0	0	0	0	0	0	.000
Feb 24	PRAIRIE VIEW A&M	of	1	0	0	0	0	0	0	0	0	0	0	0	0	0	0	0	0	0	.000
Feb 25	GRAMBLING	ph	1	0	0	0	0	0	0	0	0	0	0	0	0	0	0	0	0	0	.000
Feb 25	PRAIRIE VIEW A&M	Ċ	0	0	0	0	0	0	0	0	0	0	0	0	0	0	0	0	0	0	.000
Mar 03	UT ARLINGTON	ph	1	0	0	0	0	0	0	0	0	0	0	0	0	0	0	0	0	0	.000
Mar 04	NICHOLLS	pr	0	0	0	0	0	0	0	0	0	0	0	0	0	0	0	0	0	0	.000
Mar 10	CHARLOTTE-2	of	0	0	0	0	0	0	0	0	0	0	0	0	0	0	0	0	0	0	.000
Mar 13	PACIFIC	pr	0	0	0	0	0	0	0	0	0	0	0	0	0	0	0	0	0	0	.000
Mar 14	IOWA STATE-1	of	0	0	0	0	0	0	0	0	0	0	0	0	0	0	0	0	0	0	.000
Totals		0gs	4	0	0	0	0	0	0	1	0	0	0	0	0	0	0	1	0	0	.000

On base pct. .200 • Slugging pct. .000

Year	avg	gp-ga	ab	r	h	2b	3b	hr	rbi	tb	alg%	bb	hbp	80	gdp	ob%	af	ah	ab-aft	po	а	0	fid%
2017	.000	24-2	12	5	0	0	0	0	0	0	.000	0	0	7	0	.000	0	0	1-3	3	0	0	1.000
2018	.000	14-0	4	0	0	0	0	0	0	0	.000	1	0	0	0	.200	0	0	0-0	1	0	0	1.000
TOTAL	.000	38-2	16	5	0	0	0	0	0	0	.000	1	0	7	0	.059	0	0	1-3	4	0	0	1.000



Katie Clark

Outfield

So. ► 5-3 ► L/L Katy, TX ► (Stephen F. Austin)

- Leads the team in BA (.380), hits (30), runs (17) and stolen bases (9)
- Recorded her first multi-home run game against UTSA on March 17
- Has a hit in 19 of her 23 games

Date Feb 16	Opponent vs Bowling Green	Pos ph	AB	R	H	RBI	2B 0	3B	HR	BB 0	SB 0	CS 0	HBP :	SAC	SF 0	GDP 0	K	PO	A 0	E	Avg 1.000
Feb 16	vs Rhode Island	*of	3	1	1	ő	Ő.	ñ	ŏ	ŏ	1	ñ	ő	1	ŏ	ő	ň	1	ŏ	ñ	.500
Feb 17	vs Mount St. Mary's	*of	ă	1	1	1	ŏ	ŏ	ŏ	ŏ	2	ŏ	ŏ	ó	ŏ	ŏ	2	ó	ŏ	ŏ	375
Feb 18	at Elon	*of	3	1	1	1	ñ	Õ	1	ŏ	ō	ñ	Õ	ŏ	ŏ	Õ	1	Õ	ŏ	Õ	.364
Feb 24	PRAIRIE VIEW A&M	*of	ă	- 1	3	0	ŏ	ŏ	ó	ŏ	2	ŏ	ő	ŏ	ŏ	ŏ	0	1	ŏ	ŏ	.467
Feb 24	GRAMBLING	*of	3	ó	0	o o	0	0	ŏ	Õ	ō	Õ	ő	ŏ	ŏ	ő	Õ	1	ŏ	Õ	.389
Feb 25	GRAMBLING	*of	3	2	3	2	Õ	Õ	ŏ	ŏ	1	Õ	ŏ	ŏ	1	Õ	Õ	ó	Õ	Õ	.476
Feb 25	PRAIRIE VIEW A&M	*of	4	1	2	ō	Õ	1	Õ	Õ	0	Õ	Õ	Õ	0	Ö	Õ	Õ	Õ	0	.480
Mar 02	UNIVERSITY OF TULS	*of	4	1	2	1	Õ	0	1	Ö	0	Õ	Õ	Õ	Ō	Õ	Õ	2	Õ	0	.483
Mar 03	UT ARLINGTON	*of	3	Ó	1	0	Õ	0	Ó	0	0	Õ	Õ	Õ	0	Ö	1	ō	Õ	0	.469
Mar 03	NICHOLLS	*of	3	0	1	0	Õ	0	Ō	0	0	0	0	Ō	Ō	0	0	1	Ō	0	.457
Mar 04	NICHOLLS	*of	4	2	2	0	0	0	0	0	1	0	0	0	0	0	0	1	0	0	.462
Mar 04	UT ARLINGTON	*of	4	1	2	1	Ō	0	0	0	0	0	0	1	0	0	0	2	0	0	.465
Mar 10	CHARLOTTE-1	*of	3	0	0	1	0	0	0	0	0	0	0	0	1	0	0	3	0	0	.435
Mar 10	CHARLOTTE-2	*of	4	0	1	0	0	0	0	0	1	0	0	0	0	0	1	1	0	0	.420
Mar 11	CHARLOTTE	*of	4	0	1	0	1	0	0	0	0	0	0	0	0	0	0	0	0	0	.407
Mar 13	PACIFIC	*of	4	2	3	0	0	0	0	0	0	1	0	0	0	0	0	1	0	0	.431
Mar 13	UCONN	*of	3	0	0	0	0	0	0	0	0	0	0	0	0	0	1	0	0	0	.410
Mar 14	IOWA STATE-1	*of	4	0	1	0	0	0	0	0	0	0	0	0	0	0	1	4	0	0	.400
Mar 14	IOWA STATE-2	*of	4	2	1	0	0	0	0	0	0	0	0	0	0	0	0	1	0	0	.391
Mar 17	at UTSA-1	*of	4	2	2	2	0	0	2	0	0	0	0	0	0	0	0	2	0	0	.397
Mar 17	at UTSA-2	*of	4	0	0	0	0	0	0	0	0	0	0	0	0	0	0	2	0	0	.377
Mar 18	at UTSA	*of	2	0	1	1	0	0	0	2	1	0	0	0	0	0	0	1	0	0	.380
Totals	AND	22gs	79	17	30	10	1	1	4	2	9	1	0	2	2	0	7	24	0	0	.380

On base pct. .386 • Slugging pct. .570

Year	avg	gp-ga	ab	r	h	2b	3b	hr	rbi	tb	alg%	bb	hbp	80	gdp	ob%	af	ah	ab-att	ро	а	0	fid%
2018	.380	23-22	79	17	30	1	1	4	10	45	.570	2	0	7	0	.386	2	2	9-10	24	0	0	1.000
TOTAL	.380	23-22	79	17	30	1	1	4	10	45	.570	2	0	7	0	.386	2	2	9-10	24	0	0	1.000

#GMG @MeanGreenSB ® • II



Lauren Craine

Pitcher

Jr. ▶ 5-7 ▶ R/R Aledo, TX ▶ (Aledo HS)

- Redshirting in 2018 due to injury
- Team's only returning pitcher
- Career highs in wins (5), IP (81.2) and K (34) in 2017

								CRA	INE,	Lau	ren													
Year	avg	gp-ga	ab	r	h	2b	3b	hr	rbi	tb	sig%	bb	hbp	80	gdp	ob%	af	ah	ab-att		ро	а	0	fid%
2016	.000	0-0	0	0	0	0	0	0	0	0	.000	0	0	0	0	.000	0	0	0-0		0	14	0	1.000
2017	.000	0-0	0	0	0	0	0	0	0	0	.000	0	0	0	0	.000	0	0	0-0		3	4	0	1.000
TOTAL	.000	0-0	0	0	0	0	0	0	0	0	.000	0	0	0	0	.000	0	0	0-0		3	18	0	1.000
Year	era	W-I	арр	ga	cg	aho	87	ip	h		r er	bb	80	20	3b	hr	1 9	bf	bavg	wp	hbp	bk	af	a sha
2016	6.54	1-6	28	5	0	0/0	1	63.1	99	5	46	16	16	18	3 2	14	3	08	.349	2	3	1	13	2 3
2017	8.16	5-6	27	12	3	2/0	0	81.2	108	8	74	36	34	25	2	16	3	98	.314	3	8	0	3	2 8
TOTAL	7.45	6-12	55	17	3	2/0	1	145.0	207	13	1 120	52	50	43	3 4	30	7	06	.330	5	11	1	4	4 11



Sally Gastelo

Outfield

Jr. → 5-5 → R/R Yuma, AZ → (Arizona Western)

- Hitting 1-for-13 with four strikeouts in her last eight appearances
- Started in 13 of 26 games for the Mean Green this season
- Played with Sam Rea at Phoenix College her freshman year

Date	Opponent	Pos	AB	R	Н	RBI	2B	3B	HR	BB	SB	CS	HBP S	SAC	SF	GDP	K	PO	A	E	Avg
Feb 08	at UL Monroe	pr/of	1	1	1	1	1	0	0	0	0	0	0	0	0	0	0	1	0	0	1.000
Feb 08	vs Central Arkansas	*of	4	1	- 1	0	1	0	0	0	0	0	0	0	0	0	0	1	0	0	.400
Feb 09	vs UT Martin	*of	3	1	1	0	0	0	0	0	0	0	0	0	0	0	0	0	0	1	.375
Feb 16	vs Bowling Green	*of	4	0	- 1	1	0	0	0	0	0	0	0	0	0	0	1	0	0	0	.333
Feb 16	vs Rhode Island	*dh	4	1	1	2	0	0	1	0	0	0	0	0	0	0	0	0	0	0	.312
Feb 17	vs Mount St. Mary's	*dh	2	1	0	1	0	0	0	0	0	0	1	0	0	0	0	0	0	0	.278
Feb 18	at Elon	ph	1	0	0	0	0	0	0	0	0	0	0	0	0	0	0	0	0	0	.263
Feb 24	PRAIRIE VIEW A&M	*of/dh	3	1	1	1	1	0	0	0	0	0	0	0	0	0	0	0	0	0	.273
Feb 25	GRAMBLING	*of	3	1	1	0	0	0	0	0	2	0	0	0	0	0	1	0	0	0	.280
Feb 25	PRAIRIE VIEW A&M	ph	1	0	0	0	0	0	0	0	0	0	0	0	0	0	0	0	0	0	.269
Mar 02	UNIVERSITY OF TULS	ph *dh	2	0	0	0	0	0	0	0	0	0	0	0	0	0	2	0	0	0	.250
Mar 03	NICHOLLS	*dh	3	0	0	0	0	0	0	0	0	0	0	0	0	0	1	0	0	0	.226
Mar 04	NICHOLLS	ph	1	0	0	0	0	0	0	0	0	0	0	0	0	0	0	0	0	0	.219
Mar 04	UT ARLINGTON	*dh	3	2	2	4	0	0	2	0	0	0	0	1	0	0	0	0	0	0	.257
Mar 10	CHARLOTTE-1	ph/of	1	0	0	0	0	0	0	0	0	0	0	0	0	0	0	2	0	0	.250
Mar 10	CHARLOTTE-2	*of	2	0	0	0	0	0	0	0	0	0	0	0	0	0	1	0	0	0	.237
Mar 11	CHARLOTTE	ph	1	0	1	0	0	0	0	0	0	0	0	0	0	0	0	0	0	0	.256
Mar 13	PACIFIC	ph/of	2	0	0	0	0	0	0	0	0	0	0	0	0	0	1	0	0	0	.244
Mar 13	UCONN	*of	3	0	0	0	0	0	0	0	0	0	0	0	0	0	0	1	0	1	.227
Mar 14	IOWA STATE-1	ph	1	0	0	0	0	0	0	0	0	0	0	0	0	0	1	0	0	0	.222
Mar 17	at UTSA-2	ph	1	0	0	0	0	0	0	0	0	0	0	0	0	0	0	0	0	0	.217
Mar 18	at UTSA	*of	2	0	0	0	0	0	0	1	0	0	0	0	0	0	1	5	0	0	.208
Totals		13gs	48	9	10	10	3	0	3	1	2	0	1	1	0	0	9	10	0	2	.208

On base pct. .240 • Slugging pct. .458

Year	avg	gp-ga	ab	r	h	2b	3b	hr	rbi	tb	alg%	bb	hbp	80	gdp	ob%	af	sh	ab-att	po	а	0	fid%
2018	.208	22-13	48	9	10	3	0	3	10	22	.458	1	1	9	0	.240	0	1	2-2	10	0	2	.833
TOTAL	.208	22-13	48	9	10	3	0	3	10	22	.458	1	1	9	0	.240	0	1	2-2	10	0	2	.833

#GMG @MeanGreenSB ® • If



Hannah Gerecke

Outfield

Jr. ▶ 5-7 ▶ R/R La Grange, TX ▶ (La Grange HS)

- Started in 13 of 26 games for the Mean Green this season
- Set career highs in starts (46), hits (27), RBI (14) and home runs (three) in 2017

Date	Opponent st.ll. Manage	Pos	AB	R	H	RBI	2B	3B	HR	ВВ	SB	CS	HBP S	AC	SF	GDP	K	PO	A	E	Avg
Feb 08 Feb 08	at UL Monroe vs Central Arkansas	*of *of	3	0	1	0	1	0	0	0	0	1	0	0	0	0	0	0	0	0	.333
Feb 09	vs UT Martin	*of	2	0	,	0	0	Ů,	0	0	0	,	0	0	0	0	2	1	0	0	.250
Feb 16	vs Bowling Green		6	1	0	ň	ŏ	ň	0	0	ň	ň	0	0	0	ň	6	0	0	0	250
Feb 16	vs Rhode Island	pr *of	2	1	1	ŏ	ŏ	ň	0	0	ŏ	ň	0	1	0	Ŏ	ň	2	0	0	.300
Feb 17	vs Mount St. Mary's	ph/of	ñ	0	'n	1	ň	ň	ň	1	ň	ň	ň	Ó	0	ň	ň	ñ	0	ñ	300
Feb 18	at Elon	*of	2	0	0	ó	ŏ	ŏ	0	'n	Ö	ŏ	ő	0	0	Ŏ	ů.	ő	0	0	.250
Feb 24	PRAIRIE VIEW A&M	*of	5	0	o.	ŏ	ŏ	ñ	Õ	ñ	ň	ŏ	0	Õ	ñ	ň	ň	ñ	Ö	Ů.	214
Feb 24	GRAMBLING	pr	ő	1	0	ŏ	ň	ő	0	0	0	ŏ	ő	0	0	Õ	ň	ő	0	0	214
Feb 25	PRAIRIE VIEW A&M	*of/of	3	1	2	1	ň	ň	1	ñ	ň	ŏ	ő	Õ	ñ	ň	ň	1	0	ñ	294
Mar 02	UNIVERSITY OF TULS	*of	3	1	ñ	ó	ŏ	ŏ	ó	ñ	ŏ	ŏ	ŏ	ñ	0	ŏ	1	5	ñ	ñ	.250
Mar 03	UT ARLINGTON	*of	2	0	Õ	ŏ	ŏ	ň	Õ	Õ	Õ	ŏ	ő	ŏ	Ő.	Õ	Ó	2	Õ	Õ	.227
Mar 04	NICHOLLS	*of	3	0	1	Õ	Õ	Õ	0	0	Õ	ŏ	ő	0	0	Õ	1	3	0	0	.240
Mar 04	UT ARLINGTON	of	1	0	0	Ö	Õ	Õ	0	0	Ŏ.	Ŏ	Ŏ	0	0	0	Ó	Õ	0	0	.231
Mar 10	CHARLOTTE-2	of	1	0	1	Ō	Õ	ō	0	0	0	Õ	0	0	0	Ō	Õ	1	0	0	.259
Mar 11	CHARLOTTE	*of	2	0	0	0	0	0	0	1	0	0	0	0	0	0	2	1	0	0	.241
Mar 13	PACIFIC		1	0	1	0	0	0	0	0	0	0	0	0	0	0	0	Ó	0	0	.267
Mar 13	UCONN	ph of	0	0	0	0	0	0	0	0	0	0	0	0	0	0	0	1	0	0	.267
Mar 14	IOWA STATE-1	*of	2	0	0	0	0	0	0	0	0	0	0	0	0	0	1	1	0	0	.250
Mar 14	IOWA STATE-2	of	0	0	0	0	0	0	0	0	0	0	0	0	0	0	0	0	0	0	.250
Mar 17	at UTSA-1	ph/of	2	0	0	0	0	0	0	0	0	0	0	0	0	0	0	3	0	0	.235
Mar 17	at UTSA-2	*of	2	0	0	0	0	0	0	0	0	0	0	0	0	0	0	4	0	0	.222
Totals		13gs	36	6	8	2	1	0	1	2	1	1	0	1	0	0	8	25	0	0	.222

On base pct. .263 · Slugging pct. .333



Camille Grahmann

Outfield

So. ► 5-2 ► L/R Hallettsville, TX ► (Hallettsville HS)

- Started in 14 of 26 games for the Mean Green this season
- Third on the team in sac bunts (4) and fourth in walks (7)
- Drew a career-high three walks against Nicholls on March 4

Date	Opponent	Pos	AB	R	H	RBI	2B	3B	HR	BB	SB	CS	HBP SA	AC.	SF	GDP	K	PO	A	E	Avg
Feb 08	at UL Monroe	*of	1	1	0	0	0	0	0	1	0	0	0	1	0	0	1	2	0	0	.000
Feb 08	vs Central Arkansas	*dh	3	1	0	0	0	0	0	1	0	1	0	0	0	0	0	0	0	0	.000
Feb 16	vs Bowling Green	*of	3	0	0	0	0	0	0	0	0	0	0	1	0	0	1	1	0	0	.000
Feb 17	vs Mount St. Mary's	*of	3	0	0	0	0	0	0	0	0	0	0	0	0	0	1	0	0	0	.000
Feb 24	PRAIRIE VIEW A&M	pr/of	1	0	0	0	0	0	0	0	0	0	0	0	0	0	0	0	0	0	.000
Feb 24	GRAMBLING	*of	3	0	0	0	0	0	0	0	0	0	0	0	0	0	1	0	0	0	.000
Feb 25	PRAIRIE VIEW A&M	*of/dh	3	0	2	0	0	0	0	0	1	1	0	0	0	0	0	1	0	0	.118
Mar 03	UT ARLINGTON	*dh	2	0	1	0	0	0	0	0	0	0	0	0	0	0	0	0	0	0	.158
Mar 03	NICHOLLS	*of	3	0	0	0	0	0	0	0	0	0	0	0	0	0	1	0	0	0	.136
Mar 04	NICHOLLS	*dh	0	1	0	0	0	0	0	3	1	0	0	0	0	0	0	0	0	0	.136
Mar 04	UT ARLINGTON	*of	2	1	1	0	0	0	0	0	0	0	0	1	0	0	0	4	0	0	.167
Mar 10	CHARLOTTE-1	*of	1	0	0	0	0	0	0	1	0	0	0	0	0	0	1	2	0	0	.160
Mar 11	CHARLOTTE	pr	0	0	0	0	0	0	0	0	0	0	0	0	0	0	0	0	0	0	.160
Mar 13	PACIFIC	*of	1	1	0	0	0	0	0	1	1	0	0	0	0	0	1	0	0	0	.154
Mar 14	IOWA STATE-1	pr	0	0	0	0	0	0	0	0	0	0	0	0	0	0	0	0	0	0	.154
Mar 14	IOWA STATE-2	*of	2	0	0	0	0	0	0	0	0	0	0	1	0	0	0	1	0	1	.143
Mar 17	at UTSA-1	*of	1	0	0	0	0	0	0	0	0	0	0	0	0	0	1	1	0	0	.138
Mar 17	at UTSA-2	pr	0	1	0	0	0	0	0	0	0	0	0	0	0	0	0	0	0	0	.138
Mar 18	at UTSA	pr	0	0	0	0	0	0	0	0	0	0	0	0	0	0	0	0	0	0	.138
Totals		14gs	29	6	4	0	0	0	0	7	3	2	0	4	0	0	8	12	0	1	.138

On base pct. .306 . Slugging pct. .138

Year	avg	gp-ga	ab	r	h	2b	3b	hr	rbi	tb	alg%	bb	hbp	80	gdp	ob%	af	ah	ab-att	ро	3	0	fid%
2017	.240	47-31	100	16	24	0	2	0	3	28	.280	6	2	23	1	.296	0	0	10-12	19	0	0	1.000
2018	.138	19-14	29	6	4	0	0	0	0	4	.138	7	0	8	0	.306	0	4	3-5	12	0	1	.923
TOTAL	.217	66-45	129	22	28	0	2	0	3	32	.248	13	2	31	1	.299	0	4	13-17	31	0	1	.969



Lacy Gregory

Infield

So. ► 5-5 ► R/R Kingwood, TX ► (Kingwood HS)

- Leads the team in RBI (24), doubles (6) and walks (10)
- Started all 26 games for the Mean Green this season
- Preseason All-Conference USA selection

Date	Opponent	Pos	AB	R	Н	RBI	2B	3B	HR	ВВ	SB		HBP			GDP	K	PO	A	E	Avg
Feb 08	at UL Monroe	*2b	4	2	4	8	1	0	2	0	0	0	0	0	0	0	0	0	2	0	1.000
Feb 08	vs Central Arkansas	*2b	3	0	1	2	1	0	0	1	0	0	0	0	0	0	0	1	1	0	.714
Feb 09	vs UT Martin	*dh	3	0	2	2	0	0	0	0	0	0	0	0	0	0	0	0	0	0	.700
Feb 16	vs Bowling Green	*2b	3	0	0	0	0	0	0	1	0	0	0	0	0	0	0	4	0	0	.538
Feb 16	vs Rhode Island	*2b	3	1	1	2	0	0	0	1	0	0	0	0	0	0	0	1	0	0	.500
Feb 17	vs Mount St. Mary's	*2b	3	0	0	0	0	0	0	1	0	0	0	0	0	0	0	1	3	0	.421
Feb 18	at Elon	*2b	3	0	0	0	0	0	0	0	0	0	0	0	0	0	0	2	0	0	.364
Feb 24	PRAIRIE VIEW A&M	*1b	1	2	0	0	0	0	0	2	1	0	0	1	0	0	0	12	0	0	.348
Feb 24	GRAMBLING	*dh	3	1	1	Õ	0	0	0	0	Ó	0	0	0	0	Õ	0	0	0	0	.346
Feb 25	GRAMBLING	*dh	3	3	2	3	Õ	1	1	1	0	Õ	0	Õ	Õ	Õ	Õ	0	Õ	0	.379
Feb 25	PRAIRIE VIEW A&M	*2b/ss	3	1	1	ŏ	1	Ó	ó	Ó	Õ	Õ	Ů.	1	Õ	ŏ	Õ	1	3	Õ	.375
Mar 02	UNIVERSITY OF TULS	*2b	4	Ó	Ó	ň	ó	Õ	ŏ	ŏ	ñ	ñ	ů.	ó	ň	ñ	ñ	0	3	ň	.333
Mar 03	UT ARLINGTON	*1b	3	ň	1	ŏ	1	0	ň	ŏ	ň	ň	ő	ŏ	ŏ	ŏ	ñ	ă	ŏ	0	.333
Mar 03	NICHOLLS	*2b	3	ň	ó	ň	ó	ň	ň	ŏ	n	ñ	ŏ	ň	ň	ň	ñ	- 1	1	ň	.310
Mar 04	NICHOLLS	*2b	3	1	ŏ	1	ň	0	ŏ	1	0	ň	ŏ	ŏ	ŏ	ŏ	ñ	1	2	0	.289
Mar 04	UT ARLINGTON	*2b	4	0	ň	0	ő	ň	ň	'n	0	ň	0	ŏ	ň	0	0	2	1	2	.265
Mar 10	CHARLOTTE-1	*dh	7	0	ŏ	ŏ	ŏ	0	0	1	0	ň	0	1	0	ŏ	1	0	Ó	0	.260
	CHARLOTTE-2	*dh	2	1	4	1	0	0	ŏ	0	0	0	0		0	0		0	ŏ	0	
Mar 10			3	0	- 1	,	, o	0	0	0	0	0	0	V	0	0	0	Ů,	0	0	.264
Mar 11	CHARLOTTE	*dh	3	0	- 1	4	Ü	0	0	U	0	0	0	0	4	0	4	0	0	0	.268
Mar 13	PACIFIC	*dh/2b	3	0		1	Ü	0	0	0	0	0	0	Ü	1	U	1	U	U	0	.271
Mar 13	UCONN	*2b	3	0	1	0	0	0	0	0	0	0	0	0	0	0	1	1	1	0	.274
Mar 14	IOWA STATE-1	*2b	2	1	- 1	0	1	0	0	1	0	0	0	0	0	0	0	2	0	0	.281
Mar 14	IOWA STATE-2	*2b	3	1	1	3	0	0	1	0	0	0	0	1	0	0	0	0	4	0	.284
Mar 17	at UTSA-1	*2b	4	0	2	1	1	0	0	0	0	0	0	0	0	0	0	1	2	0	.296
Mar 17	at UTSA-2	*2b	4	0	1	0	0	0	0	0	0	0	0	0	0	0	0	1	3	0	.293
Mar 18	at UTSA	*2b	4	0	1	0	0	0	0	0	0	0	0	0	0	0	1	1	0	0	.291
Totals		26gs	79	14	23	24	6	1	4	10	1	0	0	4	1	0	4	37	26	2	.291

On base pct. .367 . Slugging pct. .544

Year	avg	gp-ga	ab	r	h	2b	3b	hr	rbi	tb	alg%	bb	hbp	80	gdp	ob%	af	ah	ab-att	ро	3	0	fid%
2017	.317	56-56	167	22	53	11	1	7	34	87	.521	16	4	27	2	.386	2	5	4.4	100	28	4	.970
2018	.291	26-26	79	14	23	6	1	4	24	43	.544	10	0	4	0	.367	1	4	1-1	37	26	2	.969
TOTAL	.309	82-82	246	36	76	17	2	11	58	130	.528	26	4	31	2	.380	3	9	5-5	137	54	6	.970



Lindsay Gregory

Utility

So. ► 5-5 ► R/R Kingwood, TX ► (Kingwood HS)

- Tied with her twin sister, Lacy, for the team lead in doubles (6)
- Started in 24 of 26 games for the Mean Green at shortstop
- Earned a spot on Conference USA's All-Freshman team in 2017

Date Feb 08	Opponent at III Manrae	Pos	AB	R	H	RBI	2B 0	3B 0	HR 0	BB	SB		HBP :	_	SF	GDP	K	PO 3	A	E	Avg .333
	at UL Monroe	*SS	0	4	- 1	U		U	0	-	0	0	0	0	0	U	Ů,	3		2	
Feb 08	vs Central Arkansas	*SS	4	1	1	0	0	U	U	U	U	Ü	U	0	0	Ü	U	1	4	U	.286
Feb 09	vs UT Martin	*SS	1	0	0	0	0	0	0	0	0	0	0	2	0	0	0	2	3	0	.250
Feb 16	vs Rhode Island	*SS	3	0	0	1	0	0	0	0	0	0	0	0	1	0	- 1	3	0	1	.182
Feb 18	at Elon	*SS	2	0	0	0	0	0	0	0	0	0	0	0	0	0	1	5	0	0	.154
Feb 24	PRAIRIE VIEW A&M	*SS	3	0	1	0	0	0	0	0	0	1	0	0	0	0	0	0	3	0	.188
Feb 24	GRAMBLING	*SS	2	0	2	0	1	0	0	0	2	0	0	0	0	0	0	2	0	0	.278
Feb 25	GRAMBLING	*ss/dh	3	1	1	3	0	1	0	0	0	0	0	0	0	0	- 1	1	2	0	.286
Feb 25	PRAIRIE VIEW A&M	*SS	1	0	0	0	0	0	0	1	0	0	0	0	0	0	1	2	1	0	.273
Mar 02	UNIVERSITY OF TULS	*SS	3	0	0	0	0	0	0	0	0	0	0	0	0	0	1	1	1	0	.240
Mar 03	UT ARLINGTON	*SS	2	0	1	0	0	0	0	0	0	0	0	0	0	0	0	1	1	0	.259
Mar 03	NICHOLLS	*SS	1	0	0	0	0	0	0	0	0	0	0	1	0	0	0	2	3	0	.250
Mar 04	NICHOLLS	*SS	3	1	2	0	2	0	0	1	0	0	0	0	0	0	0	3	2	0	.290
Mar 04	UT ARLINGTON	*SS	4	1	2	1	1	0	0	- 1	0	0	0	0	0	0	Ō	1	2	1	.314
Mar 10	CHARLOTTE-1	*SS	2	0	0	0	0	0	0	2	0	0	0	0	0	0	1	0	1	0	.297
Mar 10	CHARLOTTE-2	*SS	4	1	2	0	1	0	0	0	0	0	0	0	0	0	0	1	2	0	.317
Mar 11	CHARLOTTE	*SS	3	0	0	0	0	0	0	0	0	0	0	0	0	0	1	1	2	0	.295
Mar 13	PACIFIC	*SS	2	1	2	1	0	0	0	1	1	0	0	1	0	0	0	0	3	0	.326
Mar 13	UCONN	*SS	3	0	1	0	0	0	0	0	0	0	0	0	0	0	0	3	3	0	.327
Mar 14	IOWA STATE-1	*SS	3	0	0	0	0	0	0	0	0	0	0	1	0	0	- 1	4	1	0	.308
Mar 14	IOWA STATE-2	*SS	2	2	1	0	0	0	0	1	0	0	0	1	0	0	0	4	4	2	.315
Mar 17	at UTSA-1	*SS	4	1	1	0	1	0	0	0	0	0	0	0	0	0	- 1	1	0	0	.310
Mar 17	at UTSA-2	*SS	3	1	1	0	0	0	0	1	0	0	0	0	0	0	0	0	1	0	.311
Mar 18	at UTSA	*SS	4	0	0	0	0	0	0	0	0	0	0	0	0	0	1	1	1	0	.292
Totals		24gs	65	12	19	6	6	1	0	9	3	1	0	6	1	0	10	42	41	6	.292

On base pct. .373 . Slugging pct. .415

Year	avg	gp-gs	ab	r	h	2b	3b	hr	rbi	tb	alg%	bb	hbp	80	gdp	ob%	af	ah	ab-aft	po	а	0	fid%
2017	.307	55-54	163	19	50	10	0	3	22	69	.423	13	5	24	0	.374	1	11	9-10	123	65	7	.964
2018	.292	24-24	65	12	19	6	1	0	6	27	.415	9	0	10	0	.373	1	6	3-4	42	41	6	.933
TOTAL	.303	79-78	228	31	69	16	1	3	28	96	.421	22	5	34	0	.374	2	17	12-14	165	106	13	.954

#GMG 20 @MeanGreenSB © ** II



Miranda Holguin

Utility

Fr. → 5-0 → R/R Cibolo, TX → (Steele HS)

- Appeared in 15 of 26 games for the Mean Green this season
- Since making three errors in the team's first four games, she has a perfect 1.000 fielding percentage with 11 putouts and 10 assists

Date Feb 08	Opponent at UL Monroe	Pos 2b	AB 0	R	0	RBI 0	2B 0	3B 0	HR 0	BB 0	SB 0	CS 0	HBP :	SAC	SF 0	GDP 0	K	PO 1	A	E 0	Avg .000
Feb 08	vs Central Arkansas	SS	0	0	0	0	0	0	0	0	0	0	0	0	0	0	0	0	0	2	.000
Feb 16	vs Bowling Green	*SS	3	0	0	0	0	0	0	0	0	0	0	0	0	0	1	2	5	1	.000
Feb 16	vs Rhode Island	2b	0	0	0	0	0	0	0	0	0	0	0	0	0	0	0	0	0	0	.000
Feb 17	vs Mount St. Mary's	2b	0	0	0	0	0	0	0	0	0	0	0	0	0	0	0	0	3	0	.000
Feb 25	GRAMBLING	pr/2b	0	0	0	0	0	0	0	0	0	0	0	0	0	0	0	0	0	0	.000
Feb 25	PRAIRIE VIEW A&M	2b	0	0	0	0	0	0	0	0	0	0	0	0	0	0	0	0	0	0	.000
Mar 04	UT ARLINGTON	2b	0	0	0	0	0	0	0	0	0	0	0	0	0	0	0	0	1	0	.000
Mar 10	CHARLOTTE-1	*2b	3	0	0	0	0	0	0	0	0	0	0	0	0	0	1	2	1	0	.000
Mar 10	CHARLOTTE-2	*2b	2	0	0	0	0	0	0	0	0	0	0	0	0	0	0	3	1	0	.000
Mar 11	CHARLOTTE	*2b	1	0	0	0	0	0	0	0	0	0	0	0	0	0	0	5	2	0	.000
Mar 13	UCONN	2b	0	0	0	0	0	0	0	0	0	0	0	0	0	0	0	1	0	0	.000
Mar 14	IOWA STATE-1	2b	0	0	0	0	0	0	0	0	0	0	0	0	0	0	0	0	1	0	.000
Mar 14	IOWA STATE-2	2b	0	0	0	0	0	0	0	0	0	0	0	0	0	0	0	0	1	0	.000
Mar 18	at UTSA	pr/2b	0	0	0	0	0	0	0	0	0	0	0	0	0	0	0	- 1	0	0	.000
Totals		4gs	9	0	0	0	0	0	0	0	0	0	0	0	0	0	2	15	15	3	.000

On base pct. .000 . Slugging pct. .000

Year	avg	gp-ga	ab	Г	h	2b	3b	hr	rbi	tb	alg%	bb	hbp	80	gdp	ob%	af	ah	ab-att	po	а	Θ	fid%
2018	.000	15-4	9	0	0	0	0	0	0	0	.000	0	0	2	0	.000	0	0	0-0	15	15	3	.909
TOTAL	.000	15-4	9	0	0	0	0	0	0	0	.000	0	0	2	0	.000	0	0	0-0	15	15	3	.909



Ally Lindsey

Pitcher

Fr. ▶ 5-9 ▶ R/R Flower Mound, TX ▶ (Marcus HS)

- Struck out a career-high three batters against Pacific on March 13
- Made her first collegiate start against Prairie View A&M on Feb. 25
- District 5-6A Pitcher of the Year in 2017

Date	Opponent	GS	IP	Н	R	ER	ВВ	SO	2B	3B	HR	WP	BK	НВР	IBB	Score	W-L	Sv	ERA	NP
Feb 16	vs Rhode Island		1.0	0	2	2	2	0	0	0	0	0	0	1	0	7-5	0-0	0	14.00	24
Feb 18	at Elon		0.0	1	0	0	1	0	0	0	0	0	0	1	0	1-6	0-0	0	14.00	7
Feb 25	GRAMBLING		1.0	1	0	0	0	0	0	0	0	1	0	0	0	14-3	0-0	0	7.00	12
Feb 25	PRAIRIE VIEW A&M	*	4.0	1	0	0	2	2	1	0	0	0	0	1	0	3-2	0-0	0	2.33	51
Mar 03	UT ARLINGTON		1.2	7	7	5	1	1	1	0	1	1	0	0	0	0-10	0-0	0	6.39	56
Mar 04	NICHOLLS	*	2.0	3	3	3	3	0	1	0	1	0	0	0	0	7-10	0-0	0	7.24	37
Mar 10	CHARLOTTE-2		0.0	1	0	0	1	0	1	0	0	1	0	1	0	4-7	0-0	0	7.24	7
Mar 13	PACIFIC		3.0	1	2	2	3	3	0	0	0	0	0	0	0	4-10	0-0	0	6.63	65
Mar 17	at UTSA-2		0.2	1	0	0	0	0	1	0	0	0	0	0	0	6-9	0-0	0	6.30	10
Totals		2	13.1	16	14	12	13	6	5	0	2	3	0	4	0	46-62	0-0	0	6.30	-

Year	era	W-I	app	ga_	cg	aho	8V	IР	h	· r	er	bb	80	2b	3b	hr	10	bavg	wp	hbp	bk	ata	aha	
2018	6.30	0-0	9	2	0	0/0	0	13.1	16	14	12	13	6	5	0	2	72	.302	3	4	0	1	1	
TOTAL	6.30	0-0	9	2	0	0/0	0	13.1	16	14	12	13	6	5	0	2	72	.302	3	4	0	1	1	

#GMG 22 @MeanGreenSB ® > r



Rhylie Makawe

Infield

Jr. → 5-5.5 → R/R Aledo, TX → (Aledo HS)

- Three multi-hit games in her last five starts, raising her BA 59 points
- Became just the fourth UNT player to accumulate 700 career putouts
- Hit first home run since April 24, 2016, vs. Iowa State on March 14

Date Feb 08	Opponent at UL Monroe	Pos *1b	AB	R	H 0	RBI	2B 0	3B 0	HR 0	ВВ	SB 0	CS 0	НВР		SF	GDP	K	PO 5	A	E	Avg .000
	vs Central Arkansas		3	0	4	- 1	U	Ů,	0	1	Ů.	U	0	0	0	V	Ü	0	0	0	.200
Feb 08		*1b	2	0	1	1	V	0	0	1	0	v	0	0	0	0	Ų	0	0	0	
Feb 09	vs UT Martin	*3b	4	U	U	U	U	U	U	U	U	U	0	U	U	U	1	1	U	U	.143
Feb 16	vs Bowling Green	ph *1b	1	0	- 1	1	0	0	0	0	0	0	0	0	0	0	0	0	0	0	.250
Feb 16	vs Rhode Island		4	0	1	0	1	0	0	0	0	0	0	0	0	0	1	5	0	0	.250
Feb 17	vs Mount St. Mary's	*1b	2	1	0	0	0	0	0	1	0	0	0	1	0	0	0	14	0	0	.214
Feb 18	at Elon	*1b	0	0	0	0	0	0	0	1	0	0	- 1	0	0	0	0	3	0	0	.214
Feb 24	GRAMBLING	*3b	3	0	0	0	0	0	0	0	0	0	0	0	0	0	0	1	0	0	.176
Feb 25	GRAMBLING	*1b	2	2	2	1	1	0	0	1	0	0	0	0	0	0	0	8	0	0	.263
Mar 02	UNIVERSITY OF TULS	*1b	3	0	0	0	0	0	0	0	0	0	0	0	0	0	3	7	0	1	.227
Mar 03	UT ARLINGTON	1b	Õ	0	0	0	0	0	0	0	0	ō	Õ	0	0	0	ō	1	0	0	.227
Mar 04	NICHOLLS	*1b	4	0	1	Õ	ŏ	ñ	Õ	ñ	Õ	0	ň	Õ	0	Õ	Õ	6	0	0	.231
Mar 04	UT ARLINGTON	*1b	3	2	2	ő	1	ŏ	0	ŏ	ŏ	ŏ	1	Õ	ŏ	ŏ	ŏ	10	2	ŏ	276
Mar 10	CHARLOTTE-1	*1b	2	1	0	ŏ	'n	ŏ	ŏ	1	ŏ	ň	0	ŏ	0	ŏ	2	6	0	0	.258
Mar 10	CHARLOTTE-2	*1b	2	0	2	2	ŏ	ŏ	0	0	ŭ	ŏ	0	0	0	0	6	7	1	0	.294
	CHARLOTTE-2		3	0	4	2	ŭ	U	0	0	0	0	0	0	0	V	U	0	0	0	
Mar 11		*1b	3	0	,	0	0	V	0	U	0	Ü	U	0	0	0	Ü	8	4	0	.297
Mar 13	PACIFIC	*1b	2	U	U	U	U	U	U	1	U	U	0	U	U	U	U	11	1	U	.282
Mar 13	UCONN	*1b	2	0	0	0	0	0	0	0	0	0	0	0	0	0	0	4	0	0	.268
Mar 14	IOWA STATE-1	*1b	2	1	2	1	0	0	0	0	0	0	0	1	0	0	0	6	0	0	.302
Mar 14	IOWA STATE-2	*1b	3	1	- 1	1	0	0	1	1	0	0	0	0	0	0	1	12	0	0	.304
Mar 17	at UTSA-1	*1b	3	1	2	0	0	0	0	0	0	0	0	0	0	0	0	5	0	0	.327
Mar 17	at UTSA-2	*1b	3	1	2	1	0	0	0	0	0	0	0	0	0	0	0	6	0	0	.346
Mar 18	at UTSA	*1b	3	0	0	0	0	0	0	0	0	0	0	0	0	0	1	3	1	1	.327
Totals		21gs	55	10	18	8	3	0	1	7	0	0	2	2	0	0	9	137	7	3	.327

On base pct. .422 • Slugging pct. .436

Year	avg	gp-gs	ab	r	h	2b	3b	hr	rbi	tb	alg%	bb	hbp	80	gdp	ob%	af	ah	ab-aff	po	3		fid%
2016	.280	54-54	143	17	40	8	0	6	25	66	.462	19	10	29	1	.397	2	8	4-5	330	17	7	.980
2017	.152	43-42	99	11	15	0	0	0	6	15	.152	16	10	26	1	.328	0	4	1-2	249	17	3	.989
2018	.327	23-21	55	10	18	3	0	1	8	24	.436	7	2	9	0	.422	0	2	0-0	137	7	3	.980
TOTAL	.246	120-117	297	38	73	11	0	7	39	105	.354	42	22	64	2	.377	2	14	5-7	716	41	13	.983



Nicole Ochotnicki

Catcher

So. ► 5-8 ► R/R Cedar Park, TX ► (Vista Ridge HS)


- Leads the team with seven sacrifice bunts
- Started all 26 games for the Mean Green at catcher
- Tied a career high with three hits against Iowa State on March 14

Date	Opponent	Pos	AB	R	Н	RBI	2B	3B	HR	ВВ	SB		HBP SA			GDP	K	PO	A	E	Avg
Feb 08	at UL Monroe	*c	4	0	3	0	0	0	0	0	0	0	0	0	0	0	0	2	0	2	.750
Feb 08	vs Central Arkansas	*c	3	0	1	0	0	0	0	0	0	0	0	0	0	0	1	6	1	0	.571
Feb 09	vs UT Martin	*c	2	0	0	0	0	0	0	0	0	0	0	1	0	0	1	6	1	0	.444
Feb 16	vs Bowling Green	*C	3	0	1	0	0	0	0	0	0	0	0	1	0	0	0	10	0	0	.417
Feb 16	vs Rhode Island	*c	4	1	2	1	0	0	1	0	0	0	0	0	0	0	2	9	0	0	.438
Feb 17	vs Mount St. Mary's	*c	3	1	1	0	0	0	0	1	0	0	0	0	0	0	1	3	0	0	.421
Feb 18	at Elon	*c	3	0	0	0	0	0	0	0	0	0	0	0	0	0	0	5	0	0	.364
Feb 24	PRAIRIE VIEW A&M	*C	3	1	1	2	0	0	1	0	0	0	0	0	0	0	0	6	1	0	.360
Feb 24	GRAMBLING	*c	0	0	0	0	0	0	0	1	0	0	0	2	0	0	0	14	0	0	.360
Feb 25	GRAMBLING	*C	2	1	1	2	0	0	1	0	0	0	1	0	0	0	0	3	2	0	.370
Feb 25	PRAIRIE VIEW A&M	*c	1	0	1	1	0	0	0	2	0	0	0	1	0	0	0	5	1	0	.393
Mar 02	UNIVERSITY OF TULS	*c	3	0	0	0	0	0	0	0	0	0	0	0	0	0	1	7	0	0	.355
Mar 03	UT ARLINGTON	*c	2	0	1	0	0	0	0	0	0	0	0	1	0	0	0	5	0	0	.364
Mar 03	NICHOLLS	*c	3	0	1	0	1	0	0	0	0	0	0	0	0	0	0	4	0	0	.361
Mar 04	NICHOLLS	*c	4	0	0	0	0	0	0	0	0	0	0	0	0	0	2	6	1	0	.325
Mar 04	UT ARLINGTON	*c	4	0	2	1	0	0	0	0	0	0	1	0	0	0	1	2	0	0	.341
Mar 10	CHARLOTTE-1	*c	3	0	3	0	0	0	0	0	0	0	0	0	0	0	0	6	1	0	.383
Mar 10	CHARLOTTE-2	*c	4	1	0	0	0	0	0	0	0	0	0	0	0	1	1	5	1	1	.353
Mar 11	CHARLOTTE	*c	2	0	1	0	1	0	0	1	0	0	0	0	0	0	0	4	1	0	.358
Mar 13	PACIFIC	*c	4	0	1	0	0	0	0	0	1	0	0	0	0	0	0	4	1	0	.351
Mar 13	UCONN	*c	3	0	0	0	0	0	0	0	0	0	0	0	0	0	1	6	1	0	.333
Mar 14	IOWA STATE-1	*c	3	0	1	0	0	0	0	0	0	0	0	0	0	0	2	2	0	0	.333
Mar 14	IOWA STATE-2	*c	4	2	3	2	1	0	0	0	1	0	0	0	0	0	0	1	0	0	.358
Mar 17	at UTSA-1	*c	3	0	0	0	0	0	0	1	0	0	0	0	0	0	0	7	0	0	.343
Mar 17	at UTSA-2	*c	2	0	1	1	0	0	0	0	0	Ö	0	0	1	0	0	2	0	0	.347
Mar 18	at UTSA	*c	2	0	0	0	0	0	0	0	Õ	Õ	0	1	0	0	0	6	0	0	.338
Totals		26gs	74	7	25	10	3	0	3	6	2	Ō	2	7	1	1	13	136	12	3	.338

On base pct. .398 • Slugging pct. .500

Year	avg	gp-ga	ab	r	h	2b	3b	hr	rbi	tb	alg%	bb	hbp	80	gdp	ob%	af	ah	ab-att	ро	а	8	fid%
2017	.202	49-46	119	5	24	7	0	1	7	34	.286	8	5	36	1	.280	0	5	0-1	167	24	4	.979
2018	.338	26-26	74	7	25	3	0	3	10	37	.500	6	2	13	1	.398	1	7	2-2	136	12	3	.980
TOTAL	.254	75-72	193	12	49	10	0	4	17	71	.368	14	7	49	2	.326	1	12	2-3	303	36	7	.980

#GMG 24 @MeanGreenSB ® ** II



Harley Perella

Infield


Jr. → 5-5 → R/R Frisco, TX → (Heritage HS)

- Committed six errors in the last 10 games
- Had 16 straight starts at 3B before series finale vs. UTSA on Sunday
- Six hits from reaching 100 in her career

Date	Opponent	Pos	AB	R	H	RBI	2B	3B	HR	ВВ	SB	CS	HBP S	SAC	SF	GDP	K	PO	A	E	Avg
Feb 08	at UL Monroe	*3b	4	2	1	0	0	0	0	0	0	0	0	0	0	0	0	2	1	1	.250
Feb 08	vs Central Arkansas	*3b	2	0	0	0	0	0	0	0	0	0	0	0	0	0	0	0	0	0	.167
Feb 09	vs UT Martin	3b	1	0	0	0	0	0	0	0	0	0	0	0	0	0	0	1	1	1	.143
Feb 16	vs Bowling Green	*3b	2	0	0	0	0	0	0	0	0	0	1	0	0	0	0	0	3	0	.111
Feb 16	vs Rhode Island	3b	0	0	0	0	0	0	0	0	0	0	0	0	0	0	0	0	0	0	.111
Feb 17	vs Mount St. Mary's	*3b	2	1	2	2	0	0	0	1	1	0	0	0	0	0	0	0	2	0	.273
Feb 18	at Elon	*3b	1	0	0	0	0	0	0	0	1	0	0	1	0	0	0	0	1	0	.250
Feb 24	PRAIRIE VIEW A&M	*3b	2	0	0	0	0	0	0	0	0	0	0	0	0	0	0	0	2	1	.214
Feb 25	GRAMBLING	*3b	3	2	2	1	0	0	0	0	1	0	0	0	0	0	0	1	2	0	.294
Feb 25	PRAIRIE VIEW A&M	*3b	3	0	1	0	0	1	0	0	0	0	0	0	0	0	0	1	1	0	.300
Mar 02	UNIVERSITY OF TULS	*3b	3	1	1	1	0	0	1	0	0	0	0	0	0	0	2	2	1	0	.304
Mar 03	UT ARLINGTON	*3b	2	0	0	0	0	0	0	0	0	0	0	0	0	0	1	3	3	0	.280
Mar 03	NICHOLLS	*3b	3	0	1	0	0	0	0	0	0	0	0	0	0	0	1	1	4	0	.286
Mar 04	NICHOLLS	*3b	4	1	2	1	0	0	1	0	0	0	0	0	0	0	2	0	1	0	.312
Mar 04	UT ARLINGTON	*3b	4	1	1	0	0	0	0	0	0	0	0	0	0	0	1	2	1	1	.306
Mar 10	CHARLOTTE-1	*3b	2	0	0	0	0	0	0	1	0	0	0	0	0	0	0	0	2	1	.289
Mar 10	CHARLOTTE-2	*3b	3	0	1	0	0	0	0	0	0	0	0	0	0	0	0	1	1	1	.293
Mar 11	CHARLOTTE	*3b	2	0	0	0	0	0	0	0	0	0	0	1	0	0	0	0	0	0	.279
Mar 13	PACIFIC	*3b	3	0	1	0	0	0	0	0	1	0	0	0	0	0	1	2	4	0	.283
Mar 13	UCONN	*3b	2	0	0	0	0	0	0	1	0	0	0	0	0	0	1	1	0	0	.271
Mar 14	IOWA STATE-1	*3b	2	0	0	0	0	0	0	0	0	0	0	1	0	0	0	1	1	0	.260
Mar 14	IOWA STATE-2	*3b	3	0	0	0	0	0	0	0	0	0	0	0	0	0	1	1	1	2	.245
Mar 17	at UTSA-1	*3b	3	0	1	1	1	0	0	0	0	0	0	0	0	0	1	0	1	0	.250
Mar 17	at UTSA-2	*3b	2	0	0	0	0	0	0	0	0	0	0	1	0	0	1	0	1	1	.241
Totals	04,54,00,450,00,457,00,457	22gs	58	8	14	6	1	1	2	3	4	0	1	4	0	0	12	19	34	9	.241

On base pct. .290 . Slugging pct. .397

Year	avg	gp-ga	ab	r	h	2b	3b	hr	rbi	tb	alg%	bb	hbp	80	gdp	ob%	af	ah	ab-att	ро	а	0	fid%
2016	.292	54-53	161	20	47	10	0	5	28	72	.447	7	7	35	0	.347	1	2	6-9	40	72	6	.949
2017	.234	55-51	141	16	33	9	1	4	23	56	.397	9	9	38	0	.317	2	2	6-8	54	94	11	.931
2018	.241	24-22	58	8	14	1	1	2	6	23	.397	3	1	12	0	.290	0	4	4.4	19	34	9	.855
TOTAL	.261	133-126	360	44	94	20	2	11	57	151	.419	19	17	85	0	.326	3	8	16-21	113	200	26	.923



Maria Priest

Pitcher/Infield

Fr. ▶ 5-9 ▶ R/R Stonewall, OK ▶ (Latta HS)

- Leads the team in innings pitched (83.0) and games finished (6)
- Pitched a career-high eight innings against UTA on March 4
- Given up multiple home runs in three of her last four starts

Date	Opponent	GS	IP	Н	R	ER	BB	SO	2B	3B	HR	WP	BK	HBP	IBB	Score	W-L	Sv	ERA	NP
Feb 08	at UL Monroe	*	2.0	10	9	3	2	0	3	0	0	0	0	0	0	10-12	0-1	0	10.50	70
Feb 08	vs Central Arkansas		3.2	5	3	1	1	3	0	0	0	0	0	0	0	4-5	0-2	0	4.94	-
Feb 09	vs UT Martin		2.1	3	0	0	0	0	0	0	0	0	0	0	0	5-2	0-2	1	3.50	1.070
Feb 16	vs Bowling Green		3.2	2	2	0	0	3	0	0	0	0	0	0	0	2-3	0-3	1	2.40	36
Feb 16	vs Rhode Island	*	3.0	4	2	2	3	5	0	0	0	1	0	0	0	7-5	0-3	1	2.86	72
Feb 17	vs Mount St. Mary's	*	7.0	7	2	2	2	3	1	1	0	0	0	2	0	6-2	1-3	1	2.58	98
Feb 24	PRAIRIE VIEW A&M	*	7.0	4	0	0	0	6	1	0	0	0	0	0	0	7-0	2-3	1	1.95	100
Feb 25	GRAMBLING	*	4.0	7	3	2	- 1	3	0	0	1	0	0	1	0	14-3	3-3	1	2.14	59
Feb 25	PRAIRIE VIEW A&M		1.0	0	0	0	0	1	0	0	0	0	0	0	0	3-2	4-3	1	2.08	12
Mar 02	UNIVERSITY OF TULS	*	7.1	7	4	2	- 1	4	4	0	0	1	0	0	0	3-4	4-4	1	2.05	106
Mar 03	NICHOLLS	*	6.1	9	5	5	0	0	4	0	0	0	0	0	0	1-6	4-5	1	2.51	70
Mar 04	NICHOLLS		1.1	4	5	5	- 1	1	0	0	1	1	0	0	0	7-10	4-6	- 1	3.16	32
Mar 04	UT ARLINGTON	*	8.0	10	8	4	1	2	1	0	1	0	0	1	0	9-8	5-6	1	3.21	132
Mar 10	CHARLOTTE-2	*	6.0	7	5	5	1	3	2	0	2	0	0	0	0	4-7	5-7	1	3.46	107
Mar 11	CHARLOTTE		4.0	5	1	1	2	1	1	0	0	0	0	0	0	0-4	5-7	1	3.36	68
Mar 13	PACIFIC	*	4.0	13	8	8	1	1	1	0	2	0	0	0	0	4-10	5-8	- 1	3.96	104
Mar 14	IOWA STATE-2	*	7.0	8	6	4	3	1	3	0	0	1	0	1	0	9-6	6-8	1	3.97	119
Mar 17	at UTSA-2	*	5.1	9	8	7	1	2	2	0	2	0	0	1	0	6-9	6-9	1	4.30	76
Totals		12	83.0	114	71	51	20	39	23	1	9	4	0	6	0	101-98	6-9	1	4.30	- 8

Year	era	w-I	app	ga	cg	sho	87	ip	h	r	er	bb	80	2b	3b	hr	bf	bavg	wp	hbp	bk	afa	sha
2018	4.30	6-9	18	12	4	1/0	1	83.0	114	71	51	20	39	23	1	9	403	.313	4	6	0	2	11
TOTAL	4.30	6-9	18	12	4	1/0	1	83.0	114	71	51	20	39	23	1	9	403	.313	4	6	0	2	11



Sam Rea

First Base

Jr. ▶ 5-6 ▶ L/L Scottsdale, AZ ▶ (Phoenix College)

- Hit five home runs in six games last week with a 1.353 slugging %
- Leads the team in slugging percentage (.659)
- Earned NJCAA Third-Team All-America honors in 2017

Date Feb 08	Opponent at UL Monroe	Pos *dh	AB	R	H	RBI	2B	3B	HR	BB	SB	CS	HBP	SAC	SF	GDP	K	PO	A	E	Avg .000
				4	4	U	Ü	0	4	Ů.	Ů.	U	0	0	U	0	4	0	0	Ü	
Feb 09	vs UT Martin	*1b	3		1	2	U	0	1	U	U	U	0	U	U	U	1	9	U	U	.143
Feb 16	vs Bowling Green	*1b	3	0	0	0	0	0	0	1	0	0	0	0	0	0	2	10	0	0	.100
Feb 16	vs Rhode Island	ph	1	0	0	0	0	0	0	0	0	0	0	0	0	0	1	0	0	0	.091
Feb 17	vs Mount St. Mary's	ph	1	0	0	0	0	0	0	0	0	0	0	0	0	0	0	0	0	0	.083
Feb 18	at Elon	*dh	3	0	0	0	0	0	0	0	0	0	0	0	0	0	1	0	0	0	.067
Feb 24	GRAMBLING	*1b	2	0	0	0	0	0	0	0	0	0	0	0	0	0	0	0	0	0	.059
Feb 25	PRAIRIE VIEW A&M	*1b	3	0	0	0	0	0	0	0	0	0	0	0	0	0	0	9	0	0	.050
Mar 03	UT ARLINGTON	ph	1	0	0	0	0	0	0	0	0	0	0	0	0	0	0	0	0	0	.048
Mar 03	NICHOLLS	*1b	2	0	0	0	0	0	0	0	0	0	1	0	0	0	1	11	0	0	.043
Mar 11	CHARLOTTE	ph	1	0	0	0	0	0	0	0	0	0	0	0	0	0	1	0	0	0	.042
Mar 13	PACIFIC	ph/dh	2	0	1	0	0	0	0	0	0	0	0	0	0	0	0	0	0	0	.077
Mar 13	UCONN	*dh	1	1	1	1	0	0	1	0	0	0	0	0	0	0	0	0	0	0	.111
Mar 14	IOWA STATE-1	*dh	3	1	1	2	0	0	1	0	0	0	0	0	0	0	0	0	0	0	.133
Mar 14	IOWA STATE-2	*dh	3	0	2	1	0	0	0	0	1	0	0	0	0	0	0	0	0	0	.182
Mar 17	at UTSA-1	*dh	3	0	0	0	0	0	0	0	0	0	0	0	0	0	0	0	0	0	.167
Mar 17	at UTSA-2	*dh	3	2	2	3	0	0	2	0	0	0	0	0	0	0	1	0	0	0	.205
Mar 18	at UTSA	*dh	2	1	1	1	0	0	1	1	0	0	0	0	0	0	0	0	0	0	.220
Totals		13gs	41	6	9	10	0	0	6	2	1	0	1	0	0	0	9	39	0	0	.220

On base pct. .273 • Slugging pct. .659

Year	avg	gp-gs	ab	г	h	2b	3b	hr	rbi	tb	alg%	bb	hbp	80	gdp	ob%	af	8h	ab-aft	ро	а	. 0	fid%
2018	.220	18-13	41	6	9	0	0	6	10	27	.659	2	1	9	0	.273	0	0	1-1	39	0	0	1.000
TOTAL	.220	18-13	41	6	9	0	0	6	10	27	.659	2	1	9	0	.273	0	0	1-1	39	0	0	1.000



Hanna Rebar

Outfield

So. ► 5-8 ► R/R San Antonio HS ► (Stephen F. Austin)

- Leads the team in home runs (8) and total bases (47)
- Made two pitching appearances vs. Charlotte & Iowa State last week
- Started all 26 games for the Mean Green

Date Feb 08	Opponent at UL Monroe	Pos *of	AB 4	R	H	RBI	2B	3B 0	HR	BB	SB	CS 0	HBP	SAC	SF 0	GDP 0	0	PO 1	A 0	E	Avg .250
Feb 08	vs Central Arkansas	*of	3	- 1	- 1	Ó	0	ñ	ò	ň	1	ñ	ő	ŏ	ŏ	Ö	2	1	ñ	ň	.286
Feb 09	vs UT Martin	*of	2	1	- 1	1	0	0	1	1	0	0	ň	ň	ŏ	ő	6	1	ň	ň	.333
Feb 16	vs Bowling Green	*of	2	n	- 1	Ó	0	0	'n	4	0	ň	ő	ň	ŏ	Ŏ	ň	0	ň	0	.333
Feb 16	vs Rhode Island	*of	3	0	ò	0	0	0	ň	- 1	0	ň	0	ŏ	ŏ	0	1	ň	ň	0	.267
Feb 17	vs Mount St. Mary's	*of	2	1	ŏ	0	0	0	ň	1	0	ñ	0	ň	ő	0	Ó	1	0	0	.235
Feb 18	at Elon	*of	2	0	ŏ	0	0	0	ň	0	0	ň	0	ň	ŏ	0	ň	3	ň	ň	.211
Feb 24	PRAIRIE VIEW A&M	*dh	1	1	1	2	0	0	1	1	0	0	0	ŏ	ŏ	0	0	0	0	0	.250
Feb 24	GRAMBLING	*of	2	4	2	2	0	0	1	0	0	0	0	ŏ	0	0	0	2	0	0	.304
Feb 25	GRAMBLING	*of	3	4	6	1	0	0	0	0	0	0	0	ŏ	0	0	0	1	0	0	.269
Feb 25	PRAIRIE VIEW A&M	*dh/of	1	0	0	4	0	0	0	0	0	0	0	1	1	0	0	0	0	0	.259
Mar 02	UNIVERSITY OF TULS	*of	2	0	0	0	0	0	0	0	1	Ů,	0	ó		0	1	0	0	0	.233
Mar 03	UT ARLINGTON	*of	3	0	1	0	0	0	0	1	0	0	0	, v	0	0	0	1	0	0	.258
		*of	1	4	- 1	- 0	U	0	1	1	0	U	0	0	U	0	U	1	0	U	
Mar 03	NICHOLLS		3		- 1		0	0	1	U	0	0	0	Ů,	V	0	0	1	Ü	0	.265
Mar 04	NICHOLLS	*of	4			4	Ü	0	- 1	U	0	U	0	0	0	U	U	1	0	0	.263
Mar 04	UT ARLINGTON	*of	3	1	4	2	0	0	1	1	0	0	0	0	0	0	0	0	0	0	.293
Mar 10	CHARLOTTE-1	*of	3	U	1	U	U	0	U	0	0	0	0	U	0	0	2	0	U	0	.295
Mar 10	CHARLOTTE-2	*of/p	3	1	1	1	1	0	0	0	0	0	0	0	0	0	0	2	0	0	.298
Mar 11	CHARLOTTE	*of	3	0	0	0	0	0	0	0	0	0	0	0	0	0	0	2	0	0	.280
Mar 13	PACIFIC	*of	3	0	3	2	0	0	0	1	0	0	0	0	0	0	0	1	0	1	.321
Mar 13	UCONN	*of	3	0	0	0	0	0	0	0	0	0	0	0	0	0	1	3	0	0	.304
Mar 14	IOWA STATE-1	*of/p	3	0	0	0	0	0	0	0	0	0	0	0	0	0	- 1	1	0	0	.288
Mar 14	IOWA STATE-2	*of	4	1	3	2	0	0	1	0	0	0	0	0	0	0	1	1	0	0	.317
Mar 17	at UTSA-1	*of	3	0	0	0	0	0	0	1	0	0	0	0	0	0	2	1	0	0	.303
Mar 17	at UTSA-2	*of	3	1	1	0	0	0	0	0	0	0	0	0	0	0	1	3	0	0	.304
Mar 18	at UTSA	*of	3	0	1	0	0	0	0	0	0	0	0	0	0	0	. 0	3	0	1	.306
Totals		26gs	72	13	22	21	1	0	8	9	2	0	0	1	1	. 0	12	30	0	2	.306


On base pct. .378 . Slugging pct. .653

#8 REBAR, Hanna - 2 appearances (All games)

Date	Opponent	GS	IP	H	R	ER	BB	SO	2B	3B	HR	WP	BK	HBP	IBB	Score	W-L	Sv	ERA	NP
Mar 10	CHARLOTTE-2		0.1	0	0	0	0	0	0	0	0	0	0	0	0	4-7	0-0	0	0.00	3
Mar 14	IOWA STATE-1		0.1	0	0	0	0	1	0	0	0	1	0	0	0	3-7	0-0	0	0.00	6
Totals		0	0.2	0	0	0	0	1	0	0	0	1	0	0	0	7-14	0-0	0	0.00	-

Year	avg	gp-ga	ab	г	h	2b	3b	hr	rbi	tb	sig%	bb	hbp	80	gdp	ob%	8f	sh	ab-att		po	a	8	fid%
2017	.213	51-46	122	19	26	3	0	5	20	44	.361	21	2	36	0	.338	0	3	3-5		55	0	2	.965
2018	.306	26-26	72	13	22	1	0	8	21	47	.653	9	0	12	0	.378	1	1	2-2		30	0	2	.938
TOTAL	.247	77-72	194	32	48	4	0	13	41	91	.469	30	2	48	0	.352	1	4	5-7		85	0	4	.955
Year	ега	w-l	арр	ga	cg	sho	sv		ip	h	r e	er b	b 80	2	b 3b	hr		bf	bavg	wp	hbp	bk	afa	sha
2018	0.00	0-0	2	0	0	0/0	0	0	2	0	0	0	0 .		0 0	0		3	.000	1	0	0	0	0
TOTAL	0.00	0-0	2	0	0	0/0	0	0	2	0	0	0	0		0 0	0		3	.000	1	0	0	0	0

#GMG 28 @MeanGreenSB ® ***



Hope Trautwein

Pitcher

Fr. ▶ 5-11 ▶ R/R
Pflugerville, TX ▶ (Hendrickson HS)

- Leads the team in ERA (3.59), opposing BA (.280), strikeouts (65) and relief appearances (7)
- Tossed her fourth complete game against UConn on March 13

Date Feb 08	Opponent at UL Monroe	GS	4.0	H	R	ER	BB	SO 1	2B 0	3B	HR 0	WP	BK H	8P	IBB 0	Score 10-12	W-L 0-0	Sv 0	5.25	NP
Feb 08	vs Central Arkansas	*	2.2	4	2	2	ō	4	2	1	0	0	Õ	1	ő	4-5	0-0	ő	5.25	
Feb 09	vs UT Martin	*	4.2	7	5	5	2	5	1	ó	1	0	ŏ	ó	ŏ	5-2	1-0	ŏ	4.32	
Feb 16	vs Bowling Green	*	5.1	5	1	1	6	7	2	ŏ	Ó	0	ŏ	0	ő	2-3	1-0	Ö	3.36	88
Feb 16	vs Rhode Island		3.0	2	4	0	2	4	2	0	0	0	0	ň	ŏ	7-5	2-0	0	2.85	71
	at Elon	*		0	6	0	4	4	2	4	0	1	0	2	0	1-6	2-1	0	3.82	121
Feb 18			6.0	9	0	0	1	42	2	1	0	1	0	2	U			0		
Feb 24	GRAMBLING		7.0	2		1	1	13	U	U	_ !	U	U	U	U	3-1	3-1	U	3.21	98
Feb 25	PRAIRIE VIEW A&M		2.0	2	2	2	3	2	0	0	1	0	0	0	0	3-2	3-1	0	3.43	51
Mar 02	UNIVERSITY OF TULS	72.8	0.2	0	0	0	0	2	0	0	0	1	0	0	0	3-4	3-1	0	3.37	14
Mar 03	UT ARLINGTON	*	4.1	7	3	3	0	4	0	1	0	- 1	0	1	0	0-10	3-2	0	3.53	100
Mar 03	NICHOLLS		0.2	1	1	1	0	2	0	0	1	0	0	0	0	1-6	3-2	0	3.64	12
Mar 04	NICHOLLS		3.2	5	2	2	0	5	2	0	0	0	0	1	0	7-10	3-2	0	3.66	69
Mar 10	CHARLOTTE-1	*	7.0	6	0	0	1	5	2	0	0	0	0	0	0	1-0	4-2	0	3.16	114
Mar 10	CHARLOTTE-2		0.2	2	2	1	1	0	1	0	0	0	0	0	1	4-7	4-2	0	3.25	15
Mar 11	CHARLOTTE	*	3.0	6	3	3	3	1	0	0	0	0	0	0	0	0-4	4-3	0	3.46	86
Mar 13	UCONN	*	7.0	7	2	2	2	5	0	0	0	0	0	0	0	1-2	4-4	0	3.29	127
Mar 14	IOWA STATE-1	*	6.2	12	7	6	2	2	3	1	1	0	0	1	0	3-7	4-5	0	3.59	125
Mar 17	at UTSA-1	*	7.0	7	2	2	0	5	3	0	0	- 1	0	1	0	4-2	5-5	0	3.44	101
Mar 17	at UTSA-2		0.0	1	1	1	0	0	0	0	1	0	0	0	0	6-9	5-5	0	3.53	1
Mar 18	at UTSA	*	7.0	3	- 1	0	5	5	0	0	0	0	0	0	0	2-1	6-5	0	3.23	130
Totals		12	82.1	88	42	38	27	75	21	4	6	5	0	7	1	67-98	6-5	0	3.23	-

Year	өга	W-I	app	ga	cg	sho	8V	ip	h	r	er	bb	80	2b	3b	hr	bf	bavg	wp	hbp	bk	afa	aha
2018	3.23	6-5	20	12	5	1/0	0	82.1	88	42	38	27	75	21	4	6	371	.268	5	7	0	1	8
TOTAL	3.23	6-5	20	12	5	1/0	0	82.1	88	42	38	27	75	21	4	6	371	.268	5	7	0	1	8



Briana Valdez

Infield

Fr. ▶ 5-4 ▶ R/R El Paso, TX ▶ (Eastlake HS)

- Recorded her first collegiate hit against Rhode Island on Feb. 16
- District 2-5A Co-MVP in 2017 and the District 2-5A Pitcher of the Year in 2016

Date	Opponent	Pos	AB	R	Н	RBI	2B	3B	HR	BB	SB	CS	HBP	SAC	SF	GDP	K	PO	A	E	Avg
Feb 08	vs Central Arkansas	pr/3b	1	0	0	0	0	0	0	0	0	0	0	0	0	0	0	0	0	0	.000
Feb 16	vs Rhode Island	*3b	2	2	1	0	0	0	0	1	0	0	0	0	0	0	0	0	2	0	.333
Feb 18	at Elon	ph	0	0	0	0	0	0	0	1	0	0	0	0	0	0	0	0	0	0	.333
Feb 24	PRAIRIE VIEW A&M	Зb	1	0	0	0	0	0	0	0	0	0	0	0	0	0	0	0	0	0	.250
Mar 03	UT ARLINGTON	ph	1	0	0	0	0	0	0	0	0	0	0	0	0	0	1	0	0	0	.200
Mar 13	PACIFIC	ph	1	0	0	0	0	0	0	0	0	0	0	0	0	0	1	0	0	0	.167
Mar 18	at UTSA	*3b	3	1	1	0	0	0	0	0	0	0	0	0	0	0	0	0	1	0	.222
Totals		2qs	9	3	2	0	0	0	0	2	0	0	0	0	0	0	2	0	3	0	.222

On base pct. .364 • Slugging pct. .222

Year	avg	gp-ga	ab	r	h	2b	3b	hr	rbi	tb	alg%	bb	hbp	80	gdp	ob%	af	sh	ab-att	po	3	8	fid%
2018	.222	7-2	9	3	2	0	0	0	0	2	.222	2	0	2	0	.364	0	0	0-0	0	3	0	1.000
TOTAL	.222	7-2	9	3	2	0	0	0	0	2	.222	2	0	2	0	.364	0	0	0-0	0	3	0	1.000



Kourtney Williams

Utility

Fr. ▶ 5-2 ▶ R/R Keller, TX ▶ (Keller HS)

- Hit her first collegiate home run against Prairie View on Feb. 24
- Member of back-to-back state champion teams in 2016-17
- Four-time Academic All-District 3-6A

Date	Opponent	Pos	AB	R	Н	RBI	2B	3B	HR	ВВ	SB	CS	HBP	SAC	SF	GDP	K	PO	A	E	Avg
Feb 08	at UL Monroe	ph	1	0	0	0	0	0	0	0	0	0	0	0	0	0	0	0	0	0	.000
Feb 09	vs UT Martin	*2b	2	2	1	0	0	0	0	1	0	0	0	0	0	0	0	0	1	0	.333
Feb 16	vs Bowling Green	*dh	5	1	0	0	0	0	0	0	0	0	0	0	0	0	2	0	0	0	.125
Feb 17	vs Mount St. Mary's	*SS	3	0	1	1	0	0	0	0	0	0	0	0	0	0	0	1	3	0	.182
Feb 18	at Elon	ph	1	0	1	0	0	0	0	0	0	0	0	0	0	0	0	0	0	0	.250
Feb 24	PRAIRIE VIEW A&M	*2b	3	1	2	1	0	0	1	0	1	0	0	0	0	0	0	2	1	0	.333
Feb 24	GRAMBLING	*2b	3	0	0	0	0	0	0	0	0	0	0	0	0	0	0	1	0	0	.278
Feb 25	GRAMBLING	*2b/ss	3	1	0	1	0	0	0	0	0	0	0	0	0	0	0	1	2	1	.238
Mar 02	UNIVERSITY OF TULS	ph	0	0	0	0	0	0	0	1	1	0	0	0	0	0	0	0	0	0	.238
Mar 03	UT ARLINGTON	*2b	2	0	0	0	0	0	0	0	0	0	0	0	0	0	0	1	0	1	.217
Mar 04	NICHOLLS	ph	1	0	0	0	0	0	0	0	0	0	0	0	0	0	1	0	0	0	.208
Mar 10	CHARLOTTE-2	ph/2b	1	0	0	0	0	0	0	0	0	0	0	0	0	0	0	0	0	0	.200
Mar 13	PACIFIC	*2b	2	0	0	0	0	0	0	0	0	0	0	0	0	0	1	2	1	0	.185
Mar 13	UCONN	ph	0	0	0	0	0	0	0	0	0	0	0	1	0	0	0	0	0	0	.185
Totals	100000000000000000000000000000000000000	8gs	27	5	5	3	0	0	1	2	2	0	0	1	0	0	4	8	8	2	.185

On base pct. .241 • Slugging pct. .296

Year	avg	gp-ga	ab	г	h	2b	3b	hr	rbi	tb	alg%	bb	hbp	80	gdp	ob%	af	8h	ab-att	po	а	0	fld%
2018	.185	14-8	27	5	5	0	0	1	3	8	.296	2	0	4	0	.241	0	1	2-2	8	8	2	.889
TOTAL	.185	14-8	27	5	5	0	0	1	3	8	.296	2	0	4	0	.241	0	1	2-2	8	8	2	.889

SITUATION RECORDS

 Score by innings
 1
 2
 3
 4
 5
 6
 7
 8
 9
 Total

 North Texas
 16
 22
 15
 22
 15
 16
 6
 4
 0
 116

 Opponents
 9
 11
 18
 16
 24
 20
 24
 4
 1
 127

Record when			
Overall	12-14	After 4 leading	9-2
Conference	3-3	trailing	0-7
Non-Conference	9-11	tied	3-5
Home games	7-9	After 5 leading	10-3
Away games	2-3	trailing	0-10
Neutral site	3-2	tied	1-1
Day games	10-12	After 6 leading	11-2
Night games	2-2	trailing	0-10
vs Left starter	0-0	tied	0-1
vs Right starter	12-14		_
1-Run games	4-4	Hit 0 home runs	2-6
2-Run games	3-1	1 home run	3-4
5+Run games	2-4	2+ home runs	7-4
Extra innings	1-2		
Shutouts	2-2	Opponent 0 home runs	7-7
		· · · 1 home run	5-3
Scoring 0-2 runs	2-6	2+ HRs	0-4
3-5 runs	4-5		
6-9 runs	5-2	Made 0 errors	4-5
10+ runs	1-1	1 error	4-6
		2+ errors	4-3
Opponent 0-2 runs	8-1		
3-5 runs	2-4	Opp. made 0 errors	4-9
6-9 runs	2-5	1 error	4-3
10+ runs	0-4	2+ errors	4-2
Scored in 1st inning	5-3	Out-hit opponent	9-0
Opp. scored in 1st	1-4	Out-hit by opponent	3-13
Scores first	9-5	Hits are tied	0-1
Opp. scores first	3-9		

Record when team scores:

Runs	0	1	2	3	4	5	6	7	8	9	10+
W-L	0-2	1-3	1-1	2-2	1-3	1-0	1-1	2-1	0-0	2-0	1-1

Record when opponent scores:

Runs	0	1	2	3	4	5	6	7	8	9	10+
W-L	2-0	2-0	4-1	1-1	0-2	1-1	1-2	0-2	1-0	0-1	0-4

Record when leading after:

Inn.	1	2	3	4	5	6
W-L	5-1	7-2	7-3	9-2	10-3	11-2

Record when trailing after:

Inn.	1	2	3	4	5	6
W-L	1-4	2-4	0-6	0-7	0-10	0-10

Record when tied after:

Current winning streak: 1 Longest winning streak: 4 Longest losing streak: 5

Home attendance : 3188 (16 dates avg = 199) Away attendance : 1115 (10 dates avg = 111) Total attendance: 4303 (26 dates avg = 165)

#GMG @MeanGreenSB @ # F

TEAM ANALYSIS

1			vs left		vsright	W	/runners	w/	bases	empty	w/ba	sesloa	ded		asle	adoff	fly	gnd	fly/
Player	h	ab	avg	h ab	-	h a	b avg	h		avg	h	ab	avg	rch	ops	pct	out	out	gnd
16 BLAGG, Grace	0	0	.000	0 4	.000	0	2 .000	0	2	.000	0	0	.000	0		.000	1	3	0.3
4 CLARK, Katie	0	0	.000	30 79		10 2			54	.370	0	3	.000	13		.371	21	21	1.0
5 GASTELO, Sally	0	0	.000	10 48		7 2			20	.150	0	1	.000	3		.333	8	20	0.4
14 GERECKE, Hannah	Ŏ	Ŏ	.000	8 36		2 1			20	.300	ő		.000	1		.200	9	11	0.8
0GRAHMANN, Camille	ő	0	.000	4 29		3 1		1	15	.067	ő	0	.000	4		.500	5	15	0.3
6 GREGORY, Lacy	Ö	0	.000	23 79		-	4 .412		45	.200	2	3	667	9		.500	26	27	1.0
	0	0	.000	19 65		6 2			40	.325	1		.000	5		.333	25	17	1.5
2 GREGORY, Lindsay	0	1	.000		.000		2 .000		7	.000	-	1	.000			.000		2	1.5
9 HOLGUIN, Miranda				0 8							0	- 74		0			3		
21 MAKAWE, Rhylie	0	0	.000	18 55		12 3		6	24	.250	0	2	.000	6		.429	13	17	0.8
11 OCHOTNICKI, Nicole	0		.000	25 73	.342	11 3			42	.333	0	1	.000	7	12	.583	17	26	0.7
3 PERELLA, Harley	0	0	.000	14 58	.241	6 2		8	29	.276	1	4	.250	4		.364	16	20	0.8
8 REA, Sam	0	0	.000	9 41	.220	4 2			19	.263	0	0	.000	4		.400	10	12	0.8
8 REBAR, Hanna	0	0	.000	22 72	.306	15 3			39	.179	2	5	.400	9		.450	24	13	1.8
17 VALDEZ, Briana	0	0	.000	2 9		1	1 1.000	1	8	.125	0	0	.000	2	4	.500	0	4	0.0
5 WILLIAMS, Kourtney	0	1	.000	5 26	.192	2 1	6 .125	3	11	.273	0	3	.000	3	8	.375	9	9	1.0
Totals	0	3	.000	189 682	.277	93 31	0 .300	96	375	.256	6	24	.250	70	173	.405	187	217	0.9
Doponents	0	0	.000	218 748	.291	109 38	3 .285	109	365	.299	9	25	.360	63	177	.356	193	214	0.9
45								3		38									
1			00000 F	w/i	runners	w/run	neron3rd			38 00		suc	cess	2-	rnrs				
	p	inch	nitting	inscor	ringpos	and	dLT2 out		with	2 outs	а	dvrun	ners	out	adv	rnrs	rch	rch	
Player	h	ab	avg	h ab	avg	rbi op	s pct	h	ab	avg	adv o	ps	pct	rbi	w/out	lob	err	fc	kl
16 BLAGG, Grace	0	3	.000	0 2	.000	0	0 .000	0	1	.000	1	2	.500	0	2	2	0	0	0
4 CLARK, Katie	1	1	1.000	8 18	.444	2	3 .667	12	24	.500	16	30	.533	4	7	16	4	2	2
5 GASTELO, Sally	1	8	.125	4 19			5 .400		18	.278		29	.379	4		7	1	4	1
4 GERECKE, Hannah	1	2	.500	0 11	.000		1 .000		15	.200			.421	1		10	1	3	5
0GRAHMANN, Camille	0	ō	.000	2 11	.182		1 .000		13	.154		19	421	0		11	Ó	1	4
6 GREGORY, Lacy	Ö	Ö	.000	12 24	.500		6 .833		32	156		42	595	7		18	5	1	1
	0	0	.000	2 18	.111		6 .333		18	.333		32	438	4		12	1	0	3
2 GREGORY, Lindsay	0	0	.000		.000		1 .000		2	.000	1	2	.500	0		0	2	0	0
9 HOLGUIN, Miranda		0				U					100			200					0
21 MAKAWE, Rhylie	1		1.000	7 16		1	1 1.000	7	23	.304		35	.486	5		18	0	1	3
11 OCHOTNICKI, Nicole	0	0	.000	7 19			6 .333		25	.360			.595	5		5	0	4	2
3 PERELLA, Harley	0	0	.000	5 19			2 .000		18	.222		34	.412	3		18	0	3	
18 REA, Sam	1	5	.200	3 14	.214		0.000		16	.188		23	.391	3		13	1	3	5
8 REBAR, Hanna	0	0	.000	11 24			7 .429		25	.400		35	.543	3		9	3	0	4
17 VALDEZ, Briana	0	2	.000	0 0	.000	0	0.000	0	0	.000	2	2 1	.000	0		0	- 1	0	1
15 WILLIAMS, Kourtney	1	4	.250	2 12	. 167	1	1 1.000	2	11	.182	7	17	.412	2		14	1	3	. 1
Totals	6	26	.231	63 208	.303	18 4	0 .450	68	241	.282	177 3	63	.488	41	63	158	20	25	34
Opponents	5	19	.263	79 274	.288	27 5	7 .474	76	263	.289	206 4	33	.476	53	62	188	24	19	40
	Î.		vs left		varight	V	v/runners	w	bases	empty		vslea	doff		with 2	outs		gnd f	
Player	h	ab		h al	avg	h a	b avg	h	ab	avg	rch o	09	pct		ab	avg	out	out g	nd gd
12LINDSEY, Ally	3			13 4			25 .360	7	28	.250			462	11	25	.440	15	1/	0.9
20 PRIEST, Maria	32	111	.288	82 25	3 .324		33 .301	56	171	.327	29	81	358	30	119	.252	67	139	0.5
8 REBAR, Hanna	0	0					3 .000		0	.000			000	0	3	.000	0	2	
7 TRAUTWEIN, Hope		123				42 16				.277			337	35		.302	111	56	
Totals		247	.312			109 38			365	.299	63 1		356		263	.289		214	
Opponents	17		.195						375	.256	70 1		405	68		.282		217	
Player	арр	gs	ip/ap	p *h/g	*r/g	*er/g *	bb/g *se	o/g	k/bb	*2b/g	*3b/g	*hr/g	*f	o/g *	go/a	*bf/g	sba	att	pct
12LINDSEY, Ally	9	2	1.4		7.35	6.30		.15	0.5	2.62	0.00	1.0		.88	8.93	37.80	2	3	.667
20 PRIEST, Maria	18	12	4.6		5.99	4.30		.29	2.0	1.94	0.08	0.70			11.72	33.99	5	6	.833
8 REBAR, Hanna	2	0	0.3		0.00	0.00			99.0	0.00	0.00	0.0			21.00	31.50	0	0	.000
7 TRAUTWEIN, Hope	20	12	4.1		3.57	3.23		.38	2.8	1.79	0.00	0.5		.44		31.54	5	6	.833
		26	6.9		4.96	3.94		.72		1.79	0.20	0.5		.53			12	15	
Totals	26								2.0						8.35	33.14			.800
Opponents	26	26	6.7	2 7.57	4.65	3.85	2.52 4	.37	1.7	1.00	0.16	1.3	4 1	.49	8.70	31.82	30	35	.857

MISCELLANEOUS STATS

Longest Winning Streak......11 games February 9-23, 2014 Longest Losing Streak14 games (twice) Feb. 16-March 6, 2007 April 13-May 7, 2016 Largest Margin of Victory......18 runs vs. Prairie View A&M, 18-0 Largest Margin of Defeat14 runs vs. Middle Tennessee (4/18/2004) Longest Game Played (innings)......13 vs. Trov (5/9/08) Home Runs In One Inning......3 last vs. Iowa State (3/14/18) in the fourth inning Most Hits In A Doubleheader 31 vs. Northwestern State (4/2/08) Most Doubles In A Doubleheader 10 vs. Northwestern State (4/2/08) Back-to-Back Triples In a Single Game Middle Tennessee (4/14/06)

Home Run in First Hit of Season

Susan Waters vs. Texas A&M (2/4/04)

Jessica Lynn vs. UTA (3/17/09)

Caitlin Grimes vs. Sam Houston (2/11/12)

Sarah McGann vs. Memphis (2/9/13)

Taylor Schoblocher vs. Texas Southern (2/6/15)

Kelli Schkade at Arizona (2/12/16)

Hanna Rebar vs. UMass Lowell (2/12/17)

Hanna Rebar at Louisiana Monroe (2/8/18)

Most Home Runs In A Single Game

4; vs. James Madison; Feb. 7, 2014

4; vs. Austin Peay; March 3, 2012

4; at Western Kentucky; April 19, 2009

4; at Middle Tennessee; Apr 16, 2005

4; vs Louisiana-Monroe; Feb 24, 2006

4; at Florida Atlantic; Mar 25, 2007 4; Northern Colorado; Mar 27, 2004

Lead-off Game with Home Run

Katya Muller, five times

Mariza Martinez vs. Texas State (2/10/08)

Mariza Martinez vs. FIU (3/29/09)

Brooke Foster vs. Baylor (2/24/13)

Brooke Foster at Texas Tech (3/28/14)

Brooke Foster at UTEP (3/30/14)

Kelli Schkade vs. Southern Miss (3/14/15)

Kat Strunk vs. UTEP (5/3/15)

Kelli Schkade, seven times

Katie Clark at UTSA (3/17/18)

Inside The Park Home Run

Stephanie Cranmer vs. New Mexico State (4/30/05) at Denia Park Stephanie Cranmer vs. Western Kentucky (5/8/05) at Denia Park Karly Williams vs. Troy (3/16/13) at Lovelace Stadium

Pinch-Hit Home Run

Christen Jonse vs. Louisiana-Monroe (3/11/07)

Christen Jonse vs. Central Arkansas (3/21/07)

Jessica Lynn vs. UTA (3/17/09)

Caitlin Grimes vs. FIU (3/28/09)

Taylor Schoblocher vs. Troy (3/16/13)

Jackie Miller vs. Middle Tennessee (4/20/13)

No Hitter

Kristina Fowler vs. Louisiana Monroe (3/1/06)

Ashley Lail vs. South Alabama (3/13/09)

Ashley Lail vs. Troy (4/11/09)

Ashley Kirk/Lauren Poole vs. Troy (4/11)

Ashley Kirk vs. ULM (4/27/13)

Ashley Kirk vs. ULM (4/29/13)

Grand Slams

Katya Muller vs. Sam Houston State (2/12/06)

Rebecca Waters vs. UTSA (3/19/08)

Lisa Johnson vs. Baylor (3/31/09)

Rebecca Waters vs. Colorado State (2/20/10)

Rebecca Waters vs. Troy (4/17/10)

Mallory Cantler vs. Baylor (3/16/11)

Lisa Johnson vs. Austin Peay (3/3/12)

Dani Hoff vs. Middle Tennessee (3/18/12)

Jordan Terry vs. WKU (3/23/13)

Brooke Foster vs. Middle Tennessee (4/21/13)

Taylor Schoblocher vs. UTA (4/30/13)

Brooke Foster vs. Tulsa (5/4/14)

Kat Strunk at Marshall (4/4/15)

Brooke Foster vs. UTEP (5/3/15)

Hanna Rebar vs. Nicholls (3/4/18)

Two Home Runs In A Single Games

Christen Jonse vs. Central Arkansas (3/21/07)

Katya Muller, three times

Kelei Walker, twice

Susan Waters, eight times

Jonna Williams vs. St. Mary's College (3/31/06)

Jennifer Smith vs. ULL (4/26/09)

Mallory Cantler, twice

Maddelyn Fraley vs. UTSA (2/25/11)

Mariza Martinez vs. FAU (4/9/11)

Caitlin Grimes, twice

Ashley McCarroll, twice

Brooke Foster vs. FIU (3/25/12)

Taylor Schoblocher vs. Troy (3/17/13)

Jordan Terry vs. WKU (3/23/13)

Kat Strunk vs. UTSA (3/15/14)

Kelli Schkade vs. Nebraska-Omaha (2/12/16)

Lindsay Gregory at Texas Tech (3/5/17)

Lacy Gregory at Louisiana Monroe (2/8/18)

Sally Gastelo vs. UT Arlington (3/4/18)

Katie Clark at UTSA (3/17/18)

Sam Rea at UTSA (3/1718)

Four-Hit Single-Game Performances

Stephanie Cranmer, twice

Monica Garcia vs. Texas A&M-CC (2/16/07)

Katya Muller, four times

Mariza Martinez vs. UC Riverside (2/28/10)

Lisa Johnson, twice

Brooke Foster, twice

Taylor Schoblocher, three times

Kelli Schkade, twice

Karley Williams vs. UTSA (3/12/16)

Harley Perella vs. Georgia Tech (4/10/16)

Lindsay Gregory vs. Southern Miss (4/9/17)

Lacy Gregory at Louisiana Monroe (2/8/18)

#GMG @MeanGreenSB © > IT

2018 HITTING SUPERLATIVES

Battingavg		Sluggingpct		Onbase pct	
4CLARK, Katie 110CHOTNICKI, Nicole 21MAKAWE, Rhylie 8REBAR, Hanna 3CRECONY, Lindony	.380 .338 .327 .306	1. 18 REA, Sam 2. 8 REBAR, Hanna 3. 4 CLARK, Katie 4. 6 GREGORY, Lacy	.659 .653 .570 .544	1. 21MAKAWE, Rhylie 2. 11OCHOTNICKI, Nicole 3. 4CLARK, Katie 4. 8REBAR, Hanna	.422 .398 .386 .378
5. 2GREGORY, Lindsay	.292	5. 110CHOTNICKI, Nicole	.500	5. 2GREGORY, Lindsay	.373
Runsscored 1. 4CLARK,Katie 2. 6GREGORY,Lacy 3. 8REBAR,Hanna 4. 2GREGORY,Lindsay 5. 21MAKAWE,Rhylie	17 14 13 12 10	Hits 1. 4CLARK, Katie 2. 11OCHOTNICKI, Nicole 3. 6GREGORY, Lacy 4. 8REBAR, Hanna 5. 2GREGORY, Lindsay	30 25 23 22 19	Runs batted in 1. 6GREGORY, Lacy 2. 8REBAR, Hanna 3. 4 tied at	24 21 10
Doubles		Triples		Homeruns	
 6GREGORY, Lacy 2GREGORY, Lindsay 5GASTELO, Sally 21 MAKAWE, Rhylie 110CHOTNICKI, Nicole 	6 3 3 3	 6GREGORY, Lacy 3PERELLA, Harley 4CLARK, Katie 2GREGORY, Lindsay 	1 1 1	 8REBAR, Hanna 18 REA, Sam 4 CLARK, Katie 6 GREGORY, Lacy 2 tied at 	8 6 4 4 3
Totabases		Walks		Hitbypitch	
 8REBAR, Hanna 4CLARK, Katie 6GREGORY, Lacy 11OCHOTNICKI, Nicole 2 tied at 	47 45 43 37 27	 6 GREGORY, Lacy 2 GREGORY, Lindsay 8 REBAR, Hanna 21 MAKAWE, Rhylie 0 GRAHMANN, Camille 	10 9 7 7	 1. 11OCHOTNICKI, Nicole 21MAKAWE, Rhylie 3. 3PERELLA, Harley 18 REA, Sam 5GASTELO, Sally 	2 2 1 1 1
Sacbunts		Sacflies		Stolenbases	
 1. 110CHOTNICKI, Nicole 2. 2GREGORY, Lindsay 3. 0GRAHMANN, Camille 3PERELLA, Harley 6GREGORY, Lacy 	7 6 4 4 4	 4CLARK, Katie 6GREGORY, Lacy 8REBAR, Hanna 2GREGORY, Lindsay 11OCHOTNICKI, Nicole 	2 1 1 1	 4CLARK, Katie 3PERELLA, Harley 2GREGORY, Lindsay OGRAHMANN, Camille 4 tied at 	9 4 3 3 2
Earnedrunavg		Opposingbatavg		Won-losspct	
1. 7TRAUTWEIN, Hope 2. 20 PRIEST, Maria 3. 12LINDSEY, Ally	3.23 4.30 6.30	1. 7TRAUTWEIN, Hope 2. 12LINDSEY, Ally 3. 20PRIEST, Maria	.268 .302 .313	7TRAUTWEIN, Hope 2. 20PRIEST, Maria 3. 12LINDSEY, Ally	.545 .400 .000
100		T			
Wins 1. 7TRAUTWEIN, Hope 20PRIEST, Maria	6 6	Losses 1. 20 PRIEST, Maria 2. 7TRAUTWEIN, Hope	9 5	Saves 1. 20PRIEST, Maria	1
T					
Inningspitched 1. 20PRIEST, Maria 2. 7TRAUTWEIN, Hope 3. 12LINDSEY, Ally	83.0 82.1 13.1	Battersstruckout 1. 7TRAUTWEIN, Hope 2. 20PRIEST, Maria 3. 12LINDSEY, Ally 4. 8REBAR, Hanna	75 39 6 1	Appearances 1. 7TRAUTWEIN, Hope 2. 20PRIEST, Maria 3. 12LINDSEY, Ally 4. 8REBAR, Hanna	20 18 9 2
Fieldingpct		Chances		Putouts	
 1. 18 REA, Sam 14GERECKE, Hannah 4CLARK, Katie 17VALDEZ, Briana 16BLAGG, Grace 	1.000 1.000 1.000 1.000 1.000	 1. 110CHOTNICKI, Nicole 2. 21MAKAWE, Rhylie 2GREGORY, Lindsay 6GREGORY, Lacy 3PERELLA, Harley 	151 147 89 65 62	 21 MAKAWE, Rhylie 110CHOTNICKI, Nicole 2GREGORY, Lindsay 18 REA, Sam 6GREGORY, Lacy 	137 136 42 39 37