

# NORTHTEXAS WOMEN'S BASKETBALL

Assistant Director of Communications (Women's Basketball contact): Luke Della

Phone: (510) 725-2130 • Email: luke.della@unt.edu

Website: MeanGreenSports.com • Facebook: Facebook.com/MeanGreenWBB • Twitter: @MeanGreenWBB • Instagram: @MeanGreenWBB • #GMG • #PRIDE

#### 2017-18 SCHEDULE

Overall: 13-10 · C-USA: 4-7

Uve	erall: 13-10 · C-U	SA: 4-/
	OPPONENT TI	ME/RESULT W, 69-66
11/10	vs. MACU	W, 86-52
11/14	vs. TAMIU	W, 64-38
11/19	vs. K-State	L, 55-54
11/23	vs. Coastal Carolina^	W, 50-34
11/24	vs. Detroit Mercy^	W,63-57
11/29	vs. SMU	W, 47-40
12/02	vs. Tulsa	W, 66-43
12/05	at. Indiana	L, 68-63
12/09	vs. La Salle	W, 70-44
12/18	at. UIC ESPN3	L, 70-67
12/20	at Eastern Illinois V	V, 63-61(ot)
12/30	vs. OPSU	W, 63-41
1/3	at LA Tech	L, 61-53
1/5	vs. Rice	L, 50-49
1/11	vs. Old Dominion	W, 63-46
1/13	vs. Charlotte	W, 73-68
1/18	at Middle Tenn.	L, 56-48
1/20	at UAB	L, 68-52
1/26	vs. WKU	L, 79-65
1/28	vs. UTEP	L, 50-48
2/2	at UTSA	L, 70-58
2/8	at FIU	W, 92-46
2/10	at Florida Atlantic	W, 65-51
2/15	vs. Southern Miss	5:00 PM CT
2/22	at Old Dominion	6:00 PM CT
2/24	vs. Marshall	7:00 PM CT
3/1	vs. UAB	5:00 PM CT

3/3 at Rice ESFN3

^ San Juan Shootout



North Texas vs. Southern Miss
DateThur., Feb. 15   5 p.m. CT
Venue The Super Pit
Location Denton, TX
Live Tweets . @MeanGreenWBB
<b>TV</b> CUSA.TV
RadioKNTU 88.1 FM
John Liddle (PxP)
Series Southern Miss leads 4-2
Last Meeting Southern Miss
70, North Texas 48 (Hattiesburg,
MS.), 2/25/17
UNT has won the last two
meetings in Denton and is 2-1
all-time vs. USM in the Pit.



North Texas ended a five-game losing streak with a Florida sweep. The Mean Green put together back-to-back dominating defensive performances to come away with a 46-point win at FIU on Thursday and a 14-point comeback victory at Florida Atlantic.

Led by Terriell Bradley's record-setting night, the Mean Green had its largest road victory in school history and beat FIU 92-46. Then at FAU, a slow start didn't hinder the Mean Green as came back from a 14-point first quarter deficit to win by 14 points. UNT opened the second half on a 14-0 run and held FAU scoreless for exactly five minutes.

#### North Texas Storylines

#### **TERRIELL BRADLEY**

If Terriell Bradley maintains her current C-USA scoring average of 21.3 ppg, she is on track to finish the regular season with 542 points (19.3 ppg), which would be the fourth-most points scored in a single season in program history. The program record is 611.

Bradley has been the game's leading scorer 14 different times this season, including the last five straight games. She outscored the conference's leading scorer Tashia Brown on Jan. 26 versus WKU while attempting 10 fewer shots.

#### **TOP-NOTCH DEFENSE**

North Texas owns the nation's No. 7 scoring defense, giving up an average of just 54.3 ppg. It had been No. 3 for a majority of the season but dropped during the five-game losing streak.

#### **13 WINS**

UNT has won its most games in a season since the 2011-12 season when they won 15 games. UNT is two wins away from securing its first winning season since 2005-06. Coach Mitchell has improved the Mean Green's record each season at UNT.

## THE GREAT

North Texas's bench outscored FAU's 37-4.

#### THE GOOD

UNT outrebounded the conference's best rebounding team.

#### THE OK

UNT outscored FAU 37-20 in the second-half.

#### THE BAD

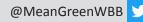
North Texas trailed by 14 points six minutes into the game.

#### **BEST START IN 12 YEARS**

North Texas finished non-conference with a 9-3 record, its best start since the 2005-06 season. That team was the last team to finish with a winning record.

#### **TOUGH START TO C-USA**

Five of North Texas' first seven conference games came against teams picked to finish in the top five of the C-USA Preseason Poll. UAB wasn't but currently stands at 19-3.







4:30 PM CT

## Record Setting Night

#### **NINE 3-POINTERS**

Redshirt junior Terriell Bradley made a Mean Green record nine 3-pointers on Thursday at FIU. The previous record of eight had been held by Allison Clark since November of 1997. No UNT player had made more than four 3FGs in a game this season.

#### **90 PERCENT FROM DEEP**

Terriell Bradley made nine of 10 from deep on Thursday at FIU. Her 90 percent 3FG percentage is the highest in Mean Green history for a player who made five or more 3-pointers.

#### **NINE STRAIGHT 3-POINTERS**

After missing her first 3-pointer, Terriell Bradley rattled off nine straight 3-pointers, the most in Mean Green and C-USA history. It's also one off the NCAA record.

#### 13 3-POINTERS

As a team, North Texas made 13 3-pointers on Thursday at FIU, beating the previous record of 11, which had been accomplished four times, most recently in 2007.

North Texas set five program records Thursday at FIU

#### **46-POINT WIN**

UNT's 46-point win at FIU was the program's largest road victory ever and is the largest win since they beat ULL by 54 at home on Jan. 24, 2002, Jalie Mitchell's senior season.

#### **27 ASSISTS**

UNT had a season-high 27 assists at FIU on Thursday. It's the most assists the Mean Green have had in a game since February of 1995. UNT's guards had 22 assists and zero turnovers against FIU.

#### 10 ASSISTS

Junior Brittany Smith had a UNT career-high 10 assists. She's just the second Mean Green player since 2003 to have 10 or more assists in a game. The other player was 2017 graduate Kelsey Criner who accomplished 10+ assists twice.

#### **32 POINTS**

Terriell Bradley scored a career-high 32 points on 11-of-15 shooting. She is the first Mean Green player to score 30+ since Kelsey Criner scored 34 in a 3OT game at Rice in Jan. of 2016.

#### 38 FIELD GOALS

North Texas made a season-high 38 field goals on Thursday at FIU. It crushes the previous season-high of 27 (versus Charlotte) and is the most in over 12 seasons.

#### **46 REBOUNDS**

North Texas had a season-high 46 rebounds on Thursday at FIU. It is the second-most rebounds the Mean Green have had under third-year head coach Jalie Mitchell. The most is 47, which they accomplished at FIU on Feb. 18, 2016.

#### **92 POINTS**

UNT scored 92 points at FIU, the most points they've scored in a regulation game since beating Denver 93-74 on Dec. 17 2013.

#### **LAST 5 GAMES**

					Tota	l	3-Poi	nt	F-Thre	ow		Rebou	ınds									
##	Player	gp-gs	min	avg	fg-fga	fg%	3fg-fga	3fg%	ft-fta	ft%	off	def	tot	avg	pf	dq	а	to	blk	stl	pts	avg
23	BRADLEY, Terriell	5-5	175	35.0	36-78	.462	18-28	.643	32-40	.800	9	22	31	6.2	14	0	7	10	3	5	122	24.4
10	HENDERSON, Adriann	5-0	78	15.6	15-30	.500	3-9	.333	5-8	.625	4	7	11	2.2	9	0	2	5	0	4	38	7.6
34	BUCKNER, Micayla	5-5	94	18.8	16-31	.516	0-1	.000	3-6	.500	9	10	19	3.8	14	0	2	9	3	2	35	7.0
24	MIMS, Trena	5-5	150	30.0	12-35	.343	1-2	.500	0-0	.000	5	7	12	2.4	10	0	18	9	1	5	25	5.0
21	TERRELL, Deja	5-0	79	15.8	9-22	.409	0-0	.000	7-11	.636	12	10	22	4.4	16	1	0	6	5	3	25	5.0
33	HOLMES, Lauren	4-0	86	21.5	8-25	.320	5-16	.313	3-5	.600	6	13	19	4.8	8	0	4	3	1	7	24	6.0
12	POLAND, Jada	5-3	111	22.2	8-18	.444	1-3	.333	3-4	.750	8	19	27	5.4	12	1	3	8	3	3	20	4.0
02	GOODHART, Grace	5-2	83	16.6	8-20	.400	3-9	.333	1-4	.250	0	8	8	1.6	5	0	5	3	0	2	20	4.0
03	SMITH, Brittany	5-5	138	27.6	8-29	.276	1-5	.200	2-8	.250	2	6	8	1.6	11	0	19	10	0	4	19	3.8
13	SHILLOW, Orianna	1-0	8	8.0	0-3	.000	0-3	.000	0-0	.000	0	0	0	0.0	0	0	1	1	1	0	0	0.0
	Team										7	12	19					1				
	Total	5	1002		120-291	.412	32-76	.421	56-86	.651	62	114	176	35.2	99	2	61	65	17	35	328	65.6
	Opponents	5	1000		96-248	.387	24-65	.369	80-105	.762	49	123	172	34.4	95	2	47	84	18	29	296	59.2

#### 2017-18 C-USA STANDINGS (as of 2/14/18)

SCHOOL	CONF.	CPCT.	OVERALL	PĆT.
UAB	9-1	0.900	20-3	0.870
WKU	9-2	0.818	18-6	0.750
Rice	8-2	0.800	18-4	0.818
Middle Tennessee	7-4	0.636	15-9	0.625
Charlotte	6-4	0.600	10-13	0.435
Louisiana Tech	7-5	0.583	16-9	0.640
UTEP	5-5	0.500	14-9	0.609
Southern Miss	5-5	0.500	13-10	0.565
Florida Atlantic	4-6	0.400	10-11	0.476
North Texas	4-7	0.364	13-10	0.565
Old Dominion	4-7	0.364	6-19	0.240
FIU	3-8	0.273	6-18	0.250
UTSA	3-9	0.250	5-19	0.208
Marshall	1-10	0.091	7-17	0.292

## Mean Green's Record

Mean Oreen's Record
<u>In 2017-18 When</u>
Leading After First Quarter10-1
Trailing After First Quarter2-8
Tied After First Quarter1-1
Leading At The Half11-3
Trailing At the Half2-6
Tied At the Half0-1
Leading After Three Quarters 11-2
Trailing After Three Quarters0-8
Tied After Three Quarters2-0
Scoring First8-5
Opponent Scores First5-5
Takes More FG Attempts11-8
Takes Fewer FG Attempts2-2
Same FG Attempts0-0
Commit More Turnovers1-3
Commit Fewer Turnovers11-6
Turnovers Are Even1-1
Commit 15+ Turnovers4-5
Commit Less Than 15 Turnovers10-5
Force 15+ Turnovers13-6
Force Less Than 15 Turnovers0-4
More Rebounds9-3
Fewer Rebounds4-7
Fewer Rebounds4-7
Same Rebounds0-0
More Assists
Fewer Assists2-7
Same Assists1-1 More Fouls Committed7-8
Fewer Fouls Committed4-2
Fewer Fouls Committed4-2
Same Fouls Committed2-0
Shoot Higher FG%8-2
Shoot Lower FG%5-8
Shoot Same FG%0-0
Shoot Higher FT%4-3
Shoot Lower FT%8-6
Shoot Same FT%1-1
More Points In The Paint10-5
Fewer Points In The Paint2-5
Same Points In The Paint1-0
More 2nd Chance Points11-4
Fewer 2nd Chance Points2-5
Same 2nd Chance Points0-1
More Bench Points8-3
Fewer Bench Points4-6
Same Bench Points1-1
Following A Loss5-6
Following A Win7-3
In November5-1
In December4-2
In January2-6
In February2-1
In March0-0

#### 11 STRAIGHT

Terriell Bradley has scored in double figures in 11 straight games and 20 times total this season. During her the last 10 games, Bradley has averaged 21.1 points per game.

#### 3-POINT SHOOTER

In conference play, Terriell Bradley is shooting 51.7 percent (30-58) from 3-point range. UAB's Rachael Childress' 48 percent is the second-best.

Bradley is shooting 44 percent from deep for the season, which would be the second-highest but she hasn't made enough 3-pointers to qualify.

Bradley has made 43 3-pointers this season, that's 10 more than she made all of last year. She is just two 3-pointers shy from entering the top 10 for a single season in program history.

After Thursday's performance, Bradley is averaging 2.7 3-pointers per game in conference, if she keeps up that pace she'll finish the regular season with 57 3-pointers, which would be the fifth most in a single season in school history.

NORTH TEXAS Q	UICK FACTS
LOCATION	DENTON, TEXAS
FOUNDED	1890
PRESIDENTDI	R. NEAL SMATRESK
ENROLLMENT	38,121
FOUNDED	1890
ATHLETIC DIRECTOR	Wren Baker
NICKNAME	MEAN GREEN
COLORSC	GREEN AND WHITE
HOME ARENA	THE SUPER PIT
CAPACITY	9,797
FIRST YEAR OF BASKETBALL	1976
YEARS OF BASKETBALL	41
CONFERENCE	CONFERENCE USA
HEAD COACH	JALIE MITCHELL
OVERALL RECORD 36	-48 (3rd Season)
RECORD AT NORTH TEXAS36	-48 (3rd Season)
	D

#### **MEAN GREEN TEAM RECORD**

OVERALL	487-092
SUPER PIT WINS	271
C-USA RECORD	27-53
MOST CONSECUTIVE WINS	8 (00-01)
MOST CONSECUTIVE HOME WINS	. 14 (01-02)
MOST CONSECUTIVE ROAD WINS.	4 (00-01)

#### **MEAN GREEN SINGLE GAME TEAM RECORDS**

POINTS SCORED	116 (11/21/97)
FIELD GOALS45 (2)	x last vs. 12/12/92)
3PT FIELD GOALS	13 (2/8/18)
FREE THROWS	38 (11/15/98)
REBOUNDS	71 (1/20/86)
ASSISTS	33 (2/3/94)
BLOCKS	10 (2x last 11/29/88)
STEALS	24 (3x last 2/27/00)

#### **MEAN GREEN SINGLE GAME INDV. RECORDS**

Points42, J. Johnston, 12/16/81
FIELD GOALS18, A. TOLIVER, 2/17/77
3FGs
FREE THROWS 16 (2 PEOPLE)
FT ATTEMPTS.21, J. JOHNSTON 12/16/81
REBOUNDS26, B. SAMPEY, 11/10/79
Assists 14, D. Taylor, 2/3/94
BLOCKS8, C. CAMPBELL, 2/18/86
STEALS

#### **CURRENT TEAM STREAKS**

WINS	.2
HOME WINS	.0
AWAY WINS	.2
NEUTRAL WINS	.2
C-USA WINS	.2
LOSSES	.0
HOME LOSSES	.2
AWAY LOSSES	.0
NEUTRAL LOSSES	.0
NON-CONFERENCE WINS	.2
NON-CONFERENCE LOSSES	.0

#### THE MEAN GREEN

ALL NORTH TEXAS ATHLETIC TEAMS ARE REFERRED TO AS "NORTH TEXAS" OR "UNT" AND THE "MEAN GREEN." DO NOT USE THE TERMS "NORTH TEXAS STATE," OR "EAGLES", TO DESCRIBE OUR TEAM.

#### **CAREER STARTS**

Terriell Bradley	<b>52</b>
Micayla Buckner	
Brittany Smith	19
Lauren Holmes	17
Trena Mims	17
Grace Goodhart	14
Jada Poland	3
Orianna Shillow	3

#### **LEADS / DEFICITS**

Largest Lead In Win
48, vs. FIU 2/8/18
Largest Lead In Loss
11, (2x) vs. K-State & at UIC
Largest Deficit In Win
14, at FAU 2/10/18
Lagest Deficit In Loss
22, (2x) at UAB & vs. WKU

#### **BENCH**

Against FIU and FAU, the Mean Green's bench outscored their opponents' bench by a combined score of 65-19.

BENCH LEADERS IN FLORIDA LAUREN HOLMES: 23 PTS ADRIANNA HENDERSON: 18 PTS DEJA TERRELL: 17 PTS

#### **5 MINS OR LONGER**

North Texas has held a team scoreless for five minutes or longer 14 different times this season, they held FIU scoreless for 5+ minutes twice and FAU for exactly five minutes once.

Streaks & Trends

#### **LAUREN'S BACK?**

North Texas freshman guard Lauren Holmes had her best conference game of the year on Saturday at FAU. Holmes scored a C-USA high 18 points and had a C-USA high nine rebounds.

Holmes, who entered conference averaging 12 ppg had been held under 10 points over her last seven games played and didn't have more than five rebounds in a game during that stretch either.

#### **KEEP SHOOTING LAUREN**

Lauren Holmes took 12 field goal attempts at FAU. It was the most she's had in eight games played. When she attempts 12 or more shots the Mean Green are 7-2.

#### **FIRST QUARTER**

North Texas beat FAU after trailing by nine points at the end of the first quarter. It was just the second time this season the Mean Green won a game that they were trailing in after one quarter. The first time was versus Charlotte on Jan. 13.

The Mean Green are now 2-8 in games when trailing after one quarter and 10-1 in games when leading after one quarter. The one loss came on Nov. 19 versus K-State in a 1-point loss.

#### 15+

North Texas forces a C-USA leading 19.74 turnovers per game. In all 13 of the Mean Green's wins this year they've forced 15+ turnovers. They are 0-4 when they don't force at least 15 turnovers

#### ON A ROLL

Sophomore Adrianna Henderson has had her three highest scoring outings of the year in the last three games. She's averaged 11.3 ppg over the last three games. That's the second-highest on the team. In the 20 games prior, Henderson was averaging 3.3 ppg. She's almost scored more points in the last three games (34 pts) than she scored in the 12 non-conference games combined (38 pts, 3.5 ppg).

#### **FRESHMAN 15**

UNT freshman Deja Terrell scored a season-high 15 points on Dec. 30. All three Mean Green freshmen have now scored 15 or more points in a game this season. UNT hasn't had that many freshmenscore 15+ in a single season in the last 12 years.

#### **40 OR FEWER**

North Texas has held three teams this season to 40 or fewer points. Under third year head coach Jalie Mitchell, UNT has held five teams to 40 or fewer. In the 1,162 games prior to Mitchell's arrival, UNT had only accomplished that six times.

#### **50 OR FEWER**

North Texas has held 10 teams to 50 or fewer points this year. They held just one team to 50 or fewer points last year. The 10 times is the most times in a single season in program history, beating the 2011-12 team's record of eight.

#### **OVERTIME WARRIORS**

The Mean Green are riding a five-game overtime winning streak. All five of those overtime wins came in the 2017 calendar year and were all away from their home arena, The Super Pit. North Texas only had three overtime wins away from the Super Pit in the program's 39-year history prior to last year. North Texas is 11-26 all-time in overtime games. Five of those 11 wins came in 2017.

#### **AD's CAREER HIGH**

Sophomore Adrianna Henderson scored a career-high 16 points at UTSA on Feb. 2 in just 20 minutes on 6-of-10 shooting. She's scored 26 points in the last two games combined.

## **CAREER STATS**

KU/UNT UNT 833 REBS 320 249 ASTS 143 105 3FGs 101 76

a career-high
32 points at FIU
18.8 ppg
in non-conf.

134 rebs this season is a season-high

21.3 ppg in C-USA

Went 9-10
from deep on
Feb. 8 at FIU
and made
nine in a row
and is now
shooting
51.7% from deep

- \* Preseason All-Conference
- \* 14 20+ pts games this season
- \* In just under two years she's made the 10th most FTs in school history

# TERRIELLBRADLEY

#PRIDE

ifan Greiein

R-JR // Guard // New Orleans, LA.

23

#### **NCAA LEADERS**

All games through 2/14/18 **SCORING** 

T50. Terriell Bradley 18.9 PPG

#### **STEALS PER GAME**

T81. Lauren Holmes 2.38 SPG

#### **LEADERS IN C-USA**

All games through 2/14/18

#### **SCORING**

3. Terriell Bradley 18.9 PPG

38. Lauren Holmes 9.4 PPG

#### **REBOUNDS**

21. Terriell Bradley 5.8 RPG

24. Micayla Buckner 5.6 RPG

33. Lauren Holmes 4.9 RPG

#### **ASSISTS**

7. Brittany Smith 3.5 APG

T25. Trena Mims 2.2 APG

T25. Terriell Bradley 2.2 APG

#### **BLOCKS**

7. Micayla Buckner 1.2 BPG

16. Deja Terrell .8 BPG

#### **STEALS**

3. Lauren Holmes 2.4 SPG

13. Terriell Bradley 1.7 SPG

#### **MINUTES**

6. Terriell Bradley 34.5 MPG

#### **LEADERS IN C-USA**

C-USA games only through 2/14/18

#### **SCORING**

3. Terriell Bradley 21.3 PPG

#### **REBOUNDS**

14. Terriell Bradley 6.2 RPG

35. Micayla Buckner 4.5 RPG

#### **ASSISTS**

6. Brittany Smith 4.1 APG

25. Trena Mims 2.2 APG

#### **BLOCKS**

10. Deja Terrell 1.0 BPG

14. Micayla Buckner 0.8 BPG

17. Terriell Bradley 0.6 BPG

#### **STEALS**

4. Lauren Holmes 2.0 SPG

#### **MINUTES**

4. Terriell Bradley 35.6 SPG

#### **DEJA'S 3RD OUARTER**

UNT broke away from FAU on Saturday due to a 14-0 run by the Mean Green to start the third quarter. During that third quarter run, freshman Deja Terrell was the spark and had five points and three rebounds in the first five minutes of the quarter. She finished the game with 11 points and a season-high nine rebounds.

#### **5 GAME WINNING STREAK**

Last season North Texas won five consecutive games from Feb. 4 to Feb. 18. It was the longest winning streak since the 2012-13 season. The Mean Green haven't won six games in a row since 2002. During the five game winning streak, North Texas won three consecutive road games, which is the longest road winning streak since 2002.

#### **COACH'S BIRTHDAY**

Thursday's game versus Southern Miss is head coach Jalie Mitchell's birthday. It is the first time the Mean Green have played on coach's birthday.

#### **1,000 POINTS**

When including her freshman season at Kansas, Terriell Bradley scored her 1,000th career point on Thursday at FIU in the second quarter on a 3-pointer.

#### **NOVEMBER TO REMEMBER**

North Texas won five games before the month of December for only the second time in program history since 1981. The Mean Green fell one win shy of tying the program record for most wins before the month of January. In 2005-06, UNT started the year 10-2.

#### **7 MIN SHUTOUT**

North Texas held Coastal Carolina scoreless for the first seven minutes and 30 seconds of their game on Nov 23rd

#### **FRESHMAN OF THE WEEK**

Lauren Holmes has been named ConferenceUSA's Freshman of the Week three times this year. She earned her first honor on Dec. 11, again on Jan. 2. and most recently on Feb. 12

#### **ACTIVE TEAM LEADERS**

(UNT Stats Only)

#### **POINTS**

FOIIII	
1. Terriell Bradley	833
2. Micayla Buckner	306
3. Tyara Warren^	233
4. Lauren Holmes	198
5. Grace Goodhart	191
REBOUNDS	
1. Terriell Bradley	249
2. Micayla Buckner	219
3. Jada Poland	134
4. Tosin Mabodu <sup>^</sup>	115
5. Lauren Holmes	103
ASSISTS	
1. Terriell Bradley	105
2. Brittany Smith	74
3. Grace Goodhart	54
4. Trena Mims	50
5. Tyara Warren^	35
3FGs	
1. Terriell Bradley	76
2. Grace Goodhart	35
3. Lauren Holmes	33
4. Tyara Warren^	17
5. Adrianna Henderson	16

^indicates out with season or career ending injury

#### ATHLETIC FAMILY

Freshman Deja Terrell is the daughter of former NFL veteran David Terrell who was a safety for the Washington Redskins and Oakland Raiders. Deja Terrell's mother, Kiana Taylor-Terrell is one of the greatest UTEP women's basketball players in program history. When she graduated in 1998 she was second in program history in scoring (1,134) and second in rebounds (676). Deja Terrell was also a two-time all-district volleyball player at Life Oak Cliff High School in Dallas

## FRESHMEN WITH A BIGGER ROLE

North Texas freshmen Lauren Holmes, Trena Mims and Deja Terrell have scored this season 198, 131 and 94 points, respectively. Last season, Adrianna Henderson led all Mean Green freshmen in scoring at the end of the year with 67 total points.

#### 1 THROUGH 4

Mean Green redshirt junior Terriell Bradley played the 1-4 positions last year and still does that this year.

#### POST

Mean Green redshirt junior Terriell Bradley played a few minutes at the five at UTSA on Feb. 2. Bradley finished the game with nine rebounds.

#### **GETTING IN SHAPE**

Redshirt junior post Micayla Buckner lost considerable weight this offseason and has made it a point of emphasis to run the court better, shoot the ball and be an all-conference player. The 6-4 post began her 2017-18 campaign with a career-high 12 points on 6-of-8 shooting. Her previous high was 10 points, which she accomplished twice last season. She then scored 20 points versus Texas A&M International in UNT's second game of the year. She then recorded her first career double-double in their sixth game of the vear.

#### **OVERCOMING**

Mean Green redshirt junior Terriell Bradley was born with scoliosis. It hasn't affected her much on the court with exception of one game in 2016 when she could barely walk the night before. Despite struggling to walk, Bradley went on to score 17 points in the game at Arizona and led the team to the road victory.

#### 2017

In the 2017 calendar year UNT posted a 18-13 record. In 2016 UNT was 9-22.

#### PRESEASON ALL-CONFERENCE

Redshirt junior Terriell Bradley was voted by the C-USA coaches to the eight-player preseason all-conference team. She is the first North Texas women's basketball player to earn a preseason all-conference nod since 2011 when the Mean Green played in the Sun Belt.

#### **EARLY SIGNEES**

North Texas signed two Texas products in the early signing period. The Mean Green have added Jasmyne Robinson of Arlington Bowie High School and Charlene Shepherd of Shoemaker High School in Killeen, Texas. Robinson is a 5-foot-8 guard who is a tremendous shooter. She recently scored her 1,000th career point and was named as the district MVP her sophomore season. Shepherd is a forward who can stretch the court as a shooter. She's been named all district in both basketball and volleyball.

#### **DOUBLE-DOUBLES**

With Terriell Bradley's double-double at Indiana, North Texas has had three different players record a double-double this season, which is how many they had all of last year.

# **DOUBLE-DOUBLE COUNT**LAUREN HOLMES:

20 pts, 12 rebs (11/10)

**MICAYLA, BUCKNER:** 

10 pts, 11 rebs (11/29)

**TERRIELL BRADLEY:** 

22 pts, 10 rebs (12/5)

**LAUREN HOLMES:** 

19 pts, 13 rebs (12/30)

**MICAYLA BUCKNER:** 

10 pts, 12 rebs (1/3)

#### **NEW PGs**

The point guard position is very important to head coach Jalie Mitchell. She begins the 2017-18 season with two new point guards in freshman Trena Mims and JC transfer Brittany Smith. Last year's point guards, Kelsey Criner graduated and now-sophomore Adrianna Henderson has moved to off the ball guard but can take the ball up the court to initiatethe offense as can Terriell Bradley.



## 2017 ARKANSAS FEMALE PREP ATHLETE OF THE YEAR

3.9 HIGH SCHOOL G.P.A.

**WORKED TWO JOBS** 

## NINE HIGH SCHOOL STATE TITLES

2X BASKETBALL STATE CHAMPS, 2016 & 2017 **VOLLEYBALL STATE CHAMPS, 2017** 

2X TEAM TRACK&FIELD STATE CHAMPS, 2015, 2017

4 INDIVIDUAL TRACK&FIELD STATE CHAMPS

- 100-M STATE CHAMP
- TRIPLE JUMP STATE CHAMP
- LONG JUMP STATE CHAMP 4X100 RELAY STATE CHAMP

## JALIE MITCHELL HEAD COACH



Jalie Mitchell begins her third season as head coach of the North Texas women's basketball team. The Mean Green have seen improvement in each of her first two seasons. She enters her third season with the most road wins and second-most total wins in program history by a coach with two full seasons under their belt.

In her first season in 2015-16, North Texas more than doubled its win total from the previous season and beat the No. 17 ranked Oklahoma Sooners in Oklahoma for their first win of the year. It was the first time a Mean Green team had beaten a ranked opponent in program history. They proceeded to post an 11-19 record and win five regular season conference games and reach the second-round of the C-USA Tournament.

In 2016-17, the Mean Green improved on their overall record by a game and set program records and firsts. They won eight C-USA games, the most since joining the conference in the 2013-14 season. They defeated UTEP in El Paso for the first time in program history and they reached the quarterfinals of the C-USA Championship for the first time as well. North Texas' three-game road winning streak in February of 2017 was its longest road winning streak since the 2001-02 season when Mitchell was a senior at North Texas and its overall five game winning streak in February was the longest since the 2012-13 season.

When hired, Mitchell described North Texas as her dream job. The 2002 Mean Green graduate is the program's greatest player and boasts numerous records as a four-year letter winner. She is the program's all-time leading scorer with 1,764 points and tops the list of career free throws made and attempted. In 2002, Mitchell was named Sun Belt Conference Player of the Year when she averaged 19.4 points per game.

She earned all-conference honors all four years at North Texas and was a part of the winningest senior class in program history, compiling a 77-39 record -- including a 42-4 mark at the Super Pit -- and making back-to-back WNIT appearances in 2001 and 2002. Mitchell's No. 44 is one of two women's basketball numbers that has been retired by the Mean Green and her spectacular playing career culminated in 2007 when she was inducted into the North Texas Athletic Hall of Fame. Under Mitchell, North Texas has had a noticeable increase in offense and defense. In her first season, the Mean Green improved their field goal percentage by 7.23 percent — the largest improvement in the country. It was also the sixth-highest shooting percentage in North Texas history. In total, the Mean Green averaged nearly 10 more points per game in 2015-16 than the year before. In 2016-17, North Texas held conference opponents to 62.9 points per game and typically held the opposition's leading scorer to 10 or more points below their season average. Prior to becoming the Mean Green's head coach, Mitchell had two stints as an assistant in Denton. Most recently under then head coach Karen Aston for the 2011-12 campaign. In that campaign, the team went 15-16.

When Aston left the Mean Green to coach the University of Texas in 2012, Mitchell followed. In her three seasons at Texas, the team combined for a 60-41 overall record. The Longhorns made the NCAA Tournament field the last two seasons, including a Sweet 16 appearance in 2015 -- their first since 2008. Mitchell began her collegiate coaching career in 2008 as an assistant coach with the Mean Green under Shanice Stephens. She spent two seasons at North Texas under Stephens before taking on the same position at UNC-Wilmington for the 2010-11 season. Mitchell helped the Seahawks finish with a 24-9 record and reach the second round of the WNIT, both program bests. In addition to the North Texas Athletics Hall of Fame, Mitchell was inducted into the Duncanville ISD Athletic Hall of Honor in October of 2015.

#### **Mitchell Quick Facts**

Age: 36

Alma Mater: North Texas '02

UNT Record: 36-48 (Third season)

All-Time Record: 36-48 (Third season)

Non-Conference: 17-16

C-USA Record: 19-32

Home Record: 19-20

Away Record: 13-24

Neutral Record: 4-4

Overtime Record: 5-2

vs. Power-Five: 2-4

## North Texas All-Time Coaching Wins

Tina Slinker241	l
Judy Nelson66	ò
Cherri Rapp43	ì
Jalie Mitchell36	5
Denise Smith33	3
Mike Petersen28	,
Shanice Stephens25	į
Karen Aston15	j

#### **Mitchell Coaching Experience**

2015- North Texas Head Coach 2012-15 Texas Asst. Coach 2011-12 North Texas Asst. Coach 2010-11 UNC-Wilmington Asst. Coach 2008-10 North Texas Asst. Coach

#### Mitchell Playing Experience 1998-2002 North Texas

- \* Mean Green's all-time leading scorer
- \* Four-year all-conference player
- \* Winningest senior class in program history
- \* 2002 Sun Belt Conference Player of the Year
- \* Back-to-Back WNIT appearances (2001-02)

#### **Career Accolades**

- \* Had her number (44) retired at North Texas
- \* Was inducted into the North Texas Athletics Hall of Fame in 2007
- \* Was inducted into the Duncanville ISD Athletic Hall of Honor in October of 2015

## ROSTER

No.	Name	Pos.	Ht.	Class	Hometown	Previous School
0	Callie Owens^	Guard	5-10	SO	Plano, TX	Pacific
1	Tyara Warren	Guard	5-9	RS JR	Plano, TX	West Virginia University
2	Grace Goodhart	Guard	5-9	JR	Sunnyvale, TX	Loyola University Chicago
3	Brittany Smith	Point Guard	5-6	JR	Houston, TX	South Plains College
10	Adrianna Henderson	Guard	5-8	SO	Topeka, KS	Topeka High School
12	Jada Poland	Forward	6-0	SO	St. Louis, MO	Ft. Zumwalt West High School
13	Orianna Shillow	Guard	5-8	JR	Round Rock, TX	Stony Point High School
15	Hannah Hopkins	Post	6-3	SO	Humble, TX	Atascocita High School
21	Deja Terrell	Forward	6-1	FR	Oak Cliff, TX	Life Oak Cliff High School
23	Terriell Bradley	Guard	5-10	RS JR	New Orleans, LA	University of Kansas
24	Trena Mims	Point Guard	5-5	FR	Muskogee, OK	Muskogee High School
30	Tosin Mabodu	Post	6-1	SR	Chicago, IL	Murray State College
33	Lauren Holmes	Guard	5-9	FR	Fayetteville, AR	Fayetteville High School
34	Micayla Buckner	Post	6-4	RS JR	Garland, TX	Collin College
41	Madison Townley	Forward	6-0	SO	Duncanville, TX	Duncanville High School

Head Coach: Jalie Mitchell (3rd season)

Associate Head Coach: Bobby Brasel (3rd season)

Assistant Coaches: Carlos Knox (1st season), Kasondra Foreman (3rd season)

^ Redshirting

#### PRONUNCIATION GUIDE

Callie Owens cal-EE Tyara Warren ty-air-uh Adrianna Hederson a-dre-AHN-nuh

Iada Poland jay-duh

Orianna Shillow or-ee-ahn-nuh shy-low Deja Terrell dae-juh ter-rel Terriell Bradley ter-ree-el Micayla Buckner mih-kay-luh Ialie Mitchell jay-lee

**Bobby Brasel** braz-el (rhymes with razzle)

#### PROJECTED MEAN GREEN STARTING LINEUP



**SMITH** PG, 5-6, JR Houston, TX South Plains College PPG: 5.4

**RPG: 2.8 APG: 3.5** 

Starts: 19 **#GMG #PRIDE** 



<u>TRENA</u> MIMS PG, 5-5, FR Muskogee, OK Muskogee HS **PPG: 5.7** 

**RPG: 2.7 APG: 2.2** Starts: 17



G, 5-9, JR Sunnyvale, TX Loyola Univ. Chicago PPG: 5.5

**GOODHART** 

**RPG: 1.7** 3FG%: 29.6 Starts: 13



**BRADLEY** G/F, 5-10, R-JR New Orleans, LA Univ. of Kansas PPG: 18.9

**RPG: 5.8** 3FG%: 44

Starts: 52

**MICAYLA BUCKNER** P, 6-4, R-JR Garland, TX Collin College PPG: 7.5 **RPG: 5.6 BPG: 1.2** 

Starts: 29

@MeanGreenWBB VOF





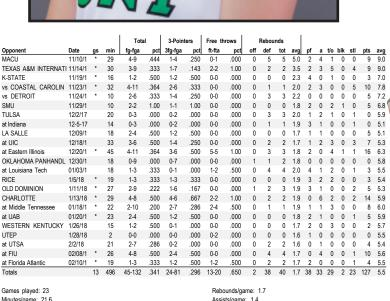
## **GRACE GOODHART**

5-9, JR. GUARD, SUNNYVALE, TX LOYOLA UNIV. CHICAGO SUNNYVALE HIGH SCHOOL

#### 2017-18 SEASON HIGHS UNT CAREER HIGHS

PTS: 16 (at E. Illinois, 12/20/17) PTS: 16 (at E. Illinois, 12/20/17) REBS: 5 (vs. MACU, 11/10/17) REBS: 5 (vs. MACU, 11/10/17) ASTS: 6 (vs. Charlotte, 1/14/18) ASTS: 6 (vs. Charlotte, 1/14/18) STLS: 5 (vs. Coastal Carolina (11/23/17) STLS: 5 (vs. Coastal Carolina (11/23/17)

3FGs: 4 (vs. Charlotte, 1/14/18) 3FGs: 4 (vs. Charlotte, 1/14/18)



Games played: 23 Minutes/game: 21.6 Points/game: 5.5 FG Pct: 34.1 3FG Pct: 29.6 FT Pct: 65.0

Rebounds/game: 1.7 Assists/game: 1.4 Turnovers/game: 1.3 Assist/turnover ratio: 1.1 Steals/game: 1.0 Blocks/game: 0.1



- Nickname: "GG" or "Double G"
- Played her freshman season at Loyola Univ. Chicago
- Younger brother
   "Cash" plays football
   at Princeton
   Enjoys country music
- Favorite muscian is
  Chris Young
- Her dog's name is "Dirk" and is named after Dirk Nowitzski
- Named the Texas
  State 3A Championship MVP after leading Sunnyvale High
  School to a state title
  in 2014-15.

			Total		3-Point	t	F-Throw	/s		Rebo	unds								Scori	ng
Season	gp-gs	min/avg	fg-fga	pct	fg-fga	pct	ft-fta	pct	off	def	tot	avg	pf	fo	ast	to	blk	stl	pts	avg
2016-17	28-1	318/11.4	21-101	.208	11-56	.196	11-20	.550	2	20	22	0.8	32	0	21	19	1	6	64	2.3
2017-18	23-13	496/21.6	45-132	.341	24-81	.296	13-20	.650	2	38	40	1.7	38	0	33	29	2	23	127	5.5
TOTAL	51-14	814/16.0	66-233	.283	35-137	.255	24-40	.600	4	58	62	1.2	70	0	54	48	3	29	191	3.7





## **BRITTANY SMITH**


5-6, JR. POINT GUARD, HOUSTON, TX SOUTH PLAINS COLLEGE SPRING HIGH SCHOOL

#### 2017-18 SEASON HIGHS UNT CAREER HIGHS

PTS: **12** (2x, last vs. UTEP, 1/28/18) PTS: **12** (2x, last vs. UTEP, 1/28/18) REBS: **10** (at E. Illinois, 12/20/17)

ASTS: **10** (at FIU, 2/9/18) ASTS: **10** (at FIU, 2/9/18)

STLS: **3** (vs. Charlotte, 1/14/18) STLS: **3** (vs. Charlotte, 1/14/18) 3FGS: **2** (2x, last vs. ODU, 1/11/18) 3FGS: **2** (2x, last vs. ODU, 1/11/18)



38-112 .339 10-29

Games played: 21 Minutes/game: 28.8 Points/game: 5.4 FG Pct: 33.9 3FG Pct: 34.5 FT Pct: 58.7

Totals

Rebounds/game: 2.8 Assists/game: 3.5 Turnovers/game: 2.4 Assist/turnover ratio: 1.5 Steals/game: 1.0 Blocks/game: 0.1

# BIO BLAST 2017 Western Junior College Conference Defensive Player of the Year

Had 15 assists on
Feb. 23, 2017 against
Clarendon College,
which was a SPC program record
Scored a JC career-high 22 points
vs. Midland College
on Feb. 2, 2017
Led the Lady Texans to the second
round of the 32-team
NJCAA Tournament

and a 28-6 record

			Total		3-Point	:	F-Throw	/S		Rebo	unds								Scori	ng
Season	gp-gs	min/avg	fg-fga	pct	fg-fga	pct	ft-fta	pct	off	def	tot	avg	pf	fo	ast	to	blk	stl	pts	avg
2017-18	21-19	605/28.8	38-112	.339	10-29	.345	27-46	.587	13	46	59	2.8	54	2	74	50	3	21	113	5.4
TOTAL	21-19	605/28.8	38-112	.339	10-29	.345	27-46	.587	13	46	59	2.8	54	2	74	50	3	21	113	5.4



## **ADRIANNA HENDERSON** 5-8, SOPH. GUARD, TOPEKA, KS. TOPEKA HIGH SCHOOL

#### 2017-18 SEASON HIGHS

PTS: **16** (at UTSA, 2/2/18) REBS: **5** (3X last at FIU, 2/8/18)

ASTS: 2 (at Middle Tenn, 1/18/18) ASTS: 4 (2x, last at S. Miss, 2/25/17)

STLS: **3** (at FIU. 2/9/18) 3FGs: **2** (at UTSA. 2/2/18) **UNT CAREER HIGHS** 

PTS: **16** (at UTSA, 2/2/18) REBS: **5** (3X last at FIU, 2/8/18)

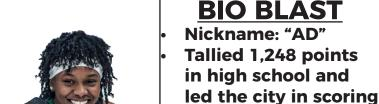
STLS: 3 (at FIU. 2/9/18)

3FGS: **2** (2x. last at UTSA, 2/2/18)

				Total		3-Point	ers	Free th	rows	- 1	Rebou	nds								
Opponent	Date	gs	min	fg-fga	pct	3fg-fga	pct	ft-fta	pct	off	def	tot	avg	pf	а	t/o	blk	stl	pts	avg
MACU	11/10/1		9	0-1	.000	0-0	.000	0-0	.000	0	1	1	1.0	1	0	1	1	1	0	0.0
TEXAS A&M INTERNATI	11/14/1		13	1-3	.333	0-1	.000	1-2	.500	1	2	3	2.0	1	0	1	0	0	3	1.5
K-STATE	11/19/1		20	2-5	.400	1-2	.500	0-0	.000	0	1	1	1.7	5	1	3	0	1	5	2.7
vs COASTAL CAROLIN	11/23/1		5	0-0	.000	0-0	.000	0-0	.000	0	1	1	1.5	1	1	2	0	0	0	2.0
vs DETROIT	11/24/1		22	4-11	.364	0-2	.000	1-1	1.00	2	2	4	2.0	3	0	2	0	1	9	3.4
SMU	11/29/1		7	1-3	.333	1-3	.333	0-0	.000	0	1	1	1.8	0	0	1	0	1	3	3.3
TULSA	12/2/17		15	0-1	.000	0-1	.000	1-2	.500	3	2	5	2.3	2	1	1	0	0	1	3.0
at Indiana	12-5-17		16	2-2	1.00	1-1	1.00	2-2	1.00	0	1	1	2.1	2	1	2	0	1	7	3.5
LA SALLE	12/09/1		18	0-4	.000	0-0	.000	4-4	1.00	4	1	5	2.4	1	0	0	0	2	4	3.6
at UIC	12/18/1		2	0-0	.000	0-0	.000	0-0	.000	0	0	0	2.2	0	0	0	0	0	0	3.2
at Eastern Illinois	12/20/1		dnp	-	-	-	-	-	-	-	-	-	-	-	-	-	-	-	-	- 1
OKLAHOMA PANHANDL	12/30/1		19	2-4	.500	1-1	1.00	1-2	.500	0	0	0	2.0	1	0	0	0	1	6	3.5
at Louisiana Tech	01/03/1		6	1-2	.500	1-1	1.00	0-0	.000	1	1	2	2.0	2	0	2	0	0	3	3.4
RICE	1/5/18		9	1-3	.333	0-1	.000	0-0	.000	1	3	4	2.2	0	0	0	0	0	2	3.3
OLD DOMINION	1/11/18		15	2-5	.400	1-4	.250	2-2	1.00	1	1	2	2.1	1	0	3	0	2	7	3.6
CHARLOTTE	1/13/18		9	2-2	1.00	0-0	.000	0-0	.000	0	0	0	2.0	0	1	0	0	0	4	3.6
at Middle Tennessee	01/18/1		16	1-2	.500	0-0	.000	0-0	.000	0	1	- 1	1.9	2	2	1	0	1	2	3.5
at UAB	01/20/1		12	0-3	.000	0-2	.000	2-4	.500	0	0	0	1.8	2	0	1	0	0	2	3.4
WESTERN KENTUCKY	1/26/18		12	1-6	.167	0-3	.000	2-2	1.00	0	1	- 1	1.8	2	0	4	0	0	4	3.4
UTEP	1/28/18		6	0-1	.000	0-0	.000	0-0	.000	0	0	0	1.7	1	0	1	0	0	0	3.3
at UTSA	2/2/18		20	6-10	.600	2-3	.667	2-3	.667	2	1	3	1.8	3	0	0	0	1	16	3.9
at FIU	02/08/1		19	5-7	.714	0-1	.000	0-1	.000	2	3	5	1.9	3	2	0	0	3	10	4.2
at Florida Atlantic	02/10/1		21	3-6	.500	1-2	.500	1-2	.500	0	2	2	1.9	0	0	0	0	0	8	4.4
Totals		0	291	34-81	.420	9-28	.321	19-27	.704	17	25	42	1.9	33	9	25	1	15	96	4.4

Minutes/game: 13.2 Points/game: 4.4 3FG Pct: 32.1 FT Pct: 70.4

Rebounds/game: 1.9 Assists/game: 0.4 Turnovers/game: 1.1 Assist/turnover ratio: 0.4 Steals/game: 0.7 Blocks/game: 0.0



and as a senior (21.6) **Four-time All-Topeka Honoree** 

as a junior (22.1 ppg)

**Right-handed but** prefers finishing with her left

Has nine sisters and Adrianna is the only one whose last name doesn't end in the letter "L"



			Total		3-Point	:	F-Throw	rs		Rebo	unds								Scori	ng
Season	gp-gs	min/avg	fg-fga	pct	fg-fga	pct	ft-fta	pct	off	def	tot	avg	pf	fo	ast	to	blk	stl	pts	avg
2016-17	18-0	177/9.8	21-45	.467	7-11	.636	18-24	.750	4	12	16	0.9	19	0	21	32	2	10	67	3.7
2017-18	22-0	291/13.2	34-81	.420	9-28	.321	19-27	.704	17	25	42	1.9	33	1	9	25	1	15	96	4.4
TOTAL	40-0	468/11.7	55-126	.437	16-39	.410	37-51	.725	21	37	58	1.5	52	1	30	57	3	25	163	4.1

## JADA POLAND 6-0, SOPH. FORWARD, ST. LOUIS, MO FT. ZUMWALT WEST HIGH SCHOOL

#### **2017-18 SEASON HIGHS**

PTS: **8** (vs. MACU, 11/10/17) REBS: **10** (vs. WKU, 1/26/18)

ASTS: **2** (vs. TAMIU, 11/14/17) STLS: **3** (2x. last vs. Coastal Carolina.

11/23/17)

BLKS: 2 (2x, last vs. UTSA, 2/2/18)

#### **UNT CAREER HIGHS**

PTS: **8** (2x, last vs. MACU, 11/10/17) REBS: **10**(2x, last vs. WKU, 1/26/18)

ASTS: **2** (vs. TAMIU, 11/14/17) STLS: **4** (vs. Marshall, 3/5/17)

BLKS: **2** (2x, last vs. UTSA, 2/2/18)

## **BIO BLAST**

The all-time leading scorer at Ft. Zumwalt west High School with more than 1,400 points

Set her high school program record with 40 points vs. Metro High

**Close friends with** 

freshman Deja Terrell
The team's trip to
Daytona Beach, FL.
was her first time
ever seeing the ocean
Voted most funny
and best dancer on
the team

Made her first career start on Jan. 26 vs. WKU

				Tota	1	3-Point	ters	Free th	rows		Rebou	nds								
Opponent	Date	gs	min	fg-fga	pct	3fg-fga	pct	ft-fta	pct	off	def	tot	avg	pf	а	t/o	blk	stl	pts	avg
MACU	11/10/1		17	4-6	.667	0-1	.000	0-0	.000	1	3	4	4.0	1	0	2	2	1	8	8.0
TEXAS A&M INTERNAT	1 11/14/1		26	0-2	.000	0-0	.000	1-2	.500	2	6	8	6.0	3	2	0	1	3	1	4.5
K-STATE	11/19/1		22	1-2	.500	0-0	.000	0-0	.000	0	8	8	6.7	3	0	1	0	0	2	3.7
vs COASTAL CAROLIN	11/23/1		19	1-2	.500	0-0	.000	0-0	.000	0	1	1	5.3	1	0	2	1	3	2	3.3
vs DETROIT	11/24/1		16	0-4	.000	0-0	.000	0-2	.000	3	1	4	5.0	4	0	2	0	0	0	2.6
SMU	11/29/1		12	0-2	.000	0-0	.000	0-0	.000	1	2	3	4.7	2	0	1	0	0	0	2.2
TULSA	12/2/17		13	0-1	.000	0-0	.000	1-2	.500	1	3	4	4.6	3	0	2	0	0	1	2.0
at Indiana	12-5-17		6	0-1	.000	0-0	.000	1-2	.500	1	3	4	4.5	2	1	0	0	0	1	1.9
LA SALLE	12/09/1		7	0-2	.000	0-0	.000	3-4	.750	0	3	3	4.3	1	0	0	0	0	3	2.0
at UIC	12/18/1		5	0-2	.000	0-1	.000	0-0	.000	2	1	3	4.2	2	0	0	0	0	0	1.8
at Eastern Illinois	12/20/1		9	1-1	1.00	0-0	.000	0-0	.000	0	0	0	3.8	2	1	0	1	0	2	1.8
OKLAHOMA PANHANDL	12/30/1		10	1-2	.500	0-0	.000	1-2	.500	0	0	0	3.5	2	0	1	0	0	3	1.9
at Louisiana Tech	01/03/1		1	0-0	.000	0-0	.000	0-0	.000	0	0	0	3.2	0	0	0	0	0	0	1.8
RICE	1/5/18		3	0-0	.000	0-0	.000	1-2	.500	1	0	1	3.1	0	0	0	0	0	1	1.7
OLD DOMINION	1/11/18		10	0-1	.000	0-0	.000	5-10	.500	2	3	5	3.2	4	0	0	0	1	5	1.9
CHARLOTTE	1/13/18		10	1-2	.500	0-0	.000	0-0	.000	0	1	1	3.1	2	1	0	0	1	2	1.9
at Middle Tennessee	01/18/1		16	1-2	.500	1-1	1.00	0-0	.000	0	2	2	3.0	2	0	0	0	1	3	2.0
at UAB	01/20/1		14	0-0	.000	0-0	.000	0-2	.000	1	1	2	2.9	4	0	2	0	0	0	1.9
WESTERN KENTUCKY	1/26/18	*	34	2-5	.400	0-0	.000	0-0	.000	2	8	10	3.3	3	0	1	0	0	4	2.0
UTEP	1/28/18	*	33	3-4	.750	0-1	.000	1-2	.500	1	5	6	3.5	0	1	3	1	1	7	2.3
at UTSA	2/2/18	*	18	1-1	1.00	0-0	.000	0-0	.000	3	3	6	3.6	5	0	1	2	1	2	2.2
at FIU	02/08/1		13	2-6	.333	1-2	.500	2-2	1.00	2	2	4	3.6	1	1	1	0	0	7	2.5
at Florida Atlantic	02/10/1		13	0-2	.000	0-0	.000	0-0	.000	0	1	1	3.5	3	1	2	0	1	0	2.3
Totals		3	327	18-50	.360	2-6	.333	16-32	.500	23	57	80	3.5	50	8	21	8	13	54	2.3

Games played: 23 Minutes/game: 14.2 Points/game: 2.3 FG Pct: 36.0 3FG Pct: 33.3 FT Pct: 50.0

Rebounds/game: 3.5 Assists/game: 0.3 Turnovers/game: 0.9 Assist/turnover ratio: 0.4 Steals/game: 0.6 Blocks/game: 0.3

			Total		3-Point		F-Throw	rs		Rebo	ounds								Scori	ng
Season	gp-gs	min/avg	fg-fga	pct	fg-fga	pct	ft-fta	pct	off	def	tot	avg	pf	fo	ast	to	blk	stl	pts	avg
2016-17	20-0	178/8.9	9-29	.310	0-0	.000	9-13	.692	18	36	54	2.7	21	0	5	12	3	7	27	1.4
2017-18	23-3	327/14.2	18-50	.360	2-6	.333	16-32	.500	23	57	80	3.5	50	1	8	21	8	13	54	2.3
TOTAL	43-3	505/11.7	27-79	.342	2-6	.333	25-45	.556	41	93	134	3.1	71	1	13	33	11	20	81	1.9



## 13 ORIANNA SHILLOW 5-8, JR. GUARD, ROUND ROCK, TX STONY POINT HIGH SCHOOL

#### 2017-18 SEASON HIGHS

UNT CAREER HIGHS

PTS: **16** (vs. Rice, 1/30/16)

PTS: **2** (at E. Illinois, 12/20/17) REBS: **1** (vs. OPSU, 12/30/17) ASTS: **1** (3x, last at FIU, 2/8/18)

REBS: **2** (vs. Rice, 1/30/16) ASTS: **2** (at Charlotte, 3/5/16)

STLS: 1 (2x, last UTEP, 1/28/18) STLS: 2 (2x, last at FIU, 2/18/16)

3FGS: **5** (vs. Rice. 1/30/16)

3FGs: N/A

## **BIO BLAST**

Walked on as a freshman in 2015

Earned an athletic scholarship in August of 2017

In her first career start in 2015 she scored 16 points on five 3FGs

pct off def tot pct 3fg-fga pct ft-fta 11/10/1 .000 0 0 0 0.0 1 1 0 0 0 0 0.0 .000 0 0 0 0.0 1 0 0 0 1 0 0.0 MACU .000 0-0 TEXAS A&M INTERNATI 11/14/1 .000 0-0 .000 0-0 K-STATE 11/19/1 vs COASTAL CAROLIN 11/23/1 dnp vs DETROIT 11/24/1 .000 0 0 0.0 0 0 0 0 0-0 .000 .000 SMU 11/29/1 dnp TULSA 0-1 .000 .000 0.0 at Indiana 12-5-17 LA SALLE 12/09/1 at UIC 12/18/1 0.0 at Fastern Illinois 12/20/1 21 0-3 .000 .000 1.00 0.0 0 0 0 OKLAHOMA PANHANDL 12/30/1 0-2 .000 at Louisiana Tech 01/03/1 RICE 1/5/18 dnp OLD DOMINION CHARLOTTE 1/13/18 dnp at Middle Tennessee 01/18/1 dnp at LIAR 01/20/1 WESTERN KENTUCKY 1/26/18 dnp UTEP 1/28/18 dnp at UTSA 2/2/18 8 0-3 .000 0-3 .000 0-0 .000 0 0 0 0.1 0 1 1 1 0 0 0.2 02/08/1 at FIU at Florida Atlantic 0-17 .000 0-17 .000 2-2 1.00 0 1 1 0.1 3 2 1 1 1 2 0.2

Games played: 10 Minutes/game: 5.8 Points/game: 0.2 FG Pct: 0.0 3FG Pct: 0.0 FT Pct: 100.0 Rebounds/game: 0.1 Assists/game: 0.2 Turnovers/game: 0.1 Assist/turnover ratio: 2.0 Steals/game: 0.1 Blocks/game: 0.1

			Total		3-Point	:	F-Throw	/s		Rebo	unds								Scori	ng
Season	gp-gs	min/avg	fg-fga	pct	fg-fga	pct	ft-fta	pct	off	def	tot	avg	pf	fo	ast	to	blk	stl	pts	avg
2015-16	9-3	105/11.7	8-20	.400	6-17	.353	1-1	1.000	0	3	3	0.3	6	0	3	2	0	4	23	2.6
2016-17	4-0	3/0.8	0-1	.000	0-1	.000	0-0	.000	0	0	0	0.0	0	0	0	0	0	0	0	0.0
2017-18	10-0	58/5.8	0-17	.000	0-17	.000	2-2	1.000	0	1	1	0.1	3	0	2	1	1	1	2	0.2
TOTAL	23-3	166/7.2	8-38	.211	6-35	.171	3-3	1.000	0	4	4	0.2	9	0	5	3	1	5	25	1.1



# **DEJA TERRELL** 6-1, FR. FORWARD, OAK CLIFF, TX LIFE OAK CLIFF HIGH SCHOOL

#### 2017-18 SEASON HIGHS

PTS: **15** (vs. OPSU, 12/30/17) REBS: 9 (at FAU, 2/10/18)

ASTS: 1 (4x, last at MTSU. 1/18/17) ASTS: 1 (4x, last at MTSU. 1/18/17) STLS: **3** (vs. OPSU, 12/30/17)

BLKS: 3 (at UTSA, 2/2/18)

#### **UNT CAREER HIGHS**

PTS: **15** (vs. OPSU, 12/30/17) REBS: 9 (at FAU, 2/10/18)

STLS: 3 (vs. OPSU, 12/30/17)

BLKS: 3 (at UTSA, 2/2/18)

				Total		3-Point	ers	Free th	rows		Rebou	nds								
Opponent	Date	gs	min	fg-fga	pct	3fg-fga	pct	ft-fta	pct	off	def	tot	avg	pf	а	t/o	blk	stl	pts	avç
MACU	11/10/1		11	0-2	.000	0-1	.000	3-4	.750	2	1	3	3.0	1	0	1	1	0	3	3.0
TEXAS A&M INTERNATI	11/14/1		14	2-5	.400	0-0	.000	3-5	.600	5	2	7	5.0	2	1	2	0	0	7	5.0
K-STATE	11/19/1		14	2-4	.500	0-2	.000	0-0	.000	0	2	2	4.0	1	0	2	1	1	4	4.7
vs COASTAL CAROLIN	11/23/1		19	2-7	.286	1-2	.500	0-2	.000	2	3	5	4.3	2	1	1	2	0	5	4.8
vs DETROIT	11/24/1		7	0-3	.000	0-0	.000	0-0	.000	4	0	4	4.2	3	0	1	1	1	0	3.8
SMU	11/29/1		6	1-3	.333	0-1	.000	0-1	.000	0	0	0	3.5	3	0	0	0	0	2	3.5
TULSA	12/2/17		12	1-1	1.00	0-0	.000	1-2	.500	2	2	4	3.6	4	0	1	0	0	3	3.4
at Indiana	12-5-17		15	2-4	.500	0-0	.000	0-0	.000	2	3	5	3.8	3	0	1	1	0	4	3.5
LA SALLE	12/09/1		16	2-5	.400	0-1	.000	1-4	.250	2	0	2	3.6	3	0	2	0	1	5	3.7
at UIC	12/18/1		6	0-0	.000	0-0	.000	0-0	.000	1	0	1	3.3	1	0	0	0	0	0	3.3
at Eastern Illinois	12/20/1		9	1-2	.500	0-0	.000	1-2	.500	1	1	2	3.2	1	1	0	0	0	3	3.3
OKLAHOMA PANHANDL	12/30/1		18	6-11	.545	0-1	.000	3-6	.500	3	3	6	3.4	1	0	0	1	3	15	4.3
at Louisiana Tech	01/03/1		4	0-1	.000	0-0	.000	0-0	.000	0	0	0	3.2	4	0	0	1	0	0	3.9
RICE	1/5/18		17	6-7	.857	0-1	.000	2-4	.500	3	1	4	3.2	4	0	2	2	2	14	4.6
OLD DOMINION	1/11/18		15	0-1	.000	0-1	.000	0-0	.000	0	3	3	3.2	3	0	2	1	0	0	4.3
CHARLOTTE	1/13/18		5	0-0	.000	0-0	.000	0-0	.000	0	0	0	3.0	1	0	0	0	0	0	4.1
at Middle Tennessee	01/18/1		17	1-2	.500	0-0	.000	0-0	.000	0	2	2	2.9	0	1	2	2	0	2	3.9
at UAB	01/20/1		10	1-3	.333	0-1	.000	0-0	.000	1	1	2	2.9	2	0	1	0	0	2	3.8
WESTERN KENTUCKY	1/26/18		5	0-1	.000	0-0	.000	0-0	.000	1	0	1	2.8	2	0	0	0	0	0	3.6
UTEP	1/28/18		15	0-1	.000	0-0	.000	1-2	.500	1	1	2	2.8	5	0	1	0	0	1	3.5
at UTSA	2/2/18		22	2-5	.400	0-0	.000	3-6	.500	4	1	5	2.9	4	0	1	3	3	7	3.7
at FIU	02/08/1		13	3-6	.500	0-0	.000	0-0	.000	2	3	5	3.0	2	0	2	0	0	6	3.8
at Florida Atlantic	02/10/1		24	4-9	.444	0-0	.000	3-3	1.00	4	5	9	3.2	3	0	2	2	0	11	4.1
Totals		0	294	36-83	.434	1-11	.091	21-41	.512	40	34	74	3.2	55	4	24	18	11	94	4.1

Games played: 23 Minutes/game: 12.8 Points/game: 4.1 FG Pct: 43.4 3FG Pct: 9.1 FT Pct: 51.2

Rebounds/game: 3.2 Assists/game: 0.2 Turnovers/game: 1.0 Assist/turnover ratio: 0.2 Steals/game: 0.5 Blocks/game: 0.8

- First girls basketball player from Life Oak Cliff High School to earn a DI scholarship Scored a high school
- career high 41 point on senior day
- **Daughter to former Washington Redskins** and Oakland Raiders' safety David Terrell
- When her mother **Kiana Taylor-Ter**rell graduated from UTEP. she was 2nd all-time in rebounds and 2nd all-time in points
- McDonald's High School All-American Nominee
- Aspires to be an anesthesiologist

			Total		3-Point	:	F-Throw	rs		Rebo	unds								Scori	ng
Season	gp-gs	min/avg	fg-fga	pct	fg-fga	pct	ft-fta	pct	off	def	tot	avg	pf	fo	ast	to	blk	stl	pts	avg
2017-18	23-0	294/12.8	36-83	.434	1-11	.091	21-41	.512	40	34	74	3.2	55	1	4	24	18	11	94	4.1
TOTAL	23-0	294/12.8	36-83	.434	1-11	.091	21-41	.512	40	34	74	3.2	55	1	4	24	18	11	94	4.1

## **TERRIELL BRADLEY**

5-10, R-JR. G/F, NEW ORLEANS, LA UNIV. OF KANSAS MANSFIELD TIMBERVIEW HIGH SCHOOL

#### 2017-18 SEASON HIGHS

PTS: **32** (at FIU, 2/9/18)

REBS: **10** (at Indiana, 12/5/17)

ASTS: 6 (2x, last at UIC, 12/18/17) ASTS: 6 (2x, last at UIC, 12/18/17)

3FGs: **9** (at FIU. 2/9/18)

## **UNT CAREER HIGHS**

PTS: **32** (at FIU, 2/9/18) REBS: 13 (vs. FIU, 2/11/17)

STLS: **5** (at E. Illinois 12/20/17) STLS: **5** (2x, last at E. Illinois 12/20/17)

3FGs: **9** (at FIU. 2/9/18)

				Total		3-Point	ers	Free thr	ows	- 1	Rebou	nds								
Opponent	Date	gs	min	fg-fga	pct	3fg-fga	pct	ft-fta	pct	off	def	tot	avg	pf	а	t/o	blk	stl	pts	avg
MACU	11/10/1	*	29	8-13	.615	1-4	.250	1-2	.500	2	4	6	6.0	3	6	4	0	1	18	18.0
TEXAS A&M INTERNATI	11/14/1	*	19	4-14	.286	0-1	.000	0-0	.000	3	0	3	4.5	4	2	0	0	1	8	13.0
K-STATE	11/19/1	*	39	6-12	.500	2-2	1.00	1-2	.500	1	2	3	4.0	2	2	2	0	3	15	13.7
vs COASTAL CAROLIN	11/23/1	*	35	7-13	.538	2-2	1.00	4-5	.800	0	2	2	3.5	0	2	2	0	1	20	15.3
vs DETROIT	11/24/1	*	38	6-12	.500	0-2	.000	10-11	.909	1	7	8	4.4	3	0	2	0	3	22	16.6
SMU	11/29/1	*	37	3-14	.214	0-5	.000	5-5	1.00	3	2	5	4.5	3	1	1	0	1	11	15.7
TULSA	12/2/17	*	30	8-13	.615	3-5	.600	4-5	.800	2	2	4	4.4	2	3	2	1	0	23	16.7
at Indiana	12-5-17	*	37	9-24	.375	0-4	.000	4-4	1.00	3	7	10	5.1	4	1	6	0	2	22	17.4
LA SALLE	12/09/1	*	30	3-10	.300	1-2	.500	1-2	.500	2	5	7	5.3	1	2	2	0	2	8	16.3
at UIC	12/18/1	*	36	7-15	.467	4-7	.571	9-10	.900	2	7	9	5.7	5	6	3	1	1	27	17.4
at Eastern Illinois	12/20/1	*	45	7-18	.389	0-4	.000	7-9	.778	2	6	8	5.9	2	4	4	0	5	21	17.7
OKLAHOMA PANHANDL	12/30/1	*	26	3-8	.375	0-2	.000	0-0	.000	1	0	1	5.5	3	2	4	0	3	6	16.8
at Louisiana Tech	01/03/1	*	39	8-20	.400	3-9	.333	4-5	.800	2	3	5	5.5	0	2	3	0	2	23	17.2
RICE	1/5/18	*	37	2-12	.167	0-3	.000	9-10	.900	3	4	7	5.6	4	2	1	0	1	13	16.9
OLD DOMINION	1/11/18	*	33	6-12	.500	4-7	.571	7-9	.778	1	3	4	5.5	0	3	1	0	0	23	17.3
CHARLOTTE	1/13/18	*	32	6-9	.667	3-5	.600	7-10	.700	3	4	7	5.6	4	2	4	3	3	22	17.6
at Middle Tennessee	01/18/1	*	38	2-12	.167	1-2	.500	5-6	.833	1	6	7	5.6	2	1	2	0	0	10	17.2
at UAB	01/20/1	*	38	6-15	.400	1-4	.250	8-9	.889	2	5	7	5.7	2	2	6	1	4	21	17.4
WESTERN KENTUCKY	1/26/18	*	38	6-16	.375	4-5	.800	13-15	.867	2	4	6	5.7	3	1	4	2	1	29	18.0
UTEP	1/28/18	*	38	7-18	.389	3-7	.429	5-7	.714	1	3	4	5.7	3	0	1	0	1	22	18.2
at UTSA	2/2/18	*	34	6-17	.353	1-3	.333	6-8	.750	4	5	9	5.8	4	2	2	0	2	19	18.2
at FIU	02/08/1	*	32	11-15	.733	9-10	.900	1-2	.500	1	6	7	5.9	3	2	2	1	1	32	18.9
at Florida Atlantic	02/10/1	*	33	6-12	.500	1-3	.333	7-8	.875	1	4	5	5.8	1	2	1	0	0	20	18.9
Totals		23	793	137-324	.423	43-98	.439	118-144	.819	43	91	134	5.8	58	50	59	9	38	435	18.9

Games played: 23 Minutes/game: 34.5 Points/game: 18.9 FG Pct: 42.3 3FG Pct: 43.9 FT Pct: 81.9

Rebounds/game: 5.8 Assists/game: 2.2 Turnovers/game: 2.6 Assist/turnover ratio: 0.8 Steals/game: 1.7 Blocks/game: 0.4



- **Moved from New** Orleans to Arlington. Texas, with her mom and two younger sisters after Hurricane Katrina
- **Transfered from** Kansas after her freshman season
- Nickname: "TB"
- 2017 Preseason **All-Conference**
- **Named C-USA Player** of the Week on Jan. 15
- **Majoring in finance**
- Has a pet chihuahua named "Tank"
- **Favoirte movie: Who** framed Roger Rabit
- **Loves Amv** Winehouse

			Total		3-Point	:	F-Throw	rs		Rebo	unds								Scori	ing
Season	gp-gs	min/avg	fg-fga	pct	fg-fga	pct	ft-fta	pct	off	def	tot	avg	pf	fo	ast	to	blk	stl	pts	avg
2016-17	31-29	890/28.7	122-334	.365	33-107	.308	121-154	.786	43	72	115	3.7	92	2	55	89	10	37	398	12.8
2017-18	23-23	793/34.5	137-324	.423	43-98	.439	118-144	.819	43	91	134	5.8	58	1	50	59	9	38	435	18.9
TOTAL	54-52	1683/31.2	259-658	.394	76-205	.371	239-298	.802	86	163	249	4.6	150	3	105	148	19	75	833	15.4



## TRENA MIMS

5-5, FR. POINT GUARD, MUSKOGEE. OK MUSKOGEE HIGH SCHOOL

#### **2017-18 SEASON HIGHS UNT CAREER HIGHS**

PTS: **15** (vs. Tulsa, 12/2/17)

PTS: **15** (vs. Tulsa, 12/2/17)

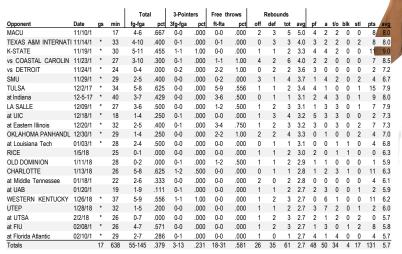
REBS: 6 (vs. Coastal Carolina, 11/23/17) REBS: 6 (vs. Coastal Carolina, 11/23/17)

ASTS: **7** (vs. UTEP, 1/28/18)

ASTS: **7** (vs. UTEP, 1/28/18) STLS: **2** (5x. last at FIU 2/8/18)

STLS: 2 (5x. last at FIU 2/8/18)

3FGS: 1 (3x, last vs. WKU, 1/26/18) 3FGS: 1 (3x, last vs. WKU, 1/26/18)



Games played: 23 Minutes/game: 27.7 Points/game: 5.7 FG Pct: 37.9 3FG Pct: 23.1 FT Pct: 58.1

Rebounds/game: 2.7 Assists/game: 2.2 Turnovers/game: 1.5 Assist/turnover ratio: 1.5 Blocks/game: 0.2

- Named all-state by three different associations
- 2017 First Team **All-Conference** Vype Oklahoma **Basketball Player of** the Year Nominee
- Averaged 19.2 ppg as a senior
- **All-State Honorable** Mention as a junior
- Reached at least the semifinals in her freshman-junior seasons
- Attended the same high school as Mean **Green football coach Seth Littrell**
- **Huge Beyonce fan**
- Claims to own the most shoes on the team

			Total		3-Point	:	F-Throw	s		Rebo	unds								Scori	ng
Season	gp-gs	min/avg	fg-fga	pct	fg-fga	pct	ft-fta	pct	off	def	tot	avg	pf	fo	ast	to	blk	stl	pts	avg
2017-18	23-17	638/27.7	55-145	.379	3-13	.231	18-31	.581	26	35	61	2.7	48	1	50	34	4	17	131	5.7
TOTAL	23-17	638/27.7	55-145	.379	3-13	.231	18-31	.581	26	35	61	2.7	48	1	50	34	4	17	131	5.7

## **33** LAUREN HOLMES

5-9, FR. GUARD, FAYETTEVILLE, AR FAYETTEVILLE HIGH SCHOOL

#### **2017-18 SEASON HIGHS**

PTS: **20** (vs. MACU, 11/10/17) REBS: **13** (vs. OPSU, 12/30/17)

ASTS: **3** (at FIU, 2/9/18) STLS: **6** (vs. Rice. 1/5/18)

3FGS: **4** (2x, last at FAU, 2/10/18)

#### **UNT CAREER HIGHS**

PTS: **20** (vs. MACU, 11/10/17) REBS: **13** (vs. OPSU, 12/30/17)

ASTS: **3** (at FIU, 2/9/18) STLS: **6** (vs. Rice, 1/5/18)

3FGS: **4** (2x, last at FAU, 2/10/18)

				Tota	۱	3-Point	ers	Free th	rows	- 1	Rebou	nds								
Opponent	Date	gs	min	fg-fga	pct	3fg-fga	pct	ft-fta	pct	off	def	tot	avg	pf	а	t/o	blk	stl	pts	avg
MACU	11/10/1	*	33	6-15	.400	4-10	.400	4-4	1.00	5	7	12	12.0	2	1	1	0	3	20	20.0
TEXAS A&M INTERNATI	11/14/1	*	29	4-8	.500	0-3	.000	0-0	.000	3	2	5	8.5	2	1	2	0	4	8	14.0
K-STATE	11/19/1	*	25	3-9	.333	2-7	.286	0-0	.000	1	6	7	8.0	4	0	1	1	2	8	12.0
vs COASTAL CAROLIN	11/23/1	*	19	1-6	.167	0-2	.000	0-0	.000	4	2	6	7.5	3	0	2	1	1	2	9.5
vs DETROIT	11/24/1	*	34	7-14	.500	3-7	.429	2-2	1.00	2	2	4	6.8	2	1	1	0	3	19	11.4
SMU	11/29/1	*	37	1-13	.077	1-9	.111	0-0	.000	0	0	0	5.7	1	1	0	1	1	3	10.0
TULSA	12/2/17	*	30	4-18	.222	3-12	.250	0-0	.000	3	4	7	5.9	1	0	1	2	2	11	10.1
at Indiana	12-5-17	*	24	4-8	.500	1-3	.333	2-3	.667	1	0	1	5.3	3	0	1	0	3	11	10.3
LA SALLE	12/09/1	*	30	6-14	.429	3-7	.429	2-2	1.00	3	2	5	5.2	1	1	0	0	5	17	11.0
at UIC	12/18/1	*	34	4-7	.571	1-3	.333	4-4	1.00	2	1	3	5.0	3	2	1	1	1	13	11.2
at Eastern Illinois	12/20/1		dnp	-	-	-	-	-	-	-	-	-	-	-	-	-	-	-	-	-
OKLAHOMA PANHANDL	12/30/1	*	30	8-18	.444	2-7	.286	1-1	1.00	8	5	13	5.7	3	2	0	2	5	19	11.9
at Louisiana Tech	01/03/1	*	36	1-15	.067	1-7	.143	2-2	1.00	3	1	4	5.6	4	1	0	1	3	5	11.3
RICE	1/5/18	*	34	4-16	.250	3-10	.300	0-0	.000	2	2	4	5.5	3	0	0	0	6	11	11.3
OLD DOMINION	1/11/18	*	24	3-7	.429	2-4	.500	0-0	.000	1	2	3	5.3	2	0	3	1	0	8	11.1
CHARLOTTE	1/13/18	*	20	2-6	.333	2-5	.400	0-0	.000	1	1	2	5.1	3	0	2	1	0	6	10.7
at Middle Tennessee	01/18/1	*	22	4-11	.364	0-5	.000	1-2	.500	2	1	3	4.9	3	0	1	0	3	9	10.6
at UAB	01/20/1	*	31	2-7	.286	0-3	.000	0-0	.000	2	3	5	4.9	1	0	0	1	1	4	10.2
WESTERN KENTUCKY	1/26/18		dnp	-	-	-	-	-	-	-	-	-	-	-	-	-	-	-	-	-
UTEP	1/28/18		19	0-6	.000	0-4	.000	0-0	.000	2	2	4	4.9	2	0	2	1	1	0	9.7
at UTSA	2/2/18		17	0-4	.000	0-1	.000	1-2	.500	1	2	3	4.8	3	1	1	0	1	1	9.2
at FIU	02/08/1		19	2-3	.667	1-2	.500	0-0	.000	0	3	3	4.7	0	3	0	0	2	5	9.0
at Florida Atlantic	02/10/1		31	6-12	.500	4-9	.444	2-3	.667	3	6	9	4.9	3	0	0	0	3	18	9.4
Totals		17	578	72-217	.332	33-120	.275	21-25	.840	49	54	103	4.9	49	14	19	13	50	198	9.4

Games played: 21 Minutes/game: 27.5 Points/game: 9.4 FG Pct: 33.2 3FG Pct: 27.5 FT Pct: 84.0

Rebounds/game: 4.9 Assists/game: 0.7 Turnovers/game: 0.9 Assist/turnover ratio: 0.7 Steals/game: 2.4 Blocks/game: 0.6



- Named C-USA Freshman of Week three times
- Has five siblings
- Enjoys kid movies
- Wants to be an anesthesiologist when she grows up
- Claims track and field is her best sport but hates running
- Nickname: "Lo"
- Decided to try volleyball as a senior in high school and led her team to a Arkansas state championship
  - Enjoys volunteering and visiting animal shelters in her free time.

			Total		3-Point	:	F-Throw	/s		Rebo	unds								Scori	ng
Season	gp-gs	min/avg	fg-fga	pct	fg-fga	pct	ft-fta	pct	off	def	tot	avg	pf	fo	ast	to	blk	stl	pts	avg
2017-18	21-17	578/27.5	72-217	.332	33-120	.275	21-25	.840	49	54	103	4.9	49	0	14	19	13	50	198	9.4
TOTAL	21-17	578/27.5	72-217	.332	33-120	.275	21-25	.840	49	54	103	4.9	49	0	14	19	13	50	198	9.4



# MICAYLA BUCKNER 6-4, R-JR. POST, GARLAND, TX COLLIN COLLEGE

#### 2017-18 SEASON HIGHS **UNT CAREER HIGHS**

NAAMAN FOREST HIGH SCHOOL

PTS: **20** (vs. TAMIU, 11/14/17) REBS: **12** (at LA Tech, 1/3/18) ASTS: 1 (7x, last at FIU, 2/8/18)

STLS: 3 (2x, last at E. Illinois 12/20/17) STLS: 4 (at SMU, 11/30/16)

PTS: 20 (vs. TAMIU, 11/14/17)

REBS: **12** (at LA Tech, 1/3/18) ASTS: 1 (7x, last at FIU, 2/8/18)

BLKS: 4 (3x, last vs. OPSU, 12/30/17) BLKS: 4 (3x, last vs. OPSU, 12/30/17)

## **BIO BLAST**

- Began her college career at Baylor but didn't see any playing time
- Nickname: "Cay"
- **Loves Chipotle**
- **Favorite basketball** player: Kobe Bryant

				Tota	1	3-Point	ers	Free th	rows		Rebou	nds								
Opponent	Date	gs	min	fg-fga	pct	3fg-fga	pct	ft-fta	pct	off	def	tot	avg	pf	а	t/o	blk	stl	pts	avg
MACU	11/10/1	*	19	6-8	.750	0-0	.000	0-2	.000	3	4	7	7.0	4	0	1	1	0	12	12.0
TEXAS A&M INTERNATI	11/14/1	*	30	9-11	.818	0-0	.000	2-5	.400	2	7	9	8.0	1	0	2	3	2	20	16.0
K-STATE	11/19/1	*	34	3-10	.300	0-1	.000	0-0	.000	3	7	10	8.7	1	1	2	4	0	6	12.7
vs COASTAL CAROLIN	11/23/1	*	21	1-3	.333	0-0	.000	0-2	.000	4	2	6	8.0	3	0	1	1	1	2	10.0
vs DETROIT	11/24/1	*	20	1-5	.200	0-0	.000	0-0	.000	0	3	3	7.0	4	0	2	0	0	2	8.4
SMU	11/29/1	*	32	5-9	.556	0-0	.000	0-2	.000	0	11	11	7.7	4	0	0	0	0	10	8.7
TULSA	12/2/17	*	18	2-5	.400	0-0	.000	2-2	1.00	2	2	4	7.1	4	0	2	1	0	6	8.3
at Indiana	12-5-17	*	20	1-1	1.00	0-0	.000	0-0	.000	0	2	2	6.5	2	0	1	1	0	2	7.5
LA SALLE	12/09/1	*	24	5-13	.385	0-1	.000	0-0	.000	3	3	6	6.4	2	1	2	0	2	10	7.8
at UIC	12/18/1	*	37	7-11	.636	0-0	.000	0-2	.000	1	7	8	6.6	5	1	3	4	3	14	8.4
at Eastern Illinois	12/20/1	*	29	2-4	.500	0-0	.000	2-4	.500	3	6	9	6.8	3	0	5	0	3	6	8.2
OKLAHOMA PANHANDL	12/30/1	*	18	3-7	.429	0-2	.000	1-5	.200	3	1	4	6.6	5	0	2	4	0	7	8.1
at Louisiana Tech	01/03/1	*	36	5-10	.500	0-0	.000	0-2	.000	4	8	12	7.0	3	0	2	3	1	10	8.2
RICE	1/5/18	*	22	1-6	.167	0-1	.000	0-0	.000	1	2	3	6.7	2	0	1	2	0	2	7.8
OLD DOMINION	1/11/18	*	22	2-3	.667	0-0	.000	2-2	1.00	2	0	2	6.4	4	0	2	0	1	6	7.7
CHARLOTTE	1/13/18	*	35	5-10	.500	0-0	.000	0-0	.000	1	5	6	6.4	3	1	3	0	0	10	7.8
at Middle Tennessee	01/18/1	*	13	4-5	.800	0-0	.000	0-0	.000	3	1	4	6.2	5	0	2	1	0	8	7.8
at UAB	01/20/1	*	23	1-5	.200	0-0	.000	2-6	.333	2	2	4	6.1	3	1	3	0	2	4	7.6
WESTERN KENTUCKY	1/26/18	*	27	6-8	.750	0-0	.000	1-2	.500	4	3	7	6.2	2	0	4	0	0	13	7.9
UTEP	1/28/18	*	25	1-3	.333	0-1	.000	2-2	1.00	1	2	3	6.0	4	0	1	1	2	4	7.7
at UTSA	2/2/18	*	18	3-9	.333	0-0	.000	0-2	.000	2	1	3	5.9	4	0	1	0	0	6	7.6
at FIU	02/08/1	*	18	6-10	.600	0-0	.000	0-0	.000	2	3	5	5.8	3	1	2	2	0	12	7.8
at Florida Atlantic	02/10/1	*	6	0-1	.000	0-0	.000	0-0	.000	0	1	1	5.6	1	1	1	0	0	0	7.5
Totals		23	547	79-157	.503	0-6	.000	14-40	.350	46	83	129	5.6	72	7	45	28	17	172	7.5

Games played: 23 Minutes/game: 23.8 Points/game: 7.5 FG Pct: 50.3 3FG Pct: 0.0 FT Pct: 35.0

Rebounds/game: 5.6 Assists/game: 0.3 Turnovers/game: 2.0 Assist/turnover ratio: 0.2 Blocks/game: 1.2

			Total		3-Point	:	F-Throw	s		Rebo	ounds								Scori	ng
Season	gp-gs	min/avg	fg-fga	pct	fg-fga	pct	ft-fta	pct	off	def	tot	avg	pf	fo	ast	to	blk	stl	pts	avg
2016-17	30-6	432/14.4	59-126	.468	0-0	.000	16-34	.471	37	53	90	3.0	80	1	3	46	13	19	134	4.5
2017-18	23-23	547/23.8	79-157	.503	0-6	.000	14-40	.350	46	83	129	5.6	72	3	7	45	28	17	172	7.5
TOTAL	53-29	979/18.5	138-283	.488	0-6	.000	30-74	.405	83	136	219	4.1	152	4	10	91	41	36	306	5.8

## 2017-18 Team Leaders

Points	G	Pts	Pts/G	Scoring Average G Pts Ave	g/G
BRADLEY, Terriell	23	435	18.9	•	18.9
HOLMES, Lauren	21	198	9.4	HOLMES, Lauren 21 198	9.4
BUCKNER, Micayla	23	172	7.5	BUCKNER, Micayla 23 172	7.5
MIMS, Trena	23	131	5.7	MIMS, Trena 23 131	5.7
GOODHART, Grace	23	127	5.5	GOODHART, Grace 23 127	5.5
SMITH, Brittany	21	113	5.4	SMITH, Brittany 21 113	5.4
HENDERSON, Adrianna	22	96	4.4	HENDERSON, Adrianna 22 96	4.4
TERRELL, Deja	23	94	4.1	TERRELL, Deja 23 94	4.1
POLAND, Jada	23	54	2.3	POLAND, Jada 23 54	2.3
SHILLOW, Orianna	10	2	0.2	SHILLOW, Orianna 10 2	0.2
Strice Wy Orlanda	10	_	0.2	Since Wy Shama 10 2	0.2
FG Percentage	FG	Att	Pct		t/G
BUCKNER, Micayla	79	157	.503	•	14.1
TERRELL, Deja	36	83	.434	•	10.3
BRADLEY, Terriell	137	324	.423	BUCKNER, Micayla 23 157	6.8
HENDERSON, Adrianna	34	81	.420	MIMS, Trena 23 145	6.3
MIMS, Trena	55	145	.379	GOODHART, Grace 23 132	5.7
POLAND, Jada	18	50	.360		
GOODHART, Grace	45	132	.341	Field Goals Made G Made Made	<u>e/G</u>
SMITH, Brittany	38	112	.339	BRADLEY, Terriell 23 137	6.0
HOLMES, Lauren	72	217	.332	BUCKNER, Micayla 23 79	3.4
SHILLOW, Orianna	0	17	.000	HOLMES, Lauren 21 72	3.4
				MIMS, Trena 23 55	2.4
				GOODHART, Grace 23 45	2.0
3-Point Percentage	3FG	Att	Pct	3-Point FG Attempts G Att At	t/G
BRADLEY, Terriell	43	98	.439	HOLMES, Lauren 21 120	5.7
SMITH, Brittany	10	29	.345	BRADLEY, Terriell 23 98	4.3
POLAND, Jada	2	6	.333	GOODHART, Grace 23 81	3.5
HENDERSON, Adrianna	9	28	.321	SMITH, Brittany 21 29	1.4
GOODHART, Grace	24	81	.296	HENDERSON, Adrianna 22 28	1.3
HOLMES, Lauren	33	120	.275		
MIMS, Trena	3	13	.231	3-Point FG Made G Made Made	e/G
TERRELL, Deja	1	11	.091	BRADLEY, Terriell 23 43	1.9
SHILLOW, Orianna	0	17	.000	HOLMES, Lauren 21 33	1.6
BUCKNER, Micayla	0	6	.000	GOODHART, Grace 23 24	1.0
Booking Theayla	J	Ū	1000	SMITH, Brittany 21 10	0.5
				HENDERSON, Adrianna 22 9	0.4
For Thomas Develop	<b>F</b> C		D-4	For Thomas Attached C Att At	
Free Throw Percent	FG	Att	<u>Pct</u>		t/G
SHILLOW, Orianna	2	2	1.000	BRADLEY, Terriell 23 144	6.3
HOLMES, Lauren	21	25	.840	SMITH, Brittany 21 46	2.2
BRADLEY, Terriell	118	144	.819	TERRELL, Deja 23 41	1.8
HENDERSON, Adrianna	19	27	.704	BUCKNER, Micayla 23 40	1.7
GOODHART, Grace	13	20	.650	POLAND, Jada 23 32	1.4
SMITH, Brittany	27	46	.587		
MIMS, Trena	18	31	.581	Free Throws Made G Made Mad	
TERRELL, Deja	21	41	.512	BRADLEY, Terriell 23 118	5.1
POLAND, Jada	16	32	.500	SMITH, Brittany 21 27	1.3
BUCKNER, Micayla	14	40	.350	HOLMES, Lauren 21 21	1.0
				TERRELL, Deja 23 21	0.9
				HENDERSON, Adrianna 22 19	0.9

@MeanGreenWBB 🗷 📵 🖪 #GMG #PRIDE

## 2017-18 Player Game Highs

Dainta	22		DDADLEY T
Points	32		BRADLEY, Terriell at FIU (02/08/18)
	29		BRADLEY, Terriell vs Western Kentucky (1/26/18)
	27		BRADLEY, Terriell at UIC (12/18/17)
	23		BRADLEY, Terriell vs Old Dominion (1/11/18)
	23		BRADLEY, Terriell at Louisiana Tech (01/03/18)
	23		BRADLEY, Terriell vs Tulsa (12/2/17)
Field Goals Made	11		BRADLEY, Terriell at FIU (02/08/18)
	9		BRADLEY, Terriell at Indiana (12-5-17)
	9		BUCKNER, Micayla vs Texas A&M International (11/14/17)
Field Goal Att.	24		BRADLEY, Terriell at Indiana (12-5-17)
	20	(6.7)	BRADLEY, Terriell at Louisiana Tech (01/03/18)
FG Pct (min 5 made)	.857	(6-7)	TERRELL, Deja vs Rice (1/5/18)
	.818	(9-11)	BUCKNER, Micayla vs Texas A&M International (11/14/17)
3-Point FG Made	9		BRADLEY, Terriell at FIU (02/08/18)
	4		HOLMES, Lauren at Florida Atlantic (02/10/18)
	4		BRADLEY, Terriell vs Western Kentucky (1/26/18)
	4		GOODHART, Grace vs Charlotte (1/13/18)
	4		BRADLEY, Terriell vs Old Dominion (1/11/18)
	4		BRADLEY, Terriell at UIC (12/18/17)
	4		HOLMES, Lauren vs MACU (11/10/17)
3-Point FG Att.	12		HOLMES, Lauren vs Tulsa (12/2/17)
	10		BRADLEY, Terriell at FIU (02/08/18)
	10		HOLMES, Lauren vs Rice (1/5/18)
	10		HOLMES, Lauren vs MACU (11/10/17)
3-Pt FG Pct (min 2 made)	1.000	(2-2)	BRADLEY, Terriell vs COASTAL CAROLINA (11/23/17)
	1.000	(2-2)	BRADLEY, Terriell vs K-State (11/19/17)
	1.000	(2-2)	SMITH, Brittany vs MACU (11/10/17)
Free Throws Made	13		BRADLEY, Terriell vs Western Kentucky (1/26/18)
	10		BRADLEY, Terriell vs DETROIT (11/24/17)
Free Throw Att.	15		BRADLEY, Terriell vs Western Kentucky (1/26/18)
	11		BRADLEY, Terriell vs DETROIT (11/24/17)
FT Pct (min 3 made)	1.000	(5-5)	GOODHART, Grace at Eastern Illinois (12/20/17)
	1.000	(5-5)	BRADLEY, Terriell vs SMU (11/29/17)
	1.000	(4-4)	HOLMES, Lauren at UIC (12/18/17)
	1.000	(4-4)	HENDERSON, Adrianna vs La Salle (12/09/17)
	1.000	(4-4)	SMITH, Brittany vs La Salle (12/09/17)
	1.000	(4-4)	BRADLEY, Terriell at Indiana (12-5-17)
	1.000	(4-4)	HOLMES, Lauren vs MACU (11/10/17)
	1.000	(3-3)	TERRELL, Deja at Florida Atlantic (02/10/18)
Rebounds	13		HOLMES, Lauren vs Oklahoma Panhandle St. Univ. (12/30/17)
	12		BUCKNER, Micayla at Louisiana Tech (01/03/18)
	12		HOLMES, Lauren vs MACU (11/10/17)
Assists	10		SMITH, Brittany at FIU (02/08/18)
	7		MIMS, Trena vs UTEP (1/28/18)
	7		SMITH, Brittany vs Charlotte (1/13/18)
	7		SMITH, Brittany at Louisiana Tech (01/03/18)
Steals	6		HOLMES, Lauren vs Rice (1/5/18)
	5		HOLMES, Lauren vs Oklahoma Panhandle St. Univ. (12/30/17)
	5		BRADLEY, Terriell at Eastern Illinois (12/20/17)
	5		HOLMES, Lauren vs La Salle (12/09/17)
	5		GOODHART, Grace vs COASTAL CAROLINA (11/23/17)
Blocked Shots	4		BUCKNER, Micayla vs Oklahoma Panhandle St. Univ. (12/30/1
	4		BUCKNER, Micayla at UIC (12/18/17)

## **2017-18 Team Highs**

POINTS	92		at FIU (02/08/18)
	86		MACU (11/10/17)
	73		CHARLOTTE (1/13/18)
	70		LA SALLE (12/09/17)
	67		at UIC (12/18/17)
FIELD GOALS MADE	38		at FIU (02/08/18)
	34		MACU (11/10/17)
FIELD GOAL ATTEMPTS	72		MACU (11/10/17)
	70		at FIU (02/08/18)
FIELD GOAL PERCENTAG	.543	(38-70)	at FIU (02/08/18)
			CHARLOTTE (1/13/18)
3 PT FIELD GOALS MADE	13	,	at FIU (02/08/18)
	10		CHARLOTTE (1/13/18)
	10		OLD DOMINION (1/11/18)
3 PT FG ATTEMPTS	29		MACU (11/10/17)
	28		OLD DOMINION (1/11/18)
3 PT FG PERCENTAGE	.565	(13-23)	at FIU (02/08/18)
			CHARLOTTE (1/13/18)
FREE THROWS MADE	22	,	at Eastern Illinois (12/20/17)
	19		vs DETROIT (11/24/17)
FREE THROW ATTEMPTS	30		at Eastern Illinois (12/20/17)
	26		at UTSA (2/2/18)
FREE THROW PERCENTA	.842	(16-19)	WESTERN KENTUCKY (1/26/18)
	.792	(19-24)	vs DETROIT (11/24/17)
REBOUNDS	48		MACU (11/10/17)
	43		at FIU (02/08/18)
	42		TULSA (12/2/17)
ASSISTS	27		at FIU (02/08/18)
	20		CHARLOTTE (1/13/18)
	20		at UIC (12/18/17)
STEALS	17		TEXAS A&M INTERNATIONAL (11/14/17)
	15		OKLAHOMA PANHANDLE ST. UNIV. (12/30/17)
	15		LA SALLE (12/09/17)
BLOCKED SHOTS	7		OKLAHOMA PANHANDLE ST. UNIV. (12/30/17)
	6		at Louisiana Tech (01/03/18)
	6		at UIC (12/18/17)
	6		K-STATE (11/19/17)
TURNOVERS	22		at Eastern Illinois (12/20/17)
	21		WESTERN KENTUCKY (1/26/18)
FOULS	28		at UTSA (2/2/18)
	27		vs DETROIT (11/24/17)

@MeanGreenWBB 🛂 📵 🖪 #GMG #PRIDE

## **2017-18 Starters**

GAME	1	2	3	4	5	RESULT
vs. TWU (exhibition)	Smith	Goodhart	Holmes	Bradley	Buckner	W, 69-66
vs. MACU	Smith	Goodhart	Holmes	Bradley	Buckner	W, 86-52
vs, Texas A&M Int'l	Mims	Goodhart	Holmes	Bradley	Buckner	W, 64-38
vs. K-State	Mims	Goodhart	Holmes	Bradley	Buckner	L, 55-54
vs. Coastal Carolina	Mims	Goodhart	Holmes	Bradley	Buckner	W, 50-34
vs. Detroit Mercy	Mims	Goodhart	Holmes	Bradley	Buckner	W, 63-57
vs. SMU	Smith	Mims	Holmes	Bradley	Buckner	W, 47-40
vs. Tulsa	Smith	Mims	Holmes	Bradley	Buckner	W, 66-43
at Indiana	Smith	Mims	Holmes	Bradley	Buckner	L, 68-63
vs. La Salle	Smith	Mims	Holmes	Bradley	Buckner	W, 70-44
at UIC	Smith	Mims	Holmes	Bradley	Buckner	L, 70-67
at Eastern Illinois	Smith	Mims	Goodhart	Bradley	Buckner	W, 63-61 (ot)
vs. Okla. Panhandle St. Univ.	Smith	Mims	Holmes	Bradley	Buckner	W, 63-41
at LA Tech	Smith	Mims	Holmes	Bradley	Buckner	L, 61-53
vs. Rice	Smith	Goodhart	Holmes	Bradley	Buckner	L, 50-49
vs. Old Dominion	Smith	Goodhart	Holmes	Bradley	Buckner	W, 64-46
vs. Charlotte	Smith	Goodhart	Holmes	Bradley	Buckner	W, 73-68
at Middle Tennessee	Smith	Goodhart	Holmes	Bradley	Buckner	L, 56-48
at UAB	Smith	Goodhart	Holmes	Bradley	Buckner	L, 68-52
vs. WKU	Smith	Mims	Bradley	Poland	Buckner	L, 79-65
vs. UTEP	Smith	Mims	Bradley	Poland	Buckner	L, 50-48
at UTSA	Smith	Mims	Bradley	Poland	Buckner	L, 70-58
at FIU	Smith	Mims	Goodhart	Bradley	Buckner	W, 92-46
at FAU	Smith	Mims	Goodhart	Bradley	Buckner	W, 65-51

## **STARTING 5 STATS**

				NUMBER	UNT	OPP.	W/L
1 2	3	4	5	<b>STARTS</b>	PPG	PPG	<b>RECORD</b>
Smith Mims	Holmes	Bradley	Buckner	7	61.3	52.4	4-3
<b>Smith Goodhart</b>	Holmes	Bradley	Buckner	6	61.8	56.7	3-3
Mims Goodhart	Holmes	Bradley	Buckner	4	<b>57</b> .8	46.0	3-1
Smith Mims	Bradley	Poland	Buckner	3	<b>56</b> .8	67.2	0-3
Smith Mims	Goodhart	Bradley	Buckner	3	73.3	52.7	3-0

North Texas 86 - Mid-America Christian 52 Denton, TX • 11/10/17 MACU 52 • 3-1

1.12	100 32 4 3 1			,		/									
			Total	3-Ptr		Ret	ooun	ds .							
##	Player		FG-FGA	FG-FGA	FT-FTA	Off	Def	Tot	PF	TP	Α	TO	Blk	Stl	Min
32	Alexis Shannon	f	5-9	1-3	2-3	0	5	5	0	13	0	2	0	1	30
33	Rebekah Wilson	С	0-0	0-0	0-0	0	3	3	2	0	0	1	0	0	12
03	Jennah Coffman	g	2-13	0-4	0-0	1	3	4	2	4	1	3	0	0	19
20	Nevada Denton	g	1-6	1-5	0-0	0	1	1	0	3	1	1	1	1	19
22	Mykala Flores	g	3-9	2-4	5-7	2	5	7	5	13	1	7	0	2	36
04	ShelbyThrailkill		0-0	0-0	0-0	0	1	1	1	0	1	1	0	0	11
10	Chelseah Savage		3-10	3-9	1-2	0	2	2	2	10	2	3	0	0	18
11	Jaidan Alley		1-2	1-2	0-2	0	0	0	0	3	0	0	0	0	8
23	Janaya Hines		0-0	0-0	0-0	0	0	0	1	0	0	1	0	0	8
25	Brittany Thompson		0-1	0-0	2-2	0	0	0	2	2	0	1	0	0	9
30	Jessica Fairley		0-1	0-1	0-0	0	2	2	0	0	1	1	0	0	11
44	Ossyana Ozoani		1-2	0-0	2-2	1	2	3	1	4	0	0	2	0	19
	Team					4	1	5							
	Totals		16-53	8-28	12-18	8	25	33	16	52	7	21	3	4	200
		3-13 1-6 7-11	23.1% 16.7% 63.6%	3rd: 5-15 3-9 2-4	33.3% 33.3% 50.0%	4th:	5-12 2-5 1-1	40	1.7% 0.0% 00.0	Game:	16 8-2 12	28 2	80.2% 28.6% 56.7%		Deadball Rebound 4

			lotai	3-Ptr		. Kei	ooun	as .							
##	Player		FG-FGA	FG-FGA	FT-FTA	Off	Def	Tot	PF	TP	Α	TO	Blk	Stl	Min
34	BUCKNER, Micayla	f	6-8	0-0	0-2	3	4	7	4	12	0	1	1	0	19
02	GOODHART, Grace	g	4-9	1-4	0-1	0	5	5	2	9	4	1	0	0	29
03	SMITH, Brittany	g	2-5	2-2	2-2	0	1	1	2	8	1	1	0	2	23
23	BRADLEY, Terriell	g	8-13	1-4	1-2	2	4	6	3	18	6	4	0	1	29
33	HOLMES, Lauren	g	6-15	4-10	4-4	5	7	12	2	20	1	1	0	3	33
10	HENDERSON, Adrianna		0-1	0-0	0-0	0	1	1	1	0	0	1	1	1	9
12	POLAND, Jada		4-6	0-1	0-0	1	3	4	1	8	0	2	2	1	17
13	SHILLOW, Orianna		0-7	0-7	0-0	0	0	0	1	0	1	0	0	0	13
21	TERRELL, Deja		0-2	0-1	3-4	2	1	3	1	3	0	1	1	0	11
24	MIMS, Trena		4-6	0-0	0-0	2	3	5	4	8	2	2	0	0	17
	Team					2	2	4							
	Totals		34-72	8-29	10-15	17	31	48	21	86	15	14	5	8	200
	- FG % 11-1 57.9% 2nd: 8-2 3FG %: 4-8 50.0% 2-6		40.0% 33.3%	3rd: 8-16	50.0% 0.0%	4th:	7-1 2-1		1.2%	Gam	e: 34 8-		47.2% 27.6%		Deadball
	FT %: 4-8 30.0% 2-0		33.3% 75.0%	2-3	66.7%		3-5		J.U% 1 በ%		10		27.0% 56.7%	1	Rebound

Officials: Shandra Twine, Marleah Vidal, Blanca Burns Technical fouls: MACU-None. North Texas-None. Attendance: 1007

North Texas 64 - Texas A&M Int'l 52 Texas A&M International 38 • 0-3

Denton, TX • 11/14/17

	xas Adri International	3	0-3												
			Total	3-Ptr		Rel	boun	ds .							
##	Player		FG-FGA	FG-FGA	FT-FTA	Off	Def	Tot	PF	TP	Α	TO	Blk	Stl	Min
11	Julia Hanni	f	0-3	0-0	2-4	2	1	3	4	2	2	3	0	0	25
22	Veshae A.Wilkinson	f	3-8	1-2	1-2	1	2	3	2	8	1	2	0	3	25
01	Tantashea Giger	g	3-10	2-5	0-0	2	4	6	3	8	3	7	1	0	34
05	Passionate Amukamara	g	2-8	2-7	2-2	2	2	4	4	8	1	6	0	0	28
21	Ashley Perez	g	0-3	0-2	0-0	0	5	5	0	0	1	0	0	1	26
02	Dannia Gonzalez		2-3	0-0	2-2	1	5	6	3	6	0	1	0	0	13
04	Renee Contreras		0-2	0-0	0-0	0	2	2	0	0	0	1	0	1	12
12	LaShae Rolle		0-5	0-0	0-0	1	1	2	1	0	0	4	0	0	13
30	Jaden Gonzales		1-3	1-3	3-4	0	1	1	2	6	0	2	0	2	19
32	Vanessa Oyola		0-1	0-1	0-0	0	0	0	0	0	1	0	0	0	5
	Team					4	0	4				1			
	Totals		11-46	6-20	10-14	13	23	36	19	38	9	27	1	7	200
	- FG % 6-14 42.9% 2nd: 2-		18.2%	3rd: 1-10		4th:			8.2%	Game			23.9%		Deadbal
		-6 -6	33.3%	0-6	0.0%		1-4		5.0%		6-2		30.0%		Rebound

#### North Texas 64 ● 2-0

			Total	3-Ptr		Rel	ooun	ds .							
##	Player		FG-FGA	FG-FGA	FT-FTA	Off	Def	Tot	PF	TP	Α	TO	Blk	Stl	Min
34	BUCKNER, Micayla	f	9-11	0-0	2-5	2	7	9	1	20	0	2	3	2	30
02	GOODHART, Grace	g	3-9	1-7	2-2	0	2	2	2	9	3	5	0	4	30
23	BRADLEY, Terriell	g	4-14	0-1	0-0	3	0	3	4	8	2	0	0	1	19
24	MIMS, Trena	g	4-10	0-1	0-1	0	3	3	3	8	2	2	0	2	33
33	HOLMES, Lauren	g	4-8	0-3	0-0	3	2	5	2	8	1	2	0	4	29
10	HENDERSON, Adrianna		1-3	0-1	1-2	1	2	3	1	3	0	1	0	0	13
12	POLAND, Jada		0-2	0-0	1-2	2	6	8	3	1	2	0	1	3	26
13	SHILLOW, Orianna		0-0	0-0	0-0	0	0	0	1	0	0	0	0	1	6
21	TERRELL, Deja		2-5	0-0	3-5	5	2	7	2	7	1	2	0	0	14
	Team					0	0	0							
	Totals		27-62	1-13	9-17	16	24	40	19	64	11	14	4	17	200
1st		15 -6	13.3% 16.7%	3rd: 7-14 0-3	50.0% 0.0% 33.3%	4th:	10-1 0-2	2 (	2.5%	Game	e: 27	13	3.5% 7.7%	R	Deadball

Officials: BILL LARANCE, METTA ROBERTS, ROCHELLE BENNETT Officials: DILL CHANGE, METTA ROBERTS, ROCHELLE BENNETT Technical fouls: Texas A&M International-None. North Texas-None. Attendance: 807 FIRST TIME TAMI AND UNT HAVE PLAYED IN WBB

#### Kansas State 55- North Texas 54 Denton, TX • 11/19/17

•••	State 35 • • 0														
			Total	3-Ptr		Reb	oun	ds .							
##	Player		FG-FGA	FG-FGA	FT-FTA	Off I	Def	Tot	PF	TP	Α	TO	Blk	Stl	Min
01	Page, Kaylee	f	3-8	1-4	4-5	1	2	3	0	11	1	0	1	0	32
11	Williams, Peyton	f	2-8	1-2	4-5	1	6	7	2	9	0	3	2	0	31
10	Goth, Kayla	g	4-8	0-1	3-6	0	4	4	3	11	5	2	0	2	36
12	Ranke, Rachel	g	5-14	4-10	0-0	1	3	4	1	14	0	1	0	3	34
50	Martin, Shaelyn	g	1-5	0-0	0-0	1	2	3	2	2	3	3	1	2	33
02	Goodrich, Cymone	e	1-4	0-0	0-0	0	2	2	1	2	1	1	0	1	20
33	Ray, Ashley		2-3	0-0	0-0	0	1	1	1	4	0	1	1	0	8
40	Lakes, Mary		0-0	0-0	2-4	2	1	3	1	2	0	1	1	0	6
	Team					1	5	6							
	Totals		18-50	6-17	13-20	7	26	33	11	55	10	12	6	8	200
	- FG % 4-12 33.3%	2nd: 6-13	46.2%	3rd: 2-15		4th:			1.0%	Game			86.0%		Deadball
	3FG %: 2-3 66.7%	1-4	25.0%	0-4	0.0%		3-6		1.0%		6-1		35.3%	F	Rebound

#### North Texas 54 • 2-1

			. I Utai			IVE	Journ	ius .							
##	Player		FG-FGA	FG-FGA	FT-FTA	Off	Def	Tot	PF	TP	Α	TO	Blk	Stl	Min
34	BUCKNER, Micayla	f	3-10	0-1	0-0	3	7	10	1	6	1	2	4	0	34
02	GOODHART, Grace	g	1-2	1-2	0-0	0	0	0	4	3	0	1	0	0	16
23	BRADLEY, Terriell	g	6-12	2-2	1-2	1	2	3	2	15	2	2	0	3	39
24	MIMS, Trena	g	5-11	1-1	0-0	1	1	2	4	11	4	2	0	0	30
33	HOLMES, Lauren	g	3-9	2-7	0-0	1	6	7	4	8	0	1	1	2	25
10	HENDERSON, Adrianna		2-5	1-2	0-0	0	1	1	5	5	1	3	0	1	20
12	POLAND, Jada		1-2	0-0	0-0	0	8	8	3	2	0	1	0	0	22
21	TERRELL, Deja		2-4	0-2	0-0	0	2	2	1	4	0	2	1	1	14
	Team					1	2	3				1			
	Totals		23-55	7-17	1-2	7	29	36	24	54	8	15	6	7	200
	- FG % 6-14 42.9% 2nd: 7- 3FG %: 1-4 25.0% 2- FT %: 1-2 50.0% 0-	4	41.2% 50.0% 0.0%	3rd: 4-9 1-3 0-0	44.4% 33.3% 0.0%	4th:	6-1 3-6 0-0	5 50	0.0% 0.0% 0.0%	Game	: 23 7- 1-	17 4	11.8% 11.2% 50.0%		Deadball Rebound 0

Total

3-Ptr

Officials: Scott Yarbrough, Travis Jones, Michelle Kramer Technical fouls: K-State-None. North Texas-None. Attendance: 1172

Score by periods	1st	2nd	3rd	4th	Total
K-State	11	17	8	19	55
North Texas	14	16	9	15	54

Last FG - K-STATE 4th-01:03, NT 4th-00:28. Largest lead - K-STATE by 6 1st-07:34, NT by 11 2nd-05:45. K-STATE led for 05:35. NT led for 29:13. Game was tied for 05:12.

	In	Off	2nd	Fast	
Points	Paint	T/O	Chanc	Break	Bench
K-STATE	18	11	4	9	8
NT	24	4	2	0	11

Score tied - 6 times. Lead changed - 8 times.

## North Texas 50, - Coastal Carolina 34 Daytona Beach, FL. • 11/23/17

North Texas 50

			Total	3-Ptr		Rel	oour	ds							
##	Player		FG-FGA	FG-FGA	FT-FTA	Off	Def	Tot	PF	TP	Α	TO	Blk	Stl	Min
02	GOODHART, Grace	*	4-11	2-6	0-0	0	1	1	2	10	3	0	0	5	32
23	BRADLEY, Terriell	*	7-13	2-2	4-5	0	2	2	0	20	2	2	0	1	35
24	MIMS, Trena	*	3-10	0-1	1-1	4	2	6	2	7	2	0	0	0	27
33	HOLMES, Lauren	*	1-6	0-2	0-0	4	2	6	3	2	0	2	1	1	19
34	BUCKNER, Micayla	*	1-3	0-0	0-2	4	2	6	3	2	0	1	1	1	21
03	SMITH, Brittany		1-6	0-2	0-0	0	1	1	1	2	4	5	0	2	23
10	HENDERSON, Adrianna		0-0	0-0	0-0	0	1	1	1	0	1	2	0	0	5
12	POLAND, Jada		1-2	0-0	0-0	0	1	1	1	2	0	2	1	3	19
21	TERRELL, Deja		2-7	1-2	0-2	2	3	5	2	5	1	1	2	0	19
	Team					0	2	2							
	Totals		20-58	5-15	5-10	14	17	31	15	50	13	15	5	13	200
		-15 -5 -6	33.3% 40.0% 66.7%	3rd: 5-15 1-2 0-0	33.3% 50.0% 0.0%	4th:	5-1 2-5 0-0	5 40	5.7% 0.0% 0.0%	Gam	e: 20 5-: 5-:	15 3	34.5% 33.3% 50.0%		Deadbal Rebound 3

#### **COASTAL CAROLINA 34**

			Total	3-Ptr		Reb	oun	ds .							
##	Player		FG-FGA	FG-FGA	FT-FTA	Off D	Def	Tot	PF	TP	Α	TO	Blk	Stl	Min
02	Blanding, Breelyn	*	1-2	0-1	0-0	0	0	0	0	2	1	4	0	1	17
10	Adams, Jas	*	5-16	0-5	2-2	3	5	8	3	12	1	3	0	0	39
30	Hamilton, Naheria	*	2-6	0-0	3-4	4	6	10	1	7	0	3	2	0	37
32	Williams, DJ	*	2-5	0-0	1-2	0	4	4	2	5	0	5	0	4	24
54	Davis, Alise	*	0-1	0-0	1-2	2	3	5	3	1	0	2	0	0	18
01	Visone, Mery		2-6	1-2	2-2	1	3	4	1	7	4	3	0	2	23
14	West, Kaylin		0-5	0-1	0-0	0	2	2	2	0	1	1	0	1	19
20	Camp, Janae		0-1	0-0	0-0	2	2	4	2	0	0	7	0	0	21
40	Williams, Jamie		0-1	0-0	0-0	0	0	0	0	0	0	0	0	0	2
	Team					4	1	5				1			
	Totals		12-43	1-9	9-12	16	26	42	14	34	7	29	2	8	200
	- FG % 3-11 27.3% 3FG %: 0-1 0.0% FT %: 2-2 100.0	2nd: 3-11 1-3 0-0	27.3% 33.3% 0.0%	3rd: 4-12 0-3 5-8	33.3% 0.0% 62.5%	4th:	2-9 0-2 2-2	0	.2% ).0% 00.0	Game:	12 1- 9-:	9 1	27.9% 11.1% 75.0%		Deadball Rebound 1

Officials: MARK BERGER/ BRYAN NICHOLS/ CHAD TUCKER Technical fouls: North Texas-None. COASTAL CAROLINA-None. Attendance:

Score by periods	1st	2nd	3rd	4th	Total
North Texas	11	16	11	12	50
COASTAL CAROLINA	8	7	13	6	34

Points Paint NT 20 COASTA 12

North Texas 63 - Detroit Mercy 57 Daytona Beach, FL • 11/24/17

**DETROIT 57 • 0-5** 

			Total	3-Ptr		Rel	boun	ds .							
#	# Player		FG-FGA	FG-FGA	FT-FTA	Off	Def	Tot	PF	TP	Α	TO	Blk	Stl	Min
0	2 BROWN, Kayla	*	2-7	1-2	2-4	0	1	1	1	7	1	2	0	0	19
0	5 MARINKOVIC, Anja	*	5-11	4-7	2-4	1	1	2	3	16	0	2	0	1	24
1	1 TOBEL, Lexey	*	1-4	0-3	0-0	1	6	7	4	2	0	2	0	0	21
2	o URBANICK, Nicole	*	0-5	0-4	1-2	1	8	9	3	1	2	2	0	1	37
2	3 COHEN, Brianne	*	4-9	1-2	12-13	2	4	6	4	21	2	6	1	1	29
0	1 MILLER, Ashley		1-3	0-0	0-0	3	1	4	3	2	0	1	1	0	11
0	RISTOVSKI, Lola		0-2	0-2	0-0	0	1	1	2	0	2	1	0	0	13
1	o JACKSON, Brittney		2-3	1-1	1-4	0	3	3	2	6	0	2	0	0	26
2	2 OATIS, Zoey		1-1	0-0	0-2	0	2	2	3	2	0	2	0	0	20
	Team					3	3	6							
	Totals		16-45	7-21	18-29	11	30	41	25	57	7	20	2	3	200

North Texas 63 ● 4-1

			Total	3-Ptr		Rel	ooun	ds							
##	Player		FG-FGA	FG-FGA	FT-FTA	Off	Def	Tot	PF	TP	Α	TO	Blk	Stl	Min
02	GOODHART, Grace	*	2-6	1-4	0-0	0	3	3	0	5	0	0	0	0	10
23	BRADLEY, Terriell	*	6-12	0-2	10-11	1	7	8	3	22	0	2	0	3	38
24	MIMS, Trena	*	0-4	0-2	2-2	0	2	2	3	2	0	0	0	0	24
33	HOLMES, Lauren	*	7-14	3-7	2-2	2	2	4	2	19	1	1	0	3	34
34	BUCKNER, Micayla	*	1-5	0-0	0-0	0	3	3	4	2	0	2	0	0	20
03	SMITH, Brittany		0-4	0-0	4-6	1	1	2	5	4	6	1	1	1	29
10	HENDERSON, Adrianna		4-11	0-2	1-1	2	2	4	3	9	0	2	0	1	22
12	POLAND, Jada		0-4	0-0	0-2	3	1	4	4	0	0	2	0	0	16
13	SHILLOW, Orianna		0-0	0-0	0-0	0	0	0	0	0	0	0	0	0	0+
21	TERRELL, Deja		0-3	0-0	0-0	4	0	4	3	0	0	1	1	1	7
	Team					3	3	6							
	Totals		20-63	4-17	19-24	16	24	40	27	63	7	11	2	9	200
1st	- FG % 4-17 23.5% 2nd: 8-	19	42.1%	3rd: 3-13	23.1%	4th:	5-1	4 35	5.7%	Gam	e: 20	-6	31.7%		Deadba

Officials: MARK BERGER/ BRYAN NICHOLS/ CALVIN GARTH Technical fouls: DETROIT-None. North Texas-None.

6

North Texas 47 - SMU 40 Denton, TX • 11/29/17

SMU 40 • 3-5

			Total	3-Ptr		Rel	boun	ds							
##	Player		FG-FGA	FG-FGA	FT-FTA	Off	Def	Tot	PF	TP	Α	TO	Blk	Stl	Min
13	BRADSHAW, Klara	f	2-6	0-0	2-2	0	2	2	1	6	0	2	3	0	21
00	PERRY, Kiara	g	0-5	0-1	3-6	2	6	8	2	3	3	4	0	1	35
02	WHITFIELD, Ariana	g	1-5	1-3	0-0	3	2	5	1	3	0	2	1	2	31
03	ADAMS, McKenzie	g	5-16	0-1	5-6	0	3	3	4	15	0	5	0	4	37
04	REESE, Mikayla	g	0-3	0-1	0-0	0	0	0	4	0	0	3	0	1	15
12	SMITH, Morgan		0-1	0-1	0-0	0	0	0	0	0	0	1	0	0	3
15	COLLINS, Stephanie		3-4	0-0	0-1	3	7	10	1	6	0	2	0	0	19
20	THOMAS, Dai'ja		2-4	0-0	3-5	4	6	10	2	7	2	1	0	1	30
33	CASH, Johnasia		0-1	0-0	0-0	0	3	3	2	0	0	3	0	1	9
	Team					1	1	2				1			
	Totals		13-45	1-7	13-20	13	30	43	17	40	5	24	4	10	200
	50 % 20 22 22 2				42.50				70/						S 11

North Texas 47 ● 5-1

			Total	3-Ptr		Rel	boun	ds .							
##	Player		FG-FGA	FG-FGA	FT-FTA	Off	Def	Tot	PF	TP	Α	TO	Blk	Stl	Min
34	BUCKNER, Micayla	f	5-9	0-0	0-2	0	11	11	4	10	0	0	0	0	32
03	SMITH, Brittany	g	3-5	1-2	2-2	0	4	4	2	9	1	4	0	0	30
23	BRADLEY, Terriell	g	3-14	0-5	5-5	3	2	5	3	11	1	1	0	1	37
24	MIMS, Trena	g	2-5	0-0	0-2	3	1	4	1	4	4	2	0	2	29
33	HOLMES, Lauren	g	1-13	1-9	0-0	0	0	0	1	3	1	0	1	1	37
02	GOODHART, Grace		2-2	1-1	0-0	0	0	0	2	5	0	2	1	0	10
10	HENDERSON, Adrianna		1-3	1-3	0-0	0	1	1	0	3	0	1	0	1	7
12	POLAND, Jada		0-2	0-0	0-0	1	2	3	2	0	0	1	0	0	12
21	TERRELL, Deja		1-3	0-1	0-1	0	0	0	3	2	0	0	0	0	6
	Team					4	1	5				1			
	Totals		18-56	4-21	7-12	11	22	33	18	47	7	12	2	5	200
		14 -6 -0	35.7% 33.3% 0.0%	3rd: 3-16 0-6 0-0	18.8% 0.0% 0.0%	4th:	: 6-1 1-4 5-8	25	0.0% 5.0% 2.5%	Game:	18 4-2 7-	21 1	32.1% 19.0% 58.3%		Deadball Rebound 2

Officials: Scott Yarbrough, Brian Hall, Metta Roberts Technical fouls: SMU-None. North Texas-None. Attendance: 3243

7

#### North Texas 66 - Tulsa 43 Denton, TX • 12/2/17

Tulsa 43 • 3-5

			Total	3-Ptr		Rel	boun	ds							
##	Player		FG-FGA	FG-FGA	FT-FTA	Off	Def	Tot	PF	TP	Α	TO	Blk	Stl	Min
00	ELLIOTT, Kendrian	f	2-4	0-0	2-4	2	3	5	3	6	0	3	1	0	16
02	PEREZ, Tatyana	g	3-9	2-3	0-0	1	2	3	0	8	0	3	0	1	28
03	WAKEFIELD, Erika	g	0-7	0-0	0-0	4	0	4	3	0	1	0	0	1	25
10	GAULDEN, Alexis	g	2-3	1-2	4-6	0	2	2	5	9	1	6	0	1	30
21	LESCAY, Rebecca	g	2-5	0-0	0-0	1	2	3	2	4	0	2	0	1	27
04	RICHARDS, Addison		0-2	0-2	0-0	0	0	0	2	0	0	0	0	0	9
05	BUTLER, Jasmine		0-1	0-0	5-6	2	0	2	0	5	1	0	0	0	6
22	BRADY, Morgan		0-2	0-1	0-0	0	1	1	3	0	0	1	0	0	20
25	SCALES, Tyjae'		0-0	0-0	1-2	0	0	0	1	1	0	0	0	0	8
30	VORNES, Krystan		0-4	0-0	5-6	3	5	8	3	5	0	1	0	0	15
33	POLK, Crystal		2-7	0-0	1-2	0	1	1	1	5	1	1	0	0	16
	Team					2	4	6				1			
	Totals		11-44	3-8	18-26	15	20	35	23	43	4	18	1	4	200
1ct	- FG % 3-0 33 3% 2nd: 3-1	۸	30 006	3rd: 1-14	28 604	. Ath	- 1-1	1 (	106	Gami	a. 11	-A .	5 00%		) Deadhal

#### North Texas 66 ● 6-1

			Total	3-Ptr		Re	boun	ds							
##	Player		FG-FGA	FG-FGA	FT-FTA	Off	Def	Tot	PF	TP	Α	TO	Blk	Stl	Min
34	BUCKNER, Micayla	f	2-5	0-0	2-2	2	2	4	4	6	0	2	1	0	18
03	SMITH, Brittany	g	2-4	1-2	1-2	0	2	2	3	6	3	2	0	1	26
23	BRADLEY, Terriell	g	8-13	3-5	4-5	2	2	4	2	23	3	2	1	0	30
24	MIMS, Trena	g	5-8	0-0	5-9	1	1	2	4	15	1	0	0	1	34
33	HOLMES, Lauren	g	4-18	3-12	0-0	3	4	7	1	11	0	1	2	2	30
02	GOODHART, Grace		0-3	0-2	0-0	0	3	3	1	0	2	1	0	1	20
10	HENDERSON, Adrianna		0-1	0-1	1-2	3	2	5	2	1	1	1	0	0	15
12	POLAND, Jada		0-1	0-0	1-2	1	3	4	3	1	0	2	0	0	13
13	SHILLOW, Orianna		0-1	0-1	0-0	0	0	0	0	0	0	0	0	0	2
21	TERRELL, Deja		1-1	0-0	1-2	2	2	4	4	3	0	1	0	0	12
	Team					4	3	7							
	Totals		22-55	7-23	15-24	18	24	42	24	66	10	12	4	5	200
1ct	EC 0/ E 13 41 70/ 2nd E	12	20 EW	2ed: 4.16	25.00%	. Ath	0 1	4 5	7 10/-	Com			10.00%		Doadhal

Officials: Brian Garland, Bill Larance, Chaney Muench Technical fouls: Tulsa-None. North Texas-None. Attendance: 1181 LAST TIME THESE SCHOOLS MET WAS DEC. 3, 2017 8

#### Indiana 68 - North Texas 63 Bloomington, Ind. • 12/5/17

North Texas 63 ● 6-2

			Total	3-Ptr		Rel	ooun	ds							
##	Player		FG-FGA	FG-FGA	FT-FTA	Off	Def	Tot	PF	TP	Α	TO	Blk	Stl	Min
34	BUCKNER, Micayla	f	1-1	0-0	0-0	0	2	2	2	2	0	1	1	0	20
03	SMITH, Brittany	g	3-5	1-1	0-0	0	1	1	4	7	0	2	0	2	28
23	BRADLEY, Terriell	g	9-24	0-4	4-4	3	7	10	4	22	1	6	0	2	37
24	MIMS, Trena	g	3-7	0-0	3-6	0	1	1	2	9	4	3	0	1	40
33	HOLMES, Lauren	g	4-8	1-3	2-3	1	0	1	3	11	0	1	0	3	24
02	GOODHART, Grace		0-3	0-2	0-0	0	1	1	3	0	1	0	0	1	14
10	HENDERSON, Adrianna		2-2	1-1	2-2	0	1	1	2	7	1	2	0	1	16
12	POLAND, Jada		0-1	0-0	1-2	1	3	4	2	1	1	0	0	0	6
21	TERRELL, Deja		2-4	0-0	0-0	2	3	5	3	4	0	1	1	0	15
	Team					0	1	1							
	Totals		24-55	3-11	12-17	7	20	27	25	63	8	16	2	10	200
		15 -5 -9	26.7% 20.0% 55.6%	3rd: 8-13 1-2 2-3	61.5% 50.0% 66.7%	4th:	5-1- 1-3 5-5	33	5.7% 3.3% .00.0	Game:	24 3-: 12	11	43.6% 27.3% 70.6%		Deadba Reboun

Indiana 68 • 5-4

			Total	3-Ptr		Ret	oun	ds							
##	Player		FG-FGA	FG-FGA	FT-FTA	Off	Def	Tot	PF	TP	Α	TO	Blk	Stl	Min
11	Royster, Kym	f	3-6	0-0	7-7	0	2	2	4	13	0	6	1	2	26
33	Cahill, Amanda	f	7-14	1-2	0-2	5	7	12	3	15	2	2	0	2	37
01	Yeaney, Bendu	g	0-2	0-1	0-0	0	2	2	5	0	0	3	0	0	21
03	Buss, Tyra	g	9-14	1-2	7-11	0	4	4	1	26	5	5	0	0	40
13	Penn, Jaelynn	g	0-2	0-1	0-0	0	0	0	4	0	2	0	0	0	21
02	Warthen, Keyanna		3-7	0-1	2-2	2	5	7	2	8	4	4	1	0	27
12	Marchese, Linsey		1-3	0-0	0-4	3	1	4	1	2	0	0	0	0	14
31	Wickware, Bre		2-2	0-0	0-0	0	2	2	0	4	1	0	0	0	14
	Team					2	2	4				1			
	Totals		25-50	2-7	16-26	12	25	37	20	68	14	21	2	4	200
	- FG % 7-11 63.6% 2nd: 3FG %: 2-2 100.0 FT %: 5-7 71.4%	7-18 0-2 6-12	38.9% 0.0% 50.0%	3rd: 4-11 0-2 2-2	36.4% 0.0% 100.0	4th:	7-1 0-1 3-5	. (	0.0% 0.0% 0.0%	Game	25 2- 16	7 2	50.0% 28.6% 51.5%		Deadball Rebound 3,1

Officials: Beverly Roberts, Roy Gulbeyan, Missy Broks Technical fouls: North Texas-None. Indiana-None. Attendance: 2303

Score by periods	1st	2nd	3rd	4th	Total
North Texas	14	14	19	16	63
Indiana	21	20	10	17	68

Last FG - NT 4th-03:52, IND 4th-00:20. Largest lead - NT by 3 4th-06:31, IND by 15 3rd-08:09. NT led for 03:55. IND led for 34:45. Game was tied for 01:20 Points Paint T/O Chanc Break Bench NT 34 23 12 8 12 IND 38 15 13 9 14

> Score tied - 3 times. Lead changed - 7 times.

#### North Texas 70 - La Salle 44 *Denton, TX* • 12/9/17

#### La Salle 44 • 4-6

			Total	3-Ptr		Re	boun	ıds							
##	Player		FG-FGA	FG-FGA	FT-FTA	Off	Def	Tot	PF	TP	Α	TO	Blk	Stl	Min
25	MILLER, Shalina	f	4-9	0-0	0-0	2	5	7	2	8	1	5	3	1	28
44	FREELAND, Ashanti	f	3-3	0-0	1-2	2	3	5	2	7	0	3	1	0	35
01	EDWARDS, Shaquana	g	1-4	0-0	0-0	0	2	2	0	2	1	2	0	1	22
15	MILLER, Adreana	g	0-3	0-1	0-0	0	0	0	3	0	0	3	0	0	8
21	GRIFFIN, Amy	g	5-18	0-4	2-2	0	8	8	3	12	3	7	2	1	40
11	KING, Deja		3-6	0-0	1-1	0	2	2	3	7	2	3	1	2	31
14	NICHOLLS, Michelle		0-1	0-0	0-0	0	0	0	1	0	1	2	1	0	19
22	REESE, Jeryn		1-1	0-0	0-0	1	1	2	0	2	0	1	0	0	5
35	NGWAFANG, Sofilia		2-2	0-0	2-4	3	3	6	3	6	0	1	1	0	12
	Team					1	3	4							
	Totals		19-47	0-5	6-9	9	27	36	17	44	8	27	9	5	200

#### North Texas 70 ● 7-2

			lotai	_ 3-Ptr		. Kei	ooun	as							
##	Player		FG-FGA	FG-FGA	FT-FTA	Off	Def	Tot	PF	TP	Α	TO	Blk	Stl	Min
34	BUCKNER, Micayla	f	5-13	0-1	0-0	3	3	6	2	10	1	2	0	2	24
03	SMITH, Brittany	g	3-7	1-2	4-4	0	1	1	2	11	3	2	1	2	28
23	BRADLEY, Terriell	g	3-10	1-2	1-2	2	5	7	1	8	2	2	0	2	30
24	MIMS, Trena	g	3-6	0-0	1-2	1	2	3	1	7	3	3	0	1	27
33	HOLMES, Lauren	g	6-14	3-7	2-2	3	2	5	1	17	1	0	0	5	30
02	GOODHART, Grace		2-4	1-2	0-0	0	0	0	1	5	1	0	0	0	18
10	HENDERSON, Adrianna		0-4	0-0	4-4	4	1	5	1	4	0	0	0	2	18
12	POLAND, Jada		0-2	0-0	3-4	0	3	3	1	3	0	0	0	0	7
13	SHILLOW, Orianna		0-1	0-1	0-0	0	0	0	0	0	0	0	0	0	2
21	TERRELL, Deja		2-5	0-1	1-4	2	0	2	3	5	0	2	0	1	16
	Team					2	3	5							
	Totals		24-66	6-16	16-22	17	20	37	13	70	11	11	1	15	200
1st		19 -2 -4	36.8% 50.0% 75.0%	3rd: 6-16 2-4 5-6	37.5% 50.0% 83.3%	4th:	3-15 1-5 6-6	20	0.0% 0.0% .00.0	Game	e: 24 6-1 16	16	36.4% 37.5% 72.7%		Deadbal Rebound 4

Officials: Metta Roberts, Travis Jones, Marleah Vidal Technical fouls: La Salle-None. North Texas-None. Attendance: 996

#### UIC 70 - North Texas 67 Chicago, IL • 12/18/17

#### North Texas 67 • 7-3

			Total	3-Ptr		Rel	ooun	ds .							
##	Player		FG-FGA	FG-FGA	FT-FTA	Off	Def	Tot	PF	TP	Α	TO	Blk	Stl	Min
34	BUCKNER, Micayla	f	7-11	0-0	0-2	1	7	8	5	14	1	3	4	3	37
23	BRADLEY, Terriell	g	7-15	4-7	9-10	2	7	9	5	27	6	3	1	1	36
24	MIMS, Trena	g	1-4	0-1	0-0	1	3	4	5	2	3	3	0	0	18
3	SMITH, Brittany	g	2-6	0-2	0-2	0	1	1	4	4	6	4	0	1	29
33	HOLMES, Lauren	g	4-7	1-3	4-4	2	1	3	3	13	2	1	1	1	34
10	HENDERSON, Adrianna		0-0	0-0	0-0	0	0	0	0	0	0	0	0	0	2
12	POLAND, Jada		0-2	0-1	0-0	2	1	3	2	0	0	0	0	0	5
13	SHILLOW, Orianna		0-0	0-0	0-0	0	0	0	0	0	0	0	0	0	0+
2	GOODHART, Grace		3-6	1-4	0-0	0	2	2	1	7	2	3	0	3	33
21	TERRELL, Deja		0-0	0-0	0-0	1	0	1	1	0	0	0	0	0	6
	Team					2	2	4				1			
	Totals		24-51	6-18	13-18	11	24	35	26	67	20	18	6	9	200
	- FG % 8-11 72.7% 2nd: 6- 3FG %: 2-5 40.0% 4	15 -8	40.0% 50.0%	3rd: 6-10	60.0%	4th:	4-1 0-3		5.7%	Gam	e: 24 6-:		17.1% 33.3%		Deadball Rebound
		-5	60.0%	4-6	66.7%		4-4		0.00		13		2.2%	,	3

#### UIC 70 • 7-3

			Total	3-Ptr		Rel	ooun	ds .							
##	Player		FG-FGA	FG-FGA	FT-FTA	Off	Def	Tot	PF	TP	Α	TO	Blk	Stl	Min
30	JOHNSON, Gabryelle	f	6-8	0-0	5-8	6	6	12	5	17	0	1	0	2	38
44	ZAGORAC, Teodora	С	0-4	0-3	0-0	1	1	2	0	0	0	0	0	0	20
20	ETHERIDGE, Catera	g	1-4	0-0	0-0	0	2	2	2	2	2	2	0	0	25
3	BYRD, Brittany	g	8-20	4-11	4-9	2	2	4	1	24	5	3	0	1	40
5	TONEY, Taylor	g	3-7	1-1	3-4	1	3	4	4	10	4	2	0	0	25
10	TEDFORD, Tia		2-3	1-2	0-0	0	1	1	1	5	1	2	0	1	15
14	NNEJI, Jada		1-1	0-0	0-0	1	0	1	1	2	0	0	0	0	1
22	LAKE, Abreanna		0-1	0-0	0-0	0	0	0	1	0	1	2	0	1	9
35	LAMPLEY, Tylah		5-11	0-1	0-1	1	2	3	2	10	5	2	1	1	27
	Team					4	1	5							
	Totals		26-59	6-18	12-22	16	18	34	17	70	18	14	1	6	200
1 ct	EC 0/ 0.19 E0 00/ 2nd; 4	12	22.20/.	2ed: 6.12	46 20/	4th	7 1	. 45	00/.	Came	. 26		14 10/		oadball

4-12 33.3% 0-0 0.0% 1-4 25.0%

Total

Officials: Bob Enterline, Dorran Stewart, Erin Frias Technical fouls: North Texas-BRADLEY, Terriell. UIC-None. Attendance: 249

#### North Texas 63 - Eastern Illinois 61 (OT) Charleston, IL • 12/20/17

#### North Texas 63 • 8-3

			Total	3-Ptr		Rel	boun	ds							
##	Player		FG-FGA	FG-FGA	FT-FTA	Off	Def	Tot	PF	TP	Α	TO	Blk	Stl	Min
34	BUCKNER, Micayla	l f	2-4	0-0	2-4	3	6	9	3	6	0	5	0	3	29
02	GOODHART, Grac	e g	4-11	3-6	5-5	0	3	3	2	16	0	4	1	1	45
03	SMITH, Brittany	g	2-7	0-2	2-4	4	6	10	5	6	1	5	0	0	35
23	BRADLEY, Terriell	g	7-18	0-4	7-9	2	6	8	2	21	4	4	0	5	45
24	MIMS, Trena	g	2-5	0-1	3-4	1	2	3	3	7	0	3	0	2	32
12	POLAND, Jada		1-1	0-0	0-0	0	0	0	2	2	1	0	1	0	9
13	SHILLOW, Orianna	а	0-3	0-3	2-2	0	0	0	1	2	0	0	0	0	21
21	TERRELL, Deja		1-2	0-0	1-2	1	1	2	1	3	1	0	0	0	9
	Team					1	2	3				1			
	Totals		19-51	3-16	22-30	12	26	38	19	63	7	22	2	11	225
	- FG % 5-11 45.5% 3FG %: 1-4 25.0% FT %: 2-7 28.6%	2nd: 2-13 1-4 2-2	15.4% 25.0% 100.0	3rd: 4-11 1-5 11-1	36.4% 20.0% 100.0	4th:	5-1 0-2 5-8	. (	5.5% 0.0% 2.5%	Game:	: 19 3- 22	16	37.3% 18.8% 73.3%		Deadball Rebound 5

#### Eastern Illinois 61 • 1-9

##	Player		FG-FGA	FG-FGA	FT-FTA	Off	Def	Tot	PF	TP	Α	TO	Blk	Stl	Min
14	McRAE, Grace	f	3-5	0-0	0-0	2	0	2	2	6	0	2	0	2	29
32	NEHLS, Jennifer	f	1-8	0-5	2-4	0	2	2	3	4	2	4	0	2	39
12	TELLEZ, Carmen	g	2-11	2-8	0-0	2	3	5	4	6	4	4	0	1	37
15	STEELE, Taylor	g	7-10	3-5	4-6	0	5	5	3	21	3	4	0	1	45
20	BERRY, Danielle	g	2-9	1-6	2-2	2	4	6	4	7	4	3	0	5	43
11	PACE, Karle		0-0	0-0	0-0	0	2	2	2	0	0	3	0	1	5
21	STULL, Halle		6-9	3-6	1-2	2	4	6	1	16	0	2	1	1	25
31	SMITH, Jalisha		0-0	0-0	1-2	0	0	0	2	1	1	0	0	0	2
	Team					1	3	4							
	Totals		21-52	9-30	10-16	9	23	32	21	61	14	22	1	13	225
	- FG % 3-12 25.0% 3FG %: 1-8 12.5%	2nd: 6-12 3-7	50.0% 42.9%	3rd: 5-10 3-8	50.0% 37.5%	4th:	5-14 2-6		5.7% 3.3%	Game	e: 21 9-:		40.4% 30.0%		Deadball Rebound
	FT %: 2-4 50.0%	0-0	0.0%	3-4	75.0%		3-6	- 50	0.0%		10	-1 6	52.5%		2

Officials: Jeff Cross, Shane Bennett, Brad Maxey Technical fouls: North Texas-None. Eastern Illinois-None. Attendance: 287

Score by periods	1st	2nd	3rd	4th	ОТ	Total	]
North Texas	13	7	20	15	8	63	Poi:
Eastern Illinois	9	15	16	15	6	61	FIL

Last FG - NT OT-00:01, EIU OT-00:33. Largest lead - NT by 9 2nd-07:23, EIU by 9 3rd-04:58. NT led for 18:33. EIU led for 20:07. Game was tied for 06:20.

Score tied - 11 times. Lead changed - 11 times.

#### North Texas 63 - Oklahoma Panhandle St. 41 Denton, TX. • 12/30/17

Rehounds

#### Oklahoma Panhandle St. Univ. 41 • 8-2

			lotai	. J-FU		. Rei	Journ	us .							
##	Player		FG-FGA	FG-FGA	FT-FTA	Off	Def	Tot	PF	TP	Α	TO	Blk	Stl	Min
11	Hannah Faulks	f	2-7	0-0	1-1	2	2	4	4	5	0	2	1	0	22
21	Addison Munsch	f	1-6	0-2	1-4	0	2	2	4	3	2	7	0	1	27
23	Madison Dearmin	f	3-7	0-1	2-2	0	1	1	1	8	1	0	0	0	32
04	Morgan Latta	g	1-8	1-4	0-0	0	2	2	1	3	2	4	1	1	26
12	Monti Regier	g	5-6	3-4	0-0	1	2	3	1	13	1	3	0	1	35
05	Tierra Roberson		0-0	0-0	0-2	0	1	1	5	0	0	1	0	0	6
20	Hannah Southard		1-1	0-0	0-0	0	0	0	1	2	0	0	0	0	7
30	Naomi Rodriguez		0-1	0-0	0-0	1	2	3	1	0	0	2	0	0	20
35	TerayeGillium		2-2	0-0	1-3	2	3	5	1	5	0	1	0	0	14
42	Bree-Ann Carwin		1-2	0-0	0-0	0	2	2	0	2	0	1	0	0	11
	Team					2	7	9				2			
	Totals		16-40	4-11	5-12	8	24	32	19	41	6	23	2	3	200
1st	3FG %: 1-2 50.0% FT %: 1-1 100.0	2nd: 5-8 2-4 3-3	62.5% 50.0% 100.0	3rd: 1-9 0-2 1-4	11.1% 0.0% 25.0%	4th:	4-1: 1-3 0-4	33	5.4% 3.3% 0.0%	Game	16 4-1 5-1	11 :	40.0% 36.4% 41.7%		Deadbal Rebound 4

#### North Texas 63 ● 9-3

			Total	. 3-Ptr		Rel	ooun	ds							
##	Player		FG-FGA	FG-FGA	FT-FTA	Off	Def	Tot	PF	TP	Α	TO	Blk	Stl	Min
34	BUCKNER, Micayla	f	3-7	0-2	1-5	3	1	4	5	7	0	2	4	0	18
03	SMITH, Brittany	g	1-2	0-1	1-2	2	4	6	0	3	4	0	0	1	28
23	BRADLEY, Terriell	g	3-8	0-2	0-0	1	0	1	3	6	2	4	0	3	26
24	MIMS, Trena	g	1-4	0-0	2-2	2	2	4	0	4	1	0	0	2	29
33	HOLMES, Lauren	g	8-18	2-7	1-1	8	5	13	3	19	2	0	2	5	30
02	GOODHART, Grace		0-9	0-7	0-0	1	1	2	0	0	0	0	0	0	18
10	HENDERSON, Adrianna		2-4	1-1	1-2	0	0	0	1	6	0	0	0	1	19
12	POLAND, Jada		1-2	0-0	1-2	0	0	0	2	3	0	1	0	0	10
13	SHILLOW, Orianna		0-2	0-2	0-0	0	1	1	0	0	0	0	0	0	4
21	TERRELL, Deja		6-11	0-1	3-6	3	3	6	1	15	0	0	1	3	18
	Team					2	2	4							
	Totals		25-67	3-23	10-20	22	19	41	15	63	9	7	7	15	200
1st		15 -5 -3	40.0% 20.0% 66.7%	3rd: 7-17 0-5 5-10	0.0%	4th:	5-19 0-6 2-4		5.3% 0.0% 0.0%	Game:	25- 3-2 10-	3 1	7.3% 3.0% 0.0%		Deadball Rebound 6

Officials: D'Lynn Schertz, Shandra Twine, Marleah Vidal Technical fouls: Oklahoma Panhandle St. Univ.-None. North Texas-None. Attendance: 397

Score by periods 1st 2nd 3rd 4th Total 
 Oklahoma Panhandle St. Univ.
 14
 15
 3
 9
 41

 North Texas
 17
 15
 19
 12
 63

LA Tech 61 - North Texas 53 *Ruston, LA* • 1/3/18

North Texas 53 • 9-4 (0-1)

			Total	3-Ptr		Rel	boun	ds							
##	Player		FG-FGA	FG-FGA	FT-FTA	Off	Def	Tot	PF	TP	Α	TO	Blk	Stl	Min
03	SMITH, Brittany	*	1-2	0-0	3-4	0	2	2	4	5	7	4	0	1	32
23	BRADLEY, Terriell	*	8-20	3-9	4-5	2	3	5	0	23	2	3	0	2	39
24	MIMS, Trena	*	2-4	0-0	0-0	0	1	1	0	4	0	1	1	0	28
33	HOLMES, Lauren	*	1-15	1-7	2-2	3	1	4	4	5	1	0	1	3	36
34	BUCKNER, Micayla	*	5-10	0-0	0-2	4	8	12	3	10	0	2	3	1	36
02	GOODHART, Grace		1-3	0-1	1-2	0	4	4	4	3	1	2	0	1	18
10	HENDERSON, Adrianna		1-2	1-1	0-0	1	1	2	2	3	0	2	0	0	6
12	POLAND, Jada		0-0	0-0	0-0	0	0	0	0	0	0	0	0	0	1
21	TERRELL, Deja		0-1	0-0	0-0	0	0	0	4	0	0	0	1	0	4
	Team					3	4	7							
	Totals		19-57	5-18	10-15	13	24	37	21	53	11	14	6	8	200

3rd: 7-16 43.8% 2-5 40.0% 3-3 100.0

: FG % 4-14 28.6% 2nd: 3-12 25.0% 3FG %: 1-4 25.0% 1-4 25.0% FT %: 0-0 0.0% 5-6 83.3% Louisiana Tech 61 • 10-4 (1-0)

			Total	3-Ptr		Ret	ooun	ds .							
##	Player		FG-FGA	FG-FGA	FT-FTA	Off	Def	Tot	PF	TP	Α	TO	Blk	Stl	Min
03	LANG, Kierra	*	0-3	0-2	2-2	0	2	2	0	2	2	2	0	0	35
04	ANTHONY, Kierra	*	7-15	0-3	4-4	0	6	6	3	18	1	3	0	2	31
24	STAHLY, Taylor	*	4-7	4-7	2-2	0	1	1	1	14	2	1	0	0	32
32	WHITNEY, Zhanae	*	2-5	0-0	1-2	2	4	6	5	5	1	3	0	2	23
34	MALONE, Alexus	*	7-17	0-0	2-5	6	6	12	3	16	0	2	0	2	34
10	DIXON, Amber		1-1	0-0	3-4	1	1	2	1	5	4	2	0	0	14
12	MCCUTCHEON, Daria		0-0	0-0	0-0	2	1	3	3	0	0	0	0	0	12
14	MCLEOD, Anna		0-1	0-1	0-0	0	1	1	0	0	1	0	0	0	11
23	CLEAVER, Reauna		0-4	0-0	1-4	0	2	2	0	1	0	1	0	0	8
	Team					2	2	4							
	Totals		21-53	4-13	15-23	13	26	39	16	61	11	14	0	6	200
		5-12	41.7%	3rd: 7-13	53.8%	4th:	3-1-	4 21	1.4%	Gam	e: 21	-5 :	39.6%	Γ	Deadball
	3FG %: 0-1 0.0%	1-2	50.0%	1-4	25.0%		2-6		3.3%		4-1		30.8%	F	Rebound

Officials: Gina Cross, Carla Fountain, Darren McClure Technical fouls: North Texas-None. Louisiana Tech-None. Attendance: 1749

Rice 50 - North Texas 49 *Denton, TX* • 1/5/18

Rice 50 • 11-2 (1-0)

			Total	3-Ptr		Rel	boun	ds							
##	Player		FG-FGA	FG-FGA	FT-FTA	Off	Def	Tot	PF	TP	Α	TO	Blk	Stl	Min
22	IADEMARCO, Nicol	e f	3-12	3-9	4-6	1	5	6	2	13	1	3	0	1	38
23	CHRISMAN, Alexah	1 f	3-3	0-0	0-0	1	3	4	4	6	3	5	1	1	28
10	KNIGHT, Wendy	g	5-9	3-4	0-0	4	2	6	3	13	1	2	1	2	37
13	OGWUMIKE, ERICA	A g	2-12	0-4	5-8	3	14	17	2	9	1	4	1	0	39
21	STANTON, Gabriell	e g	2-6	1-5	4-4	0	0	0	2	9	3	2	0	0	33
02	WIGGINS, Sydne		0-1	0-1	0-0	0	2	2	0	0	0	0	0	0	7
05	GRIGSBY, Lauren		0-0	0-0	0-0	0	1	1	1	0	0	0	0	1	13
40	OZOUDE, Gabby		0-0	0-0	0-0	0	0	0	1	0	0	0	0	0	5
	Team					2	0	2				3			
	Totals		15-43	7-23	13-18	11	27	38	15	50	9	19	3	5	200
	- FG % 6-11 54.5% 3FG %: 3-7 42.9% FT %: 0-0 0.0%	2nd: 1-11 1-6 3-4	9.1% 16.7% 75.0%	3rd: 5-10 1-5 3-4	50.0% 20.0% 75.0%	4th:	3-1 2-5 7-1	40	7.3% 0.0% 0.0%	Game:	15 7-1 13	23 3	34.9% 30.4% 72.2%		Deadball Rebound

	F1 %: U-U	0.0%	3-4	/5.0%	3-4	/5.0%		/-10	) /1	J.U%		13	-1 /	2.2%		3
No	rth Texas	49 • 9-5 (0	-2)	)												
				Total	3-Ptr		Rel	boun	ds							
##	Player			FG-FGA	FG-FGA	FT-FTA	Off	Def	Tot	PF	TP	Α	TO	Blk	Stl	Min
34	BUCKNER,	Micayla	f	1-6	0-1	0-0	1	2	3	2	2	0	1	2	0	22
02	GOODHAR	T, Grace	g	1-3	1-3	0-0	0	0	0	3	3	2	2	0	0	19
03	SMITH, Bri	ttany	g	1-6	0-0	1-2	2	3	5	3	3	3	0	0	0	34
23	BRADLEY,	Terriell	g	2-12	0-3	9-10	3	4	7	4	13	2	1	0	1	37
33	HOLMES, I	auren	g	4-16	3-10	0-0	2	2	4	3	11	0	0	0	6	34
10	HENDERS(	ON, Adrianna		1-3	0-1	0-0	1	3	4	0	2	0	0	0	0	9
12	POLAND, J	ada		0-0	0-0	1-2	1	0	1	0	1	0	0	0	0	3
21	TERRELL,	Deja		6-7	0-1	2-4	3	1	4	4	14	0	2	2	2	17
24	MIMS, Trei	na		0-1	0-0	0-0	1	1	2	2	0	0	1	1	0	25
	Team						1	3	4							
	Totals			16-54	4-19	13-18	15	19	34	21	49	7	7	5	9	200

1st - FG % 3-14 21.4% 2nd: 4-14 28.6% 3rd: 3-13 23.1% 4th: 6-13 46.2% Game: 16-5 29.6% Deadball 3FG %: 2-5 40.0% 1-4 25.0% 0-5 0.0% 1-5 20.0% 4-19 21.1% Rebound FT %: 2-2 100.0 1-2-2 100.0 4-6 66.7% 5-8 62.5% 13-1 72.2% 1 Officials: Mark Zentz, Susan Blauch, Ashley Gilpin Technical fouls: Rice-OGWUMIKE, ERICA; IADEMARCO, Nicole. North Texas-TERRELL, Deja; BRADLEY, Terriell. Attendance: 1211

#### North Texas 63 - Old Dominion 46 Denton, TX • 1/11/18

Old Dominion 46 • 2-14 (0-3)

			Total	3-Ptr		Rel	ooun	ds							
##	Player		FG-FGA	FG-FGA	FT-FTA	Off	Def	Tot	PF	TP	Α	TO	Blk	Stl	Min
24	BREW, Carley		f 0-1	0-0	0-0	2	8	10	4	0	0	1	1	0	26
34	OIGBOKIE, Odegua	3	f 1-7	0-0	4-7	2	0	2	3	6	1	5	0	0	30
02	TIMMONS, MaKayla		6-10	2-5	5-5	0	0	0	2	19	1	3	0	2	37
05	MORRIS, Victoria		0-4	0-2	0-0	0	5	5	3	0	1	3	0	0	39
30	JACKSON, Ashley		3-5	1-1	2-3	0	2	2	4	9	0	5	1	1	20
00	LOFTUS, Kelly		0-4	0-4	0-0	0	0	0	1	0	0	2	0	0	16
11	EDWARDS, Taylor		3-4	0-0	1-1	1	2	3	5	7	0	3	0	3	21
14	CARTER, Dejah		2-2	0-0	0-1	1	0	1	3	4	0	0	0	0	8
32	HARDEN, Lovie		0-0	0-0	1-2	0	1	1	0	1	0	0	0	0	3
	Team					2	2	4				1			
	Totals		15-37	3-12	13-19	8	20	28	25	46	3	23	2	6	200
	- FG % 3-8 37.5% 3FG %: 1-4 25.0% FT %: 0-0 0.0%	2nd: 5-1 1-1 6-7		3rd: 3-9 0-2 4-6	33.3% 0.0% 66.7%	4th:	4-1 1-5 3-6	20	0.0% 0.0% 0.0%	Game:	15 3-1	12 2	10.5% 25.0% 58.4%		Deadball Rebound 2

North Texas 63 • 10-5 (1-2)

			lotai	3-Ptr		Ret	ooun	as .							
##	Player		FG-FGA	FG-FGA	FT-FTA	Off	Def	Tot	PF	TP	Α	TO	Blk	Stl	Min
34	BUCKNER, Micayla	f	2-3	0-0	2-2	2	0	2	4	6	0	2	0	1	22
02	GOODHART, Grace	g	2-9	1-6	0-0	1	2	3	3	5	1	0	0	2	27
03	SMITH, Brittany	g	3-9	2-5	0-0	2	1	3	0	8	5	1	0	1	24
23	BRADLEY, Terriell	g	6-12	4-7	7-9	1	3	4	0	23	3	1	0	0	33
33	HOLMES, Lauren	g	3-7	2-4	0-0	1	2	3	2	8	0	3	1	0	24
10	HENDERSON, Adrianna		2-5	1-4	2-2	1	1	2	1	7	0	3	0	2	15
12	POLAND, Jada		0-1	0-0	5-10	2	3	5	4	5	0	0	0	1	10
13	SHILLOW, Orianna		0-0	0-0	0-0	0	0	0	0	0	0	0	0	0	2
21	TERRELL, Deja		0-1	0-1	0-0	0	3	3	3	0	0	2	1	0	15
24	MIMS, Trena		0-2	0-1	1-2	1	1	2	1	1	1	0	0	0	28
	Team					3	2	5				1			
	Totals		18-49	10-28	17-25	14	18	32	18	63	10	13	2	7	200
	- FG % 4-13 30.8% 2nd: 7-1 3FG %: 1-6 16.7% 6-1 FT %: 3-4 75.0% 1-	2	50.0% 50.0% 50.0%	3rd: 4-13 2-7 10-1	28.6%	4th:	3-9 1-3 3-6	33	3.3% 3.3% 0.0%	Gam	e: 18 10 17	-2	36.7% 35.7% 58.0%		Deadball Rebound 5

Officials: Eric Koch, Chaney Muench, Shandra Twine Technical fouls: Old Dominion-OIGBOKIE, Odegua. North Texas-None. Attendance: 1028

Score by periods	1st	2nd	3rd	4th	Total
Old Dominion	7	17	10	12	46
North Texas	12	21	20	10	63

Off 2nd Fast T/O Chanc Break Bench 14 9 0 12 21 18 2

#### North Texas 73 - Charlotte 68 Denton, TX. • 1/13/18

Charlotte 68 • 6-11 (2-2)

			Total	3-Ptr		Ret	oun	ds							
##	Player		FG-FGA	FG-FGA	FT-FTA	Off	Def	Tot	PF	TP	Α	TO	Blk	Stl	Min
15	JAMISON-MYERS,I	Nyilah f	7-12	0-0	2-5	5	5	10	4	16	0	2	2	1	32
34	PEARSON, Dara	f	3-9	0-0	0-2	5	5	10	0	6	0	0	0	2	29
04	RAVENTÓS, Laia	g	6-16	2-4	5-5	0	3	3	3	19	7	3	0	3	37
13	WILSON, Octavia	g	5-9	1-3	3-3	1	0	1	2	14	3	4	0	1	28
44	RANSOM, Amaya	g	1-9	0-5	0-0	0	3	3	1	2	4	4	0	0	34
03	LINNEY, Mariah		3-5	0-1	0-0	1	0	1	1	6	1	0	0	0	14
22	HARLEY, Lauren		1-2	0-0	0-0	3	3	6	1	2	0	2	0	1	22
30	ROBINSON, Jaida		1-1	0-0	1-1	1	0	1	3	3	0	2	0	0	4
	Team					2	2	4							
	Totals		27-63	3-13	11-16	18	21	39	15	68	15	17	2	8	200
	- FG % 9-21 42.9% BFG %: 1-4 25.0% FT %: 4-5 80.0%	2nd: 5-12 1-3 0-0	41.7% 33.3% 0.0%	3rd: 8-15 0-2 5-8	53.3% 0.0% 62.5%	4th:	5-1: 1-4 2-3	25	3.3% 5.0% 5.7%	Game	: 27 3-: 11	13 2	12.9% 23.1% 58.8%		Deadball Rebound 2

North Texas 73 • 11-5 (2-2)

			Total	3-Ptr		. Ret	oun	ds ု							
##	Player		FG-FGA	FG-FGA	FT-FTA	Off	Def	Tot	PF	TP	Α	TO	Blk	Stl	Min
34	BUCKNER, Micayla	f	5-10	0-0	0-0	1	5	6	3	10	1	3	0	0	35
02	GOODHART, Grace	g	4-8	4-6	2-2	0	2	2	0	14	6	2	0	2	29
03	SMITH, Brittany	g	2-6	0-0	0-2	0	3	3	2	4	7	4	0	3	34
23	BRADLEY, Terriell	g	6-9	3-5	7-10	3	4	7	4	22	2	4	3	3	32
33	HOLMES, Lauren	g	2-6	2-5	0-0	1	1	2	3	6	0	2	1	0	20
10	HENDERSON, Adrianna		2-2	0-0	0-0	0	0	0	0	4	1	0	0	0	9
12	POLAND, Jada		1-2	0-0	0-0	0	1	1	2	2	1	0	0	1	10
21	TERRELL, Deja		0-0	0-0	0-0	0	0	0	1	0	0	0	0	0	5
24	MIMS, Trena		5-8	1-2	0-0	0	1	1	1	11	2	3	1	0	26
	Team					2	4	6				1			
	Totals		27-51	10-18	9-14	7	21	28	16	73	20	19	5	9	200
		14 -3 -0	57.1% 33.3% 0.0%	3rd: 6-10 3-5 5-8	60.0% 60.0% 62.5%	4th:	5-13 4-6 4-6	66	3.5% 5.7% 5.7%	Gam	e: 27 10 9-:	-1 5	2.9% i5.6% i4.3%		Deadball Lebound 1

Officials: Kylie Galloway, Carla Fountain, Chris Sauceda Technical fouls: Charlotte-None. North Texas-None. Attendance: 643

Score by periods	1st	2nd	3rd	4th	Total
Charlotte	23	11	21	13	68
North Texas	18	17	20	18	73

Last FG - CHA 4th-03:24, NT 4th-00:26. Largest lead - CHA by 11 1st-05:17, NT by 5 3rd-02:05. CHA led for 28:03. NT led for 08:05. Game was tied for 03:52.

Score tied - 7 times. Lead changed - 17 times.

Middle Tennessee 56 - North Texas 48 Murfreesboro, TN • 1/18/18 North Texas 48 • 11-6, 2-3

			Total	3-Ptr		Rel	boun	ıds							
##	Player		FG-FGA	FG-FGA	FT-FTA	Off	Def	Tot	PF	TP	Α	TO	Blk	Stl	Min
34	BUCKNER, Micayla	f	4-5	0-0	0-0	3	1	4	5	8	0	2	1	0	13
02	GOODHART, Grace	g	2-10	2-7	2-4	0	1	1	1	8	1	3	0	0	22
03	SMITH, Brittany	g	0-0	0-0	2-2	0	3	3	3	2	2	2	0	0	34
23	BRADLEY, Terriell	g	2-12	1-2	5-6	1	6	7	2	10	1	2	0	0	38
33	HOLMES, Lauren	g	4-11	0-5	1-2	2	1	3	3	9	0	1	0	3	22
10	HENDERSON, Adrianna		1-2	0-0	0-0	0	1	1	2	2	2	1	0	1	16
12	POLAND, Jada		1-2	1-1	0-0	0	2	2	2	3	0	0	0	1	16
21	TERRELL, Deja		1-2	0-0	0-0	0	2	2	0	2	1	2	2	0	17
24	MIMS, Trena		2-6	0-0	0-0	2	0	2	0	4	0	0	0	0	22
	Team					2	2	4							
	Totals		17-50	4-15	10-14	10	19	29	18	48	7	13	3	5	200
1st	- FG % 2-11 18.2% 2nd: 5-	11	45.5%	3rd: 4-14	28.6%	4th:	6-1-	4 42	2.9%	Game	: 17	-5 3	34.0%		Deadbal

Middle Tennessee 56 • 11-7, 3-2

			Total	3-Ptr		Rel	boun	ıds							
##	Player		FG-FGA	FG-FGA	FT-FTA	Off	Def	Tot	PF	TP	Α	TO	Blk	Stl	Min
00	JOHNSON, Alex	f	2-7	1-2	3-5	0	3	3	3	8	1	6	0	2	28
23	LYON, Gabby	f	2-4	0-1	0-0	3	5	8	2	4	2	4	0	2	32
05	SISSOM, Abbey	g	1-4	1-2	4-4	0	2	2	1	7	2	2	0	0	34
12	LOURO, Jess	g	5-10	4-8	0-0	0	6	6	2	14	3	1	0	1	39
14	COLLIER, Katie	g	1-2	1-2	2-6	0	4	4	1	5	0	2	0	0	22
13	MAJORS, Jordan		0-1	0-0	0-0	0	0	0	0	0	0	0	0	1	3
15	JONES, Anna		6-9	3-5	0-0	3	0	3	4	15	3	2	0	2	25
24	REUTER, Rebecca		1-4	1-3	0-0	2	3	5	0	3	1	0	0	0	17
	Team					0	1	1				2			
	Totals		18-41	11-23	9-15	8	24	32	13	56	12	19	0	8	200
1st	: - FG % 3-12 25.0% 3FG %: 2-8 25.0% FT %: 2-2 100.0	2nd: 4-13 2-7 0-0	30.8% 28.6% 0.0%	3rd: 6-11 4-5 1-2	54.5% 80.0% 50.0%	4th:	5-5 3-3 6-1	3 1	100.0 100.0 4.5%	Game	2: 18 11 9-	-2 4	43.9% 47.8% 50.0%		Deadba Rebour

Officials: Dawn Marsh, Royce Blevins, Marcus Smith Technical fouls: North Texas-None. Middle Tennessee-None. Attendance: 3230

UAB 68- North Texas 52 Birmingham, AL • 1/20/18

North Texas 52 • 11-7, 2-4

			Total	3-Ptr		Rel	ooun	ds .							
##	Player		FG-FGA	FG-FGA	FT-FTA	Off	Def	Tot	PF	TP	Α	TO	Blk	Stl	Min
34	BUCKNER, Micayla	f	1-5	0-0	2-6	2	2	4	3	4	1	3	0	2	23
02	GOODHART, Grace	g	2-4	1-2	0-0	0	0	0	2	5	1	0	0	1	23
03	SMITH, Brittany	g	4-9	1-3	3-4	0	6	6	3	12	2	3	1	0	30
23	BRADLEY, Terriell	g	6-15	1-4	8-9	2	5	7	2	21	2	6	1	4	38
33	HOLMES, Lauren	g	2-7	0-3	0-0	2	3	5	1	4	0	0	1	1	31
10	HENDERSON, Adrianna		0-3	0-2	2-4	0	0	0	2	2	0	1	0	0	12
12	POLAND, Jada		0-0	0-0	0-2	1	1	2	4	0	0	2	0	0	14
21	TERRELL, Deja		1-3	0-1	0-0	1	1	2	2	2	0	1	0	0	10
24	MIMS, Trena		1-9	0-1	0-0	1	1	2	2	2	3	0	0	1	19
	Team					3	1	4							
	Totals		17-55	3-16	15-25	12	20	32	21	52	9	16	3	9	200
1st	- FG % 6-16 37.5% 2nd: 2-:	11	18.2%	3rd: 3-11	27.3%	4th:	6-1	7 3	5.3%	Game	: 17	-5 3	30.9%	[	Deadball

UAB 68 • 15-3, 4-1

			lotal	3-Ptr		Rei	ooun	ds .							
##	Player		FG-FGA	FG-FGA	FT-FTA	Off	Def	Tot	PF	TP	Α	TO	Blk	Stl	Min
24	RAWLS, Kara	f	2-6	0-0	0-0	2	8	10	4	4	1	2	1	2	20
00	BARNES, Miyah	g	4-6	2-2	2-2	0	1	1	4	12	10	4	0	2	31
03	VENDRELL, Angela	g	0-3	0-1	0-0	0	8	8	2	0	3	5	3	3	30
20	KUZMANIC, Deanna	g	2-5	1-1	0-0	0	1	1	3	5	3	2	0	0	17
32	CHILDRESS, Rachael	g	3-10	2-6	8-8	0	1	1	0	16	3	1	0	0	37
02	SINGLETON, Whytney		0-1	0-0	4-4	0	1	1	2	4	1	2	1	0	8
04	ROLDAN, Talia		0-0	0-0	0-0	0	0	0	0	0	0	0	0	0	2
12	MAGEE, Trista		0-2	0-1	2-2	1	1	2	3	2	0	0	0	0	5
13	THOMAS, Katelynn		11-11	0-0	0-0	0	0	0	3	22	0	3	0	0	19
14	LEWIS, T'erra		0-1	0-0	0-0	0	0	0	0	0	0	0	0	0	2
22	GARLAND, Maya		0-1	0-0	0-0	0	0	0	0	0	0	0	0	0	2
23	KERSTEIN, Lea		1-3	1-2	0-0	0	3	3	0	3	0	1	0	0	20
34	JOHNSON, Imani		0-0	0-0	0-0	0	3	3	3	0	0	0	0	0	7
	Team					3	2	5							
	Totals		23-49	6-13	16-16	6	29	35	24	68	21	20	5	7	200

WKU 79 - North Texas 65 *Denton, TX* • 1/26/18

Western Kentucky 79 • 15-5 (6-1)

			Total	3-Ptr		Reb	oun	ds .							
##	Player		FG-FGA	FG-FGA	FT-FTA	Off	Def	Tot	PF	TP	Α	TO	Blk	Stl	Min
15	ELGEDAWY, Raneem	f	5-10	0-0	2-4	4	2	6	5	12	0	0	2	1	20
23	BROWN, Ivy	f	6-11	1-3	3-3	4	2	6	4	16	2	1	3	2	33
32	SMITH, Kayla	f	0-0	0-0	0-0	0	1	1	0	0	0	0	0	0	3
05	CREECH, Whitney	g	0-2	0-0	2-2	0	1	1	2	2	0	2	0	1	12
10	BROWN, Tashia	g	9-26	0-0	10-11	2	2	4	2	28	2	3	0	2	37
03	BOPP, Sidnee		3-3	1-1	0-0	0	1	1	2	7	4	2	1	1	20
04	GIVENS, Dee		4-11	2-7	0-0	2	3	5	0	10	3	0	1	2	26
12	TAMPA, Nichel		0-1	0-0	0-0	0	0	0	3	0	0	0	0	2	22
22	PORTER, Sherry		2-3	0-0	0-0	2	2	4	3	4	1	0	0	0	27
	Team					2	3	5							
-	Totals		29-67	4-11	17-20	16	17	33	21	79	12	8	7	11	200
	- FG % 9-20 45.0% 2nd: 3FG %: 1-4 25.0% FT %: 2-2 100.0	6-19 0-2 7-9	31.6% 0.0% 77.8%	3rd: 8-14 2-3 5-5	57.1% 66.7% 100.0	4th:	6-14 1-2 3-4	50	2.9% 0.0% 5.0%	Game	29- 4-1 17-	1 3	43.3% 36.4% 35.0%		Deadball Rebound 2

North Texas 65 • 11-8 (2-5)

			Total	3-Ptr		. Rel	boun	ids .							
##	Player		FG-FGA	FG-FGA	FT-FTA	Off	Def	Tot	PF	TP	Α	TO	Blk	Stl	Min
12	POLAND, Jada	f	2-5	0-0	0-0	2	8	10	3	4	0	1	0	0	34
34	BUCKNER, Micayla	f	6-8	0-0	1-2	4	3	7	2	13	0	4	0	0	27
03	SMITH, Brittany	g	1-5	0-0	0-0	1	3	4	4	2	3	4	0	2	32
23	BRADLEY, Terriell	g	6-16	4-5	13-15	2	4	6	3	29	1	4	2	1	38
24	MIMS, Trena	g	5-9	1-1	0-0	1	2	3	0	11	6	1	0	0	37
02	GOODHART, Grace		1-2	0-1	0-0	0	0	0	2	2	0	3	0	0	15
10	HENDERSON, Adrianna		1-6	0-3	2-2	0	1	1	2	4	0	4	0	0	12
21	TERRELL, Deja		0-1	0-0	0-0	1	0	1	2	0	0	0	0	0	5
	Team					4	2	6							
	Totals		22-52	5-10	16-19	15	23	38	18	65	10	21	2	3	200
1st	- FG % 4-16 25.0% 2nd: 4-	10	40.0%	3rd: 4-10	40.0%	4th:	10-	1 62	2.5%	Gam	e: 22	-5 4	12.3%		Deadball

Officials: Maj Forsberg, Neonta Williams, Rochelle Bennett Technical fouls: Western Kentucky-None. North Texas-None. Attendance: 1134

Score by periods	1st	2nd	3rd	4th	Total
Western Kentucky	21	19	23	16	79
North Texas	13	11	17	24	65

UTEP 50 - North Texas 48 Denton, TX. • 1/28/18

UTEP 50 • (13-7, 4-3)

			lotai	. 3-Ptr		ке	boun	as .							
##	Player		FG-FGA	FG-FGA	FT-FTA	Off	Def	Tot	PF	TP	Α	TO	Blk	Stl	Min
03	ALEXANDER, Jordan	f	3-9	1-3	1-2	1	12	13	2	8	0	3	1	1	37
42	SEDA, Tamara	f	3-10	0-1	7-10	1	5	6	2	13	2	0	0	1	38
10	COOK, Faith	g	0-2	0-2	0-0	0	2	2	3	0	1	4	0	0	29
14	HOWELL, Najala	g	3-7	1-3	3-4	0	7	7	1	10	0	2	0	1	35
44	ZEC, Katarina	g	4-9	3-5	0-0	1	1	2	4	11	2	2	0	0	29
00	JENKINS, Jordan		1-1	1-1	1-2	0	1	1	1	4	0	1	0	0	10
01	PATTERSON, Roeshon		0-1	0-0	2-2	0	1	1	3	2	1	1	0	1	13
05	PUC, Zuzanna		0-0	0-0	2-2	2	0	2	0	2	0	0	0	0	8
24	TAPPS, Rachel		0-0	0-0	0-0	0	0	0	0	0	0	0	0	0	1
	Team					0	0	0				2			
	Totals		14-39	6-15	16-22	5	29	34	16	50	6	15	1	4	200
1s		10 -3 -8	50.0% 33.3% 75.0%	3rd: 2-12 2-6 4-4	16.7% 33.3% 100.0	4th	1-8 1-3 3-6	33	2.5% 3.3% 0.0%	Game:	14 6-1 16	15 4	35.9% 10.0% 72.7%		Deadball Rebound 5

North Texas 48 • (11-9, 2-6)

			lotai	3-Ptr		Kei	ooun	as .							
##	Player		FG-FGA	FG-FGA	FT-FTA	Off	Def	Tot	PF	TP	Α	TO	Blk	Stl	Min
12	POLAND, Jada	f	3-4	0-1	1-2	1	5	6	0	7	1	3	1	1	33
34	BUCKNER, Micayla	f	1-3	0-1	2-2	1	2	3	4	4	0	1	1	2	25
03	SMITH, Brittany	g	5-10	1-2	1-3	0	1	1	0	12	2	1	0	0	30
23	BRADLEY, Terriell	g	7-18	3-7	5-7	1	3	4	3	22	0	1	0	1	38
24	MIMS, Trena	g	1-5	0-0	0-0	1	1	2	3	2	7	2	0	1	32
02	GOODHART, Grace		0-0	0-0	0-2	0	0	0	1	0	0	0	0	0	2
10	HENDERSON, Adrianna		0-1	0-0	0-0	0	0	0	1	0	0	1	0	0	6
21	TERRELL, Deja		0-1	0-0	1-2	1	1	2	5	1	0	1	0	0	15
33	HOLMES, Lauren		0-6	0-4	0-0	2	2	4	2	0	0	2	1	1	19
	Team					0	6	6							
	Totals		17-48	4-15	10-18	7	21	28	19	48	10	12	3	6	200
		12 -3 -4	33.3% 66.7% 25.0%	3rd: 4-11 1-4 7-8	36.4% 25.0% 87.5%	4th:	3-1 1-7 0-0	14	0.0% 1.3% 0.0%	Game	e: 17 4-: 10	15 2	35.4% 26.7% 55.6%		Deadbal Rebound 3

Officials: Chaney Muench, Chris Sauceda, Marcus Clayton Technical fouls: UTEP-None. North Texas-None. Attendance: 1302

Score by periods	1st	2nd	3rd	4th	Total
UTEP	17	17	10	6	50
North Texas	14	11	16	7	48

21

#### UTSA 70 - North Texas 58 San Antonio, TX • 2/2/18

#### North Texas 58 • 11-10, 2-7 C-USA

			Total	3-Ptr		Rel	boun	ıds							
##	Player		FG-FGA	FG-FGA	FT-FTA	Off	Def	Tot	PF	TP	Α	TO	Blk	Stl	Min
12	POLAND, Jada	f	1-1	0-0	0-0	3	3	6	5	2	0	1	2	1	18
34	BUCKNER, Micayla	f	3-9	0-0	0-2	2	1	3	4	6	0	1	0	0	18
03	SMITH, Brittany	g	1-6	0-2	1-5	0	0	0	3	3	2	1	0	1	24
23	BRADLEY, Terriell	g	6-17	1-3	6-8	4	5	9	4	19	2	2	0	2	34
24	MIMS, Trena	g	0-7	0-0	0-0	1	2	3	2	0	1	2	0	2	26
02	GOODHART, Grace		2-7	0-2	0-0	0	2	2	0	4	1	0	0	0	21
10	HENDERSON, Adrianna		6-10	2-3	2-3	2	1	3	3	16	0	0	0	1	20
21	TERRELL, Deja		2-5	0-0	3-6	4	1	5	4	7	0	1	3	3	22
33	HOLMES, Lauren		0-4	0-1	1-2	1	2	3	3	1	1	1	0	1	17
	Team					0	0	0							
	Totals		21-66	3-11	13-26	17	17	34	28	58	7	9	5	11	200
1 ct	EC 0/ 6 10 22 20/ 2nd 6		22.20/.	2 nd 2 10	15 00/	4th	1	1 5	4 E0/.	Com	. 21	٠.	01 00%	,	Doadha

#### UTSA 70 • 4-17, 2-7 C-USA

			Total 3-Ptr Rebounds												
##	Player		FG-FGA	FG-FGA	FT-FTA	Off	Def	Tot	PF	TP	Α	TO	Blk	Stl	Min
20	KEKEC, Kourtney	f	2-3	1-1	0-0	0	4	4	2	5	1	2	0	2	27
21	BENSON, Marie	f	4-13	0-0	11-14	2	8	10	4	19	0	1	1	1	25
40	MARLOW, Billie	С	0-1	0-0	0-0	1	3	4	3	0	1	0	1	0	18
31	HEINEMAN, Carlie	g	6-7	5-5	2-2	0	3	3	4	19	0	6	0	1	38
34	DONALD, Karrington	g	2-5	0-1	1-2	0	2	2	1	5	2	4	0	0	24
04	CHIDOMERE, Crystal		4-9	0-0	5-10	1	6	7	4	13	5	3	2	2	29
15	TOTH, Timea		0-0	0-0	1-2	0	1	1	3	1	0	3	0	0	13
23	HAWKINS, Tija		3-5	0-0	2-3	4	2	6	4	8	2	3	0	0	23
33	BENSON, Barbara		0-0	0-0	0-0	0	0	0	2	0	1	1	0	0	3
	Team					3	3	6							
	Totals		21-43	6-7	22-33	11	32	43	27	70	12	23	4	6	200
	- FG % 6-17 35.3% 2nd: 3FG %: 3-3 100.0 FT %: 4-7 57.1%	5-7 0-1 4-6	71.4% 0.0% 66.7%	3rd: 6-11 2-2 8-12	100.0	4th:	4-8 1-1 6-8	1	0.0%	Gam	e: 21 6-	7 8	18.8% 35.7%	F	Deadbal

Officials: Mark Zentz, Metta Roberts, Gina Cross Technical fouls: North Texas-None. UTSA-CHIDOMERE, Crystal. Attendance: 605 22

North Texas 92- FIU 46 Miami, FL. • 2/8/18

#### North Texas 92 • 12-10, 3-7 C-USA

	Total 3-Ptr Rebounds														
##	Player		FG-FGA	FG-FGA	FT-FTA	Off	Def	Tot	PF	TP	Α	TO	Blk	Stl	Min
02	GOODHART, Grace	*	4-8	2-4	0-0	0	4	4	0	10	4	0	0	1	26
03	SMITH, Brittany	*	1-5	0-1	0-0	1	1	2	0	2	10	0	0	1	26
23	BRADLEY, Terriell	*	11-15	9-10	1-2	1	6	7	3	32	2	2	1	1	32
24	MIMS, Trena	*	4-7	0-0	0-0	1	2	3	1	8	3	0	1	2	26
34	BUCKNER, Micayla	*	6-10	0-0	0-0	2	3	5	3	12	1	2	2	0	18
10	HENDERSON, Adrianna		5-7	0-1	0-1	2	3	5	3	10	2	0	0	3	19
12	POLAND, Jada		2-6	1-2	2-2	2	2	4	1	7	1	1	0	0	13
13	SHILLOW, Orianna		0-3	0-3	0-0	0	0	0	0	0	1	1	1	0	8
21	TERRELL, Deja		3-6	0-0	0-0	2	3	5	2	6	0	2	0	0	13
33	HOLMES, Lauren		2-3	1-2	0-0	0	3	3	0	5	3	0	0	2	19
	Team					2	3	5							
	Totals		38-70	13-23	3-5	13	30	43	13	92	27	8	5	10	200
	- FG % 10-1 71.4% 2nd: 9- 3FG %: 3-6 50.0% 5- FT %: 2-2 100.0 0-	-8	47.4% 62.5% 0.0%	3rd: 11-2 3-4 1-2	55.0% 75.0% 50.0%	4th:	8-1 2-5 0-1	5 40	7.1% 0.0% 0.0%	Game	e: 38- 13- 3-	-2 5	4.3% 6.5% 60.0%		Deadball Rebound 1

#### FIU 46 • 6-17, 3-4 C-USA

			Total	3-Ptr		Reb	oun	ds .							
##	Player		FG-FGA	FG-FGA	FT-FTA	Off	Def	Tot	PF	TP	Α	TO	Blk	Stl	Min
01	POUND, Kiandre'a	*	2-6	1-2	0-0	4	1	5	0	5	0	3	2	0	26
02	LEE, Cabria	*	0-4	0-3	0-0	0	2	2	2	0	2	2	0	0	30
03	SNIPES, Lauryn	*	2-6	2-4	0-0	1	3	4	1	6	1	2	0	0	38
15	HUDSON, Kristian	*	5-22	2-9	3-4	0	2	2	2	15	4	3	0	0	36
23	CAVANAUGH, Callie	*	2-4	0-0	1-1	0	0	0	0	5	0	0	0	0	15
10	TAYLOR, TaMiracle		2-6	0-2	5-7	1	4	5	2	9	1	4	1	2	31
12	DEMERY, Quira		1-1	0-0	0-0	0	0	0	2	2	0	1	0	1	8
34	WALKER, Shante		1-4	0-1	2-2	2	8	10	1	4	0	3	1	0	16
	Team					2	0	2							
	Totals		15-53	5-21	11-14	10	20	30	10	46	8	18	4	3	200
	- FG % 3-16 18.8% 2nd: 3FG %: 2-5 40.0% FT %: 0-0 0.0%	3-10 2-6 1-2	30.0% 33.3% 50.0%	3rd: 6-14 1-6 6-8	42.9% 16.7% 75.0%	4th:	3-13 0-4 4-4		1.1% 1.0% 00.0	Game:	15 5-1 11	21 2	28.3% 23.8% 78.6%		Deadball Rebound

Officials: Troy Winters, Meadow Overstreet, Xiomara Cruz Technical fouls: North Texas-None. FIU-None. Attendance: 298

23

#### North Texas 65 - Florida Atlantic 51 Boca Raton, FL. • 2/10/18

#### North Texas 65 • 13-10, 4-7 CUSA

	Total 3-Ptr Rebounds														
##	Player		FG-FGA	FG-FGA	FT-FTA	Off	Def	Tot	PF	TP	Α	TO	Blk	Stl	Min
02	GOODHART, Grace	*	1-3	1-2	1-2	0	2	2	2	4	0	0	0	1	19
03	SMITH, Brittany	*	0-3	0-0	0-0	0	1	1	4	0	2	4	0	0	26
23	BRADLEY, Terriell	*	6-12	1-3	7-8	1	4	5	1	20	2	1	0	0	33
24	MIMS, Trena	*	2-7	0-1	0-0	1	0	1	4	4	1	4	0	0	29
34	BUCKNER, Micayla	*	0-1	0-0	0-0	0	1	1	1	0	1	1	0	0	6
10	HENDERSON, Adrianna		3-6	1-2	1-2	0	2	2	0	8	0	0	0	0	21
12	POLAND, Jada		0-2	0-0	0-0	0	1	1	3	0	1	2	0	1	13
21	TERRELL, Deja		4-9	0-0	3-3	4	5	9	3	11	0	2	2	0	24
33	HOLMES, Lauren		6-12	4-9	2-3	3	6	9	3	18	0	0	0	3	31
	Team					1	1	2				1			
	Totals		22-55	7-17	14-18	10	23	33	21	65	7	15	2	5	202
		16 -6 -3	37.5% 33.3% 66.7%	3rd: 7-12 2-3 7-9	58.3% 66.7% 77.8%	4th:	6-14 1-3	33	2.9% 3.3% 00.0	Game	: 22 7-: 14	17 4	10.0% 11.2% 77.8%		Deadball Rebound

#### Florida Atlantic 51 • 10-11, 4-6 CUSA

				Total	3-Ptr		Rel	boun	ds							
_	##	Player		FG-FGA	FG-FGA	FT-FTA	Off	Def	Tot	PF	TP	Α	TO	Blk	Stl	Min
	00	FORD, Danneal	*	4-9	0-0	4-4	1	4	5	4	12	3	1	0	0	30
	13	WILLIAMS, DaChe	*	0-1	0-1	0-0	0	0	0	2	0	0	1	0	0	13
	15	CEDENO, Sasha	*	7-15	0-4	6-6	2	8	10	0	20	0	6	2	2	39
	32	KENCY, Malia	*	4-8	2-3	0-0	0	4	4	2	10	3	2	0	2	37
	50	MYERS, Melinda	*	1-5	1-3	2-2	0	2	2	3	5	2	3	0	0	28
,	05	DOYLE, Raven		1-3	0-0	0-0	1	2	3	2	2	0	2	0	0	16
	10	WILLIAMS, Jamaria		0-1	0-0	0-0	1	1	2	3	0	1	1	0	0	13
	31	GABRIEL, Ra'Kyra		0-4	0-0	2-4	1	4	5	5	2	0	3	0	1	24
		Team					1	0	1				1			
		Totals		17-46	3-11	14-16	7	25	32	21	51	9	20	2	5	200
		- FG % 9-17 52.9% 2nd: 8FG %: 2-6 33.3% FT %: 1-2 50.0%	3-12 1-4 3-4	25.0% 25.0% 75.0%	3rd: 3-8 0-0 6-6	37.5% 0.0% 100.0	4th:	2-9 0-1 4-4	. (	2.2% 0.0% .00.0	Game	2: 17 3-: 14	11 :	37.0% 27.3% 37.5%		Deadbal Rebound

Officials: Bill Larance, Bryan Garland, Angelica Suffren Technical fouls: North Texas-None. Florida Atlantic-None. Attendance: 786

Score by periods	1st	2nd	3rd	4th	Total
North Texas	12	16	23	14	65
Florida Atlantic	21	10	12	8	51

	In	Off	2nd	Fast	
Points	Paint	T/O	Chanc	Break	Benc
NT	20	15	13	0	37
FAU	18	18	2	0	4

## **2017-18 C-USA STATS**

					Total		3-Poi	nt	F-Thro	w		Rebou	nds									
##	Player	gp-gs	min	avg	fg-fga	fg%	3fg-fga	3fg%	ft-fta	ft%	off	def	tot	avg	pf	dq	а	to	blk	stl	pts	avg
23	BRADLEY, Terriell	11-11	392	35.6	66-158	.418	30-58	.517	72-89	.809	21	47	68	6.2	26	0	19	27	7	15	234	21.3
34	BUCKNER, Micayla	11-11	245	22.3	34-70	.486	0-2	.000	7-16	.438	22	28	50	4.5	34	1	4	22	9	6	75	6.8
33	HOLMES, Lauren	10-6	253	25.3	24-87	.276	13-50	.260	6-9	.667	17	23	40	4.0	24	0	5	9	5	20	67	6.7
02	GOODHART, Grace	11-7	221	20.1	20-57	.351	12-34	.353	6-12	.500	1	17	18	1.6	18	0	17	12	0	8	58	5.3
10	HENDERSON, Adriann	11-0	145	13.2	22-47	.468	5-17	.294	9-14	.643	7	13	20	1.8	16	0	5	12	0	7	58	5.3
03	SMITH, Brittany	11-11	326	29.6	19-61	.311	4-13	.308	11-22	.500	6	24	30	2.7	26	0	45	24	1	9	53	4.8
24	MIMS, Trena	11-6	298	27.1	22-65	.338	2-6	.333	1-2	.500	10	12	22	2.0	16	0	24	14	4	6	47	4.3
21	TERRELL, Deja	11-0	147	13.4	17-36	.472	0-3	.000	9-15	.600	16	17	33	3.0	30	1	1	13	11	5	43	3.9
12	POLAND, Jada	11-3	165	15.0	10-23	.435	2-4	.500	9-18	.500	12	26	38	3.5	24	1	4	10	3	6	31	2.8
13	SHILLOW, Orianna	2-0	10	5.0	0-3	.000	0-3	.000	0-0	.000	0	0	0	0.0	0	0	1	1	1	0	0	0.0
	Team										21	28	49					3				
	Total	11	2202		234-607	.386	68-190	.358	130-197	.660	133	235	368	33.5	214	3	125	147	41	82	666	60.5
	Opponents	11	2200		215-534	.403	58-162	.358	157-212	.741	113	270	383	34.8	203	4	118	196	30	69	645	58.6

TEAM STATISTICS	NT	OPP
SCORING	666	645
Points per game	60.5	58.6
Scoring margin	+1.9	-
FIELD GOALS-ATT	234-607	215-534
Field goal pct	.386	.403
3 POINT FG-ATT	68-190	58-162
3-point FG pct	.358	.358
3-pt FG made per game	6.2	5.3
FREE THROWS-ATT	130-197	157-212
Free throw pct	.660	.741
F-Throws made per game	11.8	14.3
REBOUNDS	368	383
Rebounds per game	33.5	34.8
Rebounding margin	-1.4	-
ASSISTS	125	118
Assists per game	11.4	10.7
TURNOVERS	147	196
Turnovers per game	13.4	17.8
Turnover margin	+4.5	-
Assist/turnover ratio	0.9	0.6
STEALS	82	69
Steals per game	7.5	6.3
BLOCKS	41	30
Blocks per game	3.7	2.7
ATTENDANCE	5318	7037
Home games-Avg/Game	5-1064	6-1173
Neutral site-Avg/Game	-	0-0

Score by Periods	1st	2nd	3rd	4th	Totals
North Texas	147	163	184	172	666
Opponents	169	155	181	140	645

	Date	Opponent		Score	Att.
*	01/03/18	at Louisiana Tech	L	53-61	1749
*	1/5/18	RICE	L	49-50	1211
*	1/11/18	OLD DOMINION	W	63-46	1028
*	1/13/18	CHARLOTTE	W	73-68	643
*	01/18/18	at Middle Tennessee	L	48-56	3230
*	01/20/18	at UAB	L	52-68	369
*	1/26/18	WESTERN KENTUCKY	L	65-79	1134
*	1/28/18	UTEP	L	48-50	1302
*	2/2/18	at UTSA	L	58-70	605
*	02/08/18	at FIU	W	92-46	298
*	02/10/18	at Florida Atlantic	W	65-51	786

<sup>\* =</sup> Conference game

@MeanGreenWBB 🛂 📵 🖪 #GMG #PRIDE

## **2017-18 SEASON STATS**

					Total		3-Poir	nt	F-Thro	w		Rebou	ınds									
##	Player	gp-gs	min	avg	fg-fga	fg%	3fg-fga	3fg%	ft-fta	ft%	off	def	tot	avg	pf	dq	а	to	blk	stl	pts	avg
23	BRADLEY, Terriell	23-23	793	34.5	137-324	.423	43-98	.439	118-144	.819	43	91	134	5.8	58	1	50	59	9	38	435	18.9
33	HOLMES, Lauren	21-17	578	27.5	72-217	.332	33-120	.275	21-25	.840	49	54	103	4.9	49	0	14	19	13	50	198	9.4
34	BUCKNER, Micayla	23-23	547	23.8	79-157	.503	0-6	.000	14-40	.350	46	83	129	5.6	72	3	7	45	28	17	172	7.5
24	MIMS, Trena	23-17	638	27.7	55-145	.379	3-13	.231	18-31	.581	26	35	61	2.7	48	1	50	34	4	17	131	5.7
02	GOODHART, Grace	23-13	496	21.6	45-132	.341	24-81	.296	13-20	.650	2	38	40	1.7	38	0	33	29	2	23	127	5.5
03	SMITH, Brittany	21-19	605	28.8	38-112	.339	10-29	.345	27-46	.587	13	46	59	2.8	54	2	74	50	3	21	113	5.4
10	HENDERSON, Adriann	22-0	291	13.2	34-81	.420	9-28	.321	19-27	.704	17	25	42	1.9	33	1	9	25	1	15	96	4.4
21	TERRELL, Deja	23-0	294	12.8	36-83	.434	1-11	.091	21-41	.512	40	34	74	3.2	55	1	4	24	18	11	94	4.1
12	POLAND, Jada	23-3	327	14.2	18-50	.360	2-6	.333	16-32	.500	23	57	80	3.5	50	1	8	21	8	13	54	2.3
13	SHILLOW, Orianna	10-0	58	5.8	0-17	.000	0-17	.000	2-2	1.000	0	1	1	0.1	3	0	2	1	1	1	2	0.2
	Team										42	51	93					7				
	Total	0	4627		514-1318	.390	125-409	.306	269-408	.659	301	515	816	0.0	460	10	251	314	87	206	1422	0.0
	Opponents	0	4625		419-1108	.378	111-343	.324	299-436	.686	250	567	817	0.0	422	9	227	454	64	144	1248	0.0

TEAM STATISTICS	NT	OPP
SCORING	1422	1248
Points per game	61.8	54.3
Scoring margin	+7.6	-
FIELD GOALS-ATT	514-1318	419-1108
Field goal pct	.390	.378
3 POINT FG-ATT	125-409	111-343
3-point FG pct	.306	.324
3-pt FG made per game	5.4	4.8
FREE THROWS-ATT	269-408	299-436
Free throw pct	.659	.686
F-Throws made per game	11.7	13.0
REBOUNDS	816	817
Rebounds per game	35.5	35.5
Rebounding margin	+0.0	-
ASSISTS	251	227
Assists per game	10.9	9.9
TURNOVERS	314	454
Turnovers per game	13.7	19.7
Turnover margin	+6.1	-
Assist/turnover ratio	0.8	0.5
STEALS	206	144
Steals per game	9.0	6.3
BLOCKS	87	64
Blocks per game	3.8	2.8
ATTENDANCE	14121	10051
Home games-Avg/Game	12-1177	9-1097
Neutral site-Avg/Game	-	2-88

Score by Periods	1st	2nd	3rd	4th	OT	Totals
North Texas	340	348	363	363	8	1422
Opponents	319	311	309	303	6	1248

	Date	Opponent		Score	Att.
	11/10/17	MACU	W	86-52	1007
	11/14/17	TEXAS A&M INTERNATIONAL	W	64-38	807
	11/19/17	K-STATE	L	54-55	1172
	11/23/17	vs COASTAL CAROLINA	W	50-34	0
	11/24/17	vs DETROIT	W	63-57	175
	11/29/17	SMU	W	47-40	3243
	12/2/17	TULSA	W	66-43	1181
	12-5-17	at Indiana	L	63-68	2303
	12/09/17	LA SALLE	W	70-44	996
	12/18/17	at UIC	L	67-70	249
	12/20/17	at Eastern Illinois	Wot	63-61	287
	12/30/17	OKLAHOMA PANHANDLE ST. UNI	W	63-41	397
*	01/03/18	at Louisiana Tech	L	53-61	1749
*	1/5/18	RICE	L	49-50	1211
*	1/11/18	OLD DOMINION	W	63-46	1028
*	1/13/18	CHARLOTTE	W	73-68	643
×	01/18/18	at Middle Tennessee	L	48-56	3230
*	01/20/18	at UAB	L	52-68	369
*	1/26/18	WESTERN KENTUCKY	L	65-79	1134
*	1/28/18	UTEP	L	48-50	1302
*	2/2/18	at UTSA	L	58-70	605
×	02/08/18	at FIU	W	92-46	298
*	02/10/18	at Florida Atlantic	W	65-51	786

<sup>\* =</sup> Conference game