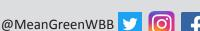



Website: MeanGreenSports.com • Facebook: Facebook.com/MeanGreenWBB • Twitter: @MeanGreenWBB • Instagram: @MeanGreenWBB • #GMG • #PRIDE

2017-18 SCHEDULE Overall: 12-10 · C-USA: 3-7

| <u>DATE</u> 11/4 | OPPONENT TI vs. TWU (ex) | <u>ME/RESULT</u> W, 69-66 |
|---------------------|-----------------------------|------------------------------|
| | vs. MACU | W, 86-52 |
| - | vs. TAMIU | , |
| - | | W, 64-38 |
| - | vs. K-State | L, 55-54 |
| | vs. Coastal Carolina^ | W, 50-34 |
| | vs. Detroit Mercy^ | W,63-57 |
| | vs. SMU | W, 47-40 |
| - | vs. Tulsa | W, 66-43 |
| | at. Indiana | L, 68-63 |
| 12/09 | vs. La Salle | W, 70-44 |
| 12/18 | at. UIC ESFI 3 | L, 70-67 |
| 12/20 | at Eastern Illinois V | V, 63-61(ot) |
| 12/30 | vs. OPSU | W, 63-41 |
| 1/3 | at LA Tech | L, 61-53 |
| 1/5 | vs. Rice | L, 50-49 |
| 1/11 | vs. Old Dominion | W, 63-46 |
| 1/13 | vs. Charlotte | W, 73-68 |
| 1/18 | at Middle Tenn. | L, 56-48 |
| 1/20 | at UAB | L, 68-52 |
| 1/26 | vs. WKU | L, 79-65 |
| 1/28 | vs. UTEP | L, 50-48 |
| 2/2 | at UTSA | L, 70-58 |
| 2/8 | at FIU | W, 92-46 |
| 2/10 | at Florida Atlantic | 6:00 PM CT |
| 2/15 | vs. Southern Miss | 5:00 PM CT |
| 2/22 | at Old Dominion | 6:00 PM CT |
| 2/24 | vs. Marshall | |
| , 3/1 | le ere i | 5:00 PM CT |
| 3/3 | GFORIG | 4:30 PM CT |
| 5,5 | | |

^ San Juan Shootout







North Texas ended its five-game losing streak with a record-setting 92-46 win over FIU on Thursday.

Terriell Bradley led UNT to the 46-point win with a program-record nine 3-pointers. She was 9-of-10 from deep and scored a career-high 32 points in the win.

The Mean Green led early and blew open the game with a 16-0 run in the second quarter. They had their biggest lead in the fourth quarter when they led by 48 points. The win is their 12th on the year, which ties their win total from last season.

North Texas Storylines

TERRIELL BRADLEY

Terriell Bradley is on pace to have one of the greatest scoring seasons in Mean Green women's basketball history. At her current rate she is on track to finish the regular season with 586 points (20.9 ppg), which would be the second-most points scored in a single season in program history. The program record is 611. A 20.9 ppg average would be a program-record.

Bradley has been the game's leading scorer 13 different times this season, including the last four straight games.

She currently ranks third in the conference in scoring average, but outscored the conference's leading scorer Tashia Brown on Jan. 26 versus WKU while attempting 10 fewer field goals.

TOP-NOTCH DEFENSE

North Texas owns the nation's No. 8 scoring defense, giving up an average of just 54.4 ppg. It had been No. 3 for a majority of the season but has seen its ranking fall over the past few weeks during their five-game losing streak.

LAST GAME RECAP THE GREAT

North Texas scored a season-high 92 points on a season-high 54 percent shooting..

THE GOOD

North Texas made a program-record 13 3FGs.

THE OK

North Texas committed a season-low 13 fouls

THE BAD

North Texas gave up 19 points in the third quarter but they scored 26

BEST START IN 12 YEARS

North Texas finished non-conference with a 9-3 record, its best start since the 2005-06 season. That team was the last team to finish with a winning record.

TOUGH START TO C-USA

Five of North Texas' first seven conference games came against teams picked to finish in the top five of the C-USA Preseason Poll. UAB wasn't but currently stands at 19-3.

Record Setting Night North Texas set four program

NINE 3-POINTERS

Redshirt junior Terriell Bradley made a Mean Green record nine 3-pointers on Thursday at FIU. The previous record of eight had been held by Allison Clark in November of 1997. No UNT player had made more than four 3FGs in a game this season prior to Bradley's nine.

90 PERCENT FROM DEEP

Terriell Bradley made nine of 10 from deep on Thursday at FIU. Her 90 percent 3FG percentage is the highest in Mean Green history for a player who made five or more 3-poitners.

NINE STRAIGHT 3-POINTERS

After missing her first 3-pointer, Terriell Bradley rattled off nine straight 3-pointers, the most in Mean Green history and one off the NCAA record.

13 3-POINTERS

As a team, North Texas made 13 3-pointers on Thursday at FIU, beating the previous record of 11, which had been accomplished four times, most recently in 2007. orth Texas set four program records Thursday at FIU

92 POINTS

UNT scored 92 points at FIU, the most points they've scored in a regulation game since beating Denver 93-74 on Dec. 17 2013.

27 ASSISTS

North Texas had a season-high 27 at FIU on Thursday. It's the most assists the Mean Green have had in a game since February of 1995 when they at 27 against Sam Houston St. The 27 assists is tied for the third most in program history.

10 ASSISTS

Junior Brittany Smith had a UNT career-high 10 assists. She's just the second Mean Green player since 2003 to have 10 or more assists in a game. The other player was 2017 graduate Kelsey Criner who accomplished 10+ assists twice.

LAST 5 GAMES

32 POINTS

Terriell Bradley scored a career-high 32 points on 11-of-15 shooting. She is the first Mean Green player to score 30+ since Kelsey Criner scored 34 in a 3OT game at Rice in Jan. of 2016.

38 FIELD GOALS

North Texas made a season-high 38 field goals on Thursday at FIU. It crushes the previous season-high of 27 (versus Charlotte) and is the most in over 12 seasons.

46 REBOUNDS

North Texas had a season-high 46 rebounds on Thursday at FIU. It is the second-most rebounds the Mean Green have had under third-year head coach Jalie Mitchell. The most is 47, which they accomplished at FIU on Feb. 18, 2016.

NINE PLAYERS SCORE

North Texas saw nine different players score at least two points. The last time that many Mean Green players scored in a game was last year versus FAU.

| | | | | | Tota | | 3-Poi | nt | F-Thr | w | | Rebou | inds | | | | | | | | | |
|----|--------------------|-------|------|------|---------|------|---------|------|--------|------|-----|-------|------|------|----|----|----|----|-----|-----|-----|------|
| ## | Player | gp-gs | min | avg | fg-fga | fg% | 3fg-fga | 3fg% | ft-fta | ft% | off | def | tot | avg | pf | dq | а | to | blk | stl | pts | avg |
| 23 | BRADLEY, Terriell | 5-5 | 180 | 36.0 | 36-81 | .444 | 18-29 | .621 | 33-41 | .805 | 10 | 23 | 33 | 6.6 | 15 | 0 | 7 | 15 | 4 | 9 | 123 | 24.6 |
| 34 | BUCKNER, Micayla | 5-5 | 111 | 22.2 | 17-35 | .486 | 0-1 | .000 | 5-12 | .417 | 11 | 11 | 22 | 4.4 | 16 | 0 | 2 | 11 | 3 | 4 | 39 | 7.8 |
| 10 | HENDERSON, Adriann | 5-0 | 69 | 13.8 | 12-27 | .444 | 2-9 | .222 | 6-10 | .600 | 4 | 5 | 9 | 1.8 | 11 | 0 | 2 | 6 | 0 | 4 | 32 | 6.4 |
| 03 | SMITH, Brittany | 5-5 | 142 | 28.4 | 12-35 | .343 | 2-8 | .250 | 5-12 | .417 | 2 | 11 | 13 | 2.6 | 10 | 0 | 19 | 9 | 1 | 4 | 31 | 6.2 |
| 24 | MIMS, Trena | 5-4 | 140 | 28.0 | 11-37 | .297 | 1-2 | .500 | 0-0 | .000 | 5 | 8 | 13 | 2.6 | 8 | 0 | 20 | 5 | 1 | 6 | 23 | 4.6 |
| 02 | GOODHART, Grace | 5-2 | 87 | 17.4 | 9-21 | .429 | 3-9 | .333 | 0-2 | .000 | 0 | 6 | 6 | 1.2 | 5 | 0 | 6 | 3 | 0 | 2 | 21 | 4.2 |
| 12 | POLAND, Jada | 5-3 | 112 | 22.4 | 8-16 | .500 | 1-3 | .333 | 3-6 | .500 | 9 | 19 | 28 | 5.6 | 13 | 1 | 2 | 8 | 3 | 2 | 20 | 4.0 |
| 21 | TERRELL, Deja | 5-0 | 65 | 13.0 | 6-16 | .375 | 0-1 | .000 | 4-8 | .500 | 9 | 6 | 15 | 3.0 | 15 | 1 | 0 | 5 | 3 | 3 | 16 | 3.2 |
| 33 | HOLMES, Lauren | 4-1 | 86 | 21.5 | 4-20 | .200 | 1-10 | .100 | 1-2 | .500 | 5 | 10 | 15 | 3.8 | 6 | 0 | 4 | 3 | 2 | 5 | 10 | 2.5 |
| 13 | SHILLOW, Orianna | 1-0 | 8 | 8.0 | 0-3 | .000 | 0-3 | .000 | 0-0 | .000 | 0 | 0 | 0 | 0.0 | 0 | 0 | 1 | 1 | 1 | 0 | 0 | 0.0 |
| | Team | | | | | | | | | | 9 | 12 | 21 | | | | | | | | | |
| | Total | 5 | 1000 | | 115-291 | .395 | 28-75 | .373 | 57-93 | .613 | 64 | 111 | 175 | 35.0 | 99 | 2 | 63 | 66 | 18 | 39 | 315 | 63.0 |
| | Opponents | 5 | 1000 | | 102-251 | .406 | 27-67 | .403 | 82-105 | .781 | 48 | 127 | 175 | 35.0 | 98 | 1 | 59 | 84 | 21 | 31 | 313 | 62.6 |

2017-18 C-USA STANDINGS (as of 2/9rd/18)

| SCHOOL | CONF. | СРСТ. ` | OVERALL | PCŤ. |
|-------------------|-------|---------|---------|-------|
| WKU | 9-1 | 0.900 | 18-5 | 0.783 |
| UAB | 8-1 | 0.889 | 19-3 | 0.864 |
| Rice | 7-2 | 0.778 | 17-4 | 0.810 |
| Middle Tennessee | 6-4 | 0.600 | 14-9 | 0.609 |
| UTEP | 5-4 | 0.556 | 14-8 | 0.636 |
| Southern Miss | 5-4 | 0.556 | 13-9 | 0.591 |
| Charlotte | 5-4 | 0.556 | 9-13 | 0.409 |
| Louisiana Tech | 6-5 | 0.545 | 15-9 | 0.625 |
| Florida Atlantic | 4-5 | 0.444 | 10-10 | 0.500 |
| North Texas | 3-7 | 0.300 | 12-10 | 0.545 |
| FIU | 3-7 | 0.300 | 6-17 | 0.261 |
| Old Dominion | 3-7 | 0.300 | 5-19 | 0.208 |
| UTSA | 3-8 | 0.273 | 5-18 | 0.217 |
| Marshall | 1-9 | 0.100 | 7-16 | 0.304 |
| Maria Caracada Da | | | | |

<u>Mean Green's Record</u>

In 2017-18 When...

| <u>in 2017-18 when</u> |
|---|
| Leading After First Quarter10-1 |
| Trailing After First Quarter1-8 |
| Tied After First Quarter1-1 |
| Leading At The Half11-3 |
| Trailing At the Half1-6 |
| Tied At the Half0-1 |
| Leading After Three Quarters |
| Trailing After Three Quarters0-8 |
| Tied After Three Quarters2-0 |
| Scoring First8-5 |
| Opponent Scores First4-5 |
| Takes More FG Attempts |
| Takes Fewer FG Attempts2-2 |
| Same FG Attempts0-0 |
| Commit More Turnovers1-3 |
| Commit Fewer Turnovers |
| Turnovers Are Even1-1 |
| Commit 15+ Turnovers |
| Commit Less Than 15 Turnovers 10-5 |
| Force 15+ Turnovers |
| Force Less Than 15 Turnovers0-4 |
| More Rebounds8-3 |
| Fewer Rebounds |
| Same Rebounds0-0 |
| More Assists |
| Fewer Assists |
| Same Assists |
| More Fouls Committed |
| Fewer Fouls Committee |
| Same Fouls Committed |
| Shoot Higher FG%7-2 |
| Shoot Lower FG% |
| Shoot Lower FG% |
| Shoot Same FC% |
| Shoot Lower FT% |
| Shoot Lower F1% |
| More Points In The Paint |
| Fewer Points In The Paint |
| Same Points In The Paint |
| More 2nd Chance Points |
| Fewer 2nd Chance Points |
| Same 2nd Chance Points |
| More Bench Points |
| Fewer Bench Points |
| |
| Same Bench Points1-1 Following A Loss5-6 |
| Following A Loss |
| Following A Win6-3 In November5-1 |
| |
| In December |
| In January2-6 |
| In February1-1 |
| In March0-0 |

10 STRAIGHT

Terriell Bradley has scored in double figures in 10 straight games and 19 times total this season. During her the last 10 games, Bradley has averaged 21.4 points per game.

3-POINT SHOOTER

In conference play, Terriell Bradley is shooting 52 percent from 3-point range. That's easily the best in C-USA. UAB's Rachael Childress' 46 percent is the second-best.

Bradley is shooting 44 percent from deep for the season, which would be the second-highest but she hasn't made enough 3-pointers to qualify.

Bradley has made 42 3-pointers this season, that's nine more than she made all of last year. She is just three 3-pointers shy from entering the top 10 for a single season in program history.

After Thursday's performance, Bradley is averaging 2.9 3-pointers per game, if she keeps up that pace she'll finish the regular season tied with the program record of 65 made 3-pointers, which is currently held by Loryn Goodwin in 2012-13.

THIRD QUARTER

Over the last six games, North Texas has given up an average of 18 points per third quarter. That's easily the highest of any of the four quarters and five more points than the next highest, which is the second quarter.

NORTH TEXAS QUICK FACTS

| LOCATION DENTON, TEXAS |
|---|
| Founded 1890 |
| PRESIDENT DR. NEAL SMATRESK |
| ENROLLMENT |
| Founded 1890 |
| ATHLETIC DIRECTOR WREN BAKER |
| NICKNAME MEAN GREEN |
| COLORS GREEN AND WHITE |
| HOME ARENATHE SUPER PIT |
| Сарасіту |
| FIRST YEAR OF BASKETBALL 1976 |
| YEARS OF BASKETBALL |
| CONFERENCE CONFERENCE USA |
| HEAD COACHJALIE MITCHELL |
| OVERALL RECORD |
| RECORD AT NORTH TEXAS35-48 (3RD SEASON) |

MEAN GREEN TEAM RECORD

| OVERALL | 5-692 |
|-----------------------------------|-------|
| SUPER PIT WINS | 271 |
| C-USA RECORD | 26-53 |
| MOST CONSECUTIVE WINS 8 (0 | 0-01) |
| MOST CONSECUTIVE HOME WINS. 14 (0 | 1-02) |
| Most Consecutive Road Wins 4 (0 | 0-01) |

MEAN GREEN SINGLE GAME TEAM RECORDS

| POINTS SCORED | |
|-----------------|--------------------------|
| FIELD GOALS4 | 5 (2x last vs. 12/12/92) |
| 3PT FIELD GOALS | 13 (2/8/18) |
| FREE THROWS | |
| REBOUNDS | 71 (1/20/86) |
| ASSISTS | |
| ВLOCKS | 10 (2x last 11/29/88) |
| STEALS | 24 (3x last 2/27/00) |

MEAN GREEN SINGLE GAME INDV. RECORDS

| POINTS42, J. JOHNSTON, 12/16/81 |
|--------------------------------------|
| Field Goals18, A. Toliver, 2/17/77 |
| 3FGs |
| FREE THROWS 16 (2 PEOPLE) |
| FT ATTEMPTS.21, J. JOHNSTON 12/16/81 |
| Rebounds26, B. Sampey, 11/10/79 |
| Assists 14, D. Taylor, 2/3/94 |
| BLOCKS8, C. CAMPBELL, 2/18/86 |
| STEALS |

CURRENT TEAM STREAKS

| WINS | 1 |
|-----------------------|---|
| HOME WINS | |
| Away Wins | 1 |
| NEUTRAL WINS | |
| C-USA WINS | 1 |
| LOSSES | 0 |
| Home Losses | 2 |
| Away Losses | 0 |
| NEUTRAL LOSSES | 0 |
| NON-CONFERENCE WINS | 2 |
| NON-CONFERENCE LOSSES | 0 |

<u>The Mean Green</u>

ALL NORTH TEXAS ATHLETIC TEAMS ARE REFERRED TO AS "NORTH TEXAS" OR "UNT" AND THE "MEAN GREEN." DO NOT USE THE TERMS "NORTH TEXAS STATE," OR "EAGLES", TO DESCRIBE OUR TEAM.

CAREER STARTS

| | - |
|------------------|----|
| Terriell Bradley | 51 |
| Micayla Buckner | 28 |
| Brittany Smith | 18 |
| Lauren Holmes | 17 |
| Trena Mims | 16 |
| Grace Goodhart | 13 |
| Jada Poland | 3 |
| Orianna Shillow | 3 |
| | |

LEADS / DEFICITS

Largest Lead In Win 48, vs. FIU 2/8/18 Largest Lead In Loss 11, (2x) vs. K-State & at UIC Largest Deficit In Win 11, vs. Charlotte 1/13/18 Lagest Deficit In Loss 22, (2x) at UAB & vs. WKU

BUCKNER'S 4TH QUARTER

North Texas post Micayla Buckner scored nine points in the fourth quarter versus WKU and led the Mean Green to outscore the Lady Topper 24-16 in the final frame. She finished with 13 points.

MIMS' 4TH QUARTER

In the fourth quarter versus Tulsa, freshman point guard Trena Mims scored 10 of her career-high 15 points on 4-4 shooting. Mims' previous career-high was 11 points. The Muskogee, Oklahoma, native scored 14 of her 15 points vs. Tulsa in the second half.

5 MINS OR LONGER

North Texas has held a team scoreless for five minutes or longer 13 different times this season, they held FIU scoreless for 6 minutes and 44 seconds in the second quarter and for 5 minutes and 23 seconds in the fourth quarter on Thursday, Feb. 8.

FRESHMAN 15

UNT freshman Deja Terrell scored a season-high 15 points on Dec. 30. All three Mean Green freshmen have now scored 15 or more points in a game this season. UNT hasn't had that many freshmenscore 15+ in a single season in the last 12 years.

40 OR FEWER

North Texas has held three teams this season to 40 or fewer points. Under third year head coach Jalie Mitchell, UNT has held five teams to 40 or fewer. In the 1,162 games prior to Mitchell's arrival, UNT had only accomplished that six times.

50 OR FEWER

North Texas has held 10 teams to 50 or fewer points this year. They held just one team to 50 or fewer points last year. The 10 times is the most times in a single season in program history, beating the 2011-12 team's record of eight.

OVERTIME WARRIORS

The Mean Green are riding a fivegame overtime winning streak. All five of those overtime wins came in the 2017 calendar year and were all away from their home arena, The Super Pit. North Texas only had three overtime wins away from the Super Pit in the program's 39-year history prior to last year. North Texas is 11-26 all-time in overtime games. Five of those 11 wins came in 2017.

AD's CAREER HIGH

Sophomore Adrianna Henderson scored a career-high 16 points at UTSA on Feb. 2 in just 20 minutes on 6-of-10 shooting. She's scored 26 points in the last two games combined.

@MeanGreenWBB 🔽 🗐 🚹

| · · · · · · · · · · · · · · · · · · · | | |
|---------------------------------------|--------|-------|
| CAR | REER 9 | STATS |
| K | U/UNT | UNT |
| PTS | 1,017 | 813 |
| REBS | 215 | 244 |
| ASTS | 141 | 103 |
| 3FGs | 100 | 75 |
| | | |

129 rebs

this season

a new season-high

On pace to finish

the regular season with

the 2nd most

pts in a single

season in program

history

(586)

#PRIDE

IFAN GREIEIN

Scored a career-high 32 points at FIU 18.8 ppg in non-conf.

21.4 ppg in C-USA

* Preseason All-Conference

* 13 20+ pts games this season

* Sixth-most free throws in school history

TERRIELLBRADLEY R-JR // Guard // New Orleans, LA.

NCAA LEADERS

All games through 2/7/18 SCORING T67. Terriell Bradley 18.2 PPG

STEALS PER GAME

T84. Lauren Holmes 2.3 SPG

LEADERS IN C-USA

All games through 2/8/18

SCORING 3. Terriell Bradley 18.9 PPG 40. Lauren Holmes 9.0 PPG 48. Micayla Buckner 7.8 PPG **REBOUNDS**

Terriell Bradley 5.9 RPG
 Micayla Buckner 5.8 RPG
 Lauren Holmes 4.7 RPG

ASSISTS

7. Brittany Smith 3.6 APG
 25. Trena Mims 2.2 APG
 26. Terriell Bradley 2.2 APG

BLOCKS

7. Micayla Buckner 1.3 BPG16. Deja Terrell .7 BPGSTEALS

3. Lauren Holmes 2.4 SPG

LEADERS IN C-USA

C-USA games only through 2/7/18 **SCORING**

3. Terriell Bradley 21.4 PPG **REBOUNDS**

Terriell Bradley 6.3 RPG
 Micayla Buckner 4.9 RPG
 Jada Poland 3.7 RPG

ASSISTS

6. Brittany Smith 4.3 APG 23. Trena Mims 2.3 APG

BLOCKS

Deja Terrell 0.9 BPG
 Micayla Buckner 0.9 BPG
 Terriell Bradley 0.7 BPG
 Lauren Holmes 0.6 BPG
 STEALS

9. Lauren Holmes 1.9 SPG 17. Terriell Bradley 1.7 SPG

DEJA'S CAREER HIGH

UNT freshman Deja Terrell scored a seasonhigh 15 points versus OPSU on Dec. 30. Her previous high was seven points. In that game she scored 13 points in the second half in just 10 minutes.

FIVE GAME WINNING STREAK

Last season North Texas won five consecutive games from Feb. 4 to Feb. 18. It was the longest winning streak since the 2012-13 season. The Mean Green haven't won six games in a row since 2002. During the five game winningstreak, North Texas won three consecutive road games, which is the longest road winning streak since 2002.

QUICK START

North Texas scored 28 points in the first quarter of their season-opener versus MACU. It's the most points the Mean Green have scored in a first quarter ever. NCAA women's basketball switched to quarters in the 2015-16 season, which was also Mitchell's first season as the Mean Green head coach. The Mean Green scored 20 points in the first quarter versus La Salle on Dec. 9. and at UIC on Dec. 18. In their two conference games, the Mean Green have scored only 10 and nine points.

NOVEMBER TO REMEMBER

North Texas won five games before the month of December for only the second time in program history since 1981. The Mean Green fell one win shy of tying the program record for most wins before the month of January. In 2005-06, UNT started the year 10-2.

Feb. 10 at Florida Atlantic

7 MIN SHUTOUT

North Texas held Coastal Carolina scoreless for the first seven minutes and 30 seconds of their game on Nov. 23rd.

FRESHMAN OF THE WEEK

Lauren Holmes has been named ConferenceUSA's Freshman of the Week two times this year. She earned her first honor on Dec. 11 and then again on Jan. 2.

ACTIVE TEAM LEADERS

(UNT Stats Only)

| (ONT Stats Only) | |
|---------------------------------|-----|
| POINTS | |
| 1. Terriell Bradley | 813 |
| 2. Micayla Buckner | 304 |
| 3. Tyara Warren^ | 233 |
| 4. Grace Goodhart | 185 |
| 4. Lauren Holmes | 180 |
| REBOUNDS | |
| 1. Terriell Bradley | 244 |
| 2. Micayla Buckner | 218 |
| 3. Jada Poland | 133 |
| 4. Tosin Mabodu^ | 115 |
| 5. Madison Townley [^] | 96 |
| ASSISTS | |
| 1. Terriell Bradley | 103 |
| 2. Brittany Smith | 72 |
| 3. Grace Goodhart | 54 |
| 4. Trena Mims | 49 |
| 5. Tyara Warren^ | 35 |
| 3FGs | |
| 1. Terriell Bradley | 75 |
| 2. Grace Goodhart | 34 |
| 3. Lauren Holmes | 29 |
| 4. Tyara Warren^ | 17 |
| Adrianna Henderson | 17 |

^indicates out with season or career ending injury

ATHLETIC FAMILY

Freshman Deja Terrell is the daughter of former NFL veteran David Terrell who was a safety for the Washington Redskins and Oakland Raiders. Deja Terrell's mother, KianaTaylor-Terrell is one of the greatest UTEP women's basketball players in program history. When she graduated in 1998 she was second in program history in scoring (1,134) and second in rebounds (676). Deja Terrell was also a two-time all-district volleyball player at Life Oak Cliff High School in Dallas.

FRESHMEN WITH A BIGGER ROLE

North Texas freshmen Lauren Holmes and Trena Mims have scored this season 175 and 119 points, respectively. Last season, Adrianna Henderson led all Mean Green freshmen in scoring at the end of the year with 67 total points. Holmes, Mims and Deja Terrell have combined to score 371 points this year.

1 THROUGH 4

Mean Green redshirt junior Terriell Bradley played the 1-4 positions last year and still does that this year.

POST

Mean Green redshirt junior Terriell Bradley played a few minutes at the five at UTSA on Feb. 2. Bradley finished the game with nin rebounds.

GETTING IN SHAPE

Redshirt junior post Micayla Buckner lost considerable weight this offseason and has made it a point of emphasis to run the court better, shoot the ball and be an all-conference player. The 6-4 post began her 2017-18 campaign with a career-high 12 points on 6-of-8 shooting. Her previous high was 10 points, which she accomplished twice last season. She then scored 20 points versus Texas A&M International in UNT's second game of the year. She then recorded her first career doubledouble in their sixth game of the year.

OVERCOMING

Mean Green redshirt junior Terriell Bradley was born with scoliosis. It hasn't affected her much on the court with exception of one game in 2016 when she could barely walk the night before. Despite struggling to walk, Bradley went on to score 17 points in the game at Arizona and led the team to the road victory.

2017

In the 2017 calendar year UNT posted a 18-13 record. In 2016 UNT was 9-22.

PRESEASON ALL-CONFERENCE

Redshirt junior Terriell Bradley was voted by the C-USA coaches to the eight-player preseason all-conference team. She is the first North Texas women's basketball player to earn a preseason all-conference nod since 2011 when the Mean Green played in the Sun Belt.

EARLY SIGNEES

North Texas signed two Texas products in the early signing period. The Mean Green have added Jasmyne Robinson of Arlington Bowie High School and Charlene Shepherd of Shoemaker High School in Killeen, Texas. Robinson is a 5-foot-8 guard who is a tremendous shooter. She recently scored her 1,000th career point and was named as the district MVP her sophomore season. Shepherd is a forward who can stretch the court as a shooter. She's been named alldistrict in both basketball and volleyball.

DOUBLE-DOUBLES

With Terriell Bradley's double-double at Indiana, North Texas has had three different players record a double-double this season, which is how many they had all of last year.

DOUBLE-DOUBLE COUNT LAUREN HOLMES: 20 pts, 12 rebs (11/10) **MICAYLA, BUCKNER:** 10 pts, 11 rebs (11/29) **TERRIELL BRADLEY:** 22 pts, 10 rebs (12/5) **LAUREN HOLMES:** 19 pts, 13 rebs (12/30) **MICAYLA BUCKNER:** 10 pts, 12 rebs (1/3)

NEW PGs

The point guard position is very important to head coach Jalie Mitchell. She begins the 2017-18 season with two new point guards in freshman Trena Mims and JC transfer Brittany Smith. Last year's point guards, Kelsey Criner graduated and now-sophomore Adrianna Henderson has moved to off the ball guard but can take the ball up the court to initiatethe offense as can Terriell Bradley. 2017-2018 Mean Green WBB LAUREN HOLMES FRESHMAN GUARD #33 FAYETTEVILLE, AR.

2017 ARKANSAS FEMALE PREPARENCE OF THE YEAR 30 HORSCHOOL G.P.A. WORKED TWO JOBS **DINE HIGH SCHOOL STATE OF WORKED TWO JOBS** X BASKETBALL STATE CHAMPS, 2016 & 2017 VOLLEYBALL STATE CHAMPS, 2016 & 2017 20 TEAM TRACK&FIELD STATE CHAMPS, 2015, 2017 4 INDIVIDUAL TRACK&FIELD STATE CHAMPS, 2015, 2017 4 INDIVIDUAL TRACK&FIELD STATE CHAMPS, 2015, 2017 4 INDIVIDUAL TRACK&FIELD STATE CHAMPS, 2015, 2017 9 TEIPLE JUMP STATE CHAMP 9 AUTO BUMP STATE CHAMP 9 AUTO RELAY STATE CHAMP

#GMG #PRIDE

@MeanGreenWBB 🔽 🖲 🖪

JALIE MITCHELL HEAD COACH



Jalie Mitchell begins her third season as head coach of the North Texas women's basketball team. The Mean Green have seen improvement in each of her first two seasons. She enters her third season with the most road wins and second-most total wins in program history by a coach with two full seasons under their belt.

In her first season in 2015-16. North Texas more than doubled its win total from the previous season and beat the No. 17 ranked Oklahoma Sooners in Oklahoma for their first win of the year. It was the first time a Mean Green team had beaten a ranked opponent in program history. They proceeded to post an 11-19 record and win five regular season conference games and reach the second-round of the C-USA Tournament.

In 2016-17, the Mean Green improved on their overall record by a game and set program records and firsts. They won eight C-USA games, the most since joining the conference in the 2013-14 season. They defeated UTEP in El Paso for the first time in program history and they reached the quarterfinals of the C-USA Championship for the first time as well. North Texas' three-game road winning streak in February of 2017 was its longest road winning streak since the 2001-02 season when Mitchell was a senior at North Texas and its overall five game winning streak in February was the longest since the 2012-13 season.

When hired, Mitchell described North Texas as her dream job. The 2002 Mean Green graduate is the program's greatest player and boasts numerous records as a four-year letter winner. She is the program's all-time leading scorer with 1,764 points and tops the list of career free throws made and attempted. In 2002, Mitchell was named Sun Belt Conference Player of the Year when she averaged 19.4 points per game.

She earned all-conference honors all four years at North Texas and was a part of the winningest senior class in program history, compiling a 77-39 record -- including a 42-4 mark at the Super Pit -- and making back-to-back WNIT appearances in 2001 and 2002. Mitchell's No. 44 is one of two women's basketball numbers that has been retired by the Mean Green and her spectacular playing career culminated in 2007 when she was inducted into the North Texas Athletic Hall of Fame. Under Mitchell, North Texas has had a noticeable increase in offense and defense. In her first season, the Mean Green improved their field goal percentage by 7.23 percent — the largest improvement in the country. It was also the sixth-highest shooting percentage in North Texas history. In total, the Mean Green averaged nearly 10 more points per game in 2015-16 than the year before. In 2016-17, North Texas held conference opponents to 62.9 points per game and typically held the opposition's leading scorer to 10 or more points below their season average. Prior to becoming the Mean Green's head coach, Mitchell had two stints as an assistant in Denton. Most recently under then head coach Karen Aston for the 2011-12 campaign. In that campaign, the team went 15-16.

When Aston left the Mean Green to coach the University of Texas in 2012, Mitchell followed. In her three seasons at Texas, the team combined for a 60-41 overall record. The Longhorns made the NCAA Tournament field the last two seasons, including a Sweet 16 appearance in 2015 -- their first since 2008. Mitchell began her collegiate coaching career in 2008 as an assistant coach with the Mean Green under Shanice Stephens. She spent two seasons at North Texas under Stephens before taking on the same position at UNC-Wilmington for the 2010-11 season. Mitchell helped the Seahawks finish with a 24-9 record and reach the second round of the WNIT, both program bests. In addition to the North Texas Athletics Hall of Fame. Mitchell was inducted into the Duncanville ISD Athletic Hall of Honor in October of 2015.

Mitchell Quick Facts

Age: 36 Alma Mater: North Texas '02 UNT Record: 35-48 (Third season) All-Time Record: 35-48 (Third season) Non-Conference: 17-16 C-USA Record: 18-32 Home Record: 19-20 Away Record: 12-24 Neutral Record: 4-4 **Overtime Record: 5-2** vs. Power-Five: 2-4 North Texas All-Time Coaching Wins

| Tina Slinker2 | 241 |
|------------------|-----|
| Judy Nelson | .66 |
| Cherri Rapp | 43 |
| Jalie Mitchell | .35 |
| Denise Smith | .33 |
| Mike Petersen | 28 |
| Shanice Stephens | 25 |
| Karen Aston | .15 |

Mitchell Coaching Experience

2015- North Texas Head Coach

2012-15 Texas Asst. Coach

2011-12 North Texas Asst. Coach

2010-11 UNC-Wilmington Asst. Coach

2008-10 North Texas Asst. Coach

Mitchell Playing Experience 1998-2002 North Texas

* Mean Green's all-time leading scorer

* Four-year all-conference player

- * Winningest senior class in program history
- * 2002 Sun Belt Conference Player of the Year
- * Back-to-Back WNIT appearances (2001-02)

Career Accolades

- * Had her number (44) retired at North Texas
- * Was inducted into the North Texas Athletics Hall of Fame in 2007

Was inducted into the Duncanville ISD Athletic Hall of Honor in October of 2015

ROSTER

| No. | Name | Pos. | Ht. | Class | Hometown | Previous School |
|-----|--------------------|-------------|------|-------|------------------|------------------------------|
| 0 | Callie Owens^ | Guard | 5-10 | SO | Plano, TX | Pacific |
| 1 | Tyara Warren | Guard | 5-9 | RS JR | Plano, TX | West Virginia University |
| 2 | Grace Goodhart | Guard | 5-9 | JR | Sunnyvale, TX | Loyola University Chicago |
| 3 | Brittany Smith | Point Guard | 5-6 | JR | Houston, TX | South Plains College |
| 10 | Adrianna Henderson | Guard | 5-8 | SO | Topeka, KS | Topeka High School |
| 12 | Jada Poland | Forward | 6-0 | SO | St. Louis, MO | Ft. Zumwalt West High School |
| 13 | Orianna Shillow | Guard | 5-8 | JR | Round Rock, TX | Stony Point High School |
| 15 | Hannah Hopkins | Post | 6-3 | SO | Humble, TX | Atascocita High School |
| 21 | Deja Terrell | Forward | 6-1 | FR | Oak Cliff, TX | Life Oak Cliff High School |
| 23 | Terriell Bradley | Guard | 5-10 | RS JR | New Orleans, LA | University of Kansas |
| 24 | Trena Mims | Point Guard | 5-5 | FR | Muskogee, OK | Muskogee High School |
| 30 | Tosin Mabodu | Post | 6-1 | SR | Chicago, IL | Murray State College |
| 33 | Lauren Holmes | Guard | 5-9 | FR | Fayetteville, AR | Fayetteville High School |
| 34 | Micayla Buckner | Post | 6-4 | RS JR | Garland, TX | Collin College |
| 41 | Madison Townley | Forward | 6-0 | SO | Duncanville, TX | Duncanville High School |

Head Coach: Jalie Mitchell (3rd season)

Associate Head Coach: Bobby Brasel (3rd season)


Assistant Coaches: Carlos Knox (1st season), Kasondra Foreman (3rd season)

^ Redshirting

PRONUNCIATION GUIDE

cal-EE ty-air-uh a-dre-AHN-nuh jay-duh or-ee-ahn-nuh shy-low dae-juh ter-rel ter-ree-el mih-kay-luh jay-lee braz-el (rhymes with razzle)

PROJECTED MEAN GREEN STARTING LINEUP





TERRIELL BRADLEY G/F, 5-10, R-JR New Orleans, LA Univ. of Kansas PPG: 18.9 RPG: 5.9 3FG%: 44 Starts: 51



MICAYLA BUCKNER P, 6-4, R-JR Garland, TX Collin College PPG: 7.8 RPG: 5.8 BPG: 1.2 Starts: 28 @MeanGreenWBB



GRACE GOODHART 5-9. JR. GUARD. SUNNYVALE. TX LOYOLA UNIV. CHICAGO SUNNYVALE HIGH SCHOOL

2017-18 SEASON HIGHS **UNT CAREER HIGHS** PTS: 16 (at E. Illinois, 12/20/17) PTS: 16 (at E. Illinois, 12/20/17) REBS: **5** (vs. MACU, 11/10/17) REBS: **5** (vs. MACU, 11/10/17) ASTS: 6 (vs. Charlotte, 1/14/18) ASTS: 6 (vs. Charlotte, 1/14/18) STLS: 5 (vs. Coastal Carolina (11/23/17) STLS: 5 (vs. Coastal Carolina (11/23/17) 3FGS: 4 (vs. Charlotte, 1/14/18) 3FGS: 4 (vs. Charlotte, 1/14/18)

| | | | | Tota | ı | 3-Point | ers | Free th | rows | | Rebou | nds | | | | | | | | |
|---------------------|---------|----|-----|--------|------|---------|------|---------|------|-----|-------|-----|-----|----|----|-----|-----|-----|-----|-----|
| Opponent | Date | gs | min | fg-fga | pct | 3fg-fga | pct | ft-fta | pct | off | def | tot | avg | pf | а | t/o | blk | stl | pts | avg |
| MACU | 11/10/1 | * | 29 | 4-9 | .444 | 1-4 | .250 | 0-1 | .000 | 0 | 5 | 5 | 5.0 | 2 | 4 | 1 | 0 | 0 | 9 | 9.0 |
| TEXAS A&M INTERNATI | 11/14/1 | * | 30 | 3-9 | .333 | 1-7 | .143 | 2-2 | 1.00 | 0 | 2 | 2 | 3.5 | 2 | 3 | 5 | 0 | 4 | 9 | 9.0 |
| K-STATE | 11/19/1 | * | 16 | 1-2 | .500 | 1-2 | .500 | 0-0 | .000 | 0 | 0 | 0 | 2.3 | 4 | 0 | 1 | 0 | 0 | 3 | 7.0 |
| vs COASTAL CAROLIN | 11/23/1 | * | 32 | 4-11 | .364 | 2-6 | .333 | 0-0 | .000 | 0 | 1 | 1 | 2.0 | 2 | 3 | 0 | 0 | 5 | 10 | 7.8 |
| vs DETROIT | 11/24/1 | * | 10 | 2-6 | .333 | 1-4 | .250 | 0-0 | .000 | 0 | 3 | 3 | 2.2 | 0 | 0 | 0 | 0 | 0 | 5 | 7.2 |
| SMU | 11/29/1 | | 10 | 2-2 | 1.00 | 1-1 | 1.00 | 0-0 | .000 | 0 | 0 | 0 | 1.8 | 2 | 0 | 2 | 1 | 0 | 5 | 6.8 |
| TULSA | 12/2/17 | | 20 | 0-3 | .000 | 0-2 | .000 | 0-0 | .000 | 0 | 3 | 3 | 2.0 | 1 | 2 | 1 | 0 | 1 | 0 | 5.9 |
| at Indiana | 12-5-17 | | 14 | 0-3 | .000 | 0-2 | .000 | 0-0 | .000 | 0 | 1 | 1 | 1.9 | 3 | 1 | 0 | 0 | 1 | 0 | 5.1 |
| LA SALLE | 12/09/1 | | 18 | 2-4 | .500 | 1-2 | .500 | 0-0 | .000 | 0 | 0 | 0 | 1.7 | 1 | 1 | 0 | 0 | 0 | 5 | 5.1 |
| at UIC | 12/18/1 | | 33 | 3-6 | .500 | 1-4 | .250 | 0-0 | .000 | 0 | 2 | 2 | 1.7 | 1 | 2 | 3 | 0 | 3 | 7 | 5.3 |
| at Eastern Illinois | 12/20/1 | * | 45 | 4-11 | .364 | 3-6 | .500 | 5-5 | 1.00 | 0 | 3 | 3 | 1.8 | 2 | 0 | 4 | 1 | 1 | 16 | 6.3 |
| OKLAHOMA PANHANDL | 12/30/1 | | 18 | 0-9 | .000 | 0-7 | .000 | 0-0 | .000 | 1 | 1 | 2 | 1.8 | 0 | 0 | 0 | 0 | 0 | 0 | 5.8 |
| at Louisiana Tech | 01/03/1 | | 18 | 1-3 | .333 | 0-1 | .000 | 1-2 | .500 | 0 | 4 | 4 | 2.0 | 4 | 1 | 2 | 0 | 1 | 3 | 5.5 |
| RICE | 1/5/18 | * | 19 | 1-3 | .333 | 1-3 | .333 | 0-0 | .000 | 0 | 0 | 0 | 1.9 | 3 | 2 | 2 | 0 | 0 | 3 | 5.4 |
| OLD DOMINION | 1/11/18 | * | 27 | 2-9 | .222 | 1-6 | .167 | 0-0 | .000 | 1 | 2 | 3 | 1.9 | 3 | 1 | 0 | 0 | 2 | 5 | 5.3 |
| CHARLOTTE | 1/13/18 | * | 29 | 4-8 | .500 | 4-6 | .667 | 2-2 | 1.00 | 0 | 2 | 2 | 1.9 | 0 | 6 | 2 | 0 | 2 | 14 | 5.9 |
| at Middle Tennessee | 01/18/1 | * | 22 | 2-10 | .200 | 2-7 | .286 | 2-4 | .500 | 0 | 1 | 1 | 1.9 | 1 | 1 | 3 | 0 | 0 | 8 | 6.0 |
| at UAB | 01/20/1 | * | 23 | 2-4 | .500 | 1-2 | .500 | 0-0 | .000 | 0 | 0 | 0 | 1.8 | 2 | 1 | 0 | 0 | 1 | 5 | 5.9 |
| WESTERN KENTUCKY | 1/26/18 | | 15 | 1-2 | .500 | 0-1 | .000 | 0-0 | .000 | 0 | 0 | 0 | 1.7 | 2 | 0 | 3 | 0 | 0 | 2 | 5.7 |
| UTEP | 1/28/18 | | 2 | 0-0 | .000 | 0-0 | .000 | 0-2 | .000 | 0 | 0 | 0 | 1.6 | 1 | 0 | 0 | 0 | 0 | 0 | 5.5 |
| at UTSA | 2/2/18 | | 21 | 2-7 | .286 | 0-2 | .000 | 0-0 | .000 | 0 | 2 | 2 | 1.6 | 0 | 1 | 0 | 0 | 0 | 4 | 5.4 |
| at FIU | 02/08/1 | * | 26 | 4-8 | .500 | 2-4 | .500 | 0-0 | .000 | 0 | 4 | 4 | 1.7 | 0 | 4 | 0 | 0 | 1 | 10 | 5.6 |
| Totals | | 12 | 477 | 44-129 | .341 | 23-79 | .291 | 12-18 | .667 | 2 | 36 | 38 | 1.7 | 36 | 33 | 29 | 2 | 22 | 123 | 5.6 |

Games played: 22 Minutes/game: 21.7 Points/game: 5.6 FG Pct: 34.1 3FG Pct: 29.1 ET Pct: 66.7

Rebounds/game: 1.7 Assists/game: 1.5 Turnovers/game: 1.3 Assist/turnover ratio: 1.1 Steals/game: 1.0 Blocks/game: 0.1



BIO BLAST

Nickname: "GG" or "Double G" **Played her freshman** season at Loyola **Univ. Chicago Younger brother** "Cash" plays football at Princeton **Enjoys country music Favorite muscian is** Chris Young Her dog's name is "Dirk" and is named after Dirk Nowitzski Named the Texas State 3A Championship MVP after leading Sunnyvale High School to a state title in 2014-15.

| | | | Total | | 3-Point | | F-Throw | s | | Rebo | unds | | | | | | | | Scori | ng |
|---------|-------|----------|--------|------|---------|------|---------|------|-----|------|------|-----|----|----|-----|----|-----|-----|-------|-----|
| Season | gp-gs | min/avg | fg-fga | pct | fg-fga | pct | ft-fta | pct | off | def | tot | avg | pf | fo | ast | to | blk | stl | pts | avg |
| 2016-17 | 28-1 | 318/11.4 | 21-101 | .208 | 11-56 | .196 | 11-20 | .550 | 2 | 20 | 22 | 0.8 | 32 | 0 | 21 | 19 | 1 | 6 | 64 | 2.3 |
| 2017-18 | 22-12 | 477/21.7 | 44-129 | .341 | 23-79 | .291 | 12-18 | .667 | 2 | 36 | 38 | 1.7 | 36 | 0 | 33 | 29 | 2 | 22 | 123 | 5.6 |
| TOTAL | 50-13 | 795/15.9 | 65-230 | .283 | 34-135 | .252 | 23-38 | .605 | 4 | 56 | 60 | 1.2 | 68 | 0 | 54 | 48 | 3 | 28 | 187 | 3.7 |

Feb. 10 at Florida Atlantic





2017-18 SEASON HIGHS UNT CAREER HIGHS

| PTS: 12 (2x, last vs. UTEP, 1/28/18) | PTS: 12 (2x, last vs. UTEP, 1/28/18) |
|---|--|
| REBS: 10 (at E. Illinois, 12/20/17) | REBS: 10 (at E. Illinois, 12/20/17) |
| ASTS: 10 (at FIU, 2/9/18) | ASTS: 10 (at FIU, 2/9/18) |
| STLS: 3 (vs. Charlotte, 1/14/18) | STLS: 3 (vs. Charlotte, 1/14/18) |
| 3FGS: 2 (2x, last vs. ODU, 1/11/18) | 3FGS: 2 (2x, last vs. ODU, 1/11/18) |
| | |

UNT

| | | | | Tota | 1 | 3-Point | ers | Free th | rows | 1 | Rebou | nds | | | | | | | | |
|---------------------|---------|----|-----|--------|------|---------|------|---------|------|-----|-------|-----|-----|----|----|-----|-----|-----|-----|---|
| Opponent | Date | gs | min | fg-fga | pct | 3fg-fga | pct | ft-fta | pct | off | def | tot | avg | pf | а | t/o | blk | stl | pts | a |
| MACU | 11/10/1 | * | 23 | 2-5 | .400 | 2-2 | 1.00 | 2-2 | 1.00 | 0 | 1 | 1 | 1.0 | 2 | 1 | 1 | 0 | 2 | 8 | 8 |
| TEXAS A&M INTERNATI | 11/14/1 | | dnp | - | - | - | - | - | - | - | - | - | - | - | - | - | - | - | - | |
| K-STATE | 11/19/1 | | dnp | - | - | - | - | - | - | - | - | - | - | - | - | - | - | - | - | |
| s COASTAL CAROLIN | 11/23/1 | | 23 | 1-6 | .167 | 0-2 | .000 | 0-0 | .000 | 0 | 1 | 1 | 1.0 | 1 | 4 | 5 | 0 | 2 | 2 | 5 |
| /s DETROIT | 11/24/1 | | 29 | 0-4 | .000 | 0-0 | .000 | 4-6 | .667 | 1 | 1 | 2 | 1.3 | 5 | 6 | 1 | 1 | 1 | 4 | 4 |
| SMU | 11/29/1 | * | 30 | 3-5 | .600 | 1-2 | .500 | 2-2 | 1.00 | 0 | 4 | 4 | 2.0 | 2 | 1 | 4 | 0 | 0 | 9 | 5 |
| TULSA | 12/2/17 | * | 26 | 2-4 | .500 | 1-2 | .500 | 1-2 | .500 | 0 | 2 | 2 | 2.0 | 3 | 3 | 2 | 0 | 1 | 6 | 5 |
| at Indiana | 12-5-17 | * | 28 | 3-5 | .600 | 1-1 | 1.00 | 0-0 | .000 | 0 | 1 | 1 | 1.8 | 4 | 0 | 2 | 0 | 2 | 7 | 6 |
| .A SALLE | 12/09/1 | * | 28 | 3-7 | .429 | 1-2 | .500 | 4-4 | 1.00 | 0 | 1 | 1 | 1.7 | 2 | 3 | 2 | 1 | 2 | 11 | 6 |
| at UIC | 12/18/1 | * | 29 | 2-6 | .333 | 0-2 | .000 | 0-2 | .000 | 0 | 1 | 1 | 1.6 | 4 | 6 | 4 | 0 | 1 | 4 | 6 |
| at Eastern Illinois | 12/20/1 | * | 35 | 2-7 | .286 | 0-2 | .000 | 2-4 | .500 | 4 | 6 | 10 | 2.6 | 5 | 1 | 5 | 0 | 0 | 6 | 6 |
| OKLAHOMA PANHANDL | 12/30/1 | * | 28 | 1-2 | .500 | 0-1 | .000 | 1-2 | .500 | 2 | 4 | 6 | 2.9 | 0 | 4 | 0 | 0 | 1 | 3 | 6 |
| at Louisiana Tech | 01/03/1 | * | 32 | 1-2 | .500 | 0-0 | .000 | 3-4 | .750 | 0 | 2 | 2 | 2.8 | 4 | 7 | 4 | 0 | 1 | 5 | 5 |
| RICE | 1/5/18 | * | 34 | 1-6 | .167 | 0-0 | .000 | 1-2 | .500 | 2 | 3 | 5 | 3.0 | 3 | 3 | 0 | 0 | 0 | 3 | 5 |
| OLD DOMINION | 1/11/18 | * | 24 | 3-9 | .333 | 2-5 | .400 | 0-0 | .000 | 2 | 1 | 3 | 3.0 | 0 | 5 | 1 | 0 | 1 | 8 | 5 |
| CHARLOTTE | 1/13/18 | * | 34 | 2-6 | .333 | 0-0 | .000 | 0-2 | .000 | 0 | 3 | 3 | 3.0 | 2 | 7 | 4 | 0 | 3 | 4 | 5 |
| at Middle Tennessee | 01/18/1 | * | 34 | 0-0 | .000 | 0-0 | .000 | 2-2 | 1.00 | 0 | 3 | 3 | 3.0 | 3 | 2 | 2 | 0 | 0 | 2 | 5 |
| at UAB | 01/20/1 | * | 30 | 4-9 | .444 | 1-3 | .333 | 3-4 | .750 | 0 | 6 | 6 | 3.2 | 3 | 2 | 3 | 1 | 0 | 12 | 5 |
| WESTERN KENTUCKY | 1/26/18 | * | 32 | 1-5 | .200 | 0-0 | .000 | 0-0 | .000 | 1 | 3 | 4 | 3.2 | 4 | 3 | 4 | 0 | 2 | 2 | 5 |
| JTEP | 1/28/18 | * | 30 | 5-10 | .500 | 1-2 | .500 | 1-3 | .333 | 0 | 1 | 1 | 3.1 | 0 | 2 | 1 | 0 | 0 | 12 | 6 |
| at UTSA | 2/2/18 | * | 24 | 1-6 | .167 | 0-2 | .000 | 1-5 | .200 | 0 | 0 | 0 | 2.9 | 3 | 2 | 1 | 0 | 1 | 3 | 5 |
| at FIU | 02/08/1 | * | 26 | 1-5 | .200 | 0-1 | .000 | 0-0 | .000 | 1 | 1 | 2 | 2.9 | 0 | 10 | 0 | 0 | 1 | 2 | 5 |

Games played: 20 Minutes/game: 29.0 Points/game: 5.7 FG Pct: 34.9 3FG Pct: 34.5 FT Pct: 58.7

Rebounds/game: 2.9 Assists/game: 3.6 Turnovers/game: 2.3 Assist/turnover ratio: 1.6 Steals/game: 1.1 Blocks/game: 0.2

BIO BLAST

2017 Western Junior **College Conference Defensive Player of** the Year Had 15 assists on Feb. 23, 2017 against **Clarendon College**, which was a SPC program record Scored a JC career-high 22 points vs. Midland College on Feb. 2, 2017 Led the Lady Texans to the second round of the 32-team **NJCAA Tournament** and a 28-6 record

| | | | Total | | 3-Point | : | F-Throw | s | | Rebo | unds | | | | | | | | Scori | ng |
|---------|-------|----------|--------|------|---------|------|---------|------|-----|------|------|-----|----|----|-----|----|-----|-----|-------|-----|
| Season | gp-gs | min/avg | fg-fga | pct | fg-fga | pct | ft-fta | pct | off | def | tot | avg | pf | fo | ast | to | blk | stl | pts | avg |
| 2017-18 | 20-18 | 579/29.0 | 38-109 | .349 | 10-29 | .345 | 27-46 | .587 | 13 | 45 | 58 | 2.9 | 50 | 2 | 72 | 46 | 3 | 21 | 113 | 5.7 |
| TOTAL | 20-18 | 579/29.0 | 38-109 | .349 | 10-29 | .345 | 27-46 | .587 | 13 | 45 | 58 | 2.9 | 50 | 2 | 72 | 46 | 3 | 21 | 113 | 5.7 |

PLAYER PROFILES



PLAYER PROFILES ADRIANNA HENDERSON 5-8, SOPH. GUARD, TOPEKA, KS. TOPEKA HIGH SCHOOL

2017-18 SEASON HIGHS **UNT CAREER HIGHS**

PTS: 16 (at UTSA, 2/2/18) REBS: 5 (3X last at FIU, 2/8/18) ASTS: 2 (at Middle Tenn, 1/18/18) ASTS: 4 (2x, last at S. Miss, 2/25/17) STLS: 3 (at FIU. 2/9/18) 3FGs: 2 (at UTSA. 2/2/18)

PTS: 16 (at UTSA, 2/2/18) REBS: 5 (3X last at FIU, 2/8/18) STLS: 3 (at FIU. 2/9/18) 3FGS: 2 (2x, last at UTSA, 2/2/18)

BIO BLAST

Nickname: "AD" Tallied 1.248 points in high school and led the city in scoring as a junior (22.1 ppg) and as a senior (21.6) Four-time All-Topeka Honoree

| | | | | Tota | (| 3-Point | ers | Free th | rows | 1 | Rebou | nds | | | | | | | | |
|---------------------|---------|----|-----|--------|------|---------|------|---------|------|-----|-------|-----|-----|----|---|-----|-----|-----|-----|-----|
| Opponent | Date | gs | min | fg-fga | pct | 3fg-fga | pct | ft-fta | pct | off | def | tot | avg | pf | а | t/o | blk | stl | pts | avg |
| MACU | 11/10/1 | | 9 | 0-1 | .000 | 0-0 | .000 | 0-0 | .000 | 0 | 1 | 1 | 1.0 | 1 | 0 | 1 | 1 | 1 | 0 | 0.0 |
| TEXAS A&M INTERNAT | 11/14/1 | | 13 | 1-3 | .333 | 0-1 | .000 | 1-2 | .500 | 1 | 2 | 3 | 2.0 | 1 | 0 | 1 | 0 | 0 | 3 | 1.5 |
| K-STATE | 11/19/1 | | 20 | 2-5 | .400 | 1-2 | .500 | 0-0 | .000 | 0 | 1 | 1 | 1.7 | 5 | 1 | 3 | 0 | 1 | 5 | 2.7 |
| vs COASTAL CAROLIN | 11/23/1 | | 5 | 0-0 | .000 | 0-0 | .000 | 0-0 | .000 | 0 | 1 | 1 | 1.5 | 1 | 1 | 2 | 0 | 0 | 0 | 2.0 |
| vs DETROIT | 11/24/1 | | 22 | 4-11 | .364 | 0-2 | .000 | 1-1 | 1.00 | 2 | 2 | 4 | 2.0 | 3 | 0 | 2 | 0 | 1 | 9 | 3.4 |
| SMU | 11/29/1 | | 7 | 1-3 | .333 | 1-3 | .333 | 0-0 | .000 | 0 | 1 | 1 | 1.8 | 0 | 0 | 1 | 0 | 1 | 3 | 3.3 |
| TULSA | 12/2/17 | | 15 | 0-1 | .000 | 0-1 | .000 | 1-2 | .500 | 3 | 2 | 5 | 2.3 | 2 | 1 | 1 | 0 | 0 | 1 | 3.0 |
| at Indiana | 12-5-17 | | 16 | 2-2 | 1.00 | 1-1 | 1.00 | 2-2 | 1.00 | 0 | 1 | 1 | 2.1 | 2 | 1 | 2 | 0 | 1 | 7 | 3.5 |
| LA SALLE | 12/09/1 | | 18 | 0-4 | .000 | 0-0 | .000 | 4-4 | 1.00 | 4 | 1 | 5 | 2.4 | 1 | 0 | 0 | 0 | 2 | 4 | 3.6 |
| at UIC | 12/18/1 | | 2 | 0-0 | .000 | 0-0 | .000 | 0-0 | .000 | 0 | 0 | 0 | 2.2 | 0 | 0 | 0 | 0 | 0 | 0 | 3.2 |
| at Eastern Illinois | 12/20/1 | | dnp | - | - | - | - | - | - | - | - | - | - | - | - | - | - | - | - | - 6 |
| OKLAHOMA PANHANDL | 12/30/1 | | 19 | 2-4 | .500 | 1-1 | 1.00 | 1-2 | .500 | 0 | 0 | 0 | 2.0 | 1 | 0 | 0 | 0 | 1 | 6 | 3.5 |
| at Louisiana Tech | 01/03/1 | | 6 | 1-2 | .500 | 1-1 | 1.00 | 0-0 | .000 | 1 | 1 | 2 | 2.0 | 2 | 0 | 2 | 0 | 0 | 3 | 3.4 |
| RICE | 1/5/18 | | 9 | 1-3 | .333 | 0-1 | .000 | 0-0 | .000 | 1 | 3 | 4 | 2.2 | 0 | 0 | 0 | 0 | 0 | 2 | 3.3 |
| OLD DOMINION | 1/11/18 | | 15 | 2-5 | .400 | 1-4 | .250 | 2-2 | 1.00 | 1 | 1 | 2 | 2.1 | 1 | 0 | 3 | 0 | 2 | 7 | 3.6 |
| CHARLOTTE | 1/13/18 | | 9 | 2-2 | 1.00 | 0-0 | .000 | 0-0 | .000 | 0 | 0 | 0 | 2.0 | 0 | 1 | 0 | 0 | 0 | 4 | 3.6 |
| at Middle Tennessee | 01/18/1 | | 16 | 1-2 | .500 | 0-0 | .000 | 0-0 | .000 | 0 | 1 | 1 | 1.9 | 2 | 2 | 1 | 0 | 1 | 2 | 3.5 |
| at UAB | 01/20/1 | | 12 | 0-3 | .000 | 0-2 | .000 | 2-4 | .500 | 0 | 0 | 0 | 1.8 | 2 | 0 | 1 | 0 | 0 | 2 | 3.4 |
| WESTERN KENTUCKY | 1/26/18 | | 12 | 1-6 | .167 | 0-3 | .000 | 2-2 | 1.00 | 0 | 1 | 1 | 1.8 | 2 | 0 | 4 | 0 | 0 | 4 | 3.4 |
| UTEP | 1/28/18 | | 6 | 0-1 | .000 | 0-0 | .000 | 0-0 | .000 | 0 | 0 | 0 | 1.7 | 1 | 0 | 1 | 0 | 0 | 0 | 3.3 |
| at UTSA | 2/2/18 | | 20 | 6-10 | .600 | 2-3 | .667 | 2-3 | .667 | 2 | 1 | 3 | 1.8 | 3 | 0 | 0 | 0 | 1 | 16 | 3.9 |
| at FIU | 02/08/1 | | 19 | 5-7 | .714 | 0-1 | .000 | 0-1 | .000 | 2 | 3 | 5 | 1.9 | 3 | 2 | 0 | 0 | 3 | 10 | 4.2 |
| Totals | | 0 | 270 | 31-75 | .413 | 8-26 | .308 | 18-25 | .720 | 17 | 23 | 40 | 1.9 | 33 | 9 | 25 | 1 | 15 | 88 | 4.2 |

Games played: 21 Minutes/game: 12.9 Points/game: 4.2 FG Pct: 41.3 3FG Pct: 30.8 FT Pct: 72.0

Rebounds/game: 1.9 Assists/game: 0.4 Turnovers/game: 1.2 Assist/turnover ratio: 0.4 Steals/game: 0.7 Blocks/game: 0.0

3-Point **F-Throws** Total Rebounds Scoring avg Season min/avg fg-fga fg-fga ft-fta pct off def tot avg pf fo ast to blk stl pts gp-gs pct DC 32 2016-17 18-0 177/9.8 21-45 .467 7-11 .636 18-24 .750 4 12 16 0.9 19 0 21 2 10 67 3.7 .413 .308 2017-18 21-0 270/12.9 31-75 8-26 18-25 .720 17 23 40 1.9 33 1 9 25 1 15 88 4.2 TOTAL 39-0 447/11.5 52-120 .433 15-37 .405 36-49 .735 21 35 56 1.4 52 30 57 3 25 155 4.0 1

Feb. 10 at Florida Atlantic



Free t

ft-fta

0-0

0-0 .000

> 5-10 .500

0-0

.000 1-2

.000

.500

.500

.500

.000

.000

.500 23 56

.000

.000 0-0 .000

.000 0-0 .000

.000 1-2 .500 def

8 8

2

8

tot

6 8 6.0 3 2 0

4.0

6.7

5.3 0

5.0

45

38

3.2

32

3.1

3.0

2.9

3.3

3.6

3 0 0 4

2

10

6 3.5 0 3

79 3.6 47 t/o blk

0 0 2

0

0 37

0 0 1.8

0

0

0 0 0 1.9

0

19 8 12 54

0

4 5

2

2.2

2.0 1.9

2.0

1.8

1.8

1.9

1.7

1.9

1.9

2.0

2.0

2.3

2.5

0

fg-fga

4-6

0-1 .000

0-2 .000 0-0 .000 3-4 .750

0-2 .000

1-1 1.00

0-0 .000

min

17

26 0-2

22 1-2 .500 0-0 .000 0-0 .000

19 1-2 .500 0-0 .000 0-0 .000

16 0-4 .000 0-0 .000 0-2 .000

12 0-2 .000 0-0 .000 0-0 .000

13 0-1 .000

10 1-2 .500 0-0 .000 1-2 .500

pct 3fg-fga

.000 0-0

0-1

0-0 0-0 .000 1-2 1-2

0-1 0-0

0-0 0-0

.000

.000 0-0 0-0 .000

.500 1-1 1.00 0-0 .000

.000 0-0 .000 0-2 .000

.400 0-0 .000 0-0 .000

.750 0-1 .000 1-2 .500

1.00 0-0 .000 0-0 .000 3 3 6 3.6 5 0 1 2 1 2 2.2

.333 1-2 .500 2-2 1.00

.375 2-6 .333 16-32

.667

PLAYER PROFILES JADA POLAND 6-0, SOPH. FORWARD, ST. LOUIS, MO FT. ZUMWALT WEST HIGH SCHOOL

2017-18 SEASON HIGHS UNT CAREER HIGHS

PTS: 8 (vs. MACU, 11/10/17) REBS: 10 (vs. WKU, 1/26/18) ASTS: 2 (vs. TAMIU, 11/14/17) STLS: 3 (2x. last vs. Coastal Carolina. 11/23/17) BLKS: 2 (2x, last vs. UTSA, 2/2/18)

G

PTS: 8 (2x, last vs. MACU, 11/10/17) REBS: 10(2x, last vs. WKU, 1/26/18) ASTS: 2 (vs. TAMIU, 11/14/17) STLS: 4 (vs. Marshall, 3/5/17) BLKS: 2 (2x. last vs. UTSA. 2/2/18)

BIO BLAST The all-time leading

scorer at Ft. Zumwalt West High School with more than 1,400 points

- Set her high school program record with 40 points vs. Metro Hiah
- **Close friends with** freshman Deja Terrell
- The team's trip to Daytona Beach, FL. was her first time ever seeing the ocean Voted most funny and best dancer on
- the team Made her first career
- start on Jan. 26 vs. **WKU**

| | | | Total | | 3-Point | | F-Throw | s | | Rebo | ounds | | | | | | | | Scori | ng |
|---------|-------|----------|--------|------|---------|------|---------|------|-----|------|-------|-----|----|----|-----|----|-----|-----|-------|-----|
| Season | gp-gs | min/avg | fg-fga | pct | fg-fga | pct | ft-fta | pct | off | def | tot | avg | pf | fo | ast | to | blk | stl | pts | avg |
| 2016-17 | 20-0 | 178/8.9 | 9-29 | .310 | 0-0 | .000 | 9-13 | .692 | 18 | 36 | 54 | 2.7 | 21 | 0 | 5 | 12 | 3 | 7 | 27 | 1.4 |
| 2017-18 | 22-3 | 314/14.3 | 18-48 | .375 | 2-6 | .333 | 16-32 | .500 | 23 | 56 | 79 | 3.6 | 47 | 1 | 7 | 19 | 8 | 12 | 54 | 2.5 |
| TOTAL | 42-3 | 492/11.7 | 27-77 | .351 | 2-6 | .333 | 25-45 | .556 | 41 | 92 | 133 | 3.2 | 68 | 1 | 12 | 31 | 11 | 19 | 81 | 1.9 |

RICE 1/5/18 0-0 0-1 1-2 OLD DOMINION 1/11/18 10 CHARLOTTE 1/13/18 10 at Middle Tennessee 01/18/1 1-2 16 at UAB WESTERN KENTUCKY 01/20/1 14 0-0 1/26/18 34 2-5 UTEP 1/28/18 * 33 3-4 at UTSA 2/2/18 18 1-1 at FIU 13 2-6 02/08/1 Totals 314 18-48 Games played: 22 Minutes/game: 14.3 Points/game: 2.5

Date

TEXAS A&M INTERNATI 11/14/1

vs COASTAL CAROLIN 11/23/1

OKLAHOMA PANHANDL 12/30/1

11/10/1

11/19/1

11/24/1

11/29/1

12/2/17

12-5-17

12/09/1

12/18/1

12/20/1

01/03/1

Opponent

K-STATE

TUI SA

at Indiana

LA SALLE

at Eastern Illinois

at Louisiana Tech

FG Pct: 37.5

3FG Pct: 33.3

FT Pct: 50.0

at UIC

vs DETROIT SMU

MACU

Rebounds/game: 3.6 Assists/game: 0.3 Turnovers/game: 0.9 Assist/turnover ratio: 0.4 Steals/game: 0.5 Blocks/game: 0.4

#GMG #PRIDE

@MeanGreenWBB

Feb. 10 at Florida Atlantic



PLAYER PROFILES ORIANNA SHILLOW 5-8, JR. GUARD, ROUND ROCK, TX STONY POINT HIGH SCHOOL

2017-18 SEASON HIGHS **UNT CAREER HIGHS**

PTS: **2** (at E. Illinois, 12/20/17) REBS: 1 (vs. OPSU, 12/30/17) ASTS: 1 (3x, last at FIU, 2/8/18) 3FGs: N/A

PTS: 16 (vs. Rice, 1/30/16) REBS: 2 (vs. Rice, 1/30/16) ASTS: 2 (at Charlotte, 3/5/16) STLS: 1 (2x, last UTEP, 1/28/18) STLS: 2 (2x, last at FIU, 2/18/16) 3FGS: 5 (vs. Rice. 1/30/16)

> **BIO BLAST** Walked on as a

freshman in 2015 **Earned an athletic** scholarship in August of 2017 In her first career

start in 2015 she scored 16 points on five **3FGs**

| | | | | Tota | | 3-Point | | Free th | | | Rebou | | | | | | | | | |
|---------------------|---------|----|-----|--------|------|---------|------|---------|----------|-------|-------|-----|-----|----|---|---|-----|---|-----|-----|
| Opponent | Date | gs | min | fg-fga | pct | 3fg-fga | pct | ft-fta | pct | off | def | tot | avg | pf | а | | blk | | pts | avg |
| MACU | 11/10/1 | | 13 | 0-7 | .000 | 0-7 | .000 | 0-0 | .000 | 0 | 0 | 0 | 0.0 | 1 | 1 | 0 | 0 | 0 | 0 | 0.0 |
| TEXAS A&M INTERNATI | 11/14/1 | | 6 | 0-0 | .000 | 0-0 | .000 | 0-0 | .000 | 0 | 0 | 0 | 0.0 | 1 | 0 | 0 | 0 | 1 | 0 | 0.0 |
| K-STATE | 11/19/1 | | dnp | - | - | - | - | - | - | - | - | - | - | - | - | - | - | - | - | - |
| vs COASTAL CAROLIN | 11/23/1 | | dnp | - | - | - | - | - | - | - | - | - | - | - | - | - | - | - | - | |
| vs DETROIT | 11/24/1 | | 0 | 0-0 | .000 | 0-0 | .000 | 0-0 | .000 | 0 | 0 | 0 | 0.0 | 0 | 0 | 0 | 0 | 0 | 0 | 0.0 |
| SMU | 11/29/1 | | dnp | - | - | - | - | - | - | - | - | - | - | - | - | - | - | - | - | |
| TULSA | 12/2/17 | | 2 | 0-1 | .000 | 0-1 | .000 | 0-0 | .000 | 0 | 0 | 0 | 0.0 | 0 | 0 | 0 | 0 | 0 | 0 | 0.0 |
| at Indiana | 12-5-17 | | dnp | - | - | - | - | - | - | - | - | - | - | - | - | - | - | - | - | |
| LA SALLE | 12/09/1 | | 2 | 0-1 | .000 | 0-1 | .000 | 0-0 | .000 | 0 | 0 | 0 | 0.0 | 0 | 0 | 0 | 0 | 0 | 0 | 0.0 |
| at UIC | 12/18/1 | | 0 | 0-0 | .000 | 0-0 | .000 | 0-0 | .000 | 0 | 0 | 0 | 0.0 | 0 | 0 | 0 | 0 | 0 | 0 | 0.0 |
| at Eastern Illinois | 12/20/1 | | 21 | 0-3 | .000 | 0-3 | .000 | 2-2 | 1.00 | 0 | 0 | 0 | 0.0 | 1 | 0 | 0 | 0 | 0 | 2 | 0.3 |
| OKLAHOMA PANHANDL | 12/30/1 | | 4 | 0-2 | .000 | 0-2 | .000 | 0-0 | .000 | 0 | 1 | 1 | 0.1 | 0 | 0 | 0 | 0 | 0 | 0 | 0.3 |
| at Louisiana Tech | 01/03/1 | | dnp | - | - | - | - | - | - | - | - | - | - | - | - | - | - | - | - | - |
| RICE | 1/5/18 | | dnp | - | - | - | - | - | - | - | - | - | - | - | - | - | - | - | - | |
| OLD DOMINION | 1/11/18 | | 2 | 0-0 | .000 | 0-0 | .000 | 0-0 | .000 | 0 | 0 | 0 | 0.1 | 0 | 0 | 0 | 0 | 0 | 0 | 0.2 |
| CHARLOTTE | 1/13/18 | | dnp | - | - | - | - | - | - | - | - | - | - | - | - | - | - | - | - | |
| at Middle Tennessee | 01/18/1 | | dnp | - | - | - | - | - | - | - | - | - | - | - | - | - | - | - | - | |
| at UAB | 01/20/1 | | dnp | - | - | - | - | - | - | - | - | - | - | - | - | - | - | - | - | |
| WESTERN KENTUCKY | 1/26/18 | | dnp | - | - | - | - | - | - | - | - | - | - | - | - | - | - | - | - | |
| UTEP | 1/28/18 | | dnp | - | - | - | - | - | - | - | - | - | - | - | - | - | - | - | - | - |
| at UTSA | 2/2/18 | | dnp | - | - | - | - | - | - | - | - | - | - | - | - | - | - | - | - | - |
| at FIU | 02/08/1 | | 8 | 0-3 | .000 | 0-3 | .000 | 0-0 | .000 | 0 | 0 | 0 | 0.1 | 0 | 1 | 1 | 1 | 0 | 0 | 0.2 |
| Totals | | 0 | 58 | 0-17 | .000 | 0-17 | .000 | 2-2 | 1.00 | 0 | 1 | 1 | 0.1 | 3 | 2 | 1 | 1 | 1 | 2 | 0.2 |
| Games played: 10 | | | | | | | | Dob | ounds/ga | ma: (| 1 1 | | | | | | | | | |
| Sames played. 10 | | | | | | | | | Junus/ya | | | | | | | | | | | |

Minutes/game: 5.8 Points/game: 0.2 FG Pct: 0.0 3FG Pct: 0.0 FT Pct: 100.0

Assists/game: 0.2 Turnovers/game: 0.1 Assist/turnover ratio: 2.0 Steals/game: 0.1 Blocks/game: 0.1

| | | | Total | | 3-Point | | F-Throw | s | | Rebo | unds | | | | | | | | Scori | ng |
|---------|-------|----------|--------|------|---------|------|---------|-------|-----|------|------|-----|----|----|-----|----|-----|-----|-------|-----|
| Season | gp-gs | min/avg | fg-fga | pct | fg-fga | pct | ft-fta | pct | off | def | tot | avg | pf | fo | ast | to | blk | stl | pts | avg |
| 2015-16 | 9-3 | 105/11.7 | 8-20 | .400 | 6-17 | .353 | 1-1 | 1.000 | 0 | 3 | 3 | 0.3 | 6 | 0 | 3 | 2 | 0 | 4 | 23 | 2.6 |
| 2016-17 | 4-0 | 3/0.8 | 0-1 | .000 | 0-1 | .000 | 0-0 | .000 | 0 | 0 | 0 | 0.0 | 0 | 0 | 0 | 0 | 0 | 0 | 0 | 0.0 |
| 2017-18 | 10-0 | 58/5.8 | 0-17 | .000 | 0-17 | .000 | 2-2 | 1.000 | 0 | 1 | 1 | 0.1 | 3 | 0 | 2 | 1 | 1 | 1 | 2 | 0.2 |
| TOTAL | 23-3 | 166/7.2 | 8-38 | .211 | 6-35 | .171 | 3-3 | 1.000 | 0 | 4 | 4 | 0.2 | 9 | 0 | 5 | 3 | 1 | 5 | 25 | 1.1 |



DEJA TERRELL 6-1, FR. FORWARD, OAK CLIFF, TX LIFE OAK CLIFF HIGH SCHOOL

2017-18 SEASON HIGHS UNT CAREER HIGHS

PTS: **15** (vs. OPSU, 12/30/17) REBS: 7 (vs. TAMIU, 11/14/17) ASTS: 1 (4x, last at MTSU. 1/18/17) ASTS: 1 (4x, last at MTSU. 1/18/17) STLS: 3 (vs. OPSU. 12/30/17) BLKS: 3 (at UTSA. 2/2/18)

PLAYER PROFILES

PTS: **15** (vs. OPSU, 12/30/17) REBS: 7 (vs. TAMIU, 11/14/17) STLS: 3 (vs. OPSU, 12/30/17) BLKS: 3 (at UTSA. 2/2/18)

| | | | | Tota | 1 | 3-Point | ters | Free th | rows | 1 | Rebou | nds | | | | | | | | |
|---------------------|---------|----|-----|--------|------|---------|------|---------|------|-----|-------|-----|-----|----|---|-----|-----|-----|-----|-----|
| Opponent | Date | gs | min | fg-fga | pct | 3fg-fga | pct | ft-fta | pct | off | def | tot | avg | pf | а | t/o | blk | stl | pts | avg |
| MACU | 11/10/1 | | 11 | 0-2 | .000 | 0-1 | .000 | 3-4 | .750 | 2 | 1 | 3 | 3.0 | 1 | 0 | 1 | 1 | 0 | 3 | 3.0 |
| TEXAS A&M INTERNAT | 11/14/1 | | 14 | 2-5 | .400 | 0-0 | .000 | 3-5 | .600 | 5 | 2 | 7 | 5.0 | 2 | 1 | 2 | 0 | 0 | 7 | 5.0 |
| K-STATE | 11/19/1 | | 14 | 2-4 | .500 | 0-2 | .000 | 0-0 | .000 | 0 | 2 | 2 | 4.0 | 1 | 0 | 2 | 1 | 1 | 4 | 4.7 |
| vs COASTAL CAROLIN | 11/23/1 | | 19 | 2-7 | .286 | 1-2 | .500 | 0-2 | .000 | 2 | 3 | 5 | 4.3 | 2 | 1 | 1 | 2 | 0 | 5 | 4.8 |
| vs DETROIT | 11/24/1 | | 7 | 0-3 | .000 | 0-0 | .000 | 0-0 | .000 | 4 | 0 | 4 | 4.2 | 3 | 0 | 1 | 1 | 1 | 0 | 3.8 |
| SMU | 11/29/1 | | 6 | 1-3 | .333 | 0-1 | .000 | 0-1 | .000 | 0 | 0 | 0 | 3.5 | 3 | 0 | 0 | 0 | 0 | 2 | 3.5 |
| TULSA | 12/2/17 | | 12 | 1-1 | 1.00 | 0-0 | .000 | 1-2 | .500 | 2 | 2 | 4 | 3.6 | 4 | 0 | 1 | 0 | 0 | 3 | 3.4 |
| at Indiana | 12-5-17 | | 15 | 2-4 | .500 | 0-0 | .000 | 0-0 | .000 | 2 | 3 | 5 | 3.8 | 3 | 0 | 1 | 1 | 0 | 4 | 3.5 |
| LA SALLE | 12/09/1 | | 16 | 2-5 | .400 | 0-1 | .000 | 1-4 | .250 | 2 | 0 | 2 | 3.6 | 3 | 0 | 2 | 0 | 1 | 5 | 3.7 |
| at UIC | 12/18/1 | | 6 | 0-0 | .000 | 0-0 | .000 | 0-0 | .000 | 1 | 0 | 1 | 3.3 | 1 | 0 | 0 | 0 | 0 | 0 | 3.3 |
| at Eastern Illinois | 12/20/1 | | 9 | 1-2 | .500 | 0-0 | .000 | 1-2 | .500 | 1 | 1 | 2 | 3.2 | 1 | 1 | 0 | 0 | 0 | 3 | 3.3 |
| OKLAHOMA PANHANDL | 12/30/1 | | 18 | 6-11 | .545 | 0-1 | .000 | 3-6 | .500 | 3 | 3 | 6 | 3.4 | 1 | 0 | 0 | 1 | 3 | 15 | 4.3 |
| at Louisiana Tech | 01/03/1 | | 4 | 0-1 | .000 | 0-0 | .000 | 0-0 | .000 | 0 | 0 | 0 | 3.2 | 4 | 0 | 0 | 1 | 0 | 0 | 3.9 |
| RICE | 1/5/18 | | 17 | 6-7 | .857 | 0-1 | .000 | 2-4 | .500 | 3 | 1 | 4 | 3.2 | 4 | 0 | 2 | 2 | 2 | 14 | 4.6 |
| OLD DOMINION | 1/11/18 | | 15 | 0-1 | .000 | 0-1 | .000 | 0-0 | .000 | 0 | 3 | 3 | 3.2 | 3 | 0 | 2 | 1 | 0 | 0 | 4.3 |
| CHARLOTTE | 1/13/18 | | 5 | 0-0 | .000 | 0-0 | .000 | 0-0 | .000 | 0 | 0 | 0 | 3.0 | 1 | 0 | 0 | 0 | 0 | 0 | 4.1 |
| at Middle Tennessee | 01/18/1 | | 17 | 1-2 | .500 | 0-0 | .000 | 0-0 | .000 | 0 | 2 | 2 | 2.9 | 0 | 1 | 2 | 2 | 0 | 2 | 3.9 |
| at UAB | 01/20/1 | | 10 | 1-3 | .333 | 0-1 | .000 | 0-0 | .000 | 1 | 1 | 2 | 2.9 | 2 | 0 | 1 | 0 | 0 | 2 | 3.8 |
| WESTERN KENTUCKY | 1/26/18 | | 5 | 0-1 | .000 | 0-0 | .000 | 0-0 | .000 | 1 | 0 | 1 | 2.8 | 2 | 0 | 0 | 0 | 0 | 0 | 3.6 |
| UTEP | 1/28/18 | | 15 | 0-1 | .000 | 0-0 | .000 | 1-2 | .500 | 1 | 1 | 2 | 2.8 | 5 | 0 | 1 | 0 | 0 | 1 | 3.5 |
| at UTSA | 2/2/18 | | 22 | 2-5 | .400 | 0-0 | .000 | 3-6 | .500 | 4 | 1 | 5 | 2.9 | 4 | 0 | 1 | 3 | 3 | 7 | 3.7 |
| at FIU | 02/08/1 | | 13 | 3-6 | .500 | 0-0 | .000 | 0-0 | .000 | 2 | 3 | 5 | 3.0 | 2 | 0 | 2 | 0 | 0 | 6 | 3.8 |
| Totals | | 0 | 270 | 32-74 | .432 | 1-11 | .091 | 18-38 | .474 | 36 | 29 | 65 | 3.0 | 52 | 4 | 22 | 16 | 11 | 83 | 3.8 |

Games played: 22 Minutes/game: 12.3 Points/game: 3.8 FG Pct: 43.2 3FG Pct: 9.1 FT Pct: 47.4

Rebounds/game: 3.0 Assists/game: 0.2 Turnovers/game: 1.0 Assist/turnover ratio: 0.2 Steals/game: 0.5 Blocks/game: 0.7

BIO BLAST

First girls basketball player from Life Oak **Cliff High School to** earn a DI scholarship Scored a high school career high 41 point on senior day

- **Daughter to former Washington Redskins** and Oakland Raiders' safety David Terrell
- When her mother **Kiana Taylor-Ter**rell graduated from UTEP. she was 2nd all-time in rebounds and 2nd all-time in points
- **McDonald's High** School All-American Nominee
- Aspires to be an anesthesiologist

| | | | Total | | 3-Point | : | F-Throw | 's | | Rebo | unds | | | | | | | | Scori | ng |
|---------|-------|----------|--------|------|---------|------|---------|------|-----|------|------|-----|----|----|-----|----|-----|-----|-------|-----|
| Season | gp-gs | min/avg | fg-fga | pct | fg-fga | pct | ft-fta | pct | off | def | tot | avg | pf | fo | ast | to | blk | stl | pts | avg |
| 2017-18 | 22-0 | 270/12.3 | 32-74 | .432 | 1-11 | .091 | 18-38 | .474 | 36 | 29 | 65 | 3.0 | 52 | 1 | 4 | 22 | 16 | 11 | 83 | 3.8 |
| TOTAL | 22-0 | 270/12.3 | 32-74 | .432 | 1-11 | .091 | 18-38 | .474 | 36 | 29 | 65 | 3.0 | 52 | 1 | 4 | 22 | 16 | 11 | 83 | 3.8 |



TERRIELL BRADLEY 5-10, R-JR. G/F, NEW ORLEANS, LA UNIV. OF KANSAS MANSFIELD TIMBERVIEW HIGH SCHOOL

2017-18 SEASON HIGHS

PTS: 32 (at FIU, 2/9/18) REBS: 10 (at Indiana, 12/5/17) 3FGS: 9 (at FIU. 2/9/18)

UNT CAREER HIGHS PTS: 32 (at FIU, 2/9/18)

REBS: 13 (vs. FIU, 2/11/17) ASTS: 6 (2x, last at UIC, 12/18/17) ASTS: 6 (2x, last at UIC, 12/18/17) STLS: 5 (at E. Illinois 12/20/17) STLS: 5 (2x, last at E. Illinois 12/20/17) 3FGS: 9 (at FIU. 2/9/18)

Total 3-Pointers Free throws min fg-fga pct 3fg-fga pct ft-fta Opponent MACU pct gs ots avg 18 18.0 8-13 .615 500 29 19 6.0 TEXAS A&M INTERNATI 11/14/1 * 4-14 .286 0-1 .000 0-0 8 13.0 .000 3 4.5 2 0 0 .500 2 K-STATE 11/19/1 39 6-12 .500 2-2 1.00 1-2 2 3 4.0 2 2 0 3 15 13.7 .538 2-2 vs COASTAL CAROLIN 11/23/1 1.00 4-5 0 1 20 15.3 35 7-13 .800 2 2 3.5 0 2 2 38 22 16.6 vs DETROIT 11/24/1 6-12 .500 0-2 .000 10-11 .909 4.4 3 11/29/1 * SMU 37 3-14 .214 0-5 .000 5-5 1.00 2 5 45 3 0 11 15.7 8-13 TULSA .615 3-5 .600 4-5 12/2/17 30 .800 4 4.4 23 16.7 2 0 .375 0-4 at Indiana 12-5-17 * 37 9-24 .000 4-4 1.00 10 22 17.4 LA SALLE 12/09/1 30 3-10 .300 1-2 .500 1-2 .500 5.3 8 16.3 12/18/1 36 7-15 .467 4-7 .571 9-10 .900 27 17.4 at UIC at Eastern Illinois 12/20/1 45 7-18 .389 0-4 .000. 7-9 .778 59 5 21 17.7 375 0-2 OKLAHOMA PANHANDL 12/30/1 26 3-8 .000 0-0 .000 5.5 6 16.8 0 39 8-20 .400 3-9 .333 at Louisiana Tech 01/03/1 4-5 .800 5.5 23 17.2 .167 0-3 .500 4-7 RICE 1/5/18 37 2-12 .000 9-10 .900 13 16.9 56 0 OLD DOMINION 6-12 .571 1/11/18 33 7-9 23 17.3 .778 3 4 5.5 0 3 0 0 CHARLOTTE 1/13/18 * .667 3-5 .600 32 6-9 7-10 .700 5.6 22 17.6 at Middle Tennessee 01/18/1 38 2-12 .167 1-2 .500 5-6 .833 5.6 10 17.2 0 0 1-4 at UAB 01/20/1 38 6-15 .400 .250 8-9 .889 21 17.4 5.7 WESTERN KENTUCKY 1/26/18 38 6-16 .375 4-5 .800 13-15 .867 6 5.7 3 29 18.0 2 4 4 2 1 1/28/18 * UTEP 38 7-18 .389 3-7 429 5-7 .714 3 5.7 3 0 1 0 22 18.2 34 .353 6-8 19 18.2 at UTSA 2/2/18 6-17 1-3 .333 .750 9 5.8 2 2 at FIU 11-15 02/08/1 32 .733 9-10 .900 1-2 .500 5.9 32 18.9

22 760 131-312 .420 42-95

Games played: 22 Minutes/game: 34.5 Points/game: 18.9 FG Pct: 42.0 3FG Pct: 44.2 FT Pct: 81.6

Totals

Rebounds/game: 5.9 Assists/game: 2.2 Turnovers/game: 2.6 Assist/turnover ratio: 0.8 Steals/game: 1.7 Blocks/game: 0.4

42

87 129 59 57 48 58 9 38 415 189

.442 111-136 .816



BIO BLAST

Moved from New Orleans to Arlington. Texas, with her mom and two younger sisters after Hurricane Katrina

- **Transfered from** Kansas after her freshman season
- Nickname: "TB"
- 2017 Preseason **All-Conference**
- **Named C-USA Player** of the Week on Jan. 15
- **Majoring in finance**
- Has a pet chihuahua named "Tank"
- Favoirte movie: Who framed Roger Rabit
- **Loves Amv** Winehouse

| | | | Total | | 3-Point | | F-Throw | s | | Rebo | unds | | | | | | | | Scori | ng |
|---------|-------|-----------|---------|------|---------|------|---------|------|-----|------|------|-----|-----|----|-----|-----|-----|-----|-------|------|
| Season | gp-gs | min/avg | fg-fga | pct | fg-fga | pct | ft-fta | pct | off | def | tot | avg | pf | fo | ast | to | blk | stl | pts | avg |
| 2016-17 | 31-29 | 890/28.7 | 122-334 | .365 | 33-107 | .308 | 121-154 | .786 | 43 | 72 | 115 | 3.7 | 92 | 2 | 55 | 89 | 10 | 37 | 398 | 12.8 |
| 2017-18 | 22-22 | 760/34.5 | 131-312 | .420 | 42-95 | .442 | 111-136 | .816 | 42 | 87 | 129 | 5.9 | 57 | 1 | 48 | 58 | 9 | 38 | 415 | 18.9 |
| TOTAL | 53-51 | 1650/31.1 | 253-646 | .392 | 75-202 | .371 | 232-290 | .800 | 85 | 159 | 244 | 4.6 | 149 | 3 | 103 | 147 | 19 | 75 | 813 | 15.3 |

Feb. 10 at Florida Atlantic



TRENA MIMS 5-5, FR. POINT GUARD, MUSKOGEE, OK MUSKOGEE HIGH SCHOOL

2017-18 SEASON HIGHS UNT CAREER HIGHS

 PTS: 15 (vs. Tulsa, 12/2/17)
 PTS: 15 (vs. Tulsa, 12/2/17)

 REBS: 6 (vs. Coastal Carolina, 11/23/17)
 REBS: 6 (vs. Coastal Carolina, 11/23/17)

 ASTS: 7 (vs. UTEP, 1/28/18)
 ASTS: 7 (vs. UTEP, 1/28/18)

 STLS: 2 (5x, last at FIU 2/8/18)
 STLS: 2 (5x, last at FIU 2/8/18)

 3FGS: 1 (3x, last vs. WKU, 1/26/18)
 3FGS: 1 (3x, last vs. WKU, 1/26/18)

UNT

Total 3-Pointers Free throws Rebounds Opponen Date min fg-fga pct 3fg-fga pct ft-fta pct off def tot avg pf a t/o blk stl pts MACU 11/10/1 TEXAS A&M INTERNATI 11/14/1 0-0 0-1 4 2 2 0 0 3 2 2 0 2 17 4-6 .667 .000 0-0 .000 2 3 5 5.0 4-10 33 .400 .000 0-1 0 3 3 4.0 8 8.0 .000 K-STATE 11/19/1 30 5-11 1.00 0-0 .000 3.3 4 4 2 0 vs COASTAL CAROLIN 11/23/1 * vs DETROIT 11/24/1 * 7 8.5 2 7.2 27 3-10 300 0-1 .000 1-1 2-2 1.00 4 2 6 40 2 2 0 0 0 .000 24 0-4 .000 0-2 1.00 0 2 2 3.6 3 0 0 0 0 11/29/1 0-0 .000 SMU * 29 2-5 .400 0-2 .000 3.7 6.7 TUL SA 12/2/17 34 5-8 625 0-0 .000 5-9 .556 7.9 3.4 ٥ 15 3-7 0-0 .000 3-6 12-5-17 .429 .500 8.0 at Indiana LA SALLE 12/09/1 27 3-6 1-4 .500 .250 0-0 0-1 .000 .000 1-2 0-0 .500 7.9 18 .000 at UIC 12/18/1 32 7.3 3-4 2-2 at Eastern Illinois 12/20/1 32 2-5 .400 0-1 .000 .750 3.2 7.3 .250 0-0 OKLAHOMA PANHANDL 12/30/1 29 1-4 .000 1.00 3.3 7.0 28 .000 0-0 at Louisiana Tech 01/03/1 2-4 .500 0-0 .000 31 68 RICE 1/5/18 25 0-1 .000 0-0 .000 0-0 .000 3.0 6.3 0-1 1-2 OLD DOMINION 1/11/18 28 0-2 .000 .000. 1-2 .500 2.9 5.9 2 ٥ ٥ CHARLOTTE 1/13/18 26 5-8 .625 .500 0-0 .000 2.8 6.3 at Middle Tennessee 01/18/1 22 2-6 1-9 .333 0-0 0-1 .000 .000 0-0 0-0 .000 0 2 2.8 0 0 0 0 0 4 61 at UAB 01/20/1 19 .111 .000 2 2.7 59 WESTERN KENTUCKY 1/26/18 37 5-9 .556 1.00 0-0 .000 2.7 11 6.2 1/28/18 * 32 1-5 0-7 UTEP .200 0-0 .000 0-0 .000 2 2.7 3 2 0 1 2 6.0 at UTSA .000 2/2/18 26 0-0 .000 0-0 .000 3 2.7 2 0 57 2 2 0 2

4-7 .571

53-138 .384 3-12

0-0 .000 0-0 .000

.250 18-31

26

16 609

02/08/1

Games played: 22 Minutes/game: 27.7 Points/game: 5.8 FG Pct: 38.4 3FG Pct: 25.0 FT Pct: 58.1

at FIU

Totals

Rebounds/game: 2.7 Assists/game: 2.2 Turnovers/game: 1.4 Assist/turnover ratio: 1.6 Steals/game: 0.8 Blocks/game: 0.2

.581 25 35

2.7

60 2.7 44 49 30 4 17 127 5.8

2017 First Team All-Conference Vype Oklahoma Basketball Player of the Year Nominee Averaged 19.2 ppg as a senior All-State Honorable Mention as a junior

BIO BLAST

Named all-state by three different

associations

- Reached at least the semifinals in her freshman-junior seasons
- Attended the same high school as Mean Green football coach Seth Littrell
- Huge Beyonce fan
- Claims to own the most shoes on the team

| | | | Total | | 3-Point | | F-Throw | s | | Rebo | unds | | | | | | | | Scori | ng |
|---------|-------|----------|--------|------|---------|------|---------|------|-----|------|------|-----|----|----|-----|----|-----|-----|-------|-----|
| Season | gp-gs | min/avg | fg-fga | pct | fg-fga | pct | ft-fta | pct | off | def | tot | avg | pf | fo | ast | to | blk | stl | pts | avg |
| 2017-18 | 22-16 | 609/27.7 | 53-138 | .384 | 3-12 | .250 | 18-31 | .581 | 25 | 35 | 60 | 2.7 | 44 | 1 | 49 | 30 | 4 | 17 | 127 | 5.8 |
| TOTAL | 22-16 | 609/27.7 | 53-138 | .384 | 3-12 | .250 | 18-31 | .581 | 25 | 35 | 60 | 2.7 | 44 | 1 | 49 | 30 | 4 | 17 | 127 | 5.8 |

5.8

PLAYER PROFILES

#GMG #PRIDE

@MeanGreenWBB 🔽 🖲 👔

Feb. 10 at Florida Atlantic



PLAYER PROFILES LAUREN HOLMES 5-9, FR. GUARD, FAYETTEVILLE, AR FAYETTEVILLE HIGH SCHOOL

2017-18 SEASON HIGHS

PTS: **20** (vs. MACU, 11/10/17) REBS: **13** (vs. OPSU, 12/30/17) ASTS: **3** (at FIU, 2/9/18) STLS: **6** (vs. Rice, 1/5/18) 3FGS: **4** (vs. MACU, 11/17/17)

UNT CAREER HIGHS

PTS: **20** (vs. MACU, 11/10/17) REBS: **13** (vs. OPSU, 12/30/17) ASTS: **3** (at FIU, 2/9/18) STLS: **6** (vs. Rice, 1/5/18) 3FGS: **4** (vs. MACU, 11/17/17)

| | | | 1 | Tota | a I | 3-Point | | Free th | | | Rebou | nde | 1 | | | | | | | |
|---------------------|---------|----|-----|--------|------|---------|------|---------|------|-----|-------|-----|------|----|---|-----|-----|-----|-----|------|
| Opponent | Date | gs | min | fg-fga | | 3fg-fga | pct | ft-fta | pct | off | def | tot | avq | pf | а | t/o | blk | stl | pts | avg |
| MACU | 11/10/1 | * | 33 | 6-15 | .400 | 4-10 | .400 | 4-4 | 1.00 | 5 | 7 | 12 | 12.0 | 2 | 1 | 1 | 0 | 3 | 20 | 20.0 |
| TEXAS A&M INTERNAT | 11/14/1 | * | 29 | 4-8 | .500 | 0-3 | .000 | 0-0 | .000 | 3 | 2 | 5 | 8.5 | 2 | 1 | 2 | 0 | 4 | 8 | 14.0 |
| K-STATE | 11/19/1 | * | 25 | 3-9 | .333 | 2-7 | .286 | 0-0 | .000 | 1 | 6 | 7 | 8.0 | 4 | 0 | 1 | 1 | 2 | 8 | 12.0 |
| vs COASTAL CAROLIN | 11/23/1 | * | 19 | 1-6 | .167 | 0-2 | .000 | 0-0 | .000 | 4 | 2 | 6 | 7.5 | 3 | 0 | 2 | 1 | 1 | 2 | 9.5 |
| vs DETROIT | 11/24/1 | * | 34 | 7-14 | .500 | 3-7 | .429 | 2-2 | 1.00 | 2 | 2 | 4 | 6.8 | 2 | 1 | 1 | 0 | 3 | 19 | 11.4 |
| SMU | 11/29/1 | * | 37 | 1-13 | .077 | 1-9 | .111 | 0-0 | .000 | 0 | 0 | 0 | 5.7 | 1 | 1 | 0 | 1 | 1 | 3 | 10.0 |
| TULSA | 12/2/17 | * | 30 | 4-18 | .222 | 3-12 | .250 | 0-0 | .000 | 3 | 4 | 7 | 5.9 | 1 | 0 | 1 | 2 | 2 | 11 | 10.1 |
| at Indiana | 12-5-17 | * | 24 | 4-8 | .500 | 1-3 | .333 | 2-3 | .667 | 1 | 0 | 1 | 5.3 | 3 | 0 | 1 | 0 | 3 | 11 | 10.3 |
| LA SALLE | 12/09/1 | * | 30 | 6-14 | .429 | 3-7 | .429 | 2-2 | 1.00 | 3 | 2 | 5 | 5.2 | 1 | 1 | 0 | 0 | 5 | 17 | 11.0 |
| at UIC | 12/18/1 | * | 34 | 4-7 | .571 | 1-3 | .333 | 4-4 | 1.00 | 2 | 1 | 3 | 5.0 | 3 | 2 | 1 | 1 | 1 | 13 | 11.2 |
| at Eastern Illinois | 12/20/1 | | dnp | - | - | - | - | - | - | - | - | - | - | - | - | - | - | - | - | - |
| OKLAHOMA PANHANDL | 12/30/1 | * | 30 | 8-18 | .444 | 2-7 | .286 | 1-1 | 1.00 | 8 | 5 | 13 | 5.7 | 3 | 2 | 0 | 2 | 5 | 19 | 11.9 |
| at Louisiana Tech | 01/03/1 | * | 36 | 1-15 | .067 | 1-7 | .143 | 2-2 | 1.00 | 3 | 1 | 4 | 5.6 | 4 | 1 | 0 | 1 | 3 | 5 | 11.3 |
| RICE | 1/5/18 | * | 34 | 4-16 | .250 | 3-10 | .300 | 0-0 | .000 | 2 | 2 | 4 | 5.5 | 3 | 0 | 0 | 0 | 6 | 11 | 11.3 |
| OLD DOMINION | 1/11/18 | * | 24 | 3-7 | .429 | 2-4 | .500 | 0-0 | .000 | 1 | 2 | 3 | 5.3 | 2 | 0 | 3 | 1 | 0 | 8 | 11.1 |
| CHARLOTTE | 1/13/18 | * | 20 | 2-6 | .333 | 2-5 | .400 | 0-0 | .000 | 1 | 1 | 2 | 5.1 | 3 | 0 | 2 | 1 | 0 | 6 | 10.7 |
| at Middle Tennessee | 01/18/1 | * | 22 | 4-11 | .364 | 0-5 | .000 | 1-2 | .500 | 2 | 1 | 3 | 4.9 | 3 | 0 | 1 | 0 | 3 | 9 | 10.6 |
| at UAB | 01/20/1 | * | 31 | 2-7 | .286 | 0-3 | .000 | 0-0 | .000 | 2 | 3 | 5 | 4.9 | 1 | 0 | 0 | 1 | 1 | 4 | 10.2 |
| WESTERN KENTUCKY | 1/26/18 | | dnp | - | - | - | - | - | - | - | - | - | - | - | - | - | - | - | - | - |
| UTEP | 1/28/18 | | 19 | 0-6 | .000 | 0-4 | .000 | 0-0 | .000 | 2 | 2 | 4 | 4.9 | 2 | 0 | 2 | 1 | 1 | 0 | 9.7 |
| at UTSA | 2/2/18 | | 17 | 0-4 | .000 | 0-1 | .000 | 1-2 | .500 | 1 | 2 | 3 | 4.8 | 3 | 1 | 1 | 0 | 1 | 1 | 9.2 |
| at FIU | 02/08/1 | | 19 | 2-3 | .667 | 1-2 | .500 | 0-0 | .000 | 0 | 3 | 3 | 4.7 | 0 | 3 | 0 | 0 | 2 | 5 | 9.0 |

Games played: 20 Minutes/game: 27.4 Points/game: 9.0 FG Pct: 32.2 3FG Pct: 26.1 FT Pct: 86.4

Totals

Rebounds/game: 4.7 Assists/game: 0.7 Turnovers/game: 1.0 Assist/turnover ratio: 0.7 Steals/game: 2.4 Blocks/game: 0.7

17 547 66-205 .322 29-111 .261 19-22 .864 46 48 94 4.7 46 14 19 13 47 180 9.0



<u>BIO BLAST</u>

Named C-USA Freshman of Week twice

- Has five siblings
- Enjoys kid movies
- Wants to be an anesthesiologist when she grows up
- Claims track and field is her best sport but hates running
- Nickname: "Lo"
 - Decided to try volleyball as a senior in high school and led her team to a Arkansas state championship
 - Enjoys volunteering and visiting animal shelters in her free time,

| | | | Total | | 3-Point | : | F-Throw | s | | Rebo | unds | | | | | | | | Scorir | ng |
|---------|-------|----------|--------|------|---------|------|---------|------|-----|------|------|-----|----|----|-----|----|-----|-----|--------|-----|
| Season | gp-gs | min/avg | fg-fga | pct | fg-fga | pct | ft-fta | pct | off | def | tot | avg | pf | fo | ast | to | blk | stl | pts | avg |
| 2017-18 | 20-17 | 547/27.4 | 66-205 | .322 | 29-111 | .261 | 19-22 | .864 | 46 | 48 | 94 | 4.7 | 46 | 0 | 14 | 19 | 13 | 47 | 180 | 9.0 |
| TOTAL | 20-17 | 547/27.4 | 66-205 | .322 | 29-111 | .261 | 19-22 | .864 | 46 | 48 | 94 | 4.7 | 46 | 0 | 14 | 19 | 13 | 47 | 180 | 9.0 |

| PLAY | ER PROFILES |
|--|--|
| | Bit do reg Bit do reg |
| TULSA 122/17 18 2-5 .400 0-0 .000 2-2 1.00 2 2 4 7.1 4 0 2 at Indiana 12-5-17 20 1-1 1.00 0-0 .000 0-0 .000 0 2 2 6.5 2 0 1 LA SALLE 12/09/1 2 2 5.5 .33 385 0-1 .000 0-0 .000 3 3 6 6.4 2 1 2 at UC 12/18/1 37 .711 .636 0-0 .000 0-2 .000 1 7 8 6.6 5 0 2 At Eastern Illinois 12/201 * 18 37 .429 0-2 .000 1-5 .200 3 1 4 6.6 5 0 2 At Louisiana Tech 01/03/1 * 36 5-10 .500 0-0 .000 1-2 200 4 8 12 7.0 3 0 2 CHARLOTTE | |
| 3FG Pct: 0.0 Steals/game: 0.8 FT Pct: 35.0 Blocks/game: 1.3 Season gp-gs min/avg fg-fga pct fg-fga pct fg-fga | F-Throws Rebounds Scoring ft-fta pct off def tot avg pf fo ast to blk sti pts avg |

DI AVED DONETI ES

| | | | Total | | 3-Point | | F-Throw | /s | | Rebo | ounds | | | | | | | | Scori | ng |
|---------|-------|----------|---------|------|---------|------|---------|------|-----|------|-------|-----|-----|----|-----|----|-----|-----|-------|-----|
| Season | gp-gs | min/avg | fg-fga | pct | fg-fga | pct | ft-fta | pct | off | def | tot | avg | pf | fo | ast | to | blk | stl | pts | avg |
| 2016-17 | 30-6 | 432/14.4 | 59-126 | .468 | 0-0 | .000 | 16-34 | .471 | 37 | 53 | 90 | 3.0 | 80 | 1 | 3 | 46 | 13 | 19 | 134 | 4.5 |
| 2017-18 | 22-22 | 541/24.6 | 79-156 | .506 | 0-6 | .000 | 14-40 | .350 | 46 | 82 | 128 | 5.8 | 71 | 3 | 6 | 44 | 28 | 17 | 172 | 7.8 |
| TOTAL | 52-28 | 973/18.7 | 138-282 | .489 | 0-6 | .000 | 30-74 | .405 | 83 | 135 | 218 | 4.2 | 151 | 4 | 9 | 90 | 41 | 36 | 306 | 5.9 |

Pts

415

Avg/G

18.9

G

22

| Points | G | Pts | Pts/G |
|---------------------|-----|-----|-------|
| BRADLEY, Terriell | 22 | 415 | 18.9 |
| HOLMES, Lauren | 20 | 180 | 9.0 |
| BUCKNER, Micayla | 22 | 172 | 7.8 |
| MIMS, Trena | 22 | 127 | 5.8 |
| GOODHART, Grace | 22 | 123 | 5.6 |
| SMITH, Brittany | 20 | 113 | 5.7 |
| HENDERSON, Adrianna | 21 | 88 | 4.2 |
| TERRELL, Deja | 22 | 83 | 3.8 |
| POLAND, Jada | 22 | 54 | 2.5 |
| SHILLOW, Orianna | 10 | 2 | 0.2 |
| | | | |
| FG Percentage | FG | Att | Pct |
| BUCKNER, Micayla | 79 | 156 | .506 |
| TERRELL, Deja | 32 | 74 | .432 |
| BRADLEY, Terriell | 131 | 312 | .420 |
| HENDERSON, Adrianna | 31 | 75 | .413 |
| MIMS, Trena | 53 | 138 | .384 |
| POLAND, Jada | 18 | 48 | .375 |
| SMITH, Brittany | 38 | 109 | .349 |
| GOODHART, Grace | 44 | 129 | .341 |
| HOLMES, Lauren | 66 | 205 | .322 |
| SHILLOW, Orianna | 0 | 17 | .000 |
| | | | |
| | | | |
| 3-Point Percentage | 3FG | Att | Pct |
| BRADLEY, Terriell | 42 | 95 | .442 |
| SMITH, Brittany | 10 | 29 | .345 |
| POLAND, Jada | 2 | 6 | .333 |
| HENDERSON, Adrianna | 8 | 26 | .308 |
| GOODHART, Grace | 23 | 79 | .291 |
| HOLMES, Lauren | 29 | 111 | .261 |
| MIMS, Trena | 3 | 12 | .250 |

2017-18 Team Leaders

| | BRADLEY, Terriell | 22 | 415 | 18.9 |
|--|--|--|---|---|
| 9.0 | HOLMES, Lauren | 20 | 180 | 9.0 |
| 7.8 | BUCKNER, Micayla | 22 | 172 | 7.8 |
| 5.8 | MIMS, Trena | 22 | 127 | 5.8 |
| 5.6 | SMITH, Brittany | 20 | 113 | 5.7 |
| 5.7 | GOODHART, Grace | 22 | 123 | 5.6 |
| 4.2 | HENDERSON, Adrianna | 21 | 88 | 4.2 |
| 3.8 | TERRELL, Deja | 22 | 83 | 3.8 |
| 2.5 | POLAND, Jada | 22 | 54 | 2.5 |
| 0.2 | | | | |
| 0.2 | SHILLOW, Orianna | 10 | 2 | 0.2 |
| Pct | Field Goal Attempts | G | Att | Att/G |
| .506 | BRADLEY, Terriell | 22 | 312 | 14.2 |
| .432 | HOLMES, Lauren | 20 | 205 | 10.3 |
| .420 | BUCKNER, Micayla | 22 | 156 | 7.1 |
| .413 | MIMS, Trena | 22 | 138 | 6.3 |
| .384 | GOODHART, Grace | 22 | 129 | 5.9 |
| .375 | | | | |
| .349 | Field Goals Made | G | Made I | Made/G |
| .341 | BRADLEY, Terriell | 22 | 131 | 6.0 |
| .322 | BUCKNER, Micayla | 22 | 79 | 3.6 |
| .000 | HOLMES, Lauren | 20 | 66 | 3.3 |
| .000 | MIMS, Trena | 22 | 53 | 2.4 |
| | GOODHART, Grace | 22 | 44 | 2.4 |
| | GOODHART, Grace | 22 | 44 | 2.0 |
| Pct | 3-Point FG Attempts | G | Att | Att/G |
| .442 | HOLMES, Lauren | 20 | 111 | 5.6 |
| | | | | |
| .345 | BRADLEY, Terriell | 22 | 95 | 4.3 |
| .345 .333 | | | | |
| | BRADLEY, Terriell | 22 | 95 | 4.3 |
| .333 | BRADLEY, Terriell GOODHART, Grace | 22 22 | 95 79 | 4.3 3.6 |
| .333 .308 | BRADLEY, Terriell GOODHART, Grace SMITH, Brittany | 22 22 20 | 95 79 29 | 4.3 3.6 1.5 |
| .333 .308 .291 | BRADLEY, Terriell GOODHART, Grace SMITH, Brittany | 22 22 20 | 95 79 29 26 | 4.3 3.6 1.5 1.2 |
| .333 .308 .291 .261 .250 | BRADLEY, Terriell GOODHART, Grace SMITH, Brittany HENDERSON, Adrianna <u>3-Point FG Made</u> | 22 22 20 21 G | 95 79 29 26 Made I | 4.3 3.6 1.5 1.2 Made/G |
| .333 .308 .291 .261 .250 .091 | BRADLEY, Terriell GOODHART, Grace SMITH, Brittany HENDERSON, Adrianna 3-Point FG Made BRADLEY, Terriell | 22 22 20 21 G 22 | 95 79 29 26 <u>Made I</u> 42 | 4.3 3.6 1.5 1.2 Made/G 1.9 |
| .333 .308 .291 .261 .250 .091 .000 | BRADLEY, Terriell GOODHART, Grace SMITH, Brittany HENDERSON, Adrianna 3-Point FG Made BRADLEY, Terriell HOLMES, Lauren | 22 22 20 21 G 22 20 | 95 79 29 26 Made I 42 29 | 4.3 3.6 1.5 1.2 Made/G 1.9 1.5 |
| .333 .308 .291 .261 .250 .091 | BRADLEY, Terriell GOODHART, Grace SMITH, Brittany HENDERSON, Adrianna 3-Point FG Made BRADLEY, Terriell HOLMES, Lauren GOODHART, Grace | 22 22 20 21 G 22 20 22 20 22 | 95 79 29 26 Made I 42 29 23 | 4.3 3.6 1.5 1.2 Made/G 1.9 1.5 1.0 |
| .333 .308 .291 .261 .250 .091 .000 | BRADLEY, Terriell GOODHART, Grace SMITH, Brittany HENDERSON, Adrianna 3-Point FG Made BRADLEY, Terriell HOLMES, Lauren GOODHART, Grace SMITH, Brittany | 22 22 20 21 G 22 20 22 20 22 20 | 95 79 29 26 Made I 42 29 23 10 | 4.3 3.6 1.5 1.2 Made/G 1.9 1.5 1.0 0.5 |
| .333 .308 .291 .261 .250 .091 .000 | BRADLEY, Terriell GOODHART, Grace SMITH, Brittany HENDERSON, Adrianna 3-Point FG Made BRADLEY, Terriell HOLMES, Lauren GOODHART, Grace | 22 22 20 21 G 22 20 22 20 22 | 95 79 29 26 Made I 42 29 23 | 4.3 3.6 1.5 1.2 Made/G 1.9 1.5 1.0 |
| .333 .308 .291 .261 .250 .091 .000 | BRADLEY, Terriell GOODHART, Grace SMITH, Brittany HENDERSON, Adrianna 3-Point FG Made BRADLEY, Terriell HOLMES, Lauren GOODHART, Grace SMITH, Brittany | 22 22 20 21 G 22 20 22 20 22 20 | 95 79 29 26 Made I 42 29 23 10 | 4.3 3.6 1.5 1.2 Made/G 1.9 1.5 1.0 0.5 |
| .333 .308 .291 .261 .250 .091 .000 .000 | BRADLEY, Terriell GOODHART, Grace SMITH, Brittany HENDERSON, Adrianna 3-Point FG Made BRADLEY, Terriell HOLMES, Lauren GOODHART, Grace SMITH, Brittany HENDERSON, Adrianna | 22 20 21 G 22 20 22 20 22 20 21 | 95 79 29 26 <u>Made 1</u> 42 29 23 10 8 | 4.3 3.6 1.5 1.2 Made/G 1.9 1.5 1.0 0.5 0.4 |
| .333 .308 .291 .261 .250 .091 .000 .000 | BRADLEY, Terriell GOODHART, Grace SMITH, Brittany HENDERSON, Adrianna 3-Point FG Made BRADLEY, Terriell HOLMES, Lauren GOODHART, Grace SMITH, Brittany HENDERSON, Adrianna Free Throw Attempt | 22 20 21 22 20 22 20 21 21 G | 95 79 29 26 <u>Made I</u> 42 29 23 10 8 Att | 4.3 3.6 1.5 1.2 Made/G 1.9 1.5 1.0 0.5 0.4 Att/G |
| .333 .308 .291 .261 .250 .091 .000 .000 Pct 1.000 | BRADLEY, Terriell GOODHART, Grace SMITH, Brittany HENDERSON, Adrianna 3-Point FG Made BRADLEY, Terriell HOLMES, Lauren GOODHART, Grace SMITH, Brittany HENDERSON, Adrianna Free Throw Attempt BRADLEY, Terriell | 22 20 21 G 22 20 22 20 21 G 22 | 95 79 29 26 Made I 42 29 23 10 8 Att 136 | 4.3 3.6 1.5 1.2 Made/G 1.9 1.5 1.0 0.5 0.4 Att/G 6.2 |
| .333 .308 .291 .261 .250 .091 .000 .000 Pct 1.000 .864 | BRADLEY, Terriell GOODHART, Grace SMITH, Brittany HENDERSON, Adrianna 3-Point FG Made BRADLEY, Terriell HOLMES, Lauren GOODHART, Grace SMITH, Brittany HENDERSON, Adrianna Free Throw Attempt BRADLEY, Terriell SMITH, Brittany BUCKNER, Micayla | 22 20 21 22 20 22 20 21 21 G 22 20 21 G | 95 79 29 26 Made I 42 29 23 10 8 Att 136 46 | 4.3 3.6 1.5 1.2 Made/G 1.9 1.5 1.0 0.5 0.4 Att/G 6.2 2.3 |
| .333 .308 .291 .261 .250 .091 .000 .000 .000 .000 .000 .000 .864 .816 .720 | BRADLEY, Terriell GOODHART, Grace SMITH, Brittany HENDERSON, Adrianna 3-Point FG Made BRADLEY, Terriell HOLMES, Lauren GOODHART, Grace SMITH, Brittany HENDERSON, Adrianna Free Throw Attempt BRADLEY, Terriell SMITH, Brittany BUCKNER, Micayla TERRELL, Deja | 22 20 21 22 20 22 20 21 20 21 G 22 20 21 22 20 22 | 95 79 29 26 Made I 42 29 23 10 8 Att 136 46 40 38 | 4.3 3.6 1.5 1.2 Made/G 1.9 1.5 1.0 0.5 0.4 Att/G 6.2 2.3 1.8 1.7 |
| .333 .308 .291 .261 .250 .091 .000 .000 .000 .000 .000 .000 .864 .816 .720 .667 | BRADLEY, Terriell GOODHART, Grace SMITH, Brittany HENDERSON, Adrianna 3-Point FG Made BRADLEY, Terriell HOLMES, Lauren GOODHART, Grace SMITH, Brittany HENDERSON, Adrianna Free Throw Attempt BRADLEY, Terriell SMITH, Brittany BUCKNER, Micayla | 22 20 21 22 20 22 20 21 20 21 G 22 20 22 20 22 22 22 | 95 79 29 26 Made I 42 29 23 10 8 Att 136 46 40 | 4.3 3.6 1.5 1.2 Made/G 1.9 1.5 1.0 0.5 0.4 Att/G 6.2 2.3 1.8 |
| .333 .308 .291 .261 .250 .091 .000 .000 .000 .000 .000 .000 .00 | BRADLEY, Terriell GOODHART, Grace SMITH, Brittany HENDERSON, Adrianna 3-Point FG Made BRADLEY, Terriell HOLMES, Lauren GOODHART, Grace SMITH, Brittany HENDERSON, Adrianna Free Throw Attempt BRADLEY, Terriell SMITH, Brittany BUCKNER, Micayla TERRELL, Deja POLAND, Jada | 22 20 21 22 20 22 20 21 G 22 20 21 22 20 22 22 20 22 22 22 | 95 79 29 26 42 29 23 10 8 Att 136 46 40 38 32 | 4.3 3.6 1.5 1.2 Made/G 1.9 1.5 1.0 0.5 0.4 Att/G 6.2 2.3 1.8 1.7 1.5 |
| .333 .308 .291 .261 .250 .091 .000 .000 .000 .000 .000 .000 .00 | BRADLEY, Terriell GOODHART, Grace SMITH, Brittany HENDERSON, Adrianna 3-Point FG Made BRADLEY, Terriell HOLMES, Lauren GOODHART, Grace SMITH, Brittany HENDERSON, Adrianna Free Throw Attempt BRADLEY, Terriell SMITH, Brittany BUCKNER, Micayla TERRELL, Deja POLAND, Jada Free Throws Made | 22 20 21 22 20 22 20 21 G 22 20 21 G 22 20 22 22 22 22 22 G | 95 79 29 26 Made I 42 29 23 10 8 Att 136 46 40 38 32 Made I | 4.3 3.6 1.5 1.2 Made/G 1.9 1.5 1.0 0.5 0.4 Att/G 6.2 2.3 1.8 1.7 1.5 Made/G |
| .333 .308 .291 .261 .250 .091 .000 .000 .000 .000 .000 .000 .00 | BRADLEY, Terriell GOODHART, Grace SMITH, Brittany HENDERSON, Adrianna 3-Point FG Made BRADLEY, Terriell HOLMES, Lauren GOODHART, Grace SMITH, Brittany HENDERSON, Adrianna Free Throw Attempt BRADLEY, Terriell SMITH, Brittany BUCKNER, Micayla TERRELL, Deja POLAND, Jada Free Throws Made BRADLEY, Terriell | 22 20 21 22 20 22 20 21 22 20 21 22 20 22 22 22 22 22 22 22 22 22 22 22 | 95 79 29 26 Made I 42 29 23 10 8 Att 136 46 40 38 32 Made I 111 | 4.3 3.6 1.5 1.2 Made/G 1.9 1.5 1.0 0.5 0.4 Att/G 6.2 2.3 1.8 1.7 1.5 Made/G 5.0 |
| .333 .308 .291 .261 .250 .091 .000 .000 .000 .000 .000 .000 .00 | BRADLEY, Terriell GOODHART, Grace SMITH, Brittany HENDERSON, Adrianna 3-Point FG Made BRADLEY, Terriell HOLMES, Lauren GOODHART, Grace SMITH, Brittany HENDERSON, Adrianna Free Throw Attempt BRADLEY, Terriell SMITH, Brittany BUCKNER, Micayla TERRELL, Deja POLAND, Jada Free Throws Made BRADLEY, Terriell SMITH, Brittany | 22 20 21 22 20 22 20 21 20 21 22 20 22 22 22 22 22 22 22 22 22 22 22 | 95 79 29 26 Made I 42 29 23 10 8 Att 136 46 40 38 32 Made I 111 27 | 4.3 3.6 1.5 1.2 Made/G 1.9 1.5 1.0 0.5 0.4 Att/G 6.2 2.3 1.8 1.7 1.5 Made/G 5.0 1.4 |
| .333 .308 .291 .261 .250 .091 .000 .000 .000 .000 .000 .000 .00 | BRADLEY, Terriell GOODHART, Grace SMITH, Brittany HENDERSON, Adrianna 3-Point FG Made BRADLEY, Terriell HOLMES, Lauren GOODHART, Grace SMITH, Brittany HENDERSON, Adrianna Free Throw Attempt BRADLEY, Terriell SMITH, Brittany BUCKNER, Micayla TERRELL, Deja POLAND, Jada Free Throws Made BRADLEY, Terriell SMITH, Brittany HOLMES, Lauren | 22 20 21 22 20 22 20 21 20 21 20 22 22 22 22 22 22 22 22 22 22 22 22 | 95 79 29 26 42 29 23 10 8 Att 136 46 40 38 32 Made 111 27 19 | 4.3 3.6 1.5 1.2 Made/G 1.9 1.5 1.0 0.5 0.4 Att/G 6.2 2.3 1.8 1.7 1.5 Made/G 5.0 1.4 1.0 |
| .333 .308 .291 .261 .250 .091 .000 .000 .000 .000 .000 .000 .00 | BRADLEY, Terriell GOODHART, Grace SMITH, Brittany HENDERSON, Adrianna 3-Point FG Made BRADLEY, Terriell HOLMES, Lauren GOODHART, Grace SMITH, Brittany HENDERSON, Adrianna Free Throw Attempt BRADLEY, Terriell SMITH, Brittany BUCKNER, Micayla TERRELL, Deja POLAND, Jada Free Throws Made BRADLEY, Terriell SMITH, Brittany HOLMES, Lauren HENDERSON, Adrianna | 22 20 21 22 20 22 20 21 G 22 22 22 22 22 22 22 22 22 22 22 22 22 | 95 79 29 26 42 29 23 10 8 Att 136 46 40 38 32 Made 111 27 19 18 | 4.3 3.6 1.5 1.2 Made/G 1.9 1.5 1.0 0.5 0.4 Att/G 6.2 2.3 1.8 1.7 1.5 Made/G 5.0 1.4 1.0 0.9 |
| .333 .308 .291 .261 .250 .091 .000 .000 .000 .000 .000 .000 .00 | BRADLEY, Terriell GOODHART, Grace SMITH, Brittany HENDERSON, Adrianna 3-Point FG Made BRADLEY, Terriell HOLMES, Lauren GOODHART, Grace SMITH, Brittany HENDERSON, Adrianna Free Throw Attempt BRADLEY, Terriell SMITH, Brittany BUCKNER, Micayla TERRELL, Deja POLAND, Jada Free Throws Made BRADLEY, Terriell SMITH, Brittany HOLMES, Lauren | 22 20 21 22 20 22 20 21 20 21 20 22 22 22 22 22 22 22 22 22 22 22 22 | 95 79 29 26 42 29 23 10 8 Att 136 46 40 38 32 Made 111 27 19 | 4.3 3.6 1.5 1.2 Made/G 1.9 1.5 1.0 0.5 0.4 Att/G 6.2 2.3 1.8 1.7 1.5 Made/G 5.0 1.4 1.0 |

Scoring Average

BRADLEY, Terriell

| FG | Att | Pct |
|-----|--|---|
| 2 | 2 | 1.000 |
| 19 | 22 | .864 |
| 111 | 136 | .816 |
| 18 | 25 | .720 |
| 12 | 18 | .667 |
| 27 | 46 | .587 |
| 18 | 31 | .581 |
| 16 | 32 | .500 |
| 18 | 38 | .474 |
| 14 | 40 | .350 |
| | 2 19 111 18 12 27 18 16 18 | 2 2 19 22 111 136 18 25 12 18 27 46 18 31 16 32 18 38 |

1

0

0

11

17

6

TERRELL, Deja

SHILLOW, Orianna

BUCKNER, Micayla

2017-18 Player Game Highs

| Points | 32 | | BRADLEY, Terriell at FIU (02/08/18) |
|-------------------------|-------|--------|---|
| 1011123 | 29 | | BRADLEY, Terriell vs Western Kentucky (1/26/18) |
| | 27 | | BRADLEY, Terriell at UIC (12/18/17) |
| | 23 | | BRADLEY, Terriell vs Old Dominion (1/11/18) |
| | 23 | | BRADLEY, Terriell at Louisiana Tech (01/03/18) |
| | 23 | | |
| Field Caple Made | - | | BRADLEY, Terriell vs Tulsa (12/2/17) |
| Field Goals Made | 11 | | BRADLEY, Terriell at FIU (02/08/18) |
| | 9 | | BRADLEY, Terriell at Indiana (12-5-17) |
| | 9 | | BUCKNER, Micayla vs Texas A&M International (11/14/17) |
| Field Goal Att. | 24 | | BRADLEY, Terriell at Indiana (12-5-17) |
| | 20 | | BRADLEY, Terriell at Louisiana Tech (01/03/18) |
| FG Pct (min 5 made) | .857 | (6-7) | TERRELL, Deja vs Rice (1/5/18) |
| | .818 | (9-11) | BUCKNER, Micayla vs Texas A&M International (11/14/17) |
| 3-Point FG Made | 9 | | BRADLEY, Terriell at FIU (02/08/18) |
| | 4 | | BRADLEY, Terriell vs Western Kentucky (1/26/18) |
| | 4 | | GOODHART, Grace vs Charlotte (1/13/18) |
| | 4 | | BRADLEY, Terriell vs Old Dominion (1/11/18) |
| | 4 | | BRADLEY, Terriell at UIC (12/18/17) |
| | 4 | | HOLMES, Lauren vs MACU (11/10/17) |
| 3-Point FG Att. | 12 | | HOLMES, Lauren vs Tulsa (12/2/17) |
| | 10 | | BRADLEY, Terriell at FIU (02/08/18) |
| | 10 | | HOLMES, Lauren vs Rice (1/5/18) |
| | 10 | | HOLMES, Lauren vs MACU (11/10/17) |
| 3-Pt FG Pct (min 2 made | | (2-2) | BRADLEY, Terriell vs COASTAL CAROLINA (11/23/17) |
| | 1.000 | (2-2) | BRADLEY, Terriell vs K-State (11/19/17) |
| | 1.000 | (2-2) | SMITH, Brittany vs MACU (11/10/17) |
| Free Throws Made | 1.000 | (22) | BRADLEY, Terriell vs Western Kentucky (1/26/18) |
| Thee Throws Made | 10 | | |
| Free Throw Att | | | BRADLEY, Terriell vs DETROIT (11/24/17) |
| Free Throw Att. | 15 | | BRADLEY, Terriell vs Western Kentucky (1/26/18) |
| | 11 | | BRADLEY, Terriell vs DETROIT (11/24/17) |
| FT Pct (min 3 made) | 1.000 | (5-5) | GOODHART, Grace at Eastern Illinois (12/20/17) |
| | 1.000 | (5-5) | BRADLEY, Terriell vs SMU (11/29/17) |
| | 1.000 | (4-4) | HOLMES, Lauren at UIC (12/18/17) |
| | 1.000 | (4-4) | SMITH, Brittany vs La Salle (12/09/17) |
| | 1.000 | (4-4) | HENDERSON, Adrianna vs La Salle (12/09/17) |
| | 1.000 | (4-4) | BRADLEY, Terriell at Indiana (12-5-17) |
| | 1.000 | (4-4) | HOLMES, Lauren vs MACU (11/10/17) |
| Rebounds | 13 | | HOLMES, Lauren vs Oklahoma Panhandle St. Univ. (12/30/17) |
| | 12 | | BUCKNER, Micayla at Louisiana Tech (01/03/18) |
| | 12 | | HOLMES, Lauren vs MACU (11/10/17) |
| Assists | 10 | | SMITH, Brittany at FIU (02/08/18) |
| | 7 | | MIMS, Trena vs UTEP (1/28/18) |
| | 7 | | SMITH, Brittany vs Charlotte (1/13/18) |
| | 7 | | SMITH, Brittany at Louisiana Tech (01/03/18) |
| Steals | 6 | | HOLMES, Lauren vs Rice (1/5/18) |
| | 5 | | HOLMES, Lauren vs Oklahoma Panhandle St. Univ. (12/30/17) |
| | 5 | | BRADLEY, Terriell at Eastern Illinois (12/20/17) |
| | 5 | | HOLMES, Lauren vs La Salle (12/09/17) |
| | | | GOODHART, Grace vs COASTAL CAROLINA (11/23/17) |
| Blocked Shote | 5 | | |
| Blocked Shots | 4 | | BUCKNER, Micayla vs Oklahoma Panhandle St. Univ. (12/30/1 |
| | 4 | | BUCKNER, Micayla at UIC (12/18/17) |
| - | 4 | | BUCKNER, Micayla vs K-State (11/19/17) |
| Turnovers | 6 | | BRADLEY, Terriell at UAB (01/20/18) |
| | | | |

2017-18 Team Highs

| POINTS | 92 | | at FIU (02/08/18) |
|-----------------------|----------|---------|---|
| POINTS | 86 | | MACU (11/10/17) |
| | 73 | | CHARLOTTE (1/13/18) |
| | | | |
| | 70 67 | | LA SALLE (12/09/17) |
| | 38 | | at UIC (12/18/17) |
| FIELD GOALS MADE | 34 | | at FIU (02/08/18) |
| FIELD GOAL ATTEMPTS | 72 | | MACU (11/10/17) MACU (11/10/17) |
| FIELD GOAL ATTEMPTS | 70 | | at FIU (02/08/18) |
| FIELD GOAL PERCENTAG | | (20 70) | at FIU (02/08/18) |
| TILLD GOAL PLACENTAG | | | CHARLOTTE (1/13/18) |
| 3 PT FIELD GOALS MADE | .529 | (27-31) | at FIU (02/08/18) |
| 5 FT TILLD GOALS MADE | 10 | | CHARLOTTE (1/13/18) |
| | 10 | | OLD DOMINION (1/11/18) |
| 3 PT FG ATTEMPTS | 29 | | MACU (11/10/17) |
| S FITG ATTEMPTS | 29 | | OLD DOMINION (1/11/18) |
| 3 PT FG PERCENTAGE | - | (12 22) | at FIU (02/08/18) |
| 5 PT FG PERCENTAGE | | • | CHARLOTTE (1/13/18) |
| FREE THROWS MADE | .550 | (10-10) | at Eastern Illinois (12/20/17) |
| FREE THROWS MADE | 19 | | vs DETROIT (11/24/17) |
| FREE THROW ATTEMPTS | 30 | | at Eastern Illinois (12/20/17) |
| TREE THROW ATTEMPTS | 26 | | at UTSA (2/2/18) |
| FREE THROW PERCENTA | | (16-10) | WESTERN KENTUCKY (1/26/18) |
| TREE THROW PERCENTA | | • • | vs DETROIT (11/24/17) |
| REBOUNDS | .792 | (19-24) | MACU (11/10/17) |
| REBOUNDS | 43 | | at FIU (02/08/18) |
| | 42 | | TULSA (12/2/17) |
| ASSISTS | 27 | | at FIU (02/08/18) |
| A331313 | 20 | | CHARLOTTE (1/13/18) |
| | 20 | | at UIC (12/18/17) |
| STEALS | 17 | | TEXAS A&M INTERNATIONAL (11/14/17) |
| STEALS | 15 | | OKLAHOMA PANHANDLE ST. UNIV. (12/30/17) |
| | 15 | | LA SALLE (12/09/17) |
| BLOCKED SHOTS | 7 | | OKLAHOMA PANHANDLE ST. UNIV. (12/30/17) |
| BEOCKED SHOTS | 6 | | at Louisiana Tech (01/03/18) |
| | 6 | | at UIC (12/18/17) |
| | 6 | | K-STATE (11/19/17) |
| TURNOVERS | 22 | | at Eastern Illinois (12/20/17) |
| | 22 | | WESTERN KENTUCKY (1/26/18) |
| FOULS | 21 | | at UTSA (2/2/18) |
| 10013 | 20 | | vs DETROIT (11/24/17) |
| | 27 | | V3 DEINOIT (11/24/17) |

2017-18 Starters

| GAME | 1 | 2 | 3 | 4 | 5 | RESULT |
|-------------------------------|-------|----------|----------|---------|---------|---------------|
| vs. TWU (exhibition) | Smith | Goodhart | Holmes | Bradley | Buckner | W, 69-66 |
| vs. MACU | Smith | Goodhart | Holmes | Bradley | Buckner | W, 86-52 |
| vs, Texas A&M Int'l | Mims | Goodhart | Holmes | Bradley | Buckner | W, 64-38 |
| vs. K-State | Mims | Goodhart | Holmes | Bradley | Buckner | L, 55-54 |
| vs. Coastal Carolina | Mims | Goodhart | Holmes | Bradley | Buckner | W, 50-34 |
| vs. Detroit Mercy | Mims | Goodhart | Holmes | Bradley | Buckner | W, 63-57 |
| vs. SMU | Smith | Mims | Holmes | Bradley | Buckner | W, 47-40 |
| vs. Tulsa | Smith | Mims | Holmes | Bradley | Buckner | W, 66-43 |
| at Indiana | Smith | Mims | Holmes | Bradley | Buckner | L, 68-63 |
| vs. La Salle | Smith | Mims | Holmes | Bradley | Buckner | W, 70-44 |
| at UIC | Smith | Mims | Holmes | Bradley | Buckner | L, 70-67 |
| at Eastern Illinois | Smith | Mims | Goodhart | Bradley | Buckner | W, 63-61 (ot) |
| vs. Okla. Panhandle St. Univ. | Smith | Mims | Holmes | Bradley | Buckner | W, 63-41 |
| at LA Tech | Smith | Mims | Holmes | Bradley | Buckner | L, 61-53 |
| vs. Rice | Smith | Goodhart | Holmes | Bradley | Buckner | L, 50-49 |
| vs. Old Dominion | Smith | Goodhart | Holmes | Bradley | Buckner | W, 64-46 |
| vs. Charlotte | Smith | Goodhart | Holmes | Bradley | Buckner | W, 73-68 |
| at Middle Tennessee | Smith | Goodhart | Holmes | Bradley | Buckner | L, 56-48 |
| at UAB | Smith | Goodhart | Holmes | Bradley | Buckner | L, 68-52 |
| vs. WKU | Smith | Mims | Bradley | Poland | Buckner | L, 79-65 |
| vs. UTEP | Smith | Mims | Bradley | Poland | Buckner | L, 50-48 |
| at UTSA | Smith | Mims | Bradley | Poland | Buckner | L, 70-58 |
| at FIU | Smith | Mims | Goodhart | Bradley | Buckner | W, 92-46 |

STARTING 5 STATS

| | | | | | NUMBER | UNT | OPP. | W/L |
|---------|----------|----------|---------|---------|--------|------|------|--------|
| 1 | 2 | 3 | 4 | 5 | STARTS | PPG | PPG | RECORD |
| Smith | Mims | Holmes | Bradley | Buckner | 7 | 61.3 | 52.4 | 4-3 |
| Smith (| Goodhart | Holmes | Bradley | Buckner | 6 | 61.8 | 56.7 | 3-3 |
| Mims (| Goodhart | Holmes | Bradley | Buckner | 4 | 57.8 | 46.0 | 3-1 |
| Smith | Mims | Bradley | Poland | Buckner | 3 | 56.8 | 67.2 | 0-3 |
| Smith | Mims | Goodhart | Bradley | Buckner | 2 | 77.5 | 53.5 | 2-0 |

- - - - - -

2017-18 C-USA STATS

| | | | | | Total | | 3-Poi | nt | F-Thro | w | | Rebou | inds | | | | | | | | | |
|----|--------------------|-------|------|------|---------|------|---------|------|---------|------|-----|-------|------|------|-----|----|-----|-----|-----|-----|-----|------|
| ## | Player | gp-gs | min | avg | fg-fga | fg% | 3fg-fga | 3fg% | ft-fta | ft% | off | def | tot | avg | pf | dq | а | to | blk | stl | pts | avg |
| 23 | BRADLEY, Terriell | 10-10 | 359 | 35.9 | 60-146 | .411 | 29-55 | .527 | 65-81 | .802 | 20 | 43 | 63 | 6.3 | 25 | 0 | 17 | 26 | 7 | 15 | 214 | 21.4 |
| 34 | BUCKNER, Micayla | 10-10 | 239 | 23.9 | 34-69 | .493 | 0-2 | .000 | 7-16 | .438 | 22 | 27 | 49 | 4.9 | 33 | 1 | 3 | 21 | 9 | 6 | 75 | 7.5 |
| 02 | GOODHART, Grace | 10-6 | 202 | 20.2 | 19-54 | .352 | 11-32 | .344 | 5-10 | .500 | 1 | 15 | 16 | 1.6 | 16 | 0 | 17 | 12 | 0 | 7 | 54 | 5.4 |
| 03 | SMITH, Brittany | 10-10 | 300 | 30.0 | 19-58 | .328 | 4-13 | .308 | 11-22 | .500 | 6 | 23 | 29 | 2.9 | 22 | 0 | 43 | 20 | 1 | 9 | 53 | 5.3 |
| 10 | HENDERSON, Adriann | 10-0 | 124 | 12.4 | 19-41 | .463 | 4-15 | .267 | 8-12 | .667 | 7 | 11 | 18 | 1.8 | 16 | 0 | 5 | 12 | 0 | 7 | 50 | 5.0 |
| 33 | HOLMES, Lauren | 9-6 | 222 | 24.7 | 18-75 | .240 | 9-41 | .220 | 4-6 | .667 | 14 | 17 | 31 | 3.4 | 21 | 0 | 5 | 9 | 5 | 17 | 49 | 5.4 |
| 24 | MIMS, Trena | 10-5 | 269 | 26.9 | 20-58 | .345 | 2-5 | .400 | 1-2 | .500 | 9 | 12 | 21 | 2.1 | 12 | 0 | 23 | 10 | 4 | 6 | 43 | 4.3 |
| 21 | TERRELL, Deja | 10-0 | 123 | 12.3 | 13-27 | .481 | 0-3 | .000 | 6-12 | .500 | 12 | 12 | 24 | 2.4 | 27 | 1 | 1 | 11 | 9 | 5 | 32 | 3.2 |
| 12 | POLAND, Jada | 10-3 | 152 | 15.2 | 10-21 | .476 | 2-4 | .500 | 9-18 | .500 | 12 | 25 | 37 | 3.7 | 21 | 1 | 3 | 8 | 3 | 5 | 31 | 3.1 |
| 13 | SHILLOW, Orianna | 2-0 | 10 | 5.0 | 0-3 | .000 | 0-3 | .000 | 0-0 | .000 | 0 | 0 | 0 | 0.0 | 0 | 0 | 1 | 1 | 1 | 0 | 0 | 0.0 |
| | Team | | | | | | | | | | 20 | 27 | 47 | | | | | 2 | | | | |
| | Total | 10 | 2000 | | 212-552 | .384 | 61-173 | .353 | 116-179 | .648 | 123 | 212 | 335 | 33.5 | 193 | 3 | 118 | 132 | 39 | 77 | 601 | 60.1 |
| | Opponents | 10 | 2000 | | 198-488 | .406 | 55-151 | .364 | 143-196 | .730 | 106 | 245 | 351 | 35.1 | 182 | 3 | 109 | 176 | 28 | 64 | 594 | 59.4 |

| TEAM STATISTICS | NT | OPP | | Date | Opponent | | Sco |
|------------------------|---------|---------|---|----------------|---------------------|---|-----|
| SCORING | 601 | 594 | * | • 01/03/18 | at Louisiana Tech | L | 53- |
| Points per game | 60.1 | 59.4 | * | 1/5/18 | RICE | L | 49- |
| Scoring margin | +0.7 | - | * | 1/11/18 | OLD DOMINION | W | 63- |
| FIELD GOALS-ATT | 212-552 | 198-488 | * | * 1/13/18 | CHARLOTTE | W | 73- |
| Field goal pct | .384 | .406 | * | • 01/18/18 | at Middle Tennessee | L | 48- |
| 3 POINT FG-ATT | 61-173 | 55-151 | * | • 01/20/18 | at UAB | L | 52- |
| 3-point FG pct | .353 | .364 | * | 1/26/18 | WESTERN KENTUCKY | L | 65- |
| 3-pt FG made per game | 6.1 | 5.5 | * | 1/28/18 | UTEP | L | 48- |
| FREE THROWS-ATT | 116-179 | 143-196 | * | * 2/2/18 | at UTSA | L | 58- |
| Free throw pct | .648 | .730 | * | 02/08/18 | at FIU | W | 92- |
| F-Throws made per game | 11.6 | 14.3 | | | | | |
| REBOUNDS | 335 | 351 | * | * = Conference | ce dame | | |
| Rebounds per game | 33.5 | 35.1 | | | 3 | | |
| Rebounding margin | -1.6 | - | | | | | |
| ASSISTS | 118 | 109 | | | | | |

| Score by Periods | 1st | 2nd | 3rd | 4th | Totals |
|------------------|-----|-----|-----|-----|--------|
| North Texas | 135 | 147 | 161 | 158 | 601 |
| Opponents | 148 | 145 | 169 | 132 | 594 |

11.8

132

13.2

+4.4

0.9

77

7.7

39

3.9

-

5318

5-1064

10.9

176

17.6

-

0.6

64

6.4

28

2.8

0-0

6251

5-1250

Assists per game

Turnovers per game Turnover margin

Assist/turnover ratio

Steals per game

Blocks per game

Home games-Avg/Game

Neutral site-Avg/Game

ATTENDANCE

TURNOVERS

STEALS

BLOCKS

2017-18 SEASON STATS

| | | | | | Total | | 3-Poir | nt | F-Thro | w | | Rebou | nds | | | | | | | | | |
|----|--------------------|-------|------|------|----------|------|---------|------|---------|-------|-----|-------|-----|------|-----|----|-----|-----|-----|-----|------|------|
| ## | Player | gp-gs | min | avg | fg-fga | fg% | 3fg-fga | 3fg% | ft-fta | ft% | off | def | tot | avg | pf | dq | а | to | blk | stl | pts | avg |
| 23 | BRADLEY, Terriell | 22-22 | 760 | 34.5 | 131-312 | .420 | 42-95 | .442 | 111-136 | .816 | 42 | 87 | 129 | 5.9 | 57 | 1 | 48 | 58 | 9 | 38 | 415 | 18.9 |
| 33 | HOLMES, Lauren | 20-17 | 547 | 27.4 | 66-205 | .322 | 29-111 | .261 | 19-22 | .864 | 46 | 48 | 94 | 4.7 | 46 | 0 | 14 | 19 | 13 | 47 | 180 | 9.0 |
| 34 | BUCKNER, Micayla | 22-22 | 541 | 24.6 | 79-156 | .506 | 0-6 | .000 | 14-40 | .350 | 46 | 82 | 128 | 5.8 | 71 | 3 | 6 | 44 | 28 | 17 | 172 | 7.8 |
| 24 | MIMS, Trena | 22-16 | 609 | 27.7 | 53-138 | .384 | 3-12 | .250 | 18-31 | .581 | 25 | 35 | 60 | 2.7 | 44 | 1 | 49 | 30 | 4 | 17 | 127 | 5.8 |
| 02 | GOODHART, Grace | 22-12 | 477 | 21.7 | 44-129 | .341 | 23-79 | .291 | 12-18 | .667 | 2 | 36 | 38 | 1.7 | 36 | 0 | 33 | 29 | 2 | 22 | 123 | 5.6 |
| 03 | SMITH, Brittany | 20-18 | 579 | 29.0 | 38-109 | .349 | 10-29 | .345 | 27-46 | .587 | 13 | 45 | 58 | 2.9 | 50 | 2 | 72 | 46 | 3 | 21 | 113 | 5.7 |
| 10 | HENDERSON, Adriann | 21-0 | 270 | 12.9 | 31-75 | .413 | 8-26 | .308 | 18-25 | .720 | 17 | 23 | 40 | 1.9 | 33 | 1 | 9 | 25 | 1 | 15 | 88 | 4.2 |
| 21 | TERRELL, Deja | 22-0 | 270 | 12.3 | 32-74 | .432 | 1-11 | .091 | 18-38 | .474 | 36 | 29 | 65 | 3.0 | 52 | 1 | 4 | 22 | 16 | 11 | 83 | 3.8 |
| 12 | POLAND, Jada | 22-3 | 314 | 14.3 | 18-48 | .375 | 2-6 | .333 | 16-32 | .500 | 23 | 56 | 79 | 3.6 | 47 | 1 | 7 | 19 | 8 | 12 | 54 | 2.5 |
| 13 | SHILLOW, Orianna | 10-0 | 58 | 5.8 | 0-17 | .000 | 0-17 | .000 | 2-2 | 1.000 | 0 | 1 | 1 | 0.1 | 3 | 0 | 2 | 1 | 1 | 1 | 2 | 0.2 |
| | Team | | | | | | | | | | 41 | 50 | 91 | | | | | 6 | | | | |
| | Total | 22 | 4425 | | 492-1263 | .390 | 118-392 | .301 | 255-390 | .654 | 291 | 492 | 783 | 35.6 | 439 | 10 | 244 | 299 | 85 | 201 | 1357 | 61.7 |
| | Opponents | 22 | 4425 | | 402-1062 | .379 | 108-332 | .325 | 285-420 | .679 | 243 | 542 | 785 | 35.7 | 401 | 8 | 218 | 434 | 62 | 139 | 1197 | 54.4 |

| TEAM STATISTICS | NT | OPP | | Date | Opponent | | Score | Att. |
|------------------------|----------|----------|---|--------------|--------------------------|-----|-------|------|
| SCORING | 1357 | 1197 | | 11/10/17 | MACU | W | 86-52 | 1007 |
| Points per game | 61.7 | 54.4 | | 11/14/17 | TEXAS A&M INTERNATIONAL | W | 64-38 | 807 |
| Scoring margin | +7.3 | - | | 11/19/17 | K-STATE | L | 54-55 | 1172 |
| FIELD GOALS-ATT | 492-1263 | 402-1062 | | 11/23/17 | vs COASTAL CAROLINA | W | 50-34 | 0 |
| Field goal pct | .390 | .379 | | 11/24/17 | vs DETROIT | W | 63-57 | 175 |
| 3 POINT FG-ATT | 118-392 | 108-332 | | 11/29/17 | SMU | W | 47-40 | 3243 |
| 3-point FG pct | .301 | .325 | | 12/2/17 | TULSA | W | 66-43 | 1181 |
| 3-pt FG made per game | 5.4 | 4.9 | | 12-5-17 | at Indiana | L | 63-68 | 2303 |
| FREE THROWS-ATT | 255-390 | 285-420 | | 12/09/17 | LA SALLE | W | 70-44 | 996 |
| Free throw pct | .654 | .679 | | 12/18/17 | at UIC | L | 67-70 | 249 |
| F-Throws made per game | 11.6 | 13.0 | | 12/20/17 | at Eastern Illinois | Wot | 63-61 | 287 |
| REBOUNDS | 783 | 785 | | 12/30/17 | OKLAHOMA PANHANDLE ST. U | NIW | 63-41 | 397 |
| Rebounds per game | 35.6 | 35.7 | * | 01/03/18 | at Louisiana Tech | L | 53-61 | 1749 |
| Rebounding margin | -0.1 | - | * | 1/5/18 | RICE | L | 49-50 | 1211 |
| ASSISTS | 244 | 218 | * | 1/11/18 | OLD DOMINION | W | 63-46 | 1028 |
| Assists per game | 11.1 | 9.9 | * | 1/13/18 | CHARLOTTE | W | 73-68 | 643 |
| TURNOVERS | 299 | 434 | * | 01/18/18 | at Middle Tennessee | L | 48-56 | 3230 |
| Turnovers per game | 13.6 | 19.7 | * | 01/20/18 | at UAB | L | 52-68 | 369 |
| Turnover margin | +6.1 | - | * | 1/26/18 | WESTERN KENTUCKY | L | 65-79 | 1134 |
| Assist/turnover ratio | 0.8 | 0.5 | * | 1/28/18 | UTEP | L | 48-50 | 1302 |
| STEALS | 201 | 139 | * | 2/2/18 | at UTSA | L | 58-70 | 605 |
| Steals per game | 9.1 | 6.3 | * | 02/08/18 | at FIU | W | 92-46 | 298 |
| BLOCKS | 85 | 62 | | | | | | |
| Blocks per game | 3.9 | 2.8 | * | = Conference | e game | | | |
| ATTENDANCE | 14121 | 9265 | | | - | | | |
| Home games-Avg/Game | 12-1177 | 8-1136 | | | | | | |
| Neutral site-Avg/Game | - | 2-88 | | | | | | |

| Score by Periods | 1st | 2nd | 3rd | 4th | OT | Totals |
|------------------|-----|-----|-----|-----|----|--------|
| North Texas | 328 | 332 | 340 | 349 | 8 | 1357 |
| Opponents | 298 | 301 | 297 | 295 | 6 | 1197 |