

# **NORTHTEXAS**

Phone: (510) 725-2130 • Email: luke.della@unt.edu

Website: MeanGreenSports.com • Facebook: Facebook.com/MeanGreenWBB • Twitter: @MeanGreenWBB • Instagram: @MeanGreenWBB • #NOWorNEVER

### <u>2017-18 SCHEDULE</u>

Overall: 10-5 · C-USA: 1-2

| DATE  | OPPONENT             | TIME/RESULT |
|-------|----------------------|-------------|
| 11/4  | vs. TWU (exhibition) | W, 69-66    |
| 11/10 | vs. MACU             | W, 86-52    |
| 11/14 | vs. Texas A&M-INTL.  | W, 64-38    |
| 11/19 | vs. Kansas State     | L, 55-54    |

| 11/4  | vs. TVVO (extilibition)        | VV, 03-00          |
|-------|--------------------------------|--------------------|
| 11/10 | vs. MACU                       | W, 86-52           |
| 11/14 | vs. Texas A&M-INTL.            | W, 64-38           |
| 11/19 | vs. Kansas State               | L, 55-54           |
|       | SAN JUAN SHOOTOU               | IT                 |
| 11/23 | vs. Coastal Carolina           | W, 50-34           |
| 11/24 | vs. Detroit Mercy              | W, 63-57           |
| 11/29 | vs. SMU                        | W, 47-40           |
| 12/02 | vs. Tulsa                      | W, 66-43           |
| 12/05 | at Indiana ETN <sub>PLUS</sub> | L, 68-63           |
| 12/09 | vs. La Salle                   | W, 70-44           |
| 12/18 | at UIC                         | L, 70-67           |
| 12/20 | at Eastern Illinois W,         | 63-61 (ot)         |
| 12/30 | vs. Okla. Panhandle St.        | W, 63-41           |
| 1/03  | at LA Tech                     | L, 61, 53          |
| 1/05  | vs. Rice                       | L, 50-49           |
| 1/11  | vs. Old Dominion               | W, 63-46           |
| 1/13  | vs. Charlotte                  | 3:00 p.m.          |
| 1/18  | at Middle Tennessee            | <b>3</b> 6:30 p.m. |
| 1/20  | at UAB                         | 2:00 p.m.          |
| 1/26  | vs. WKU                        | 7:00 p.m.          |
| 1/28  | vs. UTEP                       | 3:00 p.m.          |
| 2/02  | at UTSA                        | 7:00 p.m.          |
| 2/08  | at FIU                         | TBA                |
| 2/10  | at Florida Atlantic            | 6:00 p.m.          |
| 2/15  | vs. Southern Miss              | 5:00 p.m.          |
| 2/22  | at Old Dominion                | 6:00 p.m.          |
| 2/24  | vs. Marshall                   | 7:00 p.m.          |



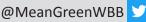
3/7-10 C-USA CHAMPIONSHIPS (Frisco, TX)

3/01 vs. UAB

3/03 at Rice

### **KNTU 88.1**

HOME OF THE MEAN GREEN WOMEN'S BASKETBALL TEAM





**○○○○○○** 5:00 p.m.

**4:30 p.m.** 





### UNT vs. CHARLOTTE

**Date.....** SAT. Jan. 13, 3:00pm Venue ..... The Super Pit Location ...... Denton, TX Live Stats. MeanGreenStats.com Live Tweets ....@MeanGreenWBB **Radio** ...... KNTU 88.1 FM Series.CHARLOTTE 7, UNT 0 Last Meeting .UNCC 66, UNT 49 (1/26/17) Charlotte, NC.



The Mean Green ended their two-game skid Thursday night with a wire-to-wire 63-46 win over Old Dominion. The Mean Green made a season-high 10 3-pointers and forced 23 turnovers, which was a season-high for ODU. North Texas also held their leading scorer, Victoria Morris (12 ppg), to zero on 0-4 shooting.

Terriell Bradley once again led North Texas in scoring. The guard led all scorers with 23 points on 6-of-12 shooting.

The win improves UNT's home record to 7-2 on the year. They are now one win shy of tying their regular season win total from 2016-17.

### North Texas' Top Storylines, Streaks & Trends

### **PLAYING BETTER ON THE ROAD**

- North Texas' preseason all-conference player and leading scorer Terriell Bradley is averaging nearly 10 more points per game on the road than at home.
- On the road, Bradley is averaging 23.3 ppg and 8 rpg.
- At home, Bradley is averaging a modest 13.9 ppg and 4.4 rpg. UNT has played nine home games.
- She is averaging six more field goal attempts on the road than at home.
- Bradley did come through at home on Thursday with a 23-point performance against ODU.

### **TOP-NOTCH DEFENSE**

As of Friday, North Texas owned the nation's No. 3 scoring defense, giving up an average of just 50.7 ppg. Only Central Arkansas (48.0 ppg) and No. 25 Green Bay (47.7) are giving up less.

### **GOING FOR WIN 11**

North Texas is one win shy of matching their regular season win total from last year (11) with 13 games remaining on the schedule.

### **LAST GAME RECAP**

THE GOOD

North Texas held ODU's leading scorer to zero points on 0-4 shooting.

THE OK

UNT committed just 13 turnovers, however, they aim for 12 or less each

THE BAD

UNT lost the 4th quarter 12-10.

THE UGLY

North Texas shot just 10-of-28 (68%) from the free throw line.

### **BEST START IN 12 YEARS**

North Texas finished non-conference with a 9-3 record, its best start since the 2005-06 season. That team was the last Mean Green women's basketball team to finish with a winning record.

### **FRESHMAN CLASS**

UNT's three freshmen combine to average 21.3 ppg and 11.4 rpg. No other freshman class in C-USA with four or less players is averaging as many ppg or rpg as UNT's

#### **HOME SWEET HOME**

The Mean Green played seven of their 12 non-conference games at home. North Texas plays a total of 16 home games this year. Both are the most under third-year head coach Jalie Mitchell. Last year North Texas played just four home non-conference games and 13 total.

#### **DEFENSIVE STANDS**

- -This season, UNT has held its opponent scoreless for five minutes or longer 10 different times.
- -They've held an opponent scoreless for four minutes or longer 23 different times.
- -They've held opponents scoreless for six minutes or longer three times.
- -The longest they've held a team scoreless is against Coastal Carolina when they held the Chanticleers scoreless for the first seven minutes and 30 seconds of the game. The Mean Green then ended that game on a 5 minute 36 second defensive stand to win the game 50-34. The 34 points allowed is tied for the second-fewest points allowed by the Mean Green

### 5-MINUTE STANDS at LA Tech

5 mins 52 seconds **vs. OPSU** 

5 mins 41 seconds 5 mins 44 seconds

at EIU

6 mins 30 seconds 5 mins 01 second

vs. La Salle

5 mins 29 seconds

vs. Coastal Carolina

7 mins 30 seconds

5 mins 36 seconds vs. K-State

5 mins 14 seconds

vs. MACU

6 mins 46 seconds

### **REVENGE**

Under Jalie Mitchell, the Mean Green are 7-4 in "revenge" non-conference games. Revenge games are games against opponents the Mean Green had lost to the last time they played. UNT's win over Eastern Illinois on Dec. 20 was a revenge win from when they lost to the Panthers in the 2014-15 season, which was the season before Mitchell arrived in Denton.

### PRESEASON ALL-CONFERENCE

Redshirt junior Terriell Bradley was voted by the C-USA coaches to the eight-player preseason all-conference team. She is the first North Texas women's basketball player to earn a preseason all-conference nod since 2011 when the Mean Green played in the Sun Belt.

### **BRADLEY AT THE LINE**

- -Terriell Bradley's 83.5 free throw percentage is the fifth-highest in C-USA and the highest of players who have taken 70 or more attempts.
- At the free throw line in the second half of games, Bradley is 45-49 (92 percent). She missed her first second-half free throw of the year on Dec. 20 at Eastern Illinois. She had made her first 31 straight second half free throws prior to a miss.
- She has yet to miss a free throw in the third quarter this season (21-21)

#### OH CAY!

Redshirt junior post Micayla Buckner has had a breakout year.

- -Buckner has started all 15 games for the Mean Green after only starting six last year.
- She had her second double-double this year on Jan. 3 at LA Tech with 10 points and a career-high 12 rebounds.
- She scored a career-high 20 points versus Texas A&M International on Nov. 14.
- She has 24 blocks on the year. Hannah Hopkins led the Mean Green last year with 16 total. The 24 blocks is the fourth-most in C-USA
- Buckner has 96 rebounds on the year. She finished last season with 90.
- She has set career game-highs in pts, rebs and blks this year.

### **STEALS**

- -North Texas is averaging 10 steals per game through the first 15 games. That's three more steals per game than they averaged last season.
- -The Mean Green finished the 2016-17 season with 232 steals. They have 148 through the first 15 games of this season.

- Freshman Lauren Holmes leads the team with 39 steals. She had a steal in every game until Jan. 12 versus ODU.
- Her 2.8 steals per game ranks second in C-USA behind Charlotte's Laia Raventos (3.0 spg)
- Kelsey Criner led the team last year in steals with 49.

### **29 TURNOVERS**

UNT forced 29 turnovers against Coastal Carolina on Nov. 23rd. It is the most turnovers the Mean Green have forced since Nov. 24, 2012 when they forced 31 turnovers against St. Bonaventure in a 2OT win.

Last season versus Indiana, North Texas forced 28 turnovers.

### **RECORD-SETTING DEBUT**

Freshman Lauren Holmes scored 20 points and had 12 rebounds in her college debut in the Mean Green's season-opener on Nov. 10. It's the most points scored in school history by a true freshman in their debut. It's also the most points scored in a Mean Green debut since Jill Medlock (a then junior transfer from Arkansas-Fort Smith) scored 20 points against Indiana State on Nov. 22, 2003.

Holmes is also the first true freshman to record a double-double in program history since Alexis Hyder in 2012.

### **NEW ADDITION**

In May, the Mean Green added veteran WNBA coach Carlos Knox to their coaching staff. Knox won a WNBA Championship with the Indiana Fever in 2012.

### **600 POINTS**

Terriell Bradley scored her 600th career point at UNT in the first quarter vs. LA Tech on Jan. 3. She enters Saturday's game with 658 points.

#### 800 POINTS

When you include her one season at Kansas, Terriell Bradley scored her 800th career point in the second half versus OPSU on Dec. 30. She enters Thursday's game with 862 points. She scored 204 points her freshman season at KU.

### **HOME WINNING STREAK SNAPPED**

North Texas won its seventh home game of the year on Thursday versus Old Dominion. That's one more home win than they had all

### 2017-18 C-USA STANDINGS (as of 1/9/18)

|                  |       |       |         | _     |
|------------------|-------|-------|---------|-------|
| SCHOOL           | CONF  | CPCT. | OVERALL | PCT.  |
| Rice             | 3-0   | 1.000 | 13-2    | 0.867 |
| WKU              | 3-0   | 1.000 | 12-4    | 0.750 |
| UAB              | 2-0   | 1.000 | 13-2    | 0.867 |
| Louisiana Tech   | 2-1   | 0.667 | 11-5    | 0.688 |
| UTEP             | 2-1   | 0.667 | 11-5    | 0.688 |
| Florida Atlantic | 2-1   | 0.667 | 8-6     | 0.571 |
| Charlotte        | 2-1   | 0.667 | 6-10    | 0.375 |
| North Texas      | 1-2   | 0.333 | 10-5    | 0.667 |
| Middle Tennesse  | e 1-2 | 0.333 | 9-7     | 0.563 |
| Southern Miss    | 1-2   | 0.333 | 9-7     | 0.563 |
| FIU              | 1-2   | 0.333 | 4-12    | 0.250 |
| Marshall         | 0-2   | 0.000 | 6-9     | 0.400 |
| UTSA             | 0-3   | 0.000 | 2-13    | 0.133 |
| Old Dominion     | 0-3   | 0.000 | 2-14    | 0.125 |
|                  |       |       |         |       |

Mean Green's Record in 2017-18 When: LEADING AFTER FIRST QUARTER.....9-1 TRAILING AFTER FIRST QUARTER.....0-4 TIED AFTER FIRST QUARTER.....1-0 LEADING AT THE HALF......9-2 Trailing at the half ......1-2 TIED AT THE HALF......0-1 LEADING AFTER THREE QUARTERS......9-2 Trailing after three quarters......0-3 TIED AFTER THREE QUARTERS......1-0 Takes more FG attemps......9-4 OPPONENT TAKES MORE FG ATTEMPTS...1-1 SAME FG ATTEMPTS ......0-0 COMMITTING MORE TURNOVERS......0-2 COMMITTING LESS TURNOVERS ......9-2 TURNOVERS ARE EVEN.....1-1 COMMIT 15+ TURNOVERS.....2-3 COMMIT LESS THAN 15 TURNOVERS ......9-2 Force 15+ TURNOVERS......10-2 FORCE LESS THAN 15 TURNOVERS......0-3 More rebounds......7-2 FEWER REBOUNDS......3-3 SAME REBOUNDS......0-0 More assists.....8-1 FEWER ASSISTS......1-3 SAME ASSISTS......1-1 More fouls committed......5-5 FEWER FOULS COMMITTED......4-0 SAME FOULS COMMITTED......1-0 SHOOT HIGHER FG PERCENTAGE ......5-2 SHOOT LOWER FG PERCENTAGE......5-3 SHOOT SAME FG PERCENTAGE......0-0 SHOOT HIGHER FT PERCENTAGE......4-2 SHOOT LOWER FT PERCENTAGE......5-2 SHOOT SAME FT PERCENTAGE ......1-1 MORE POINTS IN PAINT.....8-2 FEWER POINTS IN PAINT......1-3 SAME POINTS IN PAINT......1-0 More 2nd chance points.....9-1 FEWER 2ND CHANCE POINTS......1-4 SAME 2ND CHANCE POINTS......0-0 MORE BENCH POINTS......5-2 FEWER BENCH POINTS .....4-2 SAME BENCH POINTS.....1-1

of last year and is the most home wins the Mean Green have had since eight home wins in 2011-12.

The program record for single season home wins is 13, which they accomplished in 2001-02.

### **FRESHMAN 15**

UNT freshman Deja Terrell scored a seasonhigh 15 points on Dec. 30.

All three Mean Green freshmen have now scored 15 or more points in a game this season. UNT hasn't had that many freshmen score 15+ in a single season in the last 12 years.

#### **CLIMBING THE LADDER**

Head coach Jalie Mitchell could possibly move into third place in all-time coaching wins at North Texas before the end of this season.

Mitchell won her 30th career game at UNT versus La Salle on Dec. 9. She is the second-fastest in program history to 30 wins (70 games). Only Cherri Rapp, the program's first coach, did it faster (57 games).

| COACH            | W   |
|------------------|-----|
| TINA SLINKER     | 241 |
| JUDY NELSON      | 66  |
| CHERRI RAPP      | 43  |
| JALIE MITCHELL   | 33  |
| DENISE SMITH     | 33  |
| MIKE PETERSEN    | 28  |
| SHANICE STEPHENS | 25  |
| KAREN ASTON      | 15  |
|                  |     |

| North Texas Quick Facts   |
|---|
| Location  |
| FOUNDED1890   |
| PRESIDENT DR. NEAL SMATRESK                                     |
| ENROLLMENT38,121  |
| FOUNDED1890   |
| ATHLETIC DIRECTORWREN BAKER                                     |
| NICKNAMEMEAN GREEN  |
| ColorsKelly Green and White                                     |
| HOME ARENATHE SUPER PIT   |
| Capacity9,797   |
| FIRST YEAR OF BASKETBALL1976                                    |
| YEARS OF BASKETBALL41   |
| CONFERENCECONFERENCE USA  |
| HEAD COACHJALIE MITCHELL  |
| Overall Record 33-43 (3rd Season)                               |
| RECORD AT UNT33-43 (3RD SEASON)                                 |
|   |
| Mean Green Team Record  |
| Overall484-687  |
| SUPER PIT WINS270   |
| C-USA Record24-48   |
| Most Consecutive Wins8 (00-01)                                  |
| Most Consecutive Home Wins 14 (01-02)                           |
| Consecutive Road Wins4 (00-01)                                  |
| M C C T D   |
| MEAN GREEN SINGLE GAME TEAM RECORDS POINTS SCORED116 (11/21/97) |
| FIELD GOALS   |
| 3pt Field Goals13 (2x last vs. 12/12/92)                        |
| FREE THROWS38 (11/15/98)  |
| REBOUNDS71 (1/20/86)  |
| Assists33 (2/3/94)  |
| BLOCKS10 (2x LAST 11/29/88)                                     |
| STEALS24 (3x last 2/27/00)                                      |
| MEAN GREEN SINGLE GAME INDV. RECORDS                            |
| Points42, J. Johnston, 12/16/81                                 |
| FIELD GOALS18, A. TOLIVER, 2/17/77                              |
| 3FGs  |
| Free Throws   |
| FT ATTEMPTS.21, J. JOHNSTON 12/16/81                            |
| REBOUNDS26, B. SAMPEY, 11/10/79                                 |
| Assists   |
| BLOCKS  |
| STEALS  |
| 31EALS 9 (2 PEOPLE)   |
| Current Team Streaks  |
| WINS 1  |
| HOME WINS1  |
| Away Wins0  |
| NEUTRAL WINS2   |
| C-USA WINS0   |
| LOSSES0   |
| HOME LOSSES0  |
| Away Losses1  |
| NEUTRAL LOSSES  |
| NON-CONFERENCE WINS2  |
| NON-CONFERENCE LOSSES   |
| THE MEAN GREEN  |

THE MEAN GREEN
ALL NORTH TEXAS ATHLETIC TEAMS ARE
REFERRED TO AS "NORTH TEXAS" OR "UNT"
AND THE "MEAN GREEN." DO NOT USE THE
TERMS "NORTH TEXAS STATE," OR "EAGLES", TO

DESCRIBE OUR TEAM.

### **DOUBLE-DOUBLES**

With Terriell Bradley's double-double at Indiana, North Texas has had three different players record a double-double this season, which is how many they had all of last year.

### **DOUBLE-DOUBLE COUNT**

LAUREN HOLMES: 20 pts, 12 rebs (11/10) MICAYLA, BUCKNER: 10 pts, 11 rebs (11/29) TERRIELL BRADLEY: 22 pts, 10 rebs (12/5) LAUREN HOLMES: 19 pts, 13 rebs (12/30) MICAYLA BUCKNER: 10 pts, 12 rebs (1/3)

### **ATHLETIC FAMILY**

Freshman Deja Terrell is the daughter of former NFL veteran David Terrell who was a safety for the Washington Redskins and Oakland Raiders. Deja Terrell's mother, Kiana Taylor-Terrell is one of the greatest UTEP women's basketball players in program history. When she graduated in 1998 she was second in program history in scoring (1,134) and second in rebounds (676). Deja Terrell was also a two-time all-district volleyball player at Life Oak Cliff High School in Dallas.

### FRESHMEN WITH A BIGGER ROLE

North Texas freshmen Lauren Holmes and Trena Mims have scored this season 155 and 89 points, respectively. Last season, Adrianna Henderson led all Mean Green freshmen in scoring at the end of the year with 67 total points.

Holmes, Mims and Deja Terrell have combined to score 309 points this year.

### **FORGED BY FAYETTEVILLE**

North Texas freshman Lauren Holmes was named the 2017 Arkansas Prep Female Athlete of the Year after she graduated from Fayetteville High School.

A three-sport athlete, Holmes graduated from FHS with nine state titles. She won two basketball championships, two team track and field championships and one volleyball championship. She also won four individual track and field championships. She accomplished all of it in just three years.

In addition to her on the field success, Holmes graduated high school with a 3.9 G.P.A. and worked two separate jobs all at the same time.

### **OVERCOMING HER DISABILITY**

Mean Green redshirt junior Terriell Bradley was born with scoliosis. It hasn't affected her much on the court with exception of one game in 2016 when she could barely walk the night before.

Despite struggling to walk, Bradley went on to score 17 points in the game at Arizona and led the team to the road victory.

### **NEW POSITION**

In August, the Mean Green added their firstever full-time strength and conditioning coach in Rick Lefebvre who spent the last five seasons as LSU's men's basketball strength and conditioning coach.

### **NEW PGs**

The point guard position is very important to head coach Jalie Mitchell. She begins the 2017-18 season with two new point guards in freshman Trena Mims and JC transfer Brittany Smith. Last year's point guards, Kelsey Criner graduated and now-sophomore Adrianna Henderson has moved to off the ball guard but can take the ball up the court to initiate the offense. Terriell Bradley can also initiate offense.

### **BRITT-NASTY**

North Texas has added South Plains College transfer point guard Brittany Smith to their roster. Smith was the 2017 Western Junior College Conference Defensive Player of the Year and WJCC First-Team All-Conference. She made the Mean Green's first points of the season with a 3-pointer.

### **OVERTIME WARRIORS**

The Mean Green are riding a five-game overtime winning streak. All five of those overtime wins came in the 2017 calendar year and were all away from their home arena, The Super Pit.

North Texas only had three overtime wins away from the Super Pit in the program's 39-year history prior to last year.

North Texas is 11-26 all-time in overtime games. Five of those 11 wins came in 2017.

### **EARLY SIGNEES**

North Texas signed two Texas products in the early signing period. The Mean Green have added Jasmyne Robinson of Arlington Bowie High School and Charlene Shepherd of Shoemaker High School in Killeen, Texas.

Robinson is a 5-foot-8 guard who is a tremendous shooter. She recently scored her 1,000th career point and was named as the district MVP her sophomore season. Shepherd is a forward who can stretch the court as a shooter. She's been named all-district in both basketball and volleyball.

### **ESTABLISHED REBOUNDER**

Sophomore Jada Poland has had some of her best rebounding performances against the toughest opponents in the biggest moments.

- -She had a career-best 10 rebounds versus Western Kentucky last season
- -Grabbed eight rebounds in the second half to lead the Mean Green to a 17-point second half comeback at Rice last year.
- -Had eight rebounds in 22 minutes versus K-State on Nov. 19.
- -Against ODU on Thursday, Poland had five rebounds in 10 minutes.

### **AD's NEW POSITION**

Sophomore Adrianna Henderson has moved from point guard to guard in hope of freeing her up as a scorer. Henderson scored over 1,200 points in high school and averaged over 20 points per game.

As a freshman at UNT, Henderson saw limited playing time early but as the season progressed so did her playing time.

Henderson scored a season-high nine points versus Detroit Mercy on Nov. 24. Her careerhigh is 10, which she accomplished versus Iona last season.

### **QUICK START**

North Texas scored 28 points in the first quarter of their season-opener versus MACU. It's the most points the Mean Green have scored in a first quarter ever. NCAA women's basketball switched to quarters in the 2015-16 season, which was also Mitchell's first season as the Mean Green head coach.

The Mean Green scored 20 points in the first quarter versus La Salle on Dec. 9. and at UIC on Dec. 18.

In their two conference games, the Mean Green have scored only 10 and nine points.

### **SEASON-ENDING INJURIES**

This summer North Texas lost forward Madison Townley to a season-ending shoulder injury, guard Tyara Warren and posts Tosin Mabodu and Hannah Hopkins to season-ending knee injuries. Both Mabodu and Warren's injuries are also career ending.

Warren was a starter last season who scored

over 14 points six times and was a key defender.

Mabodu started 11 games last season.

Townley was expected to compete for the starting forward position after she made two starts last season as a freshman.

### **FIVE GAME WINNING STREAK**

Last season North Texas won five consecutive games from Feb. 4 to Feb. 18. It was the longest winning streak since the 2012-13 season. The Mean Green haven't won six games in a row since 2002.

During the five game winning streak, North Texas won three consecutive road games, which is the longest road winning streak since 2002.

### **DEJA'S CAREER HIGH**

- -UNT freshman Deja Terrell scored a seasonhigh 15 points versus OPSU on Dec. 30.
- -Her previous high was seven points.
- In that game she scored 13 points in the second half in just 10 minutes.

#### GOALS

Every season North Texas has the goals of winning 20+ games and winning a conference championship. North Texas hasn't won 20 games in a season since 2001-02 when they won 21 games.

### #P.R.I.D.E.

North Texas women's basketball has the program acronym of P.R.I.D.E. It was created by Jalie Mitchell to emphasis the characteristics that make a strong student-athlete at the University of North Texas.

**P**assion

Resilience

Investment

**D**iscipline

**E**xcellence

### 1 THROUGH 4

Mean Green redshirt junior Terriell Bradley played the 1-4 positions last year and still does that this year.

### **GETTING IN SHAPE**

Redshirt junior post Micayla Buckner lost considerable weight this offseason and has made it a point of emphasis to run the court better, shoot the ball and be an all-conference player. The 6-4 post began her 2017-18 campaign with a career-high 12 points on 6-8 shooting. Her previous high

was 10 points, which she accomplished twice last season.

She then scored 20 points versus Texas A&M International in UNT's second game of the year.

She then recorded her first career double-double in their sixth game of the year.

### **NOVEMBER TO REMEMBER**

North Texas won five games before the month of December for only the second time in program history since 1981.

The Mean Green fell one win shy of tying the program record for most wins before the month of January. In 2005-06, UNT started the year 10-2.

### **BLOCKS**

North Texas is averaging 4 blocks per game through the first 14 games of the year.

They ended last season averaging 2.1 blocks per game.

Redshirt junior Micayla Buckner leads this year's team with 24 blocks on the season. She only had 13 all of last year.

Buckner tied her career-best with four blocks versus OPSU on Dec. 30.

Freshmen Deja Terrell is second on the team with 11 blocks.

#### 201

- -Terriell Bradley has had eight 20-plus scoring outings this season, which is five more than she had all of last year.
- She scored a career-high 27 points on Dec. 18 at UIC.
- -Bradley has had six 20-point scoring outings in the last nine games.
- -She has had 12 20-point scoring outings in her collegiate career. She had a 21-point performance her freshman year at KU versus Creighton.

### **TURNOVER MARGIN**

North Texas is forcing an average of 20.9 turnovers per game while only turning it over 13.4 times per game.

Their +7.53 turnover margin ranks 6th in the

country.

Through 15 games last season, UNT only had a turnover margin of +2.4. Furthermore, they were coughing it up an average of 18.4 times per game.

#### **GRACE GOODHART**

Junior Grace Goodhart has started eight games this season after only starting one game all of last year.

Goodhart, a 2016 transfer from Loyola University Chicago scored a UNT careerhigh 16 points versus Eastern Illinois on Dec. 20. She made a team-high three 3-pointers and was one point from tying her all-time career-high.

### **MIMS' 4TH QUARTER**

In the fourth quarter versus Tulsa, freshman point guard Trena Mims scored 10 of her career-high 15 points on 4-4 shooting. Mims' previous career-high was 11 points.

The Muskogee, Oklahoma, native scored 14 of her 15 points vs. Tulsa in the second half.

### **7 MIN SHUTOUT**

North Texas held Coastal Carolina scoreless for the first seven minutes and 30 seconds of their game on Nov. 23rd.

### **TOUGH START TO CONFERENCE**

Five of North Texas' first seven conference games are against teams picked to finish in the top five of the C-USA Preseason Poll. UAB wasn't but currently stands at 13-2.

### 2017

In the 2017 calendar year UNT posted a 18-13 record. In 2016 UNT was 9-22.

#### **FRESHMAN OF THE WEEK**

Lauren Holmes has been named Conference USA's Freshman of the Week two times this year. She earned her first honor on Dec. 11 and then again on Jan. 2.

#### **40 OR FEWER**

North Texas has held three teams this season to 40 or fewer points. Under third year head coach Jalie Mitchell, UNT has held five teams to 40 or fewer. In the 1,162 games prior to Mitchell's arrival, UNT had only accomplished that six times.



### Jalie Mitchell

Head Coach

## Third Year (North Texas '02)

Jalie Mitchell begins her third season as head coach of the North Texas women's basketball team.

The Mean Green have seen improvement in each of her first two seasons. She enters her third season with the most road wins and second-most total wins in program history by a coach with two full seasons under their belt.

In her first season in 2015-16, North Texas more than doubled its win total from the previous season and beat the No. 17 ranked Oklahoma Sooners in Oklahoma for their first win of the year. It was the first time a Mean Green team had beaten a ranked opponent in program history.

They proceeded to post a 11-19 record and win five regular season conference games and reach the second-round of the C-USA Championship.

In 2016-17, the Mean Green improved on their overall record by a game and set program records and firsts. They won eight Conference-USA games, the most since joining the conference in the 2013-14 season. They defeated UTEP in El Paso for the first time in program history and they reached the quarterfinals of the C-USA Championship for the first time as well.

North Texas' three-game road winning streak in February of 2017 was its longest road winning streak since the 2001-02 season when Mitchell was a senior at North Texas and its overall five game winning streak in February was the longest since the 2012-13 season..

When hired, Mitchell described North Texas as her dream job. The 2002 Mean Green graduate is the program's greatest player and boasts numerous records as a four-year letter winner. She is the program's all-time leading scorer with 1,764 points and tops the list of career free throws made and attempted. In 2002, Mitchell was named Sun Belt Conference Player of the Year when she averaged 19.4 points per game.

She earned all-conference honors all four years at North Texas and was a part of the winningest senior class in program history, compiling a 77-39 record -- including a 42-4 mark at the Super Pit -- and making back-to-back WNIT appearances in 2001 and 2002.

Mitchell's No. 44 is one of two women's basketball numbers that has been retired by the Mean Green and her spectacular playing career culminated in 2007 when she was inducted into the North Texas Athletic Hall of Fame.

Under Mitchell, North Texas has had a noticeable increase in offense and defense. In her first season, the Mean Green improved their field goal percentage by 7.23 percent — the largest improvement in the country. It was also the sixth-highest shooting percentage in North Texas history. In total, the Mean Green averaged nearly 10 more points per game in 2015-16 than the year before. In 2016-17, North Texas held conference opponents to 62.9 points per game and typically held the opposition's leading scorer to 10 or more points below their season average.

Prior to becoming the Mean Green's head coach, Mitchell had two stints as an assistant in Denton. Most recently under then head coach Karen Aston for the 2011-12 campaign. In that campaign, the team went 15-16.

When Aston left the Mean Green to coach the University of Texas in 2012, Mitchell followed. In her three seasons at Texas, the team combined for a 60-41 overall record. The Longhorns made the NCAA Tournament field the last two seasons, including a Sweet 16 appearance in 2015 -- their first since 2008.

Mitchell began her collegiate coaching career in 2008 as an assistant coach with the Mean Green under Shanice Stephens. She spent two seasons at North Texas under Stephens before taking on the same position at UNC-Wilmington for the 2010-11 season. Mitchell helped the Seahawks finish with a 24-9 record and reach the second round of the WNIT, both program bests.

In addition to the North Texas Athletics Hall of Fame, Mitchell was inducted into the Duncanville ISD Athletic Hall of Honor in October of 2015.

**#PRIDE #NOWorNEVER** 

### Mitchell Quick Facts

Age: 36

Alma Mater: North Texas '02 UNT Record: 33-43 (Third season) All-Time Record: 33-43 (Third season)

Non-Conference: 17-16 C-USA Record: 14-25 Home Record: 18-18 Away Record: 11-21 Neutral Record: 4-4 Overtime Record: 5-2 vs. Power-Five: 2-4

### Mitchell Coaching Experience

| <u>Year</u> | School                | Position    |
|-------------|-----------------------|-------------|
| 2015-       | North Texas           | Head Coach  |
| 2012-15     | Texas                 | Asst. Coach |
| 2011-12     | North Texas           | Asst. Coach |
| 2010-11     | <b>UNC-Wilmington</b> | Asst. Coach |
| 2008-10     | North Texas           | Asst. Coach |

### Mitchell Playing Experience 1998-2002 North Texas

- \* Mean Green's all-time leading scorer
- \* Four-year all-conference player
- \* Winningest senior class in program history
- \* 2002 Sun Belt Conference Player of the Year
- \* Back-to-Back WNIT appearances (2001-02)

### **Career Accolades**

- \* Had her number (44) retired at North Texas
- \* Was inducted into the North Texas Athletics Hall of Fame in 2007
- \* Was inducted into the Duncanville ISD Athletic Hall of Honor in October of 2015

### 2017-18 Numerical Roster

| Num | Player             | Pos. | Ht.  | CI.   | Hometown (High School/Previous School)              |
|-----|--------------------|------|------|-------|---|
| 0   | Callie Owens       | G    | 5-10 | So.   | Plano, Texas (Pacific)                              |
| 1   | Tyara Warren       | G    | 5-9  | R-Jr. | Plano, Texas (West Virginia University)             |
| 2   | Grace Goodhart     | G    | 5-9  | Jr.   | Sunnyvale, Texas (Loyola University Chicago)        |
| 3   | Brittany Smith     | PG   | 5-6  | Jr.   | Houston, Texas (South Plains College)               |
| 10  | Adrianna Henderson | G    | 5-8  | So.   | Topeka, Kansas (Topeka High School)                 |
| 11  | Justis Szczepanski | Р    | 6-3  | R-So. | Portland, Oregon (Baylor)                           |
| 12  | Jada Poland        | F    | 6-0  | So.   | St. Louis, Missouri, (Ft. Zumwalt West High School) |
| 13  | Orianna Shillow    | G    | 5-8  | Jr.   | Round Rock, Texas (Stony Point High School)         |
| 15  | Hannah Hopkins     | Р    | 6-3  | So.   | Humble, Texas (Atascocita High School)              |
| 21  | Deja Terrell       | F    | 6-1  | Fr.   | Oak Cliff, Texas (Life Oak Cliff High School)       |
| 23  | Terriell Bradley   | G    | 5-10 | R-Jr. | New Orleans, Louisiana (Kansas)                     |
| 24  | Trena Mims         | PG   | 5-5  | Fr.   | Muskogee, Oklahoma (Muskogee High School)           |
| 33  | Lauren Holmes      | G    | 5-9  | Fr.   | Fayetteville, Arkansas (Fayetteville High School)   |
| 34  | Micayla Buckner    | Р    | 6-4  | R-Jr. | Garland, Texas (Collin College/Baylor)              |
| 41  | Madison Townley    | F    | 6-0  | So.   | Duncanville, Texas (Duncanville High School)        |

**Head Coach:** Jalie Mitchell **Assoc. Head Coach:** Bobby Brasel

Ast. Coach: Carlos Knox Ast. Coach: Kasondra Foreman S&C Coach: Rice Lefebvre Video Coordinator: Ryan Vargo

### **PRONUNCIATION GUIDE**

cal-EE Callie Owens Tyara Warren ty-air-uh Adrianna Henderson a-dre-ahn-nuh Justis Szczepanski zuh-pan-ski Orianna Shillow shy-low Deja Terrell day-juh **Terriell Bradley** tear-ree-el Jalie Mitchell jay-lee Rick Lefebvre luh-fay

### **BROADCAST BIOS**





### **CALLIE OWENS**

SO • G • 5-10

Plano, TX

**Pacific** 

### CAREER GAME HIGHS

Pts: 20 (vs. Pepperdine, 2/4/17) Rebs: 7 (vs. Pepperdine, 2/4/17) Asts: 3 (3x, last at Santa Clara, 2/11/17)

Stls: 3 (vs. SF State, 11/4/17) 3pts: 6 (vs. Pepperdine, 2/4/17)

• Redshirting this season due to NCAA transfer rules

#### **SEASON GAME HIGHS**

Pts: N/A Rebs: N/A Asts: N/A

Stls: N/A 3pts: N/A



### **GRACE GOODHART**

JR • G • 5-9

Sunnyvale, TX

Loyola Univ. Chicago

### **UNT CAREER GAME HIGHS**

Pts: 16 (at Eastern illinois, 12/20/17) Rebs: 5 (vs. MACU, 11/10/17) Asts: 4 (vs. MACU, 11/10/17) Stls: 5 (vs. Coastal Carolina, 11/23/17) 3pts: 3 (vs. Eastern illinois, 12/20/17)

#### SEASON GAME HIGHS

Pts: 16 (at Eastern illinois, 12/20/17) Rebs: 5 (vs. MACU, 11/10/17) Asts: 4 (vs. MACU, 11/10/17) Stls: 5 (vs. Coastal Carolina, 11/23/17) 3pts: 3 (vs. Eastern illinois, 12/20/17)

• Played all 45 minutes at Eastern Illinois

### **BRITTANY SMITH**

JR • PG • 5-6

Houston, TX

**South Plains College** 

### JC CAREER GAME HIGHS

Pts: 22 (vs. Midland College, 2/2/17) Rebs: 12 (vs. Odessa College, 2/9/17) Asts: 15 (vs. Clarendon College, 2/23/17) Stls: 5 (vs. Midland College, 2/2/17) 3pts: 2 (vs. Ranger College, 3/8/17)

### **SEASON GAME HIGHS**

Pts: 11 (vs. La Salle, 12/9/17) Rebs: 10 (at Eastern illinois, 12/20/17) Asts: 7 (at LA Tech, 1/3/18) Stls: 2 (vs. Coastal Carolina, 11/23/17) 3pts: 2 (vs. MACU, 10/17/17)

• Has had 19 assists and just 5 turnovers in the last 4 games combined



### **ADRIANNA HENDERSON** UNT CAREER GAME HIGHS

SO • G • 5-8 Topeka, KS

Topeka HS

Pts: 10 (vs. Iona, 11/26/16) Rebs: 5 (2x, last vs. La Salle, 12/9/17) Asts: 4 (2x, last at S. Miss, 2/25/17) Stls: 2 (4x, last vs. ODU, 1/11/18) 3pts: 2 (at UTEP, 2/16/17)

• Was 7-11 from 3s last season

#### SEASON GAME HIGHS

Pts: 9 (vs. Detroit Mercy, 11/24/17) Rebs: 5 (2x, last vs. La Salle, 12/9/17) Asts: 1 (3x, last vs. Tulsa, 12/2/17) Stls: 2 (2x, last vs. ODU, 1/11/18) 3pts: 1 (4x, last vs. ODU, 1/11/18)



### JUSTIS SZCZEPANSKI

RS JR • P • 6-3

Portland, OR

**Baylor** 

### **CAREER GAME HIGHS**

Pts: 5 (vs.McNeese State, 12/13/15) Rebs:6 (vs. ORU, 12/1/15)

Asts: 2 (vs. McNeese State, 12/13/15) Stls: 2 (2x, last vs. Northwestern St., 12/4/15)

Blks: 3 (vs. ORU, 12/1/15)

### **SEASON GAME HIGHS**

Pts: N/A Rebs: N/A Asts: N/A

Stls: N/A Blks: N/A

• Redshirted last season due to NCAA transfer rules





### JADA POLAND

SO • F • 6-0

St. Louis, MO

Ft. Zumwalt West HS

### **UNT CAREER GAME HIGHS**

Pts: 8 (2x, last vs. MACU, 11/10/17) Rebs: 10 (vs. WKU, 3/2/17) Asts: 2 (vs. TAMIU, 11/14/17)

Stls: 4 (vs Marshall, 3/5/17) Blks: 2 (vs. MACU, 11/10/17)

### 2017 SEASON GAME HIGHS

Pts: 8 (vs. MACU, 11/10/17) Rebs: 8 (2x, last vs. K-State, 11/19/17)

Asts: 2 (vs. TAMIU, 11/14/17)

Stls: 3 (vs. TAMIU, 11/14/17)

Blks: 2 (vs. MACU, 11/10/17)

• Had 8 pts and 9 rebs in their exhibition



### **ORIANNA SHILLOW**

JR • G • 5-8

Round Rock, TX

**Stony Point HS** 

### **UNT CAREER GAME HIGHS** Pts: 16 (vs. Rice, 1/30/16) Rebs: 2 (vs.Rice, 1/30/16)

Asts: 2 (at Charlotte, 3/5/16) Stls: 2 (2x, last at FIU, 2/18/16)

3pts: 5 (vs. Rice, 1/30/16)

•Scored her first points of the year at Eastern Illinois

### SEASON GAME HIGHS

Pts: 2 (at Eastern illinois, 12/20/17) Rebs: 1 (vs. OPSU, 12/30/17) Asts: 1 (vs. MACU, 11/10/17) Stls: 1 (vs. TAMIU, 11/14/17)

3pts: N/A

**#PRIDE #NOWorNEVER** 

### **BROADCAST BIOS**



### **DEJA TERRELL**

FR • F • 6-1

Dallas, TX

Life Oak Cliff HS

UNT CAREER GAME HIGHS Pts: 15 (vs. OPSU, 12/30/17)

Rebs: 7 (vs. TAMIU, 11/14/17)

Asts: 1 (3x, last at. Eastern illinois, 12/20/17) Rebs: 7 (vs. TAMIU, 11/14/17)

Stls: 3 (vs. OPSU, 12/30/17)

Blks: 2 (2x, last vs. Rice, 1/5/18)

• Scored 13 pts in 10 minutes in the second half vs. OPSU

SEASON GAME HIGHS

Pts: 15 (vs. OPSU, 12/30/17)

3pts: 1 (vs. Coastal Carolina, 11/23/17)

Asts: 1 (3x, last at Eastern illinois, 12/20/17)

Blks: 2 (2x, last vs. Rice, 1/5/18)



TERRIELL BRADLEY UNT CAREER GAME HIGHS

RS JR • G • 5-10

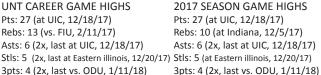
New Orleans, LA

Kansas

Pts: 27 (at UIC, 12/18/17) Rebs: 13 (vs. FIU, 2/11/17) Asts: 6 (2x, last at UIC, 12/18/17)

3pts: 4 (2x, last vs. ODU, 1/11/18)

• C-USA Ranking: 5th scoring, 5th FT%, T14th SPG, 6th MPG





### TRENA MIMS

FR • PG • 5-5

Muskogee, OK.

Muskogee HS

### **UNT CAREER GAME HIGHS**

Pts: 15 (vs. Tulsa, 12/2/17) Rebs: 6 (vs. Coastal Carolina, 11/23/17) Asts: 4 (3x, last at Indiana, 12/5/17)

Stls: 2 (3x, last at Eastern Illinois, 12/20/17) Stls: 2 (3x, last at Eastern Illinois, 12/20/17) 3pts: 1 (vs. K-State, 11/19/17)

Scored 15 pts versus Tulsa

### **UNT CAREER GAME HIGHS**

Pts: 15 (vs. Tulsa, 12/2/17) Rebs: 6 (vs. Coastal Carolina, 11/23/17) Asts: 4 (3x, last at Indiana, 12/5/17)

3pts: 1 (vs. K-State, 11/19/17)



### **LAUREN HOLMES**

FR • G • 5-9

Fayetteville, AR

**Fayetteville HS** 

#### CAREER GAME HIGHS

Pts: 20 (vs. MACU, 11/10/17) Rebs: 13 (vs. OPSU, 12/30/17)

Asts: 2 (2x, last vs. OPSU, 12/30/17)

Stls: 6 (vs. Rice, 1/5/18) 3pts: 4 (vs. MACU, 11/10/17)

• 2x C-USA Freshman of the Week

### 2017 SEASON GAME HIGHS

Pts: 20 (vs. MACU, 11/10/17) Rebs: 13 (vs. OPSU, 12/30/17)

Asts: 2 (2x, last vs. OPSU, 12/30/17)

Stls: 6 (vs. Rice, 1/5/18) 3pts: 4 (vs. MACU, 11/10/17)



### **MICAYLA BUCKNER**

RS JR • P • 6-4

**Garland, TX** 

### **CAREER GAME HIGHS**

Pts: 20 (vs. TAMIU, 11/14/17)

Rebs: 12 (at LA Tech, 1/3/18) Asts: 1 (5x, last vs. La Salle, 12/9/17)

Stls: 4 (at SMU, 11/30/16)

Blks: 4 (3x, last vs. OPSU, 12/30/17)

**Collin College** • C-USA Ranking: 18th RPG, T8th FG%, 4th BLKs

### **SEASON GAME HIGHS**

Pts: 20 (vs. TAMIU, 11/14/17)

3pts: N/A

Rebs: 12 (at LA Tech, 1/3/18) Asts: 1 (3x last at UIC, 12/18/17) Stls: 3 (2x, last at Eastern Illinois, 12/20/17

Blks: 4 (3x, last vs. OPSU, 12/30/17)



## **GRACE GOODHART**

**GUARD** 

**JUNIOR** SUNNYVALE, TX

### **CAREER HIGHS**

PTS: 16 REBS: 5

ASTS: 4


|                     |         |    |     | Tota   | ıl   | 3-Point | ers  | Free th | rows |     | Rebou | nds |     |    |    |     |     |     |     |     |
|---------------------|---------|----|-----|--------|------|---------|------|---------|------|-----|-------|-----|-----|----|----|-----|-----|-----|-----|-----|
| Opponent            | Date    | gs | min | fg-fga | pct  | 3fg-fga | pct  | ft-fta  | pct  | off | def   | tot | avg | pf | а  | t/o | blk | stl | pts | avg |
| MACU                | 11/10/1 | *  | 29  | 4-9    | .444 | 1-4     | .250 | 0-1     | .000 | 0   | 5     | 5   | 5.0 | 2  | 4  | 1   | 0   | 0   | 9   | 9.0 |
| TEXAS A&M INTERNAT  | 11/14/1 | *  | 30  | 3-9    | .333 | 1-7     | .143 | 2-2     | 1.00 | 0   | 2     | 2   | 3.5 | 2  | 3  | 5   | 0   | 4   | 9   | 9.0 |
| K-STATE             | 11/19/1 | *  | 16  | 1-2    | .500 | 1-2     | .500 | 0-0     | .000 | 0   | 0     | 0   | 2.3 | 4  | 0  | 1   | 0   | 0   | 3   | 7.0 |
| vs COASTAL CAROLIN  | 11/23/1 | *  | 32  | 4-11   | .364 | 2-6     | .333 | 0-0     | .000 | 0   | 1     | 1   | 2.0 | 2  | 3  | 0   | 0   | 5   | 10  | 7.8 |
| vs DETROIT          | 11/24/1 | *  | 10  | 2-6    | .333 | 1-4     | .250 | 0-0     | .000 | 0   | 3     | 3   | 2.2 | 0  | 0  | 0   | 0   | 0   | 5   | 7.2 |
| SMU                 | 11/29/1 |    | 10  | 2-2    | 1.00 | 1-1     | 1.00 | 0-0     | .000 | 0   | 0     | 0   | 1.8 | 2  | 0  | 2   | 1   | 0   | 5   | 6.8 |
| TULSA               | 12/2/17 |    | 20  | 0-3    | .000 | 0-2     | .000 | 0-0     | .000 | 0   | 3     | 3   | 2.0 | 1  | 2  | 1   | 0   | 1   | 0   | 5.9 |
| at Indiana          | 12-5-17 |    | 14  | 0-3    | .000 | 0-2     | .000 | 0-0     | .000 | 0   | 1     | 1   | 1.9 | 3  | 1  | 0   | 0   | 1   | 0   | 5.1 |
| LA SALLE            | 12/09/1 |    | 18  | 2-4    | .500 | 1-2     | .500 | 0-0     | .000 | 0   | 0     | 0   | 1.7 | 1  | 1  | 0   | 0   | 0   | 5   | 5.1 |
| at UIC              | 12/18/1 |    | 33  | 3-6    | .500 | 1-4     | .250 | 0-0     | .000 | 0   | 2     | 2   | 1.7 | 1  | 2  | 3   | 0   | 3   | 7   | 5.3 |
| at Eastern Illinois | 12/20/1 | *  | 45  | 4-11   | .364 | 3-6     | .500 | 5-5     | 1.00 | 0   | 3     | 3   | 1.8 | 2  | 0  | 4   | 1   | 1   | 16  | 6.3 |
| OKLAHOMA PANHANDL   | 12/30/1 |    | 18  | 0-9    | .000 | 0-7     | .000 | 0-0     | .000 | 1   | 1     | 2   | 1.8 | 0  | 0  | 0   | 0   | 0   | 0   | 5.8 |
| at Louisiana Tech   | 01/03/1 |    | 18  | 1-3    | .333 | 0-1     | .000 | 1-2     | .500 | 0   | 4     | 4   | 2.0 | 4  | 1  | 2   | 0   | 1   | 3   | 5.5 |
| RICE                | 1/5/18  | *  | 19  | 1-3    | .333 | 1-3     | .333 | 0-0     | .000 | 0   | 0     | 0   | 1.9 | 3  | 2  | 2   | 0   | 0   | 3   | 5.4 |
| OLD DOMINION        | 1/11/18 | *  | 27  | 2-9    | .222 | 1-6     | .167 | 0-0     | .000 | 1   | 2     | 3   | 1.9 | 3  | 1  | 0   | 0   | 2   | 5   | 5.3 |
| Totals              |         | 8  | 339 | 29-90  | .322 | 14-57   | .246 | 8-10    | .800 | 2   | 27    | 29  | 1.9 | 30 | 20 | 21  | 2   | 18  | 80  | 5.3 |

Games played: 15 Minutes/game: 22.6 Points/game: 5.3 FG Pct: 32.2 3FG Pct: 24.6 FT Pct: 80.0

Rebounds/game: 1.9 Assists/game: 1.3 Turnovers/game: 1.4 Assist/turnover ratio: 1.0 Steals/game: 1.2 Blocks/game: 0.1

- NICKNAME: "GG" or "Double G"
- Played her freshman season at Loyola University Chicago
- Younger brother "Cash" plays football at Princeton
- Most 3-pointers she's made in a game at either UNT or LUC is four
- Enjoys country music
- Her dog's name is Dirk, named after Dirk Nowitzski
- Named the Texas 3A State Championship MVP after leading Sunnyvale High School to a state title in 2014-15.

|         |       |          | Total  |      | 3-Point | :    | F-Throw | rs   |     | Rebo | unds |     |    |    |     |    |     |     | Scori | ng  |
|---------|-------|----------|--------|------|---------|------|---------|------|-----|------|------|-----|----|----|-----|----|-----|-----|-------|-----|
| Season  | gp-gs | min/avg  | fg-fga | pct  | fg-fga  | pct  | ft-fta  | pct  | off | def  | tot  | avg | pf | fo | ast | to | blk | stl | pts   | avg |
| 2016-17 | 28-1  | 318/11.4 | 21-101 | .208 | 11-56   | .196 | 11-20   | .550 | 2   | 20   | 22   | 0.8 | 32 | 0  | 21  | 19 | 1   | 6   | 64    | 2.3 |
| 2017-18 | 15-8  | 339/22.6 | 29-90  | .322 | 14-57   | .246 | 8-10    | .800 | 2   | 27   | 29   | 1.9 | 30 | 0  | 20  | 21 | 2   | 18  | 80    | 5.3 |
| TOTAL   | 43-9  | 657/15.3 | 50-191 | .262 | 25-113  | .221 | 19-30   | .633 | 4   | 47   | 51   | 1.2 | 62 | 0  | 41  | 40 | 3   | 24  | 144   | 3.3 |



### BRITTANY SMITH

**POINT GUARD** 

JUNIOR HOUSTON, TX

### **CAREER HIGHS**

PTS: 11 REBS: 10 ASTS: 7

|                     |           |    |     | Tota   | ıl   | 3-Point | ters | Free th | rows |     | Rebou | nds |     |    |    |     |     |     |     |     |
|---------------------|-----------|----|-----|--------|------|---------|------|---------|------|-----|-------|-----|-----|----|----|-----|-----|-----|-----|-----|
| Opponent            | Date      | gs | min | fg-fga | pct  | 3fg-fga | pct  | ft-fta  | pct  | off | def   | tot | avg | pf | а  | t/o | blk | stl | pts | avg |
| MACU                | 11/10/1   | *  | 23  | 2-5    | .400 | 2-2     | 1.00 | 2-2     | 1.00 | 0   | 1     | 1   | 1.0 | 2  | 1  | 1   | 0   | 2   | 8   | 8.0 |
| TEXAS A&M INTERNAT  | I 11/14/1 |    | dnp | -      | -    | -       | -    | -       | -    | -   | -     | -   | -   | -  | -  | -   | -   | -   | -   | -   |
| K-STATE             | 11/19/1   |    | dnp | -      | -    | -       | -    | -       | -    | -   | -     | -   | -   | -  | -  | -   | -   | -   | -   | -   |
| vs COASTAL CAROLIN  | 11/23/1   |    | 23  | 1-6    | .167 | 0-2     | .000 | 0-0     | .000 | 0   | 1     | 1   | 1.0 | 1  | 4  | 5   | 0   | 2   | 2   | 5.0 |
| vs DETROIT          | 11/24/1   |    | 29  | 0-4    | .000 | 0-0     | .000 | 4-6     | .667 | 1   | 1     | 2   | 1.3 | 5  | 6  | 1   | 1   | 1   | 4   | 4.7 |
| SMU                 | 11/29/1   | *  | 30  | 3-5    | .600 | 1-2     | .500 | 2-2     | 1.00 | 0   | 4     | 4   | 2.0 | 2  | 1  | 4   | 0   | 0   | 9   | 5.8 |
| TULSA               | 12/2/17   | *  | 26  | 2-4    | .500 | 1-2     | .500 | 1-2     | .500 | 0   | 2     | 2   | 2.0 | 3  | 3  | 2   | 0   | 1   | 6   | 5.8 |
| at Indiana          | 12-5-17   | *  | 28  | 3-5    | .600 | 1-1     | 1.00 | 0-0     | .000 | 0   | 1     | 1   | 1.8 | 4  | 0  | 2   | 0   | 2   | 7   | 6.0 |
| LA SALLE            | 12/09/1   | *  | 28  | 3-7    | .429 | 1-2     | .500 | 4-4     | 1.00 | 0   | 1     | 1   | 1.7 | 2  | 3  | 2   | 1   | 2   | 11  | 6.7 |
| at UIC              | 12/18/1   | *  | 29  | 2-6    | .333 | 0-2     | .000 | 0-2     | .000 | 0   | 1     | 1   | 1.6 | 4  | 6  | 4   | 0   | 1   | 4   | 6.4 |
| at Eastern Illinois | 12/20/1   | *  | 35  | 2-7    | .286 | 0-2     | .000 | 2-4     | .500 | 4   | 6     | 10  | 2.6 | 5  | 1  | 5   | 0   | 0   | 6   | 6.3 |
| OKLAHOMA PANHANDL   | 12/30/1   | *  | 28  | 1-2    | .500 | 0-1     | .000 | 1-2     | .500 | 2   | 4     | 6   | 2.9 | 0  | 4  | 0   | 0   | 1   | 3   | 6.0 |
| at Louisiana Tech   | 01/03/1   | *  | 32  | 1-2    | .500 | 0-0     | .000 | 3-4     | .750 | 0   | 2     | 2   | 2.8 | 4  | 7  | 4   | 0   | 1   | 5   | 5.9 |
| RICE                | 1/5/18    | *  | 34  | 1-6    | .167 | 0-0     | .000 | 1-2     | .500 | 2   | 3     | 5   | 3.0 | 3  | 3  | 0   | 0   | 0   | 3   | 5.7 |
| OLD DOMINION        | 1/11/18   | *  | 24  | 3-9    | .333 | 2-5     | .400 | 0-0     | .000 | 2   | 1     | 3   | 3.0 | 0  | 5  | 1   | 0   | 1   | 8   | 5.8 |
| Totals              |           | 11 | 369 | 24-68  | .353 | 8-21    | .381 | 20-30   | .667 | 11  | 28    | 39  | 3.0 | 35 | 44 | 31  | 2   | 14  | 76  | 5.8 |

Games played: 13 Minutes/game: 28.4 Points/game: 5.8 FG Pct: 35.3 3FG Pct: 38.1 FT Pct: 66.7 Rebounds/game: 3.0 Assists/game: 3.4 Turnovers/game: 2.4 Assist/turnover ratio: 1.4 Steals/game: 1.1 Blocks/game: 0.2

- Attended South Plains College before UNT
- 2017 Western Junior College Conference Defensive Player of the Year
- Her 15 assists on Feb. 23 against Clarendon College is a program record for a single game
- Led the Lady Texans to the second round of the 32-team NJCAA Tournament and a 28-6 record
- Scored a career-best 22 points versus Midland College on Feb. 2

|         |       |          | Total  |      | 3-Point | :    | F-Throw | rs   |     | Rebo | unds |     |    |    |     |    |     |     | Scori | ng  |
|---------|-------|----------|--------|------|---------|------|---------|------|-----|------|------|-----|----|----|-----|----|-----|-----|-------|-----|
| Season  | gp-gs | min/avg  | fg-fga | pct  | fg-fga  | pct  | ft-fta  | pct  | off | def  | tot  | avg | pf | fo | ast | to | blk | stl | pts   | avg |
| 2017-18 | 13-11 | 369/28.4 | 24-68  | .353 | 8-21    | .381 | 20-30   | .667 | 11  | 28   | 39   | 3.0 | 35 | 2  | 44  | 31 | 2   | 14  | 76    | 5.8 |
| TOTAL   | 13-11 | 369/28.4 | 24-68  | .353 | 8-21    | .381 | 20-30   | .667 | 11  | 28   | 39   | 3.0 | 35 | 2  | 44  | 31 | 2   | 14  | 76    | 5.8 |



### ADRIANNA HENDERSON

**GUARD** 

SOPHOMORE TOPEKA, KS

### **CAREER HIGHS**

PTS: 10 REBS: 5 ASTS: 4

|                     |         |    |     | Tota   | ıl   | 3-Point | ers  | Free th | rows |     | Rebou | nds |     |    |   |     |     |     |     |     |
|---------------------|---------|----|-----|--------|------|---------|------|---------|------|-----|-------|-----|-----|----|---|-----|-----|-----|-----|-----|
| Opponent            | Date    | gs | min | fg-fga | pct  | 3fg-fga | pct  | ft-fta  | pct  | off | def   | tot | avg | pf | а | t/o | blk | stl | pts | avg |
| MACU                | 11/10/1 |    | 9   | 0-1    | .000 | 0-0     | .000 | 0-0     | .000 | 0   | 1     | 1   | 1.0 | 1  | 0 | 1   | 1   | 1   | 0   | 0.0 |
| TEXAS A&M INTERNATI | 11/14/1 |    | 13  | 1-3    | .333 | 0-1     | .000 | 1-2     | .500 | 1   | 2     | 3   | 2.0 | 1  | 0 | 1   | 0   | 0   | 3   | 1.5 |
| K-STATE             | 11/19/1 |    | 20  | 2-5    | .400 | 1-2     | .500 | 0-0     | .000 | 0   | 1     | 1   | 1.7 | 5  | 1 | 3   | 0   | 1   | 5   | 2.7 |
| vs COASTAL CAROLIN  | 11/23/1 |    | 5   | 0-0    | .000 | 0-0     | .000 | 0-0     | .000 | 0   | 1     | 1   | 1.5 | 1  | 1 | 2   | 0   | 0   | 0   | 2.0 |
| vs DETROIT          | 11/24/1 |    | 22  | 4-11   | .364 | 0-2     | .000 | 1-1     | 1.00 | 2   | 2     | 4   | 2.0 | 3  | 0 | 2   | 0   | 1   | 9   | 3.4 |
| SMU                 | 11/29/1 |    | 7   | 1-3    | .333 | 1-3     | .333 | 0-0     | .000 | 0   | 1     | 1   | 1.8 | 0  | 0 | 1   | 0   | 1   | 3   | 3.3 |
| TULSA               | 12/2/17 |    | 15  | 0-1    | .000 | 0-1     | .000 | 1-2     | .500 | 3   | 2     | 5   | 2.3 | 2  | 1 | 1   | 0   | 0   | 1   | 3.0 |
| at Indiana          | 12-5-17 |    | 16  | 2-2    | 1.00 | 1-1     | 1.00 | 2-2     | 1.00 | 0   | 1     | 1   | 2.1 | 2  | 1 | 2   | 0   | 1   | 7   | 3.5 |
| LA SALLE            | 12/09/1 |    | 18  | 0-4    | .000 | 0-0     | .000 | 4-4     | 1.00 | 4   | 1     | 5   | 2.4 | 1  | 0 | 0   | 0   | 2   | 4   | 3.6 |
| at UIC              | 12/18/1 |    | 2   | 0-0    | .000 | 0-0     | .000 | 0-0     | .000 | 0   | 0     | 0   | 2.2 | 0  | 0 | 0   | 0   | 0   | 0   | 3.2 |
| at Eastern Illinois | 12/20/1 |    | dnp | -      | -    | -       | -    | -       | -    | -   | -     | -   | -   | -  | - | -   | -   | -   | -   | -   |
| OKLAHOMA PANHANDL   | 12/30/1 |    | 19  | 2-4    | .500 | 1-1     | 1.00 | 1-2     | .500 | 0   | 0     | 0   | 2.0 | 1  | 0 | 0   | 0   | 1   | 6   | 3.5 |
| at Louisiana Tech   | 01/03/1 |    | 6   | 1-2    | .500 | 1-1     | 1.00 | 0-0     | .000 | 1   | 1     | 2   | 2.0 | 2  | 0 | 2   | 0   | 0   | 3   | 3.4 |
| RICE                | 1/5/18  |    | 9   | 1-3    | .333 | 0-1     | .000 | 0-0     | .000 | 1   | 3     | 4   | 2.2 | 0  | 0 | 0   | 0   | 0   | 2   | 3.3 |
| OLD DOMINION        | 1/11/18 |    | 15  | 2-5    | .400 | 1-4     | .250 | 2-2     | 1.00 | 1   | 1     | 2   | 2.1 | 1  | 0 | 3   | 0   | 2   | 7   | 3.6 |
| Totals              |         | 0  | 176 | 16-44  | .364 | 6-17    | .353 | 12-15   | .800 | 13  | 17    | 30  | 2.1 | 20 | 4 | 18  | 1   | 10  | 50  | 3.6 |

Games played: 14 Minutes/game: 12.6 Points/game: 3.6 FG Pct: 36.4 3FG Pct: 35.3 FT Pct: 80.0 Rebounds/game: 2.1 Assists/game: 0.3 Turnovers/game: 1.3 Assist/turnover ratio: 0.2 Steals/game: 0.7 Blocks/game: 0.1

- 4.0 G.P.A.
- Tallied 1,248 points in her career and led the city in scoring as a junior (22.1 ppg) and senior (21.6)
- Four-time All-Topeka honoree, including two first-team selections
- NICKNAME: "AD"

|         |       |          | Total  |      | 3-Point | :    | F-Throw | rs   |     | Rebo | unds |     |    |    |     |    |     |     | Scori | ng  |
|---------|-------|----------|--------|------|---------|------|---------|------|-----|------|------|-----|----|----|-----|----|-----|-----|-------|-----|
| Season  | gp-gs | min/avg  | fg-fga | pct  | fg-fga  | pct  | ft-fta  | pct  | off | def  | tot  | avg | pf | fo | ast | to | blk | stl | pts   | avg |
| 2016-17 | 18-0  | 177/9.8  | 21-45  | .467 | 7-11    | .636 | 18-24   | .750 | 4   | 12   | 16   | 0.9 | 19 | 0  | 21  | 32 | 2   | 10  | 67    | 3.7 |
| 2017-18 | 14-0  | 176/12.6 | 16-44  | .364 | 6-17    | .353 | 12-15   | .800 | 13  | 17   | 30   | 2.1 | 20 | 1  | 4   | 18 | 1   | 10  | 50    | 3.6 |
| TOTAL   | 32-0  | 353/11.0 | 37-89  | .416 | 13-28   | .464 | 30-39   | .769 | 17  | 29   | 46   | 1.4 | 39 | 1  | 25  | 50 | 3   | 20  | 117   | 3.7 |



### JADA POLAND

**FORWARD** 

SOPHOMORE ST. LOUIS, MO

### **CAREER HIGHS**

PTS: 8 REBS:10 ASTS: 2

|                     |         |    |     | Tota   | al   | 3-Point | ters | Free th | rows |     | Rebou | nds |     |    |   |     |     |     |     |     |
|---------------------|---------|----|-----|--------|------|---------|------|---------|------|-----|-------|-----|-----|----|---|-----|-----|-----|-----|-----|
| Opponent            | Date    | gs | min | fg-fga | pct  | 3fg-fga | pct  | ft-fta  | pct  | off | def   | tot | avg | pf | а | t/o | blk | stl | pts | avg |
| MACU                | 11/10/1 |    | 17  | 4-6    | .667 | 0-1     | .000 | 0-0     | .000 | 1   | 3     | 4   | 4.0 | 1  | 0 | 2   | 2   | 1   | 8   | 8.0 |
| TEXAS A&M INTERNATI | 11/14/1 |    | 26  | 0-2    | .000 | 0-0     | .000 | 1-2     | .500 | 2   | 6     | 8   | 6.0 | 3  | 2 | 0   | 1   | 3   | 1   | 4.5 |
| K-STATE             | 11/19/1 |    | 22  | 1-2    | .500 | 0-0     | .000 | 0-0     | .000 | 0   | 8     | 8   | 6.7 | 3  | 0 | 1   | 0   | 0   | 2   | 3.7 |
| vs COASTAL CAROLIN  | 11/23/1 |    | 19  | 1-2    | .500 | 0-0     | .000 | 0-0     | .000 | 0   | 1     | 1   | 5.3 | 1  | 0 | 2   | 1   | 3   | 2   | 3.3 |
| vs DETROIT          | 11/24/1 |    | 16  | 0-4    | .000 | 0-0     | .000 | 0-2     | .000 | 3   | 1     | 4   | 5.0 | 4  | 0 | 2   | 0   | 0   | 0   | 2.6 |
| SMU                 | 11/29/1 |    | 12  | 0-2    | .000 | 0-0     | .000 | 0-0     | .000 | 1   | 2     | 3   | 4.7 | 2  | 0 | 1   | 0   | 0   | 0   | 2.2 |
| TULSA               | 12/2/17 |    | 13  | 0-1    | .000 | 0-0     | .000 | 1-2     | .500 | 1   | 3     | 4   | 4.6 | 3  | 0 | 2   | 0   | 0   | 1   | 2.0 |
| at Indiana          | 12-5-17 |    | 6   | 0-1    | .000 | 0-0     | .000 | 1-2     | .500 | 1   | 3     | 4   | 4.5 | 2  | 1 | 0   | 0   | 0   | 1   | 1.9 |
| LA SALLE            | 12/09/1 |    | 7   | 0-2    | .000 | 0-0     | .000 | 3-4     | .750 | 0   | 3     | 3   | 4.3 | 1  | 0 | 0   | 0   | 0   | 3   | 2.0 |
| at UIC              | 12/18/1 |    | 5   | 0-2    | .000 | 0-1     | .000 | 0-0     | .000 | 2   | 1     | 3   | 4.2 | 2  | 0 | 0   | 0   | 0   | 0   | 1.8 |
| at Eastern Illinois | 12/20/1 |    | 9   | 1-1    | 1.00 | 0-0     | .000 | 0-0     | .000 | 0   | 0     | 0   | 3.8 | 2  | 1 | 0   | 1   | 0   | 2   | 1.8 |
| OKLAHOMA PANHANDL   | 12/30/1 |    | 10  | 1-2    | .500 | 0-0     | .000 | 1-2     | .500 | 0   | 0     | 0   | 3.5 | 2  | 0 | 1   | 0   | 0   | 3   | 1.9 |
| at Louisiana Tech   | 01/03/1 |    | 1   | 0-0    | .000 | 0-0     | .000 | 0-0     | .000 | 0   | 0     | 0   | 3.2 | 0  | 0 | 0   | 0   | 0   | 0   | 1.8 |
| RICE                | 1/5/18  |    | 3   | 0-0    | .000 | 0-0     | .000 | 1-2     | .500 | 1   | 0     | 1   | 3.1 | 0  | 0 | 0   | 0   | 0   | 1   | 1.7 |
| OLD DOMINION        | 1/11/18 |    | 10  | 0-1    | .000 | 0-0     | .000 | 5-10    | .500 | 2   | 3     | 5   | 3.2 | 4  | 0 | 0   | 0   | 1   | 5   | 1.9 |
| Totals              |         | 0  | 176 | 8-28   | .286 | 0-2     | .000 | 13-26   | .500 | 14  | 34    | 48  | 3.2 | 30 | 4 | 11  | 5   | 8   | 29  | 1.9 |

Games played: 15 Minutes/game: 11.7 Points/game: 1.9 FG Pct: 28.6 3FG Pct: 0.0 FT Pct: 50.0 Rebounds/game: 3.2 Assists/game: 0.3 Turnovers/game: 0.7 Assist/turnover ratio: 0.4 Steals/game: 0.5 Blocks/game: 0.3

- Had a clip of 15.7 points per game as a senior and averaged a double-double in her final two seasons
- Was a four-year letterwinner at Fort Zumwalt HS, finishing as the team's all-time leading scorer with more than 1,400 points
- An explosive scorer; Set a school single-game record with 40 points vs. Metro High

|         |       |          | Total  |      | 3-Point | t    | F-Throw | /s   |     | Rebo | ounds |     |    |    |     |    |     |     | Scori | ng  |
|---------|-------|----------|--------|------|---------|------|---------|------|-----|------|-------|-----|----|----|-----|----|-----|-----|-------|-----|
| Season  | gp-gs | min/avg  | fg-fga | pct  | fg-fga  | pct  | ft-fta  | pct  | off | def  | tot   | avg | pf | fo | ast | to | blk | stl | pts   | avg |
| 2016-17 | 20-0  | 178/8.9  | 9-29   | .310 | 0-0     | .000 | 9-13    | .692 | 18  | 36   | 54    | 2.7 | 21 | 0  | 5   | 12 | 3   | 7   | 27    | 1.4 |
| 2017-18 | 15-0  | 176/11.7 | 8-28   | .286 | 0-2     | .000 | 13-26   | .500 | 14  | 34   | 48    | 3.2 | 30 | 0  | 4   | 11 | 5   | 8   | 29    | 1.9 |
| TOTAL   | 35-0  | 354/10.1 | 17-57  | .298 | 0-2     | .000 | 22-39   | .564 | 32  | 70   | 102   | 2.9 | 51 | 0  | 9   | 23 | 8   | 15  | 56    | 1.6 |



## ORIANNA SHILLOW

**GUARD** 

JUNIOR ROUND ROCK, TX

### **CAREER HIGHS**

PTS: 16 REBS: 2 ASTS: 2

|                     |         |    |     | Tota   | ıl   | 3-Point | ers  | Free th | rows |     | Rebou | nds |     |    |   |     |     |     |     |     |
|---------------------|---------|----|-----|--------|------|---------|------|---------|------|-----|-------|-----|-----|----|---|-----|-----|-----|-----|-----|
| Opponent            | Date    | gs | min | fg-fga | pct  | 3fg-fga | pct  | ft-fta  | pct  | off | def   | tot | avg | pf | а | t/o | blk | stl | pts | avg |
| MACU                | 11/10/1 |    | 13  | 0-7    | .000 | 0-7     | .000 | 0-0     | .000 | 0   | 0     | 0   | 0.0 | 1  | 1 | 0   | 0   | 0   | 0   | 0.0 |
| TEXAS A&M INTERNATI | 11/14/1 |    | 6   | 0-0    | .000 | 0-0     | .000 | 0-0     | .000 | 0   | 0     | 0   | 0.0 | 1  | 0 | 0   | 0   | 1   | 0   | 0.0 |
| K-STATE             | 11/19/1 |    | dnp | -      | -    | -       | -    | -       | -    | -   | -     | -   | -   | -  | - | -   | -   | -   | -   | -   |
| vs COASTAL CAROLIN  | 11/23/1 |    | dnp | -      | -    | -       | -    | -       | -    | -   | -     | -   | -   | -  | - | -   | -   | -   | -   | -   |
| vs DETROIT          | 11/24/1 |    | 0   | 0-0    | .000 | 0-0     | .000 | 0-0     | .000 | 0   | 0     | 0   | 0.0 | 0  | 0 | 0   | 0   | 0   | 0   | 0.0 |
| SMU                 | 11/29/1 |    | dnp | -      | -    | -       | -    | -       | -    | -   | -     | -   | -   | -  | - | -   | -   | -   | -   | -   |
| TULSA               | 12/2/17 |    | 2   | 0-1    | .000 | 0-1     | .000 | 0-0     | .000 | 0   | 0     | 0   | 0.0 | 0  | 0 | 0   | 0   | 0   | 0   | 0.0 |
| at Indiana          | 12-5-17 |    | dnp | -      | -    | -       | -    | -       | -    | -   | -     | -   | -   | -  | - | -   | -   | -   | -   | -   |
| LA SALLE            | 12/09/1 |    | 2   | 0-1    | .000 | 0-1     | .000 | 0-0     | .000 | 0   | 0     | 0   | 0.0 | 0  | 0 | 0   | 0   | 0   | 0   | 0.0 |
| at UIC              | 12/18/1 |    | 0   | 0-0    | .000 | 0-0     | .000 | 0-0     | .000 | 0   | 0     | 0   | 0.0 | 0  | 0 | 0   | 0   | 0   | 0   | 0.0 |
| at Eastern Illinois | 12/20/1 |    | 21  | 0-3    | .000 | 0-3     | .000 | 2-2     | 1.00 | 0   | 0     | 0   | 0.0 | 1  | 0 | 0   | 0   | 0   | 2   | 0.3 |
| OKLAHOMA PANHANDL   | 12/30/1 |    | 4   | 0-2    | .000 | 0-2     | .000 | 0-0     | .000 | 0   | 1     | 1   | 0.1 | 0  | 0 | 0   | 0   | 0   | 0   | 0.3 |
| at Louisiana Tech   | 01/03/1 |    | dnp | -      | -    | -       | -    | -       | -    | -   | -     | -   | -   | -  | - | -   | -   | -   | -   | -   |
| RICE                | 1/5/18  |    | dnp | -      | -    | -       | -    | -       | -    | -   | -     | -   | -   | -  | - | -   | -   | -   | -   | -   |
| OLD DOMINION        | 1/11/18 |    | 2   | 0-0    | .000 | 0-0     | .000 | 0-0     | .000 | 0   | 0     | 0   | 0.1 | 0  | 0 | 0   | 0   | 0   | 0   | 0.2 |
| Totals              |         | 0  | 50  | 0-14   | .000 | 0-14    | .000 | 2-2     | 1.00 | 0   | 1     | 1   | 0.1 | 3  | 1 | 0   | 0   | 1   | 2   | 0.2 |

Games played: 9 Minutes/game: 5.6 Points/game: 0.2 FG Pct: 0.0 3FG Pct: 0.0 FT Pct: 100.0 Rebounds/game: 0.1 Assists/game: 0.1 Assist/turnover ratio: 99.9 Steals/game: 0.1

- Walked on as a freshman in 2015
- Was the only walk-on for two years until this past August when she was awarded a scholarship
- In her first career start in 2015 she scored 16 and made five 3-pointers

|         |       |          | Total  |      | 3-Point | t    | F-Throv | vs    |     | Rebo | unds |     |    |    |     |    |     |     | Scori | ng  |
|---------|-------|----------|--------|------|---------|------|---------|-------|-----|------|------|-----|----|----|-----|----|-----|-----|-------|-----|
| Season  | gp-gs | min/avg  | fg-fga | pct  | fg-fga  | pct  | ft-fta  | pct   | off | def  | tot  | avg | pf | fo | ast | to | blk | stl | pts   | avg |
| 2015-16 | 9-3   | 105/11.7 | 8-20   | .400 | 6-17    | .353 | 1-1     | 1.000 | 0   | 3    | 3    | 0.3 | 6  | 0  | 3   | 2  | 0   | 4   | 23    | 2.6 |
| 2016-17 | 4-0   | 3/0.8    | 0-1    | .000 | 0-1     | .000 | 0-0     | .000  | 0   | 0    | 0    | 0.0 | 0  | 0  | 0   | 0  | 0   | 0   | 0     | 0.0 |
| 2017-18 | 9-0   | 50/5.6   | 0-14   | .000 | 0-14    | .000 | 2-2     | 1.000 | 0   | 1    | 1    | 0.1 | 3  | 0  | 1   | 0  | 0   | 1   | 2     | 0.2 |
| TOTAL   | 22-3  | 158/7.2  | 8-35   | .229 | 6-32    | .188 | 3-3     | 1.000 | 0   | 4    | 4    | 0.2 | 9  | 0  | 4   | 2  | 0   | 5   | 25    | 1.1 |



## DEJA TERRELL

**FORWARD** 

FRESHMAN DALLAS, TX

### **CAREER HIGHS**

PTS: 15 REBS:7 ASTS: 1

|                     |         |    |     | Tota   | ı    | 3-Point | ers  | Free th | rows |     | Rebou | nds |     |    |   |     |     |     |     |     |
|---------------------|---------|----|-----|--------|------|---------|------|---------|------|-----|-------|-----|-----|----|---|-----|-----|-----|-----|-----|
| Opponent            | Date    | gs | min | fg-fga | pct  | 3fg-fga | pct  | ft-fta  | pct  | off | def   | tot | avg | pf | а | t/o | blk | stl | pts | avg |
| MACU                | 11/10/1 |    | 11  | 0-2    | .000 | 0-1     | .000 | 3-4     | .750 | 2   | 1     | 3   | 3.0 | 1  | 0 | 1   | 1   | 0   | 3   | 3.0 |
| TEXAS A&M INTERNATI | 11/14/1 |    | 14  | 2-5    | .400 | 0-0     | .000 | 3-5     | .600 | 5   | 2     | 7   | 5.0 | 2  | 1 | 2   | 0   | 0   | 7   | 5.0 |
| K-STATE             | 11/19/1 |    | 14  | 2-4    | .500 | 0-2     | .000 | 0-0     | .000 | 0   | 2     | 2   | 4.0 | 1  | 0 | 2   | 1   | 1   | 4   | 4.7 |
| vs COASTAL CAROLIN  | 11/23/1 |    | 19  | 2-7    | .286 | 1-2     | .500 | 0-2     | .000 | 2   | 3     | 5   | 4.3 | 2  | 1 | 1   | 2   | 0   | 5   | 4.8 |
| vs DETROIT          | 11/24/1 |    | 7   | 0-3    | .000 | 0-0     | .000 | 0-0     | .000 | 4   | 0     | 4   | 4.2 | 3  | 0 | 1   | 1   | 1   | 0   | 3.8 |
| SMU                 | 11/29/1 |    | 6   | 1-3    | .333 | 0-1     | .000 | 0-1     | .000 | 0   | 0     | 0   | 3.5 | 3  | 0 | 0   | 0   | 0   | 2   | 3.5 |
| TULSA               | 12/2/17 |    | 12  | 1-1    | 1.00 | 0-0     | .000 | 1-2     | .500 | 2   | 2     | 4   | 3.6 | 4  | 0 | 1   | 0   | 0   | 3   | 3.4 |
| at Indiana          | 12-5-17 |    | 15  | 2-4    | .500 | 0-0     | .000 | 0-0     | .000 | 2   | 3     | 5   | 3.8 | 3  | 0 | 1   | 1   | 0   | 4   | 3.5 |
| LA SALLE            | 12/09/1 |    | 16  | 2-5    | .400 | 0-1     | .000 | 1-4     | .250 | 2   | 0     | 2   | 3.6 | 3  | 0 | 2   | 0   | 1   | 5   | 3.7 |
| at UIC              | 12/18/1 |    | 6   | 0-0    | .000 | 0-0     | .000 | 0-0     | .000 | 1   | 0     | 1   | 3.3 | 1  | 0 | 0   | 0   | 0   | 0   | 3.3 |
| at Eastern Illinois | 12/20/1 |    | 9   | 1-2    | .500 | 0-0     | .000 | 1-2     | .500 | 1   | 1     | 2   | 3.2 | 1  | 1 | 0   | 0   | 0   | 3   | 3.3 |
| OKLAHOMA PANHANDL   | 12/30/1 |    | 18  | 6-11   | .545 | 0-1     | .000 | 3-6     | .500 | 3   | 3     | 6   | 3.4 | 1  | 0 | 0   | 1   | 3   | 15  | 4.3 |
| at Louisiana Tech   | 01/03/1 |    | 4   | 0-1    | .000 | 0-0     | .000 | 0-0     | .000 | 0   | 0     | 0   | 3.2 | 4  | 0 | 0   | 1   | 0   | 0   | 3.9 |
| RICE                | 1/5/18  |    | 17  | 6-7    | .857 | 0-1     | .000 | 2-4     | .500 | 3   | 1     | 4   | 3.2 | 4  | 0 | 2   | 2   | 2   | 14  | 4.6 |
| OLD DOMINION        | 1/11/18 |    | 15  | 0-1    | .000 | 0-1     | .000 | 0-0     | .000 | 0   | 3     | 3   | 3.2 | 3  | 0 | 2   | 1   | 0   | 0   | 4.3 |
| Totals              |         | 0  | 183 | 25-56  | .446 | 1-10    | .100 | 14-30   | .467 | 27  | 21    | 48  | 3.2 | 36 | 3 | 15  | 11  | 8   | 65  | 4.3 |

Games played: 15 Minutes/game: 12.2 Points/game: 4.3 FG Pct: 44.6 3FG Pct: 10.0 FT Pct: 46.7 Rebounds/game: 3.2 Assists/game: 0.2 Turnovers/game: 1.0 Assist/turnover ratio: 0.2 Steals/game: 0.5 Blocks/game: 0.7

- First girl's basketball player from Life Oak Cliff High School to earn a DI scholarship
- Scored a high-school career-high
   41 points on senior day
- Daughter to former Washington Redskin and Oakland Raider safety David Terrell
- Self-proclaimed best 3-point shooter on the team
- No. 19 recruit from the state of Texas
- McDonald's High School All-American Nominee

|         |       |          | Total  |      | 3-Point | .    | F-Throw | s    |     | Rebo | unds |     |    |    |     |    |     |     | Scori | ng  |
|---------|-------|----------|--------|------|---------|------|---------|------|-----|------|------|-----|----|----|-----|----|-----|-----|-------|-----|
| Season  | gp-gs | min/avg  | fg-fga | pct  | fg-fga  | pct  | ft-fta  | pct  | off | def  | tot  | avg | pf | fo | ast | to | blk | stl | pts   | avg |
| 2017-18 | 15-0  | 183/12.2 | 25-56  | .446 | 1-10    | .100 | 14-30   | .467 | 27  | 21   | 48   | 3.2 | 36 | 0  | 3   | 15 | 11  | 8   | 65    | 4.3 |
| TOTAL   | 15-0  | 183/12.2 | 25-56  | .446 | 1-10    | .100 | 14-30   | .467 | 27  | 21   | 48   | 3.2 | 36 | 0  | 3   | 15 | 11  | 8   | 65    | 4.3 |

## TERRIELL BRADLEY

**GUARD** 

RS JUNIOR NEW ORLEANS, LA

### **CAREER HIGHS**

PTS: 27 REBS:13 ASTS: 6

|                     |           |    |     | Tota   | ۱    | 3-Point | ers  | Free th | rows | -   | Rebou | nds |     |    |    |     |     |     |     |      |
|---------------------|-----------|----|-----|--------|------|---------|------|---------|------|-----|-------|-----|-----|----|----|-----|-----|-----|-----|------|
| Opponent            | Date      | gs | min | fg-fga | pct  | 3fg-fga | pct  | ft-fta  | pct  | off | def   | tot | avg | pf | а  | t/o | blk | stl | pts | avg  |
| MACU                | 11/10/1   | *  | 29  | 8-13   | .615 | 1-4     | .250 | 1-2     | .500 | 2   | 4     | 6   | 6.0 | 3  | 6  | 4   | 0   | 1   | 18  | 18.0 |
| TEXAS A&M INTERNATI | l 11/14/1 | *  | 19  | 4-14   | .286 | 0-1     | .000 | 0-0     | .000 | 3   | 0     | 3   | 4.5 | 4  | 2  | 0   | 0   | 1   | 8   | 13.0 |
| K-STATE             | 11/19/1   | *  | 39  | 6-12   | .500 | 2-2     | 1.00 | 1-2     | .500 | 1   | 2     | 3   | 4.0 | 2  | 2  | 2   | 0   | 3   | 15  | 13.7 |
| vs COASTAL CAROLIN  | 11/23/1   | *  | 35  | 7-13   | .538 | 2-2     | 1.00 | 4-5     | .800 | 0   | 2     | 2   | 3.5 | 0  | 2  | 2   | 0   | 1   | 20  | 15.3 |
| vs DETROIT          | 11/24/1   | *  | 38  | 6-12   | .500 | 0-2     | .000 | 10-11   | .909 | 1   | 7     | 8   | 4.4 | 3  | 0  | 2   | 0   | 3   | 22  | 16.6 |
| SMU                 | 11/29/1   | *  | 37  | 3-14   | .214 | 0-5     | .000 | 5-5     | 1.00 | 3   | 2     | 5   | 4.5 | 3  | 1  | 1   | 0   | 1   | 11  | 15.7 |
| TULSA               | 12/2/17   | *  | 30  | 8-13   | .615 | 3-5     | .600 | 4-5     | .800 | 2   | 2     | 4   | 4.4 | 2  | 3  | 2   | 1   | 0   | 23  | 16.7 |
| at Indiana          | 12-5-17   | *  | 37  | 9-24   | .375 | 0-4     | .000 | 4-4     | 1.00 | 3   | 7     | 10  | 5.1 | 4  | 1  | 6   | 0   | 2   | 22  | 17.4 |
| LA SALLE            | 12/09/1   | *  | 30  | 3-10   | .300 | 1-2     | .500 | 1-2     | .500 | 2   | 5     | 7   | 5.3 | 1  | 2  | 2   | 0   | 2   | 8   | 16.3 |
| at UIC              | 12/18/1   | *  | 36  | 7-15   | .467 | 4-7     | .571 | 9-10    | .900 | 2   | 7     | 9   | 5.7 | 5  | 6  | 3   | 1   | 1   | 27  | 17.4 |
| at Eastern Illinois | 12/20/1   | *  | 45  | 7-18   | .389 | 0-4     | .000 | 7-9     | .778 | 2   | 6     | 8   | 5.9 | 2  | 4  | 4   | 0   | 5   | 21  | 17.7 |
| OKLAHOMA PANHANDL   | 12/30/1   | *  | 26  | 3-8    | .375 | 0-2     | .000 | 0-0     | .000 | 1   | 0     | 1   | 5.5 | 3  | 2  | 4   | 0   | 3   | 6   | 16.8 |
| at Louisiana Tech   | 01/03/1   | *  | 39  | 8-20   | .400 | 3-9     | .333 | 4-5     | .800 | 2   | 3     | 5   | 5.5 | 0  | 2  | 3   | 0   | 2   | 23  | 17.2 |
| RICE                | 1/5/18    | *  | 37  | 2-12   | .167 | 0-3     | .000 | 9-10    | .900 | 3   | 4     | 7   | 5.6 | 4  | 2  | 1   | 0   | 1   | 13  | 16.9 |
| OLD DOMINION        | 1/11/18   | *  | 33  | 6-12   | .500 | 4-7     | .571 | 7-9     | .778 | 1   | 3     | 4   | 5.5 | 0  | 3  | 1   | 0   | 0   | 23  | 17.3 |
| Totals              |           | 15 | 510 | 87-210 | .414 | 20-59   | .339 | 66-79   | .835 | 28  | 54    | 82  | 5.5 | 36 | 38 | 37  | 2   | 26  | 260 | 17.3 |

Games played: 15 Minutes/game: 34.0 Points/game: 17.3 FG Pct: 41.4 3FG Pct: 33.9 FT Pct: 83.5 Rebounds/game: 5.5 Assists/game: 2.5 Turnovers/game: 2.5 Assist/turnover ratio: 1.0 Steals/game: 1.7 Blocks/game: 0.1

- Moved from New Orleans to Arlington, Texas, with her two younger sister and her mother after Hurricane Katrina
- Transfered from Kansas after her freshman season
- NICKNAME: "TB"
- 2017 Preseason All-C-USA

|         |       |           | Total   |      | 3-Point | t    | F-Throw | /s   |     | Rebo | ounds |     |     |    |     |     |     |     | Scori | ing  |
|---------|-------|-----------|---------|------|---------|------|---------|------|-----|------|-------|-----|-----|----|-----|-----|-----|-----|-------|------|
| Season  | gp-gs | min/avg   | fg-fga  | pct  | fg-fga  | pct  | ft-fta  | pct  | off | def  | tot   | avg | pf  | fo | ast | to  | blk | stl | pts   | avg  |
| 2016-17 | 31-29 | 890/28.7  | 122-334 | .365 | 33-107  | .308 | 121-154 | .786 | 43  | 72   | 115   | 3.7 | 92  | 2  | 55  | 89  | 10  | 37  | 398   | 12.8 |
| 2017-18 | 15-15 | 510/34.0  | 87-210  | .414 | 20-59   | .339 | 66-79   | .835 | 28  | 54   | 82    | 5.5 | 36  | 1  | 38  | 37  | 2   | 26  | 260   | 17.3 |
| TOTAL   | 46-44 | 1400/30.4 | 209-544 | .384 | 53-166  | .319 | 187-233 | .803 | 71  | 126  | 197   | 4.3 | 128 | 3  | 93  | 126 | 12  | 63  | 658   | 14.3 |



## **TRENA MIMS**

**POINT GUARD** 

**FRESHMAN** MUSKOGEE, OK

### **CAREER HIGHS**

PTS: 15 REBS: 6

ASTS: 4

|                     |         |    |     | Tota   | ı    | 3-Point | ers  | Free th | rows |     | Rebou | nds |     |    |    |     |     |     |     |     |
|---------------------|---------|----|-----|--------|------|---------|------|---------|------|-----|-------|-----|-----|----|----|-----|-----|-----|-----|-----|
| Opponent            | Date    | gs | min | fg-fga | pct  | 3fg-fga | pct  | ft-fta  | pct  | off | def   | tot | avg | pf | а  | t/o | blk | stl | pts | avg |
| MACU                | 11/10/1 |    | 17  | 4-6    | .667 | 0-0     | .000 | 0-0     | .000 | 2   | 3     | 5   | 5.0 | 4  | 2  | 2   | 0   | 0   | 8   | 8.0 |
| TEXAS A&M INTERNATI | 11/14/1 | *  | 33  | 4-10   | .400 | 0-1     | .000 | 0-1     | .000 | 0   | 3     | 3   | 4.0 | 3  | 2  | 2   | 0   | 2   | 8   | 8.0 |
| K-STATE             | 11/19/1 | *  | 30  | 5-11   | .455 | 1-1     | 1.00 | 0-0     | .000 | 1   | 1     | 2   | 3.3 | 4  | 4  | 2   | 0   | 0   | 11  | 9.0 |
| vs COASTAL CAROLIN  | 11/23/1 | *  | 27  | 3-10   | .300 | 0-1     | .000 | 1-1     | 1.00 | 4   | 2     | 6   | 4.0 | 2  | 2  | 0   | 0   | 0   | 7   | 8.5 |
| vs DETROIT          | 11/24/1 | *  | 24  | 0-4    | .000 | 0-2     | .000 | 2-2     | 1.00 | 0   | 2     | 2   | 3.6 | 3  | 0  | 0   | 0   | 0   | 2   | 7.2 |
| SMU                 | 11/29/1 | *  | 29  | 2-5    | .400 | 0-0     | .000 | 0-2     | .000 | 3   | 1     | 4   | 3.7 | 1  | 4  | 2   | 0   | 2   | 4   | 6.7 |
| TULSA               | 12/2/17 | *  | 34  | 5-8    | .625 | 0-0     | .000 | 5-9     | .556 | 1   | 1     | 2   | 3.4 | 4  | 1  | 0   | 0   | 1   | 15  | 7.9 |
| at Indiana          | 12-5-17 | *  | 40  | 3-7    | .429 | 0-0     | .000 | 3-6     | .500 | 0   | 1     | 1   | 3.1 | 2  | 4  | 3   | 0   | 1   | 9   | 8.0 |
| LA SALLE            | 12/09/1 | *  | 27  | 3-6    | .500 | 0-0     | .000 | 1-2     | .500 | 1   | 2     | 3   | 3.1 | 1  | 3  | 3   | 0   | 1   | 7   | 7.9 |
| at UIC              | 12/18/1 | *  | 18  | 1-4    | .250 | 0-1     | .000 | 0-0     | .000 | 1   | 3     | 4   | 3.2 | 5  | 3  | 3   | 0   | 0   | 2   | 7.3 |
| at Eastern Illinois | 12/20/1 | *  | 32  | 2-5    | .400 | 0-1     | .000 | 3-4     | .750 | 1   | 2     | 3   | 3.2 | 3  | 0  | 3   | 0   | 2   | 7   | 7.3 |
| OKLAHOMA PANHANDL   | 12/30/1 | *  | 29  | 1-4    | .250 | 0-0     | .000 | 2-2     | 1.00 | 2   | 2     | 4   | 3.3 | 0  | 1  | 0   | 0   | 2   | 4   | 7.0 |
| at Louisiana Tech   | 01/03/1 | *  | 28  | 2-4    | .500 | 0-0     | .000 | 0-0     | .000 | 0   | 1     | 1   | 3.1 | 0  | 0  | 1   | 1   | 0   | 4   | 6.8 |
| RICE                | 1/5/18  |    | 25  | 0-1    | .000 | 0-0     | .000 | 0-0     | .000 | 1   | 1     | 2   | 3.0 | 2  | 0  | 1   | 1   | 0   | 0   | 6.3 |
| OLD DOMINION        | 1/11/18 |    | 28  | 0-2    | .000 | 0-1     | .000 | 1-2     | .500 | 1   | 1     | 2   | 2.9 | 1  | 1  | 0   | 0   | 0   | 1   | 5.9 |
| Totals              |         | 12 | 421 | 35-87  | .402 | 1-8     | .125 | 18-31   | .581 | 18  | 26    | 44  | 2.9 | 35 | 27 | 22  | 2   | 11  | 89  | 5.9 |

Games played: 15 Minutes/game: 28.1 Points/game: 5.9 FG Pct: 40.2 3FG Pct: 12.5 FT Pct: 58.1

Rebounds/game: 2.9 Assists/game: 1.8 Turnovers/game: 1.5 Assist/turnover ratio: 1.2 Steals/game: 0.7 Blocks/game: 0.1

- 2017 OGBCA All-State selectee
- 2017 Frontier Conference Offensive Player of the Year
- 2017 First Team All-Conference As a senior was a Vype Oklahoma Basketball Player of the Year Nominee
- Averaged 19.2 points per game as a senior
- 2016 All-State Honorable Men-
- Reached either the state semifinals or finals in her freshman, sophomore and junior seasons
- Attended the same high school as Mean Green football coach Seth Littrell

|         |       |          | Total  |      | 3-Point |      | F-Throw | rs   |     | Rebo | unds |     |    |    |     |    |     |     | Scori | ng  |
|---------|-------|----------|--------|------|---------|------|---------|------|-----|------|------|-----|----|----|-----|----|-----|-----|-------|-----|
| Season  | gp-gs | min/avg  | fg-fga | pct  | fg-fga  | pct  | ft-fta  | pct  | off | def  | tot  | avg | pf | fo | ast | to | blk | stl | pts   | avg |
| 2017-18 | 15-12 | 421/28.1 | 35-87  | .402 | 1-8     | .125 | 18-31   | .581 | 18  | 26   | 44   | 2.9 | 35 | 1  | 27  | 22 | 2   | 11  | 89    | 5.9 |
| TOTAL   | 15-12 | 421/28.1 | 35-87  | .402 | 1-8     | .125 | 18-31   | .581 | 18  | 26   | 44   | 2.9 | 35 | 1  | 27  | 22 | 2   | 11  | 89    | 5.9 |



## LAUREN HOLMES

**GUARD** 



FRESHMAN FAYETTEVILLE, AR

### **CAREER HIGHS**

PTS: 20 REBS: 13 ASTS: 1

|                     |         |    |     | Tota   | ı    | 3-Point | ters | Free th | rows | 1   | Rebou | nds |      |    |    |     |     |     |     |      |
|---------------------|---------|----|-----|--------|------|---------|------|---------|------|-----|-------|-----|------|----|----|-----|-----|-----|-----|------|
| Opponent            | Date    | gs | min | fg-fga | pct  | 3fg-fga | pct  | ft-fta  | pct  | off | def   | tot | avg  | pf | а  | t/o | blk | stl | pts | avg  |
| MACU                | 11/10/1 | *  | 33  | 6-15   | .400 | 4-10    | .400 | 4-4     | 1.00 | 5   | 7     | 12  | 12.0 | 2  | 1  | 1   | 0   | 3   | 20  | 20.0 |
| TEXAS A&M INTERNAT  | 11/14/1 | *  | 29  | 4-8    | .500 | 0-3     | .000 | 0-0     | .000 | 3   | 2     | 5   | 8.5  | 2  | 1  | 2   | 0   | 4   | 8   | 14.0 |
| K-STATE             | 11/19/1 | *  | 25  | 3-9    | .333 | 2-7     | .286 | 0-0     | .000 | 1   | 6     | 7   | 8.0  | 4  | 0  | 1   | 1   | 2   | 8   | 12.0 |
| vs COASTAL CAROLIN  | 11/23/1 | *  | 19  | 1-6    | .167 | 0-2     | .000 | 0-0     | .000 | 4   | 2     | 6   | 7.5  | 3  | 0  | 2   | 1   | 1   | 2   | 9.5  |
| vs DETROIT          | 11/24/1 | *  | 34  | 7-14   | .500 | 3-7     | .429 | 2-2     | 1.00 | 2   | 2     | 4   | 6.8  | 2  | 1  | 1   | 0   | 3   | 19  | 11.4 |
| SMU                 | 11/29/1 | *  | 37  | 1-13   | .077 | 1-9     | .111 | 0-0     | .000 | 0   | 0     | 0   | 5.7  | 1  | 1  | 0   | 1   | 1   | 3   | 10.0 |
| TULSA               | 12/2/17 | *  | 30  | 4-18   | .222 | 3-12    | .250 | 0-0     | .000 | 3   | 4     | 7   | 5.9  | 1  | 0  | 1   | 2   | 2   | 11  | 10.1 |
| at Indiana          | 12-5-17 | *  | 24  | 4-8    | .500 | 1-3     | .333 | 2-3     | .667 | 1   | 0     | 1   | 5.3  | 3  | 0  | 1   | 0   | 3   | 11  | 10.3 |
| LA SALLE            | 12/09/1 | *  | 30  | 6-14   | .429 | 3-7     | .429 | 2-2     | 1.00 | 3   | 2     | 5   | 5.2  | 1  | 1  | 0   | 0   | 5   | 17  | 11.0 |
| at UIC              | 12/18/1 | *  | 34  | 4-7    | .571 | 1-3     | .333 | 4-4     | 1.00 | 2   | 1     | 3   | 5.0  | 3  | 2  | 1   | 1   | 1   | 13  | 11.2 |
| at Eastern Illinois | 12/20/1 |    | dnp | -      | -    | -       | -    | -       | -    | -   | -     | -   | -    | -  | -  | -   | -   | -   | -   | -    |
| OKLAHOMA PANHANDL   | 12/30/1 | *  | 30  | 8-18   | .444 | 2-7     | .286 | 1-1     | 1.00 | 8   | 5     | 13  | 5.7  | 3  | 2  | 0   | 2   | 5   | 19  | 11.9 |
| at Louisiana Tech   | 01/03/1 | *  | 36  | 1-15   | .067 | 1-7     | .143 | 2-2     | 1.00 | 3   | 1     | 4   | 5.6  | 4  | 1  | 0   | 1   | 3   | 5   | 11.3 |
| RICE                | 1/5/18  | *  | 34  | 4-16   | .250 | 3-10    | .300 | 0-0     | .000 | 2   | 2     | 4   | 5.5  | 3  | 0  | 0   | 0   | 6   | 11  | 11.3 |
| OLD DOMINION        | 1/11/18 | *  | 24  | 3-7    | .429 | 2-4     | .500 | 0-0     | .000 | 1   | 2     | 3   | 5.3  | 2  | 0  | 3   | 1   | 0   | 8   | 11.1 |
| Totals              |         | 14 | 419 | 56-168 | .333 | 26-91   | .286 | 17-18   | .944 | 38  | 36    | 74  | 5.3  | 34 | 10 | 13  | 10  | 39  | 155 | 11.1 |

Games played: 14 Minutes/game: 29.9 Points/game: 11.1 FG Pct: 33.3 3FG Pct: 28.6 FT Pct: 94.4 Rebounds/game: 5.3 Assists/game: 0.7 Turnovers/game: 0.9 Assist/turnover ratio: 0.8 Steals/game: 2.8 Blocks/game: 0.7

- Won 9 high school state championships in three different sports (BB, VB, T&F) in three years
- Worked two separate jobs in high school and maintained a 3.9 G.P.A.
- Named 2017 Arkansas Female
   Prep Athlete of the Year
- 2016 Adidas Basketball 3-Stripe All-American
- Two-time Arkansas All-State selectee for basketball
- Fayetteville High School finished the 2016-17 season ranked No. 10 in the country for basketball.
- 2x NWA Track & Field Athlete of the Year
- Spends free-time at animal shelter
- Scored 20 points in her collegiate debut, which broke the school record previously held by Jalie Mitchell

|                    |       |          | Total  |      | 3-Point | :    | F-Throw | s    |     | Rebo | unds |     |    |    |       |      |     |       | Scori      | ng   |
|--------------------|-------|----------|--------|------|---------|------|---------|------|-----|------|------|-----|----|----|-------|------|-----|-------|------------|------|
| Season             | gp-gs | min/avg  | fg-fga | pct  | fg-fga  | pct  | ft-fta  | pct  | off | def  | tot  | avg | pf | fo | ast   | to   | blk | stl   | pts        | avg  |
| 2017-18            | 14-14 | 419/29.9 | 56-168 | .333 | 26-91   | .286 | 17-18   | .944 | 38  | 36   | 74   | 5.3 | 34 | 0  | 10    | 13   | 10  | 39    | 155        | 11.1 |
| TOTAL              | 14-14 | 419/29.9 | 56-168 | .333 | 26-91   | .286 | 17-18   | .944 | 38  | 36   | 74   | 5.3 | 34 | 0  | 10    | 13   | 10  | 39    | 155        | 11.1 |
| #PRIDE #NOWorNEVER |       |          |        |      |         | 18   | 3       |      |     |      |      |     |    | @١ | /lear | Gree | enW | /BB 🗾 | <b>o f</b> |      |



## MICAYLA BUCKNER

**POST** 

34

RS JUNIOR GARLAND, TX

### **CAREER HIGHS**

PTS: 20 REBS: 12 ASTS: 1

|                     |         |    |     | Tota   | ı    | 3-Point | ers  | Free th | rows |     | Rebou | nds |     |    |   |     |     |     |     |      |
|---------------------|---------|----|-----|--------|------|---------|------|---------|------|-----|-------|-----|-----|----|---|-----|-----|-----|-----|------|
| Opponent            | Date    | gs | min | fg-fga | pct  | 3fg-fga | pct  | ft-fta  | pct  | off | def   | tot | avg | pf | а | t/o | blk | stl | pts | avg  |
| MACU                | 11/10/1 | *  | 19  | 6-8    | .750 | 0-0     | .000 | 0-2     | .000 | 3   | 4     | 7   | 7.0 | 4  | 0 | 1   | 1   | 0   | 12  | 12.0 |
| TEXAS A&M INTERNATI | 11/14/1 | *  | 30  | 9-11   | .818 | 0-0     | .000 | 2-5     | .400 | 2   | 7     | 9   | 8.0 | 1  | 0 | 2   | 3   | 2   | 20  | 16.0 |
| K-STATE             | 11/19/1 | *  | 34  | 3-10   | .300 | 0-1     | .000 | 0-0     | .000 | 3   | 7     | 10  | 8.7 | 1  | 1 | 2   | 4   | 0   | 6   | 12.7 |
| vs COASTAL CAROLIN  | 11/23/1 | *  | 21  | 1-3    | .333 | 0-0     | .000 | 0-2     | .000 | 4   | 2     | 6   | 8.0 | 3  | 0 | 1   | 1   | 1   | 2   | 10.0 |
| vs DETROIT          | 11/24/1 | *  | 20  | 1-5    | .200 | 0-0     | .000 | 0-0     | .000 | 0   | 3     | 3   | 7.0 | 4  | 0 | 2   | 0   | 0   | 2   | 8.4  |
| SMU                 | 11/29/1 | *  | 32  | 5-9    | .556 | 0-0     | .000 | 0-2     | .000 | 0   | 11    | 11  | 7.7 | 4  | 0 | 0   | 0   | 0   | 10  | 8.7  |
| TULSA               | 12/2/17 | *  | 18  | 2-5    | .400 | 0-0     | .000 | 2-2     | 1.00 | 2   | 2     | 4   | 7.1 | 4  | 0 | 2   | 1   | 0   | 6   | 8.3  |
| at Indiana          | 12-5-17 | *  | 20  | 1-1    | 1.00 | 0-0     | .000 | 0-0     | .000 | 0   | 2     | 2   | 6.5 | 2  | 0 | 1   | 1   | 0   | 2   | 7.5  |
| LA SALLE            | 12/09/1 | *  | 24  | 5-13   | .385 | 0-1     | .000 | 0-0     | .000 | 3   | 3     | 6   | 6.4 | 2  | 1 | 2   | 0   | 2   | 10  | 7.8  |
| at UIC              | 12/18/1 | *  | 37  | 7-11   | .636 | 0-0     | .000 | 0-2     | .000 | 1   | 7     | 8   | 6.6 | 5  | 1 | 3   | 4   | 3   | 14  | 8.4  |
| at Eastern Illinois | 12/20/1 | *  | 29  | 2-4    | .500 | 0-0     | .000 | 2-4     | .500 | 3   | 6     | 9   | 6.8 | 3  | 0 | 5   | 0   | 3   | 6   | 8.2  |
| OKLAHOMA PANHANDL   | 12/30/1 | *  | 18  | 3-7    | .429 | 0-2     | .000 | 1-5     | .200 | 3   | 1     | 4   | 6.6 | 5  | 0 | 2   | 4   | 0   | 7   | 8.1  |
| at Louisiana Tech   | 01/03/1 | *  | 36  | 5-10   | .500 | 0-0     | .000 | 0-2     | .000 | 4   | 8     | 12  | 7.0 | 3  | 0 | 2   | 3   | 1   | 10  | 8.2  |
| RICE                | 1/5/18  | *  | 22  | 1-6    | .167 | 0-1     | .000 | 0-0     | .000 | 1   | 2     | 3   | 6.7 | 2  | 0 | 1   | 2   | 0   | 2   | 7.8  |
| OLD DOMINION        | 1/11/18 | *  | 22  | 2-3    | .667 | 0-0     | .000 | 2-2     | 1.00 | 2   | 0     | 2   | 6.4 | 4  | 0 | 2   | 0   | 1   | 6   | 7.7  |
| Totals              |         | 15 | 382 | 53-106 | .500 | 0-5     | .000 | 9-28    | .321 | 31  | 65    | 96  | 6.4 | 47 | 3 | 28  | 24  | 13  | 115 | 7.7  |

Games played: 15 Minutes/game: 25.5 Points/game: 7.7 FG Pct: 50.0 3FG Pct: 0.0 FT Pct: 32.1 Rebounds/game: 6.4 Assists/game: 0.2 Turnovers/game: 1.9 Assist/turnover ratio: 0.1 Steals/game: 0.9 Blocks/game: 1.6

- Attended Baylor as a freshman but never saw playing time and transfered to Collin College after one year
- Lost a considerable amount of weight during the offseason and improved her shooting
- Has scored a career-high in points each game this season

|         |       |          | Total   |      | 3-Point | :    | F-Throw | rs   |     | Rebo | unds |     |     |    |     |    |     |     | Scori | ng  |
|---------|-------|----------|---------|------|---------|------|---------|------|-----|------|------|-----|-----|----|-----|----|-----|-----|-------|-----|
| Season  | gp-gs | min/avg  | fg-fga  | pct  | fg-fga  | pct  | ft-fta  | pct  | off | def  | tot  | avg | pf  | fo | ast | to | blk | stl | pts   | avg |
| 2016-17 | 30-6  | 432/14.4 | 59-126  | .468 | 0-0     | .000 | 16-34   | .471 | 37  | 53   | 90   | 3.0 | 80  | 1  | 3   | 46 | 13  | 19  | 134   | 4.5 |
| 2017-18 | 15-15 | 382/25.5 | 53-106  | .500 | 0-5     | .000 | 9-28    | .321 | 31  | 65   | 96   | 6.4 | 47  | 2  | 3   | 28 | 24  | 13  | 115   | 7.7 |
| TOTAL   | 45-21 | 814/18.1 | 112-232 | .483 | 0-5     | .000 | 25-62   | .403 | 68  | 118  | 186  | 4.1 | 127 | 3  | 6   | 74 | 37  | 32  | 249   | 5.5 |

### 2017-18 Team Leaders

|                     |          |            | <del>/ 10</del> | <br>200013           |    |            |            |
|---------------------|----------|------------|-----------------|----------------------|----|------------|------------|
| <u>Points</u>       | <u> </u> | <u>Pts</u> | Pts/G           | Scoring Average      | G  | <u>Pts</u> | Avg/G      |
| BRADLEY, Terriell   | 15       | 260        | 17.3            | BRADLEY, Terriell    | 15 | 260        | 17.3       |
| HOLMES, Lauren      | 14       | 155        | 11.1            | HOLMES, Lauren       | 14 | 155        | 11.1       |
| BUCKNER, Micayla    | 15       | 115        | 7.7             | BUCKNER, Micayla     | 15 | 115        | 7.7        |
| MIMS, Trena         | 15       | 89         | 5.9             | MIMS, Trena          | 15 | 89         | 5.9        |
| GOODHART, Grace     | 15       | 80         | 5.3             | SMITH, Brittany      | 13 | 76         | 5.8        |
| SMITH, Brittany     | 13       | 76         | 5.8             | GOODHART, Grace      | 15 | 80         | 5.3        |
| TERRELL, Deja       | 15       | 65         | 4.3             | TERRELL, Deja        | 15 | 65         | 4.3        |
|                     |          |            |                 |                      |    |            |            |
| HENDERSON, Adrianna | 14       | 50         | 3.6             | HENDERSON, Adrianna  | 14 | 50         | 3.6        |
| POLAND, Jada        | 15       | 29         | 1.9             | POLAND, Jada         | 15 | 29         | 1.9        |
| SHILLOW, Orianna    | 9        | 2          | 0.2             | SHILLOW, Orianna     | 9  | 2          | 0.2        |
| FG Percentage       | FG       | Att        | Pct             | Field Goal Attempts  | G  | Att        | Att/G      |
| BUCKNER, Micayla    | 53       | 106        | .500            | BRADLEY, Terriell    | 15 | 210        | 14.0       |
| TERRELL, Deja       | 25       | 56         | .446            | HOLMES, Lauren       | 14 | 168        | 12.0       |
| BRADLEY, Terriell   | 87       | 210        | .414            | BUCKNER, Micayla     | 15 | 106        | 7.1        |
| MIMS, Trena         | 35       | 87         | .402            | GOODHART, Grace      | 15 | 90         | 6.0        |
| HENDERSON, Adrianna | 16       | 44         | .364            | MIMS, Trena          | 15 | 87         | 5.8        |
|                     | 24       |            |                 | mins, nena           | 13 | 07         | 5.0        |
| SMITH, Brittany     |          | 68         | .353            | Eld Code Mode        | _  |            | 4 - 1 - 70 |
| HOLMES, Lauren      | 56       | 168        | .333            | Field Goals Made     |    |            | Made/G     |
| GOODHART, Grace     | 29       | 90         | .322            | BRADLEY, Terriell    | 15 | 87         | 5.8        |
| POLAND, Jada        | 8        | 28         | .286            | HOLMES, Lauren       | 14 | 56         | 4.0        |
| SHILLOW, Orianna    | 0        | 14         | .000            | BUCKNER, Micayla     | 15 | 53         | 3.5        |
|                     |          |            |                 | MIMS, Trena          | 15 | 35         | 2.3        |
|                     |          |            |                 | GOODHART, Grace      | 15 | 29         | 1.9        |
| 2 Paint Panantana   | 250      |            | D-4             | 2 Paint EC Attanuate | _  |            | A++ /C     |
| 3-Point Percentage  | 3FG      | Att        | Pct             | 3-Point FG Attempts  | G  | Att        | Att/G      |
| SMITH, Brittany     | 8        | 21         | .381            | HOLMES, Lauren       | 14 | 91         | 6.5        |
| HENDERSON, Adrianna | 6        | 17         | .353            | BRADLEY, Terriell    | 15 | 59         | 3.9        |
| BRADLEY, Terriell   | 20       | 59         | .339            | GOODHART, Grace      | 15 | 57         | 3.8        |
| HOLMES, Lauren      | 26       | 91         | .286            | SMITH, Brittany      | 13 | 21         | 1.6        |
| GOODHART, Grace     | 14       | 57         | .246            | HENDERSON, Adrianna  | 14 | 17         | 1.2        |
| MIMS, Trena         | 1        | 8          | .125            |                      |    |            |            |
| TERRELL, Deja       | 1        | 10         | .100            | 3-Point FG Made      | G  | Made I     | Made/G     |
| BUCKNER, Micayla    | 0        | 5          | .000            | HOLMES, Lauren       | 14 | 26         | 1.9        |
| POLAND, Jada        | 0        | 2          | .000            | BRADLEY, Terriell    | 15 | 20         | 1.3        |
| SHILLOW, Orianna    | 0        | 14         | .000            | GOODHART, Grace      | 15 | 14         | 0.9        |
| Strice W, Orlanda   | U        | 1-1        | .000            | SMITH, Brittany      | 13 | 8          | 0.6        |
|                     |          |            |                 |                      |    |            |            |
|                     |          |            |                 | HENDERSON, Adrianna  | 14 | 6          | 0.4        |
| Free Throw Percent  | FG       | Att        | <u>Pct</u>      | Free Throw Attempt   | G  | Att        | Att/G      |
| SHILLOW, Orianna    | 2        | 2          | 1.000           | BRADLEY, Terriell    | 15 | 79         | 5.3        |
| HOLMES, Lauren      | 17       | 18         | .944            | MIMS, Trena          | 15 | 31         | 2.1        |
| BRADLEY, Terriell   | 66       | 79         | .835            | SMITH, Brittany      | 13 | 30         | 2.3        |
| HENDERSON, Adrianna | 12       | 15         | .800            | TERRELL, Deja        | 15 | 30         | 2.0        |
| GOODHART, Grace     | 8        | 10         | .800            | BUCKNER, Micayla     | 15 | 28         | 1.9        |
| SMITH, Brittany     | 20       | 30         | .667            | BOCKIVER, Micayla    | 13 | 20         | 1.5        |
| •                   |          |            |                 | Free Three Made      | _  | Mada       | M-d-/C     |
| MIMS, Trena         | 18       | 31         | .581            | Free Throws Made     |    |            | Made/G     |
| POLAND, Jada        | 13       | 26         | .500            | BRADLEY, Terriell    | 15 | 66         | 4.4        |
| TERRELL, Deja       | 14       | 30         | .467            | SMITH, Brittany      | 13 | 20         | 1.5        |
| BUCKNER, Micayla    | 9        | 28         | .321            | MIMS, Trena          | 15 | 18         | 1.2        |
|                     |          |            |                 | HOLMES, Lauren       | 14 | 17         | 1.2        |
|                     |          |            |                 | TERRELL, Deja        | 15 | 14         | 0.9        |
|                     |          |            |                 |                      |    |            |            |

#PRIDE #NOWorNEVER 20 @MeanGreenWBB **□** ◎ **F** 

## 2017-18 Player Game Highs

| Points                   | 27    |        | BRADLEY, Terriell at UIC (12/18/17)  |
|--------------------------|-------|--------|--|
| . 565                    | 23    |        | BRADLEY, Terriell vs Old Dominion (1/11/18)                                |
|                          | 23    |        | BRADLEY, Terriell at Louisiana Tech (01/03/18)                             |
|                          | 23    |        | BRADLEY, Terriell vs Tulsa (12/2/17)                                       |
|                          | 22    |        | BRADLEY, Terriell at Indiana (12-5-17)                                     |
|                          | 22    |        | BRADLEY, Terriell vs DETROIT (11/24/17)                                    |
| Field Goals Made         | 9     |        | BRADLEY, Terriell at Indiana (12-5-17)                                     |
|                          | 9     |        | BUCKNER, Micayla vs Texas A&M International (11/14/17)                     |
| Field Goal Att.          | 24    |        | BRADLEY, Terriell at Indiana (12-5-17)                                     |
|                          | 20    |        | BRADLEY, Terriell at Louisiana Tech (01/03/18)                             |
| FG Pct (min 5 made)      | .857  | (6-7)  | TERRELL, Deja vs Rice (1/5/18)   |
|                          | .818  | (9-11) | BUCKNER, Micayla vs Texas A&M International (11/14/17)                     |
| 3-Point FG Made          | 4     | ()     | BRADLEY, Terriell vs Old Dominion (1/11/18)                                |
|                          | 4     |        | BRADLEY, Terriell at UIC (12/18/17)  |
|                          | 4     |        | HOLMES, Lauren vs MACU (11/10/17)  |
| 3-Point FG Att.          | 12    |        | HOLMES, Lauren vs Tulsa (12/2/17)  |
|                          | 10    |        | HOLMES, Lauren vs Rice (1/5/18)  |
|                          | 10    |        | HOLMES, Lauren vs MACU (11/10/17)  |
| 3-Pt FG Pct (min 2 made) |       | (2-2)  | BRADLEY, Terriell vs COASTAL CAROLINA (11/23/17)                           |
|                          | 1.000 | (2-2)  | BRADLEY, Terriell vs K-State (11/19/17)                                    |
|                          | 1.000 | (2-2)  | SMITH, Brittany vs MACU (11/10/17)   |
| Free Throws Made         | 10    | (= =)  | BRADLEY, Terriell vs DETROIT (11/24/17)                                    |
| Tree Throws Trade        | 9     |        | BRADLEY, Terriell vs Rice (1/5/18)   |
|                          | 9     |        | BRADLEY, Terriell at UIC (12/18/17)  |
| Free Throw Att.          | 11    |        | BRADLEY, Terriell vs DETROIT (11/24/17)                                    |
| Tree Timow Acc.          | 10    |        | POLAND, Jada vs Old Dominion (1/11/18)                                     |
|                          | 10    |        | BRADLEY, Terriell vs Rice (1/5/18)   |
|                          | 10    |        | BRADLEY, Terriell at UIC (12/18/17)  |
| FT Pct (min 3 made)      | 1.000 | (5-5)  | GOODHART, Grace at Eastern Illinois (12/20/17)                             |
| ec ( 5 made)             | 1.000 | (5-5)  | BRADLEY, Terriell vs SMU (11/29/17)  |
|                          | 1.000 | (4-4)  | HOLMES, Lauren at UIC (12/18/17)   |
|                          | 1.000 | (4-4)  | HENDERSON, Adrianna vs La Salle (12/09/17)                                 |
|                          | 1.000 | (4-4)  | SMITH, Brittany vs La Salle (12/09/17)                                     |
|                          | 1.000 | (4-4)  | BRADLEY, Terriell at Indiana (12-5-17)                                     |
|                          | 1.000 | (4-4)  | HOLMES, Lauren vs MACU (11/10/17)  |
| Rebounds                 | 13    | ( ,    | HOLMES, Lauren vs Oklahoma Panhandle St. Univ. (12/30/17)                  |
| Researes                 | 12    |        | BUCKNER, Micayla at Louisiana Tech (01/03/18)                              |
|                          | 12    |        | HOLMES, Lauren vs MACU (11/10/17)  |
| Assists                  | 7     |        | SMITH, Brittany at Louisiana Tech (01/03/18)                               |
| 71331313                 | 6     |        | BRADLEY, Terriell at UIC (12/18/17)  |
|                          | 6     |        | SMITH, Brittany at UIC (12/18/17)  |
|                          | 6     |        | SMITH, Brittany vs DETROIT (11/24/17)                                      |
|                          | 6     |        | BRADLEY, Terriell vs MACU (11/10/17)                                       |
| Steals                   | 6     |        | HOLMES, Lauren vs Rice (1/5/18)  |
| Steals                   | 5     |        | HOLMES, Lauren vs Oklahoma Panhandle St. Univ. (12/30/17)                  |
|                          | 5     |        | BRADLEY, Terriell at Eastern Illinois (12/20/17)                           |
|                          | 5     |        | HOLMES, Lauren vs La Salle (12/09/17)                                      |
|                          | 5     |        | GOODHART, Grace vs COASTAL CAROLINA (11/23/17)                             |
| Blocked Shots            | 4     |        | BUCKNER, Micayla vs Oklahoma Panhandle St. Univ. (12/30/1                  |
| 2.000.00                 | 4     |        | BUCKNER, Micayla at UIC (12/18/17)   |
|                          | 4     |        | BUCKNER, Micayla at Ofc (12/16/17)  BUCKNER, Micayla vs K-State (11/19/17) |
| Turnovers                | 6     |        | BRADLEY, Terriell at Indiana (12-5-17)                                     |
|                          | 5     |        | BUCKNER, Micayla at Eastern Illinois (12/20/17)                            |
|                          | ,     |        | DOCKITER, Pricayla at Lasterii Illillois (12/20/17)                        |

## 2017-18 Team Highs

| POINTS                | 86   |         | MACU (11/10/17)                         |
|-----------------------|------|---------|---|
| 1011113               | 70   |         | LA SALLE (12/09/17)                     |
|                       | 67   |         | at UIC (12/18/17)                       |
|                       | 66   |         | TULSA (12/2/17)                         |
|                       | 64   |         | TEXAS A&M INTERNATIONAL (11/14/17)      |
| FIELD GOALS MADE      | 34   |         | MACU (11/10/17)                         |
| 11220 307123 117102   | 27   |         | TEXAS A&M INTERNATIONAL (11/14/17)      |
| FIELD GOAL ATTEMPTS   | 72   |         | MACU (11/10/17)                         |
| TIELD COME MITEIN 13  | 67   |         | OKLAHOMA PANHANDLE ST. UNIV. (12/30/17) |
| FIELD GOAL PERCENTAG  |      | (34-72) | MACU (11/10/17)                         |
| TILLE GOVE TERCEIVING |      |         | at UIC (12/18/17)                       |
| 3 PT FIELD GOALS MADE | 10   | (2131)  | OLD DOMINION (1/11/18)                  |
| STITIEED GOMESTIME    | 8    |         | MACU (11/10/17)                         |
| 3 PT FG ATTEMPTS      | 29   |         | MACU (11/10/17)                         |
| STITOATTEMITS         | 28   |         | OLD DOMINION (1/11/18)                  |
| 3 PT FG PERCENTAGE    |      | (7-17)  | K-STATE (11/19/17)                      |
| STITOTERCENTAGE       | .375 | (6-16)  | LA SALLE (12/09/17)                     |
| FREE THROWS MADE      | 22   | (0 10)  | at Eastern Illinois (12/20/17)          |
| TREE THROWS MADE      | 19   |         | vs DETROIT (11/24/17)                   |
| FREE THROW ATTEMPTS   | 30   |         | at Eastern Illinois (12/20/17)          |
| TREE THROW ATTEMPTS   | 25   |         | OLD DOMINION (1/11/18)                  |
| FREE THROW PERCENTA   |      | (10-24) | vs DETROIT (11/24/17)                   |
| TREE THROW PERCENTA   |      | •       | at Eastern Illinois (12/20/17)          |
| REBOUNDS              | 48   | (22-30) | MACU (11/10/17)                         |
| KLDOUND3              | 42   |         | TULSA (12/2/17)                         |
|                       | 41   |         | OKLAHOMA PANHANDLE ST. UNIV. (12/30/17) |
| ASSISTS               | 20   |         | at UIC (12/18/17)                       |
| A331313               | 15   |         | MACU (11/10/17)                         |
| STEALS                | 17   |         | TEXAS A&M INTERNATIONAL (11/14/17)      |
| STEALS                | 15   |         | OKLAHOMA PANHANDLE ST. UNIV. (12/30/17) |
|                       | 15   |         | LA SALLE (12/09/17)                     |
| BLOCKED SHOTS         | 7    |         | OKLAHOMA PANHANDLE ST. UNIV. (12/30/17) |
| BLOCKED SHOTS         | 6    |         | at Louisiana Tech (01/03/18)            |
|                       | 6    |         | at UIC (12/18/17)                       |
|                       | 6    |         | K-STATE (11/19/17)                      |
| TURNOVERS             | 22   |         | at Eastern Illinois (12/20/17)          |
| IUNIVUVLKS            | 18   |         | at UIC (12/18/17)                       |
| FOULS                 | 27   |         | vs DETROIT (11/24/17)                   |
| I OULS                | 26   |         | at UIC (12/18/17)                       |
|                       | 20   |         | at UIC (12/10/17)                       |

### The Last Time North Texas...

### Last Time a Mean Green Player. . .

### Had 30 or more points

34 -- Kelsey Criner at Rice, 1/10/2016

#### Had 15 or more rebounds

15 -- Terra Ellison vs. Charlotte, 12/30/2016

#### Had 20 or more rebounds

20 -- Freda Deckard vs. Nicholls, 2/18/1995

### Had 10 or more assists

10 -- Kelsey Criner at Rice, 1/10/2016

### Had 5 or more blocks

5 -- Bria Frierson vs. USF, 11/13/15

### Had 5 or more steals

6 -- Lauren Holmes vs. Rice, 1/5/18

### Made 80% or more FGAs (min 7 made)

.818 (9-11) -- Micayla Buckner vs. Texas A&M International, 11/14/2017

### Made 100% of FTAs (min 10 made)

(10-10) -- Terra Ellison at Old Dominion, 1/28/2017

### Made 8 or more three-point FGs

8 -- Allison Clark vs. Texas Southern, 11/21/1997

### 

### Won 3 or more road games in a row

2/4/2017-2/18/2017 -- (at Rice, at UTEP, at UTSA)

### Won 4 or more road games in a row

2/1/2001-2/22/2001 -- (at Little Rock, at USA, at Arkansas St., at ULL)

### Won 5 or more road games in a row

Never

### Won 5 or more games in a row

2/4/2017-2/18/2017 -- (at Rice, vs. FAU, vs. FIU, at UTEP, at UTSA)

### Won 6 or more games in a row

1/17/2002-2/7/2002 -- (Denver, at MT, ULL, NM St., at Denver, at UNO)

### Won 7 or more games in a row

11/17/2000-12/16/2000 -- (Maryland-Baltimore County, UCF, Yale, at TCU, UAB, Air Force, UM-Kansas City, TAM-Corpus Christi)

### Won 8 or more games in a row

11/17/2000-12/16/2000 -- (Maryland-Baltimore County, UCF, Yale, at TCU, UAB, Air Force, UM-Kansas City, TAM-Corpus Christi)

### Won 9 or more games in a row

Never

### Beat a ranked team

Nov. 16, 2015 (North Texas 61, No. 17 Oklahoma 57)

### Was ranked

Never

### 

#### Scored 100 or more points

116 -- vs. Texas Southern, 11/21/1997

### Scored 90 or more points

97 (3ot) -- at Rice, 1/10/2016

### Allowed 100 or more points

100 (3ot) -- at Rice, 1/10/2016

### Scored 50 or fewer points

49 - vs. Rice, 1/5/18 (lost 50-49)

### Allowed 50 or fewer points

46 -- vs. ODU, 1/11/18 (won 63-46)

### Won an overtime game

63-61(OT) at Eastern Illinois, 12/20/2017

#### Had 50 or more rebounds

50 -- at La Salle, 12/16/2015

### Had 20 or more assists

20 -- at UIC, 12/18/2017

### Had 15 or more steals

15 -- vs. Okla. Panhandle St. Univ., 12/30/2017

### Had 5 or more blocks

5 -- vs. Rice 1/5/2018

### Five or more players in double figures

5 -- vs. Florida Atlantic, 3/8/2016

### Made 60% or higher FGAs (min 20)

.607 -- vs. UTSA, 3/2/1996

### Made 50% or higher three-point FGAs (min 12)

.526 (10-19) -- vs. Southern Miss, 1/19/2017

### Made 90% or higher FTAs (min 15)

.933 (14-15) -- at Tulsa, 12/3/2016

### Forced 25+ turnovers

27 -- vs. La Salle 12/9/17

## Single Game Indiv. Records

| $\rightarrow$     | Point        | S                              |                                       |                     | ↦                 | 3-Poi    | int Field Goals                |  |                    |
|-------------------|--------------|--------------------------------|---------------------------------------|---------------------|-------------------|----------|--------------------------------|--|--------------------|
|                   | TOTAL        | PLAYER                         | OPPONENT                              | DATE                |                   | TOTAL    | PLAYER                         | OPPONENT                                 | DATE               |
| 1.                | 42           | J'Lynne Johnston               | SMU                                   | 12-16-81            | 1.                | 8        | Allison Clark                  | Texas Southern                           | 11-21-97           |
| 2.                | 39           | Isalene Jones                  | Southwestern                          | 1-7-83              |                   | 7        | Loryn Goodwin                  | FIU                                      | 2-9-13             |
|                   | 39           | Sheila Stowe                   | Arkansas State                        | 1-28-85             |                   | 7        | Loryn Goodwin                  | Lousiana-Monroe                          | 2-14-13            |
| 4.                | 38           | Jaquita Deaton                 | Michigan                              | 12-4-93             | 4.                | 6        | Nicole Thomas                  | Long Beach State                         | 3-5-99             |
| 5.                | 37           | Althea Toliver                 | TCU                                   | 2-17-77             |                   | 6        | Ashley Norris                  | SMU                                      | 12-21-99           |
|                   | 37           | Jalie Mitchell                 | New Orleans                           | 1-3-02              |                   | 6        | Sanetra Jackson                | Louisiana-Lafayette                      | 1-11-07            |
| 7.                | 35           | Jaquita Deaton                 | Northwestern State                    | 12-31-92            |                   | 6<br>6   | Laura McCoy                    | Western Kentucky<br>Arkansas-Little Rock | 1-11-11<br>1-9-13  |
| 8.                | 34           | Sharon Shelton                 | Texas Wesleyan                        | 11-29-77            |                   | 6        | Laura McCoy<br>Ianis Peterson  | SMU                                      | 12-21-13           |
|                   | 34<br>34     | Lisa Risinger<br>Isalene Jones | Baylor<br>Baylor                      | 12-3-77             |                   | 6        | Candice Adams                  | Louisiana Tech                           | 1-21-17            |
|                   | 34           | Nelda Roy                      | Northeast Louisiana                   | 2-22-82<br>1-21-89  |                   | O        | Guilaice Hauino                | Boulstaina Teen                          | 1 21 1,            |
|                   | 34           | Andi Jackson                   | McNeese State                         | 1-21-09             | $\Box$            | Z-Doi    | int Field Coal                 | Attomats                                 |                    |
|                   | 34           | Brittney James                 | Charleston Southern                   | 11-29-08            | _                 | 3-P0I    | int Field Goal                 | Attempts                                 |                    |
|                   | 34           | Kelsey Criner                  | Rice                                  | 1-10-16             |                   | TOTAL    | PLAYER                         | OPPONENT                                 | DATE               |
|                   |              | ,                              |                                       |                     | 1.                | 15       | Ashley Norris                  | Tulsa                                    | 12-15-96           |
| $\mapsto$         | Field        | Goals                          |                                       |                     | 2.                | 13       | Shannon Bloxom                 | UTSA                                     | 1-4-92             |
|                   |              |                                |                                       |                     |                   | 13       | Ashley Norris                  | New Mexico State                         | 12-3-95            |
|                   | TOTAL        | PLAYER                         | OPPONENT                              | DATE                |                   | 13       | Janis Peterson                 | SMU<br>Lasticiana Tark                   | 12-21-13           |
| 1.                | 18           | Althea Toliver                 | TCU                                   | 2-17-77             | 6                 | 13<br>12 | Candice Adams<br>Ashley Norris | Louisiana Tech<br>Texas Tech             | 1-21-17<br>12-1-96 |
| 2.                | 16<br>16     | Sharon Shelton<br>Sheila Stowe | Texas Wesleyan<br>Arkansas State      | 11-29-77<br>1-28-85 | 0.                | 12       | Loryn Goodwin                  | Western Kentucky                         | 2-7-13             |
|                   | 16           | Jaquita Deaton                 | Northwestern State                    | 12-31-92            |                   | 12       | Loryn Goodwin                  | ULM                                      | 2-14-13            |
|                   | 16           | Jaquita Deaton                 | Michigan                              | 12-31-92            |                   | 12       | Hannah Christian               | Louisiana Tech                           | 3-11-14            |
| 6.                | 15           | Althea Toliver                 | Texas Wesleyan                        | 1-14-77             |                   | 12       | Candice Adams                  | Rice                                     | 1-10-16            |
| ٠.                | 15           | Lisa Risinger                  | Baylor                                | 12-3-77             |                   |          |                                |  |                    |
|                   | 15           | Lisa Risinger                  | Texas Southern                        | 3-2-78              | $\mapsto$         | Z-Doi    | int Field Coal                 | Percentage (min                          | /, made)           |
|                   | 15           | Nelda Roy                      | Northeast Louisiana                   | 1-21-89             | ŕ                 | PCT.     | PLAYER                         | OPPONENT                                 | DATE               |
|                   | 15           | Jalie Mitchell                 | Arkansas-Little Rock                  | 1-3-02              | 1.                | 1.000    | Tamara Torru                   | South Alabama (4-4)                      | 1-20-10            |
|                   |              |                                |                                       |                     | 2.                | .857     | Laura McCoy                    | Arkansas-Little Rock (6-7)               | 1-9-13             |
| $\hookrightarrow$ | Field        | Goal Attemp                    | ots                                   |                     | 3                 | .833     | Jaquita Deaton                 | Nicholls (5-6)                           | 2-3-94             |
|                   | TOTAL        | PLAYER                         | OPPONENT                              | DATE                |                   | .833     | Nicole Thomas                  | UC Irvine (5-6)                          | 2-5-99             |
| 1.                | 36           | Althea Toliver                 | UT Arlington                          | 1-31-77             | 5.                | .800     | Patrice Purvey                 | Texas State (4-5)                        | 1-28-88            |
| 2.                | 35           | Althea Toliver                 | Texas Wesleyan                        | 2-15-77             |                   | .800     | Ramona Black                   | TCU (4-5)                                | 11-29-88           |
| 3.                | 33           | Althea Toliver                 | Mary Hardin-Baylor                    | 2-13-77             |                   | .800     | Delaine Taylor                 | Oklahoma State (4-5)                     | 12-1-93            |
| 4.                | 32           | Lisa Risinger                  | Savannah State                        | 12-16-77            |                   | .800     | Ashley Norris                  | UTSA (4-5)                               | 3-2-96             |
| 5.                | 31           | Sharon Shelton                 | Baylor                                | 3-9-78              |                   | .800     | Jill Medlock                   | New Orleans (4-5)                        | 2-26-04            |
| 6.                | 30           | Sheila Stowe                   | McNeese State                         | 2-14-85             |                   | .800     | Jill Medlock                   | Indiana State (4-5)                      | 11-22-03           |
| 7.                | 29           | Isalene Jones                  | Northern Colorado                     | 12-13-82            |                   | .800     | Tamara Torru                   | Arizona (4-5)                            | 11-28-11           |
|                   | 29           | Isalene Jones                  | Southwestern                          | 1-7-83              |                   | _        |                                |  |                    |
|                   | 29           | Lesa Cooper                    | Northeast Louisiana                   | 1-2-93              | $\hookrightarrow$ | Free     | Throws                         |  |                    |
| 10                | 28           | Althea Toliver                 | Texas Wesleyan                        | 1-14-77             |                   | TOTAL    | PLAYER                         | OPPONENT                                 | DATE               |
|                   | 28           | Lisa Risinger                  | Oklahoma                              | 2-2-79              | 1.                | 16       | Isalene Jones                  | SMU                                      | 12-16-81           |
|                   | 28           | Ramona Black                   | TCU                                   | 12-8-87             |                   | 16       | Sherronda Williams             | McNeese State                            | 12-7-91            |
|                   | 28           | Nikki Ryan                     | Cal State Sacramento                  | 12-3-93             | 3.                | 15       | Isalene Jones                  | Hawaii                                   | 11-21-81           |
|                   |              | C   D                          | •                                     |                     | 4.                | 14       | Lisa Risinger                  | Houston                                  | 12-10-77           |
| $\hookrightarrow$ | Field        | Goal Percen                    | tage (min 6 made)                     |                     |                   | 14       | Christi Washington             | UTSA                                     | 1-22-96            |
|                   | PCT.         | PLAYER                         | OPPONENT                              | DATE                |                   | 14       | Rosalyn Reades                 | UC Irvine                                | 2-13-00            |
| 1.                | 1.000        | Acheil Tac                     | Texas State (8-8)                     | 11-21-15            |                   | 14       | Kristin Tramonte               | UCF                                      | 11-18-00           |
|                   | 1.000        | Alexis Hyder                   | St. Bonaventure (6-6)                 | 11-24-12            |                   | 14       | Brittney James                 | New Orleans                              | 1-9-10             |
|                   | 1.000        | Mia Ajekwu                     | Indiana State (6-6)                   | 11-22-03            | 10                | 14       | Denetra Kellum                 | FIU                                      | 1-13-11            |
| 4.                | .909         | Mia Ajekwu                     | UTPA (10-11)                          | 12-8-05             | 10.               | 13       | Isalene Jones                  | Southwestern                             | 1-7-83             |
| 5.                | .900         | Jasmine Godbolt                | Arkansas State (9-10)                 | 1-7-12              | $\mapsto$         | Free     | Throw Attem                    | pts                                      |                    |
| 6.                | .889         | Sara Stanley                   | FIU (8-9)                             | 2-9-12              |                   | TOTAL    | PLAYER                         | OPPONENT                                 | DATE               |
| 7.                | .875         | Jo Hall                        | Rice (7-8)                            | 11-10-07            | 1.                | 21       | J'Lynne Johnston               | SMU                                      | 12-16-81           |
|                   | .875<br>.875 | Alexis Hyder<br>Tosin Mabodu   | Florida Atlantic (7-8)<br>Tulsa (7-8) | 1-25-14<br>12-3-16  | 2.                | 19       | Isalene Jones                  | Hawaii                                   | 11-21-81           |
| 10.               | .875<br>.857 | Desiree Nelson                 | Stephen F. Austin (6-7)               | 11-12-10            | 3.                | 18       | Sherronda Williams             | McNeese State                            | 12-7-90            |
| 10.               | .857         | Sara Stanley                   | Middle Tennessee (6-7)                | 2-2-12              | 4.                | 17       | Christi Washington             | UTSA                                     | 1-22-96            |
|                   | .857         | Terra Ellison                  | Arizona (6-7)                         | 11-18-16            |                   | 17       | Rosalyn Reades                 | UC Irvine                                | 2-13-00            |
|                   |              |                                | ( /                                   |                     |                   | 17       | Brittney James                 | New Orleans                              | 1-9-10             |
|                   |              |                                |                                       |                     | 7.                | 16       | Lisa Risinger                  | Houston                                  | 12-10-77           |
|                   |              |                                |                                       |                     | 0                 | 16       | Kristin Tramonte               | UCF                                      | 11-18-00           |
|                   |              |                                |                                       |                     | 9.                | 1.5      | 5 tied, most recently          | Lauisiana Lafavratta                     | 2 22 01            |
|                   |              |                                |                                       |                     |                   | 15       | Jalie Mitchell                 | Louisiana-Lafayette                      | 2-22-01            |

## Single Game Indiv. Records

### **→** Free Throw Percentage (min 8 made)

|    | PCT.             | PLAYER               | OPPONENT                 | DATE     |
|----|------------------|----------------------|--------------------------|----------|
| 1. | 1.000            | Denetra Kellum       | FIU (14-14)              | 1-13-11  |
|    | 1.000            | Teri Gunnels         | Oral Roberts (12-12)     | 12-30-97 |
|    | 1.000            | Lesa Cooper          | McNeese State (11-11)    | 1-16-93  |
|    | 1.000            | J'Lynne Johnston     | Oklahoma (10-10)         | 12-3-80  |
|    | 1.000            | Empress Drane        | Texas A&M-CC (10-10)     | 11-19-00 |
|    | 1.000            | Denetra Kellum       | Florida Atlantic (10-10) | 2-3-11   |
|    | 1.000            | Terra Ellison        | Old Dominion (10-10)     | 1-28-17  |
|    | 1.000            | J'Lynne Johnston     | Southeastern Okla. (9-9) | 11-28-80 |
|    | 1.000            | Kristin Von Netzer   | TCU (9-9)                | 12-1-92  |
|    | 1.000            | Delaine Taylor       | UTSA (9-9)               | 3-4-95   |
|    | 1.000            | Jalie Mitchell       | South Alabama (9-9)      | 2-2-01   |
|    | 1.000            | Brittney James       | New Orleans (9-9)        | 2-10-10  |
|    | 16 tied at (8-8) | last BreAnna Dawkins | Western Kentucky (8-8)   | 2-7-13   |

| 7 | Sheila Stowe       | McNeese State       | 2-14-85  |
|---|--------------------|---------------------|----------|
| 7 | Clara Campbell     | Texas State         | 2-10-87  |
| 7 | Patrice Purvey     | Texas State         | 1-28-88  |
| 7 | Gwen Westbrook     | UT Arlington        | 3-3-88   |
| 7 | Kristin Von Netzer | West Virginia       | 12-5-92  |
| 7 | Teri Gunnels       | Western Michigan    | 12-6-97  |
| 7 | Teri Gunnels       | Long Beach State    | 1-18-98  |
| 7 | Rosalyn Reades     | New Mexico State    | 2-6-00   |
| 7 | Deedra Alex        | Cal State Fullerton | 2-20-00  |
| 7 | Rosalyn Reades     | Boise State         | 2-27-00  |
| 7 | Erika Bobo         | Southern Arkansas   | 11-22-05 |
| 7 | Brittney James     | Arkansas-Monticello | 11-21-07 |
| 7 | Denetra Kellum     | Samford             | 11-27-10 |
| 7 | Loryn Goodwin      | Western Kentucky    | 12-29-12 |
| 7 | Briesha Wynn       | Rice                | 1-10-15  |
|   |                    |                     |          |

### **→** Rebounds

|    | TOTAL | PLAYER         | OPPONENT           | DATE     |
|----|-------|----------------|--------------------|----------|
| 1. | 26    | Beverly Sampey | SMU                | 11-10-79 |
| 2. | 22    | Sharon Shelton | Savannah State     | 12-16-77 |
|    | 22    | Sharon Shelton | Mississippi        | 12-17-77 |
|    | 22    | Sharon Shelton | Baylor             | 3-9-78   |
|    | 22    | Nikki Jackson  | SMU                | 12-1-90  |
| 6. | 21    | Sharon Shelton | UT Arlington       | 1-13-78  |
| 7. | 20    | Sharon Shelton | UT Arlington       | 1-21-78  |
|    | 20    | Diane Williams | Northwestern State | 1-24-81  |
|    | 20    | June Hervey    | Lamar              | 2-18-84  |
|    | 20    | Nelda Roy      | Alcorn State       | 1-3-90   |
|    | 20    | Nelda Roy      | McNeese State      | 2-24-90  |
|    | 20    | Freda Deckard  | Nicholls           | 2-18-95  |

### **→** Assists

|    | TOTAL | PLAYER                 | OPPONENT           | DATE     |
|----|-------|------------------------|--------------------|----------|
| 1. | 14    | Delaine Taylor         | Nicholls State     | 2-3-94   |
| 2. | 12    | Cherie Hallren         | UT Arlington       | 11-28-78 |
|    | 12    | Delaine Taylor         | Northwestern State | 2-17-94  |
|    | 12    | Christi Washington     | New Mexico State   | 12-3-95  |
| 5. | 11    | Lisa Risinger          | Texas Wesleyan     | 11-29-77 |
|    | 11    | K. Von Netzer          | Troy State         | 12-12-92 |
|    | 11    | Teri Gunnels           | UC Irvine          | 1-9-98   |
|    | 11    | Kelsey Criner          | Incarnate Word     | 12-21-16 |
| 9. | 10    | 12 times, most recentl | у                  |          |
|    |       | Kelsey Criner          | Rice               | 1-10-16  |

### **→** Blocked Shots

|    | IOIAL | PLAYER                 | OPPONENT          | DAIE     |
|----|-------|------------------------|-------------------|----------|
| 1. | 8     | Clara Campbell         | Sam Houston State | 2-18-86  |
| 2. | 6     | Sheila Stowe           | Sam Houston State | 1-6-86   |
|    | 6     | Nikki Jackson          | TCU               | 11-29-88 |
|    | 6     | Corey McKizzie         | Nevada            | 1-30-98  |
| 5. | 5     | 9 times, most recently |                   |          |
|    |       | Bria Frierson          | San Francisco     | 11-13-16 |

### **→** Steals

|    | TOTAL | PLAYER          | OPPONENT            | DATE     |
|----|-------|-----------------|---------------------|----------|
| 1. | 9     | Regina Woods    | Texas State         | 2-20-85  |
|    | 9     | Brittney Hudson | Tulane              | 12-9-11  |
| 3. | 8     | Regina Woods    | McNeese State       | 1-19-85  |
|    | 8     | Partice Purvey  | Oral Roberts        | 2-29-88  |
|    | 8     | Jalie Mitchell  | Louisiana-Lafayette | 1-20-01  |
|    | 8     | Loryn Goodwin   | New Mexico          | 11-23-12 |

## Single Game Team Records

| L                 | Deimi | -                      |          |                   | 7.5          |                         | . 1 .       | ↳         | Dala         | a un de                  |          |
|-------------------|-------|------------------------|----------|-------------------|--------------|-------------------------|-------------|-----------|--------------|--------------------------|----------|
|                   | Point | [ <b>S</b><br>Opponent | Date     |                   |              | int FG Attemp           |             |           | Reb<br>Total | ounds<br>Opponent        | Date     |
| 1.                | 116   | Texas Southern         | 11-21-97 |                   | <u>Total</u> | Opponent                | Date        | 1.        | 71           | Arkansas State           | 1-20-86  |
| 2.                | 107   |                        | 12-12-92 | 1.                | 31           | vs. Louisiana Tech      | 3-11-14     | 2.        | 66           | East Texas State         | 2-24-78  |
|                   |       | Troy State             |          | 2.                | 29           | vs. MACU                | 11-10-17    | ۷.        |              |                          |          |
| 3.                | 105   | Nicholls               | 2-3-94   | 3.                | 28           | vs. SMU                 | 12-21-13    |           | 66           | Abilene Christian        | 12-14-85 |
| 4.                | 102   | Oral Roberts           | 1-5-89   |                   | 28           | vs. Old Dominion        | 1-11-18     | 4.        | 64           | Texas Wesleyan           | 11-29-77 |
| 5.                | 99    | Baylor                 | 12-3-77  | 4.                | 27           | at Oklahoma             | 12-6-12     |           | 64           | Texas Tech               | 1-16-79  |
|                   | 99    | New Mexico             | 12-18-93 |                   | 27           | at George Washington    |             |           | 64           | SMU                      | 11-10-79 |
|                   | 99    | Nicholls               | 1-18-96  | 6.                | 26           | Western Kentucky        | 2-7-13      |           | 64           | New Mexico               | 12-18-93 |
| 8.                | 98    | UMKC                   | 12-8-00  |                   | 26           | New Mexico State        | 12-3-95     | 8.        | 63           | Midwestern State         | 1-26-81  |
| 9.                | 97    | Nicholls               | 1-8-94   |                   | 26           | Tulsa                   | 12-15-96    |           | 63           | Texas Woman's            | 2-15-83  |
|                   | 97    | Rice                   | 1-10-16  |                   | 26           | New Orleans             | 1-29-05     |           | 63           | Angelo State             | 1-3-86   |
|                   |       | •                      |          | 10.               |              | 5 times, most recently  |             |           | 63           | Lamar                    | 2-8-86   |
| $\mapsto$         | Field | Goals                  |          |                   | 25           | vs. Louisiana-Lafayette | 3-8-13      |           |              |                          |          |
|                   | Total | Opponent               | Date     |                   |              |                         |             | $\mapsto$ | Assi         | ists                     |          |
| 1.                | 45    | Lamar                  | 11-22-80 | $\rightarrow$     | 3-Po         | int FG Percen           | tage        |           | Total        | Opponent                 | Date     |
|                   | 45    | Troy State             | 12-12-92 |                   | Pct.         | Opponent                | Date        | 1.        | 33           | Nicholls State           | 2-3-94   |
| 3.                | 44    | TCÚ                    | 11-29-88 | 1.                | .800         | Texas State             | 1-28-88     | 2.        | 29           | St. Mary's (TX)          | 2-13-82  |
|                   | 44    | Texas Southern         | 11-21-97 |                   | .800         | Stephen F. Austin       | 2-4-89      | 3.        | 27           | Troy State               | 12-12-92 |
| 5.                | 43    | Baylor                 | 12-3-77  |                   | .800         | Louisiana-Monroe        | 3-1-93      |           | 27           | Sam Houston St.          | 2-7-94   |
|                   | 43    | Oral Roberts           | 1-5-89   | 4.                | .714         | Troy                    | 2-23-06     |           | 27           | Sam Houston St.          | 2-23-95  |
|                   | 43    | Nicholls               | 2-3-94   | 5.                | .700         | Sam Houston State       | 2-23-95     | 6.        | 26           | Alcorn State             | 11-29-02 |
| 8.                | 41    | UT Arlington           | 11-28-78 | 5.<br>6.          | .688         | SMU                     | 12-21-99    | 7.        | 25           | TCU                      | 2-9-78   |
| 0.                | 41    | UMKC                   | 12-8-00  | 6.<br>7.          |              |                         |             | /.        | 25           | Sam Houston St.          | 11-24-80 |
| 10.               | 40    | Texas Women's          | 12-11-81 | /.                | .667         | Northwestern State      | 2-27-88     |           | 25           | Angelo State             | 11-24-80 |
| 10.               |       |                        |          |                   | .667         | TCU                     | 11-29-88    |           | 25           | Sam Houston St.          | 2-18-93  |
|                   | 40    | Lamar                  | 1-13-86  |                   | .667         | New Orleans             | 1-23-03     |           | 25<br>25     | Nicholls State           |          |
| $\hookrightarrow$ | Field | Cool Attorno           | +-       | 10.               |              | VCU                     | 12-19-95    |           | 25           | Nicholis State           | 2-18-95  |
|                   |       | Goal Attemp            |          |                   | .636         | Pacific                 | 1-16-98     | ↳         | Dla          | cked Shots               |          |
|                   | Total | Opponent               | Date     | 1.                | <b>-</b>     | Tl                      |             |           |              |                          |          |
| 1.                | 101   | Lamar                  | 11-22-80 | $\hookrightarrow$ |              | Throws                  |             |           | Total        | Opponent                 | Date     |
| 2.                | 94    | Phillips               | 1-13-78  |                   | <u>Total</u> | Opponent                | <u>Date</u> | 1.        | 10           | Sam Houston St.          | 2-18-86  |
|                   | 94    | Southwestern           | 1-28-88  | 1.                | 38           | Texas A&M               | 11-15-98    |           | 10           | TCU                      | 11-29-88 |
|                   | 94    | McNeese State          | 2-2-89   | 2.                | 36           | UCF                     | 11-18-00    | 3.        | 9            | Arkansas State           | 1-20-86  |
| 5.                | 93    | Savannah State         | 12-16-77 | 3.                | 34           | Oral Roberts            | 12-30-97    |           | 9            | ArkLittle Rock           | 2-14-86  |
|                   | 93    | UT Arlington           | 1-31-77  | 4.                | 34           | New Orleans             | 1-9-10      |           | 9            | McNeese State            | 2-9-89   |
|                   | 93    | TCU                    | 2-17-77  | 5.                | 33           | Troy                    | 1-2-13      |           | 9            | New Mexico St.           | 1-22-98  |
| 8.                | 92    | Baylor                 | 12-4-78  |                   | 33           | McNeese State           | 12-7-91     | 7.        | 8            | Texas Wesleyan           | 12-12-86 |
|                   | 92    | West Texas State       | 2-22-79  | 7.                | 32           | Northwestern State      | 12-31-05    |           | 8            | New Mexico State         | 12-28-00 |
| 10.               | 91    | Oklahoma City          | 1-15-85  | 8.                | 31           | McNeese State           | 2-22-92     |           | 8            | Louisiana-Monroe         | 2-10-07  |
| 10.               | 71    | Oldanoma Oity          | 1 13 03  | 0.                | 31           | Columbia                | 12-31-99    |           | 8            | Western Kentucky         | 2-19-07  |
| $\hookrightarrow$ | Field | <b>Goal Percent</b>    | ane      |                   | 31           | Southern Arkansas       | 11-22-05    |           | O            | Western remucky          | 2 17 07  |
|                   | Pct.  | Opponent               | Date     |                   | 31           | Stephen F. Austin       | 11-18-05    | $\vdash$  | Stea         | alc                      |          |
| 1                 | .673  | Lousiana-Monroe        | 2-4-95   |                   | 31           | Stephen 1. Austin       | 11-10-03    |           |              |                          | Data     |
| 1.                |       |                        |          | $\vdash$          | Eroo         | <b>Throw Attem</b>      | ntc         |           | Total        | Opponent                 | Date     |
| 2.                | .623  | Sam Houston State      | 3-3-78   |                   |              |                         |             | 1.        | 24           | SMU                      | 11-16-84 |
| 3.                | .607  | UTSA                   | 3-2-96   |                   | Total        | Opponent                | Date        |           | 24           | TCU                      | 11-29-88 |
| 4.                | .600  | Troy State             | 12-12-92 | 1.                | 51           | Southern Arkansas       | 11-22-05    |           | 24           | Boise State              | 2-27-00  |
| 5.                | .596  | Texas Southern         | 1-29-82  | 2.                | 46           | Oral Roberts            | 12-30-97    | 4.        | 23           | Texas Southern           | 11-21-97 |
| 6.                | .595  | Texas State            | 11-21-16 |                   | 46           | Texas A&M               | 11-15-98    | 5.        | 22           | Oral Roberts             | 2-29-88  |
| 7.                | .583  | Middle Tennessee       | 1-6-00   |                   | 46           | Northwestern State      | 12-31-05    |           | 22           | Columbia                 | 12-31-99 |
|                   | .583  | Middle Tennessee       | 2-8-06   | 5.                | 45           | Columbia                | 12-31-99    |           | 22           | Texas A&M-Corpus Christi |          |
| 9.                | .579  | Texas Southern         | 11-21-97 |                   | 45           | UCF                     | 11-18-00    | 8.        | 21           | McNeese State            | 1-19-85  |
| 10.               | .577  | Sam Houston State      | 2-23-95  | 7.                | 44           | Houston                 | 12-4-99     |           | 21           | UT-Pan Am                | 12-10-98 |
|                   |       |                        |          |                   | 44           | Stephen F. Austin       | 11-14-09    | 10.       | 20           | Lamar                    | 1-23-84  |
|                   | _     |                        | _        | 9.                | 43           | UT Arlington            | 2-1-86      |           | 20           | Southeastern La.         | 2-2-84   |
| $\vdash$          | Three | e-Point Field (        | Goals    |                   | 43           | Arkansas                | 12-4-92     |           | 20           | Texas Wesleyan           | 12-4-85  |
|                   | Total | Opponent               | Date     |                   | 43           | Stephen F. Austin       | 11-18-05    |           | 20           | Sam Houston St.          | 1-30-88  |
| 1.                | 11    | Texas Southern         | 11-21-97 |                   | 43           | New Orleans             | 1-9-10      |           | 20           | Lamar                    | 12-10-88 |
|                   | 11    | SMU                    | 12-21-99 |                   |              |                         |             |           | 20           | Texas Wesleyan           | 11-16-97 |
|                   | 11    | Louisiana-Lafayette    | 1-11-07  | $\rightarrow$     | Free         | <b>Throw Percer</b>     | ntage       |           | 20           | Cal State Fullerton      | 2-20-00  |
|                   | 11    | at Troy                | 1-15-11  |                   | Pct.         | Opponent                | Date        |           |              |                          |          |
| 5.                | 10    | at Lousiana-Monroe     | 2-14-13  | ,                 |              | • •                     |             |           |              |                          |          |
| ٥.                | 10    | at UALR                | 1-9-13   | 1.                | .949         | SMU                     | 12-14-08    |           |              |                          |          |
|                   | 10    | Stephen F. Austin      | 1-26-95  | 2.                | .944         | at Marshall             | 1-14-16     |           |              |                          |          |
|                   |       | Southwestern           | 11-20-93 | 3.                | .933         | at Tulsa                | 12-3-16     |           |              |                          |          |
|                   | 10    |                        |          | 4.                | .929         | at SMU                  | 11-15-12    |           |              |                          |          |
|                   | 10    | UC Riverside           | 12-8-02  |                   | .929         | Baylor                  | 12-17-82    |           |              |                          |          |
|                   | 10    | Arkansas-Little Rock   | 1-15-03  | 6.                | .926         | at Western Kentucky     | 12-29-12    |           |              |                          |          |
|                   | 10    | New Mexico State       | 1-10-04  | 7.                | .917         | Louisiana-Lafayette     | 12-1-12     |           |              |                          |          |
|                   | 10    | New Orleans            | 1-29-05  | /.                | .917         | Nevada                  | 2-21-97     |           |              |                          |          |
|                   | 10    | UTPA                   | 11-25-09 | 0                 | .905         | TCU                     |             |           |              |                          |          |
|                   | 10    | at Oral Roberts        | 11-14-10 | 9.                |              |                         | 2-11-92     |           |              |                          |          |
|                   | 10    | Southern Miss          | 1-19-17  | 10.               | .885         | Denver                  | 2-2-02      |           |              |                          |          |
|                   | 10    | Old Dominion           | 1-11-18  |                   |              |                         |             |           |              |                          |          |
|                   |       |                        |          |                   |              |                         |             |           |              |                          |          |

## EXHIBITION

Nov. 4, 2017 Denton, Texas North Texas 69, TWU 66

#### TWU 66 • 0-0

|          |  |      |             | Total          | 3-Ptr            |                | Rel  | ooun       | ıds |              |      |              |    |                |     |                      |
|----------|--|------|-------------|----------------|------------------|----------------|------|------------|-----|--------------|------|--------------|----|----------------|-----|----------------------|
| ##       | Player                                 |      |             | FG-FGA         | FG-FGA           | FT-FTA         | Off  | Def        | Tot | PF           | TP   | Α            | TO | Blk            | Stl | Min                  |
| 23       | MITCHELL, Grace                        |      | f           | 3-7            | 2-4              | 2-2            | 0    | 7          | 7   | 4            | 10   | 1            | 1  | 0              | 2   | 21                   |
| 23<br>51 | NEZIANYA, Alexis                       |      | f           | 2-4            | 0-0              | 3-6            | 1    | 5          | 6   | 2            | 7    | 0            | 5  | 1              | 1   | 26                   |
| 01       | STASTNY, KJ                            |      | g           | 5-9            | 2-5              | 0-0            | 0    | 2          | 2   | 4            | 12   | 2            | 0  | 0              | 0   | 25                   |
| 05       | MITCHELL, Kara                         |      | g           | 0-9            | 0-0              | 5-6            | 2    | 3          | 5   | 4            | 5    | 3            | 4  | 0              | 3   | 32                   |
| 15       | GRAY, Bri'anna                         |      | g           | 4-8            | 1-4              | 2-4            | 1    | 4          | 5   | 5            | 11   | 4            | 3  | 0              | 1   | 27                   |
| 11       | APARI, Whitney                         |      |             | 3-7            | 1-3              | 2-6            | 0    | 1          | 1   | 2            | 9    | 0            | 4  | 0              | 2   | 27                   |
| 14       | EASLEY, Morgan                         |      |             | 1-1            | 0-0              | 2-2            | 0    | 1          | 1   | 1            | 4    | 0            | 1  | 0              | 0   | 18                   |
| 24       | WOODS, Ma'K'La                         |      |             | 3-6            | 1-2              | 1-2            | 0    | 1          | 1   | 4            | 8    | 0            | 1  | 0              | 0   | 13                   |
| 25       | PHIPPS, Desiree                        |      |             | 0-0            | 0-0              | 0-0            | 0    | 0          | 0   | 1            | 0    | 2            | 0  | 0              | 0   | 11                   |
|          | Team                                   |      |             |                |                  |                | 2    | 5          | 7   |              |      |              |    |                |     |                      |
|          | Totals                                 |      |             | 21-51          | 7-18             | 17-28          | 6    | 29         | 35  | 27           | 66   | 12           | 19 | 1              | 9   | 200                  |
| 1st      | - FG %: 7-14 50.0%<br>3FG %: 2-6 33.3% | 2nd: | 5-11<br>2-3 | 45.5%<br>66.7% | 3rd: 4-11<br>1-5 | 36.4%<br>20.0% | 4th: | 5-1<br>2-4 |     | 3.3%<br>0.0% | Game | e: 21-<br>7- |    | 41.2%<br>38.9% |     | Deadball<br>Sebounds |

#### North Texas 69 • 0-0

|    |                     |   | Total  | 3-Ptr  |        | Rel | ooun | ıds |    |    |    |    |     |     |     |
|----|---------------------|---|--------|--------|--------|-----|------|-----|----|----|----|----|-----|-----|-----|
| ## | Player              |   | FG-FGA | FG-FGA | FT-FTA | Off | Def  | Tot | PF | TP | Α  | TO | Blk | Stl | Min |
| 23 | BRADLEY, Terriell   | f | 1-9    | 0-2    | 7-10   | 4   | 4    | 8   | 3  | 9  | 2  | 1  | 0   | 0   | 28  |
| 34 | BUCKNER, Micayla    | f | 1-6    | 0-0    | 1-2    | 3   | 5    | 8   | 5  | 3  | 0  | 2  | 1   | 1   | 25  |
| 02 | GOODHART, Grace     | g | 4-10   | 0-4    | 1-2    | 0   | 2    | 2   | 1  | 9  | 1  | 1  | 0   | 2   | 28  |
| 03 | SMITH, Brittany     | g | 3-7    | 0-2    | 2-5    | 0   | 2    | 2   | 2  | 8  | 7  | 6  | 0   | 1   | 29  |
| 33 | HOLMES, Lauren      | g | 8-12   | 4-8    | 3-6    | 4   | 6    | 10  | 2  | 23 | 1  | 2  | 0   | 4   | 30  |
| 10 | HENDERSON, Adrianna |   | 3-5    | 2-4    | 1-2    | 0   | 2    | 2   | 0  | 9  | 1  | 1  | 0   | 1   | 19  |
| 12 | POLAND, Jada        |   | 2-7    | 0-0    | 4-6    | 3   | 6    | 9   | 4  | 8  | 0  | 2  | 0   | 1   | 18  |
| 21 | TERRELL, Deja       |   | 0-3    | 0-1    | 0-2    | 2   | 1    | 3   | 5  | 0  | 0  | 0  | 0   | 0   | 9   |
| 24 | MIMS, Trena         |   | 0-4    | 0-0    | 0-0    | 0   | 1    | 1   | 2  | 0  | 1  | 2  | 0   | 0   | 14  |
|    | Team                |   |        |        |        | 4   | 0    | 4   |    |    |    |    |     |     |     |
|    | Totals              |   | 22-63  | 6-21   | 19-35  | 20  | 29   | 49  | 24 | 69 | 13 | 17 | 1   | 10  | 200 |

Officials: Ify Seales, Rachael Melot, Misty Overstreet Technical fouls: TWU-None. North Texas-None. Attendance: 350 EXHIBITION

| Score by periods | 1st | 2nd | 3rd | 4th | Total |
|------------------|-----|-----|-----|-----|-------|
| TWU              | 17  | 17  | 17  | 15  | 66    |
| North Toyes      | 15  | 16  | 21  | 17  | 60    |

Last FG - TWU 4th-00:15, NT 4th-01:54. Largest lead - TWU by 6 2nd-01:49, NT by 4 3rd-01:34. FWU led for 27:09. NT led for 08:17. Game was tled for 04:34.

|        | In    | Off | 2nd    | Fast  |       |
|--------|-------|-----|--------|-------|-------|
| Points | Paint | T/O | Chance | Break | Bench |
| TWU    | 16    | 10  | 4      | 2     | 21    |
| NT     | 22    | 20  | 10     | 6     | 17    |

## GAME 1

Nov. 10, 2017 Denton, Texas North Texas 86, MACU 52

| MA | CU 52 • 3-1       |   |        |        |        |     |      |     |    |    |   |    |     |     |     |
|----|-------------------|---|--------|--------|--------|-----|------|-----|----|----|---|----|-----|-----|-----|
|    |                   |   | Total  | 3-Ptr  |        | Rel | boun | ds  |    |    |   |    |     |     |     |
| ## | Player            |   | FG-FGA | FG-FGA | FT-FTA | Off | Def  | Tot | PF | TP | Α | TO | Blk | Stl | Min |
| 32 | Alexis Shannon    | f | 5-9    | 1-3    | 2-3    | 0   | 5    | 5   | 0  | 13 | 0 | 2  | 0   | 1   | 30  |
| 33 | Rebekah Wilson    | с | 0-0    | 0-0    | 0-0    | 0   | 3    | 3   | 2  | 0  | 0 | 1  | 0   | 0   | 12  |
| 03 | Jennah Coffman    | g | 2-13   | 0-4    | 0-0    | 1   | 3    | 4   | 2  | 4  | 1 | 3  | 0   | 0   | 19  |
| 20 | Nevada Denton     | g | 1-6    | 1-5    | 0-0    | 0   | 1    | 1   | 0  | 3  | 1 | 1  | 1   | 1   | 19  |
| 22 | Mykala Flores     | g | 3-9    | 2-4    | 5-7    | 2   | 5    | 7   | 5  | 13 | 1 | 7  | 0   | 2   | 36  |
| 04 | Shelby Thrailkill |   | 0-0    | 0-0    | 0-0    | 0   | 1    | 1   | 1  | 0  | 1 | 1  | 0   | 0   | 11  |
| 10 | Chelseah Savage   |   | 3-10   | 3-9    | 1-2    | 0   | 2    | 2   | 2  | 10 | 2 | 3  | 0   | 0   | 18  |
| 11 | Jaidan Alley      |   | 1-2    | 1-2    | 0-2    | 0   | 0    | 0   | 0  | 3  | 0 | 0  | 0   | 0   | 8   |
| 23 | Janaya Hines      |   | 0-0    | 0-0    | 0-0    | 0   | 0    | 0   | 1  | 0  | 0 | 1  | 0   | 0   | 8   |
| 25 | Brittany Thompson |   | 0-1    | 0-0    | 2-2    | 0   | 0    | 0   | 2  | 2  | 0 | 1  | 0   | 0   | 9   |
| 30 | Jessica Fairley   |   | 0-1    | 0-1    | 0-0    | 0   | 2    | 2   | 0  | 0  | 1 | 1  | 0   | 0   | 11  |
| 44 | Ossyana Ozoani    |   | 1-2    | 0-0    | 2-2    | 1   | 2    | 3   | 1  | 4  | 0 | 0  | 2   | 0   | 19  |
|    | Team              |   |        |        |        | 4   | 1    | 5   |    |    |   |    |     |     |     |
|    | Totals            |   | 16-53  | 8-28   | 12-18  | 8   | 25   | 33  | 16 | 52 | 7 | 21 | 3   | 4   | 200 |

| Player              |   |  |  |   |   |  |   |  |  |   |   |  |  |  |
|---------------------|---|--|--|---|---|--|---|--|--|---|---|--|--|--|
|                     |   | FG-FGA   | FG-FGA   | FT-FTA  | Off   | Def  | Tot   | PF   | TP   | Α   | TO  | Blk  | Stl  | Min  |
| BUCKNER, Micayla    | f   | 6-8  | 0-0  | 0-2   | 3   | 4  | 7   | 4  | 12   | 0   | 1   | 1  | 0  | 19   |
| GOODHART, Grace     | g   | 4-9  | 1-4  | 0-1   | 0   | 5  | 5   | 2  | 9  | 4   | 1   | 0  | 0  | 29   |
| SMITH, Brittany     | g   | 2-5  | 2-2  | 2-2   | 0   | 1  | 1   | 2  | 8  | 1   | 1   | 0  | 2  | 23   |
| BRADLEY, Terriell   | g   | 8-13   | 1-4  | 1-2   | 2   | 4  | 6   | 3  | 18   | 6   | 4   | 0  | 1  | 29   |
| HOLMES, Lauren      | g   | 6-15   | 4-10   | 4-4   | 5   | 7  | 12  | 2  | 20   | 1   | 1   | 0  | 3  | 33   |
| HENDERSON, Adrianna |   | 0-1  | 0-0  | 0-0   | 0   | 1  | 1   | 1  | 0  | 0   | 1   | 1  | 1  | 9  |
| POLAND, Jada        |   | 4-6  | 0-1  | 0-0   | 1   | 3  | 4   | 1  | 8  | 0   | 2   | 2  | 1  | 17   |
| SHILLOW, Orianna    |   | 0-7  | 0-7  | 0-0   | 0   | 0  | 0   | 1  | 0  | 1   | 0   | 0  | 0  | 13   |
| TERRELL, Deja       |   | 0-2  | 0-1  | 3-4   | 2   | 1  | 3   | 1  | 3  | 0   | 1   | 1  | 0  | 11   |
| MIMS, Trena         |   | 4-6  | 0-0  | 0-0   | 2   | 3  | 5   | 4  | 8  | 2   | 2   | 0  | 0  | 17   |
| Team                |   |  |  |   | 2   | 2  | 4   |  |  |   |   |  |  |  |
| Totals              |   | 34-72  | 8-29   | 10-15   | 17  | 31   | 48  | 21   | 86   | 15  | 14  | 5  | 8  | 200  |
|                     |   | 40.0%<br>33.3%   | 3rd: 8-16<br>0-5   | 50.0%<br>0.0%   | 4th:  |  |   |  | Gam  | 8-2   | 29 :  |  |  | Deadball<br>ebounds  |
|                     | SMITH, Brittany BRADLEY, Terriell HOLMES, Lauren HENDERSON, Adrianna POLAND, Jada SHILLOW, Orianna TERRELL, Deja MIMS, Trena Team Totals -FG %: 11-19 57.9% 2nd: 8- | GOODHART, Grace 9 SMITH, Brittany 9 SMADLEY, Terriell 9 HOLMES, Lauren 9 HENDERSON, Adrianna POLAND, Jada SHILLOW, Orianna TERRELL, Deja MIMS, Trena Team Team Team  Tetar | GOODHART, Grace 9 4-9 SMITH, Brittany 9 2-5 BRADLEY, Terriell 9 6-15 HENDERSON, Adrianna POLAND, Jada 4-6 SHILLOW, Orianna 0-7 TERRELL, Deja 0-2 MIMS, Trena 4-6 Team Totals 34-72 | GOODHART, Grace g 4-9 1-4 SMITH, Brittany g 2-5 2-2 BRADLEY, Terriell g 8-13 1-4 HOLMES, Lauren g 6-15 4-10 HENDERSON, Adrianna POLAND, Jada 4-6 0-1 SHILLOW, Orianna 0-7 0-7 TERRELL, Deja 0-2 0-1 MIMS, Trena 4-6 0-0 Team Totals 34-72 8-29  -FG %: 11-19 57.9% 2nd: 8-20 4.0% 3rd: 8-16 0-5 G %: 4-8 50.0% 2nd: 8-20 4.0% 3rd: 8-16 0-5 | GOODHART, Grace 9 4-9 1-4 0-1 SMITH, Brittany 9 2-5 2-2 2-2 BRADLEY, Terriell 9 8-13 1-4 1-2 HOLMES, Lauren 9 6-15 4-10 4-4 HENDERSON, Adrianna 0-1 0-0 0-0 POLAND, Jada 4-6 0-1 0-0 SHILLOW, Orianna 0-7 0-7 0-0 TERRELL, Deja 0-2 0-1 3-4 MIMS, Trena 4-6 0-0 0-0 Team Totals 34-72 8-29 10-15 F6 %: 11-19 57.9% 2nd: 8-20 40.0% 3rd: 8-16 50.0% 0-5 0.0% | GOODHART, Grace 9 4-9 1-4 0-1 0 SMITH, Brittany 9 2-5 2-2 2-2 2-2 HOLMES, Lauren 9 6-15 4-10 4-4 5 HENDERSON, Adrianna 0-1 0-0 0-0 0 POLAND, Jada 4-6 0-1 0-0 1 SHILLOW, Orianna 0-7 0-7 0-0 1 SHILLOW, Granna 0-7 0-7 0-0 1 SHILLOW, Tenea 4-6 0-0 0-0 2 MIMS, Trena 4-6 0-0 0-0 2 Team 0-2 0-1 3-4 2 MIMS, Trena 4-6 0-0 0-0 2 Totals 34-72 8-29 10-15 17 F6 %: 11-19 57.9% 2nd: 8-20 4.0% 30:6 8-16 50.0% 4th: 3-6 %: 1-8 50.0% | GOODHART, Grace 9 4-9 1-4 0-1 0 5 SMITH, Brittany 9 2-5 2-2 2-2 0 1 BRADLEY, Ferriell 9 8-13 1-4 1-2 2 4 HOLMES, Lauren 9 6-15 4-10 4-4 5 7 HENDERSON, Adrianna 0-1 0-0 0-0 0 1 3 SHILLOW, Orianna 0-7 0-7 0-0 0 0 TERRELL, Deja 0-2 0-1 3-4 2 1 MIMS, Trena 4-6 0-0 0-0 2 3 Team 2 2 Totals 34-72 8-29 10-15 17 31 -FG %: 11-19 57.9% 2nd: 8-20 40.0% 3rd: 8-16 50.0% 401: 7-1 376 %: 4-8 50.0% 2nd: 8-20 40.0% 3rd: 8-16 50.0% 401: 7-1 376 %: 4-8 50.0% 2nd: 8-20 40.0% 3rd: 8-16 50.0% 401: 7-1 376 %: 4-8 50.0% 2nd: 8-20 40.0% 3rd: 8-16 50.0% 401: 7-1 376 %: 4-8 50.0% 2nd: 8-20 40.0% 3rd: 8-16 50.0% 401: 7-1 376 %: 4-8 50.0% 2nd: 8-20 40.0% 3rd: 8-16 50.0% 401: 7-1 376 %: 4-8 50.0% 2nd: 8-20 40.0% 3rd: 8-16 50.0% 401: 7-1 376 %: 4-8 50.0% 2nd: 8-20 40.0% 3rd: 8-16 50.0% 401: 7-1 | GOODHART, Grace 9 4-9 1-4 0-1 0 5 5 5 SMITH, Brittany 9 2-5 2-2 2-2 0 1 1 SMITH, Brittany 9 8-13 1-4 1-2 2 4 6 HOLMES, Lauren 9 6-15 4-10 4-4 5 7 12 HENDERSON, Adrianna 0-1 0-0 0-0 0 1 3 4 SMILLOW, Orianna 0-7 0-7 0-0 0 0 0 SMILLOW, ORIANNA, TERRELLI, Deja 0-2 0-1 3-4 2 1 3 MIMS, Trena 4-6 0-0 0-0 2 3 5 5 Team 0-2 2 4 MIMS, Trena 1-6 SMILLOW, ORIANNA 0-2 8-29 10-15 17 31 48 SMILLOW, ORIANNA 0-2 8-29 10-15 17 31 48 SMILLOW, ORIANNA 0-2 8-20 10-15 17 31 48 SMILLOW, ORIANNA 0-2 8-20 10-15 17 31 48 SMILLOW, ORIANNA 0-2 8-20 8-33.5% ORIANNA 0-5 0.0% MILLOW, ORIANNA | GOODHART, Grace 9 4-9 1-4 0-1 0 5 5 2 2 SMITH, Brittany 9 2-5 2-2 2-2 0 1 1 2 3 HOLMES, Lauren 9 6-15 4-10 4-4 5 7 12 2 4 6 3 HOLMES, Lauren 9 6-15 4-10 4-4 5 7 12 2 4 6 3 HOLMES, Lauren 9 1-10 0-0 0-0 0 1 1 1 1 POLAND, Jada 4-6 0-1 0-0 0 1 3 4 1 SHILLOW, Orianna 0-7 0-7 0-7 0-0 0 0 0 1 SHILLOW, Orianna 0-7 0-7 0-0 0 0 0 1 MIMS, Trena 4-6 0-0 0-0 2 3 5 5 4 MIMS, Trena 4-6 0-0 0-0 2 3 5 5 4 MIMS, Trena 4-6 0-0 0-0 2 3 5 5 4 MIMS, Trena 4-6 0-0 0-0 2 3 5 5 4 MIMS, Trena 4-6 0-0 0-0 2 3 5 5 4 MIMS, Trena 4-6 0-0 0-0 2 3 5 5 4 MIMS, Trena 4-6 0-0 0-0 2 3 5 5 4 MIMS, Trena 4-6 0-0 0-0 2 3 5 5 4 MIMS, Trena 4-6 0-0 0-0 2 3 5 5 4 MIMS, Trena 4-6 0-0 0-0 2 3 5 5 4 MIMS, Trena 4-6 0-0 0-0 2 3 5 5 5 2 2 5 MIMS, Trena 4-6 0-0 0-0 1 3 4 4 1 5 MIMS, Trena 4-6 0-0 0-0 1 3 4 4 1 5 MIMS, Trena 4-6 0-0 0-0 2 3 5 5 4 MIMS, Trena 4-6 0-0 0-0 2 3 5 5 4 MIMS, Trena 4-6 0-0 0-0 2 3 5 5 4 MIMS, Trena 4-6 0-0 0-0 2 3 5 5 4 MIMS, Trena 4-6 0-0 0-0 2 3 5 5 4 MIMS, Trena 4-6 0-0 0-0 0 0 0 1 3 4 4 1 1 1 1 1 1 1 1 1 1 1 1 1 1 1 1 | GOODHART, Grace 9 4-9 1-4 0-1 0 5 5 2 9 SMITH, Brittany 9 2-5 2-2 2-2 0 1 1 2 8 BRADLEY, Ferriell 9 8-13 1-4 1-2 2 4 6 3 18 HOLMES, Lauren 9 6-15 4-10 4-4 5 7 12 2 20 HENDERSON, Adrianna 0-1 0-0 0-0 0 1 1 1 1 0 POLAND, Jada 4-6 0-1 0-0 0 1 3 4 1 8 SHILLOW, Orianna 0-7 0-7 0-0 0 0 0 1 0 TERRELL, Deja 0-2 0-1 3-4 2 1 3 1 3 MIMS, Trena 4-6 0-0 0-0 2 3 5 4 8 Team 2 2 2 4  Totals 34-72 8-29 10-15 17 31 48 21 86 | GOODHART, Grace 9 4-9 1-4 0-1 0 5 5 2 9 4 8 9 1 1 1 1 1 1 1 1 1 1 1 1 1 1 1 1 1 1 | GOODHART, Grace 9 4-9 1-4 0-1 0 5 5 2 9 4 1 1 SMITH, Brittany 9 2-5 2-2 2-2 0 1 1 2 8 1 1 1 SMITH, Brittany 9 8-13 1-4 1-2 2 4 6 3 18 6 4 SMITH, Brittany 9 8-13 1-4 1-2 2 4 6 3 18 6 4 SMITH, Brittany 9 8-13 1-4 1-2 2 4 6 3 18 6 4 SMITH, Brittany 9 8-13 1-4 1-2 2 4 6 1 3 18 6 4 SMITH, BRADLEY, Ferriell 9 8-13 1-4 1-2 2 4 6 1 3 18 6 4 SMITH, BRADLEY, BRA | GOODHART, Grace 9 4-9 1-4 0-1 0 5 5 2 9 4 1 0 SMITH, Brittany 9 2-5 2-2 2-2 0 1 1 2 8 1 1 0 SMADLEY, Ferriell 9 8-13 1-4 1-2 2 4 6 3 18 6 4 0 HOLMES, Lauren 9 6-15 4-10 4-4 5 7 12 2 20 1 1 0 HENDERSON, Adrianna 0-1 0-0 0-0 0 1 1 1 1 0 0 1 1 0 0 1 1 0 0 0 1 1 0 1 0 0 1 1 0 0 0 1 1 0 1 0 1 1 0 1 0 1 0 1 0 1 0 1 1 0 1 0 1 0 1 1 0 1 0 1 0 1 1 0 1 0 1 1 0 1 0 1 1 0 1 0 1 1 0 1 1 0 1 0 1 | GOODHART, Grace 9 4-9 1-4 0-1 0 5 5 2 9 4 1 0 0 0 SMITH, Brittany 9 2-5 2-2 2-2 0 1 1 2 8 1 1 0 2 SMITH, Brittany 9 8-13 1-4 1-2 2 4 6 3 18 6 4 0 1 HOLMES, Lauren 9 6-15 4-10 4-4 5 7 12 2 20 1 1 0 3 HENDERSON, Adrianna 0-1 0-0 0-0 0 1 1 1 1 0 0 1 1 1 0 3 HENDERSON, Adrianna 0-1 0-0 0-0 0 1 1 1 1 0 0 1 1 1 0 3 HENDERSON, Adrianna 0-1 0-0 0-0 0 1 1 1 1 0 0 1 1 1 0 0 0 1 1 1 1 |

 Ist-F6 %:
 3-13
 23.1%
 2nd:
 3-13
 23.1%
 3rd:
 5-15
 33.3%
 4th:
 5-12
 41.7%
 Game:
 16-53
 30.2%
 Deadball

 3F6 %:
 2-8
 25.0%
 1-6
 16.7%
 3-9
 33.3%
 2-5
 40.0%
 8-28
 28.26
 Rebounds

 F T%:
 2-2
 100.0%
 7-11
 63.6%
 -2
 50.0%
 1-1
 100.0%
 1-1
 16.7%
 4

Officials: Shandra Twine, Marleah Vidal, Blanca Burns Technical fouls: MACU-None. North Texas-None. Attendance: 1007 2017-18 Season Opener

| Score by periods | 1st | 2nd | 3rd | 4th | Total |
|------------------|-----|-----|-----|-----|-------|
| MACU             | 10  | 14  | 15  | 13  | 52    |
| North Texas      | 28  | 21  | 18  | 19  | 86    |

Last FG - MACU 4th-01:01, NT 4th-02:18. Largest lead - MACU None, NT by 35 4th-03:18. MACU led for 00:00. NT led for 38:52. Game was tied for 00:50.

Score tied - 1 time. Lead changed - 0 times.

## **GAME 2**

Nov. 14, 2017 Denton, Texas North Texas 64, TAMIU 38

| Texas | А&М | Internation | onal 38 | • 0-3 |
|-------|-----|-------------|---------|-------|
|       |     |             |         | Total |

|     |                      |                | Total                   | 3-Ptr                   |                        | Ret  | ooun              | ds . |                      |      |            |      |                         |     |                           |
|-----|----------------------|----------------|-------------------------|-------------------------|------------------------|------|-------------------|------|----------------------|------|------------|------|-------------------------|-----|---------------------------|
| ##  | Player               |                | FG-FGA                  | FG-FGA                  | FT-FTA                 | Off  | Def               | Tot  | PF                   | TP   | Α          | TO   | Blk                     | Stl | Min                       |
| 11  | Julia Hanni          | f              | 0-3                     | 0-0                     | 2-4                    | 2    | 1                 | 3    | 4                    | 2    | 2          | 3    | 0                       | 0   | 25                        |
| 22  | Veshae A.Wilkinson   | f              | 3-8                     | 1-2                     | 1-2                    | 1    | 2                 | 3    | 2                    | 8    | 1          | 2    | 0                       | 3   | 25                        |
| 01  | Tantashea Giger      | g              | 3-10                    | 2-5                     | 0-0                    | 2    | 4                 | 6    | 3                    | 8    | 3          | 7    | 1                       | 0   | 34                        |
| 05  | Passionate Amukamara | g              | 2-8                     | 2-7                     | 2-2                    | 2    | 2                 | 4    | 4                    | 8    | 1          | 6    | 0                       | 0   | 28                        |
| 21  | Ashley Perez         | g              | 0-3                     | 0-2                     | 0-0                    | 0    | 5                 | 5    | 0                    | 0    | 1          | 0    | 0                       | 1   | 26                        |
| 02  | Dannia Gonzalez      |                | 2-3                     | 0-0                     | 2-2                    | 1    | 5                 | 6    | 3                    | 6    | 0          | 1    | 0                       | 0   | 13                        |
| 04  | Renee Contreras      |                | 0-2                     | 0-0                     | 0-0                    | 0    | 2                 | 2    | 0                    | 0    | 0          | 1    | 0                       | 1   | 12                        |
| 12  | LaShae Rolle         |                | 0-5                     | 0-0                     | 0-0                    | 1    | 1                 | 2    | 1                    | 0    | 0          | 4    | 0                       | 0   | 13                        |
| 30  | Jaden Gonzales       |                | 1-3                     | 1-3                     | 3-4                    | 0    | 1                 | 1    | 2                    | 6    | 0          | 2    | 0                       | 2   | 19                        |
| 32  | Vanessa Oyola        |                | 0-1                     | 0-1                     | 0-0                    | 0    | 0                 | 0    | 0                    | 0    | 1          | 0    | 0                       | 0   | 5                         |
|     | Team                 |                |                         |                         |                        | 4    | 0                 | 4    |                      |      |            | 1    |                         |     |                           |
|     | Totals               |                | 11-46                   | 6-20                    | 10-14                  | 13   | 23                | 36   | 19                   | 38   | 9          | 27   | 1                       | 7   | 200                       |
| 1st |                      | 11<br>-6<br>-6 | 18.2%<br>33.3%<br>66.7% | 3rd: 1-10<br>0-6<br>3-4 | 10.0%<br>0.0%<br>75.0% | 4th: | 2-1<br>1-4<br>3-4 | 2    | 8.2%<br>5.0%<br>5.0% | Game | 6-2<br>10- | 20 : | 23.9%<br>30.0%<br>71.4% | R   | Deadball<br>tebounds<br>2 |

| NO  | rtn Texas 64 • 2-0  |    |                |                  |               |      |             |       |      |     |              |    |               |     |                      |
|-----|---------------------|----|----------------|------------------|---------------|------|-------------|-------|------|-----|--------------|----|---------------|-----|----------------------|
|     |                     |    | Total          | 3-Ptr            |               | Ret  | ooun        | ıds į |      |     |              |    |               |     |                      |
| ##  | Player              |    | FG-FGA         | FG-FGA           | FT-FTA        | Off  | Def         | Tot   | PF   | TP  | Α            | TO | Blk           | Stl | Min                  |
| 34  | BUCKNER, Micayla    | f  | 9-11           | 0-0              | 2-5           | 2    | 7           | 9     | 1    | 20  | 0            | 2  | 3             | 2   | 30                   |
| 02  | GOODHART, Grace     | g  | 3-9            | 1-7              | 2-2           | 0    | 2           | 2     | 2    | 9   | 3            | 5  | 0             | 4   | 30                   |
| 23  | BRADLEY, Terriell   | g  | 4-14           | 0-1              | 0-0           | 3    | 0           | 3     | 4    | 8   | 2            | 0  | 0             | 1   | 19                   |
| 24  | MIMS, Trena         | g  | 4-10           | 0-1              | 0-1           | 0    | 3           | 3     | 3    | 8   | 2            | 2  | 0             | 2   | 33                   |
| 33  | HOLMES, Lauren      | g  | 4-8            | 0-3              | 0-0           | 3    | 2           | 5     | 2    | 8   | 1            | 2  | 0             | 4   | 29                   |
| 10  | HENDERSON, Adrianna |    | 1-3            | 0-1              | 1-2           | 1    | 2           | 3     | 1    | 3   | 0            | 1  | 0             | 0   | 13                   |
| 12  | POLAND, Jada        |    | 0-2            | 0-0              | 1-2           | 2    | 6           | 8     | 3    | 1   | 2            | 0  | 1             | 3   | 26                   |
| 13  | SHILLOW, Orianna    |    | 0-0            | 0-0              | 0-0           | 0    | 0           | 0     | 1    | 0   | 0            | 0  | 0             | 1   | 6                    |
| 21  | TERRELL, Deja       |    | 2-5            | 0-0              | 3-5           | 5    | 2           | 7     | 2    | 7   | 1            | 2  | 0             | 0   | 14                   |
|     | Team                |    |                |                  |               | 0    | 0           | 0     |      |     |              |    |               |     |                      |
|     | Totals              |    | 27-62          | 1-13             | 9-17          | 16   | 24          | 40    | 19   | 64  | 11           | 14 | 4             | 17  | 200                  |
| 1st |                     | -6 | 13.3%<br>16.7% | 3rd: 7-14<br>0-3 | 50.0%<br>0.0% | 4th: | 10-1<br>0-2 | 2 (   | 2.5% | Gam | e: 27-<br>1- | 13 | 43.5%<br>7.7% |     | Deadball<br>Rebounds |
|     | FT %: 1-3 33 3% 5   | -8 | 62.5%          | 1-3              | 33 3%         |      | 2-3         | 6/    | 5 7% |     | Q.           | 17 | 52 9%         |     |                      |

Officials: BILL LARANCE, METTA ROBERTS, ROCHELLE BENNETT Technical fouls: Texas A&M International-None. North Texas-None. Attendance: 807
FIRST TIME TAMI AND UNT HAVE PLAYED IN WBB

| Score by periods        | 1st | 2nd | 3rd | 4th | Total |
|-------------------------|-----|-----|-----|-----|-------|
| Texas A&M International | 15  | 10  | 5   | 8   | 38    |
| North Texas             | 17  | 10  | 15  | 22  | 64    |

Last FG - TAMI 4th-00:24, NT 4th-00:52. Largest lead - TAMI by 4 2nd-06:51, NT by 28 4th-00:52. TAMI led for 03:52. NT led for 31:46. Game was tied for 04:22.

| Points<br>TAMI<br>NT | In<br>Paint<br>2<br>44 | Off<br>T/O<br>5<br>24 | 2nd<br>Chance<br>5<br>12 | Fast<br>Break<br>5<br>10 | Bench<br>12<br>11 |
|----------------------|------------------------|-----------------------|--------------------------|--------------------------|-------------------|
|----------------------|------------------------|-----------------------|--------------------------|--------------------------|-------------------|

Score tied - 4 times. Lead changed - 8 times.

## **GAME 3**

Nov. 19, 2017 Denton, Texas K-State 55, North Texas 54

#### K-State 55 • 4-0

|     |                  |            | Total          | 3-Ptr            |        | Re  | boun         | ds  |      |     |             |    |                |     |          |
|-----|------------------|------------|----------------|------------------|--------|-----|--------------|-----|------|-----|-------------|----|----------------|-----|----------|
| ##  | Player           |            | FG-FGA         | FG-FGA           | FT-FTA | Off | Def          | Tot | PF   | TP  | Α           | TO | Blk            | Stl | Min      |
| 01  | Page, Kaylee     | f          | 3-8            | 1-4              | 4-5    | 1   | 2            | 3   | 0    | 11  | 1           | 0  | 1              | 0   | 32       |
| 11  | Williams, Peyton | f          | 2-8            | 1-2              | 4-5    | 1   | 6            | 7   | 2    | 9   | 0           | 3  | 2              | 0   | 31       |
| 10  | Goth, Kayla      | g          | 4-8            | 0-1              | 3-6    | 0   | 4            | 4   | 3    | 11  | 5           | 2  | 0              | 2   | 36       |
| 12  | Ranke, Rachel    | g          | 5-14           | 4-10             | 0-0    | 1   | 3            | 4   | 1    | 14  | 0           | 1  | 0              | 3   | 34       |
| 50  | Martin, Shaelyn  | g          | 1-5            | 0-0              | 0-0    | 1   | 2            | 3   | 2    | 2   | 3           | 3  | 1              | 2   | 33       |
| 02  | Goodrich, Cymone |            | 1-4            | 0-0              | 0-0    | 0   | 2            | 2   | 1    | 2   | 1           | 1  | 0              | 1   | 20       |
| 33  | Ray, Ashley      |            | 2-3            | 0-0              | 0-0    | 0   | 1            | 1   | 1    | 4   | 0           | 1  | 1              | 0   | 8        |
| 40  | Lakes, Mary      |            | 0-0            | 0-0              | 2-4    | 2   | 1            | 3   | 1    | 2   | 0           | 1  | 1              | 0   | 6        |
|     | Team             |            |                |                  |        | 1   | 5            | 6   |      |     |             |    |                |     |          |
|     | Totals           |            | 18-50          | 6-17             | 13-20  | 7   | 26           | 33  | 11   | 55  | 10          | 12 | 6              | 8   | 200      |
| 1st |                  | -13<br> -4 | 46.2%<br>25.0% | 3rd: 2-15<br>0-4 | 13.3%  | 4th | : 6-1<br>3-6 |     | 0.0% | Gam | e: 18<br>6- |    | 36.0%<br>35.3% |     | Deadball |

#### North Texas 54 ● 2-1

|    |                     |                | local                  | . J-FU                 |                        | . ver | Journ              | us . |                      |       |                 |      |                         |     |                          |
|----|---------------------|----------------|------------------------|------------------------|------------------------|-------|--------------------|------|----------------------|-------|-----------------|------|-------------------------|-----|--------------------------|
| ## | Player              |                | FG-FGA                 | FG-FGA                 | FT-FTA                 | Off   | Def                | Tot  | PF                   | TP    | Α               | TO   | Blk                     | Stl | Min                      |
| 34 | BUCKNER, Micayla    | f              | 3-10                   | 0-1                    | 0-0                    | 3     | 7                  | 10   | 1                    | 6     | 1               | 2    | 4                       | 0   | 34                       |
| 02 | GOODHART, Grace     | g              | 1-2                    | 1-2                    | 0-0                    | 0     | 0                  | 0    | 4                    | 3     | 0               | 1    | 0                       | 0   | 16                       |
| 23 | BRADLEY, Terriell   | g              | 6-12                   | 2-2                    | 1-2                    | 1     | 2                  | 3    | 2                    | 15    | 2               | 2    | 0                       | 3   | 39                       |
| 24 | MIMS, Trena         | g              | 5-11                   | 1-1                    | 0-0                    | 1     | 1                  | 2    | 4                    | 11    | 4               | 2    | 0                       | 0   | 30                       |
| 33 | HOLMES, Lauren      | g              | 3-9                    | 2-7                    | 0-0                    | 1     | 6                  | 7    | 4                    | 8     | 0               | 1    | 1                       | 2   | 25                       |
| 10 | HENDERSON, Adrianna |                | 2-5                    | 1-2                    | 0-0                    | 0     | 1                  | 1    | 5                    | 5     | 1               | 3    | 0                       | 1   | 20                       |
| 12 | POLAND, Jada        |                | 1-2                    | 0-0                    | 0-0                    | 0     | 8                  | 8    | 3                    | 2     | 0               | 1    | 0                       | 0   | 22                       |
| 21 | TERRELL, Deja       |                | 2-4                    | 0-2                    | 0-0                    | 0     | 2                  | 2    | 1                    | 4     | 0               | 2    | 1                       | 1   | 14                       |
|    | Team                |                |                        |                        |                        | 1     | 2                  | 3    |                      |       |                 | 1    |                         |     |                          |
|    | Totals              |                | 23-55                  | 7-17                   | 1-2                    | 7     | 29                 | 36   | 24                   | 54    | 8               | 15   | 6                       | 7   | 200                      |
|    |                     | 17<br>-4<br>-0 | 41.2%<br>50.0%<br>0.0% | 3rd: 4-9<br>1-3<br>0-0 | 44.4%<br>33.3%<br>0.0% | 4th:  | 6-1:<br>3-6<br>0-0 | 50   | 0.0%<br>0.0%<br>0.0% | Game: | 23<br>7-:<br>1- | 17 4 | 11.8%<br>11.2%<br>50.0% |     | Deadball<br>Rebound<br>0 |

Officials: Scott Yarbrough, Travis Jones, Michelle Kramer Technical fouls: K-State-None. North Texas-None. Attendance: 1172

| Score by periods | 1st | 2nd | 3rd | 4th | Total |
|------------------|-----|-----|-----|-----|-------|
| K-State          | 11  | 17  | 8   | 19  | 55    |
| North Texas      | 14  | 16  | 9   | 15  | 54    |

Last FG - K-STATE 4th-01:03, NT 4th-00:28. Largest lead - K-STATE by 6 1st-07:34, NT by 11 2nd-05:45. K-STATE led for 05:35. NT led for 29:13. Game was tied for 05:12.

## **GAME 4**

Nov. 23, 2017 Daytona Beach, Florida North Texas 50, Coastal Carolina 34

| No | rth Texas 50        |                |                         |                         |                        |     |                     |     |              |     |             |      |                         |     |                     |
|----|---------------------|----------------|-------------------------|-------------------------|------------------------|-----|---------------------|-----|--------------|-----|-------------|------|-------------------------|-----|---------------------|
|    |                     |                | Total                   | 3-Ptr                   |                        | Re  | bour                | ids |              |     |             |      |                         |     |                     |
| ## | Player              |                | FG-FGA                  | FG-FGA                  | FT-FTA                 | Off | Def                 | Tot | PF           | TP  | Α           | TO   | Blk                     | Stl | Min                 |
| 02 | GOODHART, Grace     | *              | 4-11                    | 2-6                     | 0-0                    | 0   | 1                   | 1   | 2            | 10  | 3           | 0    | 0                       | 5   | 32                  |
| 23 | BRADLEY, Terriell   | *              | 7-13                    | 2-2                     | 4-5                    | 0   | 2                   | 2   | 0            | 20  | 2           | 2    | 0                       | 1   | 35                  |
| 24 | MIMS, Trena         | *              | 3-10                    | 0-1                     | 1-1                    | 4   | 2                   | 6   | 2            | 7   | 2           | 0    | 0                       | 0   | 27                  |
| 33 | HOLMES, Lauren      | *              | 1-6                     | 0-2                     | 0-0                    | 4   | 2                   | 6   | 3            | 2   | 0           | 2    | 1                       | 1   | 19                  |
| 34 | BUCKNER, Micayla    | *              | 1-3                     | 0-0                     | 0-2                    | 4   | 2                   | 6   | 3            | 2   | 0           | 1    | 1                       | 1   | 21                  |
| 03 | SMITH, Brittany     |                | 1-6                     | 0-2                     | 0-0                    | 0   | 1                   | 1   | 1            | 2   | 4           | 5    | 0                       | 2   |                     |
| 10 | HENDERSON, Adrianna |                | 0-0                     | 0-0                     | 0-0                    | 0   | 1                   | 1   | 1            | 0   | 1           | 2    | 0                       | 0   | 5                   |
| 12 | POLAND, Jada        |                | 1-2                     | 0-0                     | 0-0                    | 0   | 1                   | 1   | 1            | 2   | 0           | 2    | 1                       | 3   | 19                  |
| 21 | TERRELL, Deja       |                | 2-7                     | 1-2                     | 0-2                    | 2   | 3                   | 5   | 2            | 5   | 1           | 1    | 2                       | 0   | 19                  |
|    | Team                |                |                         |                         |                        | 0   | 2                   | 2   |              |     |             |      |                         |     |                     |
|    | Totals              |                | 20-58                   | 5-15                    | 5-10                   | 14  | 17                  | 31  | 15           | 50  | 13          | 15   | 5                       | 13  | 200                 |
|    |                     | 15<br>-5<br>-6 | 33.3%<br>40.0%<br>66.7% | 3rd: 5-15<br>1-2<br>0-0 | 33.3%<br>50.0%<br>0.0% | 4th | : 5-1<br>2-5<br>0-0 | 41  | 5.7%<br>0.0% | Gam | e: 20<br>5- | 15   | 34.5%<br>33.3%<br>50.0% |     | Deadball<br>Rebound |
| со | ASTAL CAROLINA 34   | -0             | 00.7%                   | 0-0                     | 0.0%                   |     | 0-0                 | , , | J.U%         |     | 5           | 10 : | ou.U%                   |     | 3                   |

|    |                   |   | Total  | 3-Ptr  |        | Rel | ooun | ıds . |    |    |   |     |     |     |     |
|----|-------------------|---|--------|--------|--------|-----|------|-------|----|----|---|-----|-----|-----|-----|
| ## | Player            |   | FG-FGA | FG-FGA | FT-FTA | Off | Def  | Tot   | PF | TP | Α | TO  | Blk | Stl | Min |
| 02 | Blanding, Breelyn | * | 1-2    | 0-1    | 0-0    | 0   | 0    | 0     | 0  | 2  | 1 | 4   | 0   | 1   | 17  |
| 10 | Adams, Jas        | * | 5-16   | 0-5    | 2-2    | 3   | 5    | 8     | 3  | 12 | 1 | 3   | 0   | 0   | 39  |
| 30 | Hamilton, Naheria | * | 2-6    | 0-0    | 3-4    | 4   | 6    | 10    | 1  | 7  | 0 | 3   | 2   | 0   | 37  |
| 32 | Williams, DJ      | * | 2-5    | 0-0    | 1-2    | 0   | 4    | 4     | 2  | 5  | 0 | 5   | 0   | 4   | 24  |
| 54 | Davis, Alise      | * | 0-1    | 0-0    | 1-2    | 2   | 3    | 5     | 3  | 1  | 0 | 2   | 0   | 0   | 18  |
| 01 | Visone, Mery      |   | 2-6    | 1-2    | 2-2    | 1   | 3    | 4     | 1  | 7  | 4 | 3   | 0   | 2   | 23  |
| 14 | West, Kaylin      |   | 0-5    | 0-1    | 0-0    | 0   | 2    | 2     | 2  | 0  | 1 | 1   | 0   | 1   | 19  |
| 20 | Camp, Janae       |   | 0-1    | 0-0    | 0-0    | 2   | 2    | 4     | 2  | 0  | 0 | 7   | 0   | 0   | 21  |
| 40 | Williams, Jamie   |   | 0-1    | 0-0    | 0-0    | 0   | 0    | 0     | 0  | 0  | 0 | 0   | 0   | 0   | 2   |
|    | Team              |   |        |        |        | 4   | - 1  | 5     |    |    |   | - 1 |     |     |     |

Totals 12-43 1-9 9-12 16 26 42 14 34 7 29 2 8 200 

1st - FG % 3-11 27.3% 2nd: 3-11 27.3% 37d: 4-12 33.3% 4th: 2-9 22.2% Game: 12-4 27.9% Deadball FT %: 2-2 100.0 0-0 0.0% 5-8 62.5% 2-2 200.0 9-12 75.0% 1

Officials: MARK BERGER/ BRYAN NICHOLS/ CHAD TUCKER Technical fouls: North Texas-None. COASTAL CAROLINA-None. Attendance:

| Score by periods | 1st | 2nd | 3rd | 4th | Total |
|------------------|-----|-----|-----|-----|-------|
| North Texas      | 11  | 16  | 11  | 12  | 50    |
| COASTAL CAROLINA | 8   | 7   | 13  | 6   | 34    |

Last FG - NT 4th-01:20, COASTAL 4th-06:43. Largest lead - NT by 16 4th-01:20, COASTAL None. NT led for 31:46. COASTAL led for 00:00. Game was tied for 08:14.

|        | In    | Off | 2nd   | Fast  |       |
|--------|-------|-----|-------|-------|-------|
| Points | Paint | T/O | Chanc | Break | Bench |
| NT     | 20    | 36  | 11    | 0     | 9     |
| COASTA | 12    | 8   | 9     | 0     | 7     |
|        |       |     |       |       |       |

Score tied - 1 time. Lead changed - 0 times.

## **GAME 5**

Nov. 24, 2017 Daytona Beach, Florida North Texas 63, Detroit Mercy 57

### **DETROIT 57 • 0-5**

|    |                   |   | Total  | 3-Ptr  |        | Rel | boun | ds . |    |    |   |    |     |     |     |
|----|-------------------|---|--------|--------|--------|-----|------|------|----|----|---|----|-----|-----|-----|
| ## | Player            |   | FG-FGA | FG-FGA | FT-FTA | Off | Def  | Tot  | PF | TP | Α | TO | Blk | Stl | Min |
| 02 | BROWN, Kayla      | * | 2-7    | 1-2    | 2-4    | 0   | 1    | 1    | 1  | 7  | 1 | 2  | 0   | 0   | 19  |
| 05 | MARINKOVIC, Anja  | * | 5-11   | 4-7    | 2-4    | 1   | 1    | 2    | 3  | 16 | 0 | 2  | 0   | 1   | 24  |
| 11 | TOBEL, Lexey      | * | 1-4    | 0-3    | 0-0    | 1   | 6    | 7    | 4  | 2  | 0 | 2  | 0   | 0   | 21  |
| 20 |                   | * | 0-5    | 0-4    | 1-2    | 1   | 8    | 9    | 3  | 1  | 2 | 2  | 0   | 1   | 37  |
| 23 | COHEN, Brianne    | * | 4-9    | 1-2    | 12-13  | 2   | 4    | 6    | 4  | 21 | 2 | 6  | 1   | 1   | 29  |
| 01 | MILLER, Ashley    |   | 1-3    | 0-0    | 0-0    | 3   | 1    | 4    | 3  | 2  | 0 | 1  | 1   | 0   | 11  |
| 03 | RISTOVSKI, Lola   |   | 0-2    | 0-2    | 0-0    | 0   | 1    | 1    | 2  | 0  | 2 | 1  | 0   | 0   | 13  |
| 10 | JACKSON, Brittney |   | 2-3    | 1-1    | 1-4    | 0   | 3    | 3    | 2  | 6  | 0 | 2  | 0   | 0   | 26  |
| 22 | OATIS, Zoey       |   | 1-1    | 0-0    | 0-2    | 0   | 2    | 2    | 3  | 2  | 0 | 2  | 0   | 0   | 20  |
|    | Team              |   |        |        |        | 3   | 3    | 6    |    |    |   |    |     |     |     |
|    | Totals            |   | 16-45  | 7-21   | 18-29  | 11  | 30   | 41   | 25 | 57 | 7 | 20 | 2   | 3   | 200 |
|    |                   |   |        |        |        |     |      |      |    |    |   |    |     |     |     |

 1st - FG % 3-11
 27.3%
 2nd: 7-14
 50.0%
 3rd: 3-12
 25.0%
 4th: 3-8
 37.5%
 Game: 16-4
 35.6%
 Deadball

 366 %: 1-6
 16.7%
 3-5
 60.0%
 1-7
 14.3%
 2-3
 66.7%
 7-21
 33.3%
 Rebound

 FT %: 6-9
 66.7%
 1-4
 25.0%
 2-4
 50.0%
 9-12
 75.0%
 18-2
 62.1%
 5

#### North Texas 63 ● 4-1

|    |                     |   | Total  | 3-Ptr  |        | Re  | boun | ds  |    |    |   |    |     |     |     |
|----|---------------------|---|--------|--------|--------|-----|------|-----|----|----|---|----|-----|-----|-----|
| ## | Player              |   | FG-FGA | FG-FGA | FT-FTA | Off | Def  | Tot | PF | TP | Α | TO | Blk | Stl | Min |
| 02 | GOODHART, Grace     | * | 2-6    | 1-4    | 0-0    | 0   | 3    | 3   | 0  | 5  | 0 | 0  | 0   | 0   | 10  |
| 23 | BRADLEY, Terriell   | * | 6-12   | 0-2    | 10-11  | 1   | 7    | 8   | 3  | 22 | 0 | 2  | 0   | 3   | 38  |
| 24 | MIMS, Trena         | * | 0-4    | 0-2    | 2-2    | 0   | 2    | 2   | 3  | 2  | 0 | 0  | 0   | 0   | 24  |
| 33 | HOLMES, Lauren      | * | 7-14   | 3-7    | 2-2    | 2   | 2    | 4   | 2  | 19 | 1 | 1  | 0   | 3   | 34  |
| 34 | BUCKNER, Micayla    | * | 1-5    | 0-0    | 0-0    | 0   | 3    | 3   | 4  | 2  | 0 | 2  | 0   | 0   | 20  |
| 03 | SMITH, Brittany     |   | 0-4    | 0-0    | 4-6    | 1   | 1    | 2   | 5  | 4  | 6 | 1  | 1   | 1   | 29  |
| 10 | HENDERSON, Adrianna |   | 4-11   | 0-2    | 1-1    | 2   | 2    | 4   | 3  | 9  | 0 | 2  | 0   | 1   | 22  |
| 12 | POLAND, Jada        |   | 0-4    | 0-0    | 0-2    | 3   | 1    | 4   | 4  | 0  | 0 | 2  | 0   | 0   | 16  |
| 13 | SHILLOW, Orianna    |   | 0-0    | 0-0    | 0-0    | 0   | 0    | 0   | 0  | 0  | 0 | 0  | 0   | 0   | 0+  |
| 21 | TERRELL, Deja       |   | 0-3    | 0-0    | 0-0    | 4   | 0    | 4   | 3  | 0  | 0 | 1  | 1   | 1   | 7   |
|    | Team                |   |        |        |        | 3   | 3    | 6   |    |    |   |    |     |     |     |
|    | Totals              |   | 20-63  | 4-17   | 19-24  | 16  | 24   | 40  | 27 | 63 | 7 | 11 | 2   | 9   | 200 |
|    |                     |   |        |        |        |     |      |     |    |    |   |    |     |     |     |

1st - FG % 4-17 23.5% 2nd: 8-19 42.1% 3nd: 3-13 23.1% 4th: 5-14 35.7% Game: 20-6 31.7% Deadball 3rG %: 1-4 25.0% 2-5 40.0% 0-4 0.0% 1-4 25.0% 4-17 23.5% Rebound FT %: 4-5 80.0% 3-3 100.0 8-8 100.0 4-8 50.0% 19-2 79.2% 2

Officials: MARK BERGER/ BRYAN NICHOLS/ CALVIN GARTH Technical fouls: DETROIT-None. North Texas-None. Attendance: 175

| Score by periods | 1st | 2nd | 3rd | 4th | Total |
|------------------|-----|-----|-----|-----|-------|
| DETROIT          | 13  | 18  | 9   | 17  | 57    |
| North Texas      | 13  | 21  | 14  | 15  | 63    |
|                  |     |     |     |     |       |

Last FG - UDM 4th-01:03, NT 4th-01:15. Largest lead - UDM by 4 1st-04:06, NT by 12 4th-08:44. UDM led for 07:33. NT led for 29:09. Game was tied for 03:18. 14 16 12 0 10 18 14 15 0 13

Score tied - 4 times. Lead changed - 7 times.

## GAME 6

Nov. 29, 2017 Denton, Texas North Texas 47, SMU 40

#### SMU 40 • 3-5

|    |                    |   | Total  | 3-Ptr  |        | Rel | bour | ıds |    |    |   |    |     |     |     |
|----|--------------------|---|--------|--------|--------|-----|------|-----|----|----|---|----|-----|-----|-----|
| ## | Player             |   | FG-FGA | FG-FGA | FT-FTA | Off | Def  | Tot | PF | TP | Α | TO | Blk | Stl | Min |
| 13 | BRADSHAW, Klara    | f | 2-6    | 0-0    | 2-2    | 0   | 2    | 2   | 1  | 6  | 0 | 2  | 3   | 0   | 21  |
| 00 | PERRY, Kiara       | g | 0-5    | 0-1    | 3-6    | 2   | 6    | 8   | 2  | 3  | 3 | 4  | 0   | 1   | 35  |
| 02 | WHITFIELD, Ariana  | g | 1-5    | 1-3    | 0-0    | 3   | 2    | 5   | 1  | 3  | 0 | 2  | 1   | 2   | 31  |
| 03 | ADAMS, McKenzie    | g | 5-16   | 0-1    | 5-6    | 0   | 3    | 3   | 4  | 15 | 0 | 5  | 0   | 4   | 37  |
| 04 | REESE, Mikayla     | g | 0-3    | 0-1    | 0-0    | 0   | 0    | 0   | 4  | 0  | 0 | 3  | 0   | 1   | 15  |
| 12 | SMITH, Morgan      |   | 0-1    | 0-1    | 0-0    | 0   | 0    | 0   | 0  | 0  | 0 | 1  | 0   | 0   | 3   |
| 15 | COLLINS, Stephanie |   | 3-4    | 0-0    | 0-1    | 3   | 7    | 10  | 1  | 6  | 0 | 2  | 0   | 0   | 19  |
| 20 | THOMAS, Dai'ja     |   | 2-4    | 0-0    | 3-5    | 4   | 6    | 10  | 2  | 7  | 2 | 1  | 0   | 1   | 30  |
| 33 | CASH, Johnasia     |   | 0-1    | 0-0    | 0-0    | 0   | 3    | 3   | 2  | 0  | 0 | 3  | 0   | 1   | 9   |
|    | Team               |   |        |        |        | 1   | 1    | 2   |    |    |   | 1  |     |     |     |
|    | Totals             |   | 13-45  | 1-7    | 13-20  | 13  | 30   | 43  | 17 | 40 | 5 | 24 | 4   | 10  | 200 |
|    |                    |   | 24 201 |        |        |     |      |     |    |    |   |    |     |     |     |

### 1st - FG % 2-9 22.2% 2nd: 5-16 31.3% 3rd: 1-8 12.5% 4th: 5-12 41.7% Game: 13-4 28.9% Deadball 3FG %: 0-2 0.0% 1-3 33.3% 0-0 0.0% 0-2 0.0% 1-7 14.3% Rebound FT %: 1-2 50.0% 0-2 0.0% 9-12 75.0% 3-4 75.0% 5-5.0% 4

### North Texas 47 ● 5-1

|    |                     |   | Total  | J-FU   |        |     | Douil | us . |    |    |   |    |     |     |     |
|----|---------------------|---|--------|--------|--------|-----|-------|------|----|----|---|----|-----|-----|-----|
| ## | Player              |   | FG-FGA | FG-FGA | FT-FTA | Off | Def   | Tot  | PF | TP | Α | TO | Blk | Stl | Min |
| 34 | BUCKNER, Micayla    | f | 5-9    | 0-0    | 0-2    | 0   | 11    | 11   | 4  | 10 | 0 | 0  | 0   | 0   | 32  |
| 03 | SMITH, Brittany     | g | 3-5    | 1-2    | 2-2    | 0   | 4     | 4    | 2  | 9  | 1 | 4  | 0   | 0   | 30  |
| 23 | BRADLEY, Terriell   | g | 3-14   | 0-5    | 5-5    | 3   | 2     | 5    | 3  | 11 | 1 | 1  | 0   | 1   | 37  |
| 24 | MIMS, Trena         | g | 2-5    | 0-0    | 0-2    | 3   | 1     | 4    | 1  | 4  | 4 | 2  | 0   | 2   | 29  |
| 33 | HOLMES, Lauren      | g | 1-13   | 1-9    | 0-0    | 0   | 0     | 0    | 1  | 3  | 1 | 0  | 1   | 1   | 37  |
| 02 | GOODHART, Grace     |   | 2-2    | 1-1    | 0-0    | 0   | 0     | 0    | 2  | 5  | 0 | 2  | 1   | 0   | 10  |
| 10 | HENDERSON, Adrianna |   | 1-3    | 1-3    | 0-0    | 0   | 1     | 1    | 0  | 3  | 0 | 1  | 0   | 1   | 7   |
| 12 | POLAND, Jada        |   | 0-2    | 0-0    | 0-0    | 1   | 2     | 3    | 2  | 0  | 0 | 1  | 0   | 0   | 12  |
| 21 | TERRELL, Deja       |   | 1-3    | 0-1    | 0-1    | 0   | 0     | 0    | 3  | 2  | 0 | 0  | 0   | 0   | 6   |
|    | Team                |   |        |        |        | 4   | 1     | 5    |    |    |   | 1  |     |     |     |
|    | Totals              |   | 18-56  | 4-21   | 7-12   | 11  | 22    | 33   | 18 | 47 | 7 | 12 | 2   | 5   | 200 |
|    |                     |   |        |        |        |     |       |      |    |    |   |    |     |     |     |

Officials: Scott Yarbrough, Brian Hall, Metta Roberts Technical fouls: SMU-None. North Texas-None. Attendance: 3243

| Score by periods | 1st | 2nd | 3rd | 4th | Total |
|------------------|-----|-----|-----|-----|-------|
| SMU              | 5   | 11  | 11  | 13  | 40    |
| North Texas      | 11  | 12  | 6   | 18  | 47    |

Last FG - SMU 4th-02:11, NT 4th-02:43. Largest lead - SMU None, NT by 9 1st-05:44. SMU led for 00:00. NT led for 37:19. Game was tied for 02:40.

|        | In    | Off | 2nd   | Fast  |       |
|--------|-------|-----|-------|-------|-------|
| Points | Paint | T/O | Chanc | Break | Bench |
| SMU    | 16    | 8   | 9     | 3     | 13    |
| NT     | 16    | 17  | 7     | 2     | 10    |
|        |       |     |       |       |       |

Score tied - 1 time. Lead changed - 0 times.

Dec. 2, 2017 Denton, Texas North Texas 66, Tulsa 43

|    |                     | Total  | 3-Ptr  |        | Rel | boun | ds  |    |    |   |    |     |     |     |
|----|---------------------|--------|--------|--------|-----|------|-----|----|----|---|----|-----|-----|-----|
| ## | Player              | FG-FGA | FG-FGA | FT-FTA | Off | Def  | Tot | PF | TP | Α | TO | Blk | Stl | Min |
| 00 | ELLIOTT, Kendrian f | 2-4    | 0-0    | 2-4    | 2   | 3    | 5   | 3  | 6  | 0 | 3  | 1   | 0   | 16  |
| 02 | PEREZ, Tatyana g    | 3-9    | 2-3    | 0-0    | 1   | 2    | 3   | 0  | 8  | 0 | 3  | 0   | 1   | 28  |
| 03 | WAKEFIELD, Erika g  | 0-7    | 0-0    | 0-0    | 4   | 0    | 4   | 3  | 0  | 1 | 0  | 0   | 1   | 25  |
| 10 | GAULDEN, Alexis g   | 2-3    | 1-2    | 4-6    | 0   | 2    | 2   | 5  | 9  | 1 | 6  | 0   | 1   | 30  |
| 21 | LESCAY, Rebecca g   | 2-5    | 0-0    | 0-0    | 1   | 2    | 3   | 2  | 4  | 0 | 2  | 0   | 1   | 27  |
| 04 | RICHARDS, Addison   | 0-2    | 0-2    | 0-0    | 0   | 0    | 0   | 2  | 0  | 0 | 0  | 0   | 0   | 9   |
| 05 | BUTLER, Jasmine     | 0-1    | 0-0    | 5-6    | 2   | 0    | 2   | 0  | 5  | 1 | 0  | 0   | 0   | 6   |
| 22 | BRADY, Morgan       | 0-2    | 0-1    | 0-0    | 0   | 1    | 1   | 3  | 0  | 0 | 1  | 0   | 0   | 20  |
| 25 | SCALES, Tyjae'      | 0-0    | 0-0    | 1-2    | 0   | 0    | 0   | 1  | 1  | 0 | 0  | 0   | 0   | 8   |
| 30 | VORNES, Krystan     | 0-4    | 0-0    | 5-6    | 3   | 5    | 8   | 3  | 5  | 0 | 1  | 0   | 0   | 15  |
| 33 | POLK, Crystal       | 2-7    | 0-0    | 1-2    | 0   | 1    | 1   | 1  | 5  | 1 | 1  | 0   | 0   | 16  |
|    | Team                |        |        |        | 2   | 4    | 6   |    |    |   | 1  |     |     |     |
|    | Totals              | 11-44  | 3-8    | 18-26  | 15  | 20   | 35  | 23 | 43 | 4 | 18 | 1   | 4   | 200 |

#### North Texas 66 ● 6-1

|    |                     |                | Total                   | 3-Ptr                   |                         | Rel  | boun               | ıds |                      |     |                    |      |                         |     |                          |
|----|---------------------|----------------|-------------------------|-------------------------|-------------------------|------|--------------------|-----|----------------------|-----|--------------------|------|-------------------------|-----|--------------------------|
| ## | Player              |                | FG-FGA                  | FG-FGA                  | FT-FTA                  | Off  | Def                | Tot | PF                   | TP  | Α                  | TO   | Blk                     | Stl | Min                      |
| 34 | BUCKNER, Micayla    | f              | 2-5                     | 0-0                     | 2-2                     | 2    | 2                  | 4   | 4                    | 6   | 0                  | 2    | 1                       | 0   | 18                       |
| 03 | SMITH, Brittany     | g              | 2-4                     | 1-2                     | 1-2                     | 0    | 2                  | 2   | 3                    | 6   | 3                  | 2    | 0                       | 1   | 26                       |
| 23 | BRADLEY, Terriell   | g              | 8-13                    | 3-5                     | 4-5                     | 2    | 2                  | 4   | 2                    | 23  | 3                  | 2    | 1                       | 0   | 30                       |
| 24 | MIMS, Trena         | g              | 5-8                     | 0-0                     | 5-9                     | 1    | 1                  | 2   | 4                    | 15  | 1                  | 0    | 0                       | 1   | 34                       |
| 33 | HOLMES, Lauren      | g              | 4-18                    | 3-12                    | 0-0                     | 3    | 4                  | 7   | 1                    | 11  | 0                  | 1    | 2                       | 2   | 30                       |
| 02 | GOODHART, Grace     |                | 0-3                     | 0-2                     | 0-0                     | 0    | 3                  | 3   | 1                    | 0   | 2                  | 1    | 0                       | 1   | 20                       |
| 10 | HENDERSON, Adrianna |                | 0-1                     | 0-1                     | 1-2                     | 3    | 2                  | 5   | 2                    | 1   | 1                  | 1    | 0                       | 0   | 15                       |
| 12 | POLAND, Jada        |                | 0-1                     | 0-0                     | 1-2                     | 1    | 3                  | 4   | 3                    | 1   | 0                  | 2    | 0                       | 0   | 13                       |
| 13 | SHILLOW, Orianna    |                | 0-1                     | 0-1                     | 0-0                     | 0    | 0                  | 0   | 0                    | 0   | 0                  | 0    | 0                       | 0   | 2                        |
| 21 | TERRELL, Deja       |                | 1-1                     | 0-0                     | 1-2                     | 2    | 2                  | 4   | 4                    | 3   | 0                  | 1    | 0                       | 0   | 12                       |
|    | Team                |                |                         |                         |                         | 4    | 3                  | 7   |                      |     |                    |      |                         |     |                          |
| _  | Totals              |                | 22-55                   | 7-23                    | 15-24                   | 18   | 24                 | 42  | 24                   | 66  | 10                 | 12   | 4                       | 5   | 200                      |
|    |                     | 13<br>-7<br>-9 | 38.5%<br>28.6%<br>44.4% | 3rd: 4-16<br>2-7<br>3-4 | 25.0%<br>28.6%<br>75.0% | 4th: | 8-1-<br>0-4<br>6-7 | . ( | 7.1%<br>0.0%<br>5.7% | Gam | e: 22<br>7-:<br>15 | 23 3 | 10.0%<br>30.4%<br>52.5% |     | Deadball<br>Rebound<br>4 |

Officials: Brian Garland, Bill Larance, Chaney Muench Technical fouls: Tulsa-None. North Texas-None. Attendance: 1181 LAST TIME THESE SCHOOLS MET WAS DEC. 3, 2017 TULSA IS 7-0 ALL-TIME vs. UNT UNT'S LEADING SCORER IS TERRIELL BRADLEY TULSA'S LEADING SCORER IS SHUG DICKSON

| Score by periods | 1st | 2nd | 3rd | 4th | Total |
|------------------|-----|-----|-----|-----|-------|
| Tulsa            | 12  | 10  | 10  | 11  | 43    |
| North Texas      | 15  | 16  | 13  | 22  | 66    |

Last FG - TLS 4th-05:29, NT 4th-01:39. Largest lead - TLS by 4 1st-03:59, NT by 23 4th-00:57. TLS led for 05:59. NT led for 32:38. Game was tied for 01:18.

## **GAME 8**

Dec. 5, 2017 Bloomington, Indiana Indiana 68, North Texas 63

|    | rth Texas 63 • 6-2  |   | Total | 3-Ptr  |        | Rei | ooun | ds |    |    |   |    |     |     |     |
|----|---------------------|---|-------|--------|--------|-----|------|----|----|----|---|----|-----|-----|-----|
| ## | Player              |   |       | FG-FGA | FT-FTA |     | Def  |    | PF | TP | Α | то | Blk | Stl | Min |
| 34 | BUCKNER, Micayla    | f | 1-1   | 0-0    | 0-0    | 0   | 2    | 2  | 2  | 2  | 0 | 1  | 1   | 0   | 20  |
| 03 | SMITH, Brittany     | g | 3-5   | 1-1    | 0-0    | 0   | 1    | 1  | 4  | 7  | 0 | 2  | 0   | 2   | 28  |
| 23 | BRADLEY, Terriell   | g | 9-24  | 0-4    | 4-4    | 3   | 7    | 10 | 4  | 22 | 1 | 6  | 0   | 2   | 37  |
| 24 | MIMS, Trena         | g | 3-7   | 0-0    | 3-6    | 0   | 1    | 1  | 2  | 9  | 4 | 3  | 0   | 1   | 40  |
| 33 | HOLMES, Lauren      | g | 4-8   | 1-3    | 2-3    | 1   | 0    | 1  | 3  | 11 | 0 | 1  | 0   | 3   | 24  |
| 02 | GOODHART, Grace     |   | 0-3   | 0-2    | 0-0    | 0   | 1    | 1  | 3  | 0  | 1 | 0  | 0   | 1   | 14  |
| 10 | HENDERSON, Adrianna |   | 2-2   | 1-1    | 2-2    | 0   | 1    | 1  | 2  | 7  | 1 | 2  | 0   | 1   | 16  |
| 12 | POLAND, Jada        |   | 0-1   | 0-0    | 1-2    | 1   | 3    | 4  | 2  | 1  | 1 | 0  | 0   | 0   | 6   |
| 21 | TERRELL, Deja       |   | 2-4   | 0-0    | 0-0    | 2   | 3    | 5  | 3  | 4  | 0 | 1  | 1   | 0   | 15  |
|    | Team                |   |       |        |        | 0   | 1    | 1  |    |    |   |    |     |     |     |
|    | Totals              |   | 24-55 | 3-11   | 12-17  | 7   | 20   | 27 | 25 | 63 | 8 | 16 | 2   | 10  | 200 |

1st - FG % 7-13 53.8% 3FG %: 0-1 0.0% FT %: 0-0 0.0% 2nd: 4-15 26.7% 3rd: 8-13 61.5% 4th: 5-14 35.7% Game: 24-5 43.6% Deadball 1-5 20.0% 1-2 50.0% 1-3 33.3% 3-11 27.3% Rebound 5-9 55.6% 2-3 66.7% 5-5 100.0 12-1 70.6% 3

### Indiana 68 • 5-4

|    |  |             | local         | J-FU             |               | Kebi  | ound        | us . |      |      |       |    |                |     |                     |
|----|--|-------------|---------------|------------------|---------------|-------|-------------|------|------|------|-------|----|----------------|-----|---------------------|
| ## | Player                                     |             | FG-FGA        | FG-FGA           | FT-FTA        | Off D | Def '       | Tot  | PF   | TP   | Α     | TO | Blk            | Stl | Min                 |
| 11 | Royster, Kym                               | f           | 3-6           | 0-0              | 7-7           | 0     | 2           | 2    | 4    | 13   | 0     | 6  | 1              | 2   | 26                  |
| 33 | Cahill, Amanda                             | f           | 7-14          | 1-2              | 0-2           | 5     | 7           | 12   | 3    | 15   | 2     | 2  | 0              | 2   | 37                  |
| 01 | Yeaney, Bendu                              | g           | 0-2           | 0-1              | 0-0           | 0     | 2           | 2    | 5    | 0    | 0     | 3  | 0              | 0   | 21                  |
| 03 | Buss, Tyra                                 | g           | 9-14          | 1-2              | 7-11          | 0     | 4           | 4    | 1    | 26   | 5     | 5  | 0              | 0   | 40                  |
| 13 | Penn, Jaelynn                              | g           | 0-2           | 0-1              | 0-0           | 0     | 0           | 0    | 4    | 0    | 2     | 0  | 0              | 0   | 21                  |
| 02 | Warthen, Keyanna                           |             | 3-7           | 0-1              | 2-2           | 2     | 5           | 7    | 2    | 8    | 4     | 4  | 1              | 0   | 27                  |
| 12 | Marchese, Linsey                           |             | 1-3           | 0-0              | 0-4           | 3     | 1           | 4    | 1    | 2    | 0     | 0  | 0              | 0   | 14                  |
| 31 | Wickware, Bre                              |             | 2-2           | 0-0              | 0-0           | 0     | 2           | 2    | 0    | 4    | 1     | 0  | 0              | 0   | 14                  |
|    | Team                                       |             |               |                  |               | 2     | 2           | 4    |      |      |       | 1  |                |     |                     |
|    | Totals                                     |             | 25-50         | 2-7              | 16-26         | 12    | 25          | 37   | 20   | 68   | 14    | 21 | 2              | 4   | 200                 |
|    | - FG % 7-11 63.6% 2nd:<br>3FG %: 2-2 100.0 | 7-18<br>0-2 | 38.9%<br>0.0% | 3rd: 4-11<br>0-2 | 36.4%<br>0.0% | 4th:  | 7-10<br>0-1 |      | 0.0% | Game | 2: 25 |    | 50.0%<br>28.6% |     | Deadball<br>Rebound |
|    | FT %: 5-7 71.4%                            | 6-12        | 50.0%         | 2-2              | 100.0         |       | 3-5         |      | 0.0% |      | 16    |    | 1.5%           |     | 3.1                 |

Officials: Beverly Roberts, Roy Gulbeyan, Missy Broks Technical fouls: North Texas-None. Indiana-None. Attendance: 2303

| Score by periods | 1st | 2nd | 3rd | 4th | Total |
|------------------|-----|-----|-----|-----|-------|
| North Texas      | 14  | 14  | 19  | 16  | 63    |
| Indiana          | 21  | 20  | 10  | 17  | 68    |

Last FG - NT 4th-03:52, IND 4th-00:20. Largest lead - NT by 3 4th-06:31, IND by 15 3rd-08:09. NT led for 03:55. IND led for 34:45. Game was tied for 01:20.

|        | In    | Off | 2nd   | Fast  |      |
|--------|-------|-----|-------|-------|------|
| Points | Paint | T/O | Chanc | Break | Benc |
| NT     | 34    | 23  | 12    | 8     | 12   |
| IND    | 38    | 15  | 13    | 9     | 14   |

Score tied - 3 times. Lead changed - 7 times.

## GAME 9

Dec. 9, 2017 Denton, Texas North Texas 70, La Salle 44

#### La Salle 44 • 4-6

|    |                    |                | Total                  | 3-Ptr                   |                        | Ret  | ooun               | ds . |                      |       |                 |    |                      |     |                          |
|----|--------------------|----------------|------------------------|-------------------------|------------------------|------|--------------------|------|----------------------|-------|-----------------|----|----------------------|-----|--------------------------|
| ## | Player             |                | FG-FGA                 | FG-FGA                  | FT-FTA                 | Off  | Def                | Tot  | PF                   | TP    | Α               | TO | Blk                  | Stl | Min                      |
| 25 | MILLER, Shalina    | f              | 4-9                    | 0-0                     | 0-0                    | 2    | 5                  | 7    | 2                    | 8     | 1               | 5  | 3                    | 1   | 28                       |
| 44 | FREELAND, Ashanti  | f              | 3-3                    | 0-0                     | 1-2                    | 2    | 3                  | 5    | 2                    | 7     | 0               | 3  | 1                    | 0   | 35                       |
| 01 | EDWARDS, Shaquana  | g              | 1-4                    | 0-0                     | 0-0                    | 0    | 2                  | 2    | 0                    | 2     | 1               | 2  | 0                    | 1   | 22                       |
| 15 | MILLER, Adreana    | g              | 0-3                    | 0-1                     | 0-0                    | 0    | 0                  | 0    | 3                    | 0     | 0               | 3  | 0                    | 0   | 8                        |
| 21 | GRIFFIN, Amy       | g              | 5-18                   | 0-4                     | 2-2                    | 0    | 8                  | 8    | 3                    | 12    | 3               | 7  | 2                    | 1   | 40                       |
| 11 | KING, Deja         |                | 3-6                    | 0-0                     | 1-1                    | 0    | 2                  | 2    | 3                    | 7     | 2               | 3  | 1                    | 2   | 31                       |
| 14 | NICHOLLS, Michelle |                | 0-1                    | 0-0                     | 0-0                    | 0    | 0                  | 0    | 1                    | 0     | 1               | 2  | 1                    | 0   | 19                       |
| 22 | REESE, Jeryn       |                | 1-1                    | 0-0                     | 0-0                    | 1    | 1                  | 2    | 0                    | 2     | 0               | 1  | 0                    | 0   | 5                        |
| 35 | NGWAFANG, Sofilia  |                | 2-2                    | 0-0                     | 2-4                    | 3    | 3                  | 6    | 3                    | 6     | 0               | 1  | 1                    | 0   | 12                       |
|    | Team               |                |                        |                         |                        | 1    | 3                  | 4    |                      |       |                 |    |                      |     |                          |
|    | Totals             |                | 19-47                  | 0-5                     | 6-9                    | 9    | 27                 | 36   | 17                   | 44    | 8               | 27 | 9                    | 5   | 200                      |
|    |                    | 12<br>-0<br>-2 | 33.3%<br>0.0%<br>100.0 | 3rd: 3-10<br>0-2<br>3-6 | 30.0%<br>0.0%<br>50.0% | 4th: | 7-1-<br>0-1<br>0-0 |      | 0.0%<br>0.0%<br>0.0% | Game: | 19-<br>0-<br>6- | 5  | 0.4%<br>0.0%<br>6.7% |     | Deadball<br>Rebound<br>2 |

#### North Texas 70 ● 7-2

| ## | Player              |   | FG-FGA | FG-FGA | FT-FTA | Off | Def | Tot | PF | TP | Α  | TO | Blk | Stl | Min |
|----|---------------------|---|--------|--------|--------|-----|-----|-----|----|----|----|----|-----|-----|-----|
| 34 | BUCKNER, Micayla    | f | 5-13   | 0-1    | 0-0    | 3   | 3   | 6   | 2  | 10 | 1  | 2  | 0   | 2   | 24  |
| 03 | SMITH, Brittany     | g | 3-7    | 1-2    | 4-4    | 0   | 1   | 1   | 2  | 11 | 3  | 2  | 1   | 2   | 28  |
| 23 | BRADLEY, Terriell   | g | 3-10   | 1-2    | 1-2    | 2   | 5   | 7   | 1  | 8  | 2  | 2  | 0   | 2   | 30  |
| 24 | MIMS, Trena         | g | 3-6    | 0-0    | 1-2    | 1   | 2   | 3   | 1  | 7  | 3  | 3  | 0   | 1   | 27  |
| 33 | HOLMES, Lauren      | g | 6-14   | 3-7    | 2-2    | 3   | 2   | 5   | 1  | 17 | 1  | 0  | 0   | 5   | 30  |
| 02 | GOODHART, Grace     |   | 2-4    | 1-2    | 0-0    | 0   | 0   | 0   | 1  | 5  | 1  | 0  | 0   | 0   | 18  |
| 10 | HENDERSON, Adrianna |   | 0-4    | 0-0    | 4-4    | 4   | 1   | 5   | 1  | 4  | 0  | 0  | 0   | 2   | 18  |
| 12 | POLAND, Jada        |   | 0-2    | 0-0    | 3-4    | 0   | 3   | 3   | 1  | 3  | 0  | 0  | 0   | 0   | 7   |
| 13 | SHILLOW, Orianna    |   | 0-1    | 0-1    | 0-0    | 0   | 0   | 0   | 0  | 0  | 0  | 0  | 0   | 0   | 2   |
| 21 | TERRELL, Deja       |   | 2-5    | 0-1    | 1-4    | 2   | 0   | 2   | 3  | 5  | 0  | 2  | 0   | 1   | 16  |
|    | Team                |   |        |        |        | 2   | 3   | 5   |    |    |    |    |     |     |     |
|    | Totals              |   | 24-66  | 6-16   | 16-22  | 17  | 20  | 37  | 13 | 70 | 11 | 11 | 1   | 15  | 200 |
|    |                     |   |        |        |        |     |     |     |    |    |    |    |     |     |     |

Rebounds

Total 3-Ptr

Officials: Metta Roberts, Travis Jones, Marleah Vidal Technical fouls: La Salle-None. North Texas-None. Attendance: 996

| Score by periods | 1st | 2nd | 3rd | 4th | Total |
|------------------|-----|-----|-----|-----|-------|
| La Salle         | 11  | 10  | 9   | 14  | 44    |
| North Teyas      | 20  | 18  | 19  | 13  | 70    |

Last FG - LAS 4th-00:13, NT 4th-01:07. Largest lead - LAS None, NT by 29 3rd-00:46. LAS led for 00:00. NT led for 39:08. Game was tied for 00:52.

Score tied - 0 times. Lead changed - 0 times.

## GAME 10

Dec. 18, 2017 Chicago, Illinois UIC 70, North Texas 67

### North Texas 67 • 7-3

|    |                     |                | Total                   | 3-Ptr                   |                        | Ret  | oun                | ds . |                       |      |                 |      |                      |     |                          |
|----|---------------------|----------------|-------------------------|-------------------------|------------------------|------|--------------------|------|-----------------------|------|-----------------|------|----------------------|-----|--------------------------|
| ## | Player              |                | FG-FGA                  | FG-FGA                  | FT-FTA                 | Off  | Def                | Tot  | PF                    | TP   | Α               | TO   | Blk                  | Stl | Min                      |
| 34 | BUCKNER, Micayla    | f              | 7-11                    | 0-0                     | 0-2                    | 1    | 7                  | 8    | 5                     | 14   | 1               | 3    | 4                    | 3   | 37                       |
| 23 | BRADLEY, Terriell   | g              | 7-15                    | 4-7                     | 9-10                   | 2    | 7                  | 9    | 5                     | 27   | 6               | 3    | 1                    | 1   | 36                       |
| 24 | MIMS, Trena         | g              | 1-4                     | 0-1                     | 0-0                    | 1    | 3                  | 4    | 5                     | 2    | 3               | 3    | 0                    | 0   | 18                       |
| 3  | SMITH, Brittany     | g              | 2-6                     | 0-2                     | 0-2                    | 0    | 1                  | 1    | 4                     | 4    | 6               | 4    | 0                    | 1   | 29                       |
| 33 | HOLMES, Lauren      | g              | 4-7                     | 1-3                     | 4-4                    | 2    | 1                  | 3    | 3                     | 13   | 2               | 1    | 1                    | 1   | 34                       |
| 10 | HENDERSON, Adrianna |                | 0-0                     | 0-0                     | 0-0                    | 0    | 0                  | 0    | 0                     | 0    | 0               | 0    | 0                    | 0   | 2                        |
| 12 | POLAND, Jada        |                | 0-2                     | 0-1                     | 0-0                    | 2    | 1                  | 3    | 2                     | 0    | 0               | 0    | 0                    | 0   | 5                        |
| 13 | SHILLOW, Orianna    |                | 0-0                     | 0-0                     | 0-0                    | 0    | 0                  | 0    | 0                     | 0    | 0               | 0    | 0                    | 0   | 0+                       |
| 2  | GOODHART, Grace     |                | 3-6                     | 1-4                     | 0-0                    | 0    | 2                  | 2    | 1                     | 7    | 2               | 3    | 0                    | 3   | 33                       |
| 21 | TERRELL, Deja       |                | 0-0                     | 0-0                     | 0-0                    | 1    | 0                  | 1    | 1                     | 0    | 0               | 0    | 0                    | 0   | 6                        |
|    | Team                |                |                         |                         |                        | 2    | 2                  | 4    |                       |      |                 | 1    |                      |     |                          |
|    | Totals              |                | 24-51                   | 6-18                    | 13-18                  | 11   | 24                 | 35   | 26                    | 67   | 20              | 18   | 6                    | 9   | 200                      |
|    |                     | 15<br>-8<br>-5 | 40.0%<br>50.0%<br>60.0% | 3rd: 6-10<br>0-2<br>4-6 | 60.0%<br>0.0%<br>66.7% | 4th: | 4-15<br>0-3<br>4-4 |      | 5.7%<br>0.0%<br>.00.0 | Game | 24<br>6-1<br>13 | .8 3 | 7.1%<br>3.3%<br>2.2% |     | Deadball<br>tebound<br>3 |

### UIC 70 • 7-3

|    |                    |                   | Total                  | 3-Ptr                   |                         | Rel  | ooun              | ds  |                      |      |            |      |                         |     |                          |
|----|--------------------|-------------------|------------------------|-------------------------|-------------------------|------|-------------------|-----|----------------------|------|------------|------|-------------------------|-----|--------------------------|
| ## | Player             |                   | FG-FGA                 | FG-FGA                  | FT-FTA                  | Off  | Def               | Tot | PF                   | TP   | Α          | TO   | Blk                     | Stl | Min                      |
| 30 | JOHNSON, Gabryelle | f                 | 6-8                    | 0-0                     | 5-8                     | 6    | 6                 | 12  | 5                    | 17   | 0          | 1    | 0                       | 2   | 38                       |
| 44 | ZAGORAC, Teodora   | С                 | 0-4                    | 0-3                     | 0-0                     | 1    | 1                 | 2   | 0                    | 0    | 0          | 0    | 0                       | 0   | 20                       |
| 20 | ETHERIDGE, Catera  | g                 | 1-4                    | 0-0                     | 0-0                     | 0    | 2                 | 2   | 2                    | 2    | 2          | 2    | 0                       | 0   | 25                       |
| 3  | BYRD, Brittany     | g                 | 8-20                   | 4-11                    | 4-9                     | 2    | 2                 | 4   | 1                    | 24   | 5          | 3    | 0                       | 1   | 40                       |
| 5  | TONEY, Taylor      | g                 | 3-7                    | 1-1                     | 3-4                     | 1    | 3                 | 4   | 4                    | 10   | 4          | 2    | 0                       | 0   | 25                       |
| 10 | TEDFORD, Tia       |                   | 2-3                    | 1-2                     | 0-0                     | 0    | 1                 | 1   | 1                    | 5    | 1          | 2    | 0                       | 1   | 15                       |
| 14 | NNEJI, Jada        |                   | 1-1                    | 0-0                     | 0-0                     | 1    | 0                 | 1   | 1                    | 2    | 0          | 0    | 0                       | 0   | 1                        |
| 22 | LAKE, Abreanna     |                   | 0-1                    | 0-0                     | 0-0                     | 0    | 0                 | 0   | 1                    | 0    | 1          | 2    | 0                       | 1   | 9                        |
| 35 | LAMPLEY, Tylah     |                   | 5-11                   | 0-1                     | 0-1                     | 1    | 2                 | 3   | 2                    | 10   | 5          | 2    | 1                       | 1   | 27                       |
|    | Team               |                   |                        |                         |                         | 4    | 1                 | 5   |                      |      |            |      |                         |     |                          |
|    | Totals             |                   | 26-59                  | 6-18                    | 12-22                   | 16   | 18                | 34  | 17                   | 70   | 18         | 14   | 1                       | 6   | 200                      |
|    |                    | -12<br>0-0<br>1-4 | 33.3%<br>0.0%<br>25.0% | 3rd: 6-13<br>2-6<br>5-6 | 46.2%<br>33.3%<br>83.3% | 4th: | 7-1<br>1-4<br>6-1 | 25  | 3.8%<br>5.0%<br>0.0% | Game | 26<br>6-12 | 18 3 | 14.1%<br>13.3%<br>54.5% |     | Deadball<br>Rebound<br>3 |

Officials: Bob Enterline, Dorran Stewart, Erin Frias Technical fouls: North Texas-BRADLEY, Terriell. UIC-None. Attendance: 249

| Score by periods | 1st | 2nd | 3rd | 4th | Total |
|------------------|-----|-----|-----|-----|-------|
| North Texas      | 20  | 19  | 16  | 12  | 67    |
| UIC              | 21  | 9   | 19  | 21  | 70    |

Last FG - NT 4th-01:20, UIC 4th-01:15. Largest lead - NT by 11 2nd-00:45, UIC by 3 1st-09:40. NT led for 26:51. UIC led for 05:57. Game was tied for 07:12.

| Delete | In    | Off | 2nd   | Fast  | Donah |
|--------|-------|-----|-------|-------|-------|
| Points | Paint | T/O | Chanc | Break | Bench |
| NT     | 28    | 12  | 7     | 15    | 7     |
| UIC    | 30    | 19  | 17    | 7     | 17    |

Score tied - 9 times. Lead changed - 10 times.

## **GAME 11**

Dec. 20, 2017 Charleston, Illinois North Texas 63, Eastern Illinois 61

#### North Texas 63 • 8-3

|    |   |                    | Total                   | 3-Ptr                    |        | Reb  | oun                | ds . |                      |       |                   |      |                         |     |                          |
|----|---|--------------------|-------------------------|--------------------------|--------|------|--------------------|------|----------------------|-------|-------------------|------|-------------------------|-----|--------------------------|
| ## | Player  |                    | FG-FGA                  | FG-FGA                   | FT-FTA | Off  | Def                | Tot  | PF                   | TP    | Α                 | TO   | Blk                     | Stl | Min                      |
| 34 | BUCKNER, Micayla  | f                  | 2-4                     | 0-0                      | 2-4    | 3    | 6                  | 9    | 3                    | 6     | 0                 | 5    | 0                       | 3   | 29                       |
| 02 | GOODHART, Grace   | g                  | 4-11                    | 3-6                      | 5-5    | 0    | 3                  | 3    | 2                    | 16    | 0                 | 4    | 1                       | 1   | 45                       |
| 03 | SMITH, Brittany   | g                  | 2-7                     | 0-2                      | 2-4    | 4    | 6                  | 10   | 5                    | 6     | 1                 | 5    | 0                       | 0   | 35                       |
| 23 | BRADLEY, Terriell   | g                  | 7-18                    | 0-4                      | 7-9    | 2    | 6                  | 8    | 2                    | 21    | 4                 | 4    | 0                       | 5   | 45                       |
| 24 | MIMS, Trena   | g                  | 2-5                     | 0-1                      | 3-4    | 1    | 2                  | 3    | 3                    | 7     | 0                 | 3    | 0                       | 2   | 32                       |
| 12 | POLAND, Jada  |                    | 1-1                     | 0-0                      | 0-0    | 0    | 0                  | 0    | 2                    | 2     | 1                 | 0    | 1                       | 0   | 9                        |
| 13 | SHILLOW, Orianna  |                    | 0-3                     | 0-3                      | 2-2    | 0    | 0                  | 0    | 1                    | 2     | 0                 | 0    | 0                       | 0   | 21                       |
| 21 | TERRELL, Deja   |                    | 1-2                     | 0-0                      | 1-2    | 1    | 1                  | 2    | 1                    | 3     | 1                 | 0    | 0                       | 0   | 9                        |
|    | Team  |                    |                         |                          |        | 1    | 2                  | 3    |                      |       |                   | 1    |                         |     |                          |
|    | Totals  |                    | 19-51                   | 3-16                     | 22-30  | 12   | 26                 | 38   | 19                   | 63    | 7                 | 22   | 2                       | 11  | 225                      |
|    | - FG % 5-11 45.5% 2nd:<br>3FG %: 1-4 25.0%<br>FT %: 2-7 28.6% | 2-13<br>1-4<br>2-2 | 15.4%<br>25.0%<br>100.0 | 3rd: 4-11<br>1-5<br>11-1 | 20.0%  | 4th: | 5-11<br>0-2<br>5-8 |      | 5.5%<br>0.0%<br>1.5% | Game: | 19-<br>3-1<br>22- | 16 1 | 37.3%<br>18.8%<br>73.3% |     | Deadball<br>Rebound<br>5 |

#### Eastern Illinois 61 • 1-9

|    |                   | IOLAI  | . 3-PU |        | Rei | Douil | us . |    |    |    |    |     |     |     |
|----|-------------------|--------|--------|--------|-----|-------|------|----|----|----|----|-----|-----|-----|
| ## | Player            | FG-FGA | FG-FGA | FT-FTA | Off | Def   | Tot  | PF | TP | Α  | TO | Blk | Stl | Min |
| 14 | McRAE, Grace f    | 3-5    | 0-0    | 0-0    | 2   | 0     | 2    | 2  | 6  | 0  | 2  | 0   | 2   | 29  |
| 32 | NEHLS, Jennifer f | 1-8    | 0-5    | 2-4    | 0   | 2     | 2    | 3  | 4  | 2  | 4  | 0   | 2   | 39  |
| 12 | TELLEZ, Carmen g  | 2-11   | 2-8    | 0-0    | 2   | 3     | 5    | 4  | 6  | 4  | 4  | 0   | 1   | 37  |
| 15 | STEELE, Taylor g  | 7-10   | 3-5    | 4-6    | 0   | 5     | 5    | 3  | 21 | 3  | 4  | 0   | 1   | 45  |
| 20 | BERRY, Danielle g | 2-9    | 1-6    | 2-2    | 2   | 4     | 6    | 4  | 7  | 4  | 3  | 0   | 5   | 43  |
| 11 | PACE, Karle       | 0-0    | 0-0    | 0-0    | 0   | 2     | 2    | 2  | 0  | 0  | 3  | 0   | 1   | 5   |
| 21 | STULL, Halle      | 6-9    | 3-6    | 1-2    | 2   | 4     | 6    | 1  | 16 | 0  | 2  | 1   | 1   | 25  |
| 31 | SMITH, Jalisha    | 0-0    | 0-0    | 1-2    | 0   | 0     | 0    | 2  | 1  | 1  | 0  | 0   | 0   | 2   |
|    | Team              |        |        |        | 1   | 3     | 4    |    |    |    |    |     |     |     |
|    | Totals            | 21-52  | 9-30   | 10-16  | 9   | 23    | 32   | 21 | 61 | 14 | 22 | 1   | 13  | 225 |
|    |                   |        |        |        |     |       |      |    |    |    |    |     |     |     |

Officials: Jeff Cross, Shane Bennett, Brad Maxey Technical fouls: North Texas-None. Eastern Illinois-None. Attendance: 287

| Score by periods | 1st | 2nd | 3rd | 4th | ОТ | Total |
|------------------|-----|-----|-----|-----|----|-------|
| North Texas      | 13  | 7   | 20  | 15  | 8  | 63    |
| Eastern Illinois | 9   | 15  | 16  | 15  | 6  | 61    |

| In Off 2nd Fast | Points Paint T/O Chanc Break Bench NT 20 14 10 8 7

Last FG - NT OT-00:01, EIU OT-00:33. Largest lead - NT by 9 2nd-07:23, EIU by 9 3rd-04:58. NT led for 18:33. EIU led for 20:07. Game was tied for 06:20.

Score tied - 11 times. Lead changed - 11 times.

## **GAME 12**

Dec. 30, 2017 Denton, Texas North Texas 63, OPSU 41

|    |  |                        | Total                   | 3-Ptr                  |                        | Reb   | oun                | ds . |                      |       |                  |      |                         |     |                          |
|----|--|------------------------|-------------------------|------------------------|------------------------|-------|--------------------|------|----------------------|-------|------------------|------|-------------------------|-----|--------------------------|
| ## | Player   |                        | FG-FGA                  | FG-FGA                 | FT-FTA                 | Off I | Def                | Tot  | PF                   | TP    | Α                | TO   | Blk                     | Stl | Min                      |
| 11 | Hannah Faulks  | f                      | 2-7                     | 0-0                    | 1-1                    | 2     | 2                  | 4    | 4                    | 5     | 0                | 2    | 1                       | 0   | 22                       |
| 21 | Addison Munsch   | f                      | 1-6                     | 0-2                    | 1-4                    | 0     | 2                  | 2    | 4                    | 3     | 2                | 7    | 0                       | 1   | 27                       |
| 23 | Madison Dearmin  | f                      | 3-7                     | 0-1                    | 2-2                    | 0     | 1                  | 1    | 1                    | 8     | 1                | 0    | 0                       | 0   | 32                       |
| 04 | Morgan Latta   | g                      | 1-8                     | 1-4                    | 0-0                    | 0     | 2                  | 2    | 1                    | 3     | 2                | 4    | 1                       | 1   | 26                       |
| 12 | Monti Regier   | g                      | 5-6                     | 3-4                    | 0-0                    | 1     | 2                  | 3    | 1                    | 13    | 1                | 3    | 0                       | 1   | 35                       |
| 05 | Tierra Roberson  |                        | 0-0                     | 0-0                    | 0-2                    | 0     | 1                  | 1    | 5                    | 0     | 0                | 1    | 0                       | 0   | 6                        |
| 20 | Hannah Southard  |                        | 1-1                     | 0-0                    | 0-0                    | 0     | 0                  | 0    | 1                    | 2     | 0                | 0    | 0                       | 0   | 7                        |
| 30 | Naomi Rodriguez  |                        | 0-1                     | 0-0                    | 0-0                    | 1     | 2                  | 3    | 1                    | 0     | 0                | 2    | 0                       | 0   | 20                       |
| 35 | TerayeGillium  |                        | 2-2                     | 0-0                    | 1-3                    | 2     | 3                  | 5    | 1                    | 5     | 0                | 1    | 0                       | 0   | 14                       |
| 42 | Bree-Ann Carwin  |                        | 1-2                     | 0-0                    | 0-0                    | 0     | 2                  | 2    | 0                    | 2     | 0                | 1    | 0                       | 0   | 11                       |
|    | Team   |                        |                         |                        |                        | 2     | 7                  | 9    |                      |       |                  | 2    |                         |     |                          |
|    | Totals   |                        | 16-40                   | 4-11                   | 5-12                   | 8     | 24                 | 32   | 19                   | 41    | 6                | 23   | 2                       | 3   | 200                      |
|    | - FG % 6-12 50.0%<br>3FG %: 1-2 50.0%<br>FT %: 1-1 100.0 | 2nd: 5-8<br>2-4<br>3-3 | 62.5%<br>50.0%<br>100.0 | 3rd: 1-9<br>0-2<br>1-4 | 11.1%<br>0.0%<br>25.0% | 4th:  | 4-11<br>1-3<br>0-4 | 33   | 5.4%<br>8.3%<br>0.0% | Game: | 16<br>4-1<br>5-1 | 11 3 | 10.0%<br>86.4%<br>11.7% |     | Deadball<br>Rebound<br>4 |

#### North Texas 63 ● 9-3

|     |                     |                | Total                   | 3-Ptr                    |        | Rel  | ooun               | ds  |                      |       |                   |     |                         |     |                          |
|-----|---------------------|----------------|-------------------------|--------------------------|--------|------|--------------------|-----|----------------------|-------|-------------------|-----|-------------------------|-----|--------------------------|
| ##  | Player              |                | FG-FGA                  | FG-FGA                   | FT-FTA | Off  | Def                | Tot | PF                   | TP    | Α                 | TO  | Blk                     | Stl | Min                      |
| 34  | BUCKNER, Micayla    | f              | 3-7                     | 0-2                      | 1-5    | 3    | 1                  | 4   | 5                    | 7     | 0                 | 2   | 4                       | 0   | 18                       |
| 03  | SMITH, Brittany     | g              | 1-2                     | 0-1                      | 1-2    | 2    | 4                  | 6   | 0                    | 3     | 4                 | 0   | 0                       | 1   | 28                       |
| 23  | BRADLEY, Terriell   | g              | 3-8                     | 0-2                      | 0-0    | 1    | 0                  | 1   | 3                    | 6     | 2                 | 4   | 0                       | 3   | 26                       |
| 24  | MIMS, Trena         | g              | 1-4                     | 0-0                      | 2-2    | 2    | 2                  | 4   | 0                    | 4     | 1                 | 0   | 0                       | 2   | 29                       |
| 33  | HOLMES, Lauren      | g              | 8-18                    | 2-7                      | 1-1    | 8    | 5                  | 13  | 3                    | 19    | 2                 | 0   | 2                       | 5   | 30                       |
| 02  | GOODHART, Grace     |                | 0-9                     | 0-7                      | 0-0    | 1    | 1                  | 2   | 0                    | 0     | 0                 | 0   | 0                       | 0   | 18                       |
| 10  | HENDERSON, Adrianna |                | 2-4                     | 1-1                      | 1-2    | 0    | 0                  | 0   | 1                    | 6     | 0                 | 0   | 0                       | 1   | 19                       |
| 12  | POLAND, Jada        |                | 1-2                     | 0-0                      | 1-2    | 0    | 0                  | 0   | 2                    | 3     | 0                 | 1   | 0                       | 0   | 10                       |
| 13  | SHILLOW, Orianna    |                | 0-2                     | 0-2                      | 0-0    | 0    | 1                  | 1   | 0                    | 0     | 0                 | 0   | 0                       | 0   | 4                        |
| 21  | TERRELL, Deja       |                | 6-11                    | 0-1                      | 3-6    | 3    | 3                  | 6   | 1                    | 15    | 0                 | 0   | 1                       | 3   | 18                       |
|     | Team                |                |                         |                          |        | 2    | 2                  | 4   |                      |       |                   |     |                         |     |                          |
|     | Totals              |                | 25-67                   | 3-23                     | 10-20  | 22   | 19                 | 41  | 15                   | 63    | 9                 | 7   | 7                       | 15  | 200                      |
| 1st |                     | 15<br>-5<br>-3 | 40.0%<br>20.0%<br>66.7% | 3rd: 7-17<br>0-5<br>5-10 | 0.0%   | 4th: | 5-19<br>0-6<br>2-4 | 5 0 | 5.3%<br>0.0%<br>0.0% | Game: | 25-<br>3-2<br>10- | 3 1 | 37.3%<br>13.0%<br>50.0% |     | Deadball<br>Rebound<br>6 |

4:3 66.7% 5:10 50.0% Officials: D'Lynn Schertz, Shandra Twine, Marleah Vidal Technical fouls: Oklahoma Panhandle St. Univ.-None. North Texas-None. Attendance: 397

| Score by periods             | 1st | 2nd | 3rd | 4th | Total |
|------------------------------|-----|-----|-----|-----|-------|
| Oklahoma Panhandle St. Univ. | 14  | 15  | 3   | 9   | 41    |
| North Texas                  | 17  | 15  | 19  | 12  | 63    |

## **CAME 13**

Jan. 3, 2018 Ruston, Louisiana LA Tech 61, North Texas 53

### North Texas 53 • 9-4 (0-1)

|     |                            |   | Total  | 3-Ptr     |        | Rel  | ooun | ıds |      |     |       |      |      |     |          |
|-----|----------------------------|---|--------|-----------|--------|------|------|-----|------|-----|-------|------|------|-----|----------|
| ##  | Player                     |   | FG-FGA | FG-FGA    | FT-FTA | Off  | Def  | Tot | PF   | TP  | Α     | TO   | Blk  | Stl | Min      |
| 03  | SMITH, Brittany            | * | 1-2    | 0-0       | 3-4    | 0    | 2    | 2   | 4    | 5   | 7     | 4    | 0    | 1   | 32       |
| 23  | BRADLEY, Terriell          | * | 8-20   | 3-9       | 4-5    | 2    | 3    | 5   | 0    | 23  | 2     | 3    | 0    | 2   | 39       |
| 24  | MIMS, Trena                | * | 2-4    | 0-0       | 0-0    | 0    | 1    | 1   | 0    | 4   | 0     | 1    | 1    | 0   | 28       |
| 33  | HOLMES, Lauren             | * | 1-15   | 1-7       | 2-2    | 3    | 1    | 4   | 4    | 5   | 1     | 0    | 1    | 3   | 36       |
| 34  | BUCKNER, Micayla           | * | 5-10   | 0-0       | 0-2    | 4    | 8    | 12  | 3    | 10  | 0     | 2    | 3    | 1   | 36       |
| 02  | GOODHART, Grace            |   | 1-3    | 0-1       | 1-2    | 0    | 4    | 4   | 4    | 3   | 1     | 2    | 0    | 1   | 18       |
| 10  | HENDERSON, Adrianna        |   | 1-2    | 1-1       | 0-0    | 1    | 1    | 2   | 2    | 3   | 0     | 2    | 0    | 0   | 6        |
| 12  | POLAND, Jada               |   | 0-0    | 0-0       | 0-0    | 0    | 0    | 0   | 0    | 0   | 0     | 0    | 0    | 0   | 1        |
| 21  | TERRELL, Deja              |   | 0-1    | 0-0       | 0-0    | 0    | 0    | 0   | 4    | 0   | 0     | 0    | 1    | 0   | 4        |
|     | Team                       |   |        |           |        | 3    | 4    | 7   |      |     |       |      |      |     |          |
|     | Totals                     |   | 19-57  | 5-18      | 10-15  | 13   | 24   | 37  | 21   | 53  | 11    | 14   | 6    | 8   | 200      |
| 1st | - FG % 4-14 28.6% 2nd: 3-1 | 2 | 25.0%  | 3rd: 7-16 | 43.8%  | 4th: | 5-1  | 5 3 | 3.3% | Gam | p: 19 | -5 3 | 3.3% | -   | Deadhall |

Lst - FG % 4-14 28.6% 2nd: 3-12 25.0% 3rd: 7-16 43.8% 4th: 5-15 33.3% Game: 19-5 33.3% Deadball 3FG %: 1-4 25.0% 1-4 25.0% 2-5 40.0% 1-5 20.0% 5-18 27.8% Rebound FT %: 0-0 0.0% 5-6 83.3% 3-3 100.0 2-6 33.3% 10-1 66.7% 4

#### Louisiana Tech 61 • 10-4 (1-0)

| l  |                   |                     | Total                   | 3-Ptr                   |                         | Ret  | oun                | ds . |                     |      |                   |    |                         |     |                        |
|----|-------------------|---------------------|-------------------------|-------------------------|-------------------------|------|--------------------|------|---------------------|------|-------------------|----|-------------------------|-----|------------------------|
| ## | Player            |                     | FG-FGA                  | FG-FGA                  | FT-FTA                  | Off  | Def                | Tot  | PF                  | TP   | Α                 | TO | Blk                     | Stl | Min                    |
| 03 | LANG, Kierra      | *                   | 0-3                     | 0-2                     | 2-2                     | 0    | 2                  | 2    | 0                   | 2    | 2                 | 2  | 0                       | 0   | 35                     |
| 04 | ANTHONY, Kierra   | *                   | 7-15                    | 0-3                     | 4-4                     | 0    | 6                  | 6    | 3                   | 18   | 1                 | 3  | 0                       | 2   | 31                     |
| 24 | STAHLY, Taylor    | *                   | 4-7                     | 4-7                     | 2-2                     | 0    | 1                  | 1    | 1                   | 14   | 2                 | 1  | 0                       | 0   | 32                     |
| 32 | WHITNEY, Zhanae   | *                   | 2-5                     | 0-0                     | 1-2                     | 2    | 4                  | 6    | 5                   | 5    | 1                 | 3  | 0                       | 2   | 23                     |
| 34 | MALONE, Alexus    | *                   | 7-17                    | 0-0                     | 2-5                     | 6    | 6                  | 12   | 3                   | 16   | 0                 | 2  | 0                       | 2   | 34                     |
| 10 | DIXON, Amber      |                     | 1-1                     | 0-0                     | 3-4                     | 1    | 1                  | 2    | 1                   | 5    | 4                 | 2  | 0                       | 0   | 14                     |
| 12 | MCCUTCHEON, Daria |                     | 0-0                     | 0-0                     | 0-0                     | 2    | 1                  | 3    | 3                   | 0    | 0                 | 0  | 0                       | 0   | 12                     |
| 14 | MCLEOD, Anna      |                     | 0-1                     | 0-1                     | 0-0                     | 0    | 1                  | 1    | 0                   | 0    | 1                 | 0  | 0                       | 0   | 11                     |
| 23 | CLEAVER, Reauna   |                     | 0-4                     | 0-0                     | 1-4                     | 0    | 2                  | 2    | 0                   | 1    | 0                 | 1  | 0                       | 0   | 8                      |
|    | Team              |                     |                         |                         |                         | 2    | 2                  | 4    |                     |      |                   |    |                         |     |                        |
|    | Totals            |                     | 21-53                   | 4-13                    | 15-23                   | 13   | 26                 | 39   | 16                  | 61   | 11                | 14 | 0                       | 6   | 200                    |
|    |                   | 5-12<br>1-2<br>8-11 | 41.7%<br>50.0%<br>72.7% | 3rd: 7-13<br>1-4<br>1-6 | 53.8%<br>25.0%<br>16.7% | 4th: | 3-1-<br>2-6<br>4-4 | 33   | .4%<br>3.3%<br>00.0 | Game | e: 21<br>4-<br>15 | 13 | 39.6%<br>30.8%<br>55.2% |     | eadball<br>ebound<br>3 |

Officials: Gina Cross, Carla Fountain, Darren McClure Technical fouls: North Texas-None. Louisiana Tech-None. Attendance: 1749

| Score by periods | 1st | 2nd | 3rd | 4th | Total |
|------------------|-----|-----|-----|-----|-------|
| North Texas      | 9   | 12  | 19  | 13  | 53    |
| Louisiana Tech   | 14  | 19  | 16  | 12  | 61    |

## GAME 14

Jan. 6, 2018 Denton, Texas Rice 50, North Texas 49

#### RICE 50 • 11-2 (1-0)

|     |   |                    | Total                  | 3-Ptr                   |                         | Rel  | ooun              | ds . |                      |      |                   |      |                         |     |                          |
|-----|---|--------------------|------------------------|-------------------------|-------------------------|------|-------------------|------|----------------------|------|-------------------|------|-------------------------|-----|--------------------------|
| ##  | Player  |                    | FG-FGA                 | FG-FGA                  | FT-FTA                  | Off  | Def               | Tot  | PF                   | TP   | Α                 | TO   | Blk                     | Stl | Min                      |
| 22  | IADEMARCO, Nicole   | f                  | 3-12                   | 3-9                     | 4-6                     | 1    | 5                 | 6    | 2                    | 13   | 1                 | 3    | 0                       | 1   | 38                       |
| 23  | CHRISMAN, Alexah  | f                  | 3-3                    | 0-0                     | 0-0                     | 1    | 3                 | 4    | 4                    | 6    | 3                 | 5    | 1                       | 1   | 28                       |
| 10  | KNIGHT, Wendy   | g                  | 5-9                    | 3-4                     | 0-0                     | 4    | 2                 | 6    | 3                    | 13   | 1                 | 2    | 1                       | 2   | 37                       |
| 13  | OGWUMIKE, ERICA   | g                  | 2-12                   | 0-4                     | 5-8                     | 3    | 14                | 17   | 2                    | 9    | 1                 | 4    | 1                       | 0   | 39                       |
| 21  | STANTON, Gabrielle  | g                  | 2-6                    | 1-5                     | 4-4                     | 0    | 0                 | 0    | 2                    | 9    | 3                 | 2    | 0                       | 0   | 33                       |
| 02  | WIGGINS, Sydne  |                    | 0-1                    | 0-1                     | 0-0                     | 0    | 2                 | 2    | 0                    | 0    | 0                 | 0    | 0                       | 0   | 7                        |
| 05  | GRIGSBY, Lauren   |                    | 0-0                    | 0-0                     | 0-0                     | 0    | 1                 | 1    | 1                    | 0    | 0                 | 0    | 0                       | 1   | 13                       |
| 40  | OZOUDE, Gabby   |                    | 0-0                    | 0-0                     | 0-0                     | 0    | 0                 | 0    | 1                    | 0    | 0                 | 0    | 0                       | 0   | 5                        |
|     | Team  |                    |                        |                         |                         | 2    | 0                 | 2    |                      |      |                   | 3    |                         |     |                          |
|     | Totals  |                    | 15-43                  | 7-23                    | 13-18                   | 11   | 27                | 38   | 15                   | 50   | 9                 | 19   | 3                       | 5   | 200                      |
| 1st | - FG %: 6-11 54.5% 2nd:<br>3FG %: 3-7 42.9%<br>FT %: 0-0 0.0% | 1-11<br>1-6<br>3-4 | 9.1%<br>16.7%<br>75.0% | 3rd: 5-10<br>1-5<br>3-4 | 50.0%<br>20.0%<br>75.0% | 4th: | 3-1<br>2-5<br>7-1 | 4    | 7.3%<br>0.0%<br>0.0% | Game | 15-<br>7-2<br>13- | 23 : | 34.9%<br>30.4%<br>72.2% |     | Deadball<br>ebounds<br>3 |

### North Texas 49 ● 9-5 (0-2) Total 3-Ptr Rebounds

|     |  |   | lotai           | . 3-Ptr    |               | Ket  | oun        | as . |              |       |            |      |                |     |          |
|-----|--|---|-----------------|------------|---------------|------|------------|------|--------------|-------|------------|------|----------------|-----|----------|
| ##  | Player                                     |   | FG-FGA          | FG-FGA     | FT-FTA        | Off  | Def        | Tot  | PF           | TP    | Α          | TO   | Blk            | Stl | Min      |
| 34  | BUCKNER, Micayla                           | f | 1-6             | 0-1        | 0-0           | 1    | 2          | 3    | 2            | 2     | 0          | 1    | 2              | 0   | 22       |
| 02  | GOODHART, Grace                            | g | 1-3             | 1-3        | 0-0           | 0    | 0          | 0    | 3            | 3     | 2          | 2    | 0              | 0   | 19       |
| 03  | SMITH, Brittany                            | g | 1-6             | 0-0        | 1-2           | 2    | 3          | 5    | 3            | 3     | 3          | 0    | 0              | 0   | 34       |
| 23  | BRADLEY, Terriell                          | g | 2-12            | 0-3        | 9-10          | 3    | 4          | 7    | 4            | 13    | 2          | 1    | 0              | 1   | 37       |
| 33  | HOLMES, Lauren                             | g | 4-16            | 3-10       | 0-0           | 2    | 2          | 4    | 3            | 11    | 0          | 0    | 0              | 6   | 34       |
| 10  | HENDERSON, Adrianna                        |   | 1-3             | 0-1        | 0-0           | 1    | 3          | 4    | 0            | 2     | 0          | 0    | 0              | 0   | 9        |
| 12  | POLAND, Jada                               |   | 0-0             | 0-0        | 1-2           | 1    | 0          | 1    | 0            | 1     | 0          | 0    | 0              | 0   | 3        |
| 21  | TERRELL, Deja                              |   | 6-7             | 0-1        | 2-4           | 3    | 1          | 4    | 4            | 14    | 0          | 2    | 2              | 2   | 17       |
| 24  | MIMS, Trena                                |   | 0-1             | 0-0        | 0-0           | 1    | 1          | 2    | 2            | 0     | 0          | 1    | 1              | 0   | 25       |
|     | Team                                       |   |                 |            |               | 1    | 3          | 4    |              |       |            |      |                |     |          |
|     | Totals                                     |   | 16-54           | 4-19       | 13-18         | 15   | 19         | 34   | 21           | 49    | 7          | 7    | 5              | 9   | 200      |
| 1st | - FG %: 3-14 21.4% 2nd: 4-                 |   | 28.6%           | 3rd: 3-13  |               | 4th: |            |      | 6.2%         | Game: |            |      | 29.6%          |     | Deadball |
|     | 3FG %: 2-5 40.0% 1-<br>FT %: 2-2 100.0% 2- |   | 25.0%<br>100.0% | 0-5<br>4-6 | 0.0%<br>66.7% |      | 1-5<br>5-8 |      | 0.0%<br>2.5% |       | 4-1<br>13- |      | 21.1%<br>72.2% | R   | ebounds  |
|     | F1 76: 2-2 100.0% Z-                       | 2 | 100.0%          | 4-0        | 00.7%         |      | 2-0        | . 0. | 2.5%         |       | 13-        | 10 . | 12.270         |     | 1        |

Officials: Mark Zentz, Susan Blauch, Ashley Gilpin Technical fouls: RICE-OGWUMIKE, ERICA; IADEMARCO, Nicole. North Texas-TERRELL, Deja; BRADLEY, Terriell. Attendance: 1211

| Score by periods | 1st | 2nd | 3rd | 4th | Total |
|------------------|-----|-----|-----|-----|-------|
| RICE             | 15  | 6   | 14  | 15  | 50    |
| North Texas      | 10  | 11  | 10  | 18  | 49    |

Last FG - RICE 4th-05:41, NT 4th-00:11. Largest lead - RICE by 12 4th-05:41, NT by 2 2nd-00:24. RICE led for 31:37. NT led for 02:25, Game was tied for 05:58.

|        | In    | Off | 2nd    | Fast  |       |
|--------|-------|-----|--------|-------|-------|
| Points | Paint | T/O | Chance | Break | Bench |
| RICE   | 12    | 5   | 6      | 0     | 0     |
| NT     | 22    | 19  | 18     | 4     | 17    |

## GAME 15

Jan. 11, 2018 Denton, Texas North Texas 64, Old Dominion 46

## Old Dominion 46 • 2-14 (0-3)

|    |  | lotai                   | 3-Ptr                  |                        | . Reb | oun                | as . |                      |       |                 |      |                         |     |                          |
|----|--|-------------------------|------------------------|------------------------|-------|--------------------|------|----------------------|-------|-----------------|------|-------------------------|-----|--------------------------|
| ## | Player   | FG-FGA                  | FG-FGA                 | FT-FTA                 | Off I | Def                | Tot  | PF                   | TP    | Α               | TO   | Blk                     | Stl | Min                      |
| 24 | BREW, Carley f   | 0-1                     | 0-0                    | 0-0                    | 2     | 8                  | 10   | 4                    | 0     | 0               | 1    | 1                       | 0   | 26                       |
| 34 | OIGBOKIE, Odegua f   | 1-7                     | 0-0                    | 4-7                    | 2     | 0                  | 2    | 3                    | 6     | 1               | 5    | 0                       | 0   | 30                       |
| 02 | TIMMONS, MaKayla g   | 6-10                    | 2-5                    | 5-5                    | 0     | 0                  | 0    | 2                    | 19    | 1               | 3    | 0                       | 2   | 37                       |
| 05 | MORRIS, Victoria g   | 0-4                     | 0-2                    | 0-0                    | 0     | 5                  | 5    | 3                    | 0     | 1               | 3    | 0                       | 0   | 39                       |
| 30 | JACKSON, Ashley g  | 3-5                     | 1-1                    | 2-3                    | 0     | 2                  | 2    | 4                    | 9     | 0               | 5    | 1                       | 1   | 20                       |
| 00 | LOFTUS, Kelly  | 0-4                     | 0-4                    | 0-0                    | 0     | 0                  | 0    | 1                    | 0     | 0               | 2    | 0                       | 0   | 16                       |
| 11 | EDWARDS, Taylor  | 3-4                     | 0-0                    | 1-1                    | 1     | 2                  | 3    | 5                    | 7     | 0               | 3    | 0                       | 3   | 21                       |
| 14 | CARTER, Dejah  | 2-2                     | 0-0                    | 0-1                    | 1     | 0                  | 1    | 3                    | 4     | 0               | 0    | 0                       | 0   | 8                        |
| 32 | HARDEN, Lovie  | 0-0                     | 0-0                    | 1-2                    | 0     | 1                  | 1    | 0                    | 1     | 0               | 0    | 0                       | 0   | 3                        |
|    | Team   |                         |                        |                        | 2     | 2                  | 4    |                      |       |                 | 1    |                         |     |                          |
|    | Totals   | 15-37                   | 3-12                   | 13-19                  | 8     | 20                 | 28   | 25                   | 46    | 3               | 23   | 2                       | 6   | 200                      |
|    | - FG % 3-8 37.5% 2nd: 5-10<br>3FG %: 1-4 25.0% 1-1<br>FT %: 0-0 0.0% 6-7 | 50.0%<br>100.0<br>85.7% | 3rd: 3-9<br>0-2<br>4-6 | 33.3%<br>0.0%<br>66.7% | 4th:  | 4-10<br>1-5<br>3-6 | 20   | 0.0%<br>0.0%<br>0.0% | Game: | 15<br>3-1<br>13 | 12 2 | 10.5%<br>25.0%<br>58.4% |     | Deadball<br>Rebound<br>2 |

### North Texas 63 ● 10-5 (1-2)

|    |                     |                | Total                   | 3-Ptr                    |                         | Ret  | ooun              | ds  |                      |      |                |      |                         |     |                          |  |
|----|---------------------|----------------|-------------------------|--------------------------|-------------------------|------|-------------------|-----|----------------------|------|----------------|------|-------------------------|-----|--------------------------|--|
| ## | Player              |                | FG-FGA                  | FG-FGA                   | FT-FTA                  | Off  | Def               | Tot | PF                   | TP   | Α              | TO   | Blk                     | Stl | Min                      |  |
| 34 | BUCKNER, Micayla    | f              | 2-3                     | 0-0                      | 2-2                     | 2    | 0                 | 2   | 4                    | 6    | 0              | 2    | 0                       | 1   | 22                       |  |
| 02 | GOODHART, Grace     | g              | 2-9                     | 1-6                      | 0-0                     | 1    | 2                 | 3   | 3                    | 5    | 1              | 0    | 0                       | 2   | 27                       |  |
| 03 | SMITH, Brittany     | g              | 3-9                     | 2-5                      | 0-0                     | 2    | 1                 | 3   | 0                    | 8    | 5              | 1    | 0                       | 1   | 24                       |  |
| 23 | BRADLEY, Terriell   | g              | 6-12                    | 4-7                      | 7-9                     | 1    | 3                 | 4   | 0                    | 23   | 3              | 1    | 0                       | 0   | 33                       |  |
| 33 | HOLMES, Lauren      | g              | 3-7                     | 2-4                      | 0-0                     | 1    | 2                 | 3   | 2                    | 8    | 0              | 3    | 1                       | 0   | 24                       |  |
| 10 | HENDERSON, Adrianna |                | 2-5                     | 1-4                      | 2-2                     | 1    | 1                 | 2   | 1                    | 7    | 0              | 3    | 0                       | 2   | 15                       |  |
| 12 | POLAND, Jada        |                | 0-1                     | 0-0                      | 5-10                    | 2    | 3                 | 5   | 4                    | 5    | 0              | 0    | 0                       | 1   | 10                       |  |
| 13 | SHILLOW, Orianna    |                | 0-0                     | 0-0                      | 0-0                     | 0    | 0                 | 0   | 0                    | 0    | 0              | 0    | 0                       | 0   | 2                        |  |
| 21 | TERRELL, Deja       |                | 0-1                     | 0-1                      | 0-0                     | 0    | 3                 | 3   | 3                    | 0    | 0              | 2    | 1                       | 0   | 15                       |  |
| 24 | MIMS, Trena         |                | 0-2                     | 0-1                      | 1-2                     | 1    | 1                 | 2   | 1                    | 1    | 1              | 0    | 0                       | 0   | 28                       |  |
|    | Team                |                |                         |                          |                         | 3    | 2                 | 5   |                      |      |                | 1    |                         |     |                          |  |
|    | Totals              |                | 18-49                   | 10-28                    | 17-25                   | 14   | 18                | 32  | 18                   | 63   | 10             | 13   | 2                       | 7   | 200                      |  |
|    |                     | 14<br>12<br>-2 | 50.0%<br>50.0%<br>50.0% | 3rd: 4-13<br>2-7<br>10-1 | 30.8%<br>28.6%<br>76.9% | 4th: | 3-9<br>1-3<br>3-6 | 33  | 3.3%<br>3.3%<br>0.0% | Game | 18<br>10<br>17 | -2 3 | 36.7%<br>35.7%<br>58.0% |     | Deadball<br>Rebound<br>5 |  |

Officials: Eric Koch, Chaney Muench, Shandra Twine Technical fouls: Old Dominion-OIGBOKIE, Odegua. North Texas-None. Attendance: 1028

| Score by periods | 1st | 2nd | 3rd | 4th | Total |
|------------------|-----|-----|-----|-----|-------|
| Old Dominion     | 7   | 17  | 10  | 12  | 46    |
| North Texas      | 12  | 21  | 20  | 10  | 63    |

Last FG - ODU 4th-01:43, NT 4th-03:56. Largest lead - ODU None, NT by 19 3rd-00:08. ODU led for 00:00. NT led for 39:45. Game was tied for 00:15.

@MeanGreenWBB VOF

### 2017-18 Starters

| Game                          | 1     | 2        | 3        | 4       | 5       | RESULT        |
|-------------------------------|-------|----------|----------|---------|---------|---------------|
| vs. TWU (exhibition)          | Smith | Goodhart | Holmes   | Bradley | Buckner | W, 69-66      |
| vs. MACU                      | Smith | Goodhart | Holmes   | Bradley | Buckner | W, 86-52      |
| vs. Texas A&M Int'l           | Mims  | Goodhart | Holmes   | Bradley | Buckner | W, 64-38      |
| vs. K-State                   | Mims  | Goodhart | Holmes   | Bradley | Buckner | L, 55-54      |
| vs. Coastal Carolina          | Mims  | Goodhart | Holmes   | Bradley | Buckner | W, 50-34      |
| vs. Detroit Mercy             | Mims  | Goodhart | Holmes   | Bradley | Buckner | W, 63-57      |
| vs. SMU                       | Smith | Mims     | Holmes   | Bradley | Buckner | W, 47-40      |
| vs. Tulsa                     | Smith | Mims     | Holmes   | Bradley | Buckner | W, 66-43      |
| at Indiana                    | Smith | Mims     | Holmes   | Bradley | Buckner | L, 68-63      |
| vs. La Salle                  | Smith | Mims     | Holmes   | Bradley | Buckner | W, 70-44      |
| at UIC                        | Smith | Mims     | Holmes   | Bradley | Buckner | L, 70-67      |
| at Eastern Illinois           | Smith | Mims     | Goodhart | Bradley | Buckner | W, 63-61 (ot) |
| vs. Okla. Panhandle St. Univ. | Smith | Mims     | Holmes   | Bradley | Buckner | W, 63-41      |
| at LA Tech                    | Smith | Mims     | Holmes   | Bradley | Buckner | L, 61-53      |
| vs. Rice                      | Smith | Goodhart | Holmes   | Bradley | Buckner | L, 50-49      |
| vs. Old Dominion              | Smith | Goodhart | Holmes   | Bradley | Buckner | W, 63-46      |

### 2017-18 Overall Team Statistics

| RECORD:        | OVERALL | HOME | AWAY | NEUTRAL |
|----------------|---------|------|------|---------|
| ALL GAMES      | 10-5    | 7-2  | 1-3  | 2-0     |
| CONFERENCE     | 1-2     | 1-1  | 0-1  | 0-0     |
| NON-CONFERENCE | 9-3     | 6-1  | 1-2  | 2-0     |

|    |                    |       |      |      | Tota    | I    | 3-Poi   | nt   | F-Thro  | w     |     | Rebou | ınds |      |     |    |     |     |     |     |     |      |
|----|--------------------|-------|------|------|---------|------|---------|------|---------|-------|-----|-------|------|------|-----|----|-----|-----|-----|-----|-----|------|
| ## | Player             | gp-gs | min  | avg  | fg-fga  | fg%  | 3fg-fga | 3fg% | ft-fta  | ft%   | off | def   | tot  | avg  | pf  | dq | а   | to  | blk | stl | pts | avg  |
| 23 | BRADLEY, Terriell  | 15-15 | 510  | 34.0 | 87-210  | .414 | 20-59   | .339 | 66-79   | .835  | 28  | 54    | 82   | 5.5  | 36  | 1  | 38  | 37  | 2   | 26  | 260 | 17.3 |
| 33 | HOLMES, Lauren     | 14-14 | 419  | 29.9 | 56-168  | .333 | 26-91   | .286 | 17-18   | .944  | 38  | 36    | 74   | 5.3  | 34  | 0  | 10  | 13  | 10  | 39  | 155 | 11.1 |
| 34 | BUCKNER, Micayla   | 15-15 | 382  | 25.5 | 53-106  | .500 | 0-5     | .000 | 9-28    | .321  | 31  | 65    | 96   | 6.4  | 47  | 2  | 3   | 28  | 24  | 13  | 115 | 7.7  |
| 24 | MIMS, Trena        | 15-12 | 421  | 28.1 | 35-87   | .402 | 1-8     | .125 | 18-31   | .581  | 18  | 26    | 44   | 2.9  | 35  | 1  | 27  | 22  | 2   | 11  | 89  | 5.9  |
| 02 | GOODHART, Grace    | 15-8  | 339  | 22.6 | 29-90   | .322 | 14-57   | .246 | 8-10    | .800  | 2   | 27    | 29   | 1.9  | 30  | 0  | 20  | 21  | 2   | 18  | 80  | 5.3  |
| 03 | SMITH, Brittany    | 13-11 | 369  | 28.4 | 24-68   | .353 | 8-21    | .381 | 20-30   | .667  | 11  | 28    | 39   | 3.0  | 35  | 2  | 44  | 31  | 2   | 14  | 76  | 5.8  |
| 21 | TERRELL, Deja      | 15-0  | 183  | 12.2 | 25-56   | .446 | 1-10    | .100 | 14-30   | .467  | 27  | 21    | 48   | 3.2  | 36  | 0  | 3   | 15  | 11  | 8   | 65  | 4.3  |
| 10 | HENDERSON, Adriann | 14-0  | 176  | 12.6 | 16-44   | .364 | 6-17    | .353 | 12-15   | .800  | 13  | 17    | 30   | 2.1  | 20  | 1  | 4   | 18  | 1   | 10  | 50  | 3.6  |
| 12 | POLAND, Jada       | 15-0  | 176  | 11.7 | 8-28    | .286 | 0-2     | .000 | 13-26   | .500  | 14  | 34    | 48   | 3.2  | 30  | 0  | 4   | 11  | 5   | 8   | 29  | 1.9  |
| 13 | SHILLOW, Orianna   | 9-0   | 50   | 5.6  | 0-14    | .000 | 0-14    | .000 | 2-2     | 1.000 | 0   | 1     | 1    | 0.1  | 3   | 0  | 1   | 0   | 0   | 1   | 2   | 0.2  |
|    | Team               |       |      |      |         |      |         |      |         |       | 28  | 32    | 60   |      |     |    |     | 5   |     |     |     |      |
|    | Total              | 15    | 3025 |      | 333-871 | .382 | 76-284  | .268 | 179-269 | .665  | 210 | 341   | 551  | 36.7 | 306 | 7  | 154 | 201 | 59  | 148 | 921 | 61.4 |
|    | Opponents          | 15    | 3025 |      | 255-707 | .361 | 67-229  | .293 | 183-284 | .644  | 169 | 370   | 539  | 35.9 | 275 | 7  | 132 | 314 | 39  | 92  | 760 | 50.7 |

| TEAM STATISTICS        | NT      | OPP     |
|------------------------|---------|---------|
| SCORING                | 921     | 760     |
| Points per game        | 61.4    | 50.7    |
| Scoring margin         | +10.7   | -       |
| FIELD GOALS-ATT        | 333-871 | 255-707 |
| Field goal pct         | .382    | .361    |
| 3 POINT FG-ATT         | 76-284  | 67-229  |
| 3-point FG pct         | .268    | .293    |
| 3-pt FG made per game  | 5.1     | 4.5     |
| FREE THROWS-ATT        | 179-269 | 183-284 |
| Free throw pct         | .665    | .644    |
| F-Throws made per game | 11.9    | 12.2    |
| REBOUNDS               | 551     | 539     |
| Rebounds per game      | 36.7    | 35.9    |
| Rebounding margin      | +0.8    | -       |
| ASSISTS                | 154     | 132     |
| Assists per game       | 10.3    | 8.8     |
| TURNOVERS              | 201     | 314     |
| Turnovers per game     | 13.4    | 20.9    |
| Turnover margin        | +7.5    | -       |
| Assist/turnover ratio  | 0.8     | 0.4     |
| STEALS                 | 148     | 92      |
| Steals per game        | 9.9     | 6.1     |
| BLOCKS                 | 59      | 39      |
| Blocks per game        | 3.9     | 2.6     |
| ATTENDANCE             | 11042   | 4763    |
| Home games-Avg/Game    | 9-1227  | 4-1147  |
| Neutral site-Avg/Game  | -       | 2-88    |

| Score by Periods | 1st | 2nd | 3rd | 4th | ОТ | Totals |
|------------------|-----|-----|-----|-----|----|--------|
| North Texas      | 224 | 229 | 228 | 232 | 8  | 921    |
| Opponents        | 186 | 198 | 168 | 202 | 6  | 760    |

|   | Date     | Opponent                   |     | Score | Att. |
|---|----------|----------------------------|-----|-------|------|
|   | 11/10/17 | MACU                       | W   | 86-52 | 1007 |
|   | 11/14/17 | TEXAS A&M INTERNATIONAL    | W   | 64-38 | 807  |
|   | 11/19/17 | K-STATE                    | L   | 54-55 | 1172 |
|   | 11/23/17 | vs COASTAL CAROLINA        | W   | 50-34 | 0    |
|   | 11/24/17 | vs DETROIT                 | W   | 63-57 | 175  |
|   | 11/29/17 | SMU                        | W   | 47-40 | 3243 |
|   | 12/2/17  | TULSA                      | W   | 66-43 | 1181 |
|   | 12-5-17  | at Indiana                 | L   | 63-68 | 2303 |
|   | 12/09/17 | LA SALLE                   | W   | 70-44 | 996  |
|   | 12/18/17 | at UIC                     | L   | 67-70 | 249  |
|   | 12/20/17 | at Eastern Illinois        | Wot | 63-61 | 287  |
|   | 12/30/17 | OKLAHOMA PANHANDLE ST. UNI | W   | 63-41 | 397  |
| * | 01/03/18 | at Louisiana Tech          | L   | 53-61 | 1749 |
| * | 1/5/18   | RICE                       | L   | 49-50 | 1211 |
| * | 1/11/18  | OLD DOMINION               | W   | 63-46 | 1028 |

<sup>\* =</sup> Conference game