Emergency Evacuation Procedures

Sycamore Hall

Severe Weather

In the event of severe weather, all building occupants should immediately seek shelter in the designated shelter-in-place area in the building. If unable to safely move to the designated shelter-in-place area, seek shelter in a windowless interior room or hallway on the lowest floor of the building.

All building occupants should take shelter in the basement and 1st floor of the library

Bomb Threat/Fire

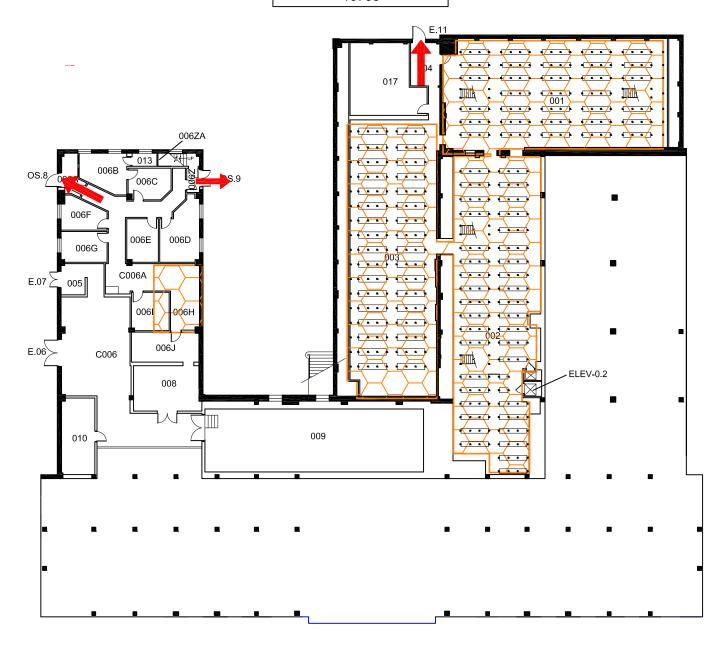
In the event of a bomb threat or fire in the building, all building occupants should immediately evacuate the building using the nearest exit. Once outside, proceed to the designated assembly area. If unable to safely move to the designated assembly area, contact on or more members of your department or unit to let them know you are safe and inform them of your whereabouts.

All building occupants should immediately evacuate the building and proceed to the area north of the University Union.

SYCAMORE HALL

BLDG #0111 11-2012

Exterior Gross Area 15753





BASEMENT FLOOR PLAN



Safety Legend



Areas of Refuge



Tornado Shelter Areas



Exit/Evacuation Routes In case of fire, do not use elevator

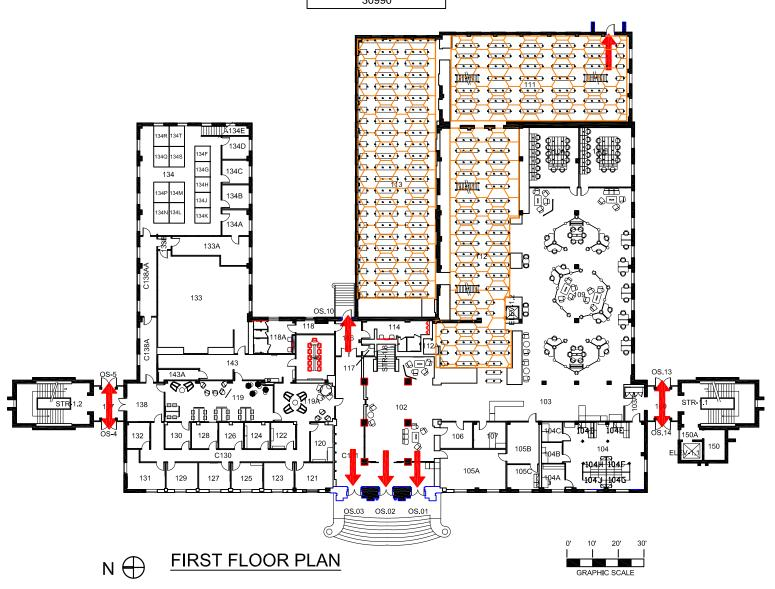
AED Automatic External Defibrillator

CHAIR Evacuation Chair

SYCAMORE HALL

BLDG #0111 03-2016

Exterior Gross Area 30990



Safety Legend



Areas of Refuge



Tornado Shelter Areas



Exit/Evacuation Routes

In case of fire, do not use elevator

AED Automatic External Defibrillator CHAIR Evacuation Chair

SYCAMORE HALL

BLDG #0111 06-2016

Exterior Gross Area 30990



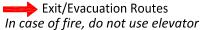
Safety Legend

 \boxtimes

Areas of Refuge



Tornado Shelter Areas



AED Automatic External Defibrillator

CHAIR Evacuation Chair