NPDES Phase II Small MS4 Permit Program

Annual Reports Summary

Year 9: April 2011-March 2012

New Hampshire Traditional MS4s

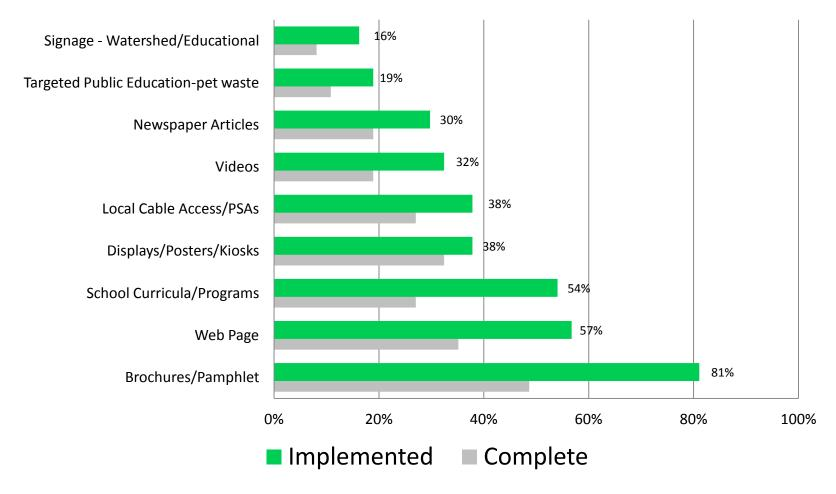
97% of Municipalities Reporting



Year 9 Annual Reports Summary

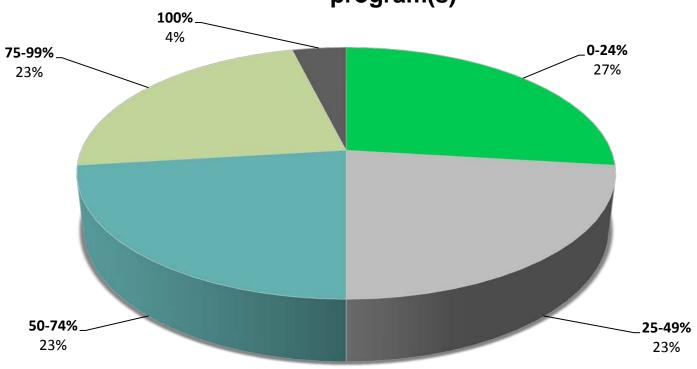
- Review of reports provide:
 - Best Management Practices (BMPs) reportedly employed by Massachusetts municipalities through Permit Year 9 to implement the six Minimum Control Measures (MCMs) required by the Small Municipal Separate Storm Sewer System (MS4) Permit
 - Progress toward implementing select BMPs as determined by voluntarily reported metrics
- Data provided in reports facilitate benchmarking, technical assistance, program evaluation and compliance
- 37 of 38 (97%) of permitted municipalities in New Hampshire submitted annual reports

Public Education & Outreach BMPs (MCM1)



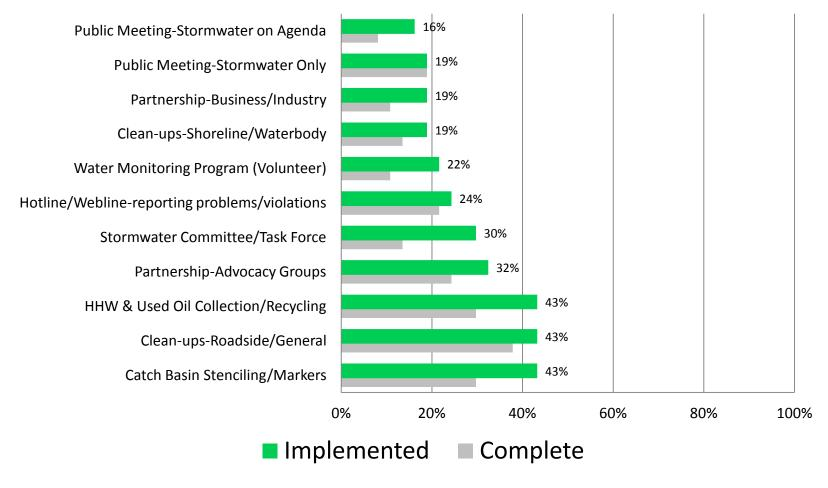
Public Education & Outreach BMPs Metric

Estimated number of residents reached by education program(s)



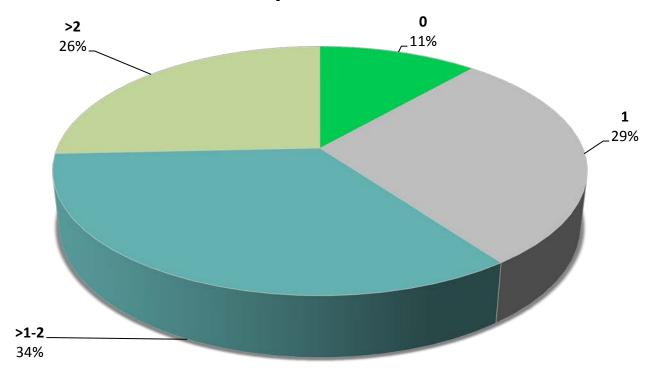
70% reporting (26 of 37 municipalities)

Public Involvement & Participation BMPs (MCM2)



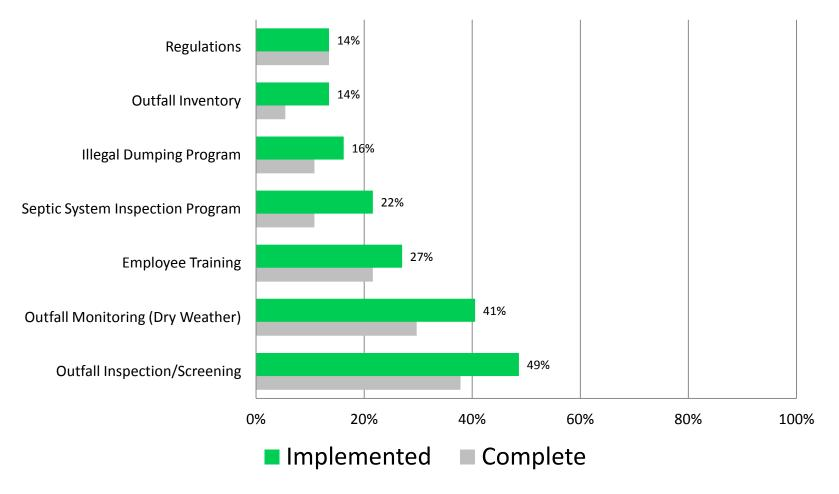
Public Involvement & Participation Metric

Household Hazardous Waste Collection - days sponsored



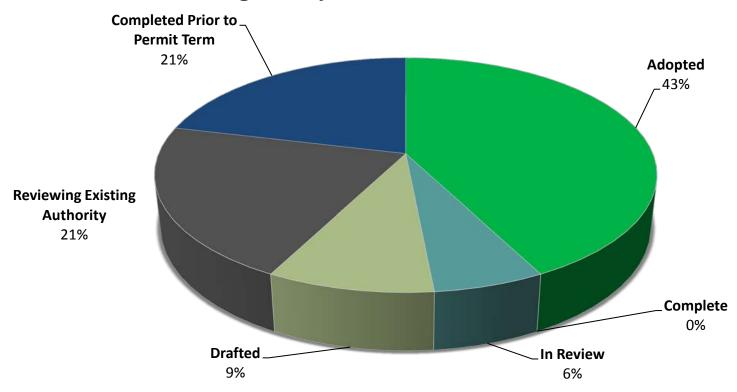
95% reporting (35 of 37 reporting municipalities)

Illicit Discharge Detection & Elimination BMPs (MCM3)



Illicit Discharge Detection & Elimination Metric

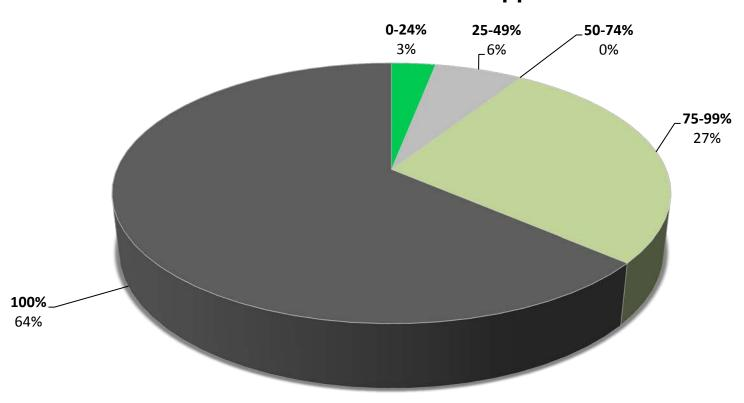
Regulatory Mechanism Status - IDDE



89% reporting (33 of 37 of municipalities)

Illicit Discharge Detection & Elimination Metric

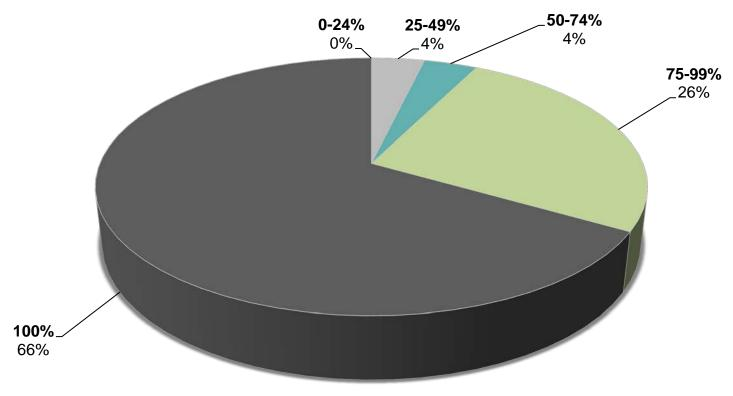
Percent of Outfalls Mapped



89% reporting (33 of 37 municipalities)

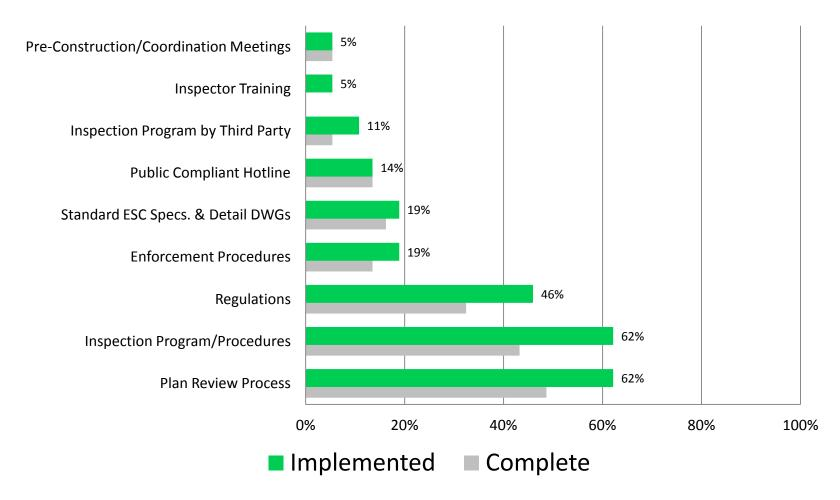
Illicit Discharge Detection & Elimination Metric

Percent of System-Wide Drainage Infrastructure Mapped



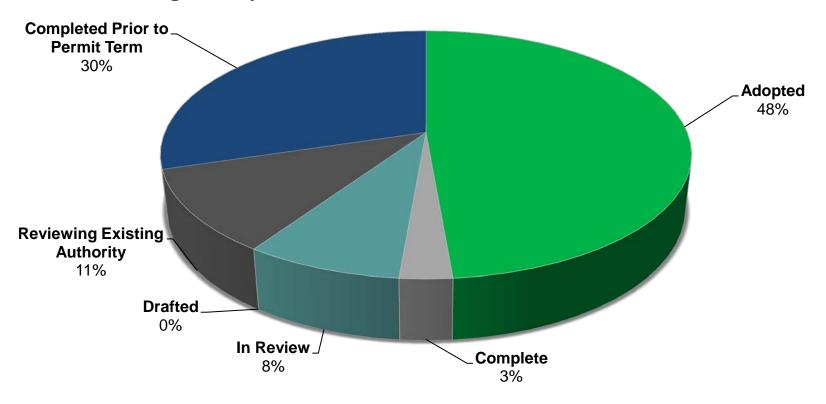
73% reporting (27 of 37 municipalities)

Construction Site Stormwater Run-off Control BMPs (MCM4)



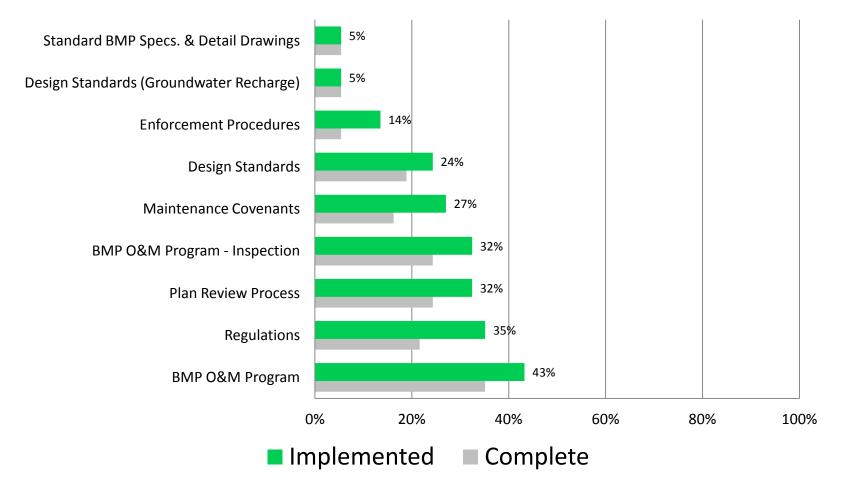
Construction Site Stormwater Run-off Control Metric

Regulatory Mechanism Status - Construction/ESC



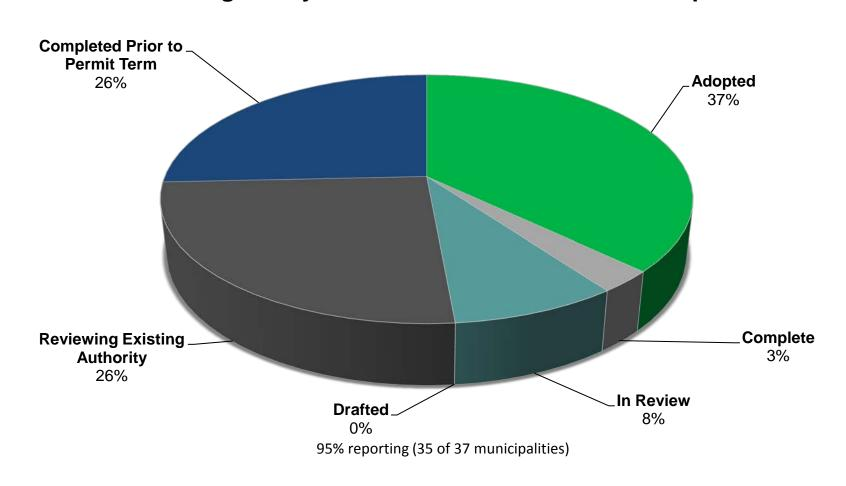
100% reporting (37 of 37 municipalities)

Post-Construction Stormwater Management in New Developments and Redevelopments BMPs (MCM5)

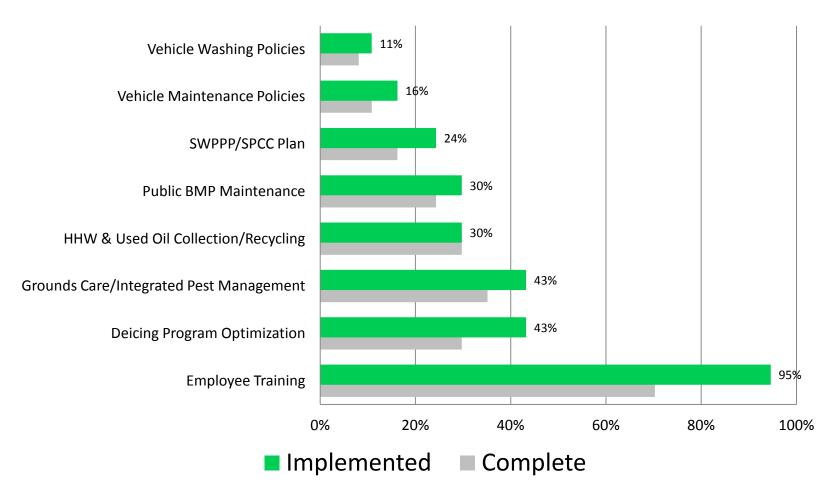


Post-Construction Stormwater Management in New Developments and Redevelopments BMPs (MCM5)

Regulatory Mechanism Status - Post-Development



Pollution Prevention and Good Housekeeping BMPs (MCM6)



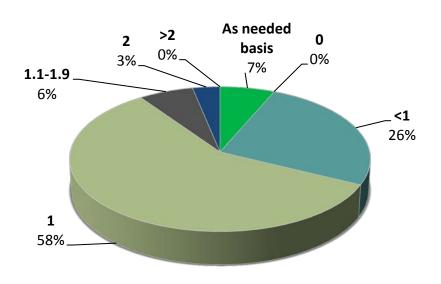
Pollution Prevention and Good Housekeeping Metric Average Annual Catch Basin Cleaning Frequency

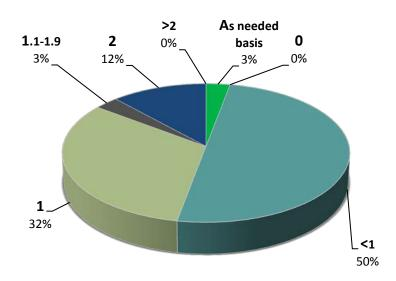
Commercial/Arterial or Other Critical Streets

(Cleanings/year)

Non-Commercial/ Non-Arterial Streets

(Cleanings/year)





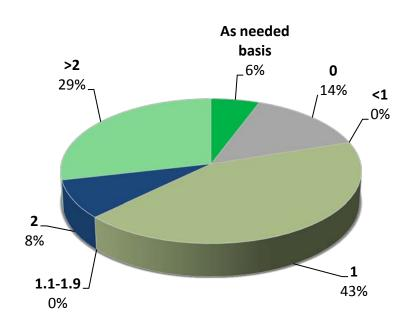
Pollution Prevention and Good Housekeeping Metric Average Annual Street Sweeping Frequency

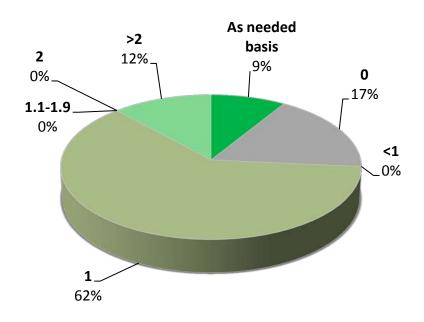
Commercial/Arterial or Other Critical Streets

(Cleanings/year)

Non-Commercial/ Non-Arterial Streets

(Cleanings/year)





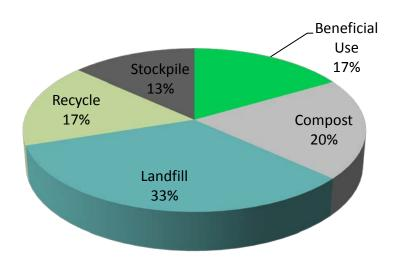
95% reporting (35 of 37 municipalities)

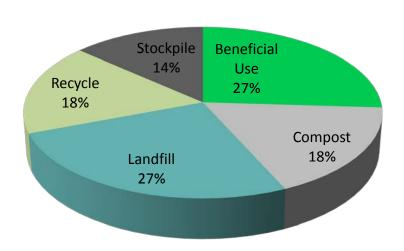
92% reporting (34 of 37 municipalities)

Pollution Prevention and Good Housekeeping Metric Disposal of Material

Catch Basin Screenings

Street Sweepings





81% reporting (30 of 37 municipalities)

62% reporting (23 of 3 municipalities)

Pollution Prevention and Good Housekeeping Metric

De-Icing Products Used

Product	Reported using product
NaCl	23 municipalities
CaCl ₂	3 municipalities
MgCl ₂	1 municipalities
Sand	25 municipalities

Stormwater Management Program Budget

Annual program budget/expenditures

