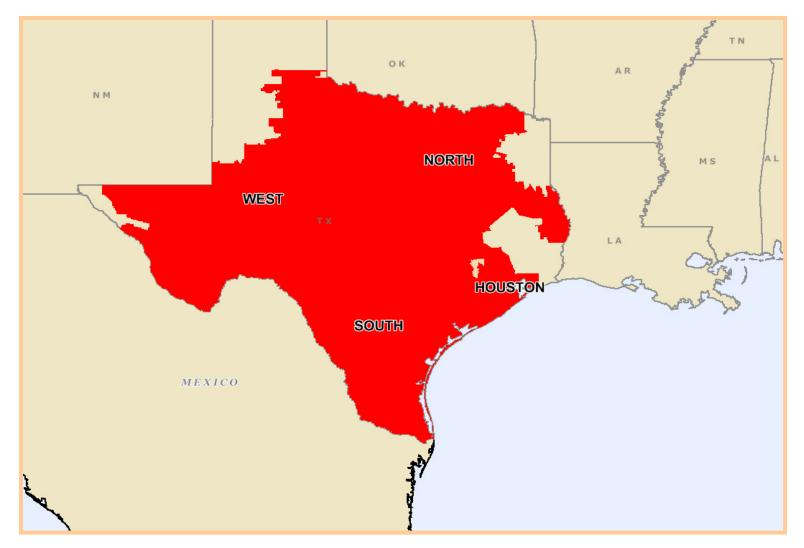
Federal Energy Regulatory Commission • Market Oversight • www.ferc.gov/oversight

Electric Reliability Council of Texas (ERCOT)



Federal Energy Regulatory Commission • Market Oversight • <u>www.ferc.gov/oversight</u>

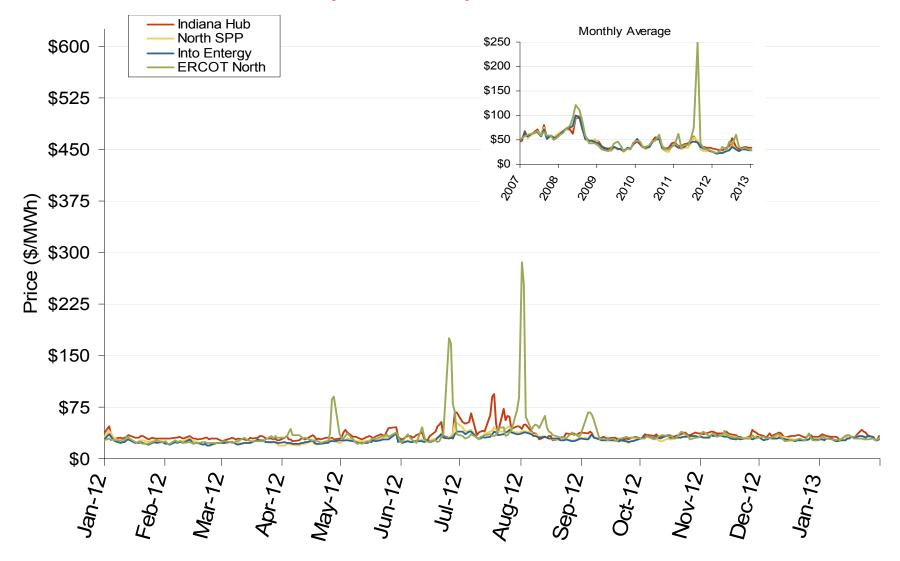
Texas Annual Average Bilateral Prices

Annual Average Day Ahead On Peak Prices (\$/MWh)						
	2008	2009	2010	2011	2012	5-Year Avg
SPP North	\$68.77	\$32.94	\$38.71	\$36.41	\$28.76	\$41.15
ERCOT North	\$73.42	\$34.89	\$41.15	\$61.55	\$34.99	\$49.20

Texas Electric Market: Midwestern Index Prices

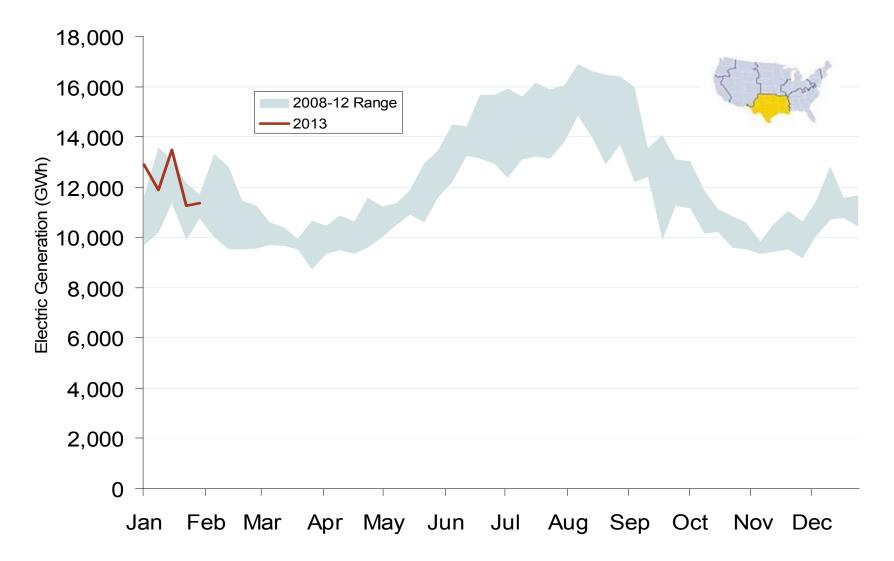
Federal Energy Regulatory Commission • Market Oversight • www.ferc.gov/oversight

Midwestern Daily Index Day-Ahead On-Peak Prices



Federal Energy Regulatory Commission • Market Oversight • <u>www.ferc.gov/oversight</u>

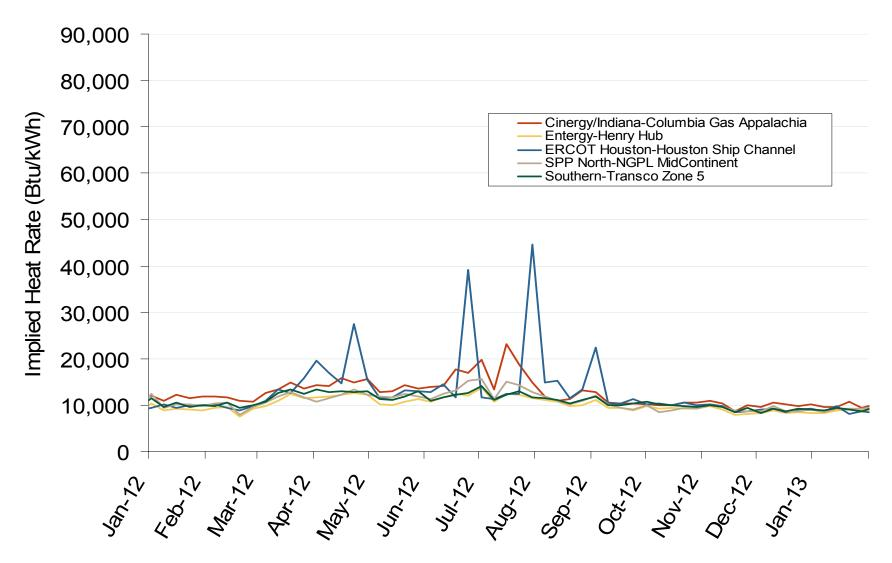
Weekly Generation Output - South Central



Texas Electric Market: South Central Implied Heat Rates

Federal Energy Regulatory Commission • Market Oversight • www.ferc.gov/oversight

Implied Heat Rates at South Central Trading Points - Weekly Avgs.



Federal Energy Regulatory Commission • Market Oversight • <u>www.ferc.gov/oversight</u>

Midwestern Daily Index Day-Ahead On-Peak Prices

