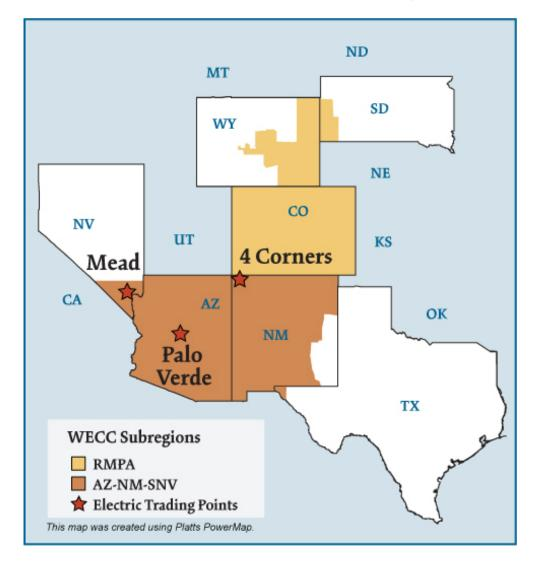
## **Southwest Electric Regions**



### **Southwest Electric Market: Overview and Focal Points**

### Federal Energy Regulatory Commission • Market Oversight • <u>www.ferc.gov/oversight</u>

### **Overview**

### Geography

States covered: All or most of Arizona, New Mexico, Colorado and parts of Nevada, Wyoming and South Dakota.

Reliability region: Rocky Mountain Power Area (RMPA) and Arizona/New Mexico/Southern Nevada Power Area (AZNMSNV) sub-regions of the Western Electric Coordinating Council (WECC)

Balancing authorities: See list on page 5.

Hubs: Four Corners, Mead, Palo Verde

### **RTO/ISO**

None

### **Generation/Supply**

Marginal fuel type: Natural gas

Generating capacity: 45,459 MW (2005)

Capacity reserve: 8,940 MW (2005)

Reserve margin: 24% (2005)

The region has a surplus of generating capacity, with much of the generation in Arizona and the Four Corners area. Transmission capacity to the California market is often fully utilized in the high load periods of the summer. In 2005, the regional reserve margin decreased from 2004 as demand growth outpaced supply additions.

### **Southwest Electric Market: Overview and Focal Points**

### Federal Energy Regulatory Commission • Market Oversight • <u>www.ferc.gov/oversight</u>

### Demand

Peak demand: 36,519 MW (2005)

Peak demand growth: 3.5% (2004–2005)

### Prices

Annual Average of Daily Bilateral Day Ahead On-Peak Prices

Platts "Palo Verde" Index 2004: \$50.09/MWh 2005: \$67.39/MWh 2006: \$57.59/MWh

2007: \$61.74/MWh

### Interconnections/Seams

Generation suppliers export excess power to the rest of the West and particularly to California.

### Balancing Authorities in the Southwest Electric Market

WECC Subregion and Balancing Authority	NERC Acronym		
AZNMSNV			
Arizona Public Service Company	AZPS		
DECA, LLC - Arlington Valley	DEAA		
El Paso Electric Company	EPE		
Gila River Maricopa Arizona	GRMA		
Harquahala L.L.C.	HGMA		
Imperial Irrigation District	IID		
Nevada Power Company	NEVP		
Public Service Company of New Mexico	PNM		
Salt River Project	SRP		
Tucson Electric Power Company	TEPC		
Western Area Power Administration - Lower Colorado	WALC		
RMPA			
Public Service Company of Colorado	PSCO		
Western Area Power Administration - Colorado-Missouri	WACM		

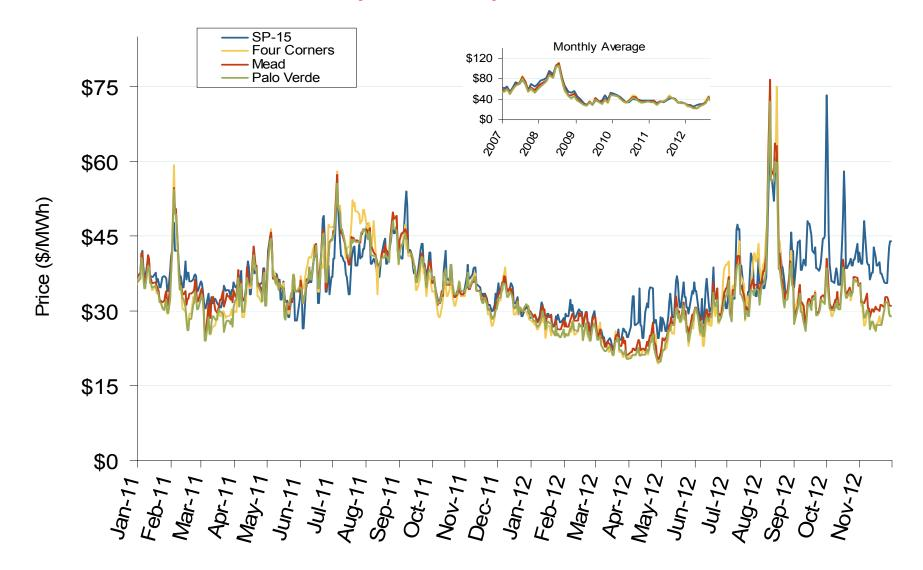
# **Southwest Annual Average Bilateral Prices**

Annual Average Day Ahead On Peak Prices	(\$/MWh)					
	2007	2008	2009	2010	2011	5-Year Avg
Four Corners	\$63.21	\$71.84	\$35.38	\$39.68	\$36.36	\$53.74
Palo Verde	\$61.74	\$71.87	\$34.77	\$38.76	\$36.12	\$52.96
Mead	\$64.49	\$75.63	\$36.58	\$40.11	\$36.94	\$55.36

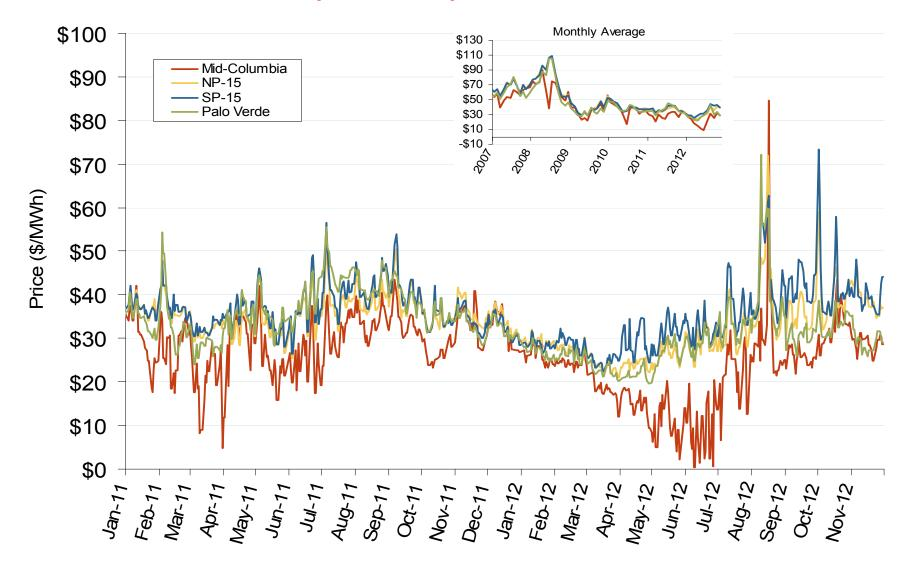
### Southwest Electric Market: Southwestern Index Prices

Federal Energy Regulatory Commission • Market Oversight • www.ferc.gov/oversight

## **Southwestern Daily Index Day-Ahead On-Peak Prices**



## Western Daily Index Day-Ahead On-Peak Prices

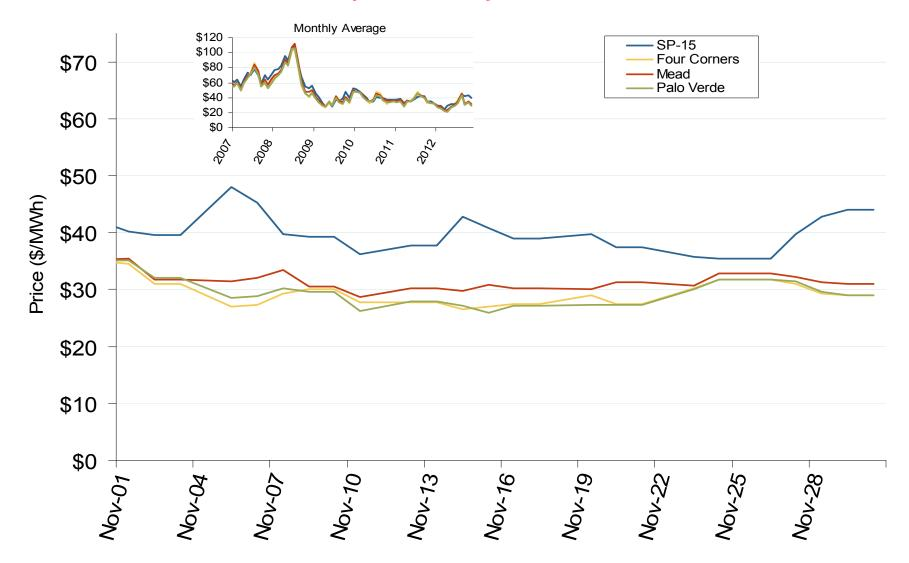


Source: Derived from *Platts* data

### Southwest Electric Market: Last Month's Southwestern Index Prices

Federal Energy Regulatory Commission • Market Oversight • <u>www.ferc.gov/oversight</u>

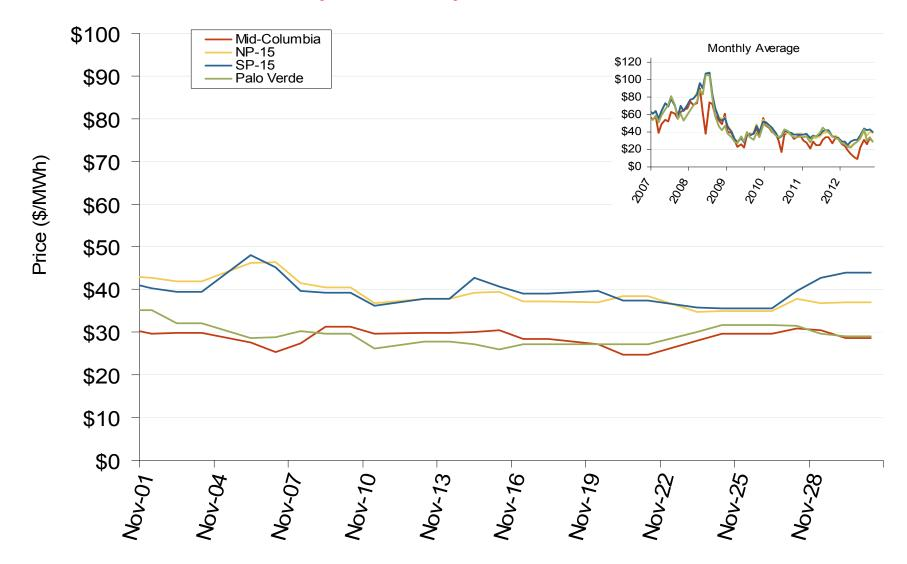
## **Southwestern Daily Index Day-Ahead On-Peak Prices**



### Southwest Electric Market: Last Month's Western Index Prices

Federal Energy Regulatory Commission • Market Oversight • <u>www.ferc.gov/oversight</u>

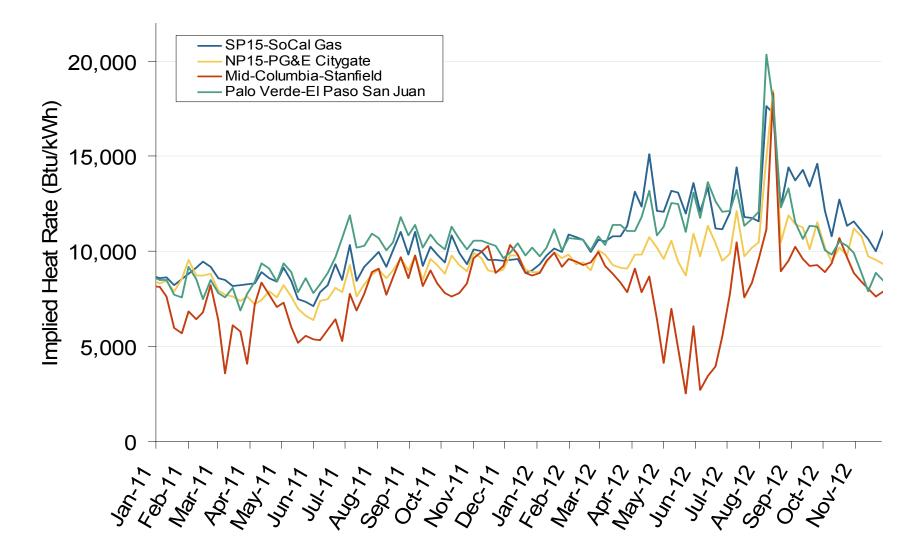
## Western Daily Index Day-Ahead On-Peak Prices



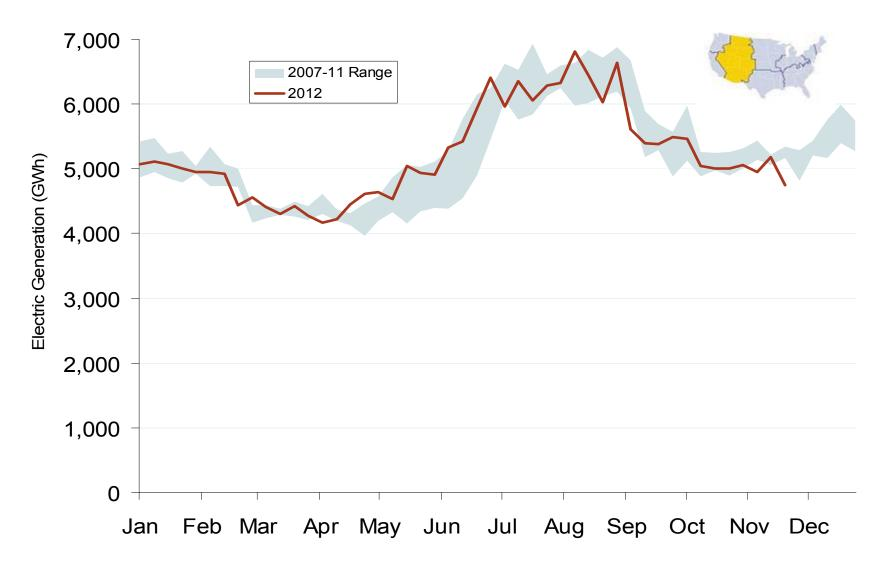
### Southwest Electric Market: Western Implied Heat Rates

Federal Energy Regulatory Commission • Market Oversight • www.ferc.gov/oversight

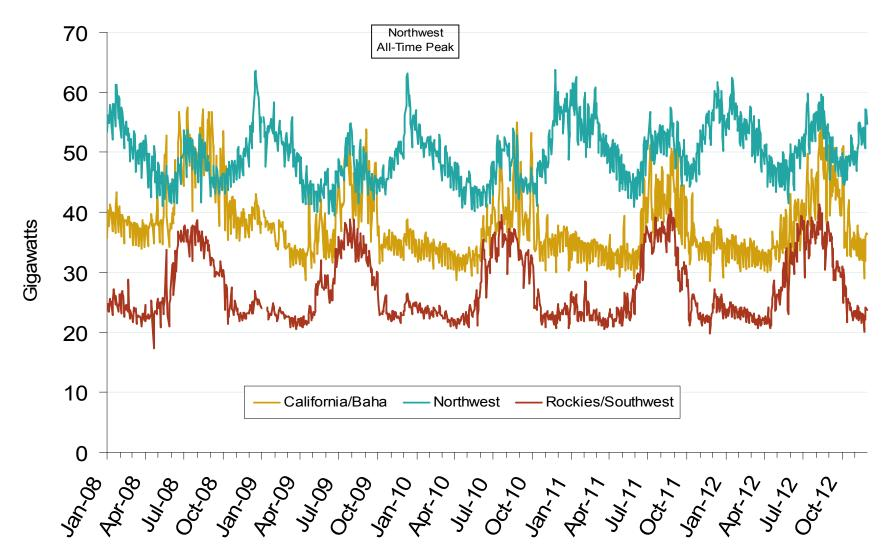
## Implied Heat Rates at Western Trading Points - Weekly Avgs.



## Weekly Generation Output - Rocky Mountains



## Western Daily Actual Peak Demand



Notes: Data does not include weekends and holidays. Some data for 12/31/2008 - 1/9/2009 are not available from WECC

Source: Derived from WECC Daily Report data available at http://wecc.biz