

**City of Calgary** 

#### **Green Cart Composting Pilot**

Carla Bitz Carla.bitz@calgary.ca November 17<sup>th</sup>, 2015





# Calgary, Alberta, Canada






#### **Calgary's Context**



- Population > 1.2 Million
- 3.6 % population growth
- Impacts of our economy
- Challenging climate

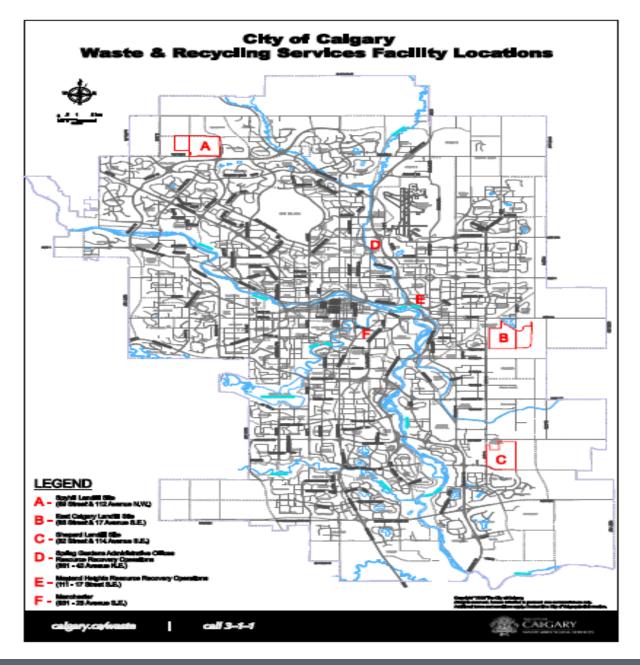


#### **Waste & Recycling Services**




- Blue & Black Cart to all single-family residences
- Collection frequencies
- Education team!







#### **Waste Composition**



- Most of our garbage could be composted
- Waste Comp study every 3 years
- Need for Green Cart Program



#### **Purpose of Green Cart Pilot**

- Gauge citizen satisfaction
- Measure collection tonnages and diversion
- Test collection frequency and understand operational costs
- Refine education and communication tools
- Information for implementing a city-wide program, including processing facility



#### **Pilot Outline**



- March 2012 February 2013
- 4 communities = 7500 households
- Participation was free
- Weekly collection of blue & green carts
- Collected all food and yard waste
- Materials composted at private outdoor facility



#### **Tools for Citizens**



- Starter Kit Included:
  - 120L Green Cart
  - Kitchen Catcher
  - 100 Compostable Bags
  - Paper Yard Waste Bags

#### 2015-11-24

#### City of Calgary



#### **Pilot Measurements**

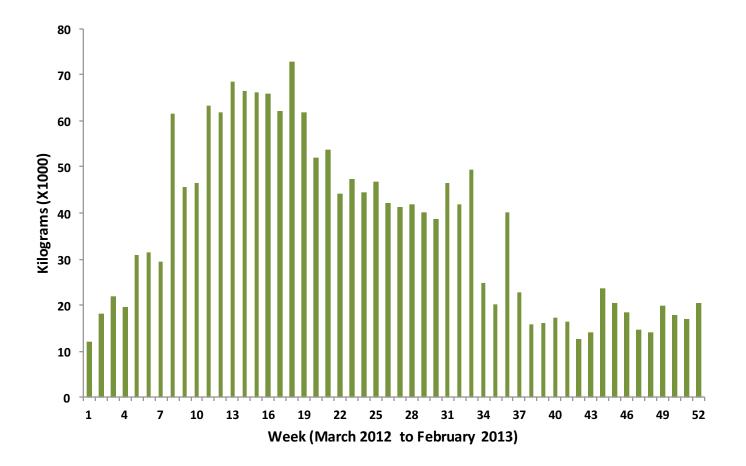


- Green, black and blue cart tonnages
- Green Cart participation
- Material quality
- Excess garbage
- Waste Composition
- Customer experience

(research)



#### **Green Cart Material Collected**









#### **Engagement and Communications**





- 12 open houses
- Information brochure and calendar
  - 2 media events
  - 4 direct mailouts
- Bold signs
- 4 councillor updates

- Household visits
  - Calgary City news blog
- Website, email, 311, social media
- Too Good To Waste Video
- Research (Ipsos Reid)



#### **Ipsos Reid Research**



#### Quantitative Research

• 3 Surveys: February, June,

December 2012

#### Qualitative Research

- 2 Focus Groups
- 10 In-home interviews
- 1 ideation session



#### **Overall Satisfaction with Program**

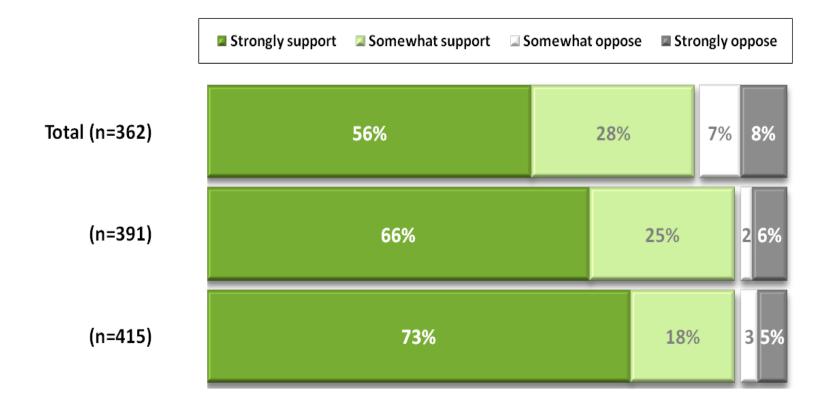




**85**%

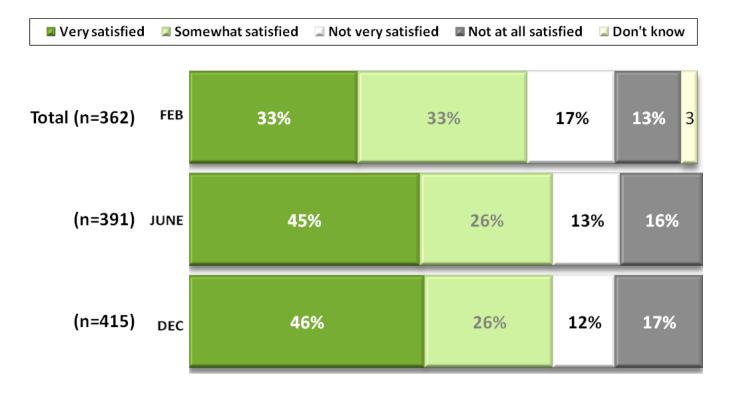


### **Support for a City-Wide Program**



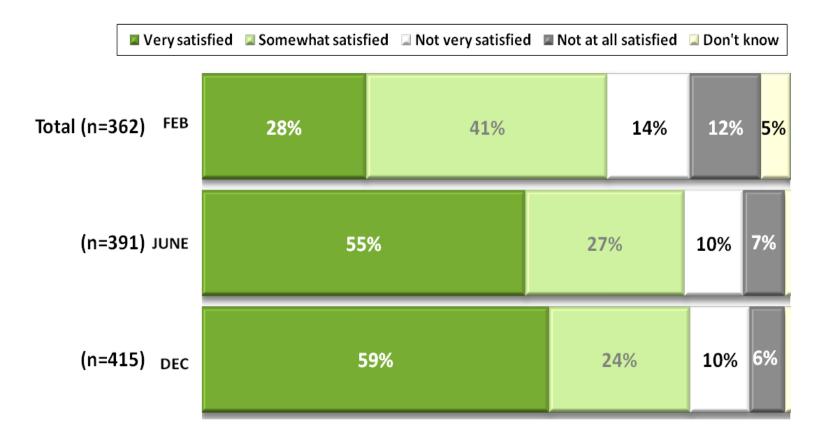


#### **Satisfaction with Revised Collections Schedule**





#### **Satisfaction with Size of Cart**





#### **Key Qualitative Findings**

- Once participants started using the cart, support for the program grew
- Most residents said they would purchase compostable bags or use an alternative method
- Those with back-alley pick-up are less concerned about cart storage rather than those with front set-out.
- Most participants welcome city-wide implementation of the program for its environmental benefits and ease of use.



#### What Worked Well





- Starter kit
- Collection schedules
- Communications and engagement with citizens
- Black cart excess audits
- Low contamination rate average 6%
- High participation rate



### **City-Wide Program**



- Roll-out in 2017
- Public is eager to participate
- Cart size not yet determined
- Excess will be collected
- No plastic bags allowed



### **Calgary's Composting Facility**

- Commissioning and operations of facility to begin in 2017
- P3 Model Public Private Partnership
- Largest indoor composting facility in Canada
- Facility capacity shared between bio-solids and source separated organics





City of Calgary



# **Questions?**

## **Carla Bitz**

**City of Calgary** 

## Carla.bitz@calgary.ca