# Migratory bird hunting activity and harvest during the 2003 and 2004 hunting seasons

**Preliminary Estimates** 

July 2005



Paul I. Padding, Kenneth D. Richkus, Mary T. Moore, Elwood M. Martin, Sheri S. Williams, and Howard L. Spriggs

U.S. Fish and Wildlife Service
Division of Migratory Bird Management
Branch of Harvest Surveys
Laurel, MD

This report should be cited as: Padding, P.I., K.D. Richkus, M.T. Moore, E.M. Martin, S.S. Williams, and H.L. Spriggs. 2005. Migratory bird hunting activity and harvest during the 2003 and 2004 hunting seasons, preliminary estimates. U.S. Department of the Interior, Washington, D.C. U.S.A.

The primary purpose of this report is to facilitate the prompt distribution of timely information. Results are preliminary and may change with the inclusion of additional data.

All Division of Migratory Bird Management reports are available at our home page (http://migratorybirds.fws.gov)

#### Introduction

Since the 1952-53 hunting season, the U.S. Fish and Wildlife Service (FWS) has conducted a survey of Federal Duck Stamp purchasers to estimate waterfowl hunter activity and harvest in the United States. That survey was conducted annually through the 2001-02 hunting season, after which it was replaced by a new migratory game bird harvest survey system. In 1992, the FWS and State Fish and Wildlife Agencies (States) established the Migratory Bird Harvest Information Program (HIP), which was fully operational nationwide by 1999. This cooperative State-Federal program requires licensed migratory game bird hunters to register annually in each state in which they hunt. Each State is responsible for collecting the name, address, and date of birth from each migratory bird hunter, asking each of them a series of general screening questions about his/her hunting success the previous year, and sending all of this information to the FWS. The States are also responsible for providing the migratory bird hunters with proof of compliance to carry while they are hunting. The FWS is responsible for using these data to conduct annual national migratory game bird hunter activity and harvest surveys.

This report presents hunter activity and harvest estimates from the HIP surveys for the 2003-04 and 2004-05 hunting seasons. These estimates are preliminary, pending (1) final counts of the number of HIP registrants in each state each season, and (2) complete audits of all survey response data.

### **HIP Survey Design and Methods**

Sample Frame. The HIP sample frame consisted of people who identified themselves as potential migratory game bird hunters when they purchased State hunting licenses. The States forwarded the sample frame data to the FWS either weekly or twice a month, starting in July and continuing through the end of their migratory bird hunting seasons. People who hunted migratory birds in more than one state had to comply with the HIP requirement in each state in which they hunted. Thus, the sample frame was specific to each state.

Stratification and Sample Selection. States asked each migratory bird hunter a series of short screening questions about the species they hunted and their hunting success the previous year. The list of species/species groups involved (dependent on seasons in each state) included ducks, sea ducks, geese, brant, doves, band-tailed pigeons, woodcock, coots and/or snipe, rails and/or gallinules and sandhill cranes (only in Alaska). We used this prior-year information as a predictor of current year hunting activity and success, and assigned each hunter to a success/activity stratum for each of the 10 species/species groups based on his/her answers to the screening questions. We selected stratified-random samples from each state for each species/species group. We sampled the small group of active/very successful hunters at a high rate, the larger group of less successful hunters at a lower rate, and the very large group of hunters who rarely if ever hunt the species/species group at a very low rate. We administered 5 separate harvest surveys to estimate hunter activity and harvest of: (1) waterfowl (ducks, sea ducks, geese and brant), (2) doves and band-tailed pigeons, (3) woodcock, (4) snipe, rails, gallinules and coots, and (5) sandhill cranes in Alaska.

**Survey Methodology.** Survey forms consisted of a daily hunting diary format, which was used in an effort to reduce memory bias. We asked hunters selected for the surveys to record the date of each hunt, the state and county where they hunted, and how many birds of various species/species groups they personally bagged that day. As a check on hunter's record-keeping and for hunters who forgot to record

their daily hunting information throughout the season, or did not receive the form until after the hunting season began, space was provided on the form to record season totals. Hunter response was voluntary.

Soon after the initial batch of names and addresses was received from a State, we selected stratified-random samples according to predetermined sampling rates. A survey packet including a cover letter and a survey form for recording daily hunting activity was sent to each selected hunter within 1-2 weeks after his/her name was received. The sample selection and initial mailing process continued with each subsequent batch of names and addresses (roughly twice per month), with the last initial mailing occurring on or shortly after the date the season closed in the state. We sent postcards at the close of the season reminding sampled hunters to return their completed survey forms and to thank them for their help. About 3 weeks after this mailing, we sent a follow-up packet with an additional form to each hunter who had not yet responded. Finally, 3-4 weeks later, an additional follow-up packet was sent to the remaining non-respondents.

Analysis. We used standard analyses for stratified samples to obtain estimates of harvest and hunter activity for each state and species/species group combination. The proportion of respondents who hunted (active hunters), their average days hunted, and their average seasonal harvest were calculated and the corresponding totals estimated (active hunters, days hunted, birds bagged) at the state level. We also calculated variance estimates for these parameters and converted to them 95% confidence intervals. The number of days afield and the number of birds harvested were also estimated at the management unit and national levels, along with their corresponding 95% confidence intervals. However, the total number of active hunters (and any averages per active hunter) could not be estimated at the management unit or national levels because some people hunted migratory birds in more than one state. Thus, simply adding the number of active hunters in each state would have overestimated the total number of active hunters.

## **Parts Collection Surveys**

The FWS has conducted a cooperative Waterfowl Parts Collection Survey (PCS) annually to estimate the species, age and sex composition of the duck harvest since 1961 and the species and age composition of the goose harvest since 1962. We provided hunters who agreed to participate in this survey with large, postage-paid "wing envelopes" and asked them to send us a wing from each duck, brant and coot they shot and the tail feathers and primary feather tips from each goose they shot throughout the hunting season. We also asked hunters to report the state, county and date of harvest for each specimen they submitted. After the waterfowl hunting seasons ended, FWS and State biologists examined the specimens to determine the species, age and sex of the birds.

We combined species composition estimates derived from the PCS with harvest estimates from the HIP waterfowl survey to calculate species-specific duck and goose harvest estimates. Similarly, date information provided by PCS participants was combined with HIP survey results to estimate special September season duck and goose harvests. Estimates of the number of immatures per adult in the harvest (age ratio), and the number of males per female (sex ratio) were calculated for each species and state. Because sampling intensity varied among states, we weighted state ratios by harvest estimates from the HIP waterfowl survey to obtain flyway and U.S. ratios.

The FWS has also conducted a Woodcock Wing Collection Survey annually since 1977, primarily to estimate the age and sex composition of the woodcock harvest. Age and sex ratio estimates obtained from the woodcock wings collected in 2003 and 2004 were reported in, "American woodcock population status, 2004" (Kelley, 2005, U.S. Fish and Wildlife Service). This survey was expanded in 1997 to include rail wings to determine the species composition of the rail harvest, and band-tailed pigeon wings to obtain age ratio estimates.

#### **Survey Results**

Waterfowl Hunter Activity and Harvest (Tables 1-7, Figures 1-3). HIP waterfowl harvest survey sample sizes and response rates were 59,259 hunters and 62% for the 2003-04 survey, and 68,681 hunters and 60% for the 2004-05 survey. Species-specific estimates for ducks and geese (Table 1A-E) are presented by flyway. We were unable to split the estimates for Colorado, Montana, New Mexico, and Wyoming into their Central and Pacific Flyway portions for this report, so we arbitrarily assigned all of Colorado, New Mexico, and Wyoming to the Central Flyway and all of Montana to the Pacific Flyway. However, the PCS enabled us to provide Flyway-specific point estimates of duck and goose harvest for those 4 states; those point estimates are shown in Table 2.

We estimated sea duck hunter activity and harvest separately from other ducks for states that had special sea duck seasons and/or regulations (Table 3). Likewise, we estimated brant hunter activity and harvest along the Atlantic and Pacific coasts separately (Table 4). Sea duck and brant harvest estimates are also shown in the species-specific waterfowl estimates in Table 1, but the estimates of sea ducks and brant bagged shown in Tables 3 and 4 are not included in the estimates of birds bagged per active hunter that are shown in Table 1.

Estimates for special September duck seasons are given in Table 5, and Table 6 shows estimates of Canada goose harvest during special resident goose seasons compared to regular season harvest. Table 7 summarizes the waterfowl harvest in Canada; those data were provided by the Canadian Wildlife Service, which conducts annual surveys similar to those conducted in the U.S.

Long-term trends in Federal Duck Stamp sales, duck harvest, and goose harvest since 1961 are shown in Figures 1-3. The curves are locally weighted regression (lowess) lines (Cleveland and Devlin, 1988, J. Am. Stat. Assoc.) that fit a pattern to the majority of the estimates and identify points that deviate from that pattern. The duck and goose harvest graphs both show one lowess line and point estimates for the Federal Duck Stamp-based survey's estimates from 1961-2001 and a separate lowess line and point estimates for the HIP survey estimates for 1999-2004.

Waterfowl Age and Sex Ratios (Tables 8-12, Figures 4-7). The 2003-04 PCS collected 94,110 duck wings and 23,157 goose tails and primary tips, whereas the 2004-05 sample consisted of 82,464 duck wings and 20,722 goose tails and primary tips. State-specific mallard age ratios and flyway-level age ratios for other ducks species are reported in Tables 8 and 9, respectively, followed by state-specific mallard sex ratios (Table 10) and flyway-level sex ratios for other duck species (Table 11). Table 12 gives age ratios for geese. Figures 4-7 show the long-term trends in age ratios of mallards (Figure 4), northern pintails (Figure 5), American black ducks and wood ducks (Figure 6) and lesser scaup (Figure 7). The long-term trends curves are lowess lines.

**Dove and Band-tailed Pigeon Hunter Activity and Harvest (Tables 13-15).** The dove and band-tailed pigeon estimates were based on samples of 39,501 hunters in 2003-04 (64% response rate) and 52,748 hunters in 2004-05 (59% response rate). Estimated numbers of active hunters, days afield, harvest and birds harvested per hunter are given in Table 13 for mourning doves, Table 14 for white-winged doves and Table 15 for band-tailed pigeons.

**Woodcock Hunter Activity and Harvest (Table 16).** Results of the HIP woodcock harvest survey are presented in Table 16. The 2003-04 survey had a sample size of 17,279 hunters and a 64% response rate, and the 2004-05 survey sample size and response rate were 22,728 hunters and 62%.

*Snipe, Rail, Gallinule and Coot Hunter Activity and Harvest (Tables 17-21).* The sample for the 2003-04 snipe, rail, gallinule and coot harvest survey was 16,904 hunters (63% response rate) and 19,935 hunters (59% response rate) for the 2004-05 survey. Tables 17-20 give the estimates for common snipe (Table 17), rails (Table 18; all species combined), gallinules (Table 19) and American coot (Table 20).

We believe that the number of rail wings collected each year is too low to provide reliable annual species composition estimates, even at the flyway and national levels. Therefore, we used 5-year running averages to obtain species-specific rail harvest estimates (Table 21). The 2003-04 estimates are based on the species composition of 1,180 rail wings collected from 1999-2003, and the 2004-05 estimates are based on 1,213 rail wings collected from 2000-2004.

Alaska Sandhill Crane Hunter Activity and Harvest Estimates. The estimates presented below were derived from surveys of 593 (2003-04, 75% response rate) and 621 (2004-05, 74% response rate) Alaska migratory bird hunters. For Alaska's 2003 season, we estimated that 900 active sandhill crane hunters spent 4,100 days hunting cranes and harvested 600 birds. In 2004, an estimated 1,100 active hunters spent 4,400 days hunting cranes and harvested 1,100 birds.

Mid-continent sandhill crane hunting activity and harvest in the Central Flyway states are estimated in a separate annual survey. Results of that survey for the 2003 and 2004 seasons were reported in, "Sandhill crane harvest and hunter activity in the Central Flyway during the 2004-05 hunting season" (Martin, 2005, U.S. Fish and Wildlife Service).

# Acknowledgments

The Harvest Surveys Section's survey clerks (Ellen Griffin, Robert Mack, and Pamela Mathias), mail clerk (Joe Duncan) and secretary (Susane Finucane) were major contributors to this project.

The HIP surveys could not be conducted without the close cooperation of participating states, and we appreciate the efforts of all state personnel who were involved with the HIP at various levels. Appendix A provides a list of individuals who were responsible for getting the HIP sample frame for their state to the FWS. We are also appreciative of the help that we received from all the people that participated in at the 2005 wingbees (Appendix B).

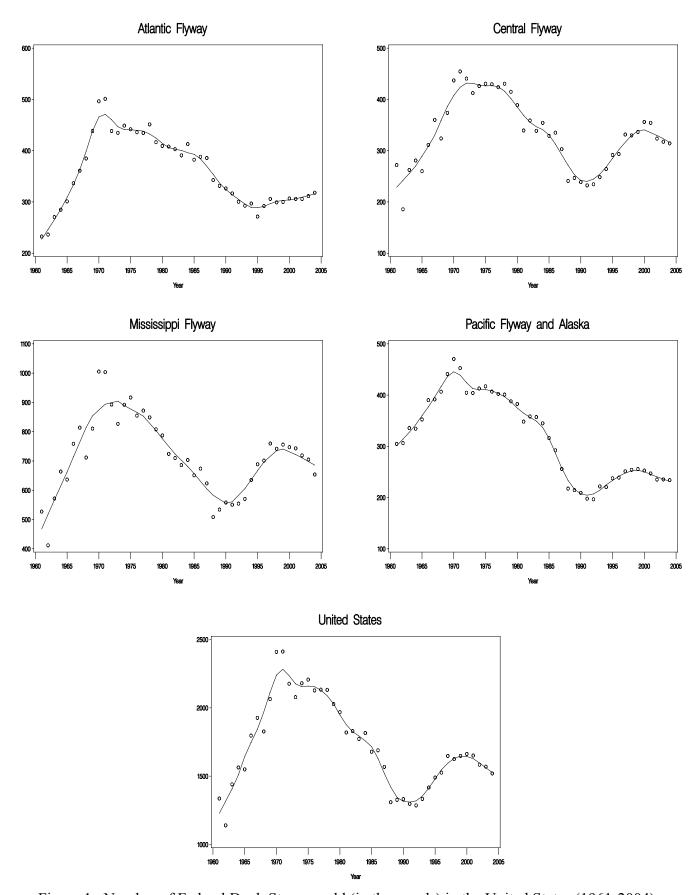


Figure 1. Number of Federal Duck Stamps sold (in thousands) in the United States (1961-2004).

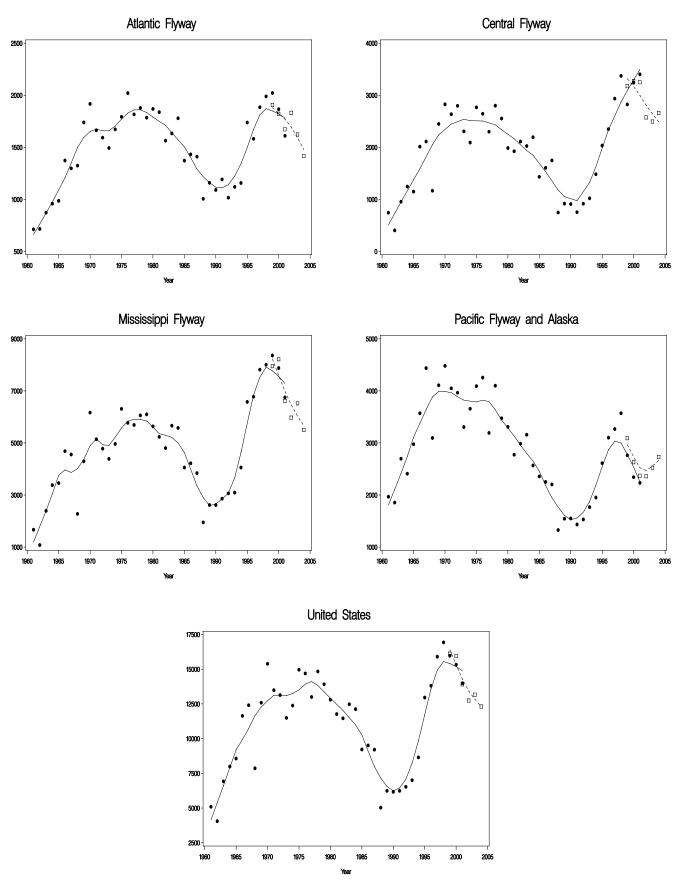


Figure 2. Number of ducks harvested (in thousands) by hunters in the United States, 1961-2004. (Federal Duck Stamp survey - circles and solid line; HIP survey - squares and dashed line.)

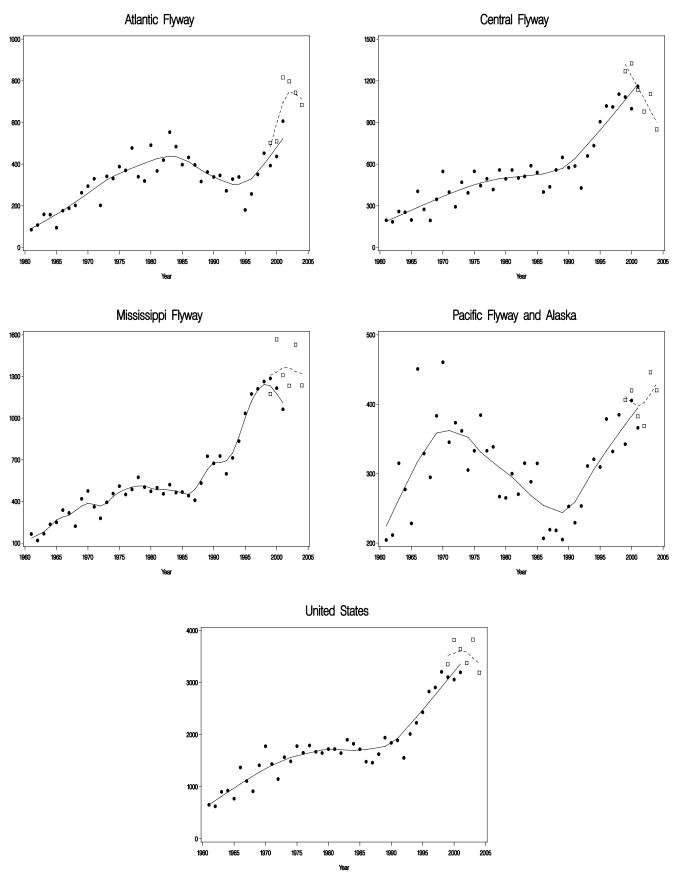


Figure 3. Number of geese harvested (in thousands) by hunters in the United States, 1961-2004. (Federal Duck Stamp survey - circles and solid line; HIP survey - squares and dashed line.)

Table 1A. Preliminary estimates of waterfowl harvest and hunter activity in the Atlantic Flyway during the 2003 and 2004 hunting seasons.

<u> </u>	Connect		Delawa		Florio	
Duck Species Composition	2003	2004	2003	2004	2003	2004
Mallard	11,672	11,877	21,495	21,054	143	345
Domestic Mallard	0	77	649	68	285	345
Black Duck	4,499	3,085	5,652	4,211	0	0
Mallard x Black Duck Hybrid	522	308	278	815	0	173
Mottled Duck	0	0	0	0	8,349	15,097
Gadwall	196	154	1,390	611	214	259
Wigeon	130	77	1,668	679	4,995	4,055
Green-winged Teal	522	1,080	18,438	7,742	9,419	10,956
Blue-winged/Cinnamon Teal	0	0	463	407	30,540	55,990
Northern Shoveler	0	0	3,057	1,562	2,212	2,502
Northern Pintail	65	0	2,038	1,630	1,070	949
Wood Duck	3,586	2,545	7,227	3,939	5,566	8,541
Redhead	0	0	0	0	357	518
Canvasback	65	0	0	0	143	0
Greater Scaup	652	308	0	68	71	604
Lesser Scaup	65	0	0	272	8,135	6,988
Ring-necked Duck	130	0	649	272	37,105	34,077
Goldeneyes	717	308	0	68	0	0
Bufflehead	522	231	741	883	143	1,208
Ruddy Duck	0	0	93	272	357	86
Long-tailed Duck	4,271	4,727	0	0	0	0
	4,271	4,727	0	0	0	0
Eiders			-	-	0	•
Scoters	129	1,773	600	900	*	0
Hooded Merganser	65	77	463	679	1,284	2,502
Other Mergansers	391	771	0	68	357	431
Other Ducks	0	0	0	0	1,356	2,674
Total Duck Harvest	28,200±24%	27,400±19%	64,900±26%	46,200±18%	112,100±24%	148,300±39%
Total Active Duck Hunters <sup>a</sup>	3,000±14%	2,900±15%	3,000±12%	4,500±12%	12,900±26%	12,400±26%
Total Duck Hunter Days Afield <sup>a</sup>	16,800±17%	16,700±18%	16,800±17%	32,400±16%	70,500±25%	75,600±40%
Seasonal Duck Harvest Per Hunter <sup>a</sup>	7.9±28%	7.2±24%	21.4±29%	10.1±22%	8.7±35%	12.0±47%
Goose Species Composition						
Canada Goose	18,661	20,400	11,703	14,003		
Snow Goose	39	0	12,115	12,397		
Blue Goose	0	0	82	0		
Ross's Goose	0	0	0	0		
White-fronted Goose	0	0	0	0		
Brant	2,500	1,000	1,500	600		
Other Geese	0	0	0	0		
Total Goose Harvest	21,200±21%	21,400±28%	25,400±22%	27,000±24%	3,800±89% <sup>c</sup>	300±195% <sup>d</sup>
Total Active Goose Hunters <sup>b</sup>	2,800±14%	3,000±12%	4,700±12%	4,300±12%	1,000±58%	200±138%
Total Goose Hunter Days Afield <sup>b</sup>	15,300±20%	17,500±19%	25,300±15%	28,700±22%	3,300±90%	1,100±151%
Seasonal Goose Harvest Per Hunter <sup>b</sup>	6.7±25%	6.8±31%	5.1±25%	6.1±27%	3.8±106%	1.5±239%
Commis Circo						
Sample Sizes	200	202	605	672	1 571	1 710
Duck Wings Goose Tails	399 515	282 453	695 290	672 302	1,571 0	1,719 0
Federal Duck Stamps Sold	6,055	5,774	7,468	7,340	18,708	18,787
reuerai Duck Stamps Solu	0,033	3,774	7,408	7,340	10,708	10,/8/

Table 1A. Preliminary estimates of waterfowl harvest and hunter activity in the Atlantic Flyway during the 2003 and 2004 hunting seasons.

Duck Species Composition   2003   2004   2004   2003   2004   2003   2004   2		Georg	ia	Main	e	Maryla	and
Domeste Mallard   2.475   79	Duck Species Composition						
Black Duck Hybrid   0	Mallard	15,013	10,200	12,025	12,218	77,441	69,754
Mallard x Black Duck Hybrid         0         179         510         317         998         1,689           Motheld Duck         165         0         2,288         0         12,375         5,376         1,168         0         1,277         0         1,277         0         1,277         0         0         1,247         1,039         0         0         0         1,247         1,039         0         0         0         1,247         1,039         0	Domestic Mallard	2,475	179	51	106	3,866	2,598
Mottled Duck         165         0         0         0         0         0           Gadwall         5,74         3,40         51         159         4,79         2,208           Wigeon         825         895         306         264         5,756         1,169           Green-winged Clarl         4019         3,788         359         0         1,247         1,039           Northern Showler         990         1,074         0         0         242         1,039           Northern Flutial         4,95         0         357         1,59         3,242         1,169           Wood Duck         74,076         51,537         382         4,231         14,840         1,182           Redhead         165         0         0         0         0         24         1,69           Wood Duck         165         0         0         0         0         24         1,69           Wood Duck         165         0         0         0         0         2,41         2,99           Clear Scape         165         0         0         0         0         3,74         2,338           Lesser Scaup         2.1	Black Duck	495	0	5,045		15,837	15,977
Gadwall         5.774         3.400         51         159         4.739         2.208           Wigeon         825         895         306         264         5.756         1.169           Green-winged Clanamon Teal         4.619         3.758         5.248         2.750         1.636         22.732           Blue-winged Clanamon Teal         4.619         3.758         5.248         2.750         1.6336         22.732           Northern Pinal         4.95         0         1.674         1.09         0         6.24         390           Northern Pinal         4.95         0         0         0         0         6.24         390           Wood Dack         7.4076         51,537         3.822         4.231         1.434         1.1821           Rethead         1.65         0         0         0         2.619         7.534           Greater Scaup         1.65         0         0         0         2.619         7.534           Lesser Scaup         1.159         3.579         4.59         5.29         2.288         4.93           Burliebead         1.95         3.57         1.745         1.25         1.039           Burl	Mallard x Black Duck Hybrid	0	179	510	317	998	1,689
Wigeon         825         895         306         264         5,736         1,166           Green-winged/Clanamon Teal         4,619         3,758         5,248         2,750         16,336         22,732           Blue-winged/Clanamon Teal         1,795         3,758         459         0         1,247         1,039           Northern Shaveler         990         1,074         0         0         624         390           Northern Pintail         495         0         357         159         3,242         1,69           Wood Duck         74,076         51,537         3,822         4,231         14,840         11,821           Redhead         165         0         0         0         0         264         900           Carwarshack         165         0         0         0         0         2,19         7,534           Redhead         165         0         0         0         0         3,741         2,238           Lesser Scaup         165         358         0         0         0         3,741         2,238           Lesser Scaup         1,53         3,748         649         2,50         1,474         1,744	Mottled Duck	165	0	0	0	0	0
Green-winged Teal         4.619         3.758         5.248         2.750         16,336         22.732           Blue-winged/Cimamon Teal         3.795         3.758         4.99         0         1.247         1.039           Northern Shoveler         990         1,074         0         0         6.24         3.99           Northern Pintal         495         0         3.57         159         3.242         1.169           Wood Duck         74,076         51,537         3.822         4,231         14,840         11.821           Redhead         165         0         0         0         6.24         909           Greatr Seaup         165         0         0         0         3,741         2,388           Ring-necked Duck         11,879         3,579         459         529         2,868         4,936           Goldeneyes         165         0         357         7,64         1,798         10,226         8,703           Goldeneyes         165         0         357         7,64         1,798         10,226         8,703           Bufflehead         495         537         764         1,798         10,226         8,703	Gadwall	5,774	3,400	51	159	4,739	2,208
Green-winged Teal	Wigeon	825	895	306	264	5,736	1,169
Blue-wingedCimamon Teal   3,795   3,758   459   0   1,247   1,039   Northern Pintal   495   0   357   159   3,242   1,169   Wood Duck   74,076   51,517   3,822   4,231   14,840   11,821   Redhead   165   0   0   0   0   0   2,619   97,534   Greater Scaup   165   0   0   0   0   0   3,741   2,338   Canavashack   165   0   0   0   0   0   3,741   2,338   Canavashack   165   0   0   0   0   3,741   2,338   Canavashack   165   0   0   0   0   3,741   2,338   Canavashack   11,879   3,579   459   5,29   2,868   4,936   Goldencyes   165   0   357   1,745   12,25   1,039   Coldencyes   165   0   357   1,745   12,25   1,039   Coldencyes   165   0   357   1,745   12,25   1,039   Coldencyes   165   0   0   57   1,745   12,26   8,703   Rudy Duck   0   0   0   5,33   744   649   6		4,619	3,758	5,248	2,750	16,336	22,732
Northern Shoveler         990         1,074         0         6,24         390           Northern Pintall         495         0         357         159         3,242         1,169           Wood Duck         74,076         51,537         3,822         4,231         14,840         11,821           Redhead         165         0         0         0         624         90           Canwashack         165         0         0         0         3,741         2,338           Greater Scaup         2,310         358         0         0         0         3,741         2,338           Ring-necked Duck         11,879         3,579         459         529         2,288         4,936           Goldeneyes         165         0         357         764         1,798         10,226         8,703           Bufflehead         495         537         764         1,798         10,226         8,703           Buddy Duck         0         0         0         2,612         1,754         2,992         1,511           Eiders         0         0         0         2,612         1,754         2,992         1,511           Eiders </td <td>Blue-winged/Cinnamon Teal</td> <td>3,795</td> <td></td> <td></td> <td></td> <td></td> <td></td>	Blue-winged/Cinnamon Teal	3,795					
Northern Pintail		· ·			0		
Wood Duck         74,076         51,537         3,822         4,231         14,840         11,821           Redehead         165         0         0         624         909           Canvasback         165         0         0         0         2,619         7,534           Greater Scaup         165         0         0         0         0,357         1,245           Lesser Scaup         2,310         358         0         0         0,357         1,485           Ring-necked Duck         11,879         3,579         459         529         2,868         4,936           Goldeneyes         165         0         357         764         1,798         10,226         8,703           Bullehead         495         537         764         1,798         10,226         8,703           Buddy Duck         0         0         0         2,612         1,734         2,092         1,511           Eiders         0         0         0         2,612         1,734         2,092         1,511           Scales         0         0         14,721         4,210         16,608         18,738           Hooded Merganser         0 </td <td></td> <td></td> <td>•</td> <td></td> <td>159</td> <td></td> <td></td>			•		159		
Redhead         165         0         0         624         999           Canvasback         165         0         0         0         2,619         7,534           Greater Scaup         165         0         0         0         3,741         2,338           I esser Scaup         2,310         3,588         0         0         10,350         14,808           Ring-necked Duck         11,879         3,579         459         529         2,868         4,936           Goldeneyes         165         0         357         1,745         125         1,039           Butliflehead         495         537         764         1,798         10,22         8,703           Ruddy Duck         0         0         0         2,612         1,754         2,092         1,511           Eiders         0         0         2,612         1,754         2,092         1,511           Eiders         0         0         14,721         4,210         16,608         18,738           Hooded Merganser         3,135         2,147         764         740         1,122         1,988           Other Duck Harvest         127,00±56%         81,600±37%<			51.537				
Camababack Greater Scaup         165         0         0         0         2,619         7,534           Greater Scaup         2,310         358         0         0         0         3,741         2,338           I csser Scaup         2,310         358         0         0         10,350         14,808           Ring-necked Duck         11,879         3,579         459         529         2,868         4,936           Goldeneyes         165         0         357         1,745         1225         1,039           Bufflehead         495         537         764         1,798         10,226         8,703           Buddy Duck         0         0         0         55         1,774         2,092         1,511           Eriders         0         0         0         28,967         14,736         0         0         1511           Scotes         0         0         14,721         4,210         16,608         18,738           Hooded Merganser         3,135         2,147         764         740         1,122         1,948           Other Ducks         0         0         1,783         264         1,372         1,689 <td></td> <td>· ·</td> <td></td> <td></td> <td></td> <td></td> <td></td>		· ·					
Greater Seaup         165         0         0         0         3,741         2,338           Lesser Seaup         2,310         358         0         0         10,350         14,808           Ring-necked Duck         11,879         3,579         459         529         2,868         4,936           Goldeneyes         165         0         357         1,745         125         1,039           Bufflehead         495         537         764         1,798         10,226         8,703           Ruddy Duck         0         0         0         2,612         1,754         2,092         1,511           Eiders         0         0         2,612         1,754         2,092         1,511           Eiders         0         0         14,721         4,210         16,608         18,738           Hodd Merganser         3,135         2,147         764         740         1,122         1,948           Other Ducks         0         0         1,783         264         1,372         1,689           Other Ducks         0         0         0         19,00         0         0           Total Duck Harvest         127,200±56%				_	-		
Lesser Scaup         2,310         358         0         0         10,350         14,808           Ring-necked Duck         11,879         3,579         459         529         2,868         4,936           Goldeneyes         165         0         357         1,745         125         1,039           Bufflehead         495         537         764         1,798         10,226         8,703           Ruddy Duck         0         0         0         253         748         649           Long-tailed Duck         0         0         2,612         1,754         2,092         1,511           Estiders         0         0         0         28,677         14,736         0         1511           Scoters         0         0         0         14,721         42,10         16,608         18,738           Hooded Merganser         3,135         2,147         764         740         1,122         1,948           Other Mergansers         0         0         1,783         264         1,372         1,689           Other Mergansers         1         0         0         0         0         0         0         0				•	-		
Ring-necked Duck         11,879         3,579         459         529         2,868         4,936           Goldeneyes         165         0         357         1,745         1,25         1,039           Bufflehead         495         537         764         1,748         10,226         8,703           Ruddy Duck         0         0         0         1,754         2,092         1,511           Long-tailed Duck         0         0         2,612         1,754         2,092         1,511           Eiders         0         0         14,721         14,210         16,608         18,738           Hooded Merganser         3,135         2,147         764         740         1,122         1,948           Other Ducks         0         0         1,783         264         1,372         1,689           Other Ducks         0         0         1,783         264         1,372         1,689           Other Duck Harvest         127,200±56%         81,600±37%         78,300±32%         51,800±34%         197,400±14%         195,500±15%           Total Active Duck Hunter Days Afield*         113,100±58%         67,500±29%         27,500±26%         26,600±30%         112,400±11% </td <td></td> <td></td> <td></td> <td>_</td> <td>-</td> <td>· ·</td> <td></td>				_	-	· ·	
Goldeneyes         165         0         357         1,745         125         1,039           Bufflehead         495         537         764         1,798         10,226         8,703           Buddy Duck         0         0         0         53         748         649           Long-tailed Duck         0         0         2,612         1,734         2,092         1,511           Eiders         0         0         2,8967         14,736         0         151           Scotes         0         0         14,721         4,210         16,608         18,738           Hooded Mergansers         3,135         2,147         764         740         1,122         1,948           Other Mergansers         0         0         1,783         264         1,372         1,689           Other Ducks         127,200±56%         81,600±37%         78,300±32%         51,800±34%         197,400±14%         195,500±15%           Total Active Duck Hunters³         18,500±38%         13,200±24%         6,100±31%         5,700±26%         19,700±48%         20,600±9%           Total Active Duck Hunter Days Afield*         113,100±58%         67,500±29%         27,500±26%         26,600±30%							
Burlhehead         495         537         764         1,798         10,226         8,703           Ruddy Duck         0         0         0         533         748         649           Long-tailed Duck         0         0         2,612         1,754         2,092         1,511           Eiders         0         0         28,967         14,736         0         151           Scoters         0         0         14,721         4,210         16,608         18,738           Hooded Merganser         3,135         2,147         764         740         1,122         1,948           Other Ducks         0         0         0         0         0         0         0           Other Ducks         0         0         0         0         0         0         0           Total Duck Harvest         127,200±56%         81,600±37%         78,300±32%         51,800±34%         197,400±14%         195,500±15%           Total Active Duck Hunters         18,500±38%         13,200±24%         6,100±31%         5,700±26%         19,700±8%         20,600±9%           Total Active Duck Hunters         18,500±38%         67,500±29%         27,500±26%         26,600±30%			•				
Ruddy Duck         0         0         53         748         649           Long-tailed Duck         0         0         2,612         1,754         2,092         1,511           Eiders         0         0         28,967         14,736         0         151           Scoters         0         0         14,721         4,210         16,608         18,738           Hooded Merganser         3,135         2,147         764         740         1,122         1,948           Other Ducks         0         0         1,783         264         1,372         1,689           Other Duck         0         0         0         0         0         0         0           Total Duck Harvest         127,200±56%         81,600±37%         78,300±32%         51,800±34%         197,400±14%         195,500±15%           Total Active Duck Hunters*         18,500±38%         13,200±24%         6,100±31%         57,00±26%         197,400±14%         190,600±9%           Seasonal Duck Harvest Per Hunter*         6.9±68%         67,200±29%         27,500±26%         26,600±30%         112,400±11%         110,90±12%           Seasonal Coose         25,300         21,220         9,637         7,000 <td></td> <td></td> <td></td> <td></td> <td></td> <td></td> <td></td>							
Long-tailed Duck         0         0         2,612         1,754         2,092         1,511           Eiders         0         0         28,967         14,736         0         0         15           Scoters         0         0         14,721         4,210         16,608         18,738           Hooded Merganser         3,135         2,147         764         740         1,122         1,948           Other Mergansers         0         0         1,783         264         1,372         1,688           Other Ducks         0         0         0         0         0         0         0           Total Duck Harvest         127,200±56%         81,600±37%         78,300±32%         51,800±34%         197,400±14%         195,500±15%           Total Active Duck Hunters         18,500±38%         13,200±24%         6,100±31%         5,700±26%         19,700±8%         20,600±9%           Total Active Duck Hunters         18,500±38%         67,500±29%         27,500±26%         26,600±30%         112,400±11%         110,900±12%           Seasonal Duck Hunter Days Afield         113,100±58%         67,500±29%         27,500±26%         26,600±30%         112,400±11%         110,900±12%           Soo					· ·		
Eiders         0         0         28,967         14,736         0         151           Scoters         0         0         14,721         4,210         16,688         18,738           Hooded Merganser         3,135         2,147         764         740         1,122         1,948           Other Ducks         0         0         1,783         264         1,372         1,689           Other Ducks         0         0         0         0         0         0         0           Total Duck Harvest         127,200±56%         81,600±37%         78,300±32%         51,800±34%         197,400±14%         195,500±15%           Total Active Duck Hunters³         18,500±38%         13,200±24%         6,100±31%         5,700±26%         19,700±8%         20,600±9%           Total Duck Hunter Days Affield*         113,100±58%         67,500±29%         27,500±26%         26,600±30%         112,400±11%         110,900±12%           Seasonal Duck Harvest Per Hunter³         6.9±68%         6.2±44%         5.2±44%         5.5±42%         9.1±16%         8.5±17%           Goose Species Composition         2         2         2         2         2         2         2         2         2         2							
Scoters         0         0         14,721         4,210         16,608         18,738           Hooded Merganser         3,135         2,147         764         740         1,122         1,948           Other Ducks         0         0         0         1,783         264         1,372         1,689           Other Ducks         0         0         0         0         0         0         0         0           Total Duck Harvest         127,200±56%         81,600±37%         78,300±32%         51,800±34%         197,400±14%         195,500±15%           Total Active Duck Hunters*         18,500±38%         13,200±24%         6,100±31%         5,700±26%         19,700±8%         20,600±9%           Total Duck Hunter Days Affield*         113,100±58%         67,500±29%         27,500±26%         26,600±30%         112,400±11%         110,900±12%           Seasonal Duck Harvest Per Hunter*         6,9±68%         6.2±44%         5.2±44%         5.5±42%         9,1±16%         8.5±17%           Goose Species Composition         25,300         21,200         9,637         7,000         131,431         141,974           Snow Goose         0         0         0         0         0         4,818	· ·	*	*			,	
Hooded Merganser							
Other Mergansers         0         0         1,783         264         1,372         1,689           Other Ducks         0         0         0         0         0         0         0         0           Total Duck Harvest         127,200±56%         81,600±37%         78,300±32%         51,800±34%         197,400±14%         195,500±15%           Total Active Duck Hunters*         18,500±38%         13,200±24%         6,100±31%         5,700±26%         19,700±8%         20,600±9%           Total Duck Hunter Days Afield*         113,100±58%         67,500±29%         27,500±26%         26,600±30%         112,400±11%         110,900±12%           Seasonal Duck Harvest Per Hunter*         6.9±68%         6.2±44%         5.2±44%         5.5±42%         9.1±16%         8.5±17%           Goose Species Composition         2         2         2         2         2         2         2         2         3         2         4         4         11,41         141,974         141,974         141,974         141,974         141,974         141,974         141,974         141,974         141,974         141,974         141,974         141,974         141,974         141,974         141,975         141,175         141,175         141,175		*		· ·			
Other Ducks         0         0         0         0         0         0           Total Duck Harvest         127,200±56%         81,600±37%         78,300±32%         51,800±34%         197,400±14%         195,500±15%           Total Active Duck Hunters³         18,500±38%         13,200±24%         6,100±31%         5,700±26%         19,700±8%         20,600±9%           Total Duck Hunter Days Afield³         113,100±58%         67,500±29%         27,500±26%         26,600±30%         112,400±11%         110,900±12%           Seasonal Duck Harvest Per Hunter³         6.9±68%         6.2±44%         5.2±44%         5.5±42%         9.1±16%         8.5±17%           Goose Species Composition         0         463         0         4,818         5,426           Snow Goose         25,300         21,200         9,637         7,000         131,431         141,974           Snow Goose         0         0         463         0         4,818         5,426           Blue Goose         0         0         0         0         0         0           Ross's Goose         0         0         0         0         0         0           Ross's Goose         0         0         0         0		•					
Total Duck Harvest         127,200±56%         81,600±37%         78,300±32%         51,800±34%         197,400±14%         195,500±15%           Total Active Duck Hunters <sup>a</sup> 18,500±38%         13,200±24%         6,100±31%         5,700±26%         19,700±8%         20,600±9%           Total Duck Hunter Days Afield <sup>b</sup> 113,100±58%         67,500±29%         27,500±26%         26,600±30%         112,400±11%         110,900±12%           Seasonal Duck Harvest Per Hunter <sup>a</sup> 6.9±68%         6.2±44%         5.2±44%         5.5±42%         9.1±16%         8.5±17%           Goose Species Composition         25,300         21,200         9,637         7,000         131,431         141,974           Snow Goose         0         0         463         0         4,818         5,426           Blue Goose         0         0         0         0         452         0           Ros's Goose         0         0         0         0         452         0           Ros's Goose         0         0         0         0         0         0         0           Brant         0         0         0         0         0         0         0         0           Total Goose Harvest				·			
Total Active Duck Hunters <sup>a</sup> 18,500±38%         13,200±24%         6,100±31%         5,700±26%         19,700±8%         20,600±9%           Total Duck Hunter Days Afield <sup>a</sup> 113,100±58%         67,500±29%         27,500±26%         26,600±30%         112,400±11%         110,900±12%           Seasonal Duck Harvest Per Hunter <sup>a</sup> 6.9±68%         6.2±44%         5.2±44%         5.5±42%         9.1±16%         8.5±17%           Goose Species Composition           Canada Goose         25,300         21,200         9,637         7,000         131,431         141,974           Snow Goose         0         0         463         0         4,818         5,426           Blue Goose         0         0         0         0         452         0           Ross's Goose         0         0         0         0         0         0         0           Ross's Goose         0	Other Ducks	0	0	0	0	0	0
Total Duck Hunter Days Afield*         113,100±58%         67,500±29%         27,500±26%         26,600±30%         112,400±11%         110,900±12%           Seasonal Duck Harvest Per Hunter*         6.9±68%         6.2±44%         5.2±44%         5.5±42%         9.1±16%         8.5±17%           Goose Species Composition         25,300         21,200         9,637         7,000         131,431         141,974           Anow Goose         0         0         463         0         4,818         5,426           Blue Goose         0         0         0         0         452         0           Ross's Goose         0         0         0         0         0         0         0           White-fronted Goose         0	Total Duck Harvest	127,200±56%	81,600±37%	78,300±32%	51,800±34%	197,400±14%	195,500±15%
Seasonal Duck Harvest Per Hunter <sup>a</sup> 6.9±68%         6.2±44%         5.2±44%         5.5±42%         9.1±16%         8.5±17%           Goose Species Composition         Canada Goose         25,300         21,200         9,637         7,000         131,431         141,974           Snow Goose         0         0         463         0         4,818         5,426           Blue Goose         0         0         0         0         452         0           Ross's Goose         0         0         0         0         452         0           Ross's Goose         0         0         0         0         0         0         0         0           Ross's Goose         0 <th< td=""><td>Total Active Duck Hunters<sup>a</sup></td><td>18,500±38%</td><td>13,200±24%</td><td>6,100±31%</td><td>5,700±26%</td><td>19,700±8%</td><td>20,600±9%</td></th<>	Total Active Duck Hunters <sup>a</sup>	18,500±38%	13,200±24%	6,100±31%	5,700±26%	19,700±8%	20,600±9%
Goose Species Composition         Zanada Goose         25,300         21,200         9,637         7,000         131,431         141,974           Snow Goose         0         0         463         0         4,818         5,426           Blue Goose         0         0         0         0         452         0           Ross's Goose         0         0         0         0         0         0         0           Brant         0         0         0         0         0         1,700         800           Other Geese         0         0         0         0         0         0         0           Total Goose Harvest         25,300±45%         21,200±39%         10,100±49%         7,000±34%         138,400±13%         148,200±11%           Total Goose Huntersb         12,000±40%         6,600±31%         4,700±37%         3,900±28%         23,400±7%         24,600±7%           Total Goose Hunter Days Afieldb         47,600±51%         32,000±41%         14,000±42%         14,700±32%         149,000±9%         136,300±10%           Seasonal Goose Harvest Per Hunterb         2.1±60%         3.2±50%         2.1±61%         1.8±44%         5.8±14%         6.0±13%           Sample	Total Duck Hunter Days Afield <sup>a</sup>	113,100±58%	67,500±29%	27,500±26%	26,600±30%	112,400±11%	110,900±12%
Canada Goose         25,300         21,200         9,637         7,000         131,431         141,974           Snow Goose         0         0         463         0         4,818         5,426           Blue Goose         0         0         0         0         452         0           Ross's Goose         0         0         0         0         0         0         0           White-fronted Goose         0         0         0         0         0         0         0         0           Brant         0	Seasonal Duck Harvest Per Hunter <sup>a</sup>	6.9±68%	6.2±44%	5.2±44%	5.5±42%	9.1±16%	8.5±17%
Snow Goose         0         0         463         0         4,818         5,426           Blue Goose         0         0         0         0         452         0           Ross's Goose         0         0         0         0         0         0         0           White-fronted Goose         0         0         0         0         0         0         0         0           Brant         0         0         0         0         0         1,700         800           Other Geese         0	Goose Species Composition						
Blue Goose         0         0         0         0         452         0           Ross's Goose         0         0         0         0         0         0         0           White-fronted Goose         0         0         0         0         0         0         0         0           Brant         0         0         0         0         0         1,700         800         148,200±11%         148,200±11%         147,00±32%         149,000±19%         124,600±7%         24,600±7%         24,600±7%         149,000±9%         136,300±10%         149,000±9%         136,300±10%         149,000±9%         136,300±10%         149,000±9%         12,200±40%         14,200±42%         14,700±32%	Canada Goose	25,300	21,200	9,637	7,000	131,431	141,974
Ross's Goose         0         0         0         0         0         0         0           White-fronted Goose         0         148,200±11%         148,200±11%         147,000±32%         138,400±13%         148,600±7%         146,600±7%         146,600±7%         146,600±7%         146,000±42%         147,700±32%         149,000±9%         136,300±10%         136,300±10%         148,200±11%         148,000±42%         147,000±32%         149,000±9%         136,300±10%         148,000±10% <td>Snow Goose</td> <td>0</td> <td>0</td> <td>463</td> <td>0</td> <td>4,818</td> <td>5,426</td>	Snow Goose	0	0	463	0	4,818	5,426
White-fronted Goose         0	Blue Goose	0	0	0	0	452	0
Brant Other Geese         0         0         0         0         0         1,700         800           Other Geese         0         0         0         0         0         0         0         0           Total Goose Harvest         25,300±45%         21,200±39%         10,100±49%         7,000±34%         138,400±13%         148,200±11%           Total Active Goose Hunters <sup>b</sup> 12,000±40%         6,600±31%         4,700±37%         3,900±28%         23,400±7%         24,600±7%           Total Goose Hunter Days Afield <sup>b</sup> 47,600±51%         32,000±41%         14,000±42%         14,700±32%         149,000±9%         136,300±10%           Seasonal Goose Harvest Per Hunter <sup>b</sup> 2.1±60%         3.2±50%         2.1±61%         1.8±44%         5.8±14%         6.0±13%           Sample Sizes           Duck Wings         771         456         823         824         1,576         1,483           Goose Tails         127         219         131         97         931         1,151	Ross's Goose	0	0	0	0	0	0
Other Geese         0         0         0         0         0         0         0           Total Goose Harvest         25,300±45%         21,200±39%         10,100±49%         7,000±34%         138,400±13%         148,200±11%           Total Active Goose Hunters <sup>b</sup> 12,000±40%         6,600±31%         4,700±37%         3,900±28%         23,400±7%         24,600±7%           Total Goose Hunter Days Afield <sup>b</sup> 47,600±51%         32,000±41%         14,000±42%         14,700±32%         149,000±9%         136,300±10%           Seasonal Goose Harvest Per Hunter <sup>b</sup> 2.1±60%         3.2±50%         2.1±61%         1.8±44%         5.8±14%         6.0±13%           Sample Sizes         Duck Wings         771         456         823         824         1,576         1,483           Goose Tails         127         219         131         97         931         1,151	White-fronted Goose	0	0	0	0	0	0
Total Goose Harvest 25,300±45% 21,200±39% 10,100±49% 7,000±34% 138,400±13% 148,200±11%  Total Active Goose Hunters <sup>b</sup> 12,000±40% 6,600±31% 4,700±37% 3,900±28% 23,400±7% 24,600±7%  Total Goose Hunter Days Afield <sup>b</sup> 47,600±51% 32,000±41% 14,000±42% 14,700±32% 149,000±9% 136,300±10%  Seasonal Goose Harvest Per Hunter <sup>b</sup> 2.1±60% 3.2±50% 2.1±61% 1.8±44% 5.8±14% 6.0±13%  Sample Sizes  Duck Wings 771 456 823 824 1,576 1,483  Goose Tails 127 219 131 97 931 1,151	Brant	0	0	0	0	1,700	800
Total Active Goose Hunters <sup>b</sup> 12,000±40% 6,600±31% 4,700±37% 3,900±28% 23,400±7% 24,600±7%  Total Goose Hunter Days Afield <sup>b</sup> 47,600±51% 32,000±41% 14,000±42% 14,700±32% 149,000±9% 136,300±10%  Seasonal Goose Harvest Per Hunter <sup>b</sup> 2.1±60% 3.2±50% 2.1±61% 1.8±44% 5.8±14% 6.0±13%  Sample Sizes  Duck Wings 771 456 823 824 1,576 1,483  Goose Tails 127 219 131 97 931 1,151	Other Geese	0	0	0	0	0	0
Total Goose Hunter Days Afield <sup>b</sup> 47,600±51% 32,000±41% 14,000±42% 14,700±32% 149,000±9% 136,300±10% Seasonal Goose Harvest Per Hunter <sup>b</sup> 2.1±60% 3.2±50% 2.1±61% 1.8±44% 5.8±14% 6.0±13% Sample Sizes  Duck Wings 771 456 823 824 1,576 1,483 Goose Tails 127 219 131 97 931 1,151	Total Goose Harvest	25,300±45%	21,200±39%	10,100±49%	7,000±34%	138,400±13%	148,200±11%
Seasonal Goose Harvest Per Hunter <sup>b</sup> 2.1±60%       3.2±50%       2.1±61%       1.8±44%       5.8±14%       6.0±13%         Sample Sizes       Duck Wings       771       456       823       824       1,576       1,483         Goose Tails       127       219       131       97       931       1,151	Total Active Goose Hunters <sup>b</sup>	12,000±40%	6,600±31%	4,700±37%	3,900±28%	23,400±7%	24,600±7%
Sample Sizes       Duck Wings     771     456     823     824     1,576     1,483       Goose Tails     127     219     131     97     931     1,151	Total Goose Hunter Days Afield <sup>b</sup>	47,600±51%	32,000±41%	14,000±42%	14,700±32%	149,000±9%	136,300±10%
Duck Wings         771         456         823         824         1,576         1,483           Goose Tails         127         219         131         97         931         1,151	Seasonal Goose Harvest Per Hunter <sup>b</sup>	2.1±60%	3.2±50%	2.1±61%	1.8±44%	5.8±14%	6.0±13%
Duck Wings         771         456         823         824         1,576         1,483           Goose Tails         127         219         131         97         931         1,151	Sample Sizes						
Goose Tails 127 219 131 97 931 1,151		771	456	823	874	1 576	1 493
Federal Duck Stamps Sold 24,651 23,129 10,037 9,236 34,626 35,302	•						
	Federal Duck Stamps Sold	24,651	23,129	10,037	9,236	34,626	35,302

Table 1A. Preliminary estimates of waterfowl harvest and hunter activity in the Atlantic Flyway during the 2003 and 2004 hunting seasons.

	Massachu	isetts	New Hampshire New Jersey				
Duck Species Composition	2003	2004	2003	2004	2003	2004	
Mallard	7,375	9,245	7,050	5,185	13,683	15,789	
Domestic Mallard	80	50	95	0	230	319	
Black Duck	2,711	1,809	2,572	1,131	12,820	8,187	
Mallard x Black Duck Hybrid	159	201	222	141	747	851	
Mottled Duck	0	0	0	0	0	0	
Gadwall	80	0	32	47	632	691	
Wigeon	319	50	0	71	575	585	
Green-winged Teal	2,033	1,156	1,207	754	9,946	7,708	
Blue-winged/Cinnamon Teal	0	0	0	0	57	0	
Northern Shoveler	40	50	0	0	517	266	
Northern Pintail	40	0	95	24	632	532	
Wood Duck	2,711	3,165	3,779	2,805	4,599	3,562	
Redhead	0	0	0	0	0	213	
Canvasback	0	0	0	0	0	53	
Greater Scaup	80	0	0	0	3,564	6,167	
Lesser Scaup	0	0	32	0	805	1,010	
Ring-necked Duck	199	301	127	71	172	159	
Goldeneyes	239	452	191	71	172	159	
Bufflehead	837	2,110	127	24	8,394	6,539	
Ruddy Duck	0	2,110	0	0	287	159	
Long-tailed Duck	127	539	130	46	1,371		
Eiders		5,717	618	162	229	2,014	
	3,097						
Scoters	3,776	3,344	1,853	92 226	1,600	886	
Hooded Merganser	598	352	254	236	4,714	1,435	
Other Mergansers	399	1,558	318	141	1,150	1,116	
Other Ducks	0	0	0	0	0	0	
Total Duck Harvest	24,900±14%	30,100±18%	18,700±19%	11,000±27%	66,900±21%	58,400±14%	
Total Active Duck Hunters <sup>a</sup>	3,300±11%	3,100±10%	3,000±16%	1,900±14%	6,800±9%	6,400±9%	
Total Duck Hunter Days Afield <sup>a</sup>	19,200±15%	18,900±15%	19,600±18%	12,400±18%	42,400±16%	35,700±14%	
Seasonal Duck Harvest Per Hunter <sup>a</sup>	5.4±18%	6.6±21%	5.4±25%	5.6±30%	9.4±22%	8.7±17%	
Goose Species Composition							
Canada Goose	12,874	15,200	5,257	3,200	26,046	24,559	
Snow Goose	26	0	21	0	4,354	2,941	
Blue Goose	0	0	21	0	0	0	
Ross's Goose	0	0	0	0	0	0	
White-fronted Goose	0	0	0	0	0	0	
Brant	1,600	300	100	100	9,900	5,000	
Other Geese	0	0	0	0	0	0	
Total Goose Harvest	14,500±19%	15,500±56%	5,400±26%	3,300±25%	40,300±20%	32,500±19%	
Total Active Goose Hunters <sup>b</sup>	2,400±12%	2,400±11%	2,100±18%	1,400±17%	4,500±11%	3,900±12%	
Total Goose Hunter Days Afield <sup>b</sup>	14,900±15%	14,300±20%	13,800±30%	7,800±21%	23,200±16%	19,500±15%	
Seasonal Goose Harvest Per Hunter <sup>b</sup>	5.4±22%	6.3±57%	2.5±32%	2.3±30%	6.8±22%	7.1±23%	
Sample Sizes							
Duck Wings	614	497	587	480	1,122	1,080	
Goose Tails	503	358	247	130	679	622	
Federal Duck Stamps Sold	9,470	7,969	4,762	4,580	12,764	12,318	
r	- , - ,	. ,	,·	,	,	,	

Table 1A. Preliminary estimates of waterfowl harvest and hunter activity in the Atlantic Flyway during the 2003 and 2004 hunting seasons.

Domeste Mallard   S53   S70   1,262   1,417   556   1,454   Black Duck   19985   15,438   48,52   3,735   7,099   5,572   Mallard x Black Duck Hybrid   1,280   2,174   291   386   278   488   488   Mottled Duck   0   0   0   0   0   0   0   0   0	· · · · · · · · · · · · · · · · · · ·	New Y	ork	North Ca	rolina	Pennsylvania		
Domeste Mallard   S53   S70   1,262   1,417   556   1,454   Black Duck   19985   15,438   48,52   3,735   7,099   5,572   Mallard x Black Duck Hybrid   1,280   2,174   291   386   278   488   488   Mottled Duck   0   0   0   0   0   0   0   0   0	Duck Species Composition							
Black Duck   19,985   15,438   4,852   3,735   7,039   5,572   Mallard x Black Duck Hybrid   1,280   0   0   0   129   0   0   0   0   0   0   0   0   0		88,900	85,379	25,329	47,648	60,298	71,594	
Mallard x Black Duck Hybrid         1,280         2,174         291         386         278         485           Mottled Duck         0         0         0         1,29         0         0           Gadwall         2,062         1,522         9,899         9,914         2,501         848           Wigeon         3,272         2,609         12,816         6,310         443         363           Green-winged Teal         14,153         10,654         22,126         6,310         443         363           Green-winged Teal         14,153         10,654         22,126         14,937         7,132         4967           Blue-winged Cinammon Teal         996         1,658         4,367         2,704         185         485           Wood Duck         21,265         20,439         55,607         4,9708         27,116         27,241           Rechlend         356         870         15,53         1,818         370         22,242           Carwarbabek         540         \$80         97         515         93         0           Carwarbabek         540         \$80         97         515         93         0           Carwarbabek	Domestic Mallard	853	870	1,262	1,417	556	1,454	
Mottled Dack         0         0         0         129         0         0           Gadwall         2,062         2,152         2,899         9,914         2,501         848           Wigeon         3,272         2,609         12,810         6,310         463         363           Green-winged Clarl         14,153         10,654         22,126         14,037         7,132         4,967           Blue-winged Clarl         14,153         10,654         22,126         14,037         7,41         120           Northern Showled         711         209         1,359         3,348         185         20           Northern Pintal         2,031         1,884         4,367         2,704         185         485           Wood Duck         2,1265         20,439         55,507         49,708         27,16         27,814           Redhead         356         870         1,553         1,803         370         242           Genwarback         569         880         97         515         93         20           Greater Scaup         4,338         4,856         16,304         8,886         26         2,181           Goldeneyes	Black Duck	19,985	15,438	4,852	3,735	7,039	5,572	
Gadwall         2,062         1,522         9,899         9,014         2,501         848           Wijseam         3,272         2,609         12,810         6,310         443         363           Green-winged Teal         14,153         10,654         22,126         14,037         7,132         4,967           Blue-winged/Chammon Teal         1996         1,087         2,135         2,576         74         121           Northern Prinail         2,031         1,884         4,367         2,704         185         485           Wood Duck         21,265         20,439         55,607         49,708         22,146         27,741           Rechned         356         870         1,553         1,803         370         22,22           Canvasback         569         880         97         515         93         0           Careater Scaup         6,330         2,322         970         1,159         843         2,786           Lesser Scup         4,267         1,957         22,514         31,169         31,50         83         96         25         370         1,211           Builfelead         13,442         8,185         1,0         2,2	Mallard x Black Duck Hybrid	1,280	2,174	291	386	278	485	
Wigeon (reen-winged Teal   14,153   10,654   22,126   14,037   7,132   4,967   Blue-winged/Climamon Teal   996   1,087   2,135   2,576   741   121   120   1,359   3,348   185   0   0   0   0   0   0   0   0   0	Mottled Duck	0	0	0	129	0	0	
Green-winged feal 14,153 10,654 22,126 14,037 7,132 4,967     Pulse-winged/Cimamon Teal 996 1,087 2,135 2,576 741 121     Northern Shoveler 711 290 1,359 3,348 185 0     Northern Pintal 2,631 1,884 4,367 2,704 185 485     Wood Duck 21,265 20,439 55,667 49,798 27,416 27,744     Redhead 356 870 1,553 1,803 3,70 2,42     Caravashack 569 580 97 5,55 3 1,803 3,70 2,42     Caravashack 569 580 97 5,55 3 1,803 3,70 2,42     Caravashack 569 580 97 5,55 3 1,803 3,70 2,42     Caravashack 569 580 97 5,55 3 1,803 3,70 2,42     Caravashack 569 580 97 5,55 3 1,803 3,70 2,42     Caravashack 569 580 97 5,55 3 1,803 3,70 2,42     Caravashack 569 580 97 5,55 3 1,803 3,70 2,42     Caravashack 569 59 7,55 9,3 2,66     Caravashack 569 59 7,5 5 9,3 2,66     Caravashack 569 59 7,5 5 2,51 4     Caravashack 569 59 7,5 5 2,51 4     Caravashack 569 59 7,5 5 2,51 4     Caravashack 569 59 7,5 5 9,3 2,66     Caravashack 569 59 7,5 5 1,54 5     Caravashack 569 59 7,5 5     Caravashack 569 7,5 5 7,7 5     Caravashack 57 5,54 7     Caravashack 5	Gadwall	2,062	1,522	9,899	9,014	2,501	848	
Blue-winged/Cinnamon Teal   996   1,087   2,135   2,576   741   121     Northem Shoveler   711   290   1,359   3,348   185   0     Northem Pintal   2,631   1,884   4,367   2,704   185   485     Wood Duck   21,265   20,439   55,607   49,708   27,416   27,741     Redhead   356   870   1,553   1,803   370   242     Canwasback   569   580   97   515   93   0     Greater Scaup   6,330   2,392   970   1,159   884   2,786     Greater Scaup   4,267   1,957   22,514   31,164   4,539   3,150     Ring-necked Duck   4,338   4,856   16,304   8,886   926   2,181     Ring-necked Duck   4,338   4,856   16,304   8,886   926   2,181     Ring-necked Duck   4,338   4,856   16,304   8,886   926   2,181     Ring-necked Duck   7,11   145   485   1,345   2,78   969     Rudy Duck   7,11   145   485   1,345   2,78   969     Rudy Duck   7,11   145   485   1,345   2,78   969     Rudy Duck   3,157   6,195   0 0 0 0 0 0 0 0 0 0 0 0 0 0 0 0 0 0	Wigeon	3,272	2,609	12,810	6,310	463	363	
Northern Showeler	Green-winged Teal	14,153	10,654	22,126	14,037	7,132	4,967	
Northern Pintal	Blue-winged/Cinnamon Teal	996	1,087	2,135	2,576	741	121	
Wood Duck         21,265         20,439         55,607         49,708         27,416         27,741           Redchead         356         870         1,553         1,803         370         242           Canvasback         569         \$80         97         515         93         0           Greater Scaup         6,330         2,392         970         1,159         834         2,786           Lesser Scaup         4,267         1,957         22,514         31,164         4,338         2,786         16,304         8,886         920         2,181           Goldeneyes         9,743         5,581         16,004         8,886         920         2,181           Goldeneyes         9,743         5,581         16,00         5,795         2,964         5,209           Burlichead         13,442         8,118         5,240         5,795         2,964         5,209           Long-railed Duck         3,157         6,195         0         0         0         0         0           Scaters         3,858         4,905         9,413         6,439         185         969           Hooded Merganser         5,47         5,726         582 <t< td=""><td>Northern Shoveler</td><td>711</td><td>290</td><td>1,359</td><td>3,348</td><td>185</td><td>0</td></t<>	Northern Shoveler	711	290	1,359	3,348	185	0	
Redhead         356         870         1,533         1,803         370         242           Canvasback         569         580         97         515         93         0           Greater Scaup         6,330         2,392         970         1,159         8,34         2,786           Lesser Scaup         4,267         1,957         22,514         31,164         4,339         3,150           Ring-necked Duck         4,338         4,856         16,304         8,866         926         2,181           Goldeneyes         9,743         5,881         0         258         370         1,211           Bufflehead         13,442         8,118         5,240         5,795         2,964         5,209           Ruddy Duck         71         145         485         1,545         278         969           Long-tailed Duck         3,157         6,195         0         0         0         93         121           Eiders         5,85         0         0         0         0         0         0         0           Scoters         3,85         4,905         9,413         6,439         185         969           Hooded	Northern Pintail	2,631	1,884	4,367	2,704	185	485	
Camashack Camup         569   \$80   \$97   \$115   \$83   \$2,786   \$155   \$93   \$156   \$158	Wood Duck	21,265	20,439	55,607	49,708	27,416	27,741	
Greater Scaup         6,330         2,392         970         1,159         834         2,786           Lesser Scaup         4,267         1,957         22,514         31,164         4,539         3,150           Ring-necked Duck         4,338         4,856         16,304         8,886         926         2,181           Goldeneyes         9,743         5,581         0         258         370         1,211           Bufflehead         13,442         8,118         5,240         5,795         2,964         5,219           Ruddy Duck         71         145         485         1,545         278         969           Long-tailed Duck         3,157         6,195         0         0         0         0         0           Scotters         3,858         4,905         9,413         6,439         185         969           Hooded Merganser         3,129         2,029         3,008         4,894         2,130         3,634           Other Ducks         0         0         97         0         0         0         0           Total Duck Harvest         211,500±116         185,700±86         200,300±24%         204,500±476         124,300±256         <	Redhead	356	870	1,553	1,803	370	242	
Lesser Seamp	Canvasback	569	580	97	515	93	0	
Ring-necked Duck         4.338         4.856         16,304         8.886         926         2,181           Goldeneyes         9.743         5.881         0         258         3.70         1,211           Bufflehead         13,442         8,118         5,240         5,795         2,964         5,209           Ruddy Duck         71         145         485         1,545         278         969           Long-tailed Duck         3,157         6,195         0         0         0         0         0           Eiders         585         0         0         0         0         0         0         0           Scotters         3,858         4,905         9,413         6,439         185         969           Hooded Merganser         3,129         2,029         3,008         4,894         2,130         3,638           Other Ducks         0         0         97         0         0         0         0           Total Duck Harvest         211,500±11%         185,700±8%         203,00±24%         204,500±47%         124,300±25%         138,100±22%           Total Active Duck Hunter Days Afield*         123,800±6%         123,200±8%         138,200±29% <td>Greater Scaup</td> <td>6,330</td> <td>2,392</td> <td>970</td> <td>1,159</td> <td>834</td> <td>2,786</td>	Greater Scaup	6,330	2,392	970	1,159	834	2,786	
Ring-necked Duck         4,338         4,856         16,304         8,886         226         2,181           Goldeneyes         9,743         5,581         0         258         370         1,211           Bufflehead         13,442         8,118         5,240         5,795         2,964         5,209           Ruddy Duck         71         145         485         1,545         278         969           Long-tailed Duck         3,157         6,195         0         0         0         0         0           Eiders         585         0         0         0         0         0         0         0           Gooters         3,858         4,905         9,413         6,439         185         969           Hooded Merganser         3,129         2,029         3,008         4,894         2,130         3,634           Other Merganser         5,547         5,726         582         1,030         4,724         3,998           Other Ducks         0         0         97         0         0         0         0           Total Active Duck Hunters         19,600±6%         19,500±6%         20,300±24%         204,500±47%         124,300±25%<	Lesser Scaup	4,267	1,957	22,514	31,164	4,539	3,150	
Goldeneyes         9,743         5,581         0         258         370         1,211           Bufdly Duck         13,442         8,118         5,240         5,795         2,964         5,209           Ruddy Duck         71         145         485         1,545         278         969           Long-tailed Duck         3,157         6,195         0         0         93         121           Eiders         585         0         0         0         0         0         0           Scotes         3,858         4,905         9,413         6,439         185         969           Hooded Merganser         3,129         2,029         3,008         4,894         2,130         3,634           Other Mergansers         5,547         5,726         582         1,030         4,724         3,998           Other Duck         211,500=11%         185,700=8%         200,300±24%         204,500±47%         124,300±25%         138,100±22%           Total Active Duck Hunters³         19,600±6%         19,500±6%         20,900±27%         17,500±34%         32,100±17%         23,500±14%           Total Duck Hunter Days Afield*         123,800±9%         123,200±8%         118,500±43%	Ring-necked Duck	4,338	4,856			926		
Bufflehead         13,442         8,118         5,240         5,795         2,964         5,209           Ruddy Duck         71         145         485         1,545         278         969           Long-tailed Duck         3,157         6,195         0         0         0         93         121           Eiders         585         0         0         0         0         0         0         0           Scoters         3,858         4,905         9,413         6,439         185         969           Hooded Merganser         3,129         2,029         3,008         4,894         2,130         3,634           Other Ducks         0         0         0         97         0         0         0           Total Duck Harvest         211,500±11%         185,700±8%         200,300±24%         204,500±47%         124,300±25%         138,100±22%           Total Duck Hunter Days Afield*         123,800±9%         123,200±8%         138,200±29%         115,600±43%         32,100±17%         23,500±14%           Total Active Duck Hunter Days Afield*         123,800±9%         123,200±8%         138,200±29%         115,600±43%         158,200±25%         138,900±20%           Seasona					258	370		
Ruddy Duck         71         145         485         1,545         278         969           Long-tailed Duck         31,57         6,195         0         0         93         121           Eiders         585         0         0         0         0         0         0           Scoters         3,858         4,905         9,413         6,439         185         969           Hooded Merganser         3,129         2,029         3,008         4,894         2,130         3,634           Other Ducks         0         0         0         0         0         0         0           Other Duck         211,500±11%         185,700±8%         200,300±24%         204,500±47%         124,300±25%         138,100±22%           Total Active Duck Huntersa         19,600±6%         19,500±6%         20,900±27%         17,500±34%         32,100±17%         23,500±14%           Total Duck Hunter Days Afielda         123,800±9%         123,200±8%         138,200±29%         111,500±43%         158,200±25%         138,900±20%           Seasonal Duck Harvest Per Huntera         10.4±12%         9.0±11%         9.6±36%         111.7±58%         3.9±30%         5.9±26%           Goose Species Composition				5,240	5,795	2,964		
Long-tailed Duck         3,157         6,195         0         0         93         121           Eiders         585         0	Ruddy Duck				1,545			
Eiders         585         0         0         0         0         0           Scoters         3,858         4,905         9,413         6,439         185         969           Hooded Merganser         3,129         2,029         3,008         4,894         2,130         3,634           Other Ducks         0         0         0         0         0         0         0           Total Duck Harvest         211,500±11%         185,700±8%         200,300±24%         204,500±47%         124,300±25%         138,100±22%           Total Active Duck Hunters*         19,600±6%         19,500±6%         20,900±27%         17,500±34%         32,100±17%         23,500±14%           Total Duck Hunter Days Afield*         123,800±9%         123,200±8%         138,200±29%         115,600±43%         158,200±25%         138,900±20%           Seasonal Duck Harvest Per Hunter*         10.4±12%         9.0±11%         9.6±36%         11.7±58%         3.9±30%         5.9±26%           Goose Species Composition         0         11.7±58%         3.9±30%         5.9±26%           Snow Goose         3,712         4,460         370         0         5,672         3,575           Blue Goose         237         0		3,157	6,195	0	0	93	121	
Hooded Merganser	Eiders		0	0	0	0	0	
Hooded Mergansers	Scoters	3,858	4,905	9,413	6,439	185	969	
Other Mergansers         5,547         5,726         582         1,030         4,724         3,998           Other Ducks         0         0         97         0         0         0         0           Total Duck Harvest         211,50±11%         185,70±8%         200,300±24%         204,50±47%         124,300±25%         138,10±22%           Total Active Duck Hunters*         19,600±6%         19,500±6%         20,900±27%         17,500±34%         32,100±17%         23,500±14%           Total Duck Hunter Days Afield*         123,800±9%         123,200±8%         138,200±29%         115,600±43%         158,200±25%         138,900±20%           Seasonal Duck Harvest Per Hunter*         10.4±12%         9.0±11%         9.6±36%         11.7±58%         3.9±30%         5.9±26%           Goose Species Composition         20.00         10.9,305         41,859         28,129         188,183         167,600           Snow Goose         3,712         4,460         370         0         5,672         3,575           Blue Goose         237         0         185         0         0         0         0           Ross Goose         0         0         0         0         0         0         0         0 <td>Hooded Merganser</td> <td>3,129</td> <td>2,029</td> <td></td> <td>4,894</td> <td>2,130</td> <td>3,634</td>	Hooded Merganser	3,129	2,029		4,894	2,130	3,634	
Other Ducks         0         0         97         0         0         0           Total Duck Harvest         211,500±11%         185,700±8%         200,300±24%         204,500±47%         124,300±25%         138,100±22%           Total Active Duck Hunters*         19,600±6%         19,500±6%         20,900±27%         17,500±34%         32,100±17%         23,500±14%           Total Duck Hunter Days Afield*         123,800±9%         123,200±8%         138,200±29%         115,600±43%         158,200±25%         138,900±20%           Seasonal Duck Hunter Days Afield*         10.4±12%         9.0±11%         9.6±36%         11.7±58%         3.9±30%         5.9±26%           Goose Species Composition         0         10         11.7±58%         3.9±30%         5.9±26%           Goose Species Composition         0         109,305         41,859         28,129         188,183         167,600           Snow Goose         3,712         4,460         370         0         5,672         3,575           Blue Goose         237         0         185         0         0         0         0           Ross's Goose         0         0         0         0         0         0         0         0         0         <					1,030		3,998	
Total Active Duck Hunters <sup>a</sup> 19,600±6%         19,500±6%         20,900±27%         17,500±34%         32,100±17%         23,500±14%           Total Duck Hunter Days Afield <sup>a</sup> 123,800±9%         123,200±8%         138,200±29%         115,600±43%         158,200±25%         138,900±20%           Seasonal Duck Harvest Per Hunter <sup>a</sup> 10.4±12%         9.0±11%         9.6±36%         11.7±58%         3.9±30%         5.9±26%           Goose Species Composition         0.0         0.0         11.7±58%         3.9±30%         5.9±26%           Canada Goose         96,750         109,305         41,859         28,129         188,183         167,600           Snow Goose         3,712         4,460         370         0         5,672         3,575           Blue Goose         237         0         185         0         0         0         0           Ross's Goose         0				97	•	•		
Total Duck Hunter Days Afielda 123,800±9% 123,200±8% 138,200±29% 115,600±43% 158,200±25% 138,900±20% Seasonal Duck Harvest Per Huntera 10.4±12% 9.0±11% 9.6±36% 11.7±58% 3.9±30% 5.9±26% 10.4±12% 9.0±11% 9.6±36% 11.7±58% 3.9±30% 5.9±26% 10.4±12% 9.0±11% 9.6±36% 11.7±58% 3.9±30% 5.9±26% 10.200±000 10.200	Total Duck Harvest	211,500±11%	185,700±8%	200,300±24%	204,500±47%	124,300±25%	138,100±22%	
Goose Species Composition         7.96         11.7±58%         3.9±30%         5.9±26%           Goose Species Composition         96,750         109,305         41,859         28,129         188,183         167,600           Snow Goose         3,712         4,460         370         0         5,672         3,575           Blue Goose         237         0         185         0         0         0           Ross's Goose         0         0         0         0         0         0         0           Brant         10,400         5,834         6,500         1,100         145         825           Other Gese         0         0         0         0         0         0         0           Total Goose Harvest         111,100±10%         119,600±11%         49,100±62%         29,700±57%         194,000±26%         172,000±17%           Total Active Goose Hunters <sup>b</sup> 15,700±6%         16,900±6%         14,000±32%         10,200±46%         41,300±12%         32,500±11%           Seasonal Goose Hunter Days Afield <sup>b</sup> 94,500±9%         95,000±8%         55,300±56%         26,500±41%         260,900±20%         180,800±14%           Seasonal Goose Harvest Per Hunter <sup>b</sup> 6.4±12%	Total Active Duck Hunters <sup>a</sup>	19,600±6%	19,500±6%	20,900±27%	17,500±34%	32,100±17%	23,500±14%	
Goose Species Composition         Canada Goose         96,750         109,305         41,859         28,129         188,183         167,600           Snow Goose         3,712         4,460         370         0         5,672         3,575           Blue Goose         237         0         185         0         0         0           Ross's Goose         0         0         0         0         0         0         0           White-fronted Goose         0         0         0         0         0         0         0         0           Brant         10,400         5,834         6,500         1,100         145         825           Other Geese         0         0         185         471         0         0           Total Goose Harvest         111,100±10%         119,600±11%         49,100±62%         29,700±57%         194,000±26%         172,000±17%           Total Active Goose Hunters <sup>b</sup> 15,700±6%         16,900±6%         14,000±32%         10,200±46%         41,300±12%         32,500±11%           Total Goose Hunter Days Afield <sup>b</sup> 94,500±9%         95,000±8%         55,300±56%         26,500±41%         260,900±20%         180,800±14%           Seasonal	Total Duck Hunter Days Afield <sup>a</sup>	123,800±9%	123,200±8%	138,200±29%	115,600±43%	158,200±25%	138,900±20%	
Canada Goose         96,750         109,305         41,859         28,129         188,183         167,600           Snow Goose         3,712         4,460         370         0         5,672         3,575           Blue Goose         237         0         185         0         0         0           Ross's Goose         0         0         0         0         0         0         0           White-fronted Goose         0         0         0         0         0         0         0         0           Brant         10,400         5,834         6,500         1,100         145         825           Other Geese         0         0         0         185         471         0         0           Total Goose Harvest         111,100±10%         119,600±11%         49,100±62%         29,700±57%         194,000±26%         172,000±17%           Total Goose Hunter Days Afield*         94,500±9%         95,000±8%         55,300±56%         26,500±41%         260,900±20%         180,800±14%           Seasonal Goose Harvest Per Hunter*         6.4±12%         6.9±12%         3.0±69%         2.8±73%         4.7±29%         5.3±20%           Sample Sizes         Duck Wings	Seasonal Duck Harvest Per Hunter <sup>a</sup>	10.4±12%	9.0±11%	9.6±36%	11.7±58%	3.9±30%	5.9±26%	
Canada Goose         96,750         109,305         41,859         28,129         188,183         167,600           Snow Goose         3,712         4,460         370         0         5,672         3,575           Blue Goose         237         0         185         0         0         0           Ross's Goose         0         0         0         0         0         0         0           White-fronted Goose         0         0         0         0         0         0         0         0           Brant         10,400         5,834         6,500         1,100         145         825           Other Geese         0         0         0         185         471         0         0           Total Goose Harvest         111,100±10%         119,600±11%         49,100±62%         29,700±57%         194,000±26%         172,000±17%           Total Goose Hunter Days Afield*         94,500±9%         95,000±8%         55,300±56%         26,500±41%         260,900±20%         180,800±14%           Seasonal Goose Harvest Per Hunter*         6.4±12%         6.9±12%         3.0±69%         2.8±73%         4.7±29%         5.3±20%           Sample Sizes         Duck Wings	Goose Species Composition							
Snow Goose         3,712         4,460         370         0         5,672         3,575           Blue Goose         237         0         185         0         0         0           Ross's Goose         0         0         0         0         0         0         0           White-fronted Goose         0         0         0         0         0         0         0         0           Brant         10,400         5,834         6,500         1,100         145         825           Other Geese         0         0         185         471         0         0         0           Total Goose Harvest         111,100±10%         119,600±11%         49,100±62%         29,700±57%         194,000±26%         172,000±17%           Total Active Goose Huntersb         15,700±6%         16,900±6%         14,000±32%         10,200±46%         41,300±12%         32,500±11%           Total Goose Hunter Days Afieldb         94,500±9%         95,000±8%         55,300±56%         26,500±41%         260,900±20%         180,800±14%           Seasonal Goose Harvest Per Hunterb         6.4±12%         6.9±12%         3.0±69%         2.8±73%         4.7±29%         5.3±20%           Sample Sizes		96,750	109,305	41,859	28,129	188,183	167,600	
Blue Goose         237         0         185         0         0         0           Ross's Goose         0         0         0         0         0         0         0         0           White-fronted Goose         0 <td></td> <td></td> <td></td> <td>·</td> <td></td> <td></td> <td></td>				·				
Ross's Goose         0         0         0         0         0         0         0         0           White-fronted Goose         0         0         0         0         0         0         0         0           Brant         10,400         5,834         6,500         1,100         145         825           Other Geese         0         0         185         471         0         0           Total Goose Harvest         111,100±10%         119,600±11%         49,100±62%         29,700±57%         194,000±26%         172,000±17%           Total Active Goose Huntersb         15,700±6%         16,900±6%         14,000±32%         10,200±46%         41,300±12%         32,500±11%           Total Goose Hunter Days Afieldb         94,500±9%         95,000±8%         55,300±56%         26,500±41%         260,900±20%         180,800±14%           Seasonal Goose Harvest Per Hunterb         6.4±12%         6.9±12%         3.0±69%         2.8±73%         4.7±29%         5.3±20%           Sample Sizes         Duck Wings         2,932         2,452         2,064         1,588         1,342         1,140           Goose Tails         1,350         1,511         245         243         1,334         1	Blue Goose	· ·	•	185	0	•		
White-fronted Goose         0         0         0         0         0         0         0           Brant         10,400         5,834         6,500         1,100         145         825           Other Geese         0         0         185         471         0         0           Total Goose Harvest         111,100±10%         119,600±11%         49,100±62%         29,700±57%         194,000±26%         172,000±17%           Total Active Goose Huntersb         15,700±6%         16,900±6%         14,000±32%         10,200±46%         41,300±12%         32,500±11%           Total Goose Hunter Days Afieldb         94,500±9%         95,000±8%         55,300±56%         26,500±41%         260,900±20%         180,800±14%           Seasonal Goose Harvest Per Hunterb         6.4±12%         6.9±12%         3.0±69%         2.8±73%         4.7±29%         5.3±20%           Sample Sizes         Duck Wings         2,932         2,452         2,064         1,588         1,342         1,140           Goose Tails         1,350         1,511         245         243         1,334         1,251					0			
Brant Other Geese         10,400         5,834         6,500         1,100         145         825           Other Geese         0         0         185         471         0         0           Total Goose Harvest         111,100±10%         119,600±11%         49,100±62%         29,700±57%         194,000±26%         172,000±17%           Total Active Goose Huntersb         15,700±6%         16,900±6%         14,000±32%         10,200±46%         41,300±12%         32,500±11%           Total Goose Hunter Days Afieldb         94,500±9%         95,000±8%         55,300±56%         26,500±41%         260,900±20%         180,800±14%           Seasonal Goose Harvest Per Hunterb         6.4±12%         6.9±12%         3.0±69%         2.8±73%         4.7±29%         5.3±20%           Sample Sizes         Duck Wings         2,932         2,452         2,064         1,588         1,342         1,140           Goose Tails         1,350         1,511         245         243         1,334         1,251		0	0	0	0	0	0	
Other Geese         0         0         185         471         0         0           Total Goose Harvest         111,100±10%         119,600±11%         49,100±62%         29,700±57%         194,000±26%         172,000±17%           Total Active Goose Huntersb         15,700±6%         16,900±6%         14,000±32%         10,200±46%         41,300±12%         32,500±11%           Total Goose Hunter Days Afieldb         94,500±9%         95,000±8%         55,300±56%         26,500±41%         260,900±20%         180,800±14%           Seasonal Goose Harvest Per Hunterb         6.4±12%         6.9±12%         3.0±69%         2.8±73%         4.7±29%         5.3±20%           Sample Sizes         Duck Wings         2,932         2,452         2,064         1,588         1,342         1,140           Goose Tails         1,350         1,511         245         243         1,334         1,251		10,400	5,834	6,500	1,100	145	825	
Total Active Goose Hunters <sup>b</sup> 15,700±6% 16,900±6% 14,000±32% 10,200±46% 41,300±12% 32,500±11%  Total Goose Hunter Days Afield <sup>b</sup> 94,500±9% 95,000±8% 55,300±56% 26,500±41% 260,900±20% 180,800±14%  Seasonal Goose Harvest Per Hunter <sup>b</sup> 6.4±12% 6.9±12% 3.0±69% 2.8±73% 4.7±29% 5.3±20%  Sample Sizes  Duck Wings 2,932 2,452 2,064 1,588 1,342 1,140  Goose Tails 1,350 1,511 245 243 1,334 1,251								
Total Goose Hunter Days Afield <sup>b</sup> 94,500±9% 95,000±8% 55,300±56% 26,500±41% 260,900±20% 180,800±14% Seasonal Goose Harvest Per Hunter <sup>b</sup> 6.4±12% 6.9±12% 3.0±69% 2.8±73% 4.7±29% 5.3±20% Sample Sizes  Duck Wings 2,932 2,452 2,064 1,588 1,342 1,140 Goose Tails 1,350 1,511 245 243 1,334 1,251	Total Goose Harvest	111,100±10%	119,600±11%	49,100±62%	29,700±57%	194,000±26%	172,000±17%	
Seasonal Goose Harvest Per Hunter <sup>b</sup> 6.4±12%       6.9±12%       3.0±69%       2.8±73%       4.7±29%       5.3±20%         Sample Sizes       Duck Wings       2,932       2,452       2,064       1,588       1,342       1,140         Goose Tails       1,350       1,511       245       243       1,334       1,251	Total Active Goose Hunters <sup>b</sup>	15,700±6%	16,900±6%	14,000±32%	10,200±46%	41,300±12%	32,500±11%	
Sample Sizes           Duck Wings         2,932         2,452         2,064         1,588         1,342         1,140           Goose Tails         1,350         1,511         245         243         1,334         1,251	Total Goose Hunter Days Afield <sup>b</sup>	94,500±9%	95,000±8%	55,300±56%	26,500±41%	260,900±20%	180,800±14%	
Duck Wings         2,932         2,452         2,064         1,588         1,342         1,140           Goose Tails         1,350         1,511         245         243         1,334         1,251	Seasonal Goose Harvest Per Hunter <sup>b</sup>	6.4±12%	6.9±12%	3.0±69%	2.8±73%	4.7±29%	5.3±20%	
Duck Wings         2,932         2,452         2,064         1,588         1,342         1,140           Goose Tails         1,350         1,511         245         243         1,334         1,251	Sampla Sizas							
Goose Tails 1,350 1,511 245 243 1,334 1,251		2 032	2 452	2.064	1 588	1 3/12	1 1/10	
Federal Duck Stamps Sold 39,424 39,571 34,490 37,858 49.692 55,570		· ·		·	·	•		
	Federal Duck Stamps Sold	39,424	39,571	34,490	37,858	49,692	55,570	

Table 1A. Preliminary estimates of waterfowl harvest and hunter activity in the Atlantic Flyway during the 2003 and 2004 hunting seasons.

	Rhode Isl		South Ca		Vermont		
Duck Species Composition	2003	2004	2003	2004	2003	2004	
Mallard	2,099	1,409	32,488	22,480	6,819	10,882	
Domestic Mallard	0	0	1,896	1,911	30	82	
Black Duck	1,215	1,075	506	674	1,794	1,923	
Mallard x Black Duck Hybrid	110	185	379	112	120	0	
Mottled Duck	0	0	1,770	112	0	0	
Gadwall	295	223	2,402	2,248	60	205	
Wigeon	221	371	2,149	2,136	299	245	
Green-winged Teal	331	74	12,515	17,422	2,123	2,495	
Blue-winged/Cinnamon Teal	0	0	4,804	8,542	30	245	
Northern Shoveler	0	0	2,528	899	60	82	
Northern Pintail	37	37	1,391	337	150	450	
Wood Duck	700	371			1,824		
			89,375	68,226	·	4,336	
Redhead	0	0	885	337	0	0	
Canvasback	37	37	0	112	0	0	
Greater Scaup	442	111	0	112	30	82	
Lesser Scaup	74	74	2,781	2,810	90	123	
Ring-necked Duck	0	74	20,226	6,070	538	695	
Goldeneyes	295	371	0	0	867	1,432	
Bufflehead	1,105	297	1,643	562	239	123	
Ruddy Duck	0	0	0	0	0	0	
Long-tailed Duck	0	48	253	0	150	41	
Eiders	1,143	820	0	0	0	0	
Scoters	1,257	932	506	0	239	41	
Hooded Merganser	295	148	3,666	3,147	60	245	
Other Mergansers	1,546	742	1,011	0	778	573	
Other Ducks	0	0	126	450	0	0	
Other Ducks	U	U	120	430	U	U	
Total Duck Harvest	11,200±38%	7,400±17%	183,300±45%	138,700±15%	16,300±18%	24,300±29%	
Total Active Duck Hunters <sup>a</sup>	900±23%	800±15%	15,600±25%	15,400±18%	1,300±19%	2,600±24%	
Total Duck Hunter Days Afield <sup>a</sup>	5,800±27%	5,400±17%	116,800±27%	89,300±13%	10,000±15%	17,100±25%	
Seasonal Duck Harvest Per Hunter <sup>a</sup>	9.8±44%	7.0±23%	11.8±52%	9.0±24%	12.5±26%	9.3±38%	
Goose Species Composition							
Canada Goose	5,000	4,378	14,800	16,961	3,630	7,127	
Snow Goose	0	22	0	170	3,330	1,740	
Blue Goose	0	0	0	0	60	0	
Ross's Goose	0	0	0	0	0	0	
White-fronted Goose	0	0	0	0	0	0	
Brant	1,200	300	0	0	180	33	
Other Geese	0	0	0	170	0	0	
			•			•	
Total Goose Harvest	6,200±38%	4,700±28%	14,800±36%	17,300±36%	7,200±32%	8,900±28%	
Total Active Goose Hunters <sup>b</sup>	900±27%	800±17%	900±27%	6,500±29%	1,700±23%	2,200±21%	
Total Goose Hunter Days Afield <sup>b</sup>	5,400±32%	5,300±26%	5,400±32%	20,300±30%	10,000±33%	11,300±28%	
Seasonal Goose Harvest Per Hunter <sup>b</sup>	5.6±46%	5.5±33%	16.4±46%	2.7±46%	4.2±39%	4.0±35%	
Sample Sizes							
Duck Wings	260	263	1,450	1,234	545	594	
Goose Tails	189	208	72	102	240	266	

Table 1A. Preliminary estimates of waterfowl harvest and hunter activity in the Atlantic Flyway during the 2003 and 2004 hunting seasons.

Wood Duck         20,061         18,968         1,550         1,491         338,004         283,426           Redhead         1,239         953         21         0         5,770         5,844           Carwasback         929         1,126         21         0         4,738         9,957           Greater Scaup         4,957         3,378         21         0         60,939         60,091           Ring-necked Duck         16,885         10,826         0         30         112,806         77,542           Goldeneyes         155         433         42         0         34,318         13,129           Bullthead         7,668         12,212         21         0         54,571         54,348           Ruddy Duck         155         953         0         30         24,744         4,862           Long-tuiled Duck         3,371         3,912         0         0         17,027         20,909           Eiders         0         0         0         0         34,348         21,585           Scoters         8,429         7,388         0         0         23,174         20,617           Hoded Merganser         2,266         <		Virgir	nia	West Virg	ginia	Flyway	Total
Domeste Mallard   310   520   0   61   12,637   10,055   10,055   10,055   10,055   10,055   10,044   578   5,056   10,055   10,044   1	Duck Species Composition						
Black Duck   9.682   7.102   404   578   59.108   76.265   Mottled Duck   779   21   61   7.000   8.875   Mottled Duck   77   0   0   0   0   10.361   15.339   Gadwall   8.133   5.890   21   30   38.479   27.500   Migeon   5.899   1.732   21   30   39.598   21.642   76.000   21.642   77.542   77.5			•	2,485	·	·	·
Mallard N Black Duck Hybrid   1,084   779   21   61   7,000   8.857   15.339   10.00   10.001   15.339   15.339   10.00   10.001   15.339   15.339   10.001   10.001   15.339   15.339   10.001   10.001   15.339   15.339   10.001   10.001   15.339   15.339   10.001   10.001   15.339   15.339   10.001   10.001   15.339   15.339   10.001   10.001   15.339   15.339   10.001   10.001   15.339   15.339   10.001   10.00							
Motted Duck			·				
Gadwall         8,133         5,890         21         30         38,479         27,509           Wigeon         5,899         1,732         21         30         39,598         21,620           Green-winged Teal         19,921         11,606         85         122         137,155         120,014           Blue-winged Cimamon Teal         465         606         0         0         12,748         11,069           Northern Primail         1,317         866         21         0         18,141         11,269           Wood Duck         20,061         18,968         1,550         1,491         338,004         28,3456           Canvasbok         929         1,126         21         0         5,570         5,844           Canvasbok         929         1,126         21         0         4,738         9,957           Greater Scaup         4,957         3,378         21         0         60,939         66,091           Risp-necked Duck         16,885         10,826         0         0         13,439         13,129           Bufflehead         7,688         12,212         2         1         0         5,4571         5,438			779	21	61	·	
Wigeon (seen-winged Teal log-21   1,606   85   122   130   39,598   21,642   173   64   30   45,872   73,970   120,014   11,066   85   122   137,155   120,014   11,069   12,748   12,748							
Green-winged feal 10,921 11,606 85 122 137,155 120,014 Blue-winged/formamon Teal 542 173 64 30 45,872 73,970 Northern Showeler 465 606 0 0 0 12,748 11,000 Northern Pintali 1,317 866 21 0 18,134 11,025 Wood Duck 20,061 18,968 1,550 1,491 338,004 238,362 Wood Duck 12,329 953 21 0 5,570 5,844 11,026 Charashack 929 1,126 0 1 0 1,734 17,234		· ·					
Blue-winged/Cinnamon Teal 542 173 64 30 45.872 73.970 Northern Shoveler 465 606 0 0 0 12.748 11.069 Northern Pintali 1,317 866 21 0 18.134 11.266 Northern Pintali 1,317 866 21 0 18.134 11.266 Redhead 1,239 9.53 21 0 5.570 5.844 Redhead 1,239 9.53 21 0 0 5.570 5.844 Redhead 1,239 9.53 21 0 0 5.570 5.844 Redhead 1,239 9.53 21 0 0 7.734 17.284 Gravashack 9.929 1,126 21 0 0 17.344 17.284 Gravashack 9.929 1,126 0 1 0 17.344 17.284 Gravashack 16.885 10.826 0 0 30 11.2806 77.542 Gravashack 16.885 10.826 0 30 11.2806 77.542 Goldeneyes 15.5 433 42 0 0 34.93 13.129 Bufflehead 7.668 12.212 21 0 5.4571 54.348 Raddy Duck 15.5 953 0 3 0 2.474 4.862 Raddy Duck 15.5 953 0 0 0 0 0 3.453 21.585 Scoters 8.429 7.788 0 0 0 0 3.453 21.585 Scoters 8.429 7.788 0 0 0 3 3.453 21.585 Scoters 8.429 7.788 0 0 0 3.453 21.585 Scoters 8.429 7.788 0 0 0 3.02,818 27.450 Other Mergansers 2.866 1.992 0 0 0 1.579 3.124 Total Duck Harvest 153,000±10% 136,800±17% 4.800±48% 5.600±31% 1,623,400±9% 1,491,400±9% Total Duck Harvest Per Hunter 153,000±10% 156,800±17% 4.800±48% 5.600±31% 1,106,900±9% 980,000±7% Scassonal Duck Harvest Per Hunter 9.9±13% 7.4±20% 5.3±58% 5.1±42%  Goose Species Composition Canada Goose 4 88 817 0 0 0 35,067 31,548 Blue Goose 9 0 0 0 0 0 0 0 0 0 0 0 0 0 0 0 0 0 0							
Northern Showeler         465         606         0         0         12,748         11,069           Wood Duck         20,061         18,968         1,550         1,491         338,004         28,342           Wood Duck         20,061         18,968         1,550         1,491         338,004         28,342           Gender Scalu         1,239         9,93         21         0         4,738         9,957           Greater Scaup         4,957         3,378         21         0         6,039         66,093           Ring-necked Duck         1,685         10,826         0         30         112,806         77,542           Goldeneyes         155         433         42         0         13,439         13,129           Bufflehead         7,668         12,212         21         0         54,571         54,348           Bufflehead         7,668         12,212         21         0         54,771         54,348           Bufflehead         7,668         12,212         2         0         3,747         54,348           Lode Juck         3,371         3,912         0         0         3,173         5,612         1,762         2,999 </td <td>· ·</td> <td></td> <td>11,606</td> <td></td> <td></td> <td></td> <td>·</td>	· ·		11,606				·
Northern Pintal   1.317				64	30		
Wood Duck         20,061         18,968         1,550         1,491         338,004         283,326           Redhead         1,239         953         1,26         21         0         4,738         9,957           Greater Scaup         465         1,126         0         0         1,7344         17,254           Lesser Scaup         4,957         3,378         21         0         60,939         60,993           Ring-necked Duck         16,885         10,826         0         30         112,806         77,542           Goldeneyes         155         433         42         0         34,348         13,129           Bufflehead         7,668         12,212         21         0         54,571         54,348           Ruddy Duck         155         953         0         30         24,744         4,862           Long-tailed Duck         3,371         3,912         0         0         17,027         20,900           Eiders         0         0         0         0         3,438         21,858           Scericers         8,429         7,388         0         0         63,174         50,617           Hooded Merganser	Northern Shoveler		606		0		
Redhead         1,239         953         21         0         5,570         5,844           Carwasback         292         1,126         0         0         1,7344         17,254           Greater Scaup         465         1,126         0         0         17,344         17,254           Lesser Scaup         4,957         3,378         21         0         60,939         66,091           Ring-necked Duck         16,885         10,826         0         30         112,806         77,542           Goldeneyes         155         433         42         0         13,439         13,129           Buffithead         7,668         12,212         21         0         54,571         54,348           Ruddy Duck         155         953         0         30         2,474         4,862           Long-failed Duck         153         90         0         0         17,572         20,909           Eiders         0         0         0         0         30         29,181         27,450           Cotal Scatters         8,429         7,388         0         0         0         22,524         20,099           Other Ducks		1,317	866	21	0	18,134	11,226
Canvasback Circustar Scaup         929         1,126         21         0         4,738         9,957           Circuster Scaup         4,655         1,126         0         0         1,7344         17,254           Lesser Scaup         4,957         3,378         21         0         60,939         66,091           Ring-necked Duck         16,885         10,826         0         30         112,806         77,542           Goldeneyes         155         433         42         0         13,439         13,129           Bufflehead         7,668         12,212         21         0         54,571         54,348           Goldeneyes         155         953         0         30         2,474         4,862           Long-ailed Duck         3,371         3,912         0         0         17,627         20,909           Eiders         0         0         0         0         30         21,81         27,661           Hooded Merganser         4,492         7,388         0         0         63,174         50,617           Hooded Mergansers         2,866         1,992         0         0         0         1,519         3,124	Wood Duck	20,061	18,968	1,550	1,491	338,004	283,426
Greater Scaup 465 1,126 0 0 0 17,344 17,254 1.esser Scaup 4,957 3,378 21 0 6,0939 66,091   Ring-necked Duck 16,885 10,826 0 30 112,806 77,542   Goldeneyes 155 433 42 0 13,439 13,129   Bufflehead 7,668 12,212 21 0 54,571 54,348   Ruddy Duck 155 953 0 30 2,474 4,862   Long-tailed Duck 3,371 3,912 0 0 0 72,672 20,909   Eiders 0 0 0 0 0 3,4638 21,585   Scotters 8,429 7,388 0 0 0 334,638 21,585   Scotters 8,429 7,388 0 0 0 3,4638 21,585   Scotters 8,429 7,388 0 0 0 3,4638 21,585   Scotters 9,8429 3,205 0 0 30 2,181 27,450   Other Ducks 0 0 0 0 0 0 22,824 20,099   Other Ducks 0 0 0 0 0 0 1,579 3,124   Total Duck Harvest 153,000±10% 136,800±17% 4,800±48% 5,600±31% 1,623,400±9% 1,491,400±9%   Total Duck Hunter Days Afield* 91,000±9% 88,600±13% 3,900±32% 5,200±34% 1,106,900±9% 980,000±7%   Scasonal Duck Harvest Per Hunter* 9,9±13% 7,4±20% 5,3±58% 5,1±42%    Glosse Species Composition 0 0 0 0 55,067 31,548   Bluc Goose 0 0 0 0 0 0 55,067 31,548   Bluc Goose 0 0 0 0 0 0 0 5,038 0 0 0 0 0 0 0 0 0 0 0 0 0 0 0 0 0 0	Redhead	1,239	953	21	0	5,570	5,844
Lesser Scaup         4,957         3,378         21         0         60,939         66,091           Ring-necked Duck         16,885         10,826         0         30         112,806         77,542           Goldeneyes         155         433         42         0         13,439         13,129           Bufflehead         7,668         12,212         21         0         54,571         54,348           Ruddy Duck         155         953         0         30         2,474         4,862           Long-railed Duck         3,371         3,912         0         0         34,638         21,585           Scoters         8,429         7,388         0         0         0         34,638         21,585           Scoters         8,429         7,388         0         0         0         22,824         20,099           Other Merganser         4,492         3,205         0         30         22,824         20,099           Other Mergansers         2,866         1,992         0         0         22,824         20,099           Other Ducks         0         0         0         0         1,579         3,124           Total	Canvasback	929	1,126	21	0	4,738	9,957
Ring-necked Duck         16,885         10,826         0         30         112,806         77,542           Goldeneyes         155         433         42         0         13,439         13,129           Bufflehead         7,668         12,212         21         0         54,571         54,348           Ruddy Duck         155         953         0         30         2,474         4,802           Long-tailed Duck         3,371         3,912         0         0         0         34,638         21,885           Scoters         8,429         7,388         0         0         34,638         21,885           Scoters         8,429         7,388         0         0         30         29,181         27,450           Hooded Merganser         4,492         3,205         0         30         29,181         27,450           Other Ducks         0         0         0         0         22,824         20,099           Other Ducks         0         0         0         0         22,824         20,099           Other Duck Harvest         143,300±10%         136,800±17%         4,800±48%         5,600±31%         1,623,400±9%         1,491,400±9%	Greater Scaup	465	1,126	0	0	17,344	17,254
Goldeneyes 155 433 42 0 13,439 13,129 Bufflehead 7,668 12,212 21 0 54,571 54,348 Ruddy Duck 155 953 0 30 2,474 4,862 Long-tailed Duck 155 953 0 0 30 2,474 4,862 Long-tailed Duck 3,371 3,912 0 0 0 17,627 20,909 Eiders 0 0 0 0 0 0 34,638 21,585 Scoters 8,429 7,388 0 0 0 63,174 50,617 1000dd Merganser 4,492 3,205 0 0 30 29,181 27,450 Other Mergansers 2,866 1,992 0 0 0 22,824 20,099 Other Ducks 0 0 0 0 0 0 0 1,579 3,124 Total Duck Harvest 153,000±10% 136,800±17% 4,800±48% 5,600±31% 1,623,400±9% 1,491,400±9% Total Active Duck Hunters 143,00±7% 16,900±11% 900±31% 1,100±27% 1000±100 1,579 3,124 100±100 1,579 1,000±100 1,579 1,000±100 1,579 1,000±100 1,579 1,000±100 1,579 1,000±100 1,579 1,000±100 1,579 1,000±100 1,579 1,000±100 1,579 1,000±100 1,579 1,000±100 1,579 1,000±100 1,579 1,000±100 1,579 1,000±100 1,579 1,000±100 1,579 1,000±100 1,579 1,000±100 1,579 1,000±100 1,000±100 1,000±100 1,000±100 1,000 1	Lesser Scaup	4,957	3,378	21	0	60,939	66,091
Burthlehead         7,668         12,212         21         0         54,571         54,348           Ruddy Duck         155         93         0         30         2,474         4,862           Long-tailed Duck         3,371         3,912         0         0         0         17,627         20,909           Eiders         0         0         0         0         34,638         21,858         21,685         20,009         0         34,638         21,585         20,019         0         0         30,174         30,617         10,617         10,600         0         0         30,124         20,099         0         0         21,818         27,450         0         0         0         1,579         3,124         20,099         0         0         1,579         3,124         20,099         0         0         1,579         3,124         20,099         0         0         1,579         3,124         20,099         0         0         1,491,400±9%         1,491,400±9%         3,00±17%         4,800±48%         5,600±31%         1,623,400±9%         1,491,400±9%         3,00±27%         1,400±9%         4,800±49%         3,00±27%         3,00±27%         3,00±27%         3,00±27% <td< td=""><td>Ring-necked Duck</td><td>16,885</td><td>10,826</td><td>0</td><td>30</td><td>112,806</td><td>77,542</td></td<>	Ring-necked Duck	16,885	10,826	0	30	112,806	77,542
Burthlehead         7,668         12,212         21         0         54,571         54,348           Ruddy Duck         155         593         0         30         2,474         4,862           Long-tailed Duck         3,371         3,912         0         0         17,627         20,909           Eiders         0         0         0         0         34,638         21,585           Scoters         8,429         3,205         0         30         29,181         27,450           Hooded Merganser         4,492         3,205         0         30         29,181         27,450           Other Merganser         2,866         1,992         0         0         22,824         20,099           Other Duck         0         0         0         0         1,579         3,124           Total Duck Harvest         153,000±10%         136,800±17%         4,800±48%         5,600±31%         1,623,400±9%         1,491,400±9%           Total Active Duck Hunters*         14,300±7%         16,900±11%         900±31%         1,100±27%         1,491,400±9%           Seasonal Duck Harvest Per Hunter*         9,9±13%         7,4±20%         5,3±58%         5,200±34%         1,106,900±9%	Goldeneyes	155	433	42	0	13,439	13,129
Ruddy Duck         155         953         0         30         2,474         4,862           Long-tailed Duck         3,371         3,912         0         0         17,627         20,909           Eiders         0         0         0         0         34,638         21,585           Scoters         8,429         7,388         0         0         63,174         50,617           Hooded Mergansers         2,866         1,992         0         0         22,824         20,099           Other Ducks         0         0         0         0         22,824         20,099           Other Duck Hunters         153,000±10%         136,800±17%         4,800±48%         5,600±31%         1,623,400±9%         1,491,400±9%           Total Duck Hunter Days Afield*         91,000±9%         88,600±13%         3,900±32%         5,200±34%         1,106,900±9%         980,000±7%           Scasonal Duck Hunter Days Afield*         99±13%         7.4±20%         5.3±58%         5.1±42%         1,06,900±9%         980,000±7%           Goose Species Composition         2         2         5.458         5.4,983         4,200         7,400         657,910         643,419           Snow Goose         148<		7,668		21	0		
Long-tailed Duck         3,371         3,912         0         0         1,7627         20,909           Eiders         0         0         0         0         0         34,638         21,585           Scocters         8,429         7,388         0         0         63,174         50,617           Hooded Merganser         4,492         3,205         0         30         29,181         27,450           Other Ducks         0         0         0         0         0         22,824         20,099           Other Ducks         0         0         0         0         0         22,824         20,099           Other Duck         0         0         0         0         0         1,579         3,124           Total Duck Harvest         153,000±10%         136,800±17%         4,800±48%         5,600±31%         1,623,400±9%         1,491,400±9%           Total Active Duck Hunters <sup>a</sup> 14,300±7%         16,900±11%         900±31%         1,100±27%         1,491,400±9%         1,491,400±9%         1,491,400±9%         1,491,400±9%         1,491,400±9%         1,491,400±9%         1,491,400±9%         1,491,400±9%         1,491,400±9%         1,491,400±9%         1,491,400±9%         1,491,400	Ruddy Duck	155		0	30		4,862
Eiders         0         0         0         0         34,638         21,585           Scoters         8,429         7,388         0         0         0,31,74         50,617           Hooded Mergansers         2,866         1,992         0         0         0         22,824         20,099           Other Ducks         0         0         0         0         1,579         3,124           Total Duck Harvest         153,000±10%         136,800±17%         4,800±48%         5,600±31%         1,623,400±9%         1,491,400±9%           Total Active Duck Hunters <sup>0</sup> 14,300±7%         16,900±11%         900±31%         1,100±27%         1,106,900±9%         980,000±7%           Seasonal Duck Hunter Days Afield <sup>8</sup> 91,900±9%         88,600±13%         3,900±32%         5,200±34%         1,106,900±9%         980,000±7%           Seasonal Duck Hurters Per Hunter <sup>a</sup> 9.9±13%         7,4±20%         5,3±58%         5,1±42%         5,1±42%           Goose Species Composition         60         0         0         0         35,067         31,548           Blue Goose         62,578         54,983         4,200         7,400         657,910         643,419           Soss's Goose         0 </td <td></td> <td>3,371</td> <td>3,912</td> <td>0</td> <td>0</td> <td></td> <td></td>		3,371	3,912	0	0		
Scoters         8,429         7,388         0         0         6,3,174         50,617           Hooded Mergansers         4,492         3,205         0         30         29,181         27,450           Other Mergansers         2,866         1,992         0         0         22,824         20,099           Other Ducks         0         0         0         0         1,579         3,124           Total Duck Harvest         153,000±10%         136,800±17%         4,800±48%         5,600±31%         1,623,400±9%         1,491,400±9%           Total Active Duck Hunters*         14,300±7%         16,900±11%         900±31%         1,100±27%         1,106,900±9%         980,000±7%           Seasonal Duck Hunter Days Afield*         91,000±9%         88,600±13%         3,900±32%         5,200±34%         1,106,900±9%         980,000±7%           Seasonal Duck Harvest Per Hunter*         9.9±13%         7.4±20%         5.3±58%         5.1±42%         5.1±42%           Goose Species Composition         2.578         54,983         4,200         7,400         657,910         643,419           Snow Goose         148         817         0         0         55,067         31,548           Blue Goose         0	•	•	•	0	0		
Hooded Merganser		8.429	7.388	0	0		
Other Mergansers Other Ducks         2,866 0         1,992 0         0 0         0 0         0 0         22,824 1,579 3,124         20,099 3,124           Total Duck Harvest         153,000±10%         136,800±17%         4,800±48%         5,600±31%         1,623,400±9%         1,491,400±9%           Total Active Duck Hunters*         14,300±7%         16,900±11%         900±31%         1,100±27%         980,000±7%           Total Duck Hunter Days Afield*         91,000±9%         88,600±13%         3,900±32%         5,200±34%         1,106,900±9%         980,000±7%           Seasonal Duck Harvest Per Hunter*         9.9±13%         7.4±20%         5.3±58%         5.1±42%         5.1±42%         5.3±58%         5.1±42%         5.3±58%         5.1±42%         5.3±58%         5.1±42%         5.3±58%         5.1±42%         5.3±58%         5.1±42%         5.3±58%         5.1±42%         5.3±58%         5.1±42%         5.3±58%         5.1±42%         5.3±58%         5.1±42%         5.3±58%         5.1±42%         5.3±58%         5.1±42%         6.3±19         6.43±19         8.3±19         8.3±19         8.3±19         8.3±19         8.3±19         8.3±19         8.3±19         8.3±19         8.3±19         8.3±19         8.3±19         8.3±19         8.3±19         8.3±19         8.3±19 <td></td> <td></td> <td></td> <td>0</td> <td>30</td> <td></td> <td>·</td>				0	30		·
Other Ducks         0         0         0         0         1,579         3,124           Total Duck Harvest         153,000±10%         136,800±17%         4,800±48%         5,600±31%         1,623,400±9%         1,491,400±9%           Total Active Duck Hunters³         14,300±7%         16,900±11%         900±31%         1,100±27%         1,106,900±9%         980,000±7%           Seasonal Duck Hunter Days Afield³         91,000±9%         88,600±13%         3,900±32%         5,200±34%         1,106,900±9%         980,000±7%           Seasonal Duck Hunter Days Afield³         9.9±13%         7.4±20%         5.3±58%         5.1±42%         5.1±42%           Goose Species Composition         7.4±20%         5.3±58%         5.1±42%         5.1±42%         5.1±42%         5.1±42%         6.7±40%         657,910         643,419         643,419         643,419         643,419         643,419         643,419         643,419         643,419         643,419         600         657,910         643,419         643,419         600         657,910         643,419         600         657,910         643,419         600         600         600         600         600         600         600         600         600         600         600         600         600				0			
Total Duck Harvest         153,000±10%         136,800±17%         4,800±48%         5,600±31%         1,623,400±9%         1,491,400±9%           Total Active Duck Hunters*         14,300±7%         16,900±11%         900±31%         1,100±27%         1,106,900±9%         980,000±7%           Total Duck Hunter Days Afield*         91,000±9%         88,600±13%         3,900±32%         5,200±34%         1,106,900±9%         980,000±7%           Seasonal Duck Harvest Per Hunter*         9.9±13%         7.4±20%         5.3±58%         5.1±42%           Goose Species Composition         Canada Goose         62,578         54,983         4,200         7,400         657,910         643,419           Snow Goose         148         817         0         0         35,067         31,548           Blue Goose         0         0         0         0         10,338         0           Ross's Goose         0         0         0         0         0         0         0           White-fronted Goose         0			·				3,124
Total Duck Hunter Days Afield 91,000±9% 88,600±13% 3,900±32% 5,200±34% 1,106,900±9% 980,000±7% Seasonal Duck Harvest Per Hunter 9.9±13% 7.4±20% 5.3±58% 5.1±42%	Total Duck Harvest	153,000±10%	136,800±17%	4,800±48%	5,600±31%	1,623,400±9%	1,491,400±9%
Goose Species Composition         7.4±20%         5.3±58%         5.1±42%           Goose Species Composition         Canada Goose         62,578         54,983         4,200         7,400         657,910         643,419           Snow Goose         148         817         0         0         35,067         31,548           Blue Goose         0         0         0         0         1,038         0           Ross's Goose         0         0         0         0         0         0         0           White-fronted Goose         0         0         0         0         0         0         0         0         0           Brant         9,200         2,800         0         0         0         44,925         18,693         0         0         0         259         640           Total Goose Harvest         72,000±13%         58,600±16%         4,200±37%         7,400±60%         743,200±9%         694,600±6% <sup>d</sup> Total Goose Hunter Days Afield         69,200±11%         63,400±14%         5,200±42%         7,100±46%         830,800±9%         681,600±5%           Seasonal Goose Harvest Per Hunter         4.9±16%         4.3±19%         4.7±49%         6.7±67%	Total Active Duck Hunters <sup>a</sup>	14,300±7%	16,900±11%	900±31%	1,100±27%		
Goose Species Composition           Canada Goose         62,578         54,983         4,200         7,400         657,910         643,419           Snow Goose         148         817         0         0         35,067         31,548           Blue Goose         0         0         0         0         1,038         0           Ross's Goose         0         0         0         0         0         0         0           Ross's Goose         0	Total Duck Hunter Days Afield <sup>a</sup>	91,000±9%	88,600±13%	3,900±32%	5,200±34%	1,106,900±9%	980,000±7%
Canada Goose         62,578         54,983         4,200         7,400         657,910         643,419           Snow Goose         148         817         0         0         35,067         31,548           Blue Goose         0         0         0         0         1,038         0           Ross's Goose         0         0         0         0         0         0         0           White-fronted Goose         0         0         0         0         0         0         0         0         0           Brant         9,200         2,800         0         0         0         44,925         18,693         0         0         0         259         640           Total Goose Harvest         72,000±13%         58,600±16%         4,200±37%         7,400±60%         743,200±9%         694,600±6% <t< td=""><td>Seasonal Duck Harvest Per Hunter<sup>a</sup></td><td>9.9±13%</td><td>7.4±20%</td><td>5.3±58%</td><td>5.1±42%</td><td></td><td></td></t<>	Seasonal Duck Harvest Per Hunter <sup>a</sup>	9.9±13%	7.4±20%	5.3±58%	5.1±42%		
Canada Goose         62,578         54,983         4,200         7,400         657,910         643,419           Snow Goose         148         817         0         0         35,067         31,548           Blue Goose         0         0         0         0         1,038         0           Ross's Goose         0         0         0         0         0         0         0           White-fronted Goose         0         0         0         0         0         0         0         0         0           Brant         9,200         2,800         0         0         0         44,925         18,693         0         0         0         259         640           Total Goose Harvest         72,000±13%         58,600±16%         4,200±37%         7,400±60%         743,200±9%         694,600±6% <t< td=""><td>Goose Species Composition</td><td></td><td></td><td></td><td></td><td></td><td></td></t<>	Goose Species Composition						
Blue Goose 0 0 0 0 0 1,038 0 0 Ross's Goose 0 0 0 0 0 0 0 0 0 0 0 0 0 0 0 0 0 0 0	Canada Goose	62,578	54,983	4,200	7,400	657,910	643,419
Ross's Goose         0         0         0         0         0         0         0         0           White-fronted Goose         0         18,693         0         0         0         259         640         0         0         0         0         259         640         0         0         0         0         259         640         0         0         0         0         259         640         0         0         0         0         259         640         0         0         0         0         259         640         0         0         0         0         259         640         0 <td>Snow Goose</td> <td>148</td> <td>817</td> <td>0</td> <td>0</td> <td>35,067</td> <td>31,548</td>	Snow Goose	148	817	0	0	35,067	31,548
Ross's Goose         0         0         0         0         0         0         0         0           White-fronted Goose         0         18,693         0         0         0         259         640         0         0         0         259         640         0         0         0         259         640         0         0         0         259         640         0         0         0         259         640         0         0         0         259         640         0         0         0         259         640         0         0         0         259         640         0         0         0         0         259         640         0	Blue Goose	0	0	0	0	1,038	0
Brant Other Geese         9,200         2,800         0         0         44,925         18,693           Other Geese         74         0         0         0         259         640           Total Goose Harvest         72,000±13%         58,600±16%         4,200±37%         7,400±60%         743,200±9%         694,600±6% <sup>d</sup> Total Active Goose Hunters <sup>b</sup> 12,700±8%         12,900±11%         900±32%         1,100±30%           Total Goose Hunter Days Afield <sup>b</sup> 69,200±11%         63,400±14%         5,200±42%         7,100±46%         830,800±9%         681,600±5%           Seasonal Goose Harvest Per Hunter <sup>b</sup> 4.9±16%         4.3±19%         4.7±49%         6.7±67%           Sample Sizes         Duck Wings         1,872         1,475         226         184         18,849         16,423           Goose Tails         916         780         162         234         7,931         7,927	Ross's Goose	0	0	0	0	0	0
Other Geese         74         0         0         0         259         640           Total Goose Harvest         72,000±13%         58,600±16%         4,200±37%         7,400±60%         743,200±9% <sup>c</sup> 694,600±6% <sup>d</sup> Total Active Goose Hunters <sup>b</sup> 12,700±8%         12,900±11%         900±32%         1,100±30%           Total Goose Hunter Days Affeld <sup>b</sup> 69,200±11%         63,400±14%         5,200±42%         7,100±46%         830,800±9%         681,600±5%           Seasonal Goose Harvest Per Hunter <sup>b</sup> 4.9±16%         4.3±19%         4.7±49%         6.7±67%           Sample Sizes         Duck Wings         1,872         1,475         226         184         18,849         16,423           Goose Tails         916         780         162         234         7,931         7,927	White-fronted Goose	0	0	0	0	0	0
Other Geese         74         0         0         0         259         640           Total Goose Harvest         72,000±13%         58,600±16%         4,200±37%         7,400±60%         743,200±9% <sup>c</sup> 694,600±6% <sup>d</sup> Total Active Goose Hunters <sup>b</sup> 12,700±8%         12,900±11%         900±32%         1,100±30%           Total Goose Hunter Days Affeld <sup>b</sup> 69,200±11%         63,400±14%         5,200±42%         7,100±46%         830,800±9%         681,600±5%           Seasonal Goose Harvest Per Hunter <sup>b</sup> 4.9±16%         4.3±19%         4.7±49%         6.7±67%           Sample Sizes         Duck Wings         1,872         1,475         226         184         18,849         16,423           Goose Tails         916         780         162         234         7,931         7,927	Brant	9,200	2,800	0	0	44,925	18,693
Total Active Goose Hunters <sup>b</sup> 12,700±8% 12,900±11% 900±32% 1,100±30%  Total Goose Hunter Days Afield <sup>b</sup> 69,200±11% 63,400±14% 5,200±42% 7,100±46% 830,800±9% 681,600±5%  Seasonal Goose Harvest Per Hunter <sup>b</sup> 4.9±16% 4.3±19% 4.7±49% 6.7±67%  Sample Sizes  Duck Wings 1,872 1,475 226 184 18,849 16,423  Goose Tails 916 780 162 234 7,931 7,927	Other Geese			0	0		640
Total Goose Hunter Days Afield <sup>b</sup> 69,200±11% 63,400±14% 5,200±42% 7,100±46% 830,800±9% 681,600±5% Seasonal Goose Harvest Per Hunter <sup>b</sup> 4.9±16% 4.3±19% 4.7±49% 6.7±67%  Sample Sizes  Duck Wings 1,872 1,475 226 184 18,849 16,423 Goose Tails 916 780 162 234 7,931 7,927	Total Goose Harvest	72,000±13%	58,600±16%	4,200±37%	7,400±60%	743,200±9% <sup>c</sup>	$694,600\pm6\%^d$
Seasonal Goose Harvest Per Hunter <sup>b</sup> 4.9±16%       4.3±19%       4.7±49%       6.7±67%         Sample Sizes       Duck Wings       1,872       1,475       226       184       18,849       16,423         Goose Tails       916       780       162       234       7,931       7,927	Total Active Goose Hunters <sup>b</sup>	12,700±8%	12,900±11%	900±32%	1,100±30%		
Sample Sizes       Duck Wings     1,872     1,475     226     184     18,849     16,423       Goose Tails     916     780     162     234     7,931     7,927	Total Goose Hunter Days Afield <sup>b</sup>	69,200±11%	63,400±14%	5,200±42%	7,100±46%	830,800±9%	681,600±5%
Duck Wings         1,872         1,475         226         184         18,849         16,423           Goose Tails         916         780         162         234         7,931         7,927	Seasonal Goose Harvest Per Hunter <sup>b</sup>	4.9±16%	4.3±19%	4.7±49%	6.7±67%		
Duck Wings         1,872         1,475         226         184         18,849         16,423           Goose Tails         916         780         162         234         7,931         7,927	Sample Sizes						
Goose Tails 916 780 162 234 7,931 7,927		1,872	1,475	226	184	18,849	16,423
Federal Duck Stamps Sold 25,715 28,092 2,025 1,673 311,399 317,944						·	7,927
	Federal Duck Stamps Sold	25,715	28,092	2,025	1,673	311,399	317,944

Table 1B. Preliminary estimates of waterfowl harvest and hunter activity in the Mississippi Flyway during the 2003 and 2004 hunting seasons.

Duck Species Composition   2003   2004   2004   2
Domestic Mallard
Black Duck   1,237   1,710   262   319   2,635   376   Mallard x Black Duck Hybrid   0   0   0   0   0   376   Mallard x Black Duck Hybrid   0   0   0   0   0   376   Mallard x Black Duck Hybrid   495   0   262   319   0   0   0   Gadwall   33,410   25,643   246,939   177,759   44,992   22   22   22   22   24,530   9,036   24   24,530   9,036   24   24,530   9,036   24   24,530   9,036   24   24,530   9,036   24   24,530   9,036   24   24,530   9,036   24   24,530   9,036   24   24,530   9,036   24   24,530   9,036   24   24,530   9,036   24   24,530   24,530   9,036   24   24,530   24,53
Mallard x Black Duck Hybrid         0         0         0         0         376           Mottled Duck         495         0         262         319         0           Gadwall         33,410         25,643         246,939         177,759         44,992         22           Wigeon         2,227         684         21,973         24,530         9,036         4           Green-winged Teal         4,702         5,129         109,867         147,814         35,014         16           Blue-winged Cimamon Teal         2,475         6,496         36,622         18,158         16,001           Northern Shoveler         5,445         2,393         56,241         59,253         11,295           Northern Pintall         0         0         17,526         16,565         10,165           Wood Duck         46,031         75,903         80,831         91,747         32,002         23           Redhead         495         342         1,570         1,593         2,447         2           Canvasback         0         0         262         0         565         Greater Scaup         247         2,051         2,093         2,230         188         1     <
Mottled Duck         495         0         262         319         0           Gadwall         33,410         25,643         246,939         177,759         44,992         22           Wigcon         2,227         684         21,973         24,530         9,036         4           Green-winged Teal         4,702         5,129         109,867         147,814         35,014         11           Blue-winged/Cinnamon Teal         2,475         6,496         36,622         18,158         16,001           Northern Shoveler         5,445         2,293         56,241         59,253         11,295           Northern Pintail         0         0         17,526         16,565         10,165           Wood Duck         46,031         75,903         80,831         91,747         32,002         23           Redhead         495         342         1,570         1,593         2,447         2,002         23           Redhead         495         342         1,570         1,593         2,447         2,01         2,003         2,323         188         5         2,217         1,228         1,240         3,233         1,247         1,1,23         1,247         1,1,25
Gadwall         33,410         25,643         246,939         177,759         44,992         22           Wigeon         2,227         684         21,973         24,530         9,036         4           Green-winged Teal         4,702         5,129         109,867         147,814         35,014         16           Blue-winged/Cinnamon Teal         2,475         6,496         36,622         18,158         16,001         7           Northern Shoveler         5,445         2,393         56,241         59,253         11,295         11,295           Northern Pintail         0         0         17,526         16,565         10,165         3           Wood Duck         46,031         75,903         80,831         91,747         32,002         28           Redhead         495         342         1,570         1,593         2,447         2           Canvasback         0         0         262         0         565         Geater Scaup         247         2,051         2,093         2,230         188         2           Lesser Scaup         4,455         5,812         16,480         8,283         5,271         5         16,247         10,354         14
Wigeon         2,227         684         21,973         24,530         9,036           Green-winged Teal         4,702         5,129         109,867         147,814         35,014         10           Blue-winged/Cinnamon Teal         2,475         6,496         36,622         18,158         16,001           Northern Showeler         5,445         2,393         56,241         59,253         11,295           Northern Pintail         0         0         17,526         16,565         10,165           Wood Duck         46,031         75,903         80,831         91,747         32,002         22           Redhead         495         342         1,570         1,593         2,447         2,001         2,003         2,230         188         2           Redhead         495         342         1,570         1,593         2,447         2         2         0         565         5         6         Greater Scaup         247         2,051         2,093         2,230         188         2         1         1,288         2         2         1,288         2         1         1,288         2         1         1,288         2         1         1,288         2
Green-winged Teal         4,702         5,129         109,867         147,814         35,014         16           Blue-winged/Cinnamon Teal         2,475         6,496         36,622         18,158         16,001           Northern Bhoweler         5,445         2,393         56,241         59,253         11,295           Northern Pintail         0         0         17,526         16,565         10,165         3           Wood Duck         46,031         75,903         80,831         91,747         32,002         22           Redhead         495         342         1,570         1,593         2,447           Canvasback         0         0         262         0         565           Greater Scaup         247         2,051         2,093         2,230         188           Lesser Scaup         4,455         5,812         16,480         8,283         5,271         3           Ring-necked Duck         12,127         13,676         17,526         16,247         10,354         14           Goldeneyes         495         684         1,308         0         565         2           Bufflehead         1,237         3,419         2,354         95
Blue-winged/Cinnamon Teal   2,475   6,496   36,622   18,158   16,001   1.5
Northern Shoveler         5,445         2,393         56,241         59,253         11,295         7           Northern Pintail         0         0         17,526         16,565         10,165         2           Wood Duck         46,031         75,903         80,831         91,747         32,002         22           Redhead         495         342         1,570         1,593         2,447         2           Canvasback         0         0         262         0         565         6           Greater Scaup         247         2,051         2,093         2,230         188         6           Lesser Scaup         4,455         5,812         16,480         8,283         5,271         1           Ring-necked Duck         12,127         13,676         17,526         16,247         10,354         14           Goldeneyes         495         684         1,308         0         565         2           Bufflehead         1,237         3,419         2,354         956         2,635         2           Ruddy Duck         0         684         262         0         188         1         1         1         1         1
Northern Pintail 0 0 17,526 16,565 10,165 20 10 16 16 16 16 16 16 16 16 16 16 16 16 16
Wood Duck         46,031         75,903         80,831         91,747         32,002         23           Redhead         495         342         1,570         1,593         2,447           Canvasback         0         0         262         0         565           Greater Scaup         247         2,051         2,093         2,230         188         2           Lesser Scaup         4,455         5,812         16,480         8,283         5,271         3           Ring-necked Duck         12,127         13,676         17,526         16,247         10,354         14           Goldeneyes         495         684         1,308         0         565         2           Bufflehead         1,237         3,419         2,354         956         2,635         3           Ruddy Duck         0         684         262         0         188         1           Long-tailed Duck         0         0         0         0         0         0           Eiders         0         0         0         0         0         0         0           Scoters         0         0         0         0         0 <td< td=""></td<>
Redhead         495         342         1,570         1,593         2,447           Canvasback         0         0         262         0         565           Greater Scaup         247         2,051         2,093         2,230         188         2           Lesser Scaup         4,455         5,812         16,480         8,283         5,271         3           Ring-necked Duck         12,127         13,676         17,526         16,247         10,354         14           Goldeneyes         495         684         1,308         0         565         2           Bufflehead         1,237         3,419         2,354         956         2,635         3           Ruddy Duck         0         684         262         0         188         1           Long-tailed Duck         0         0         0         0         0         0         0           Eiders         0         0         0         0         0         0         0         0         0         0         0         0         0         0         0         0         0         0         0         188         0         0         0 <td< td=""></td<>
Canvasback         0         0         262         0         565           Greater Scaup         247         2,051         2,093         2,230         188         2           Lesser Scaup         4,455         5,812         16,480         8,283         5,271         2           Ring-necked Duck         12,127         13,676         17,526         16,247         10,354         14           Goldeneyes         495         684         1,308         0         565         2           Bufflehead         1,237         3,419         2,354         956         2,635         3           Ruddy Duck         0         684         262         0         188         1           Long-tailed Duck         0         0         0         0         0         0         0           Eiders         0         1         0         0         0         0         0         0         0         0         0
Greater Scaup         247         2,051         2,093         2,230         188         2           Lesser Scaup         4,455         5,812         16,480         8,283         5,271         5           Ring-necked Duck         12,127         13,676         17,526         16,247         10,354         14           Goldeneyes         495         684         1,308         0         565         2           Bufflehead         1,237         3,419         2,354         956         2,635         2           Ruddy Duck         0         684         262         0         188         2           Long-tailed Duck         0         0         0         0         0         0         0           Eiders         0 <t< td=""></t<>
Lesser Scaup
Ring-necked Duck         12,127         13,676         17,526         16,247         10,354         14           Goldeneyes         495         684         1,308         0         565         2           Bufflehead         1,237         3,419         2,354         956         2,635         1           Ruddy Duck         0         684         262         0         188         1           Long-tailed Duck         0         0         0         0         0         0         0           Eiders         0
Goldeneyes         495         684         1,308         0         565         2           Bufflehead         1,237         3,419         2,354         956         2,635         3           Ruddy Duck         0         684         262         0         188           Long-tailed Duck         0         0         0         0         0           Eiders         0         0         0         0         0         0           Scoters         0         0         0         0         565         5           Hooded Merganser         2,227         4,787         5,493         4,460         1,882           Other Mergansers         0         0         785         0         0           Other Ducks         0         0         262         637         0           Total Duck Harvest         152,200±37%         179,500±45%         1,129,800±18%         1,127,400±12%         471,000±19%         320,500±           Total Duck Hunter         12,400±29%         12,400±24%         72,300±9%         67,800±8%         33,400±10%         37,300           Seasonal Duck Harvest Per Hunter         12.3±47%         14.5±51%         15.6±20%         16.6±15%
Bufflehead         1,237         3,419         2,354         956         2,635           Ruddy Duck         0         684         262         0         188           Long-tailed Duck         0         0         0         0         0           Eiders         0         0         0         0         0           Scoters         0         0         0         0         565           Hooded Merganser         2,227         4,787         5,493         4,460         1,882           Other Mergansers         0         0         785         0         0           Other Ducks         0         0         262         637         0           Total Duck Harvest         152,200±37%         179,500±45%         1,129,800±18%         1,127,400±12%         471,000±19%         320,500±           Total Duck Hunters         12,400±29%         12,400±24%         72,300±9%         67,800±8%         33,400±10%         37,300           Seasonal Duck Hunter Days Afield         103,600±36%         96,600±32%         595,500±13%         538,000±11%         330,100±12%         314,100±           Goose Species Composition         14,5±51%         15,6±20%         16,6±15%         14,1±21%
Ruddy Duck         0         684         262         0         188           Long-tailed Duck         0         0         0         0         0         0           Eiders         0         0         0         0         0         0           Scoters         0         0         0         0         565           Hooded Merganser         2,227         4,787         5,493         4,460         1,882           Other Mergansers         0         0         785         0         0           Other Ducks         0         0         262         637         0           Total Duck Harvest         152,200±37%         179,500±45%         1,129,800±18%         1,127,400±12%         471,000±19%         320,500±           Total Duck Hunters         12,400±29%         12,400±24%         72,300±9%         67,800±8%         33,400±10%         37,300           Total Duck Hunter Days Afield         103,600±36%         96,600±32%         595,500±13%         538,000±11%         330,100±12%         314,100±           Seasonal Duck Harvest Per Hunter         12.3±47%         14.5±51%         15.6±20%         16.6±15%         14.1±21%         8.6±           Goose Species Composition <t< td=""></t<>
Long-tailed Duck         0         0         0         0         0         0           Eiders         0         0         0         0         0         0         0           Scoters         0         0         0         0         0         565         1           Hooded Merganser         2,227         4,787         5,493         4,460         1,882         1           Other Mergansers         0         0         785         0         0         0           Other Ducks         0         0         262         637         0         0           Total Duck Harvest         152,200±37%         179,500±45%         1,129,800±18%         1,127,400±12%         471,000±19%         320,500±           Total Active Duck Hunters         12,400±29%         12,400±24%         72,300±9%         67,800±8%         33,400±10%         37,300           Seasonal Duck Hunter Days Afield         103,600±36%         96,600±32%         595,500±13%         538,000±11%         330,100±12%         314,100±           Seasonal Duck Harvest Per Hunter         12.3±47%         14.5±51%         15.6±20%         16.6±15%         14.1±21%         8.6±           Goose Species Composition         70         70
Eiders         0         0         0         0         0         0           Scoters         0         0         0         0         565         1           Hooded Merganser         2,227         4,787         5,493         4,460         1,882         1           Other Mergansers         0         0         785         0         0         0           Other Ducks         0         0         262         637         0         0           Total Duck Harvest         152,200±37%         179,500±45%         1,129,800±18%         1,127,400±12%         471,000±19%         320,500±           Total Active Duck Hunters         12,400±29%         12,400±24%         72,300±9%         67,800±8%         33,400±10%         37,300±           Total Duck Hunter Days Afield         103,600±36%         96,600±32%         595,500±13%         538,000±11%         330,100±12%         314,100±           Seasonal Duck Harvest Per Hunter         12.3±47%         14.5±51%         15.6±20%         16.6±15%         14.1±21%         8.6±           Goose Species Composition         22,500         16,399         10,127         133,185         10           Snow Goose         497         0         70,517         4
Scoters         0         0         0         0         565           Hooded Merganser         2,227         4,787         5,493         4,460         1,882           Other Mergansers         0         0         785         0         0           Other Ducks         0         0         262         637         0           Total Duck Harvest         152,200±37%         179,500±45%         1,129,800±18%         1,127,400±12%         471,000±19%         320,500±           Total Active Duck Hunters         12,400±29%         12,400±24%         72,300±9%         67,800±8%         33,400±10%         37,300           Total Duck Hunter Days Afield         103,600±36%         96,600±32%         595,500±13%         538,000±11%         330,100±12%         314,100±           Seasonal Duck Harvest Per Hunter         12.3±47%         14.5±51%         15.6±20%         16.6±15%         14.1±21%         8.6±           Goose Species Composition         Canada Goose         16,903         22,500         16,399         10,127         133,185         10           Snow Goose         497         0         70,517         44,241         2,180
Hooded Merganser
Other Mergansers         0         0         785         0         0           Other Ducks         0         0         262         637         0           Total Duck Harvest         152,200±37%         179,500±45%         1,129,800±18%         1,127,400±12%         471,000±19%         320,500±           Total Active Duck Hunters         12,400±29%         12,400±24%         72,300±9%         67,800±8%         33,400±10%         37,300           Total Duck Hunter Days Afield         103,600±36%         96,600±32%         595,500±13%         538,000±11%         330,100±12%         314,100±           Seasonal Duck Harvest Per Hunter         12.3±47%         14.5±51%         15.6±20%         16.6±15%         14.1±21%         8.6±           Goose Species Composition         Canada Goose         16,903         22,500         16,399         10,127         133,185         10.5           Snow Goose         497         0         70,517         44,241         2,180
Other Ducks         0         0         262         637         0           Total Duck Harvest         152,200±37%         179,500±45%         1,129,800±18%         1,127,400±12%         471,000±19%         320,500±           Total Active Duck Hunters         12,400±29%         12,400±24%         72,300±9%         67,800±8%         33,400±10%         37,300           Total Duck Hunter Days Afield         103,600±36%         96,600±32%         595,500±13%         538,000±11%         330,100±12%         314,100±           Seasonal Duck Harvest Per Hunter         12.3±47%         14.5±51%         15.6±20%         16.6±15%         14.1±21%         8.6±           Goose Species Composition         Canada Goose         16,903         22,500         16,399         10,127         133,185         10           Snow Goose         497         0         70,517         44,241         2,180
Total Duck Harvest         152,200±37%         179,500±45%         1,129,800±18%         1,127,400±12%         471,000±19%         320,500±10%           Total Active Duck Hunters         12,400±29%         12,400±24%         72,300±9%         67,800±8%         33,400±10%         37,300±10%           Total Duck Hunter Days Afield         103,600±36%         96,600±32%         595,500±13%         538,000±11%         330,100±12%         314,100±12%           Seasonal Duck Harvest Per Hunter         12.3±47%         14.5±51%         15.6±20%         16.6±15%         14.1±21%         8.6±10           Goose Species Composition         20,500         16,399         10,127         133,185         10.10           Canada Goose         497         0         70,517         44,241         2,180
Total Active Duck Hunters 12,400±29% 12,400±24% 72,300±9% 67,800±8% 33,400±10% 37,300 Total Duck Hunter Days Afield 103,600±36% 96,600±32% 595,500±13% 538,000±11% 330,100±12% 314,100± Seasonal Duck Harvest Per Hunter 12.3±47% 14.5±51% 15.6±20% 16.6±15% 14.1±21% 8.6± Goose Species Composition Canada Goose 16,903 22,500 16,399 10,127 133,185 105 Snow Goose 497 0 70,517 44,241 2,180
Total Duck Hunter Days Afield 103,600±36% 96,600±32% 595,500±13% 538,000±11% 330,100±12% 314,100± Seasonal Duck Harvest Per Hunter 12.3±47% 14.5±51% 15.6±20% 16.6±15% 14.1±21% 8.6±  Goose Species Composition Canada Goose 16,903 22,500 16,399 10,127 133,185 105 Snow Goose 497 0 70,517 44,241 2,180
Seasonal Duck Harvest Per Hunter         12.3±47%         14.5±51%         15.6±20%         16.6±15%         14.1±21%         8.6±           Goose Species Composition         Canada Goose         16,903         22,500         16,399         10,127         133,185         10.5           Snow Goose         497         0         70,517         44,241         2,180
Goose Species Composition         Canada Goose         16,903         22,500         16,399         10,127         133,185         10,127           Snow Goose         497         0         70,517         44,241         2,180
Canada Goose         16,903         22,500         16,399         10,127         133,185         10,127           Snow Goose         497         0         70,517         44,241         2,180
Snow Goose 497 0 70,517 44,241 2,180
Blue Goose 0 0 41,545 28,783 2,180
Ross's Goose 0 0 13,119 533 0
White-fronted Goose 0 0 21,319 29,316 1,454
Brant 0 0 0 0
Other Geese 0 0 0 0 0
Total Goose Harvest 17,400±59% 22,500±59% 162,900±38% 113,000±27% 139,000±21% 103,900±
Total Active Goose Hunters 7,300±32% 5,500±33% 22,800±16% 22,800±15% 22,800±16% 27,900±
Total Goose Hunter Days Afield 23,400±56% 19,700±38% 127,200±28% 85,800±19% 127,200±28% 217,700±
Seasonal Goose Harvest Per Hunter 2.4±67% 4.1±67% 7.1±41% 5.0±31% 6.1±41% 3.7±
Sample Sizes
Duck Wings     615     525     4,319     3,539     2,502       Goose Tails     35     11     298     212     765
Federal Duck Stamps Sold         16,585         15,060         59,065         56,039         52,695         52

Table 1B. Preliminary estimates of waterfowl harvest and hunter activity in the Mississippi Flyway during the 2003 and 2004 hunting seasons.

	India	na	Iow	a	Kentu	cky
Duck Species Composition	2003	2004	2003	2004	2003	2004
Mallard	76,668	71,569	101,654	54,700	138,187	130,324
Domestic Mallard	685	0	436	224	877	878
Black Duck	856	1,961	0	224	5,264	5,266
Mallard x Black Duck Hybrid	0	163	0	224	439	0
Mottled Duck	0	0	0	0	0	0
Gadwall	4,278	2,778	21,378	10,761	19,741	8,337
Wigeon	1,027	1,634	4,581	4,484	3,071	3,510
Green-winged Teal	9,070	3,922	29,449	16,814	5,703	7,021
Blue-winged/Cinnamon Teal	5,305	2,451	30,104	28,471	439	2,194
Northern Shoveler	2,225	654	5,017	3,811	2,193	1,755
Northern Pintail	1,540	654	5,235	3,139	1,755	4,388
Wood Duck	15,060	14,379	38,611	52,906	24,128	17,113
Redhead	171	490	654	897	1,316	1,755
Canvasback	171	0	436	448	0	878
Greater Scaup	0	163	0	448	439	1,316
Lesser Scaup	513	490	2,836	1,345	1,755	5,704
Ring-necked Duck	3,936	1,307	4,799	5,380	877	2,633
Goldeneyes	513	163	654	0	439	0
Bufflehead	1,027	2,941	873	224	0	3,510
Ruddy Duck	0	0	436	0	0	0
Long-tailed Duck	0	0	0	0	0	0
Eiders	0	0	0	0	0	0
Scoters	0	0	1,091	0	0	0
Hooded Merganser	1,711	980	654	0	877	878
Other Mergansers	342	0	0	0	0	439
Other Ducks	0	0	0	0	0	0
Total Duck Harvest	125,100±36%	106,700±18%	248,900±12%	184,500±13%	207,500±27%	197,900±33%
Total Active Duck Hunters	14,500±15%	13,000±11%	22,500±9%	20,400±10%	16,600±16%	12,100±19%
Total Duck Hunter Days Afield	113,100±23%	102,000±18%	187,100±14%	203,000±19%	148,000±19%	151,200±37%
Seasonal Duck Harvest Per Hunter	8.6±39%	8.2±21%	11.1±15%	9.0±17%	12.5±31%	16.4±38%
Goose Species Composition						
Canada Goose	71,842	69,900	55,497	70,257	38,504	45,031
Snow Goose	258	0	9,437	348	2,817	495
Blue Goose	0	0	5,168	696	1,878	495
Ross's Goose	0	0	449	0	0	0
White-fronted Goose	0	0	0	0	0	1,979
Brant	0	0	0	0	0	0
Other Geese	0	0	449	0	0	0
Total Goose Harvest	72,100±43%	69,900±22%	71,000±15%	71,300±26%	43,200±52%	48,000±47%
Total Active Goose Hunters	15,400±12%	14,900±10%	17,500±9%	15,000±11%	13,200±17%	11,200±20%
Total Goose Hunter Days Afield	113,700±22%	111,300±14%	117,600±15%	118,300±19%	95,800±28%	106,500±34%
Seasonal Goose Harvest Per Hunter	4.7±44%	4.7±24%	4.1±18%	4.8±29%	3.3±55%	4.3±51%
Sample Sizes						
Duck Wings	731	653	1,141	823	473	451
Goose Tails	279	350	316	205	46	97
Federal Duck Stamps Sold	28,767	21,006	30,206	28,649	18,524	16,613

Table 1B. Preliminary estimates of waterfowl harvest and hunter activity in the Mississippi Flyway during the 2003 and 2004 hunting seasons.

	Louisi	ana	Michig	gan	Minnes	sota
Duck Species Composition	2003	2004	2003	2004	2003	2004
Mallard	133,137	80,355	183,018	158,927	303,995	179,277
Domestic Mallard	0	0	426	1,098	1,666	838
Black Duck	636	365	9,162	9,659	833	279
Mallard x Black Duck Hybrid	0	183	1,278	1,098	416	558
Mottled Duck	41,128	34,699	0	0	0	0
Gadwall	266,273	183,904	4,474	5,707	47,057	31,276
Wigeon	28,408	27,577	3,835	6,366	15,408	24,574
Green-winged Teal	233,625	116,333	42,186	22,829	100,776	44,959
Blue-winged/Cinnamon Teal	333,902	157,971	5,113	2,634	92,448	106,114
Northern Shoveler	65,932	33,968	1,704	439	18,323	17,313
Northern Pintail	27,348	15,523	8,948	9,878	18,323	14,242
Wood Duck	116,813	77,981	32,598	39,732	129,926	127,616
Redhead	4,028	3,287	2,344	3,293	11,660	9,494
Canvasback	212	1,461	1,065	0	2,915	4,747
Greater Scaup	1,272	1,644	4,900	7,683	416	3,072
Lesser Scaup	34,556	26,116	13,849	12,951	34,147	12,008
Ring-necked Duck	43,036	52,414	12,997	8,561	72,459	75,118
Goldeneyes	0	183	5,540	11,195	9,578	9,494
Bufflehead	1,060	1,278	23,863	21,073	10,411	8,936
Ruddy Duck	0	0	1,704	220	833	1,955
Long-tailed Duck	0	0	639	1,098	0	558
Eiders	0	0	0	0	0	0
Scoters	0	0	639	1,098	833	838
Hooded Merganser	9,752	3,835	3,835	4,171	9,578	9,215
Other Mergansers	1,272	731	2,983	3,293	2,499	1,117
Other Ducks	1,908	2,192	0	0	0	0
Total Duck Harvest	1,344,300±14%	822,000±13%	367,100±24%	333,000±15%	884,500±10%	683,600±10%
Total Active Duck Hunters	65,800±9%	52,200±10%	50,900±11%	43,100±9%	87,900±7%	89,600±7%
Total Duck Hunter Days Afield	581,300±12%	449,500±14%	292,000±14%	270,600±10%	548,300±8%	595,600±12%
Seasonal Duck Harvest Per Hunter	20.4±17%	15.7±16%	7.2±26%	7.7±17%	10.1±12%	7.6±13%
Goose Species Composition						
Canada Goose	2,289	0	191,460	130,000	282,495	234,062
Snow Goose	35,485	29,351	240	0	1,614	360
Blue Goose	41,208	38,093	0	0	2,690	1,079
Ross's Goose	6,868	624	0	0	0	0
White-fronted Goose	85,850	51,832	0	0	0	0
Brant	0	0	0	0	0	0
Other Geese	0	0	0	0	0	0
Total Goose Harvest	171,700±22%	119,900±36%	191,700±20%	130,000±15%	286,800±14%	235,500±13%
Total Active Goose Hunters	22,000±13%	17,000±16%	45,800±10%	34,300±9%	70,000±8%	72,100±7%
Total Goose Hunter Days Afield	125,700±17%	96,000±23%	247,700±12%	177,200±12%	431,700±10%	470,600±11%
Seasonal Goose Harvest Per Hunter	7.8±26%	7.1±39%	4.2±22%	3.8±17%	4.1±16%	3.3±15%
Sample Sizes						
Duck Wings	6,341	4,501	1,723	1,517	2,124	2,448
Goose Tails	150	192	800	540	533	655
Federal Duck Stamps Sold	96,280	77,271	60,450	61,712	139,667	133,883

Table 1B. Preliminary estimates of waterfowl harvest and hunter activity in the Mississippi Flyway during the 2003 and 2004 hunting seasons.

	Mississ		Misso		Ohi	
Duck Species Composition	2003	2004	2003	2004	2003	2004
Mallard	95,047	127,029	250,756	175,545	76,379	77,507
Domestic Mallard	0	0	0	193	476	212
Black Duck	257	507	0	0	5,473	2,973
Mallard x Black Duck Hybrid	128	0	0	0	1,190	425
Mottled Duck	128	0 50 202	0 57.428	50.020	0	1.011
Gadwall	39,891 8,594	50,203 9,128	57,428	59,030 11,189	9,518 1,428	1,911 1,911
Wigeon Green-winged Teal	8,394 16,418	9,128 19,777	11,210 37,761	25,850	8,804	1,911
Blue-winged/Cinnamon Teal	10,518	1,521	37,761	6,173	6,900	4,459
Northern Shoveler	7,696	11,410	22,617	12,539	1,904	1,911
Northern Pintail	5,002	3,550	6,097	4,051	3,093	849
Wood Duck	44,124	40,314	20,454	18,326	28,315	26,968
Redhead	128	761	1,573	386	476	1,062
Canvasback	385	254	197	0	0	0
Greater Scaup	128	254	197	0	476	1,062
Lesser Scaup	5,387	11,156	4,130	2,315	3,569	1,486
Ring-necked Duck	5,259	5,832	19,470	9,645	952	1,486
Goldeneyes	0	0	393	193	476	849
Bufflehead	128	1,014	590	193	5,949	1,062
Ruddy Duck	0	507	787	386	1,904	637
Long-tailed Duck	0	0	0	0	238	0
Eiders	0	0	0	0	0	0
Scoters	128	0	0	386	1,190	0
Hooded Merganser	2,052	6,085	1,573	1,929	2,617	1,699
Other Mergansers	0	0	0	772	476	637
Other Ducks	0	0	197	0	0	0
Total Duck Harvest	241,400±30%	289,300±19%	472,600±33%	329,100±19%	161,800±17%	141,000±17%
Total Active Duck Hunters	12,400±19%	19,200±14%	33,000±15%	28,500±13%	23,000±17%	21,500±17%
Total Duck Hunter Days Afield	101,700±23%	130,600±14%	238,900±23%	213,600±18%	146,500±17%	134,600±19%
Seasonal Duck Harvest Per Hunter	19.5±37%	15.1±24%	14.3±37%	11.5±23%	7.0±24%	6.6±24%
Goose Species Composition						
Canada Goose	2,045	8,707	18,542	8,774	87,946	96,000
Snow Goose	7,073	5,378	31,047	25,544	0	0
Blue Goose	5,880	4,354	18,434	11,772	0	0
Ross's Goose	852	1,024	6,037	2,777	254	0
White-fronted Goose	1,449	1,537	539	333	0	0
Brant	0	0	0	0	0	0
Other Geese	0	0	0	0	0	0
Total Goose Harvest	17,300±52%	21,000±29%	74,600±31%	49,200±44%	88,200±18%	96,000±17%
Total Active Goose Hunters	4,200±33%	6,500±25%	16,600±18%	13,100±18%	25,500±14%	27,000±14%
Total Goose Hunter Days Afield	15,500±50%	31,800±40%	89,700±23%	59,900±24%	159,000±16%	160,000±18%
Seasonal Goose Harvest Per Hunter	4.1±62%	3.2±38%	4.5±36%	3.8±47%	3.5±23%	3.6±22%
Sample Sizes						
Duck Wings Goose Tails	1,882 203	1,141 82	2,403 692	1,706 443	680 347	664 270
	23,589	22,293	38,759	37,779	33,795	28,070
	25,507	22,273	50,157	21,112	55,175	20,070

Table 1B. Preliminary estimates of waterfowl harvest and hunter activity in the Mississippi Flyway during the 2003 and 2004 hunting seasons.

	Tennes	see	Wiscon	nsin	Flyway	Total
Duck Species Composition	2003	2004	2003	2004	2003	2004
Mallard	130,815	191,225	163,935	173,400	2,483,361	2,199,931
Domestic Mallard	626	0	0	327	6,018	5,015
Black Duck	5,007	7,426	1,529	2,945	33,150	35,692
Mallard x Black Duck Hybrid	313	0	764	0	4,905	2,651
Mottled Duck	0	0	0	0	42,013	35,018
Gadwall	42,562	56,625	13,375	17,340	851,315	654,488
Wigeon	3,443	14,852	6,496	15,050	120,737	149,793
Green-winged Teal	16,274	14,852	48,913	44,168	698,563	498,019
Blue-winged/Cinnamon Teal	1,878	464	21,017	21,266	599,893	365,488
Northern Shoveler	2,817	1,857	4,203	3,926	207,613	158,905
Northern Pintail	5,946	2,321	8,025	11,451	119,005	90,542
Wood Duck	46,630	38,524	80,630	79,829	736,154	729,608
Redhead	1,565	5,570	6,114	4,908	34,542	35,334
Canvasback	939	464	2,675	1,636	9,821	10,824
Greater Scaup	0	464	2,675	5,235	13,032	28,056
Lesser Scaup	3,755	4,641	14,903	10,797	145,607	108,534
Ring-necked Duck	8,450	17,637	17,960	9,815	230,202	233,979
Goldeneyes	313	1 202	8,025	4,908	28,299 75,004	30,290
Bufflehead Ruddy Duck	939 626	1,392 464	24,839 4,203	12,105 0	75,904 10,943	59,789 5,227
Long-tailed Duck	0	0	1,146	3,272	2,024	4,928
Eiders	0	0	1,140	0	2,024	4,928
Scoters	0	0	382	654	4,828	4,286
Hooded Merganser	2,191	1,857	7,261	5,889	51,706	47,469
Other Mergansers	313	464	7,201	982	9,434	8,808
Other Ducks	0	0	764	0	3,131	2,829
Total Duck Harvest			440,600±13%		6,522,200±6%	
	275,400±33%	361,100±41%	·	429,900±10%	0,322,200±0%	5,505,500±5%
Total Active Duck Hunters	28,500±52%	21,500±29%	69,600±9%	67,400±8%		
Total Duck Hunter Days Afield	179,100±31%	210,700±35%	468,200±13%	447,100±9%	4,033,400±4%	3,857,300±4%
Seasonal Duck Harvest Per Hunter	9.7±62%	16.8±50%	6.3±16%	6.4±13%		
Goose Species Composition						
Canada Goose	36,794	58,100	149,977	97,300	1,103,880	952,120
Snow Goose	4,906	0	815	0	166,887	106,509
Blue Goose	0	0	408	0	119,392	85,747
Ross's Goose	0	0	0	0	27,580	4,958
White-fronted Goose	0	0	0	0	110,611	86,266
Brant	0	0	0	0	0	0
Other Geese	0	0	0	0	449	0
Total Goose Harvest	41,700±77%	58,100±52%	151,200±12%	97,300±16%	1,528,800±7%	1,235,600±7%
Total Active Goose Hunters	16,800±52%	17,800±29%	65,700±7%	51,100±9%		
Total Goose Hunter Days Afield	154,300±113%	117,700±38%	425,500±12%	314,400±12%	2,360,700±9%	2,086,800±5%
Seasonal Goose Harvest Per Hunter	2.5±93%	3.3±60%	2.3±14%	1.9±18%		
Comple Cine						
Sample Sizes Duck Wings	880	778	1 152	1 214	26.067	21 772
Goose Tails	34	32	1,153 371	1,314 289	26,967 4,869	21,772 4,033
Federal Duck Stamps Sold	35,492	34,730	71,104	68,032	704,978	653,880

Table 1C. Preliminary estimates of waterfowl harvest and hunter activity in the Central Flyway during the 2003 and 2004 hunting seasons.

Dack Species Composition         2003         2004         2003         2004 (2003)         2004 (2004)         2		Colora	ndo	Kans	as	Nebra	ska
Domestic Mallard   0	Duck Species Composition						
Black Duck Hybrid   0		71,366	65,582	95,711	133,582	•	•
Mallard N Black Dack Hybrid   0   0   0   0   0   0   0   0   0		-	•	-			
Mortled Duck							
Gadwall Wigeon         10,615         9,938         41,003         41,374         20,228         12,848           Green-winged Teal         20,463         11,239         33,560         31,913         25,775         22,787           Blue-winged Cinamano Teal         7,418         11,239         33,560         31,913         25,775         22,787           Northern Fibrali         2,174         1,308         4,288         5,98         5,618         2,424           Northern Fibrali         2,174         1,309         4,157         3,280         2,974         3,030           Wood Duck         2,046         2,781         3,751         3,027         3,084         3,273           Rochbard         1,151         579         1,217         2,018         2,203         970           Carvashaback         128         0         101         252         551         0           Carvashaback         128         0         101         2,523         551         0           Carvashaback         128         18         0         101         2,62         5110         0           Carvashaback         128         9         2,74         913         1,76         2,14		*	•				
Wigeon (reen-winged Teal         9,848         11,008         15,513         13,371         13,328         11,272           Blue-winged/Climamon Teal         7,418         11,935         25,651         25,985         20,488         10,666           Northern Showler         4,732         3,128         4,258         5,298         5,218         5,618         2,424           Northern Pintal         2,174         1,300         4,157         3,280         2,974         3,030           Wood Duck         2,046         2,781         3,751         3,007         3,084         3,233           Redhead         1,151         579         1,217         2,018         2,203         2,974         3,030           Carwashack         128         0         101         252         551         0           Carwashack         128         0         101         252         551         0           Carwashack         128         0         101         252         551         0           Carwashack         128         0         101         126         110         0           Carwashack         128         0         116         0         126         110         <		•	•	•	*	*	•
Green-winged feal 20,463 11,239 33,560 31,913 25,775 22,787 billiou-winged/Cimmann Teal 7,418 11,935 25,651 25,985 20,488 10,666 Northern Shoveler 4,732 3,128 4,288 5,298 5,618 2,424 2,425 2,426 2,744 1,390 4,157 3,280 5,618 2,424 2,426 2,744 1,390 4,157 3,280 2,974 3,030 Wood Duck 2,2046 2,781 3,751 3,027 3,084 3,273 Redheed 1,151 579 1,217 2,018 2,203 9,70 2,000 2,000 2,000 1,000		·	•	· ·			
Blue-miged/Cinnamon Teal   7,418   11,935   25,651   25,985   20,488   10,666   10,666   14,722   3,128   4,258   5,298   5,618   2,424   1,0614			•				
Northern Shoveler							
Northern Pinnall         2,174         1,390         4,157         3,280         2,974         3,030           Wood Duck         2,046         2,781         3,751         3,027         3,084         3,273           Redhead         1,151         579         1,217         2,018         2,203         970           Canvasback         128         0         1010         1252         551         0           Carreact Scaup         895         927         913         1,766         2,644         848           Ring-necked Duck         1,279         1,390         4,765         4,793         2,533         1,333           Goldeneyes         4,476         2,665         913         1,514         1,101         364           Bufflehead         639         348         608         1,009         771         485           Ruddy Duck         0         0         0         0         0         0         0         0           Long-tailed Duck         0         0         0         0         0         0         0         0           Scoters         0         0         0         0         0         0         0         0							
Wood Duck         2,046         2,781         3,751         3,027         3,084         3,273           Redhead         1,151         579         1,217         2,018         2,203         970           Canvasback         128         0         101         252         551         0           Greater Scaup         0         116         0         126         110         0           Lesser Scaup         895         927         913         1,766         2,644         848           Ring-necked Duck         1,279         1,390         4,765         4,793         2,533         1,333           Goldeneyes         4,476         2,665         913         1,514         1,101         304           Bufflehead         639         348         608         1,009         771         485           Ruddy Duck         0         0         0         0         0         0         0         0           Eiders         0         0         0         0         0         0         0         0           Scoters         0         0         0         0         0         0         0         0           Coters							
Redhead         1,151         579         1,217         2,018         2,203         970           Caravasback         128         0         101         252         551         0           Greater Scaup         0         116         0         126         110         0           Lesser Scaup         895         927         913         1,766         2,644         848           Ring-necked Duck         1,279         1,390         4,765         4,779         2,533         1,333           Goldeneyes         4,476         2,665         913         1,514         1,101         364           Bufflehead         639         348         608         1,009         771         485           Ruddy Duck         0         0         0         0         0         0         0         0           Eiders         0 <td></td> <td></td> <td></td> <td></td> <td></td> <td></td> <td></td>							
Canvasback Creater Scaup         128         0         101         252         551         0           Greater Scaup         895         927         913         1,766         2,644         848           Ring-necked Duck         1,279         1,390         4,765         4,793         2,533         1,333           Goldeneyes         4,476         2,665         913         1,514         1,101         304           Bullehead         639         348         608         1,009         771         485           Ruddy Duck         0         0         406         126         1110         121           Long-tailed Duck         0         0         0         0         0         0         0           Scoters         0         0         0         0         0         0         0           Hooded Merganser         128         116         913         1,388         330         485           Other Ducks         639         1,159         101         126         110         0           Other Duck Hurter         138,000±24%         123,400±16%         233,600±18%         271,200±21%         231,200±12%         166,900±12% <t< td=""><td></td><td></td><td></td><td></td><td></td><td></td><td></td></t<>							
Greater Scaup         0         116         0         126         110         0           Lesser Scaup         895         927         913         1,766         2,644         848           Rimg-necked Duck         1,279         1,390         4,765         4,793         2,533         1,333           Goldeneyes         4,476         2,665         913         1,514         1,101         364           Bufflehead         639         348         608         1,009         777         485           Ruddy Duck         0							
Lesser Scamp         895         927         913         1,766         2,644         8.48           Ring-necked Duck         1,279         1,390         4,765         4,793         2,533         1,333           Goldeneyes         4,476         2,665         913         1,154         1,101         364           Bufflehard         639         348         608         1,009         771         485           Ruddy Duck         0         0         0         0         0         0         0         0           Long-tailed Duck         0         0         0         0         0         0         0         0           Scotes         0         0         0         0         0         0         0         0           Scotes         0         0         0         126         110         0         0           Other Mergansers         639         1,159         101         126         110         0         0           Other Mergansers         639         1,159         101         126         110         0         0           Other Mergansers         639         1,159         101         126         1							
Ring-necked Duck         1.279         1.390         4.765         4.793         2.533         1.333           Goldeneyes         4.476         2.665         913         1.514         1.101         364           Buldy Duck         0         0         406         126         110         121           Long-tailed Duck         0         0         0         0         0         0         0         0           Eiders         0 <td< td=""><td></td><td></td><td></td><td></td><td></td><td></td><td></td></td<>							
Goldeneyes         4,476         2,665         913         1,514         1,101         364           Bufflehead         639         348         608         1,009         771         485           Ruddy Duck         0         0         406         126         1110         121           Long-tailed Duck         0         0         0         0         0         0         0           Eiders         0         0         0         0         0         0         0           Scoters         0         0         0         126         110         0           Hooded Mergansers         639         1,159         101         126         110         0           Other Mergansers         639         1,159         101         126         110         0           Ottal Duck Harvest         138,00±24%         123,40±16%         233,60±18%         271,20±21%         231,200±12%         166,90±12%           Total Active Duck Hunters         13,40±13%         13,60±11%         15,10±13%         19,20±13%         18,50±10%         16,800±10%           Seasonal Duck Hurter Days Afield         86,00±17%         85,40±24         107,60±15%         124,00±15%         135,00							
Bufflehead         639         348         608         1,009         771         485           Ruddy Duck         0         0         406         126         110         121           Long-tailed Duck         0         0         0         0         0         0         0           Eiders         0         0         0         0         0         0         0           Gooded Merganser         128         1116         913         1,388         330         485           Other Mergansers         639         1,159         101         126         110         0           Other Ducks         0         0         0         126         110         0           Other Duck Harvest         13,400±13%         13,600±16%         233,600±18%         271,200±21%         231,200±12%         166,900±12%           Total Duck Hunter         13,400±13%         13,600±14%         15,100±13%         19,200±13%         18,500±10%         16,800±10%           Total Duck Hunter Days Afield         86,000±17%         85,400±14%         107,600±15%         124,000±15%         135,000±14%         129,100±10%           Seasonal Duck Harvest Per Hunter         10.3±27%         9.1±20%         15	~	·					
Ruddy Duck         0         0         406         126         110         121           Long-tailed Duck         0							
Long-tailed Duck         0         10         0         0         0         10         0         0         0         10         0							
Eiders         0         0         0         0         0         0           Scoters         0         0         0         126         110         0           Hooded Merganser         128         116         913         1,388         330         485           Other Ducks         639         1,159         101         126         110         0           Other Ducks         0         0         0         126         110         0           Total Duck Harvest         138,000±24%         123,400±16%         233,600±18%         271,200±21%         231,200±12%         166,900±12%           Total Active Duck Hunters         13,400±13%         13,600±11%         15,100±13%         19,200±13%         18,500±10%         168,00±10%           Total Duck Hunter Days Afield         86,000±17%         85,400±14%         107,600±15%         124,000±15%         135,000±14%         129,100±10%           Seasonal Duck Harvest Per Hunter         10.3±27%         9.1±20%         15,5±22%         14.1±25%         135,500±14%         129,100±10%           Goose Species Composition         20.0         15,5±22%         14.1±25%         12,5±16%         9.9±15%           Goose Species Composition         20.0         20.0	*	0	0				0
Hooded Merganser	_	0	0	0	0	0	0
Other Mergansers         639 (0)         1,159 (0)         101 (126 (110))         110 (126 (110))         0 (126 (110))         0 (126 (110))         0 (126 (110))         0 (126 (110))         0 (126 (110))         0 (126 (110))         110 (126 (110))         0 (126 (110))         110 (126 (110))         110 (126 (110))         0 (126 (110))         110 (126 (110))         124 (1	Scoters	0	0	0	126	110	0
Other Ducks         0         0         0         126         110         0           Total Duck Harvest         138,000±24%         123,400±16%         233,600±18%         271,200±21%         231,200±12%         166,900±12%           Total Active Duck Hunters         13,400±13%         13,600±11%         15,100±13%         19,200±13%         18,500±10%         16,800±10%           Total Duck Hunter Days Afield         86,000±17%         85,400±14%         107,600±15%         124,000±15%         135,000±14%         129,100±10%           Seasonal Duck Harvest Per Hunter         10.3±27%         9.1±20%         15.5±22%         14.1±25%         12.5±16%         9.9±15%           Goose Species Composition           Canada Goose         97,439         64,395         123,866         80,218         104,141         62,672           Snow Goose         16,208         9,199         15,328         11,231         5,268         4,242           Blue Goose         1,929         242         4,971         3.646         1,593         2,893           Ross's Goose         3,666         2,542         5,800         2,917         1,470         1,350           White-fronted Goose         1,158         121         9,735         5,688<	Hooded Merganser	128	116	913	1,388	330	485
Total Duck Harvest         138,000±24%         123,400±16%         233,600±18%         271,200±21%         231,200±12%         166,900±12%           Total Active Duck Hunters         13,400±13%         13,600±11%         15,100±13%         19,200±13%         18,500±10%         16,800±10%           Total Duck Hunter Days Afield         86,000±17%         85,400±14%         107,600±15%         124,000±15%         135,000±14%         129,100±10%           Seasonal Duck Harvest Per Hunter         10.3±27%         9.1±20%         15.5±22%         14.1±25%         12.5±16%         9.9±15%           Goose Species Composition         70,439         64,395         123,866         80,218         104,141         62,672           Snow Goose         16,208         9,199         15,328         11,231         5,268         4,242           Blue Goose         1,929         242         4,971         3,646         1,593         2,893           Ros's Goose         3,666         2,542         5,800         2,917         1,470         1,350           White-Fronted Goose         1,158         121         9,735         5,688         2,205         1,543           Brant         0         0         0         0         0         12         0	Other Mergansers	639	1,159	101	126	110	0
Total Active Duck Hunters         13,400±13%         13,600±11%         15,100±13%         19,200±13%         18,500±10%         16,800±10%           Total Duck Hunter Days Afield         86,000±17%         85,400±14%         107,600±15%         124,000±15%         135,000±14%         129,100±10%           Seasonal Duck Harvest Per Hunter         10.3±27%         9.1±20%         15.5±22%         14.1±25%         12.5±16%         9.9±15%           Goose Species Composition         97,439         64,395         123,866         80,218         104,141         62,672           Snow Goose         16,208         9,199         15,328         11,231         5,268         4,242           Blue Goose         1,929         242         4,971         3,646         1,593         2,893           Ross's Goose         3,666         2,542         5,800         2,917         1,470         1,350           White-fronted Goose         1,158         121         9,735         5,688         2,205         1,543           Brant         0         0         0         0         0         0         0           Total Goose Harvest         120,400±25%         76,500±16%         159,700±20%         103,700±19%         114,800±17%         72,700±16%	Other Ducks	0	0	0	126	110	0
Total Duck Hunter Days Afield         86,000±17%         85,400±14%         107,600±15%         124,000±15%         135,000±14%         129,100±10%           Seasonal Duck Harvest Per Hunter         10.3±27%         9.1±20%         15.5±22%         14.1±25%         12.5±16%         9.9±15%           Goose Species Composition         Canada Goose         97,439         64,395         123,866         80,218         104,141         62,672           Snow Goose         16,208         9,199         15,328         11,231         5,268         4,242           Blue Goose         1,929         242         4,971         3,646         1,593         2,893           Ross's Goose         3,666         2,542         5,800         2,917         1,470         1,350           White-fronted Goose         1,158         121         9,735         5,688         2,205         1,543           Brant         0         0         0         0         0         0         0           Other Geese         0         0         0         0         123         0           Total Goose Hunters         15,900±12%         14,700±11%         16,100±12%         15,500±14%         18,300±9%         15,100±10%           Total Goose	Total Duck Harvest	138,000±24%	123,400±16%	233,600±18%	271,200±21%	231,200±12%	166,900±12%
Goose Species Composition         9.1±20%         15.5±22%         14.1±25%         12.5±16%         9.9±15%           Goose Species Composition         97,439         64,395         123,866         80,218         104,141         62,672           Snow Goose         16,208         9,199         15,328         11,231         5,268         4,242           Blue Goose         1,929         242         4,971         3,646         1,593         2,893           Ross's Goose         3,666         2,542         5,800         2,917         1,470         1,350           Brant         0         0         0         0         0         0         0           Other Geese         0         0         0         0         0         123         0           Total Goose Hurters         120,400±25%         76,500±16%         159,700±20%         103,700±19%         114,800±17%         72,700±16%           Total Goose Hunter Days Afield         111,400±15%         92,200±13%         116,100±12%         15,500±14%         18,300±9%         15,100±10%           Seasonal Goose Harvest Per Hunter         7.6±27%         5.2±19%         9.9±24%         6.7±23%         6.3±20%         4.8±18%           Sample Sizes	Total Active Duck Hunters	13,400±13%	13,600±11%	15,100±13%	19,200±13%	18,500±10%	16,800±10%
Goose Species Composition   Canada Goose   97,439   64,395   123,866   80,218   104,141   62,672   Snow Goose   16,208   9,199   15,328   11,231   5,268   4,242   5,800   2,917   1,470   1,350   3,283   3,666   2,542   5,800   2,917   1,470   1,350   White-fronted Goose   1,158   121   9,735   5,688   2,205   1,543   Brant   0   0   0   0   0   0   0   0   0	Total Duck Hunter Days Afield	86,000±17%	85,400±14%	107,600±15%	124,000±15%	135,000±14%	129,100±10%
Canada Goose         97,439         64,395         123,866         80,218         104,141         62,672           Snow Goose         16,208         9,199         15,328         11,231         5,268         4,242           Blue Goose         1,929         242         4,971         3,646         1,593         2,893           Ross's Goose         3,666         2,542         5,800         2,917         1,470         1,350           White-fronted Goose         1,158         121         9,735         5,688         2,205         1,543           Brant         0         0         0         0         0         0         0           Other Geese         0         0         0         0         0         123         0           Total Goose Harvest         120,400±25%         76,500±16%         159,700±20%         103,700±19%         114,800±17%         72,700±16%           Total Active Goose Hunters         15,900±12%         14,700±11%         16,100±12%         15,500±14%         18,300±9%         15,100±10%           Seasonal Goose Hunter Days Afield         111,400±15%         92,200±13%         116,200±16%         98,000±19%         137,500±12%         117,500±12%           Seasonal Goose Harve	Seasonal Duck Harvest Per Hunter	10.3±27%	9.1±20%	15.5±22%	14.1±25%	12.5±16%	9.9±15%
Snow Goose         16,208         9,199         15,328         11,231         5,268         4,242           Blue Goose         1,929         242         4,971         3,646         1,593         2,893           Ross's Goose         3,666         2,542         5,800         2,917         1,470         1,350           White-fronted Goose         1,158         121         9,735         5,688         2,205         1,543           Brant         0         0         0         0         0         0         0         0           Other Geese         0         0         0         0         0         123         0           Total Goose Harvest         120,400±25%         76,500±16%         159,700±20%         103,700±19%         114,800±17%         72,700±16%           Total Active Goose Hunters         15,900±12%         14,700±11%         16,100±12%         15,500±14%         18,300±9%         15,100±10%           Total Goose Hunter Days Afield         111,400±15%         92,200±13%         116,200±16%         98,000±19%         137,500±12%         117,500±12%           Seasonal Goose Harvest Per Hunter         7.6±27%         5.2±19%         9.9±24%         6.7±23%         6.3±20%         4.8±18%							
Blue Goose         1,929         242         4,971         3,646         1,593         2,893           Ross's Goose         3,666         2,542         5,800         2,917         1,470         1,350           White-fronted Goose         1,158         121         9,735         5,688         2,205         1,543           Brant         0         0         0         0         0         0         0         0           Other Geese         0         0         0         0         0         123         0           Total Goose Harvest         120,400±25%         76,500±16%         159,700±20%         103,700±19%         114,800±17%         72,700±16%           Total Active Goose Hunters         15,900±12%         14,700±11%         16,100±12%         15,500±14%         18,300±9%         15,100±10%           Total Goose Hunter Days Afield         111,400±15%         92,200±13%         116,200±16%         98,000±19%         137,500±12%         117,500±12%           Seasonal Goose Harvest Per Hunter         7.6±27%         5.2±19%         9.9±24%         6.7±23%         6.3±20%         4.8±18%           Duck Wings         1,079         1,065         2,304         2,150         2,099         1,377		·	•			•	
Ross's Goose         3,666         2,542         5,800         2,917         1,470         1,350           White-fronted Goose         1,158         121         9,735         5,688         2,205         1,543           Brant         0         0         0         0         0         0         0           Other Geese         0         0         0         0         0         123         0           Total Goose Harvest         120,400±25%         76,500±16%         159,700±20%         103,700±19%         114,800±17%         72,700±16%           Total Active Goose Hunters         15,900±12%         14,700±11%         16,100±12%         15,500±14%         18,300±9%         15,100±10%           Total Goose Hunter Days Afield         111,400±15%         92,200±13%         116,200±16%         98,000±19%         137,500±12%         117,500±12%           Seasonal Goose Harvest Per Hunter         7.6±27%         5.2±19%         9.9±24%         6.7±23%         6.3±20%         4.8±18%           Sumple Sizes         5.2±19%         9.9±24%         6.7±23%         6.3±20%         4.8±18%           Duck Wings         1,079         1,065         2,304         2,150         2,099         1,377           Goose Tail							
White-fronted Goose         1,158         121         9,735         5,688         2,205         1,543           Brant         0         0         0         0         0         0         0         0         0           Other Geese         0         0         0         0         0         123         0           Total Goose Harvest         120,400±25%         76,500±16%         159,700±20%         103,700±19%         114,800±17%         72,700±16%           Total Active Goose Hunters         15,900±12%         14,700±11%         16,100±12%         15,500±14%         18,300±9%         15,100±10%           Total Goose Hunter Days Afield         111,400±15%         92,200±13%         116,200±16%         98,000±19%         137,500±12%         117,500±12%           Seasonal Goose Harvest Per Hunter         7.6±27%         5.2±19%         9.9±24%         6.7±23%         6.3±20%         4.8±18%           Sumple Sizes           Duck Wings         1,079         1,065         2,304         2,150         2,099         1,377           Goose Tails         624         632         771         711         937         377							
Brant Other Geese         0         0         0         0         0         0         0         0         0         0         0         0         0         0         0         0         0         0         123         0           Total Goose Harvest         120,400±25%         76,500±16%         159,700±20%         103,700±19%         114,800±17%         72,700±16%           Total Active Goose Hunters         15,900±12%         14,700±11%         16,100±12%         15,500±14%         18,300±9%         15,100±10%           Total Goose Hunter Days Afield         111,400±15%         92,200±13%         116,200±16%         98,000±19%         137,500±12%         117,500±12%           Seasonal Goose Harvest Per Hunter         7.6±27%         5.2±19%         9.9±24%         6.7±23%         6.3±20%         4.8±18%           Sample Sizes         Duck Wings         1,079         1,065         2,304         2,150         2,099         1,377           Goose Tails         624         632         771         711         937         377				· ·	·	·	
Other Geese         0         0         0         0         123         0           Total Goose Harvest         120,400±25%         76,500±16%         159,700±20%         103,700±19%         114,800±17%         72,700±16%           Total Active Goose Hunters         15,900±12%         14,700±11%         16,100±12%         15,500±14%         18,300±9%         15,100±10%           Total Goose Hunter Days Afield         111,400±15%         92,200±13%         116,200±16%         98,000±19%         137,500±12%         117,500±12%           Seasonal Goose Harvest Per Hunter         7.6±27%         5.2±19%         9.9±24%         6.7±23%         6.3±20%         4.8±18%           Sample Sizes         Duck Wings         1,079         1,065         2,304         2,150         2,099         1,377           Goose Tails         624         632         771         711         937         377		•				·	
Total Goose Harvest         120,400±25%         76,500±16%         159,700±20%         103,700±19%         114,800±17%         72,700±16%           Total Active Goose Hunters         15,900±12%         14,700±11%         16,100±12%         15,500±14%         18,300±9%         15,100±10%           Total Goose Hunter Days Afield         111,400±15%         92,200±13%         116,200±16%         98,000±19%         137,500±12%         117,500±12%           Seasonal Goose Harvest Per Hunter         7.6±27%         5.2±19%         9.9±24%         6.7±23%         6.3±20%         4.8±18%           Sample Sizes         Duck Wings         1,079         1,065         2,304         2,150         2,099         1,377           Goose Tails         624         632         771         711         937         377							
Total Active Goose Hunters         15,900±12%         14,700±11%         16,100±12%         15,500±14%         18,300±9%         15,100±10%           Total Goose Hunter Days Afield         111,400±15%         92,200±13%         116,200±16%         98,000±19%         137,500±12%         117,500±12%           Seasonal Goose Harvest Per Hunter         7.6±27%         5.2±19%         9.9±24%         6.7±23%         6.3±20%         4.8±18%           Sample Sizes         Duck Wings         1,079         1,065         2,304         2,150         2,099         1,377           Goose Tails         624         632         771         711         937         377							•
Total Goose Hunter Days Afield         111,400±15%         92,200±13%         116,200±16%         98,000±19%         137,500±12%         117,500±12%           Seasonal Goose Harvest Per Hunter         7.6±27%         5.2±19%         9.9±24%         6.7±23%         6.3±20%         4.8±18%           Sample Sizes         Duck Wings         1,079         1,065         2,304         2,150         2,099         1,377           Goose Tails         624         632         771         711         937         377	Total Goose Harvest	120,400±25%	/6,500±16%	159,/00±20%	103,/00±19%	114,800±1/%	/2,/00±16%
Seasonal Goose Harvest Per Hunter       7.6±27%       5.2±19%       9.9±24%       6.7±23%       6.3±20%       4.8±18%         Sample Sizes       Duck Wings       1,079       1,065       2,304       2,150       2,099       1,377         Goose Tails       624       632       771       711       937       377	Total Active Goose Hunters	15,900±12%	14,700±11%	16,100±12%	15,500±14%	18,300±9%	15,100±10%
Sample Sizes           Duck Wings         1,079         1,065         2,304         2,150         2,099         1,377           Goose Tails         624         632         771         711         937         377	Total Goose Hunter Days Afield	111,400±15%	92,200±13%	116,200±16%	98,000±19%	137,500±12%	117,500±12%
Duck Wings         1,079         1,065         2,304         2,150         2,099         1,377           Goose Tails         624         632         771         711         937         377	Seasonal Goose Harvest Per Hunter	7.6±27%	5.2±19%	9.9±24%	6.7±23%	6.3±20%	4.8±18%
Goose Tails 624 632 771 711 937 377							
	Goose Tails	624				·	,
			35.402	27.019	23.332	31.787	34.373

Table 1C. Preliminary estimates of waterfowl harvest and hunter activity in the Central Flyway during the 2003 and 2004 hunting seasons.

	New Me	xico	North D	akota	Oklahoma		
Duck Species Composition	2003	2004	2003	2004	2003	2004	
Mallard	28,415	17,068	231,335	223,924	110,031	186,755	
Domestic Mallard	215	32	0	117	0	173	
Black Duck	0	0	0	0	0	0	
Mallard x Black Duck Hybrid	0	0	148	117	0	0	
Mottled Duck	0	0	0	0	0	0	
Gadwall	7,867	4,396	96,155	125,440	40,657	69,687	
Wigeon	7,050	4,041	23,742	44,458	11,322	23,171	
Green-winged Teal	5,674	2,586	26,116	31,389	22,130	25,592	
Blue-winged/Cinnamon Teal	2,364	550	37,097	25,205	13,998	3,285	
Northern Shoveler	2,063	2,004	19,290	22,404	4,838	7,781	
Northern Pintail	2,106	743	17,806	21,004	1,132	5,706	
Wood Duck	559	485	2,226	2,217	7,823	8,300	
Redhead	344	97	12,168	7,935	926	2,248	
Canvasback	43	65	2,671	4,784	823	346	
Greater Scaup	43	0	0	350	103	346	
Lesser Scaup	172	0	17,065	20,187	1,647	1,383	
Ring-necked Duck	989	743	3,413	8,168	7,720	11,413	
Goldeneyes	172	226	890	467	721	1,902	
Bufflehead	215	162	4,452	2,684	103	173	
Ruddy Duck	0	129	742	117	0	173	
Long-tailed Duck	0	0	0	0	0	0	
Eiders	0	0	0	0	0	0	
Scoters	0	0	0	117	0	0	
Hooded Merganser	86	65	1,039	817	618	865	
Other Mergansers	129	453	297	0	206	0	
Other Ducks	2,493	1,455	148	0	103	0	
Total Duck Harvest	61,000±36%	35,300±30%	496,800±7%	541,900±8%	224,900±31%	349,300±22%	
Total Active Duck Hunters	3,900±22%	3,300±18%	37,100±5%	36,900±5%	13,800±30%	15,300±13%	
Total Duck Hunter Days Afield	30,900±32%	25,600±35%	197,700±7%	194,200±8%	103,500±33%	130,300±18%	
Seasonal Duck Harvest Per Hunter	15.6±42%	10.7±35%	13.4±9%	14.7±9%	16.3±43%	22.8±25%	
Goose Species Composition							
Canada Goose	6,139	5,510	124,452	118,427	36,698	41,630	
Snow Goose	2,624	1,017	10,117	9,568	1,125	2,140	
Blue Goose	50	0	14,686	8,079	422	389	
Ross's Goose	1,188	2,373	109	213	703	1,167	
White-fronted Goose	0	0	435	1,914	2,953	4,280	
Brant	0	0	0	0	0	195	
Other Geese	0	0	0	0	0	0	
Total Goose Harvest	10,000±64%	8,900±59%	149,800±9%	138,200±13%	41,900±45%	49,800±27%	
Total Active Goose Hunters	2,500±28%	2,300±23%	27,600±6%	24,700±6%	8,500±31%	10,000±14%	
Total Goose Hunter Days Afield	13,300±39%	11,400±37%	128,900±7%	123,100±9%	44,100±40%	44,500±17%	
Seasonal Goose Harvest Per Hunter	4.0±70%	3.9±63%	5.4±10%	5.6±14%	4.9±55%	5.0±31%	
Sample Sizes							
Duck Wings	1,419	1,092	3,348	4,644	2,185	2,020	
Goose Tails	202	105	1,377	1,300	298	256	
Federal Duck Stamps Sold	5,048	4,412	31,709	27,436	21,702	18,800	

Table 1C. Preliminary estimates of waterfowl harvest and hunter activity in the Central Flyway during the 2003 and 2004 hunting seasons.

	South D	akota	Texa	ıs	Wyoming			
Duck Species Composition	2003	2004	2003	2004	2003	2004		
Mallard	124,593	93,993	130,070	117,021	22,685	24,975		
Domestic Mallard	134	0	520	1,979	0	0		
Black Duck	134	0	0	0	0	0		
Mallard x Black Duck Hybrid	0	194	0	0	0	0		
Mottled Duck	0	0	10,752	14,133	0	0		
Gadwall	37,432	35,867	163,195	178,924	3,699	4,290		
Wigeon	15,374	17,593	52,028	97,800	3,896	3,241		
Green-winged Teal	24,063	17,982	125,908	124,653	3,797	4,861		
Blue-winged/Cinnamon Teal	16,844	14,289	137,528	134,264	1,134	1,716		
Northern Shoveler	9,759	9,331	36,593	51,444	493	953		
Northern Pintail	6,149	4,763	18,383	22,330	197	477		
Wood Duck	6,149	3,791	49,600	50,031	247	95		
Redhead	3,208	2,236	12,487	18,373	444	95		
Canvasback	936	583	2,601	2,827	0	0		
Greater Scaup	134	583	867	2,261	0	0		
Lesser Scaup	3,208	8,068	17,863	33,071	444	477		
Ring-necked Duck	2,139	2,138	39,715	37,311	197	477		
Goldeneyes	1,471	583	694	283	1,775	667		
Bufflehead	936	2,236	1,387	6,219	395	191		
Ruddy Duck	267	778	173	565	49	0		
Long-tailed Duck	0	0	0	0	0	0		
Eiders	0	0	0	0	0	0		
Scoters	0	0	173	0	49	0		
Hooded Merganser	802	194	3,295	1,979	49	95		
Other Mergansers	401	97	347	1,696	49	191		
Other Ducks	267	0	11,620	12,437	0	0		
Total Duck Harvest	254,400±19%	215,300±17%	815,800±46%	909,600±40%	39,600±19%	42,800±22%		
Total Active Duck Hunters	18,200±11%	18,800±10%	61,100±28%	84,900±20%	4,300±19%	3,400±19%		
Total Duck Hunter Days Afield	119,400±15%	110,200±16%	379,200±41%	497,000±42%	23,000±19%	31,300±42%		
Seasonal Duck Harvest Per Hunter	14.0±22%	11.5±20%	13.4±54%	10.7±45%	9.2±27%	12.6±29%		
Goose Species Composition								
Canada Goose	154,867	96,663	62,525	43,489	24,275	22,602		
Snow Goose	18,078	16,719	123,848	114,069	325	198		
Blue Goose	10,646	13,207	20,441	19,249	0	0		
Ross's Goose	603	1,264	30,661	34,221	0	0		
White-fronted Goose	1,607	1,545	61,924	37,072	0	0		
Brant	0	0	0	0	0	0		
Other Geese	0	0	0	0	0	0		
Total Goose Harvest	185,800±19%	129,400±15%	299,400±40%	248,100±27%	24,600±42%	22,800±23%		
Total Active Goose Hunters	20,100±9%	19,200±9%	47,000±28%	47,400±23%	4,300±17%	3,600±17%		
Total Goose Hunter Days Afield	146,700±13%	122,600±13%	149,700±38%	140,600±25%	24,600±24%	24,800±30%		
Seasonal Goose Harvest Per Hunter	9.2±21%	6.7±18%	6.4±49%	5.2±36%	5.7±45%	6.3±29%		
Sample Sizes								
Duck Wings	1,903	2,215	4,704	3,218	803	449		
Goose Tails	925	921	498	348	227	115		
Federal Duck Stamps Sold	31,438	28,178	129,717	133,423	8,786	9,001		

Table 1C. Preliminary estimates of waterfowl harvest and hunter activity in the Central Flyway during the 2003 and 2004 hunting seasons.

<u> </u>		<u> </u>
- 10 · 0	Flyway	
Duck Species Composition	2003	2004
Mallard	942,199	958,774
Domestic Mallard	1,199	2,422
Black Duck	134	0
Mallard x Black Duck Hybrid	148	311
Mottled Duck	10,752	14,133
Gadwall	421,610	481,863
Wigeon	152,100	225,956
Green-winged Teal	287,486	273,004
Blue-winged/Cinnamon Teal	262,522	227,893
Northern Shoveler	87,645	104,769
Northern Pintail	55,080	62,724
Wood Duck	75,485	74,000
Redhead	34,148	34,551
Canvasback	7,855	8,857
Greater Scaup	1,257	3,782
Lesser Scaup	44,850	66,727
Ring-necked Duck	62,750	67,768
Goldeneyes		
	12,213	8,671
Bufflehead	9,506	13,505
Ruddy Duck	1,748	2,009
Long-tailed Duck	0	0
Eiders	0	0
Scoters	333	243
Hooded Merganser	7,260	6,003
Other Mergansers	2,280	3,721
Other Ducks	14,742	14,018
Total Duals Harrost	2 405 500   160/	2 655 700   150/
Total Duck Harvest	2,495,500±16%	2,655,700±15%
Total Astina Dual- Huntana		
Total Active Duck Hunters		
Total Duels Hunter Days A field	1 192 200±149/	1 227 000±169/
Total Duck Hunter Days Afield	1,182,200±14%	1,327,000±16%
Seasonal Duck Harvest Per Hunter		
Seasonal Duck Harvest Fel Hunter		
Goose Species Composition		
Canada Goose	734,402	535,606
Snow Goose	192,921	168,384
Blue Goose	54,738	47,705
Ross's Goose	44,200	46,047
White-fronted Goose	80,017	52,163
Brant	00,017	195
Other Geese	123	0
Other Geese	123	
Total Goose Harvest	1,106,200±12%	850,200±9%
Total Active Goose Hunters		
m. 10	0== 10	
Total Goose Hunter Days Afield	872,400±9%	774,700±6%
0 10 11 15 11		
Seasonal Goose Harvest Per Hunter		
Sample Sizes		
Duck Wings	19,844	18,230
Goose Tails	5,859	4,765
Federal Duck Stamps Sold	317,449	314,357

Table 1D. Preliminary estimates of waterfowl harvest and hunter activity in the Pacific Flyway during the 2003 and 2004 hunting seasons.

Duck Species Composition	Arizor 2003	2004	Califo 2003	2004	Idah 2003	2004
Mallard	10,697	11,295	288,094	359,723	195,916	122,102
Domestic Mallard	85	54	477	1,394	136	97
Black Duck	0	0	0	0	0	0
Mallard x Black Duck Hybrid	0	0	0	0	0	0
Mottled Duck	0	0	0	0	0	0
Gadwall	3,196	3,480	79,774	132,566	6,399	6,125
Wigeon	6,648	3,854	112,805	196,846	20,150	18,860
Green-winged Teal	7,884	4,871	218,097	348,748	15,248	14,485
Blue-winged/Cinnamon Teal	2,046	2,302	46,267	57,312	817	1,555
Northern Shoveler	2,429	2,248	96,230	147,722	2,859	2,625
Northern Pintail	1,151	535	79,297	98,771	5,854	3,403
Wood Duck	341	0	25,280	22,472	2,723	1,847
Redhead	341	910	8,228	9,581	2,451	2,042
Canvasback	256	54	7,035	11,497	408	194
Greater Scaup	85	161	4,412	10,278	136	389
Lesser Scaup	213	268	12,998	25,956	1,634	2,430
Ring-necked Duck	2,983	2,891	15,502	31,356	545	3,305
Goldeneyes	341	642	4,054	4,703	4,629	5,930
Bufflehead	256	107	9,897	15,852	1,089	1,847
Ruddy Duck	426	161	2,743	3,484	272	194
Long-tailed Duck	0	0	0	0	136	97
Eiders	0	0	0	0	0	0
Scoters	43	0	119	523	0	292
Hooded Merganser	128 298	54 0	835 715	1,219 697	681 681	681
Other Mergansers Other Ducks	852	214	238	0	136	081
						•
Total Duck Harvest	40,700±26%	34,100±20%	1,013,100±12%	1,480,700±21%	262,900±24%	188,500±16%
Total Active Duck Hunters	3,400±14%	3,700±15%	43,100±12%	52,900±11%	18,200±12%	17,100±12%
Total Duck Hunter Days Afield	20,900±21%	21,100±18%	406,900±11%	554,600±16%	125,300±16%	105,700±16%
Seasonal Duck Harvest Per Hunter	12.0±30%	9.2±25%	23.5±17%	28.0±23%	14.4±27%	11.0±20%
Goose Species Composition						
Canada Goose	1,950	1,200	41,946	44,492	83,749	62,327
Snow Goose	300	1,200	32,851	35,355	451	124
Blue Goose	0	0	186	0	0	0
Ross's Goose	50	0	16,333	10,329	0	249
White-fronted Goose	0	0	24,685	39,924	0	0
Brant	0	0	2,300	800	0	0
Other Geese	0	0	0	0	0	0
Total Goose Harvest	2,300±55%	2,400±51%	118,300±19%	130,900±14%	84,200±24%	62,700±20%
Total Active Goose Hunters	1,000±31%	1,300±28%	38,000±14%	38,200±11%	15,400±12%	13,300±12%
Total Goose Hunter Days Afield	4,700±39%	8,300±44%	241,400±19%	273,000±15%	100,100±22%	87,300±18%
Seasonal Goose Harvest Per Hunter	2.3±63%	1.8±58%	3.1±24%	3.4±18%	5.5±27%	4.7±24%
Sample Sizes						
Duck Wings	955	637	8,496	8,500	1,931	1,939
Goose Tails	46	18	627	668	560	504
Federal Duck Stamps Sold	5,792	4,423	71,667	73,590	21,097	20,157

Table 1D. Preliminary estimates of waterfowl harvest and hunter activity in the Pacific Flyway during the 2003 and 2004 hunting seasons.

	Monta		Nevad		Oregon			
Duck Species Composition	2003	2004	2003	2004	2003	2004		
Mallard	106,759	88,042	17,771	12,367	121,104	89,792		
Domestic Mallard	201	94	0	46	213	129		
Black Duck	0	0	0	0	0	0		
Mallard x Black Duck Hybrid	0	0	0	0	0	0		
Mottled Duck	0	0	7.004	0	0 450	10.450		
Gadwall	4,423	4,701	7,904	7,087	9,458	10,450		
Wigeon	5,730	8,414	3,784	2,501	38,969	36,833		
Green-winged Teal	3,468 1,659	6,628	7,425 287	5,743 556	37,689 640	41,155 645		
Blue-winged/Cinnamon Teal Northern Shoveler	1,558	2,068 1,645	6,946	4,400	10,098	14,643		
Northern Pintail	1,860	1,833	1,820	4,400 834	15,716	16,643		
Wood Duck	854	752	575	139	9,031	7,612		
Redhead	1,357	1,034	719	1,204	213	7,012		
Canvasback	452	235	335	324	498	323		
Greater Scaup	0	47	96	0	6,187	5,677		
Lesser Scaup	905	1,504	240	232	6,969	7,934		
Ring-necked Duck	452	705	671	695	5,973	6,580		
Goldeneyes	2,815	1,880	479	556	1,564	1,290		
Bufflehead	402	517	431	278	9,600	14,578		
Ruddy Duck	201	188	383	93	213	258		
Long-tailed Duck	0	47	0	0	71	0		
Eiders	0	0	0	0	0	0		
Scoters	0	0	0	0	71	452		
Hooded Merganser	302	141	192	46	782	839		
Other Mergansers	201	423	144	0	996	968		
Other Ducks	0	0	0	0	142	0		
Total Duck Harvest	133,600±16%	120,900±13%	50,200±27%	37,100±16%	276,200±13%	256,800±21%		
Total Active Duck Hunters	14,200±13%	14,400±12%	4,200±18%	3,500±19%	19,200±7%	18,500±17%		
Total Duck Hunter Days Afield	70,600±16%	71,500±13%	24,400±21%	19,900±25%	135,400±10%	124,900±17%		
Seasonal Duck Harvest Per Hunter	9.4±20%	8.4±18%	12.0±32%	10.6±25%	14.4±15%	13.9±27%		
Goose Species Composition								
Canada Goose	65,600	43,859	8,180	5,235	53,526	67,610		
Snow Goose	712	1,302	315	183	5,186	945		
Blue Goose	194	0	0	0	0	0		
Ross's Goose	194	340	105	0	256	73		
White-fronted Goose	0	0	0	183	832	1,672		
Brant	0	0	0	0	100	0		
Other Geese	0	0	0	0	0	0		
Total Goose Harvest	66,700±25%	45,500±15%	8,600±33%	5,600±27%	59,900±21%	70,300±23%		
Total Active Goose Hunters	14,000±12%	12,800±13%	2,500±20%	2,400±21%	11,400±10%	13,300±16%		
Total Goose Hunter Days Afield	65,200±17%	61,900±22%	12,200±27%	10,500±28%	70,600±15%	82,400±25%		
Seasonal Goose Harvest Per Hunter	4.8±28%	3.6±19%	3.4±38%	2.3±34%	5.3±23%	5.3±28%		
Sample Sizes								
Duck Wings	2,658	2,572	1,048	801	3,884	3,981		
Goose Tails	1,031	804	82	92	934	967		
Federal Duck Stamps Sold	20,890	20,056	6,698	5,399	29,292	28,086		

Table 1D. Preliminary estimates of waterfowl harvest and hunter activity in the Pacific Flyway during the 2003 and 2004 hunting seasons.

· · · · · · · · · · · · · · · · · · ·	Utal	1	Washin	gton	Flyway Total		
Duck Species Composition	2003	2004	2003	2004	2003	2004	
Mallard	123,368	67,935	189,704	178,118	1,053,412	929,374	
Domestic Mallard	247	75	225	168	1,585	2,057	
Black Duck	0	0	0	0	0	0	
Mallard x Black Duck Hybrid	0	0	0	0	0	0	
Mottled Duck	0	0	0	0	0	0	
Gadwall	30,821	25,898	12,807	12,081	154,782	202,387	
Wigeon	21,179	16,740	64,483	62,840	273,749	346,888	
Green-winged Teal	38,980	28,825	28,085	29,113	356,877	479,569	
Blue-winged/Cinnamon Teal	6,016	7,582	300	503	58,031	72,523	
Northern Shoveler	28,431	19,667	7,939	10,739	156,490	203,689	
Northern Pintail	18,789	10,209	11,009	9,313	135,497	141,540	
Wood Duck	165	75	2,546	3,440	41,515	36,337	
Redhead	7,911	4,804	1,797	3,104	23,017	22,679	
Canvasback	1,566	976	824	1,342	11,375	14,945	
Greater Scaup	82	450	4,419	5,034	15,417	22,035	
Lesser Scaup	10,054	2,552	5,317	10,655	38,329	51,531	
Ring-necked Duck	2,307	2,252	6,591	8,138	35,024	55,922	
Goldeneyes	24,805	5,930	3,146	4,866	41,833	25,798	
Bufflehead	6,181	1,727	8,163	8,977	36,020	43,883	
Ruddy Duck	1,319	1,802	75	168	5,632	6,347	
Long-tailed Duck	0	0	225	252	432	396	
Eiders	0	0	0	0	0	0	
Scoters	0	0	749	2,265	982	3,239	
Hooded Merganser	494	75	1,947	1,426	5,360	4,092	
Other Mergansers	2,884	1,126	374	671	6,294	4,565	
Other Ducks	2,864	0	75	84	1,444	298	
Total Duck Harvest	325,600±44%	198,700±14%	350,800±17%	353,300±14%	2,453,100±9%	2,670,200±12%	
Total Active Duck Hunters	15,900±13%	16,400±11%	24,700±10%	22,400±10%			
Total Duck Hunter Days Afield	135,200±26%	116,600±15%	173,000±15%	163,200±13%	1,091,700±6%	1,177,200±8%	
Seasonal Duck Harvest Per Hunter	20.5±46%	12.1±18%	14.2±20%	15.8±17%			
Goose Species Composition							
Canada Goose	29,218	20,940	69,008	72,147	353,176	317,810	
Snow Goose	95	80	2,641	1,535	42,551	40,724	
Blue Goose	0	0	0	0	380	0	
Ross's Goose	95	80	0	0	17,033	11,070	
White-fronted Goose	191	0	352	118	26,060	41,897	
Brant	0	0	1,500	500	3,900	1,300	
Other Geese	0	0	0	0	0	0	
Total Goose Harvest	29,600±18%	21,100±17%	73,500±15%	74,300±17%	439,100±9%	412,800±8%	
Total Active Goose Hunters	10,800±11%	10,800±11%	15,400±11%	13,200±12%			
	•	·		•	(46,000+00/	(50,000+00/	
Total Goose Hunter Days Afield	76,400±16%	69,000±17%	75,600±14%	66,400±14%	646,200±9%	658,800±8%	
Seasonal Goose Harvest Per Hunter	2.7±21%	2.0±20%	4.7±18%	5.6±21%			
Sample Sizes							
Duck Wings	3,951	2,647	4,684	4,211	27,607	25,288	
Goose Tails		264	830	635	4,420	3,952	
Federal Duck Stamps Sold	38,675	44,380	31,434	28,174	225,545	224,265	

Table 1E. Preliminary estimates of waterfowl harvest and hunter activity in Alaska and the entire US during the 2003 and 2004 hunting seasons.

Duck Species Composition   2003   2004   2003   2004   24,824   21,479   4,931,097   4,548,774		Alask	a	United Sta	ites Total
Domestic Mallard         0         0         21,439         119,548           Black Duck         0         0         12,039         111,549           Mallard x Black Duck Hybrid         0         0         12,034         11,819           Mottled Duck         0         0         03,126         64,489           Gadwall         392         969         1,466,578         13,67,215           Wigeon         9,534         8,559         595,738         752,838           Green-winged Teal         9         0         0         966,318         739,874           Northern Shoveler         1,879         2,180         466,375         480,612           Northern Pintail         9,084         6,056         336,800         312,087           Wood Duck         0         0         1,914,588         1,223,371           Redhead         157         81         33,630         312,087           Wood Duck         0         1,914,588         293,772           Kerchead         157         81         33,945         416,64           Greater Scaup         861         888         290,587         293,772           King-ge-ed Duck         1,018         1,77	Duck Species Composition			2003	2004
Black Duck   0		24,824			
Mallard & Black Duck Hybrid         0         0         12.054         14.819           Moduled Duck         0         0         63.126         64.480           Gadwall         392         969         1.466.578         1.367.215           Wigeon         9.554         8.559         559.738         752.838           Green-winged Teal         9.62         7.994         1.489,713         1.378,08           Blue-winged/Climamon Teal         0         0         966.318         739.874           Northern Shoveler         1.879         2.180         466.375         480.612           Northern Pintail         9.084         6.056         336.800         312.087           Wood Duck         0         0         1.19.1158         1,23.371           Redhead         157         81         33.945         44.694           Carvasback         157         81         33.945         44.694           Carvasback         157         81         33.945         44.694           Carvasback         157         81         33.945         44.694           Lesser Scaup         861         888         290.587         293.772           Ringe-recked Duck         1,01					· ·
Mottled Duck         0         63,126         64,489           Gadwall         392         969         1,466,578         1,372,115           Wigeon         9,554         8,559         395,738         752,838           Green-winged Teal         9,632         7,994         1,489,713         1,378,600           Blue-winged/Cinnamon Teal         0         0         66,6318         779,874           Northern Shoveler         1,879         2,180         466,375         480,612           Northern Pintail         9,084         6,056         336,800         312,087           Wood Duck         0         0         1,191,158         1,123,371           Redhead         157         81         333,3945         44,664           Grater Scaup         861         888         290,587         293,772           Rig-necked Duck         1,018         1,776         441,800         446,698           Goldeneyes         4,933         3,634         100,717         81,522           Bufflehead         705         1,615         176,706         173,140           Ruddy Duck         0         81         20,797         18,526           Edders         0         0 </td <td></td> <td></td> <td></td> <td></td> <td></td>					
Gadwall         392         969         1,466,578         1,367,215           Wigeon         9,554         8,559         595,738         752,838           Green-winged Teal         9,632         7,994         1,489,713         1,378,600           Blue-winged/Clinamon Teal         0         0         966,318         739,878           Northern Shoveler         1,879         2,180         466,375         480,612           Northern Pintail         9,084         6,056         336,800         312,087           Wood Duck         0         0         1,191,158         1,123,371           Redhead         157         81         97,433         98,490           Carvasback         157         81         33,945         44,664           Garvasback         157         81         33,945         44,664           Greater Scaup         861         888         290,587         293,772           Lesser Scaup         861         888         290,587         293,772           Lesser Scaup         861         888         290,587         293,772           Lesser Scaup         861         888         290,587         293,772           Buffender         1,018<					
Wigeon         9,554         8,559         595,738         752,818           Green-winged Teal         9,632         7,994         1,489,713         1,378,600           Blue-winged Cinnamon Teal         0         0         966,518         739,874           Northern Shoveler         1,879         2,180         466,375         480,612           Northern Pinital         9,084         6,056         336,800         312,087           Wood Duck         0         0         1,191,158         1,123,371           Redhead         157         81         33,945         44,664           Grater Scaup         705         807         47,754         71,934           Lesser Scaup         861         888         290,587         293,772           Ring-necked Duck         1,018         1,776         441,800         436,987           Goldeneyes         4,933         3,634         100,17         81,522           Burllehead         705         1,615         176,706         173,140           Ruddy Duck         0         81         20,977         18,526           Long-tailed Duck         811         124         20,893         26,356           Eiders <t< td=""><td></td><td></td><td></td><td></td><td></td></t<>					
Green-winged Teal         9,632         7,994         1,489,713         1,378,600           Blue-winged/Cimamon Teal         0         0         966,318         739,874           Northern Shoveler         1,879         2,180         466,375         480,612           Northern Pintail         9,084         6,056         336,800         312,087           Wood Duck         0         0         1,191,158         1,123,371           Redhead         157         81         97,433         98,490           Carwasback         157         81         33,945         44.664           Greater Scaup         705         807         47,754         71,934           Lesser Scaup         861         888         290,887         293,772           Losser Scaup         861         888         290,887         293,772           Losser Scaup         861         888         290,887         293,772           Lesser Scaup         861         888         290,887         293,772           Lesser Scaup         681         1,018         1,776         441,800         436,987           Goldeneyes         4,933         3,634         100,717         81,522           Bu					
Blue-winged/Cinnamon Teal					· ·
Northern Shoveler         1,879         2,180         466,375         480,612           Northern Pintail         9,084         6,056         336,800         312,087           Wood Duck         0         0         1,191,158         1,123,371           Redhead         157         81         97,433         98,490           Canvasback         157         81         97,433         98,490           Gedreater Scaup         705         807         47,754         71,934           Lesser Scaup         861         888         290,587         293,772           Lesser Scaup         861         818         290,587         293,772           Goldeneyes         4,933         3,634         100,717         81,522           Bufflehead         705         1,615         176,706         173,140           Ruddy Duck         0         81         20,797         18,526           Long-tailed Duck         811         124         20,893         26,356           Scoters         2,433         2,102         71,750         60,487           Hooded Merganser         3,244         2,349         44,075         39,542           Other Ducks         811 <t< td=""><td></td><td>•</td><td>•</td><td></td><td></td></t<>		•	•		
Northern Pinital         9,084         6,056         336,800         312,087           Wood Duck         0         0         1,191,158         1,123,371           Redhead         157         81         97,433         98,490           Carvasback         157         81         33,945         44,664           Greater Scaup         705         807         74,754         11,934           Lesser Scaup         861         888         290,587         293,772           Ring-necked Duck         1,018         1,776         441,800         436,987           Goldeneyes         4,933         3,634         100,717         18,522           Bufflebead         705         1,615         176,706         173,140           Ruddy Duck         0         81         20,797         18,526           Long-tailed Duck         811         124         20,893         26,358           Eiders         0         0         34,638         21,858           Scoters         2,433         2,102         71,750         60,487           Hooded Merganser         0         0         93,507         85,014           Other Mergansers         3,244         2,349				,	· ·
Wood Duck         0         0         1,191,158         1,123,371           Redhead         157         81         97,433         98,490           Canvasback         157         81         33,945         44,664           Greater Scaup         705         807         47,754         71,934           Lesser Scaup         861         888         290,587         293,772           Ring-necked Duck         1,018         1,776         441,800         436,987           Goldeneyes         4,933         3,634         100,717         81,522           Bufflehead         705         1,615         176,706         173,140           Ruddy Duck         0         81         20,797         18,526           Long-tailed Duck         811         124         20,893         26,356           Eiders         0         0         33,634         19,775         60,487           Houded Merganser         0         0         93,507         85,014           Houded Merganser         3,244         2,339         2,453,474         34,075         2,234           Other Ducks         811         2,225         21,707         22,349           Total Duck Hurters <td></td> <td></td> <td></td> <td></td> <td></td>					
Redhead         157         81         97,433         98,490           Canvasback         157         81         33,445         44,664           Greater Seaup         861         888         290,587         293,772           king-necked Duck         1,018         1,776         441,800         436,987           Goldeneyes         4,933         3,634         100,717         81,522           Bufflehead         705         1,615         176,706         173,140           Ruddy Duck         0         81         20,797         18,526           Long-tailed Duck         811         124         20,893         26,356           Eiders         0         0         34,638         21,585           Scoters         2,433         2,102         71,750         60,487           Hooded Merganser         0         0         93,507         85,014           Other Mergansers         3,244         2,349         44,075         39,542           Other Ducks         811         2,225         21,707         22,484           Total Duck Huntersa         5,700±5%         4,800±5%         12,385,700±5%           Total Duck Hunter Days Afielda         26,800±9%		•	-		
Canvasback         157         81         33,945         44,664           Greater Scaup         705         807         47,754         71,934           Lesser Scaup         861         888         290,587         293,772           Ring-necked Duck         1,018         1,776         441,800         436,987           Goldeneyes         4,933         3,634         100,717         81,522           Bufflehead         705         1,615         176,706         173,140           Ruddy Duck         0         81         20,797         18,526           Long-tailed Duck         811         124         20,932         26,356           Eiders         0         0         34,638         21,858           Scoters         2,433         2,102         71,750         60,487           Hooded Merganser         0         0         93,507         85,014           Other Duck         811         2,225         21,707         22,494           Other Duck Hunters         5,700±5%         4,800±5%         13,165,500±5%         12,385,700±5%           Total Active Duck Hunters         11.2±11%         11.7±11%         7,444,000±4%         7,367,700±4%           Seasonal					
Greater Scaup         705         807         47,754         71,934           Lesser Scaup         861         888         290,587         293,772           Ring-necked Duck         1,018         1,776         441,800         436,987           Goldeneyes         4,933         3,634         100,717         81,522           Bufflehead         705         1,615         176,706         173,140           Ruddy Duck         0         81         20,797         18,526           Long-tailed Duck         811         124         20,893         26,356           Eiders         0         0         3,4638         21,585           Scoters         2,433         2,102         71,750         60,487           Hooded Merganser         0         0         93,507         85,014           Other Ducks         811         2,225         21,707         22,494           Total Duck Harvest         71,200±10%         63,000±10%         13,165,500±5%         12,385,700±5%           Total Active Duck Huntersa         5,700±5%         4,800±5%         7,444,000±4%         7,367,700±4%           Seasonal Duck Harvest Per Huntera         11.2±11%         11.7±11%           Goose Species Com					· ·
Lesser Scaup         861         888         290,587         293,772           Ring-necked Duck         1,018         1,776         441,800         436,987           Gioldeneyes         4,933         3,634         1100,717         81,522           Bufflehead         705         1,615         176,706         173,140           Ruddy Duck         0         81         20,797         18,526           Long-tailed Duck         811         124         20,893         26,356           Eiders         0         0         34,638         21,585           Scoters         2,433         2,102         71,750         60,487           Hooded Merganser         0         0         93,507         85,014           Other Ducks         811         2,225         21,707         22,494           Other Ducks         811         2,225         21,707         22,494           Total Duck Harvest         71,200±10%         63,000±10%         13,165,500±5%         12,385,700±5%           Total Active Duck Huntersa         5,700±5%         4,800±5%         2,855,576         2,453,474           Seasonal Duck Harvest Per Huntera         11,2±11%         11,7±11%         7,444,000±4%         7,367,700±					
Ring-necked Duck         1,018         1,776         441,800         436,987           Goldeneyes         4,933         3,634         100,717         81,522           Bufflehead         705         1,615         176,706         173,140           Ruddy Duck         0         81         20,797         18,526           Long-tailed Duck         811         124         20,893         26,356           Eiders         0         0         34,638         21,858           Scoters         2,433         2,102         71,750         60,487           Hooded Merganser         0         0         93,507         85,014           Other Ducks         811         2,225         21,707         22,494           Total Duck Harvest         71,200±10%         63,000±10%         13,165,500±5%         12,385,700±5%           Total Active Duck Hunters*         5,700±5%         4,800±5%         12,385,700±5%         12,385,700±5%           Total Duck Harvest Per Hunter*         11.2±11%         11.7±11%         7,444,000±4%         7,367,700±4%           Seasonal Duck Harvest Per Hunter*         11.2±11%         11.7±11%         2,855,576         2,453,474           Snow Gose         0         0 <t< td=""><td>-</td><td></td><td></td><td></td><td></td></t<>	-				
Goldeneyes         4,933         3,634         100,717         81,522           Bufflehead         705         1,615         176,706         173,140           Ruddy Duck         0         81         20,797         18,522           Long-tailed Duck         811         124         20,893         26,356           Eiders         0         0         34,638         21,585           Scoters         2,433         2,102         71,750         60,487           Hooded Merganser         0         0         93,507         85,014           Other Mergansers         3,244         2,349         44,075         39,542           Other Ducks         811         2,225         21,707         22,494           Total Duck Harvest         71,200±10%         63,000±10%         13,165,500±5%         12,385,700±5%           Total Active Duck Hunters <sup>a</sup> 5,700±5%         4,800±5%         10         7,444,000±4%         7,367,700±4%           Seasonal Duck Harvest Per Hunter <sup>a</sup> 11.2±11%         11.7±11%         7,444,000±4%         7,367,700±4%           Goose Species Composition           Canada Goose         6,207         4,519         2,855,576         2,453,474					
Bufflehead         705         1,615         176,706         173,140           Ruddy Duck         0         81         20,797         18,526           Long-tailed Duck         811         124         20,893         26,336           Eiders         0         0         34,638         21,585           Scoters         2,433         2,102         71,750         60,487           Hooded Merganser         0         0         93,507         85,014           Other Mergansers         3,244         2,349         44,075         39,542           Other Ducks         811         2,225         21,707         22,494           Total Duck Harvest         71,200±10%         63,000±10%         13,165,500±5%         12,385,700±5%           Total Active Duck Hunters <sup>a</sup> 5,700±5%         4,800±5%         4,800±5%         12,385,700±5%           Total Duck Hunter Days Afield <sup>a</sup> 26,800±9%         26,300±10%         7,444,000±4%         7,367,700±4%           Seasonal Duck Harvest Per Hunter <sup>a</sup> 11.2±11%         11.7±11%         11.7±11%         11.7±11%           Goose Species Composition         Canada Goose         6,207         4,519         2,855,576         2,453,474           S	•	·			· ·
Ruddy Duck         0         81         20,797         18,526           Long-tailed Duck         811         124         20,893         26,356           Eiders         0         0         34,638         21,585           Scoters         2,433         2,102         71,750         60,487           Hooded Merganser         0         0         93,507         85,014           Other Ducks         811         2,225         21,707         22,494           Total Duck Harvest         71,200±10%         63,000±10%         13,165,500±5%         12,385,700±5%           Total Active Duck Hunters <sup>a</sup> 5,700±5%         4,800±5%         13,165,500±5%         12,385,700±5%           Total Duck Hunter Days Afield <sup>a</sup> 26,800±9%         26,300±11%         7,444,000±4%         7,367,700±4%           Seasonal Duck Harvest Per Hunter <sup>b</sup> 11.2±11%         11.7±11%         2,855,576         2,453,474           Snow Goose         6,207         4,519         2,855,576         2,453,474           Snow Goose         0         0         437,426         347,164           Blue Goose         0         0         175,547         133,453           Ross's Goose         0         0         8					
Long-tailed Duck         811         124         20,893         26,356           Eiders         0         0         34,638         21,585           Scoters         2,433         2,102         71,750         60,487           Hooded Merganser         0         0         93,507         85,014           Other Mergansers         3,244         2,349         44,075         39,542           Other Ducks         811         2,225         21,707         22,494           Total Duck Harvest         71,200±10%         63,000±10%         13,165,500±5%         12,385,700±5%           Total Duck Huntersa         5,700±5%         4,800±5%         12,385,700±5%         12,385,700±5%           Total Duck Hunter Days Afielda         26,800±9%         26,300±11%         7,444,000±4%         7,367,700±4%           Seasonal Duck Harvest Per Huntera         11.2±11%         11.7±11%         11.7±11%         11.7±11%           Goose Species Composition         6,207         4,519         2,855,576         2,453,474           Snow Goose         0         0         437,426         347,164           Blue Goose         0         0         175,547         133,453           Ros's Goose         0         0			•	,	
Eiders         0         0         34,638         21,585           Scoters         2,433         2,102         71,750         60,487           Hooded Merganser         0         0         93,507         85,014           Other Mergansers         3,244         2,349         44,075         39,542           Other Ducks         811         2,225         21,707         22,494           Total Duck Harvest         71,200±10%         63,000±10%         13,165,500±5%         12,385,700±5%           Total Active Duck Hunters³         5,700±5%         4,800±5%         12,385,700±5%         12,385,700±5%           Total Duck Hunter Days Afield³         26,800±9%         26,300±11%         7,444,000±4%         7,367,700±4%           Seasonal Duck Harvest Per Hunter³         11.2±11%         11.7±11%         7,444,000±4%         7,367,700±4%           Goose Species Composition           Canada Goose         6,207         4,519         2,855,576         2,453,474           Snow Goose         0         0         437,426         347,164           Blue Goose         0         0         175,547         133,453           Ross's Goose         0         0         88,814         62,075					
Scoters         2,433         2,102         71,750         60,487           Hooded Merganser         0         0         93,507         85,014           Other Ducks         811         2,225         21,707         22,494           Total Duck Harvest         71,200±10%         63,000±10%         13,165,500±5%         12,385,700±5%           Total Active Duck Huntersa         5,700±5%         4,800±5%         7,444,000±4%         7,367,700±4%           Seasonal Duck Hunter Days Afielda         26,800±9%         26,300±11%         7,444,000±4%         7,367,700±4%           Seasonal Duck Hunter Days Afielda         26,800±9%         26,300±11%         7,444,000±4%         7,367,700±4%           Seasonal Duck Hunter Days Afielda         26,800±9%         26,300±11%         7,444,000±4%         7,367,700±4%           Seasonal Duck Huntersa         11.2±11%         11.7±11%         11.7±11%         11.7±11%           Goose Species Composition           Canada Goose         6,207         4,519         2,855,576         2,453,474           Snow Goose         0         0         437,426         347,164           Blue Goose         0         0         175,547         133,453           Ross's Goose         0 <t< td=""><td>-</td><td></td><td></td><td></td><td></td></t<>	-				
Hooded Merganser					
Other Mergansers         3,244         2,349         44,075         39,542           Other Ducks         811         2,225         21,707         22,494           Total Duck Harvest         71,200±10%         63,000±10%         13,165,500±5%         12,385,700±5%           Total Active Duck Huntersa         5,700±5%         4,800±5%         7,444,000±4%         7,367,700±4%           Seasonal Duck Hunter Days Afielda         26,800±9%         26,300±11%         7,444,000±4%         7,367,700±4%           Seasonal Duck Hunter Days Afielda         26,800±9%         26,300±11%         7,444,000±4%         7,367,700±4%           Seasonal Duck Hunter Days Afielda         26,800±9%         26,300±11%         7,444,000±4%         7,367,700±4%           Seasonal Duck Hunter Days Afielda         26,800±9%         26,300±11%         7,444,000±4%         7,367,700±4%           Seasonal Goose Species Composition         11.2±11%         11.7±11%         11.7±11%         11.7±11%         2,855,576         2,453,474         2,453,474         30.454         31.640         31.154         32,577         32,453,474         33.454         32,157         32,00,400±4%         32,181         216,781         113,453         32,00,400±4%         32,00,400±4%         33,282,200±5%         32,200,400±4%         32,00,400±4%<			•		
Other Ducks         811         2,225         21,707         22,494           Total Duck Harvest         71,200±10%         63,000±10%         13,165,500±5%         12,385,700±5%           Total Active Duck Huntersa         5,700±5%         4,800±5%         7,444,000±4%         7,367,700±4%           Gose Species Composition           Canada Goose         6,207         4,519         2,855,576         2,453,474           Soose Species Composition         0         0         437,426         347,164           Blue Goose         0         0         175,547         133,453           Ross's Goose         0         0         88,814         62,075           White-fronted Goose         93         2,181         216,781         182,507           Other Geese         0         0         831         640           Total Goose Harvest         6,900±22%         7,300±22%         3,828,200±5%         3,200,400±4% <sup>d</sup> Total Goose Huntersb         2,200±10%         2,000±10%         4,720,100±5%         4,211,486±3%           Seasonal Goose Harvest Per Hunterb         2.9±24%         3.4±24%         4,720,100±5%         4,211,486±3%           Sample Sizes         Duck Wings         843         751					
Total Duck Harvest         71,200±10%         63,000±10%         13,165,500±5%         12,385,700±5%           Total Active Duck Hunters <sup>a</sup> 5,700±5%         4,800±5%         7,444,000±4%         7,367,700±4%           Goose Species Composition           Canada Goose         6,207         4,519         2,855,576         2,453,474           Snow Goose         0         0         437,426         347,164           Blue Goose         0         0         175,547         133,453           Ross's Goose         0         0         88,814         62,075           White-fronted Goose         93         2,181         216,781         182,507           Brant         600         600         49,425         20,787           Other Geese         0         0         831         640           Total Goose Harvest         6,900±22%         7,300±22%         3,828,200±5% <sup>c</sup> 3,200,400±4% <sup>d</sup> Total Goose Hunters <sup>b</sup> 2,200±10%         2,000±10%         4,720,100±5%         4,211,486±3%           Seasonal Goose Harvest Per Hunter <sup>b</sup> 2,9±24%         3,4±24%         3,4±24%           Sample Sizes         Duck Wings         843         751         94,110         82,464					
Total Duck Hunter Days Afield*         26,800±9%         26,300±11%         7,444,000±4%         7,367,700±4%           Seasonal Duck Harvest Per Hunter*         11.2±11%         11.7±11%         11.7±11%           Goose Species Composition         6,207         4,519         2,855,576         2,453,474           Snow Goose         0         0         437,426         347,164           Blue Goose         0         0         175,547         133,453           Ross's Goose         0         0         88,814         62,075           White-fronted Goose         93         2,181         216,781         182,507           Brant         600         600         49,425         20,787           Other Geese         0         0         831         640           Total Goose Harvest         6,900±22%         7,300±22%         3,828,200±5% <sup>c</sup> 3,200,400±4% <sup>d</sup> Total Goose Hunter Days Afield*         10,000±17%         9,500±16%         4,720,100±5%         4,211,486±3%           Seasonal Goose Harvest Per Hunter*         2,9±24%         3.4±24%         3.4±24%           Sample Sizes         Duck Wings         843         751         94,110         82,464           Goose Tails         78					
Goose Species Composition         11.2±11%         11.7±11%           Canada Goose         6,207         4,519         2,855,576         2,453,474           Snow Goose         0         0         437,426         347,144           Blue Goose         0         0         175,547         133,453           Ross's Goose         0         0         88,814         62,075           White-fronted Goose         93         2,181         216,781         182,507           Brant         600         600         49,425         20,787           Other Geese         0         0         831         640           Total Goose Harvest         6,900±22%         7,300±22%         3,828,200±5% <sup>c</sup> 3,200,400±4% <sup>d</sup> Total Active Goose Hunters <sup>b</sup> 2,200±10%         2,000±10%         4,720,100±5%         4,211,486±3%           Seasonal Goose Harvest Per Hunter <sup>b</sup> 2.9±24%         3.4±24%         3.4±24%           Sample Sizes         Duck Wings         843         751         94,110         82,464           Goose Tails         78         45         23,157         20,722	Total Active Duck Hunters <sup>a</sup>	5,700±5%	4,800±5%		
Goose Species Composition         6,207         4,519         2,855,576         2,453,474           Snow Goose         0         0         437,426         347,164           Blue Goose         0         0         175,547         133,453           Ross's Goose         0         0         88,814         62,075           White-fronted Goose         93         2,181         216,781         182,507           Brant         600         600         49,425         20,787           Other Geese         0         0         831         640           Total Goose Harvest         6,900±22%         7,300±22%         3,828,200±5%         3,200,400±4% <sup>d</sup> Total Active Goose Hunters <sup>b</sup> 2,200±10%         2,000±10%         4,720,100±5%         4,211,486±3%           Seasonal Goose Harvest Per Hunter <sup>b</sup> 2.9±24%         3.4±24%         4,720,100±5%         4,211,486±3%           Sample Sizes         Duck Wings         843         751         94,110         82,464           Goose Tails         78         45         23,157         20,722	Total Duck Hunter Days Afield <sup>a</sup>	26,800±9%	26,300±11%	7,444,000±4%	7,367,700±4%
Canada Goose         6,207         4,519         2,855,576         2,453,474           Snow Goose         0         0         437,426         347,164           Blue Goose         0         0         175,547         133,453           Ross's Goose         0         0         88,814         62,075           White-fronted Goose         93         2,181         216,781         182,507           Brant         600         600         49,425         20,787           Other Geese         0         0         831         640           Total Goose Harvest         6,900±22%         7,300±22%         3,828,200±5% <sup>c</sup> 3,200,400±4% <sup>d</sup> Total Goose Hunter Days Afield <sup>b</sup> 10,000±17%         9,500±16%         4,720,100±5%         4,211,486±3%           Seasonal Goose Harvest Per Hunter <sup>b</sup> 2.9±24%         3.4±24%         3.4±24%           Sample Sizes         Duck Wings         843         751         94,110         82,464           Goose Tails         78         45         23,157         20,722	Seasonal Duck Harvest Per Hunter <sup>a</sup>	11.2±11%	11.7±11%		
Canada Goose         6,207         4,519         2,855,576         2,453,474           Snow Goose         0         0         437,426         347,164           Blue Goose         0         0         175,547         133,453           Ross's Goose         0         0         88,814         62,075           White-fronted Goose         93         2,181         216,781         182,507           Brant         600         600         49,425         20,787           Other Geese         0         0         831         640           Total Goose Harvest         6,900±22%         7,300±22%         3,828,200±5% <sup>c</sup> 3,200,400±4% <sup>d</sup> Total Goose Hunter Days Afield <sup>b</sup> 10,000±17%         9,500±16%         4,720,100±5%         4,211,486±3%           Seasonal Goose Harvest Per Hunter <sup>b</sup> 2.9±24%         3.4±24%         3.4±24%           Sample Sizes         Duck Wings         843         751         94,110         82,464           Goose Tails         78         45         23,157         20,722	Goose Species Composition				
Snow Goose         0         0         437,426         347,164           Blue Goose         0         0         175,547         133,453           Ross's Goose         0         0         88,814         62,075           White-fronted Goose         93         2,181         216,781         182,507           Brant         600         600         49,425         20,787           Other Geese         0         0         831         640           Total Goose Harvest         6,900±22%         7,300±22%         3,828,200±5% <sup>c</sup> 3,200,400±4% <sup>d</sup> Total Goose Hunter Days Afield <sup>b</sup> 10,000±17%         9,500±16%         4,720,100±5%         4,211,486±3%           Seasonal Goose Harvest Per Hunter <sup>b</sup> 2.9±24%         3.4±24%         3.4±24%           Sample Sizes         Duck Wings         843         751         94,110         82,464           Goose Tails         78         45         23,157         20,722		6.207	4.519	2.855.576	2.453.474
Blue Goose 0 0 0 175,547 133,453 Ross's Goose 0 0 0 88,814 62,075 White-fronted Goose 93 2,181 216,781 182,507 Brant 600 600 49,425 20,787 Other Geese 0 0 0 831 640  Total Goose Harvest 6,900±22% 7,300±22% 3,828,200±5% 3,200,400±4%   Total Active Goose Hunters 2,200±10% 2,000±10%  Total Goose Hunter Days Afield 10,000±17% 9,500±16% 4,720,100±5% 4,211,486±3% Seasonal Goose Harvest Per Hunter 2,9±24% 3.4±24%  Sample Sizes  Duck Wings 843 751 94,110 82,464 Goose Tails 78 45 23,157 20,722			· ·		
Ross's Goose         0         0         88,814         62,075           White-fronted Goose         93         2,181         216,781         182,507           Brant         600         600         49,425         20,787           Other Geese         0         0         831         640           Total Goose Harvest         6,900±22%         7,300±22%         3,828,200±5% <sup>c</sup> 3,200,400±4% <sup>d</sup> Total Active Goose Hunters <sup>b</sup> 2,200±10%         2,000±10%         4,720,100±5%         4,211,486±3%           Seasonal Goose Hunter Days Afield <sup>b</sup> 10,000±17%         9,500±16%         4,720,100±5%         4,211,486±3%           Seasonal Goose Harvest Per Hunter <sup>b</sup> 2.9±24%         3.4±24%           Sample Sizes         Duck Wings         843         751         94,110         82,464           Goose Tails         78         45         23,157         20,722				· ·	
White-fronted Goose         93         2,181         216,781         182,507           Brant         600         600         49,425         20,787           Other Geese         0         0         831         640           Total Goose Harvest         6,900±22%         7,300±22%         3,828,200±5% <sup>c</sup> 3,200,400±4% <sup>d</sup> Total Active Goose Hunters <sup>b</sup> 2,200±10%         2,000±10%         4,720,100±5%         4,211,486±3%           Seasonal Goose Hunter Days Afield <sup>b</sup> 10,000±17%         9,500±16%         4,720,100±5%         4,211,486±3%           Seasonal Goose Harvest Per Hunter <sup>b</sup> 2.9±24%         3.4±24%         3.4±24%           Sample Sizes         Duck Wings         843         751         94,110         82,464           Goose Tails         78         45         23,157         20,722					
Brant Other Geese         600 0 0 831 640           Total Goose Harvest         6,900±22% 7,300±22% 3,828,200±5% 3,200,400±4% d           Total Active Goose Huntersb         2,200±10% 2,000±10%           Total Goose Hunter Days Afieldb         10,000±17% 9,500±16% 4,720,100±5% 4,211,486±3%           Seasonal Goose Harvest Per Hunterb         2.9±24% 3.4±24%           Sample Sizes Duck Wings Goose Tails         843 751 94,110 82,464 78 23,157 20,722					· ·
Other Geese         0         0         831         640           Total Goose Harvest         6,900±22%         7,300±22%         3,828,200±5% <sup>c</sup> 3,200,400±4% <sup>d</sup> Total Active Goose Hunters <sup>b</sup> 2,200±10%         2,000±10%           Total Goose Hunter Days Afield <sup>b</sup> 10,000±17%         9,500±16%         4,720,100±5%         4,211,486±3%           Seasonal Goose Harvest Per Hunter <sup>b</sup> 2.9±24%         3.4±24%           Sample Sizes         Duck Wings         843         751         94,110         82,464           Goose Tails         78         45         23,157         20,722					
Total Active Goose Hunters <sup>b</sup> 2,200±10%         2,000±10%           Total Goose Hunter Days Afield <sup>b</sup> 10,000±17%         9,500±16%         4,720,100±5%         4,211,486±3%           Seasonal Goose Harvest Per Hunter <sup>b</sup> 2.9±24%         3.4±24%           Sample Sizes         Duck Wings         843         751         94,110         82,464           Goose Tails         78         45         23,157         20,722					· ·
Total Goose Hunter Days Afield <sup>b</sup> 10,000±17%         9,500±16%         4,720,100±5%         4,211,486±3%           Seasonal Goose Harvest Per Hunter <sup>b</sup> 2.9±24%         3.4±24%           Sample Sizes         Duck Wings         843         751         94,110         82,464           Goose Tails         78         45         23,157         20,722	Total Goose Harvest	6,900±22%	7,300±22%	3,828,200±5% <sup>c</sup>	3,200,400±4% <sup>d</sup>
Seasonal Goose Harvest Per Hunter <sup>b</sup> 2.9±24%         3.4±24%           Sample Sizes         Duck Wings         843         751         94,110         82,464           Goose Tails         78         45         23,157         20,722	Total Active Goose Hunters <sup>b</sup>	2,200±10%	2,000±10%		
Sample Sizes           Duck Wings         843         751         94,110         82,464           Goose Tails         78         45         23,157         20,722	Total Goose Hunter Days Afield <sup>b</sup>	10,000±17%	9,500±16%	4,720,100±5%	4,211,486±3%
Duck Wings         843         751         94,110         82,464           Goose Tails         78         45         23,157         20,722	Seasonal Goose Harvest Per Hunter <sup>b</sup>	2.9±24%	3.4±24%		
Duck Wings         843         751         94,110         82,464           Goose Tails         78         45         23,157         20,722	Sample Sizes				
Goose Tails 78 45 23,157 20,722		843	751	94,110	82,464
Federal Duck Stamps Sold         9,952         9,751         1,569,333         1,520,197					
	Federal Duck Stamps Sold	9,952	9,751	1,569,333	1,520,197

<sup>&</sup>lt;sup>a</sup> Duck hunter statistics do not include sea duck hunter statistics for states with special sea duck seasons: Connecticut, Delaware, Maine, Maryland, Massachusetts, New Hampshire, New Jersey, New York, Rhode Island, Virginia, and Alaska. (Refer to Table 2.)

<sup>&</sup>lt;sup>b</sup> Goose hunter statistics do not include brant hunter statistics for coastal states with brant seasons: Connecticut, Delaware, Maryland, Massachusetts, New Hampshire, New Jersey, New York, North Carolina, Rhode Island, Virginia, California, Oregon, Washington, and Alaska. (Refer to Table 3.)

<sup>&</sup>lt;sup>c</sup> Harvest estimate contains 3,800 geese harvested in Florida for which there were no species composition estimates from the Parts Collection Survey.

<sup>&</sup>lt;sup>d</sup> Harvest estimate contains 300 geese harvested in Florida for which there were no species composition estimates from the Parts Collection Survey.

Table 2. Flyway-specific point estimates of duck and goose harvest in Colorada, Montana, New Mexico, and Wyoming during the 2003 and 2004 hunting seasons.

	20	03	20	004	
	Central Flyway	Pacific Flyway	Central Flyway	Pacific Flyway	
Duck Harvest					
Colorado	121,000	17,000	98,400	25,000	
Montana	46,500	87,100	42,800	78,100	
New Mexico	55,300	5,700	33,200	2,100	
Wyoming	35,700	3,900	39,700	3,100	
Goose Harvest					
Colorado	111,500	5,400	72,500	4,000	
Montana	37,700	29,000	27,400	18,100	
New Mexico	6,600	3,400	4,700	4,200	
Wyoming	23,400	1,200	20,600	2,200	

Table 3. Preliminary estimates of sea duck harvest and hunter activity for states with special sea duck seasons during the 2003 and 2004 hunting seasons.

	Sea Duck	Harvest <sup>a</sup>	Active Sea Duck Hunters		Sea Duck Hunte	r Days Afield	Seasonal Harvest Per Hunter	
State / Flyway	2003	2004	2003	2004	2003	2004	2003	2004
Connecticut	$4,400 \pm 48\%$	$6,500 \pm 59\%$	$1,000 \pm 33\%$	$800 \pm 33\%$	$4,700 \pm 42\%$	$4,000 \pm 49\%$	$4.4 \pm 58\%$	$8.0 \pm 68\%$
Delaware	$600 \pm 55\%$	$900 \pm 52\%$	$300 \pm 52\%$	$200 \pm 48\%$	$900 \pm 82\%$	$500 \pm 46\%$	$2.4 \pm 75\%$	$4.0 \pm 71\%$
Maine	$46,300 \pm 68\%$	$20,700 \pm 53\%$	$2,800 \pm 53\%$	$2,200 \pm 39\%$	$11,100 \pm 61\%$	$7,100 \pm 40\%$	$16.5 \pm 86\%$	$10.0 \pm 66\%$
Maryland	$18,700 \pm 31\%$	$20,400 \pm 35\%$	$3,100 \pm 21\%$	$3,400 \pm 21\%$	$7,600 \pm 26\%$	$8,300 \pm 33\%$	$6.1 \pm 38\%$	$6.0 \pm 41\%$
Massachusetts	$7,000 \pm 26\%$	$9,600 \pm 24\%$	$1,000 \pm 21\%$	$1,300 \pm 18\%$	$3,200 \pm 27\%$	$4,200 \pm 23\%$	$6.7 \pm 34\%$	$8.0 \pm 30\%$
New Hampshire	$2,600 \pm 54\%$	$300 \pm 71\%$	$300 \pm 51\%$	$100 \pm 72\%$	$1,200 \pm 55\%$	$300 \pm 83\%$	$8.8 \pm 74\%$	$2.0 \pm 101\%$
New Jersey	$3,200 \pm 69\%$	$2,900 \pm 48\%$	$800 \pm 34\%$	$700\pm36\%$	$1,900 \pm 51\%$	$1,800 \pm 41\%$	$4.3 \pm 77\%$	$4.0\pm60\%$
New York	$7,600 \pm 34\%$	$11,100 \pm 32\%$	$1,500 \pm 25\%$	$1,700 \pm 23\%$	$5,000 \pm 27\%$	$7,900 \pm 45\%$	$5.0 \pm 42\%$	$6.0 \pm 40\%$
Rhode Island	$2,400 \pm 78\%$	$1,800 \pm 36\%$	$300 \pm 41\%$	$200\pm26\%$	$1,200 \pm 50\%$	$900 \pm 36\%$	$9.3 \pm 89\%$	$8.0 \pm 45\%$
Virginia	$11,800 \pm 36\%$	$11,300 \pm 34\%$	$2,600 \pm 25\%$	$2,700 \pm 25\%$	$6,800 \pm 31\%$	$6,200 \pm 30\%$	$4.6 \pm 44\%$	$4.0\pm42\%$
Atlantic Flyway Total	$104,800 \pm 31\%$	$85,500 \pm 17\%$			$43,700 \pm 18\%$	$41{,}300 \pm 15\%$		
Alaska	$7,300 \pm 24\%^{b}$	$6,800 \pm 36\%^{b}$	$1,200 \pm 18\%$	$900\pm20\%$	$4,600 \pm 21\%$	$4,100 \pm 22\%$	$6.3\pm30\%$	$7.0 \pm 41\%$
U.S. Total	$112,100 \pm 29\%$	$92,300 \pm 16\%$			$48,300 \pm 17\%$	$45,300 \pm 14\%$		

<sup>&</sup>lt;sup>a</sup> Sea ducks include Long-tailed Ducks, Common Eiders, King Eiders, Black Scoters, Whited-winged Scoters, and Surf Scoters.

Table 4. Preliminary estimates of Brant harvest and hunter activity along the Atlantic and Pacific coasts during the 2003 and 2004 hunting seasons.

	Brant Harvest		Active Brant	Hunters	Brant Hunter I	Days Afield	Seasonal Harvest Per Hunter		
State / Flyway	2003	2004	2003	2004	2003	2004	2003	2004	
Connecticut	$2,500 \pm 57\%$	$1,000 \pm 86\%$	$800 \pm 38\%$	$300 \pm 57\%$	$2,400 \pm 53\%$	$1,800 \pm 76\%$	$3.4 \pm 69\%$	$3.0 \pm 103\%$	
Delaware	$1,500 \pm 52\%$	$600 \pm 60\%$	$500 \pm 38\%$	$200 \pm 42\%$	$1,300 \pm 46\%$	$1,000 \pm 66\%$	$3.4 \pm 64\%$	$2.0\pm73\%$	
Maryland	$1,700 \pm 66\%$	$800\pm80\%$	$500 \pm 51\%$	$300 \pm 65\%$	$1,600 \pm 65\%$	$3,500 \pm 151\%$	$3.5 \pm 83\%$	$2.0 \pm 103\%$	
Massachusetts	$1,600 \pm 99\%$	$300 \pm 47\%$	$300 \pm 37\%$	$300 \pm 37\%$	$1,200 \pm 52\%$	$900 \pm 48\%$	$4.8 \pm 16\%$	$1.0 \pm 60\%$	
New Hampshire	$100 \pm 104\%$	$100 \pm 190\%$	$100 \pm 87\%$	$<50 \pm 117\%$	$500 \pm 109\%$	$100 \pm 122\%$	$1.1 \pm 136\%$	$2.0 \pm 223\%$	
New Jersey	$9,900 \pm 25\%$	$5,000 \pm 23\%$	$1,900 \pm 19\%$	$1,600 \pm 20\%$	$7,000 \pm 24\%$	$6,100 \pm 25\%$	$5.3 \pm 32\%$	$3.0 \pm 30\%$	
New York	$10,400 \pm 25\%$	$3,800 \pm 26\%$	$1,900 \pm 18\%$	$1,400 \pm 21\%$	$11,000 \pm 24\%$	$5,400 \pm 22\%$	$5.3 \pm 31\%$	$3.0 \pm 34\%$	
North Carolina	$6,500 \pm 78\%$	$1,100 \pm 138\%$	$1,600 \pm 71\%$	$600 \pm 138\%$	$3,500 \pm 73\%$	$1,100 \pm 138\%$	$4.0 \pm 16\%$	$2.0 \pm 195\%$	
Rhode Island	$1,200 \pm 77\%$	$300 \pm 55\%$	$300\pm70\%$	$100 \pm 30\%$	$2,000 \pm 103\%$	$800 \pm 42\%$	$3.8 \pm 14\%$	$2.0 \pm 63\%$	
Virginia	$9,200 \pm 41\%$	$2,800 \pm 40\%$	$2,300 \pm 25\%$	$1,400 \pm 33\%$	$8,800 \pm 37\%$	$4,800 \pm 49\%$	$4.0\pm47\%$	$2.0 \pm 52\%$	
Atlantic Flyway Total	$44,700 \pm 17\%$	$15,800 \pm 17\%$			$39,400 \pm 15\%$	$25,500 \pm 25\%$			
California	$2,300 \pm 115\%$	$800 \pm 81\%$	$700 \pm 94\%$	$400 \pm 90\%$	$3,900 \pm 106\%$	$1,200 \pm 79\%$	$3.0 \pm 149\%$	$2.0 \pm 121\%$	
Oregon	$<50 \pm 190\%$	0	$100 \pm 132\%$	$<50 \pm 184\%$	$200 \pm 119\%$	$<50 \pm 184\%$	$0.1 \pm 231\%$	0	
Washington	$1,500 \pm 92\%$	$500 \pm 108\%$	$500 \pm 64\%$	$400\pm73\%$	$2,100 \pm 92\%$	$700 \pm 85\%$	$2.8 \pm 112\%$	$1.0 \pm 131\%$	
Pacific Flyway Total	$3,800 \pm 78\%$	$1,300 \pm 65\%$			$6,100 \pm 74\%$	$1,900 \pm 57\%$			
Alaska	$600 \pm 35\%$	$600 \pm 41\%$	$300\pm29\%$	$200\pm29\%$	$1,000 \pm 42\%$	$1,100 \pm 35\%$	$2.0\pm45\%$	$2.0 \pm 51\%$	
U.S. Total	$49,100 \pm 17\%$	$17,700 \pm 16\%$			$46,600 \pm 16\%$	$28,500 \pm 23\%$			

<sup>&</sup>lt;sup>b</sup> In addition to the aforementioned, sea ducks also include Harlequin Ducks, Common Mergansers, and Red-breasted Mergansers in Alaska.

Table 5. Preliminary harvest estimates for special September teal/duck seasons for 2003 and 2004 hunting seasons.

					Harvest Esti	mates					Number of	
_	Green-wing	ed Teal	Blue-winged/Cir	nnamon Teal	Wood D	uck	Other Du	icks	Total Duck	Harvest	Wings R	teceived
State	2003	2004	2003	2004	2003	2004	2003	2004	2003	2004	2003	2004
September Teal Season												
Delaware	1,760	815	371	0	0	0	0	0	2,131	815	23	12
Georgia	0	0	2,805	1,789	0	0	0	0	2,805	1,789	17	10
Maryland	873	1,169	873	130	0	0	0	0	1,746	1,299	14	10
North Carolina	194	0	1,067	773	0	0	0	0	1,262	773	13	6
South Carolina	126	0	506	1,686	0	0	0	0	632	1,686	5	15
Virginia	232	346	232	0	0	0	0	87	465	433	6	5
Subtotal	3,186	2,331	5,854	4,378	0	0	0	87	9,040	6,795	78	58
Alabama	0	342	2,227	5,812	0	0	0	0	2,227	6,154	9	18
Arkansas	3,924	1,593	36,099	14,654	0	0	0	0	40,023	16,247	153	51
Illinois	1,694	2,059	13,366	5,429	0	0	0	0	15,060	7,488	80	40
Indiana	685	490	3,594	490	0	0	0	0	4,278	980	25	6
Louisiana	14,416	3,105	189,741	68,850	0	0	636	365	204,793	72,320	966	396
Mississippi	898	254	10,261	254	0	0	0	0	11,159	507	87	2
Missouri	4,130	1,350	33,827	5,016	0	0	983	0	38,941	6,366	198	33
Ohio	1,428	3,610	5,949	3,610	0	0	0	0	7,376	7,220	31	34
Subtotal	27,174	12,803	295,064	104,115	0	0	1,619	365	323,858	117,283	1,549	580
Colorado	1,791	695	3,581	4,287	256	0	0	232	5,627	5,214	44	45
Kansas	9,024	2,901	21,393	19,173	0	0	0	0	30,417	22,075	300	175
Nebraska	3,635	2,061	13,108	6,060	0	0	0	0	16,742	8,121	152	67
New Mexico	1,032	194	1,891	517	0	0	43	162	2,966	873	69	27
Oklahoma	3,500	173	13,792	2,767	0	346	103	0	17,395	3,285	169	19
Texas	12,660	5,088	99,894	63,033	0	0	0	0	112,554	68,121	649	241
Subtotal	31,641	11,112	153,660	95,838	256	346	146	393	185,702	107,689	1,383	574
Total	62,001	26,245	454,578	204,331	256	346	1,765	845	518,600	231,767	3,010	1,212
September Duck Season												
Florida	0	0	5,066	2,588	1,070	1,122	0	0	6,137	3,710	86	43
Kentucky	0	439	439	2,194	8,774	11,848	0	0	9,212	14,480	21	33
Tennessee	0	0	1,252	0	15,961	20,422	0	0	17,213	20,422	55	44
Total	0	439	6,757	4,782	25,805	33,391	0	0	32,562	38,612	162	120
U.S. Total	62,001	26,684	461,334	209,113	26,061	33,737	1,765	845	551,161	270,379	3,172	1,332

Table 6. Preliminary estimates of the number of Canada geese harvested during the special September, regular, and special late seasons during the 2003 and 2004 hunting seasons.

	Septen	nber	Regu	lar	Late		Tota	al
State / Flyway	2003	2004	2003	2004	2003	2004	2003	2004
Connecticut	4,200	5,300	14,000	14,300	500	800	18,700	20,400
Delaware	2,900	3,300	8,800	10,700			11,700	14,000
Florida		0	3,800	300			3,800	300
Georgia	6,400	6,600	18,900	14,600			25,300	21,200
Maine	3,300	2,500	6,300	4,500			9,600	7,000
Maryland	11,600	18,600	119,800	123,400			131,400	142,000
Massachusetts	3,800	4,100	5,200	7,100	3,900	4,000	12,900	15,200
New Hampshire	1,400	500	3,800	2,700			5,300	3,200
New Jersey	7,600	9,800	16,300	12,800	2,000	2,000	26,000	24,600
New York	32,100	35,800	64,700	73,500	0	0	96,800	109,300
North Carolina	19,300	11,100	22,600	17,000			41,900	28,100
Pennsylvania	69,400	65,900	93,700	80,300	25,200	21,400	188,200	167,600
Rhode Island	800	700	3,400	3,500	800	200	5,000	4,400
South Carolina	1,000	3,100	13,800	13,900			14,800	17,000
Vermont	1,500	3,900	2,200	3,200			3,600	7,100
Virginia	14,800	17,000	30,800	23,900	17,000	14,100	62,600	55,000
West Virginia	1,100	2,300	3,100	5,100			4,200	7,400
Atlantic Flyway Total	181,200	190,500	431,200	410,800	49,400	42,500	661,800	643,800
Alabama	9,900	8,200	7,000	14,300			16,900	22,500
Arkansas			16,400	10,100			16,400	10,100
Illinois	8,500	7,300	124,600	94,100			133,200	101,400
Indiana	22,000	29,600	49,900	40,300			71,800	69,900
Iowa	1,300	12,200	54,100	58,100			55,500	70,300
Kentucky	6,600	6,400	31,800	38,600			38,500	45,000
Louisiana			2,300	0			2,300	0
Michigan	50,600	42,600	128,700	80,200	12,200	7,200	191,500	130,000
Minnesota	125,400	115,800	152,300	101,000	4,800	17,300	282,500	234,100
Mississippi	500	3,800	1,500	4,900			2,000	8,700
Missouri			18,500	8,800			18,500	8,800
Ohio	37,600	29,900	46,500	61,500	3,800	4,600	87,800	96,000
Tennessee	15,900	12,700	20,900	45,400			36,800	58,100
Wisconsin	11,000	23,200	139,000	74,100			150,000	97,300
Mississippi Flyway Total	289,300	291,700	793,500	631,400	20,800	29,100	1,103,800	952,200
Kansas	0	100	123,900	80,100			123,900	80,200
Nebraska		400	104,100	62,300			104,100	62,700
North Dakota	42,200	41,500	82,200	76,900			124,500	118,400
Oklahoma	1,300	400	35,400	41,200			36,700	41,600
South Dakota	45,800	22,300	109,100	74,400			154,900	96,700
Colorado	600	200	4,800	3,800			5,400	14,200
Oregon	4,700	3,200	48,900	64,400			53,500	170,000
Washington	5,700	2,700	62,800	68,800	400	600	69,000	204,300
Wyoming	0	0	1,200	2,200			1,200	4,600

Table 7. Waterfowl harvest estimates in Canada during the 2003 and 2004 hunting seasons (estimates courtesy of the Canadian Wildlife Service).

	Newfou	ndland	Prince Ed	ward Isl.	Nova S	Scotia	New Bru	nswick	Que	bec	Onta	ario	Manit	toba
Duck Species Composition	2003	2004	2003	2004	2003	2004	2003	2004	2003	2004	2003	2004	2003	2004
Mallard	696	1,985	804	1,100	4,711	5,245	6,511	5,228	58,873	65,284	138,099	132,188	66,403	75,970
Black Duck	10,175	12,888	7,229	4,828	26,010	16,971	15,219	9,776	35,078	30,590	15,178	16,711	0	0
Gadwall	42	0	0	0	31	116	190	206	2,502	1,357	2,301	2,405	8,109	8,289
Wigeon	0	714	0	135	916	176	1,698	1,349	2,929	1,365	5,049	4,328	6,068	4,708
Green-winged Teal	3,968	3,536	4,571	2,275	7,250	6,562	5,992	4,281	24,291	21,651	28,678	15,015	6,084	8,373
Blue-winged/Cinnamon Teal	114	78	76	256	624	235	2,260	962	1,843	1,627	6,199	3,820	6,933	5,947
Northern Shoveler	0	0	0	0	21	0	135	43	1,016	746	2,034	731	3,186	4,327
Northern Pintail	572	30	598	317	228	129	1,270	702	6,795	6,394	10,422	5,208	8,999	12,624
Wood Duck	84	428	0	54	1,284	1,027	2,649	2,002	11,993	11,538	41,255	47,969	594	965
Redhead	130	0	0	0	0	0	0	0	0	186	1,838	3,695	11,294	2,022
Canvasback	0	0	0	0	0	0	0	0	0	58	973	1,837	5,962	2,027
Greater Scaup	577	966	366	39	525	90	338	504	2,101	3,042	5,483	7,030	0	286
Lesser Scaup	683	816	183	0	434	28	265	188	8,604	3,619	11,997	9,859	2,377	7,362
Ring-necked Duck	3,605	5,925	357	440	1,238	1,457	2,881	3,394	5,999	6,282	17,250	17,540	1,395	8,536
Goldeneyes	3,234	3,995	0	334	2,288	2,075	3,338	2,321	4,010	5,715	10,517	6,197	193	1,127
Bufflehead	0	0	0	16	968	1,215	96	198	939	226	7,292	6,349	799	2,739
Ruddy Duck	0	0	0	0	0	0	0	0	0	70	1,852	1,704	0	156
Long-tailed Duck	1,919	800	0	0	364	768	76	0	1,020	1,356	535	773	0	0
Eiders	7,691	4,696	177	0	3,321	5668	334	330	2,266	1,947	0	435	65	0
Scoters	1,653	216	0	0	3,047	3,714	133	37	2,082	3,971	670	695	0	0
Hooded Merganser	187	106	0	27	744	337	734	560	2,336	1,897	4,817	4,216	86	636
Other Mergansers	6,319	7,092	275	124	1,784	1,957	491	226	3,204	2,697	1,290	973	0	0
Other Ducks	0	0	0	0	0	0	0	0	0	0	0	0	0	0
Total Duck Harvest	41,649	44,271	14,636	9,945	55,788	47,770	44,610	32,307	177,881	171,618	313,729	289,678	128,547	146,094
Goose Species Composition														
Canada Goose	5,004	4,481	20,983	15,028	4,915	5,996	11,245	6,100	111,883	75,316	160,321	148,893	88,720	92,512
Snow Goose	0	0	0	0	0	0	0	433	89,738	66,326	915	1,757	6,829	12,427
Blue Goose	0	0	0	0	0	0	0	0	1,151	82	0	279	21,525	10,731
Ross's Goose	0	0	0	0	0	0	0	0	0	0	94	109	1,397	1,794
White-fronted Goose	0	0	0	0	0	0	0	0	0	0	76	0	0	238
Brant	0	0	0	0	0	0	0	0	393	0	183	0	0	0
Total Goose Harvest	5,004	4,481	20,983	15,028	4,915	5,996	11,245	6,533	203,165	141,724	161,589	151,038	118,471	117,702
Migratory Bird Permits Sold	15,626	14,810	2,316	1,724	5,926	5,727	6,065	5,705	29,376	28,872	56,911	55,523	15,124	14,244

Table 7. Waterfowl harvest estimates in Canada during the 2003 and 2004 hunting seasons (estimates courtesy of the Canadian Wildlife Service).

	Saskatchewan		Alberta		British Columbia		Nunavut		Northwest Terr.		Yukon Territory		Canada Total	
Duck Species Composition	2003	2004	2003	2004	2003	2004	2003	2004	2003	2004	2003	2004	2003	2004
Mallard	126,397	129,630	73,088	78,270	35,384	28,516			410	275	110	37	511,486	523,728
Black Duck	334	0	0	0	0	0			0	0	0	0	109,223	91,764
Gadwall	14,822	18,203	11,390	11,357	1,619	578			0	0	0	0	41,006	42,511
Wigeon	2,808	5,608	6,669	9,739	7,203	6,817			644	275	0	0	33,984	35,214
Green-winged Teal	3,007	2,060	3,121	5,503	3,781	2,189			176	275	0	0	90,919	71,720
Blue-winged/Cinnamon Teal	10,689	9,779	6,909	7,328	28	92			0	0	0	0	35,675	30,124
Northern Shoveler	12,570	3,403	5,421	6,464	544	1,143			0	0	0	0	24,927	16,857
Northern Pintail	8,688	23,803	8,205	8,380	1,948	2,363			234	0	0	0	47,959	59,950
Wood Duck	67	0	0	0	40	182			0	0	0	0	57,966	64,165
Redhead	301	0	1,920	2,827	38	0			0	0	0	0	15,521	8,730
Canvasback	1,327	429	956	146	55	0			0	0	0	0	9,273	4,497
Greater Scaup	0	0	173	161	0	26			0	0	0	0	9,563	12,144
Lesser Scaup	3,980	922	2,313	1,593	176	293			117	0	0	0	31,129	24,680
Ring-necked Duck	0	1,078	1,016	1,479	57	151			0	0	0	0	33,798	46,282
Goldeneyes	0	0	1,818	2,194	372	517			0	0	0	147	25,770	24,622
Bufflehead	139	144	847	263	747	472			0	1,101	438	0	12,265	12,723
Ruddy Duck	326	0	249	161	0	0			0	0	0	0	2,427	2,091
Long-tailed Duck	0	0	0	0	0	0			0	0	0	0	3,914	3,697
Eiders	0	0	0	0	0	0			234	0	0	0	14,088	13,076
Scoters	0	0	173	0	0	0			0	0	0	0	7,758	8,633
Hooded Merganser	0	0	0	199	0	33			0	0	0	0	8,904	8,011
Other Mergansers	0	0	103	0	0	59			0	0	0	0	13,466	13,128
Other Ducks	0	0	0	0	0	0			0	0	0	0	0	0
Total Duck Harvest	185,455	195,059	124,371	136,064	51,992	43,431	710	0	1,815	1,926	548	184	1,141,731	1,118,347
Goose Species Composition														
Canada Goose	136,933	135,759	117,139	134,551	13,659	8,165							670,802	626,801
Snow Goose	66,239	53,110	9,452	3,654	1,982	1,188							175,155	138,895
Blue Goose	41,209	25,209	728	83	0	0							64,613	36,384
Ross's Goose	27,563	19,174	1,567	1,015	0	0							30,621	22,092
White-fronted Goose	48,990	54,419	15,294	9,956	182	0							64,542	64,613
Brant	0	0	0	0	0	0							576	0
Total Goose Harvest	320,934	287,671	144,180	149,259	15,823	9,353	5,325	0	25	33	171	142	1,011,830	888,785
Migratory Bird Permits Sold	18,155	18,273	18,372	18,768	6,509	6,402	12	19	243	192	159	180	174,794	170,439

Table 8. Preliminary age ratios of mallards in state harvests during the 2000-2004 hunting seasons as determined from Waterfowl Parts Collection Survey.

	Immatures per Adult <sup>a</sup>								
State and Flyway	2000	2001	2002	2003	2004				
Connecticut	0.8	0.8	1.2	1.0	1.4				
Delaware	1.0	1.1	0.9	1.9	1.8				
Florida									
Georgia	0.4	0.9	0.6	0.9	1.1				
Maine	1.5	1.4	1.1	1.6	1.3				
Maryland	0.9	1.0	0.9	1.5	1.7				
Massachusetts	1.3	1.7	1.2	1.0	1.2				
New Hampshire	1.2	1.7	1.0	1.4	1.9				
New Jersey	0.7	1.1	1.0	1.2	1.3				
New York	1.2	1.4	1.2	1.4	1.5				
North Carolina	1.0	1.0	1.0	1.1	1.5				
Pennsylvania	0.9	1.2	0.9	1.0	1.0				
Rhode Island	0.8	1.0	0.8	0.7	0.7				
South Carolina	1.4	1.6	1.1	1.3	1.7				
Vermont	1.6	1.7	1.2	2.1	3.9				
Virginia	0.6	0.7	0.7	0.9	0.9				
West Virginia	1.2	1.0	0.7	1.1	0.8				
Atlantic Flyway Total b	0.95	1.14	0.95	1.26	1.37				
Alabama	0.6	0.8	0.7	0.9	1.0				
Arkansas	0.5	1.0	0.5	0.8	0.8				
Illinois	0.7	1.7	1.1	1.9	1.2				
Indiana	0.6	1.3	1.2	1.4	1.6				
Iowa	1.2	2.6	1.3	2.0	0.9				
Kentucky	0.9	1.1	0.8	1.3	0.9				
Louisiana	0.5	0.8	0.4	1.0	0.6				
Michigan	1.0	2.0	1.7	2.1	1.6				
Minnesota	1.8	2.6	1.5	2.8	1.5				
Mississippi	0.4	1.0	0.4	0.8	0.5				
Missouri	0.6	1.1	0.8	1.7	1.0				
Ohio	1.0	1.3	1.4	1.8	1.4				
Tennessee	0.7	1.0	0.7	0.9	1.0				
Wisconsin	1.3	3.0	1.7	1.8	1.8				
Mississippi Flyway Total <sup>b</sup>	0.68	1.33	0.90	1.41	1.03				

Table 8. Preliminary age ratios of mallards in state harvests during the 2000-2004 hunting seasons as determined from Waterfowl Parts Collection Survey.

from Waterfowl Parts Collection Survey. Immatures per Adult <sup>8</sup> State and Flyway 2000 2001 2002 2003 2004 Colorado 0.6 0.7 0.5 0.9 0.7 Kansas 0.4 0.5 0.7 0.6 0.6 0.6 8.0 Montana 0.4 0.6 0.6 Nebraska 0.7 0.7 0.7 0.8 0.5 0.9 New Mexico 0.6 1.0 1.1 1.2 0.9 1.3 0.9 1.4 1.2 North Dakota Oklahoma 0.2 0.4 0.3 0.5 0.6 South Dakota 0.8 0.7 1.0 1.3 1.2 Texas 0.5 0.3 0.5 0.5 0.4 Wyoming 0.5 0.5 0.4 0.9 0.6 Central Flyway Total b 0.540.70 0.60 0.87 0.74 0.8 Arizona 1.4 0.8 1.4 1.1 California 1.7 1.5 2.4 1.9 1.8 Colorado 1.1 0.9 1.1 1.2 1.6 Idaho 0.8 1.0 1.0 1.4 1.2 Montana 0.7 0.8 0.7 0.9 0.8 Nevada 1.2 1.1 1.6 1.8 1.5 New Mexico 0.4 0.8 0.7 1.0 1.6 1.4 1.4 1.3 Oregon 1.0 1.4 Utah 0.9 1.2 1.2 1.5 1.6 Washington 0.9 1.0 1.0 1.1 1.2 Wyoming 0.6 1.4 1.3 1.8 1.3 Pacific Flyway Total b 1.04 1.22 1.18 1.51 1.43 Alaska 2.4 4.6 3.0 4.8 4.1

0.74

U.S. Total b

1.13

0.88

1.29

1.06

<sup>&</sup>lt;sup>a</sup> Ratio not shown if based on a sample of less than 20 wings.

<sup>&</sup>lt;sup>b</sup> In estimating Flyway and U.S. ratios, the ratio for each state was weighted in proportion to the estimated harvest in that state as determined from the Harvest Information Program Waterfowl Harvest Survey.

Table 9. Preliminary weighted age ratios of ducks harvest duirng during the 2000-2004 hunting seasons, by species and Flyway.

and I ly way.		Im	matures per Adu	lt <sup>a,b</sup>	
Species and Flyway	2000	2001	2002	2003	2004
Mallard					
Atlantic	0.95	1.14	0.95	1.26	1.37
Mississippi	0.68	1.33	0.90	1.41	1.03
Central	0.54	0.70	0.60	0.87	0.74
Pacific	1.04	1.22	1.18	1.51	1.43
U.S. Total	0.74	1.13	0.88	1.29	1.06
Black duck					
Atlantic	0.82	0.93	1.07	1.12	0.87
Mississippi	0.63	1.76	1.04	1.13	1.20
U.S. Total	0.76	1.09	1.06	1.12	0.97
Mottled duck					
Atlantic	0.74	1.26	1.00	1.31	1.18
Mississippi	0.93	1.19	0.88	1.63	0.92
Central	0.38	1.63	1.00	1.82	1.40
U.S. Total	0.73	1.30	0.93	1.60	1.07
Gadwall					
Atlantic	0.79	0.83	0.51	0.86	0.73
Mississippi	0.71	1.33	0.68	1.24	0.93
Central	0.55	0.99	0.82	1.62	0.92
Pacific	0.93	0.78	0.99	1.41	0.96
U.S. Total	0.67	1.14	0.75	1.34	0.93
American wigeon					
Atlantic	0.50	1.01	0.92	0.90	0.75
Mississippi	0.59	1.16	1.32	1.35	1.30
Central	0.44	0.76	0.90	1.34	0.80
Pacific	0.94	1.02	1.64	1.11	1.23
U.S. Total	0.66	0.98	1.30	1.21	1.09
Green-winged teal					
Atlantic	1.20	1.15	1.88	1.83	1.30
Mississippi	1.06	1.98	2.16	1.97	1.07
Central	1.51	1.79	1.81	2.10	1.82
Pacific	1.20	1.03	1.36	1.14	1.28
U.S. Total	1.20	1.56	1.80	1.74	1.29
Blue-winged/Cinnamon teal					
Atlantic	0.73	1.34	0.83	1.29	0.88
Mississippi	1.39	2.43	2.00	1.97	1.34
Central	1.74	2.25	1.94	2.69	1.57
Pacific	0.95	1.20	1.09	1.50	0.87
U.S. Total	1.40	2.22	1.78	2.06	1.29

Table 9. Preliminary weighted age ratios of ducks harvest duirng during the 2000-2004 hunting seasons, by species and Flyway.

		Im	matures per Adu	lt <sup>a,b</sup>	
Species and Flyway	2000	2001	2002	2003	2004
Northern shoveler					_
Atlantic	0.68	1.35	0.86	1.30	0.83
Mississippi	1.01	1.90	1.06	1.75	1.15
Central	0.69	1.85	1.58	3.07	1.37
Pacific	0.58	0.66	0.82	1.11	1.09
U.S. Total	0.79	1.38	1.05	1.63	1.16
Northern pintail					
Atlantic	0.57	1.02	1.32	2.29	0.76
Mississippi	0.90	1.40	1.81	2.58	1.03
Central	0.51	0.86	1.08	1.53	1.06
Pacific	0.80	0.63	0.91	0.97	0.69
U.S. Total	0.76	0.92	1.25	1.57	0.89
Wood duck					
Atlantic	1.22	1.20	1.15	1.59	1.28
Mississippi	0.99	2.05	1.67	1.66	1.53
Central	0.63	1.32	1.05	1.07	1.36
Pacific	2.19	1.29	1.24	1.57	2.39
U.S. Total	1.04	1.61	1.43	1.60	1.47
Redhead					
Atlantic	0.42	0.47	0.10	0.54	0.29
Mississippi	0.71	1.97	0.21	1.58	0.80
Central	0.42	0.70	0.24	1.64	0.81
Pacific	0.72	0.44	1.11	1.69	1.54
U.S. Total	0.52	0.92	0.31	1.53	0.89
Canvasback					
Atlantic	0.38			0.56	0.36
Mississippi	0.58	1.43		1.32	0.31
Central	0.53	0.76		1.51	0.73
Pacific	0.75	1.23		1.02	0.65
U.S. Total	0.57	0.99		1.13	0.50
Greater scaup					
Atlantic	0.77	1.54	1.66	0.98	2.06
Mississippi	1.54	2.30	2.83	1.37	3.05
Central			3.41		8.65
Pacific	1.27	0.48	0.97	0.72	1.71
U.S. Total	1.23	0.91	1.83	0.97	2.39

Table 9. Preliminary weighted age ratios of ducks harvest duirng during the 2000-2004 hunting seasons, by species and Flyway.

una 1 17 way.		Im	matures per Adu	lt <sup>a,b</sup>	
Species and Flyway	2000	2001	2002	2003	2004
Lesser scaup					
Atlantic	0.34	0.63	0.46	0.77	0.37
Mississippi	0.36	0.59	0.86	1.35	0.89
Central	0.42	1.05	1.33	0.95	1.16
Pacific	1.20	1.64	1.60	1.58	1.74
U.S. Total	0.42	0.74	0.88	1.17	0.92
Ring-necked duck					
Atlantic	0.73	1.19	1.11	1.17	1.02
Mississippi	1.27	1.82	1.47	2.09	1.44
Central	0.75	1.08	0.83	0.82	1.70
Pacific	1.52	1.41	1.24	1.44	1.46
U.S. Total	1.03	1.49	1.26	1.53	1.40
Common goldeneye					
Atlantic	0.61	0.40	0.91	0.67	0.71
Mississippi	0.27	1.18	0.99	1.18	0.60
Central	0.46	1.15	1.01	0.66	0.62
Pacific	0.56	0.74	1.14	0.71	0.78
U.S. Total	0.48	0.91	1.08	0.82	0.71
Bufflehead					
Atlantic	0.47	0.86	1.29	0.78	0.68
Mississippi	0.67	1.44	0.98	1.56	1.27
Central	0.44	0.53	0.82	0.29	1.09
Pacific	0.67	1.30	1.11	0.93	1.18
U.S. Total	0.57	1.11	1.09	1.06	1.01
Ruddy duck					
Atlantic	0.61	0.51	0.27	1.49	1.33
Mississippi	1.84			1.29	2.19
Central	1.54	5.43			
Pacific	0.84	0.65	0.57	1.10	0.64
U.S. Total	1.00	1.35	0.52	1.32	1.23
Hooded merganser					
Atlantic	0.71	1.15	0.81	0.77	0.92
Mississippi	0.59	1.24	0.76	1.11	1.05
Central	0.39	0.81	0.71	1.17	0.46
Pacific	1.22	2.07	1.58	2.54	1.05
U.S. Total	0.64	1.18	0.79	1.04	0.95

Table 9. Preliminary weighted age ratios of ducks harvest duirng during the 2000-2004 hunting seasons, by species and Flyway.

		Im	matures per Adul	lt <sup>a,b</sup>	
Species and Flyway	2000	2001	2002	2003	2004
Common merganser					
Atlantic	0.82	1.94	1.40	1.76	1.23
Mississippi			0.71		
Central			0.63		0.77
Pacific	0.76	1.90	0.80	0.78	0.84
U.S. Total	0.94	1.26	0.97	1.56	1.31
Red-breasted merganser					
Atlantic	0.41	0.81	0.89	1.06	0.46
U.S. Total	0.29	1.13	0.90	1.09	0.31
Long-tailed duck					
Atlantic	0.42	0.11	0.50	0.53	0.30
U.S. Total	0.49	0.11	0.53	0.69	0.56
Common eider					
Atlantic	0.13	0.30	0.25	0.26	0.18
U.S. Total	0.13	0.30	0.39	0.26	0.18
Black scoter					
Atlantic	0.19	1.08	0.74	0.92	0.31
U.S. Total	0.44	1.37	0.87	1.05	0.46
White-winged scoter					
Atlantic	0.11	0.99	1.56	2.55	0.13
U.S. Total	0.10	2.02	1.71	2.36	0.67
Surf scoter					
Atlantic	0.14	0.35	0.79	1.13	0.24
U.S. Total	0.14	0.40	0.90	1.21	0.31

<sup>&</sup>lt;sup>a</sup> Ratio not shown if based on a sample of less than 20 wings.

<sup>&</sup>lt;sup>b</sup> In estimating Flyway and U.S. ratios, the ratio for each state was weighted in proportion to the estimated harvest in that state as determined from the Harvest Information Program Waterfowl Harvest Survey.

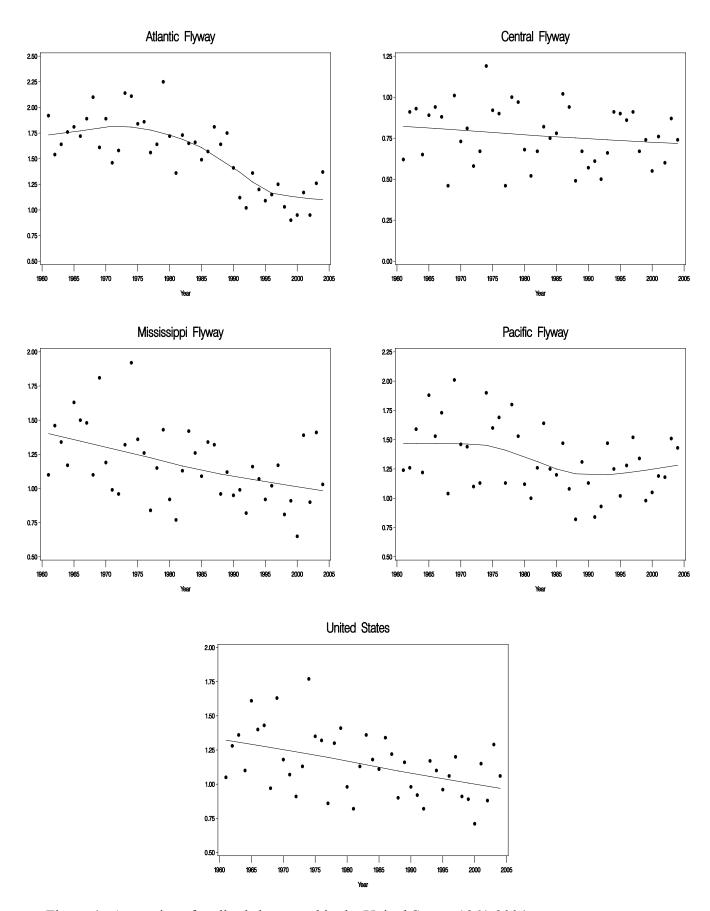


Figure 4. Age ratios of mallards harvested in the United States, 1961-2004.

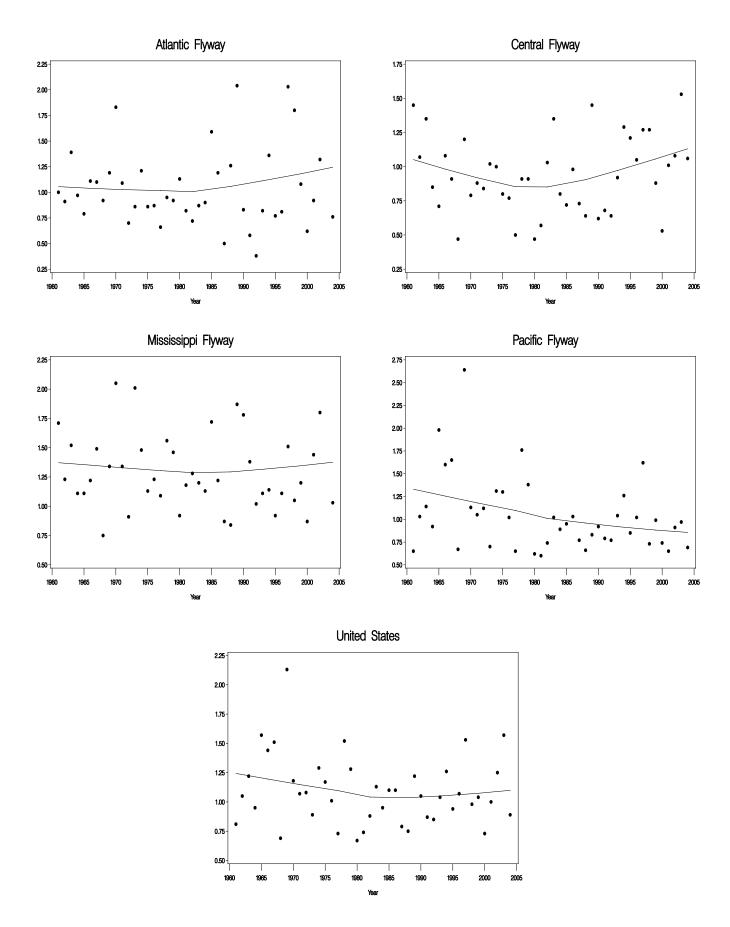


Figure 5. Age ratios of Northern pintails harvested in the United States, 1961-2004.

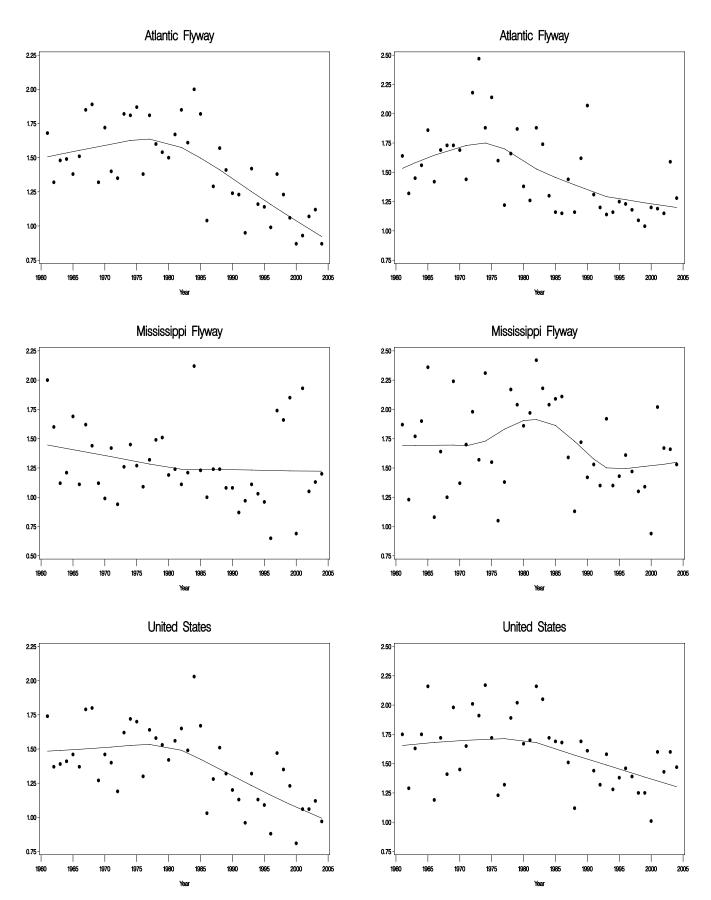


Figure 6. Age ratios of American black ducks (left column) and wood ducks (right column) harvested in the United States, 1961-2004.

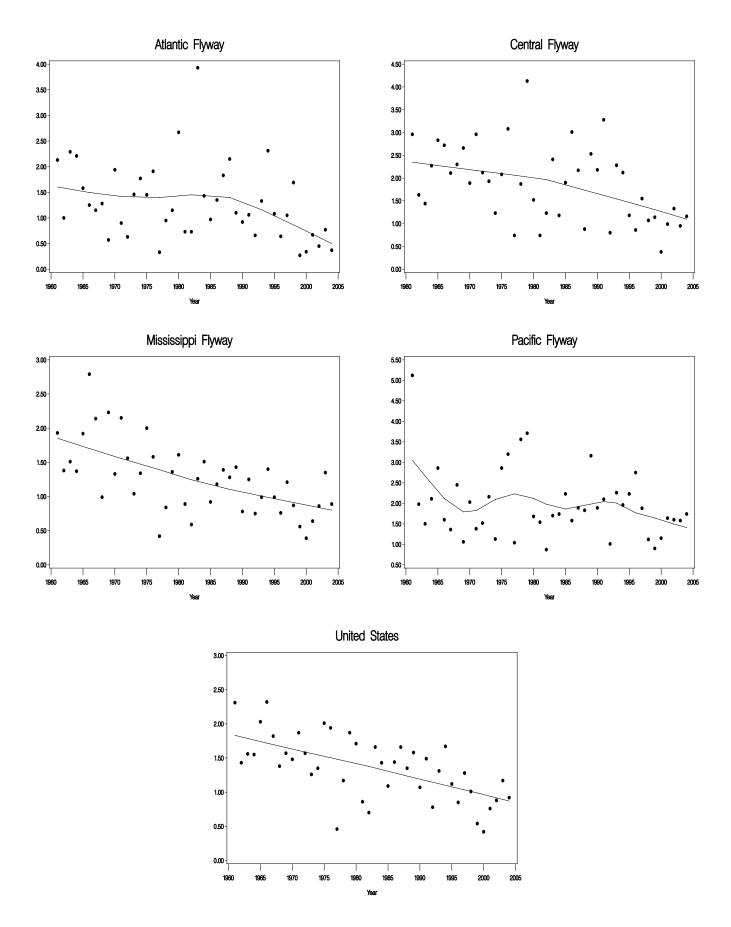


Figure 7. Age ratios of lesser scaup harvested in the United States, 1961-2004.

Table 10. Preliminary sex ratios of mallards in state harvests during the 2000-2004 hunting seasons as determined from Waterfowl Parts Collection Survey.

		N	Males per Female	a	
State and Flyway	2000	2001	2002	2003	2004
Connecticut	1.7	1.8	2.7	2.5	2.1
Delaware	1.5	1.3	1.6	1.6	1.5
Florida					
Georgia	1.8	2.4	2.4	1.6	1.6
Maine	1.9	1.7	1.6	1.7	1.6
Maryland	1.7	2.1	2.2	2.1	2.0
Massachusetts	1.8	1.9	1.5	2.4	1.9
New Hampshire	1.4	1.5	1.6	1.4	1.6
New Jersey	1.5	2.2	2.1	2.1	1.8
New York	1.8	1.7	2.0	1.9	1.9
North Carolina	1.7	1.9	1.8	1.9	1.7
Pennsylvania	2.4	1.9	2.3	2.2	2.0
Rhode Island	1.2	1.5	2.4	2.8	2.5
South Carolina	1.9	1.9	2.5	2.3	2.2
Vermont	1.4	1.6	1.6	2.2	1.3
Virginia	1.9	2.4	1.9	2.0	2.2
West Virginia	2.2	2.7	2.6	2.8	2.5
Atlantic Flyway Total b	1.83	1.91	2.04	2.02	1.91
Alabama	2.6	2.4	1.7	1.9	2.6
Arkansas	2.7	2.3	2.9	3.2	3.3
Illinois	2.5	2.1	3.0	2.8	2.7
Indiana	2.3	2.5	2.0	2.0	1.6
Iowa	1.9	1.7	1.9	2.4	3.1
Kentucky	2.5	1.9	2.0	2.1	2.4
Louisiana	2.3	2.0	2.3	2.1	2.5
Michigan	1.9	2.1	1.8	2.0	2.1
Minnesota	1.5	1.6	1.7	1.7	1.5
Mississippi	2.9	2.5	2.5	2.7	3.2
Missouri	2.8	2.7	2.9	2.3	2.7
Ohio	2.0	2.2	1.8	1.6	2.2
Tennessee	2.3	2.7	2.4	2.2	2.6
Wisconsin	1.9	1.7	1.6	1.5	2.0
Mississippi Flyway Total <sup>b</sup>	2.35	2.17	2.20	2.22	2.51

Table 10. Preliminary sex ratios of mallards in state harvests during the 2000-2004 hunting seasons as determined from Waterfowl Parts Collection Survey.

	•	1	Males per Female	a	
State and Flyway	2000	2001	2002	2003	2004
Colorado	3.1	3.6	3.0	3.3	3.0
Kansas	4.7	5.2	6.1	6.4	5.8
Montana	4.3	3.0	3.7	4.4	3.4
Nebraska	4.0	4.0	4.1	4.3	4.3
New Mexico	2.5	1.7	2.2	2.2	2.4
North Dakota	2.8	2.8	2.5	2.6	2.5
Oklahoma	4.0	3.9	3.4	3.2	4.0
South Dakota	3.5	4.2	3.1	3.3	3.8
Texas	2.5	2.3	2.8	2.7	3.1
Wyoming	4.1	4.1	4.2	4.8	7.0
Central Flyway Total <sup>b</sup>	3.20	3.12	3.13	3.30	3.51
Arizona	1.0	2.1	1.7	1.1	1.4
California	2.2	2.3	2.4	2.0	2.7
Colorado	3.3	2.4	3.6	5.8	3.0
Idaho	2.2	2.5	2.3	2.6	3.5
Montana	3.0	3.1	2.4	3.1	3.4
Nevada	1.9	2.3	2.1	1.8	2.0
New Mexico	2.1	4.2	2.0	2.4	2.9
Oregon	2.0	1.7	1.9	2.0	1.8
Utah	2.0	1.8	1.8	1.9	2.1
Washington	2.3	2.2	2.2	2.4	2.6
Wyoming	3.5	2.6	2.0	1.8	1.6
Pacific Flyway Total b	2.21	2.19	2.20	2.23	2.60
Alaska	1.3	1.4	1.2	1.1	0.9
U.S. Total <sup>b</sup>	2.38	2.31	2.33	2.35	2.62

<sup>&</sup>lt;sup>a</sup> Ratio not shown if based on a sample of less than 20 wings.

<sup>&</sup>lt;sup>b</sup> In estimating Flyway and U.S. ratios, the ratio for each state was weighted in proportion to the estimated harvest in that state as determined from the Harvest Information Program Waterfowl Harvest Survey.

Table 11. Preliminary weighted sex ratios of ducks harvested during the 2000-2004 hunting seasons, by species and Flyway.

una 119 way.		N	lales per Female	a,b	
Species and Flyway	2000	2001	2002	2003	2004
Mallard					
Atlantic	1.83	1.91	2.04	2.02	1.91
Mississippi	2.35	2.17	2.20	2.22	2.51
Central	3.20	3.12	3.13	3.30	3.51
Pacific	2.21	2.19	2.20	2.23	2.60
U.S. Total	2.38	2.31	2.33	2.35	2.62
Black duck					
Atlantic	0.99	0.99	1.06	0.99	1.21
Mississippi	0.86	0.77	1.10	1.24	1.82
U.S. Total	0.94	0.93	1.07	1.05	1.37
Mottled duck					
Atlantic	0.89	1.01	0.79	0.63	0.85
Mississippi	0.94	0.96	0.84	0.73	0.64
Central	1.05	0.83	1.00	1.15	1.27
U.S. Total	0.95	0.93	0.85	0.77	0.80
Gadwall					
Atlantic	1.38	1.80	1.67	1.91	1.81
Mississippi	2.03	1.65	1.67	1.83	1.72
Central	1.79	1.62	1.55	1.52	1.65
Pacific	1.79	2.35	1.71	1.72	1.97
U.S. Total	1.92	1.69	1.63	1.72	1.73
American wigeon					
Atlantic	2.06	1.46	1.76	1.73	1.64
Mississippi	1.76	1.62	1.58	1.51	1.27
Central	1.90	1.88	1.70	1.52	1.79
Pacific	1.59	1.73	1.47	1.66	1.70
U.S. Total	1.72	1.71	1.56	1.59	1.61
Green-winged teal					
Atlantic	1.16	1.43	1.19	1.24	1.26
Mississippi	1.82	1.73	1.49	1.59	1.70
Central	1.70	1.82	1.45	1.61	1.56
Pacific	1.65	1.86	1.74	1.74	1.63
U.S. Total	1.65	1.73	1.50	1.58	1.59
Blue-winged/Cinnamon teal					
Atlantic	1.31	1.26	1.40	1.41	1.60
Mississippi	1.21	1.41	1.04	1.08	1.14
Central	1.14	1.36	1.15	1.15	1.31
Pacific	1.48	1.26	1.25	1.27	1.88
U.S. Total	1.20	1.38	1.11	1.12	1.29

Table 11. Preliminary weighted sex ratios of ducks harvested during the 2000-2004 hunting seasons, by species and Flyway.

and 115 way.		N	lales per Female	a,b	
Species and Flyway	2000	2001	2002	2003	2004
Northern shoveler					
Atlantic	1.46	1.59	1.65	1.43	1.72
Mississippi	1.89	1.46	1.95	1.51	1.69
Central	1.62	1.46	1.29	1.24	1.53
Pacific	2.04	2.23	1.98	1.84	1.85
U.S. Total	1.84	1.64	1.75	1.54	1.72
Northern pintail					
Atlantic	1.04	1.80	1.35	1.36	1.31
Mississippi	2.23	2.07	1.78	1.68	2.05
Central	2.31	2.04	2.17	1.63	2.09
Pacific	2.02	2.56	2.79	2.57	3.62
U.S. Total	2.01	2.13	2.11	1.91	2.53
Wood duck					
Atlantic	1.84	1.80	1.86	1.92	1.84
Mississippi	1.78	1.60	1.55	1.77	1.72
Central	2.02	2.07	2.03	1.78	2.17
Pacific	1.43	1.71	1.44	1.35	1.46
U.S. Total	1.80	1.71	1.66	1.79	1.76
Redhead					
Atlantic	1.53	1.19	1.04	1.96	1.59
Mississippi	1.90	1.37	1.54	1.17	1.33
Central	2.29	2.15	1.46	1.28	2.23
Pacific	1.36	2.11	0.94	1.51	1.85
U.S. Total	2.00	1.81	1.37	1.31	1.73
Canvasback					
Atlantic	2.21			1.66	3.21
Mississippi	2.10	0.80		2.05	1.03
Central	1.28	1.20		0.84	1.11
Pacific	1.67	0.80		1.45	1.42
U.S. Total	1.80	0.97		1.44	1.46
Greater scaup					
Atlantic	1.25	0.97	1.09	1.23	0.91
Mississippi	1.24	0.80	1.21	1.27	0.79
Central			1.51		1.06
Pacific	1.89	1.88	1.75	1.28	1.67
U.S. Total	1.44	1.35	1.31	1.25	1.05

Table 11. Preliminary weighted sex ratios of ducks harvested during the 2000-2004 hunting seasons, by species and Flyway.

and Fryway.			Iales per Female	a,b	
Species and Flyway	2000	2001	2002	2003	2004
Lesser scaup					
Atlantic	2.07	2.26	2.39	2.01	2.35
Mississippi	1.59	2.14	1.72	1.79	1.64
Central	1.71	2.20	1.60	1.21	1.71
Pacific	1.60	1.29	1.43	1.37	1.48
U.S. Total	1.66	2.09	1.77	1.66	1.73
Ring-necked duck					
Atlantic	1.73	2.03	1.72	2.14	1.67
Mississippi	1.90	1.74	2.12	1.57	2.05
Central	2.34	2.14	2.71	2.49	1.62
Pacific	1.87	2.26	1.38	1.69	1.38
U.S. Total	1.95	1.90	2.02	1.81	1.81
Common goldeneye					
Atlantic	1.12	2.84	1.24	1.11	1.08
Mississippi	1.58	1.81	1.04	1.48	2.09
Central	1.84	2.28	1.81	2.00	1.17
Pacific	4.89	1.10	1.73	1.19	1.62
U.S. Total	1.88	1.67	1.32	1.33	1.58
Bufflehead					
Atlantic	2.47	2.39	1.45	1.58	2.26
Mississippi	1.28	1.09	1.39	1.12	1.35
Central	2.29	1.48	1.47	1.49	0.92
Pacific	1.22	0.84	1.23	1.57	1.17
U.S. Total	1.70	1.32	1.38	1.33	1.46
Hooded merganser					
Atlantic	2.14	2.28	2.13	2.01	1.74
Mississippi	3.06	2.56	3.38	2.39	1.42
Central	2.95	2.07	1.63	3.14	1.16
Pacific	3.21	1.30	0.81	1.14	2.17
U.S. Total	2.67	2.33	2.61	2.23	1.51
Common merganser					
Atlantic	0.75	0.65	0.81	0.81	0.70
Mississippi			0.70	1.02	
Central			1.03	1.73	0.63
Pacific	1.06	1.00	1.38	1.10	1.53
U.S. Total	0.91	0.83	0.85	1.03	0.86

Table 11. Preliminary weighted sex ratios of ducks harvested during the 2000-2004 hunting seasons, by species and Flyway.

		N	lale per Female	a,b	
Species and Flyway	2000	2001	2002	2003	2004
Red-breasted merganser					
Atlantic	1.54	1.71	1.35	1.18	1.72
U.S. Total	0.76	2.22	0.85	1.11	1.20
Long-tailed duck					
Atlantic	6.32	11.39	1.88	4.61	2.08
U.S. Total	6.32	11.39	1.86	3.99	1.84
Common eider					
Atlantic	1.48	2.65	2.79	1.93	2.33
U.S. Total	1.48	2.65	2.62	1.93	2.33
Black scoter					
Atlantic	1.60	1.74	2.38	1.23	2.84
U.S. Total	1.50	2.13	2.22	1.29	2.92
White-winged scoter					
Atlantic	3.01	2.06	1.23	1.07	2.64
U.S. Total	3.87	2.89	1.24	1.02	1.62
Surf scoter					
Atlantic	1.50	2.38	1.45	1.05	1.44
U.S. Total	1.39	2.41	1.37	1.04	1.37

<sup>&</sup>lt;sup>a</sup> Ratio not shown if based on a sample of less than 20 wings.

<sup>&</sup>lt;sup>b</sup> In estimating Flyway and U.S. ratios, the ratio for each state was weighted in proportion to the estimated harvest in that state as determined from the Harvest Information Program Waterfowl Harvest Survey.

Table 12. Preliminary weighted age ratios of geese harvested during the 2000-2004 hunting seasons, by species

and Flyway.

		Im	matures per Adu	lt <sup>a,b</sup>	
Species and Flyway	2000	2001	2002	2003	2004
Canada goose					
Atlantic	0.39	0.45	0.40	0.56	0.46
Mississippi	0.48	0.55	0.61	0.55	0.38
Central	0.51	0.57	0.45	0.53	0.40
Pacific	0.58	0.54	0.51	0.71	0.61
U.S. Total	0.48	0.51	0.49	0.56	0.43
Snow goose					
Atlantic	1.76	1.51	0.27	1.13	1.02
Mississippi	0.39	0.74	0.32	0.72	0.15
Central	0.29	0.49	0.32	0.43	0.20
Pacific	0.39	0.30	0.37	0.86	0.51
U.S. Total	0.43	0.64	0.32	0.62	0.26
Blue goose					
Mississippi	0.44	0.71	0.21	0.86	0.31
Central	0.53	0.72	0.38	0.58	0.17
U.S. Total	0.48	0.72	0.28	0.76	0.26
Ross' goose					
Central	1.04	1.99	0.99	2.22	0.34
Pacific	0.52	0.72	0.69	1.25	0.24
U.S. Total	0.98	1.96	0.95	1.93	0.35
Greater white-fronted goose					
Mississippi	0.43	0.66	0.49	0.82	0.44
Central	0.57	0.46	0.49	1.27	0.65
Pacific	0.80	0.65	0.32	0.53	0.72
U.S. Total	0.54	0.57	0.46	0.92	0.55
Brant					
Atlantic	1.15	0.51	0.11	0.54	0.32
Pacific		0.21			1.28

<sup>&</sup>lt;sup>a</sup> Ratio not shown if based on a sample of less than 20 tails/wings.

<sup>&</sup>lt;sup>b</sup> In estimating Flyway and U.S. ratios, the ratio for each state was weighted in proportion to the estimated harvest in that state as determined from the Harvest Information Program Waterfowl Harvest Survey.

Table 13. Preliminary estimates of mourning dove harvest and hunter activity during the 2003 and 2004 hunting seasons.

State and	Mourning Do		Active H		Mourning Dove	e Days Afield	Seasonal Harve	
Management Unit	2003	2004	2003	2004	2003	2004	2003	2004
Alabama	$977,400 \pm 17\%$	$724,900 \pm 14\%$	$49,000 \pm 10\%$	$43,800 \pm 8\%$	$138,900 \pm 15\%$	$124,800 \pm 28\%$	$20.0 \pm 20\%$	$16.6 \pm 16\%$
Delaware	$38,800 \pm 25\%$	$54,900 \pm 25\%$	$2,200 \pm 24\%$	$3,000 \pm 19\%$	$6,600 \pm 25\%$	$11,700 \pm 40\%$	$17.3 \pm 35\%$	$18.4 \pm 32\%$
Florida	$333,300 \pm 28\%$	$255,000 \pm 21\%$	$18,100 \pm 16\%$	$15,500 \pm 17\%$	$65,200 \pm 22\%$	$55,200 \pm 27\%$	$18.4 \pm 32\%$	$16.4 \pm 27\%$
Georgia	$730,800 \pm 24\%$	$963,400 \pm 21\%$	$41,200 \pm 21\%$	$47,300 \pm 11\%$	$131,300 \pm 28\%$	$146,600 \pm 17\%$	$17.7 \pm 32\%$	$20.4 \pm 24\%$
Illinois	$877,100 \pm 18\%$	$890,600 \pm 11\%$	$35,300 \pm 13\%$	$39,400 \pm 8\%$	$114,900 \pm 16\%$	$123,900 \pm 11\%$	$24.8 \pm 22\%$	$22.6 \pm 13\%$
Indiana	$361,500 \pm 18\%$	$291,700 \pm 14\%$	$15,400 \pm 15\%$	$14,100 \pm 15\%$	$57,000 \pm 17\%$	$46,400 \pm 14\%$	$23.5 \pm 24\%$	$20.8 \pm 21\%$
Kentucky	$555,700 \pm 15\%$	$593,500 \pm 25\%$	$33,500 \pm 15\%$	$27,500 \pm 18\%$	$79,600 \pm 16\%$	$78,400 \pm 25\%$	$16.6 \pm 21\%$	$21.6 \pm 31\%$
Louisiana	$767,300 \pm 41\%$	$388,600 \pm 23\%$	$41,300 \pm 16\%$	$26,700 \pm 18\%$	$149,800 \pm 31\%$	$82,400 \pm 28\%$	$18.6 \pm 44\%$	$14.6 \pm 29\%$
Maryland	$172,100 \pm 33\%$	$176,400 \pm 25\%$	$12,100 \pm 22\%$	$11,100 \pm 19\%$	$34,600 \pm 40\%$	$46,900 \pm 46\%$	$14.2 \pm 40\%$	$15.8 \pm 32\%$
Mississippi	$348,700 \pm 29\%$	$627,600 \pm 17\%$	$17,200 \pm 20\%$	$32,400 \pm 10\%$	$41,200 \pm 25\%$	$89,800 \pm 16\%$	$20.3 \pm 35\%$	$19.4 \pm 20\%$
North Carolina	$762,500 \pm 26\%$	$215,900 \pm 25\%$	$59,800 \pm 18\%$	$20,600 \pm 27\%$	$128,500 \pm 21\%$	$41,800 \pm 28\%$	$12.8 \pm 32\%$	$10.5 \pm 37\%$
Ohio	$308,000 \pm 23\%$	$325,400 \pm 27\%$	$20,900 \pm 19\%$	$17,000 \pm 21\%$	$73,000 \pm 17\%$	$74,900 \pm 28\%$	$14.7 \pm 30\%$	$19.2 \pm 34\%$
Pennsylvania	$306,600 \pm 29\%$	$296,100 \pm 29\%$	$28,400 \pm 21\%$	$26,000 \pm 16\%$	$104,700 \pm 29\%$	$112,100 \pm 39\%$	$10.8 \pm 36\%$	$11.4 \pm 33\%$
Rhode Island	$2,100 \pm 157\%$	$3,100 \pm 60\%$	$200 \pm 107\%$	$300 \pm 54\%$	$1,000 \pm 103\%$	$900 \pm 47\%$	$10.3 \pm 190\%$	$10.8 \pm 81\%$
South Carolina	$526,000 \pm 15\%$	$663,700 \pm 19\%$	$30,900 \pm 17\%$	$32,200 \pm 16\%$	$100,500 \pm 19\%$	$107,100 \pm 21\%$	$17.0 \pm 23\%$	$20.6 \pm 25\%$
Tennessee	$737,300 \pm 64\%$	$780,800 \pm 38\%$	$38,600 \pm 37\%$	$35,000 \pm 28\%$	$173,700 \pm 83\%$	$90,400 \pm 31\%$	$19.1 \pm 74\%$	$22.3 \pm 48\%$
Virginia	$255,400 \pm 12\%$	$347,700 \pm 16\%$	$21,200 \pm 11\%$	$22,700 \pm 11\%$	$52,200 \pm 11\%$	$58,000 \pm 12\%$	$12.0 \pm 16\%$	$15.3 \pm 19\%$
West Virginia	$17,900 \pm 40\%$	$15,300 \pm 37\%$	$1,400 \pm 27\%$	$1,400 \pm 30\%$	$4,100 \pm 40\%$	$4,600 \pm 44\%$	$12.6 \pm 48\%$	$11.1 \pm 47\%$
Wisconsin	$119,600 \pm 39\%$	$97,300 \pm 41\%$	$15,000 \pm 18\%$	$17,700 \pm 34\%$	$63,000 \pm 29\%$	$77,500 \pm 42\%$	$8.0 \pm 43\%$	$5.5 \pm 53\%$
Eastern Unit Total	$8,198,100 \pm 9\%$	$7,712,000 \pm 6\%$	.,	.,	$1,519,900 \pm 12\%$	$1,373,300 \pm 7\%$		
Arkansas	$595,600 \pm 18\%$	$740,600 \pm 19\%$	$32,800 \pm 16\%$	$37,900 \pm 13\%$	$89,000 \pm 20\%$	$114,000 \pm 21\%$	$18.2 \pm 24\%$	$19.5 \pm 23\%$
Colorado	$262,000 \pm 15\%$	$299,900 \pm 16\%$	$19,100 \pm 9\%$	$19,400 \pm 8\%$	$51,200 \pm 15\%$	$54,800 \pm 19\%$	$13.7 \pm 18\%$	$15.4 \pm 18\%$
Kansas	$853,600 \pm 15\%$	$689,400 \pm 13\%$	$38,100 \pm 8\%$	$35,800 \pm 10\%$	$135,100 \pm 11\%$	$119,300 \pm 13\%$	$22.4 \pm 17\%$	$19.3 \pm 16\%$
Minnesota		$107,000 \pm 42\%$		$13,700 \pm 20\%$		$61,100 \pm 50\%$		$7.8 \pm 46\%$
Missouri	$732,900 \pm 19\%$	$775,900 \pm 30\%$	$40,600 \pm 12\%$	$41,600 \pm 9\%$	$124,800 \pm 17\%$	$128,800 \pm 17\%$	$18.1 \pm 22\%$	$18.6 \pm 31\%$
Montana	$19,100 \pm 47\%$	$20,900 \pm 44\%$	$1,600 \pm 48\%$	$2,600 \pm 31\%$	$4,900 \pm 72\%$	$11,300 \pm 99\%$	$11.7 \pm 68\%$	$7.9 \pm 54\%$
Nebraska	$354,900 \pm 11\%$	$365,900 \pm 15\%$	$19,000 \pm 10\%$	$19,100 \pm 11\%$	$62,900 \pm 12\%$	$71,400 \pm 14\%$	$18.7 \pm 15\%$	$19.2 \pm 18\%$
New Mexico	$154,400 \pm 30\%$	$302,800 \pm 23\%$	$7,100 \pm 24\%$	$9,900 \pm 15\%$	$32,900 \pm 35\%$	$42,000 \pm 19\%$	$21.9 \pm 39\%$	$30.7 \pm 28\%$
North Dakota	$77,800 \pm 20\%$	$57,500 \pm 32\%$	$5,700 \pm 23\%$	$4,500 \pm 25\%$	$17,300 \pm 20\%$	$13,000 \pm 24\%$	$13.6 \pm 31\%$	$12.9 \pm 41\%$
Oklahoma	$515,600 \pm 27\%$	$555,300 \pm 14\%$	$20,100 \pm 19\%$	$27,100 \pm 9\%$	$73,800 \pm 27\%$	$94,000 \pm 11\%$	$25.7 \pm 33\%$	$20.5 \pm 17\%$
South Dakota	$199,900 \pm 25\%$	$184,100 \pm 26\%$	$10,900 \pm 18\%$	$10,000 \pm 16\%$	$40,400 \pm 24\%$	$36,700 \pm 21\%$	$18.3 \pm 30\%$	$18.4 \pm 31\%$
Texas	$3,909,000 \pm 16\%$	$5,664,600 \pm 14\%$	$217,700 \pm 13\%$	$287,700 \pm 9\%$	$802,800 \pm 18\%$	$1,089,200 \pm 13\%$	$18.0 \pm 20\%$	$19.7 \pm 17\%$
Wyoming	$39,600 \pm 76\%$	$43,700 \pm 46\%$	$3,000 \pm 40\%$	$3,200 \pm 27\%$	$7,400 \pm 49\%$	$8,700 \pm 34\%$	$13.1 \pm 86\%$	$13.7 \pm 53\%$
Central Unit Total	$7,714,600 \pm 9\%$	$9,807,700 \pm 8\%$			$1,442,600 \pm 11\%$	$1,844,300 \pm 8\%$		
Arizona	$872,700 \pm 14\%$	$978,200 \pm 12\%$	$40,800 \pm 9\%$	$42,500 \pm 6\%$	$138,100 \pm 12\%$	$150,100 \pm 12\%$	$21.4 \pm 17\%$	$23.0 \pm 13\%$
California	$1,168,300 \pm 11\%$	$1,060,500 \pm 10\%$	$71,000 \pm 7\%$	$67,900 \pm 8\%$	$216,000 \pm 10\%$	$202,500 \pm 12\%$	$16.5 \pm 13\%$	$15.6 \pm 13\%$
Idaho	$124,800 \pm 24\%$	$132,500 \pm 21\%$	$10,800 \pm 18\%$	$11,700 \pm 17\%$	$33,800 \pm 28\%$	$38,800 \pm 20\%$	$11.6 \pm 30\%$	$11.3 \pm 27\%$
Nevada	$42,100 \pm 24\%$	$36,500 \pm 26\%$	$4,700 \pm 17\%$	$3,800 \pm 20\%$	$10,800 \pm 18\%$	$8,800 \pm 20\%$	$9.0 \pm 30\%$	$9.5 \pm 33\%$
Oregon	$66,900 \pm 22\%$	$72,600 \pm 30\%$	$6,400 \pm 14\%$	$6,200 \pm 18\%$	$20,500 \pm 24\%$	$20,900 \pm 26\%$	$10.5 \pm 26\%$	$11.6 \pm 36\%$
Utah	$68,900 \pm 19\%$	$119,700 \pm 20\%$	$9,300 \pm 18\%$	$12,000 \pm 14\%$	$23,200 \pm 24\%$	$37,600 \pm 22\%$	$7.4\pm26\%$	$9.9 \pm 24\%$
Washington	$76,300 \pm 22\%$	$70,500 \pm 20\%$	$7,600 \pm 22\%$	$6,400 \pm 24\%$	$17,300 \pm 22\%$	$17,500 \pm 28\%$	$10.0 \pm 31\%$	$10.9 \pm 31\%$
Western Unit Total	$2,420,100 \pm 8\%$	$2,470,600 \pm 7\%$			$459,700 \pm 7\%$	$476,200 \pm 7\%$		
U.S. Total	$18,332,800 \pm 5\%$	$19,990,200 \pm 5\%$			$3,422,100 \pm 7\%$	$3,693,800 \pm 5\%$		

Table 14. Preliminary estimates of white-winged dove harvest and hunter activity during the 2003 and 2004 hunting seasons.

State and	State and White-winged Dove Harvest		Active H	Iunters	White-winged Dov	ve Days Afield	Seasonal Harvest Per Hunter	
Management Unit	2003	2004	2003	2004	2003	2004	2003	2004
Florida	$12,900 \pm 52\%$	$4,700 \pm 50\%$	$3,600 \pm 41\%$	$1,600 \pm 52\%$	$15,500 \pm 57\%$	$5,900 \pm 41\%$	$3.6 \pm 66\%$	$3.0 \pm 3\%$
Eastern Unit Total	$12,900 \pm 52\%$	$4,700 \pm 50\%$			$15,500 \pm 57\%$	$5,900 \pm 42\%$		
Kansas	$1,000 \pm 83\%$	$800 \pm 164\%$	$400 \pm 62\%$	$400\pm83\%$	$1,800 \pm 92\%$	$900 \pm 103\%$	$2.4 \pm 104\%$	$2.1 \pm 184\%$
Missouri	$1,000 \pm 119\%$	$1,900 \pm 78\%$	$1,800 \pm 91\%$	$900 \pm 74\%$	$4,100 \pm 99\%$	$4,300 \pm 91\%$	$0.6 \pm 150\%$	$2.3 \pm 108\%$
Nebraska		$1,600 \pm 177\%$		$100 \pm 111\%$		$600 \pm 120\%$		$20.0 \pm 209\%$
New Mexico	$40,400 \pm 63\%$	$46,500 \pm 48\%$	$3,300 \pm 40\%$	$3,400 \pm 30\%$	$15,000 \pm 50\%$	$13,400 \pm 29\%$	$12.2 \pm 74\%$	$13.8 \pm 56\%$
Oklahoma	$4,700 \pm 196\%$	$3,500 \pm 76\%$	$300 \pm 196\%$	$700 \pm 39\%$	$1,000 \pm 196\%$	$3,400 \pm 47\%$	$18.0 \pm 277\%$	$5.0\pm86\%$
Texas	$778,200 \pm 28\%$	$1,066,300 \pm 28\%$	$77,200 \pm 24\%$	$106,400 \pm 17\%$	$357,000 \pm 33\%$	$383,300 \pm 19\%$	$10.1 \pm 36\%$	$10.0 \pm 33\%$
Central Unit Total	$825,100 \pm 27\%$	$1,120,700 \pm 27\%$			$379,000 \pm 31\%$	$405,\!800\pm18\%$		
Arizona	$112,300 \pm 25\%$	$120,300 \pm 19\%$	$23,000 \pm 15\%$	$24,200 \pm 12\%$	$75,500 \pm 20\%$	$81,200 \pm 19\%$	$4.9 \pm 29\%$	$5.0 \pm 23\%$
California	$46,800 \pm 40\%$	$50,500 \pm 40\%$	$10,400 \pm 28\%$	$11,700 \pm 27\%$	$25,600 \pm 35\%$	$30,800 \pm 27\%$	$4.5 \pm 49\%$	$4.3\pm48\%$
Nevada	$800 \pm 107\%$	$600 \pm 180\%$	$200 \pm 117\%$	$300 \pm 105\%$	$400 \pm 110\%$	$500 \pm 93\%$	$3.4\pm158\%$	$2.1 \pm 209\%$
Western Unit Total	$159,900 \pm 21\%$	$171,\!400 \pm 18\%$			$101,500 \pm 18\%$	$112,500 \pm 16\%$		
U.S. Total	$997,900 \pm 22\%$	$1,296,800 \pm 23\%$			$496,000 \pm 24\%$	$524,100 \pm 14\%$		

Table 15. Preliminary estimates of band-tailed pigeon harvest and hunter activity during the 2003 and 2004 hunting seasons.

State and	Band-tailed Pigeon Harvest		Active Hunters		Band-tailed Pigeon Days Afield		Seasonal Harvest Per Hunter	
Management Unit	2003	2004	2003	2004	2003	2004	2003	2004
Arizona	$1,400 \pm 126\%$	$1,400 \pm 120\%$	$1,500 \pm 61\%$	$900 \pm 56\%$	$3,700 \pm 77\%$	$2,300 \pm 80\%$	$1.0 \pm 140\%$	$1.5 \pm 133\%$
Colorado	$900 \pm 97\%$	$500 \pm 57\%$	$400 \pm 71\%$	$300\pm29\%$	$2,100 \pm 89\%$	$700 \pm 35\%$	$2.3 \pm 120\%$	$1.6 \pm 64\%$
New Mexico	$400\pm65\%$	$700 \pm 115\%$	$400 \pm 67\%$	$100 \pm 103\%$	$1,400 \pm 75\%$	$300 \pm 92\%$	$1.1 \pm 93\%$	$4.9 \pm 155\%$
Utah	$100 \pm 132\%$	$200\pm136\%$	$300 \pm 81\%$	$50 \pm 92\%$	$600 \pm 136\%$	$100 \pm 72\%$	$0.5 \pm 155\%$	$3.8 \pm 165\%$
Four Corners Total	$2,900 \pm 70\%$	$2,800 \pm 68\%$			$7,900 \pm 47\%$	$3,400 \pm 55\%$		
California	$8,000 \pm 50\%$	$14,300 \pm 45\%$	$4,600 \pm 38\%$	$4,700 \pm 37\%$	$11,500 \pm 52\%$	$9,700 \pm 36\%$	$1.8 \pm 63\%$	$3.1 \pm 59\%$
Oregon	$4,900 \pm 33\%$	$3,300 \pm 44\%$	$1,800 \pm 24\%$	$1,500 \pm 36\%$	$5,100 \pm 29\%$	$3,400 \pm 35\%$	$2.8 \pm 41\%$	$2.2 \pm 57\%$
Washington	$1,500 \pm 78\%$	$300 \pm 160\%$	$1,000 \pm 23\%$	$500 \pm 64\%$	$1,600 \pm 58\%$	$800 \pm 83\%$	$1.5 \pm 204\%$	$0.6 \pm 173\%$
Pacific Coast Total	$14,400 \pm 31\%$	$17,900 \pm 37\%$			$18,300 \pm 34\%$	$13,900 \pm 27\%$		
U.S. Total	$17,200 \pm 28\%$	$20,700 \pm 33\%$			$26,200 \pm 28\%$	$17,300 \pm 24\%$		

Table 16. Preliminary estimates of woodcock harvest and hunter activity during the 2003 and 2004 hunting seasons.

State and	Woodcock	Harvest	Active H	Active Hunters		ıys Afield	Seasonal Harvest Per Hunter	
Management Unit	2003	2004	2003	2004	2003	2004	2003	2004
Connecticut	2,400 ± 43%	2,100 ± 167%	$1,400 \pm 34\%$	$900 \pm 107\%$	$6,300 \pm 36\%$	$5,000 \pm 113\%$	$1.6 \pm 54\%$	$2.3 \pm 199\%$
Delaware	$400\pm163\%$	$500 \pm 99\%$	$400\pm77\%$	$400 \pm 56\%$	$1,600 \pm 85\%$	$2,200 \pm 102\%$	$1.1\pm181\%$	$1.3 \pm 114\%$
Florida	$900\pm80\%$	$1,100 \pm 62\%$	$800 \pm 43\%$	$1,000 \pm 111\%$	$2,500 \pm 60\%$	$3,100 \pm 112\%$	$1.1 \pm 90\%$	$1.1 \pm 127\%$
Georgia	$1,900 \pm 158\%$	$1,600 \pm 109\%$	$400 \pm 95\%$	$2,600 \pm 103\%$	$1,500 \pm 119\%$	$7,100 \pm 110\%$	$5.0 \pm 184\%$	$0.6 \pm 150\%$
Maine	$31,000 \pm 81\%$	$15,600 \pm 58\%$	$6,600 \pm 47\%$	$4,300 \pm 39\%$	$21,400 \pm 41\%$	$27,000 \pm 62\%$	$4.7 \pm 93\%$	$3.6\pm70\%$
Maryland	$3,500 \pm 107\%$	$700 \pm 84\%$	$1,600 \pm 79\%$	$700\pm107\%$	$3,000 \pm 84\%$	$2,500 \pm 108\%$	$2.2 \pm 133\%$	$1.0 \pm 136\%$
Massachussetts	$4,000 \pm 34\%$	$2,600 \pm 31\%$	$1,200 \pm 25\%$	$1,000 \pm 25\%$	$6,100 \pm 27\%$	$6,600 \pm 35\%$	$3.3\pm42\%$	$2.7\pm40\%$
New Hampshire	$3,900 \pm 48\%$	$4,100 \pm 30\%$	$1,900 \pm 49\%$	$1,500 \pm 31\%$	$5,400 \pm 32\%$	$9,700 \pm 39\%$	$2.0 \pm 69\%$	$2.7\pm43\%$
New Jersey	$4,000 \pm 78\%$	$2,200 \pm 54\%$	$1,000 \pm 44\%$	$1,100 \pm 35\%$	$4,000 \pm 51\%$	$3,400 \pm 41\%$	$3.8 \pm 90\%$	$2.1 \pm 64\%$
New York	$14,500 \pm 55\%$	$9,400 \pm 29\%$	$5,700 \pm 29\%$	$4,400 \pm 23\%$	$21,400 \pm 31\%$	$17,500 \pm 23\%$	$2.5 \pm 62\%$	$2.1 \pm 37\%$
North Carolina	$4,700 \pm 135\%$	$700 \pm 151\%$	$900 \pm 68\%$	$200\pm112\%$	$4,000 \pm 100\%$	$700 \pm 126\%$	$5.3 \pm 151\%$	$3.7 \pm 188\%$
Pennsylvania	$8,400 \pm 35\%$	$12,500 \pm 60\%$	$9,500 \pm 35\%$	$9,000 \pm 29\%$	$48,400 \pm 56\%$	$37,000 \pm 36\%$	$0.9 \pm 49\%$	$1.4 \pm 67\%$
Rhode Island	$100 \pm 167\%$	$200 \pm 79\%$	$100 \pm 129\%$	$200 \pm 73\%$	$700 \pm 153\%$	$1,300 \pm 97\%$	$0.9 \pm 211\%$	$1.0 \pm 107\%$
South Carolina	$1,800 \pm 72\%$	$1,300 \pm 82\%$	$2,100 \pm 97\%$	$1,700 \pm 95\%$	$14,100 \pm 123\%$	$2,500 \pm 68\%$	$0.9 \pm 121\%$	$0.8 \pm 125\%$
Vermont	$2,700 \pm 31\%$	$4,000 \pm 35\%$	$800 \pm 36\%$	$800 \pm 37\%$	$4,100 \pm 29\%$	$4,200 \pm 24\%$	$3.4 \pm 47\%$	$4.9 \pm 50\%$
Virginia	$4,700 \pm 93\%$	$2,000 \pm 38\%$	$3,000 \pm 58\%$	$2,000 \pm 63\%$	$7,200 \pm 64\%$	$4,500 \pm 58\%$	$1.6 \pm 110\%$	$1.0 \pm 74\%$
West Virginia	$400 \pm 56\%$	$800 \pm 26\%$	$200 \pm 89\%$	$400 \pm 61\%$	$500 \pm 71\%$	$1,300 \pm 49\%$	$1.6 \pm 105\%$	$2.3 \pm 67\%$
Eastern Unit Total	$89,200 \pm 32\%$	$61,500 \pm 21\%$			$152,300 \pm 23\%$	$135,400 \pm 18\%$		
Alabama	$4,200 \pm 95\%$	$2,200 \pm 143\%$	$4,000 \pm 62\%$	$600 \pm 167\%$	$14,300 \pm 79\%$	$1,000 \pm 112\%$	$1.1\pm114\%$	$3.5 \pm 220\%$
Arkansas	$600 \pm 118\%$	$2,800 \pm 114\%$	$1,800 \pm 124\%$	$3,600 \pm 85\%$	$4,600 \pm 123\%$	$20,100 \pm 138\%$	$0.3 \pm 171\%$	$0.8 \pm 142\%$
Illinois	$2,200 \pm 90\%$	$1,900 \pm 96\%$	$2,400 \pm 79\%$	$1,200 \pm 74\%$	$12,200 \pm 112\%$	$3,500 \pm 78\%$	$0.9\pm120\%$	$1.6 \pm 121\%$
Indiana	$1,800 \pm 31\%$	$7,900 \pm 145\%$	$700 \pm 97\%$	$1,100 \pm 104\%$	$6,000 \pm 134\%$	$5,300 \pm 124\%$	$2.6 \pm 102\%$	$7.1 \pm 178\%$
Iowa	$900 \pm 145\%$	$1,700 \pm 103\%$	$1,500 \pm 71\%$	$1,800 \pm 83\%$	$4,200 \pm 91\%$	$8,800 \pm 102\%$	$0.6 \pm 161\%$	$1.0 \pm 132\%$
Kansas	$200\pm195\%$	$100 \pm 94\%$	$100\pm195\%$	$<50 \pm 65\%$	$600 \pm 195\%$	$200\pm83\%$	$3.0\pm275\%$	$2.6 \pm 115\%$
Kentucky	$2,600 \pm 148\%$	$1,900 \pm 142\%$	$1,500 \pm 122\%$	$900\pm154\%$	$2,000 \pm 91\%$	$1,300 \pm 110\%$	$1.8\pm192\%$	$2.2 \pm 210\%$
Louisiana	$10,400 \pm 119\%$	$20,200 \pm 124\%$	$1,600 \pm 129\%$	$3,600 \pm 75\%$	$7,400 \pm 136\%$	$14,100 \pm 95\%$	$6.6 \pm 175\%$	$5.6 \pm 145\%$
Michigan	$121,500 \pm 30\%$	$102,500 \pm 21\%$	$35,100 \pm 14\%$	$31,200 \pm 13\%$	$159,000 \pm 18\%$	$147,000 \pm 14\%$	$3.5 \pm 33\%$	$3.3\pm25\%$
Minnesota	$29,900 \pm 84\%$	$38,500 \pm 53\%$	$14,300 \pm 38\%$	$14,500 \pm 27\%$	$48,700 \pm 43\%$	$67,000 \pm 33\%$	$2.1 \pm 92\%$	$2.7 \pm 59\%$
Mississippi	$400 \pm 53\%$	$900 \pm 117\%$	$2,000 \pm 92\%$	$1,100 \pm 127\%$	$3,400 \pm 93\%$	$3,600 \pm 143\%$	$0.2\pm106\%$	$0.8 \pm 173\%$
Missouri	$2,100 \pm 145\%$	$900 \pm 113\%$	$1,700 \pm 87\%$	$2,500 \pm 183\%$	$8,000 \pm 105\%$	$3,700 \pm 130\%$	$1.2 \pm 169\%$	$0.4 \pm 215\%$
Nebraska	$100 \pm 79\%$	<50 ± 178%	$400\pm184\%$	$<50 \pm 86\%$	$900 \pm 165\%$	$100 \pm 122\%$	$0.2\pm200\%$	$1.8 \pm 197\%$
Ohio	$2,500 \pm 78\%$	$4,600 \pm 101\%$	$3,400 \pm 88\%$	$2,600 \pm 82\%$	$10,300 \pm 86\%$	$18,200 \pm 126\%$	$0.7\pm117\%$	$1.8 \pm 130\%$
Oklahoma	$2,800 \pm 176\%$	$200 \pm 54\%$	$1,300 \pm 182\%$	$500\pm168\%$	$15,400 \pm 191\%$	$2,800 \pm 160\%$	$2.1\pm254\%$	$0.4 \pm 177\%$
Tennessee	$1,000 \pm 144\%$	$400 \pm 92\%$	$100\pm136\%$	$200 \pm 71\%$	$1,200 \pm 165\%$	$1,700 \pm 106\%$	$7.5\pm198\%$	$1.7 \pm 116\%$
Texas	0	$800\pm131\%$	$5,900 \pm 192\%$	$6,200 \pm 190\%$	$6,000 \pm 189\%$	$6,600 \pm 179\%$	$<0.1 \pm 238\%$	$0.1 \pm 231\%$
Wisconsin	$30,300 \pm 35\%$	$47,300 \pm 50\%$	$16,100 \pm 30\%$	$15,700 \pm 30\%$	$65,600 \pm 33\%$	$61,100 \pm 30\%$	$1.9 \pm 46\%$	$3.0\pm58\%$
Central Unit Total	$213,500 \pm 23\%$	$234,\!800\pm20\%$			$369,900 \pm 16\%$	$366,100 \pm 15\%$		
U.S. Total	$302,600 \pm 18\%$	$296,300 \pm 17\%$			$522,200 \pm 13\%$	$501,500 \pm 12\%$		

Table 17. Preliminary estimates of snipe harvest and hunter activity during the 2003 and 2004 hunting seasons.

-	Snipe H	arvest	Active H	lunters	Snipe Day	s Afield	Seasonal Harvest Per Hunter	
State / Flyway	2003	2004	2003	2004	2003	2004	2003	2004
Connecticut	$100 \pm 127\%$	<50 ± 166%	$300 \pm 90\%$	<50 ± 166%	$1,000 \pm 101\%$	<50 ± 166%	$0.4 \pm 156\%$	$3.0 \pm 235\%$
Delaware	0	0	0	0	0	0	0	0
Florida	$17,600 \pm 54\%$	$22,600 \pm 52\%$	$4,100 \pm 57\%$	$2,100 \pm 75\%$	$8,300 \pm 52\%$	$5,800 \pm 49\%$	$4.3 \pm 79\%$	$10.8 \pm 91\%$
Georgia	0	$2,300 \pm 142\%$	0	$200 \pm 111\%$	0	$700 \pm 153\%$	0	$14.7 \pm 180\%$
Maine	$9,300 \pm 196\%$	$100 \pm 191\%$	$900 \pm 196\%$	$<50 \pm 191\%$	$3,700 \pm 196\%$	$100 \pm 191\%$	$10.0 \pm 277\%$	$6.0 \pm 270\%$
Maryland	$<50 \pm 185\%$	$500 \pm 172\%$	$400\pm188\%$	$400 \pm 192\%$	$500 \pm 175\%$	$1,700 \pm 193\%$	$0.1 \pm 264\%$	$1.1 \pm 258\%$
Massachusetts	$100 \pm 81\%$	$100 \pm 112\%$	$<50 \pm 60\%$	$100 \pm 161\%$	$100 \pm 70\%$	$200 \pm 120\%$	$4.5 \pm 101\%$	$1.6 \pm 196\%$
New Hampshire	$200 \pm 195\%$	$<50 \pm 174\%$	$100 \pm 173\%$	$<50 \pm 73\%$	$100 \pm 161\%$	$100 \pm 86\%$	$1.8 \pm 260\%$	$0.4 \pm 189\%$
New Jersey	$300 \pm 140\%$	$2,300 \pm 187\%$	$200 \pm 122\%$	$100 \pm 172\%$	$400 \pm 81\%$	$200 \pm 113\%$	$1.4 \pm 186\%$	$18.3 \pm 254\%$
New York	$<50 \pm 138\%$	$100 \pm 133\%$	$400 \pm 184\%$	$400 \pm 155\%$	$1,000 \pm 192\%$	$1,500 \pm 133\%$	$0.1 \pm 230\%$	$0.2 \pm 205\%$
North Carolina	$200 \pm 155\%$	$6,800 \pm 196\%$	<50 ± 130%	$300 \pm 196\%$	$100 \pm 130\%$	$2,600 \pm 196\%$	$5.0 \pm 202\%$	$26.0 \pm 277\%$
Pennsylvania	$<50 \pm 129\%$	$100 \pm 192\%$	$<50 \pm 105\%$	$100 \pm 109\%$	$100 \pm 124\%$	$400 \pm 138\%$	$0.7 \pm 166\%$	$1.0 \pm 221\%$
Rhode Island	0	$<50 \pm 178\%$	0	$100 \pm 153\%$	0	$200 \pm 173\%$	0	$0.5 \pm 235\%$
South Carolina	$6,900 \pm 116\%$	$9,800 \pm 78\%$	$1,900 \pm 94\%$	$3,100 \pm 70\%$	$2,800 \pm 107\%$	$5,000 \pm 75\%$	$3.7 \pm 150\%$	$3.2 \pm 105\%$
Vermont	$100 \pm 194\%$	<50 ± 122%	$100 \pm 137\%$	<50 ± 122%	$100 \pm 137\%$	<50 ± 122%	$0.5 \pm 238\%$	$2.0 \pm 173\%$
Virginia	$<50 \pm 188\%$	$800 \pm 160\%$	$600 \pm 182\%$	$1,400 \pm 130\%$	$3,100 \pm 193\%$	$1,700 \pm 115\%$	$< 0.1 \pm 262\%$	$0.6 \pm 206\%$
West Virginia	$100 \pm 158\%$	$<50 \pm 153\%$	$100 \pm 176\%$	$<50 \pm 87\%$	$100 \pm 140\%$	$<50 \pm 112\%$	$1.1 \pm 237\%$	$4.0 \pm 176\%$
Atlantic Flyway Total	$35,000 \pm 63\%$	$45,700 \pm 44\%$			$21,400 \pm 52\%$	$20,300 \pm 41\%$		
Alabama	$900\pm148\%$	$1,200 \pm 161\%$	<50 ± 132%	$1,000 \pm 194\%$	$100\pm145\%$	$2,000 \pm 187\%$	$38.0\pm198\%$	$1.2 \pm 252\%$
Arkansas	0	$3,200 \pm 188\%$	0	$100 \pm 137\%$	0	$500 \pm 176\%$	0	$29.5 \pm 232\%$
Illinois	$100 \pm 112\%$	$700 \pm 61\%$	$100 \pm 73\%$	$100 \pm 42\%$	$100 \pm 89\%$	$400 \pm 56\%$	$2.0 \pm 134\%$	$6.1 \pm 74\%$
Indiana	$300 \pm 69\%$	$100 \pm 91\%$	$100 \pm 42\%$	$100 \pm 54\%$	$400 \pm 88\%$	$200 \pm 60\%$	$2.8 \pm 81\%$	$1.9 \pm 106\%$
Iowa	$300 \pm 103\%$	$300 \pm 116\%$	$100 \pm 68\%$	$100 \pm 73\%$	$200 \pm 83\%$	$200 \pm 107\%$	$3.6 \pm 124\%$	$4.8 \pm 137\%$
Kentucky	0	$500 \pm 93\%$	0	$100 \pm 80\%$	0	$300 \pm 92\%$	0	$5.8 \pm 122\%$
Louisiana	$9,200 \pm 120\%$	$10,000 \pm 86\%$	$700\pm79\%$	$900 \pm 72\%$	$2,700 \pm 102\%$	$3,100 \pm 83\%$	$13.3 \pm 144\%$	$11.1 \pm 112\%$
Michigan	$800 \pm 196\%$	$1,000 \pm 145\%$	$1,900 \pm 125\%$	$1,400 \pm 122\%$	$3,800 \pm 140\%$	$9,000 \pm 136\%$	$0.4 \pm 232\%$	$0.7 \pm 189\%$
Minnesota	$1,200 \pm 66\%$	$6,300 \pm 100\%$	$300 \pm 49\%$	$3,800 \pm 81\%$	$1,500 \pm 75\%$	$6,900 \pm 70\%$	$4.0 \pm 82\%$	$1.6 \pm 129\%$
Mississippi	$100 \pm 138\%$	$2,500 \pm 138\%$	$500 \pm 188\%$	$1,000 \pm 136\%$	$600 \pm 160\%$	$4,500 \pm 145\%$	$0.1 \pm 233\%$	$2.5 \pm 194\%$
Missouri	$200 \pm 122\%$	$200 \pm 129\%$	$100 \pm 83\%$	$100 \pm 109\%$	$200 \pm 94\%$	$100 \pm 126\%$	$2.0 \pm 148\%$	$3.3 \pm 169\%$
Ohio	$100 \pm 195\%$	$2,100 \pm 183\%$	$100 \pm 195\%$	$1,100 \pm 172\%$	$100 \pm 195\%$	$6,100 \pm 185\%$	$1.0 \pm 275\%$	$1.9 \pm 251\%$
Tennessee	0	$400 \pm 195\%$	0	$100\pm195\%$	0	$100\pm195\%$	0	$5.0 \pm 275\%$
Wisconsin	$7,100 \pm 164\%$	$4,400 \pm 126\%$	$2,400 \pm 134\%$	$1,600 \pm 163\%$	$2,600 \pm 126\%$	$4,100 \pm 130\%$	$3.0 \pm 211\%$	$2.7 \pm 206\%$
Mississippi Flyway Total	$20,200 \pm 80\%$	$32,900 \pm 44\%$			$12,200 \pm 57\%$	$37,600 \pm 53\%$		

Table 17. Preliminary estimates of snipe harvest and hunter activity during the 2003 and 2004 hunting seasons.

	Snipe F	Harvest	Active H	Iunters	Snipe Day	s Afield	Seasonal Harves	t Per Hunter
State / Flyway	2003	2004	2003	2004	2003	2004	2003	2004
Colorado	$1,000 \pm 108\%$	0	$300 \pm 86\%$	$100 \pm 194\%$	$600 \pm 98\%$	$200 \pm 194\%$	$3.6 \pm 138\%$	0
Kansas	0	$200 \pm 121\%$	$<50 \pm 185\%$	$<50 \pm 90\%$	<50 ± 185%	$200 \pm 106\%$	0	$4.3 \pm 151\%$
Nebraska	$500 \pm 81\%$	$300 \pm 51\%$	$400 \pm 173\%$	$<50 \pm 42\%$	$500 \pm 133\%$	$200 \pm 54\%$	$1.2 \pm 191\%$	$5.2 \pm 66\%$
New Mexico	$1,800 \pm 190\%$	$<50 \pm 137\%$	$300 \pm 187\%$	$300 \pm 189\%$	$700 \pm 161\%$	$700 \pm 182\%$	$5.9 \pm 267\%$	$0.1 \pm 233\%$
North Dakota	$200 \pm 74\%$	$<50 \pm 110\%$	$500 \pm 175\%$	$<50 \pm 78\%$	$1,900 \pm 184\%$	$100 \pm 86\%$	$0.4 \pm 190\%$	$1.4 \pm 135\%$
Oklahoma	0	$300 \pm 80\%$	0	$100 \pm 62\%$	0	$300 \pm 76\%$	0	$3.1 \pm 102\%$
South Dakota	$1,000 \pm 183\%$	$900 \pm 169\%$	$500 \pm 187\%$	$400 \pm 171\%$	$500 \pm 175\%$	$500 \pm 145\%$	$2.0 \pm 262\%$	$2.0 \pm 241\%$
Texas	$200 \pm 193\%$	$3,900 \pm 80\%$	$7,800 \pm 112\%$	$6,100 \pm 131\%$	$39,200 \pm 158\%$	$7,700 \pm 105\%$	$<0.1 \pm 223\%$	$0.7 \pm 154\%$
Wyoming	$800 \pm 143\%$	$400 \pm 68\%$	$200 \pm 92\%$	$300 \pm 74\%$	$400 \pm 92\%$	$500 \pm 66\%$	$3.8 \pm 170\%$	$1.4 \pm 101\%$
Central Flyway Total	$5,500 \pm 77\%$	$6,100 \pm 59\%$			$43,\!900 \pm 142\%$	$10,\!300 \pm 80\%$		
Arizona	$900 \pm 195\%$	0	$900 \pm 195\%$	0	$1,900 \pm 193\%$	0	$1.0 \pm 275\%$	0
California	$6,600 \pm 103\%$	$11,000 \pm 116\%$	$700\pm72\%$	$3,900 \pm 95\%$	$2,100 \pm 82\%$	$9,800 \pm 92\%$	$9.9 \pm 125\%$	$2.8 \pm 150\%$
Idaho	$2,400 \pm 188\%$	$600 \pm 150\%$	$800 \pm 130\%$	$200 \pm 78\%$	$5,900 \pm 136\%$	$700 \pm 106\%$	$2.9 \pm 229\%$	$3.3 \pm 169\%$
Montana	$400 \pm 106\%$	$900 \pm 107\%$	$100 \pm 70\%$	$500 \pm 171\%$	$100 \pm 79\%$	$900 \pm 167\%$	$7.7 \pm 127\%$	$1.9 \pm 202\%$
Nevada	$100 \pm 161\%$	$<50 \pm 83\%$	$<50 \pm 115\%$	$<50 \pm 69\%$	$100 \pm 145\%$	$<50 \pm 80\%$	$20.0 \pm 198\%$	$2.2 \pm 108\%$
Oregon	$900 \pm 80\%$	$900 \pm 92\%$	$900 \pm 107\%$	$700 \pm 114\%$	$2,400 \pm 108\%$	$2,100 \pm 83\%$	$0.9 \pm 133\%$	$1.3 \pm 147\%$
Utah	0	$700 \pm 129\%$	$400 \pm 196\%$	$600 \pm 135\%$	$400 \pm 196\%$	$900 \pm 108\%$	0	$1.1 \pm 186\%$
Washington	$300 \pm 88\%$	$4,100 \pm 123\%$	$500 \pm 158\%$	$1,300 \pm 100\%$	$1,400 \pm 153\%$	$4,400 \pm 113\%$	$0.8 \pm 181\%$	$3.1 \pm 159\%$
Pacific Flyway Total	$11,700 \pm 72\%$	$18,100 \pm 76\%$			$14,300 \pm 67\%$	$18,900 \pm 56\%$		
Alaska	$1,400 \pm 95\%$	$600 \pm 64\%$	$200\pm36\%$	$200\pm38\%$	$700 \pm 52\%$	$1,000 \pm 69\%$	$5.9\pm102\%$	$3.4\pm75\%$
U.S. Total	$73,800 \pm 39\%$	$103,300 \pm 28\%$			$92,400 \pm 70\%$	$88,000 \pm 29\%$		

Table 18. Preliminary estimates of coot harvest and hunter activity during the 2003 and 2004 hunting seasons.

	Coot I		Active H		Coot Day		Seasonal Harves	t Per Hunter
State / Flyway	2003	2004	2003	2004	2003	2004	2003	2004
Connecticut	$100 \pm 176\%$	<50 ± 121%	$200 \pm 125\%$	<50 ± 114%	$1,200 \pm 166\%$	<50 ± 121%	$0.6 \pm 216\%$	$1.5 \pm 166\%$
Delaware	$<50 \pm 170\%$	0	$100 \pm 189\%$	0	$100 \pm 189\%$	0	$< 0.1 \pm 254\%$	0
Florida	$5,700 \pm 178\%$	$2,400 \pm 75\%$	$800 \pm 134\%$	$800 \pm 131\%$	$2,800 \pm 168\%$	$2,400 \pm 93\%$	$6.9 \pm 223\%$	$2.9 \pm 151\%$
Georgia	0	$1,100 \pm 196\%$	0	$1,100 \pm 196\%$	0	$1,100 \pm 196\%$	0	$1.0 \pm 277\%$
Maine	0	$400 \pm 152\%$	0	<50 ± 135%	0	$200 \pm 135\%$	0	$10.5 \pm 203\%$
Maryland	$500 \pm 178\%$	$100\pm108\%$	$400\pm188\%$	$<50 \pm 105\%$	$500 \pm 178\%$	$<50 \pm 110\%$	$1.1 \pm 259\%$	$2.3 \pm 151\%$
Massachusetts	$<50 \pm 86\%$	$100 \pm 86\%$	$100 \pm 156\%$	$<50 \pm 56\%$	$200 \pm 145\%$	$100 \pm 81\%$	$0.5 \pm 178\%$	$4.4\pm102\%$
New Hampshire	$<50 \pm 176\%$	0	$<50 \pm 122\%$	0	$<50 \pm 157\%$	0	$1.0 \pm 214\%$	0
New Jersey	$1,000 \pm 185\%$	$100 \pm 187\%$	$100 \pm 155\%$	$100\pm179\%$	$500 \pm 116\%$	$400\pm172\%$	$8.4 \pm 241\%$	$1.0 \pm 258\%$
New York	$100\pm123\%$	$500 \pm 83\%$	$100 \pm 55\%$	$100 \pm 67\%$	$400 \pm 80\%$	$1,100 \pm 118\%$	$1.0 \pm 135\%$	$5.3 \pm 107\%$
North Carolina	$200 \pm 130\%$	$3,100 \pm 196\%$	$<50 \pm 130\%$	$300 \pm 196\%$	$100\pm138\%$	$1,300 \pm 196\%$	$4.0 \pm 184\%$	$12.0 \pm 277\%$
Pennsylvania	$100 \pm 169\%$	$400 \pm 156\%$	$600 \pm 188\%$	$100\pm83\%$	$7,100 \pm 192\%$	$1,100 \pm 98\%$	$0.2 \pm 253\%$	$3.0 \pm 176\%$
Rhode Island	<50 ± 186%	$500 \pm 190\%$	$<50 \pm 186\%$	$100 \pm 129\%$	$100\pm186\%$	$1,000 \pm 181\%$	$1.0 \pm 264\%$	$3.9 \pm 229\%$
South Carolina	$4,500 \pm 161\%$	$3,900 \pm 135\%$	$1,300 \pm 112\%$	$1,700 \pm 96\%$	$1,800 \pm 119\%$	$4,800 \pm 114\%$	$3.3 \pm 197\%$	$2.3 \pm 165\%$
Vermont	$<50 \pm 174\%$	$<50 \pm 178\%$	$<50 \pm 174\%$	$<50 \pm 178\%$	$<50 \pm 174\%$	$<50 \pm 178\%$	$2.0 \pm 246\%$	$1.0 \pm 252\%$
Virginia	$600 \pm 166\%$	$400 \pm 166\%$	$500 \pm 186\%$	$100\pm109\%$	$800 \pm 138\%$	$700 \pm 110\%$	$1.1 \pm 249\%$	$7.3 \pm 199\%$
West Virginia	0	$<50 \pm 153\%$	$<50 \pm 107\%$	$<50 \pm 153\%$	$100\pm152\%$	$<50 \pm 153\%$	0	$3.0 \pm 216\%$
Atlantic Flyway Total	$12,800 \pm 99\%$	$13,100 \pm 66\%$			$15,800 \pm 94\%$	$14,000 \pm 52\%$		
Alabama	$100\pm159\%$	$4,800 \pm 161\%$	$<50 \pm 92\%$	$1,900 \pm 138\%$	$200\pm153\%$	$8,600 \pm 145\%$	$3.0\pm184\%$	$2.5\pm212\%$
Arkansas	0		0	$100 \pm 137\%$	0	$200 \pm 144\%$	0	$1.5 \pm 237\%$
Illinois	$400 \pm 116\%$	$400 \pm 89\%$	$<50 \pm 91\%$	$100 \pm 58\%$	$300 \pm 136\%$	$300 \pm 95\%$	$12.3 \pm 147\%$	$6.0 \pm 106\%$
Indiana	$800 \pm 114\%$	$100 \pm 109\%$	$100 \pm 54\%$	$100 \pm 57\%$	$400 \pm 93\%$	$200 \pm 82\%$	$13.1 \pm 126\%$	$2.1 \pm 123\%$
Iowa	$100 \pm 126\%$	$800 \pm 114\%$	$800 \pm 128\%$	$100 \pm 81\%$	$1,400 \pm 118\%$	$400 \pm 86\%$	$0.1 \pm 180\%$	$13.6 \pm 140\%$
Kentucky	$200 \pm 178\%$	$5,600 \pm 72\%$	$800 \pm 188\%$	$1,200 \pm 165\%$	$900 \pm 165\%$	$2,200 \pm 97\%$	$0.3 \pm 258\%$	$4.8 \pm 180\%$
Louisiana	$46,500 \pm 79\%$	$104,000 \pm 135\%$	$2,600 \pm 96\%$	$6,000 \pm 77\%$	$8,700 \pm 99\%$	$43,100 \pm 112\%$	$18.0 \pm 124\%$	$17.4 \pm 155\%$
Michigan	0	$100 \pm 195\%$	$1,800 \pm 131\%$	$100 \pm 195\%$	$5,200 \pm 163\%$	$100 \pm 195\%$	0	$1.0 \pm 276\%$
Minnesota	$3,200 \pm 100\%$	$4,500 \pm 65\%$	$1,600 \pm 122\%$	$2,500 \pm 99\%$	$7,400 \pm 140\%$	$6,000 \pm 101\%$	$1.9 \pm 158\%$	$1.8 \pm 118\%$
Mississippi	$300 \pm 142\%$	$1,600 \pm 180\%$	$<50 \pm 131\%$	$1,100 \pm 131\%$	$100 \pm 168\%$	$2,500 \pm 138\%$	$15.5 \pm 193\%$	$1.6 \pm 222\%$
Missouri	0	$800 \pm 136\%$	$800 \pm 135\%$	$500 \pm 173\%$	$1,200 \pm 144\%$	$600 \pm 162\%$	0	$1.4 \pm 220\%$
Ohio	0	$1,000 \pm 196\%$	0	$1,000 \pm 196\%$	0	$5,700 \pm 196\%$	0	$1.0 \pm 277\%$
Tennessee	0	$100\pm195\%$	0	$100\pm195\%$	0	$1,100 \pm 195\%$	0	$2.0\pm275\%$
Wisconsin	$3,000 \pm 101\%$	$1,600 \pm 118\%$	$2,600 \pm 124\%$	$300\pm76\%$	$6,800 \pm 121\%$	$1,200 \pm 114\%$	$1.2 \pm 160\%$	$6.0 \pm 141\%$
Mississippi Flyway Total	$54,800 \pm 68\%$	$125,\!600 \pm 112\%$			$32,600 \pm 56\%$	$72,300 \pm 71\%$		

Table 18. Preliminary estimates of coot harvest and hunter activity during the 2003 and 2004 hunting seasons.

	Coot H	Iarvest	Active H	Iunters	Coot Days Afield		Seasonal Harvest Per Hunter	
State / Flyway	2003	2004	2003	2004	2003	2004	2003	2004
Colorado	800 ± 182%	200 ± 144%	$400 \pm 171\%$	500 ± 152%	$1,000 \pm 142\%$	$600 \pm 133\%$	$1.9 \pm 250\%$	$0.4 \pm 209\%$
Kansas	0	$100 \pm 187\%$	0	<50 ± 187%	0	<50 ± 187%	0	$11.0 \pm 265\%$
Nebraska	$200 \pm 113\%$	$2,400 \pm 188\%$	$<50 \pm 71\%$	$400 \pm 187\%$	$100 \pm 85\%$	$1,200 \pm 183\%$	$10.6 \pm 133\%$	$5.9 \pm 265\%$
New Mexico	$100 \pm 114\%$	$3,800 \pm 195\%$	$<50 \pm 57\%$	$600 \pm 136\%$	$200 \pm 70\%$	$1,300 \pm 134\%$	$3.0 \pm 128\%$	$6.0 \pm 238\%$
North Dakota	$5,000 \pm 157\%$	$100 \pm 86\%$	$1,800 \pm 94\%$	$<50 \pm 65\%$	$5,900 \pm 104\%$	$100 \pm 83\%$	$2.8 \pm 183\%$	$2.4 \pm 108\%$
Oklahoma	0	$1,200 \pm 87\%$	0	$400 \pm 156\%$	0	$900 \pm 96\%$	0	$3.0 \pm 178\%$
South Dakota	$100 \pm 139\%$	$9,700 \pm 195\%$	$500 \pm 190\%$	$400 \pm 181\%$	$1,100 \pm 175\%$	$800 \pm 188\%$	$0.3 \pm 235\%$	$23.2 \pm 266\%$
Texas	0	$2,200 \pm 109\%$	$<50 \pm 193\%$	$200\pm78\%$	$<50 \pm 193\%$	$1,000 \pm 87\%$	0	$13.5 \pm 134\%$
Wyoming	$200 \pm 147\%$	$200 \pm 119\%$	$200 \pm 102\%$	$100 \pm 161\%$	$400 \pm 138\%$	$100 \pm 153\%$	$1.3 \pm 179\%$	$2.9 \pm 200\%$
Central Flyway Total	$6,400 \pm 125\%$	$19,900 \pm 106\%$			$8,600 \pm 76\%$	$6,100 \pm 58\%$		
Arizona	0	$200 \pm 195\%$	$900 \pm 196\%$	$100 \pm 195\%$	$1,800 \pm 196\%$	$600 \pm 195\%$	0	$2.0 \pm 276\%$
California	$3,000 \pm 121\%$	$7,700 \pm 97\%$	$500 \pm 86\%$	$1,600 \pm 136\%$	$2,000 \pm 91\%$	$2,300 \pm 101\%$	$6.2 \pm 148\%$	$4.8 \pm 167\%$
Idaho	$4,700 \pm 193\%$	$800 \pm 107\%$	$400 \pm 178\%$	$600 \pm 139\%$	$2,800 \pm 186\%$	$1,200 \pm 89\%$	$11.1 \pm 262\%$	$1.4 \pm 176\%$
Montana	0	$800 \pm 186\%$	$<50 \pm 185\%$	$400 \pm 192\%$	$<50 \pm 185\%$	$400 \pm 181\%$	0	$2.1 \pm 267\%$
Nevada	$200 \pm 92\%$	$200 \pm 75\%$	$<50 \pm 79\%$	$<50 \pm 43\%$	$<50 \pm 84\%$	$300 \pm 91\%$	$12.0 \pm 122\%$	$5.5 \pm 87\%$
Oregon	$5,500 \pm 181\%$	$600 \pm 105\%$	$500 \pm 140\%$	$500 \pm 149\%$	$1,500 \pm 142\%$	$1,200 \pm 86\%$	$10.8 \pm 228\%$	$1.2 \pm 182\%$
Utah	0	$8,200 \pm 74\%$	0	$1,400 \pm 85\%$	0	$5,000 \pm 76\%$	0	$5.9 \pm 112\%$
Washington	$700 \pm 57\%$	$4,100 \pm 125\%$	$500 \pm 155\%$	$900 \pm 122\%$	$1,500 \pm 147\%$	$2,300 \pm 136\%$	$1.4 \pm 165\%$	$4.7 \pm 175\%$
Pacific Flyway Total	$14,000 \pm 99\%$	$22,700 \pm 49\%$			$9,700 \pm 75\%$	$13,400 \pm 44\%$		
U.S. Total	$88,000 \pm 48\%$	$181,300 \pm 79\%$			$66,600 \pm 38\%$	$105,800 \pm 50\%$		

Table 19. Preliminary estimates of rail harvest and hunter activity during the 2003 and 2004 hunting seasons.

	Rail H	arvest	Active Hunters		Rail Days Afield		Seasonal Harvest Per Hunter	
State / Flyway	2003	2004	2003	2004	2003	2004	2003	2004
Connecticut	900 ± 147%	$100 \pm 157\%$	$300 \pm 93\%$	<50 ± 107%	$1,000 \pm 91\%$	<50 ± 113%	$2.7 \pm 173\%$	$11.5 \pm 190\%$
Delaware	0	0	0	0	0	0	0	0
Florida	$1,200 \pm 177\%$	$4,900 \pm 108\%$	$<50 \pm 134\%$	$600 \pm 142\%$	$100 \pm 162\%$	$5,000 \pm 170\%$	$32.5 \pm 222\%$	$8.2 \pm 179\%$
Georgia	$1,400 \pm 196\%$	0	$1,400 \pm 196\%$	0	$1,400 \pm 196\%$	0	$1.0 \pm 277\%$	0
Maine	$2,800 \pm 196\%$	0	$900 \pm 196\%$	0	$3,700 \pm 196\%$	0	$3.0 \pm 277\%$	0
Maryland	0	$100 \pm 182\%$	$<50 \pm 183\%$	$<50 \pm 182\%$	<50 ± 183%	$<50 \pm 182\%$	0	$20.0 \pm 258\%$
Massachusetts	$100 \pm 111\%$	$100 \pm 105\%$	$<50 \pm 107\%$	$100 \pm 151\%$	<50 ± 113%	$100 \pm 111\%$	$11.0 \pm 154\%$	$0.8 \pm 184\%$
New Jersey	$2,400 \pm 35\%$	$1,600 \pm 47\%$	$300 \pm 118\%$	$100 \pm 27\%$	$600 \pm 63\%$	$300 \pm 38\%$	$8.6 \pm 123\%$	$18.1 \pm 54\%$
New York	0	$<50 \pm 185\%$	0	$<50 \pm 89\%$	0	$200 \pm 112\%$	0	$0.3 \pm 205\%$
North Carolina	0	$1,900 \pm 196\%$	0	$200 \pm 196\%$	0	$700 \pm 196\%$	0	$8.0 \pm 277\%$
Pennsylvania	<50 ± 162%	0	$600 \pm 195\%$	0	$600 \pm 195\%$	0	$<0.1 \pm 254\%$	0
Rhode Island	0	$100 \pm 177\%$	0	$<50 \pm 177\%$	0	$<50 \pm 177\%$	0	$15.0 \pm 250\%$
South Carolina	$2,100 \pm 58\%$	$3,000 \pm 35\%$	$100 \pm 40\%$	$100 \pm 26\%$	$200 \pm 53\%$	$400 \pm 31\%$	$24.1 \pm 70\%$	$22.7 \pm 44\%$
Virginia	$1,300 \pm 82\%$	$4,300 \pm 173\%$	$100 \pm 71\%$	$700 \pm 175\%$	$200 \pm 79\%$	$700 \pm 170\%$	$13.7 \pm 109\%$	$6.1 \pm 245\%$
West Virginia	$100 \pm 132\%$	$100 \pm 194\%$	$100 \pm 177\%$	$100 \pm 194\%$	$100 \pm 133\%$	$100 \pm 194\%$	$1.8 \pm 220\%$	$2.0 \pm 274\%$
Atlantic Flyway Total	$12,200 \pm 56\%$	$16,200 \pm 61\%$			$8,000 \pm 100\%$	$7,500 \pm 116\%$		
Alabama	0	$1,000 \pm 196\%$	0	$1,000 \pm 196\%$	0	$1,000 \pm 196\%$	0	$1.0 \pm 277\%$
Arkansas	0	0	$1,900 \pm 196\%$	0	$3,700 \pm 196\%$	0	0	0
Illinois	0	$2,400 \pm 174\%$	$600 \pm 194\%$	$900 \pm 132\%$	$600 \pm 191\%$	$1,900 \pm 139\%$	0	$2.7 \pm 218\%$
Indiana	$600 \pm 114\%$	$2,200 \pm 129\%$	$700\pm107\%$	$1,000 \pm 95\%$	$1,100 \pm 106\%$	$3,900 \pm 99\%$	$0.8 \pm 157\%$	$2.1 \pm 160\%$
Iowa	$1,500 \pm 141\%$	$<50 \pm 108\%$	$600 \pm 136\%$	$<50 \pm 79\%$	$1,300 \pm 148\%$	$100 \pm 91\%$	$2.5 \pm 195\%$	$1.0 \pm 134\%$
Kentucky	0	0	0	$600 \pm 189\%$	0	$2,500 \pm 194\%$	0	0
Louisiana	$11,900 \pm 170\%$	$21,200 \pm 147\%$	$400 \pm 97\%$	$3,600 \pm 105\%$	$2,400 \pm 128\%$	$10,400 \pm 109\%$	$27.8 \pm 195\%$	$5.9 \pm 180\%$
Michigan	0	0	0	$900 \pm 196\%$	0	$6,100 \pm 196\%$	0	0
Minnesota	$200 \pm 150\%$	$1,900 \pm 138\%$	$100 \pm 94\%$	$1,200 \pm 131\%$	$100 \pm 100\%$	$6,800 \pm 171\%$	$3.3 \pm 177\%$	$1.5 \pm 191\%$
Mississippi	$100 \pm 186\%$	$100\pm188\%$	$<50 \pm 186\%$	$<50 \pm 188\%$	$100 \pm 186\%$	$0 \pm 188\%$	$6.0 \pm 263\%$	$4.0\pm266\%$
Missouri	<50 ± 132%	0	$<50 \pm 107\%$	0	$<50 \pm 107\%$	0	$0.7 \pm 170\%$	0
Ohio	0	0	$100 \pm 195\%$	0	$100 \pm 195\%$	0	0	0
Tennessee	0	0	0	0	0	0	0	0
Wisconsin	0	$2,100 \pm 140\%$	0	$1,300 \pm 188\%$	0	$3,300 \pm 155\%$	0	$1.6 \pm 234\%$
Mississippi Flyway Total	$14,\!300\pm142\%$	$30,900 \pm 103\%$			$9,300 \pm 89\%$	$35,900 \pm 61\%$		
Colorado	$800\pm181\%$	0	$100 \pm 137\%$	$100 \pm 194\%$	$300 \pm 160\%$	$200\pm194\%$	$7.5 \pm 227\%$	0
Kansas	$400 \pm 196\%$	$300\pm105\%$	$400 \pm 196\%$	$< 50 \pm 88\%$	$400 \pm 196\%$	$100 \pm 99\%$	$1.0 \pm 277\%$	$8.0 \pm 137\%$
Nebraska	$1,400 \pm 191\%$	$2,600 \pm 123\%$	$300 \pm 190\%$	$1,000 \pm 112\%$	$900 \pm 187\%$	$2,900 \pm 128\%$	$5.0 \pm 269\%$	$2.7 \pm 166\%$
New Mexico	0	0	$300 \pm 196\%$	$300\pm196\%$	$800 \pm 196\%$	$600 \pm 196\%$	0	0
Oklahoma	$<50 \pm 167\%$	$200 \pm 95\%$	$<50 \pm 167\%$	$<50 \pm 79\%$	$<50 \pm 167\%$	$100\pm86\%$	$1.0 \pm 236\%$	$4.6 \pm 123\%$
Texas	0	$400 \pm 130\%$	0	$5,200 \pm 136\%$	0	$10,400 \pm 136\%$	0	$0.1\pm188\%$
Wyoming	0	<50 ± 153%	0	<50 ± 153%	0	<50 ± 153%	0	$1.0 \pm 216\%$
Central Flyway Total	$2,600 \pm 123\%$	$3,400 \pm 95\%$			$2,300 \pm 104\%$	$14,\!300\pm103\%$		
U.S. Total	$29,100 \pm 74\%$	$50,500 \pm 66\%$			$19,500 \pm 60\%$	$57,700 \pm 48\%$		

Table 20. Preliminary estimates of gallinule harvest and hunter activity during the 2003 and 2004 hunting seasons.

	Gallinule	Harvest	Active H	Active Hunters		ays Afield	Seasonal Harvest Per Hunter	
State / Flyway	2003	2004	2003	2004	2003	2004	2003	2004
Delaware	0	0	0	0	0	0	0	0
Florida	$800 \pm 196\%$	0	$400 \pm 196\%$	$<50 \pm 191\%$	$400 \pm 196\%$	$100\pm191\%$	$2.0\pm277\%$	0
Georgia	0	0	0	0	0	0	0	0
Maine	0	0	0	0	0	0	0	0
New Jersey	<50 ± 162%	$<50 \pm 124\%$	$<50 \pm 92\%$	$<50 \pm 95\%$	$100 \pm 103\%$	$<50 \pm 97\%$	$0.7 \pm 187\%$	$1.0 \pm 156\%$
New York	0	$<50 \pm 185\%$	0	$<50 \pm 104\%$	0	$100 \pm 125\%$	0	$0.3 \pm 212\%$
North Carolina	0	0	0	0	0	0	0	0
Pennsylvania	0	0	0	0	0	0	0	0
Rhode Island	0	0	0	0	0	0	0	0
South Carolina	0	0	$<50 \pm 176\%$	0	<50 ± 176%	0	0	0
Virginia	0	$100 \pm 191\%$	0	<50 ± 191%	0	<50 ± 191%	0	$3.0 \pm 270\%$
West Virginia	0	0	0	0	0	0	0	0
Atlantic Flyway Total	$800\pm194\%$	$100\pm145\%$			$500 \pm 170\%$	$300\pm85\%$		
Alabama	0	0	0	0	0	0	0	0
Arkansas	0	0	0	0	0	0	0	0
Indiana	<50 ± 152%	0	<50 ± 125%	0	$0 \pm 125\%$	0	$3.0 \pm 197\%$	0
Kentucky	0	0	0	0	0	0	0	0
Louisiana	$27,400 \pm 114\%$	$30,500 \pm 132\%$	$900 \pm 68\%$	$4,200 \pm 90\%$	$5,000 \pm 102\%$	$14,400 \pm 99\%$	$32.0 \pm 133\%$	$7.3 \pm 160\%$
Michigan	0	0	0	0	0	0	0	0
Minnesota	<50 ± 190%	$<50 \pm 191\%$	<50 ± 190%	$<50 \pm 135\%$	$<50 \pm 190\%$	$200\pm169\%$	$1.0 \pm 269\%$	$1.0 \pm 234\%$
Mississippi	$300 \pm 186\%$	$<50 \pm 188\%$	$<50 \pm 186\%$	$<50 \pm 188\%$	$100 \pm 186\%$	$<50 \pm 188\%$	$31.0 \pm 263\%$	$1.0 \pm 266\%$
Ohio	$100 \pm 195\%$	0	$100 \pm 195\%$	0	$100 \pm 195\%$	0	$1.0 \pm 275\%$	0
Tennessee	0	0	0	0	0	0	0	0
Wisconsin	0	$900 \pm 194\%$	0	$100\pm194\%$	0	$800\pm194\%$	0	$16.0 \pm 275\%$
Mississippi Flyway Total	$27,\!900 \pm 112\%$	$31,400 \pm 128\%$			$5,200 \pm 98\%$	$15,500 \pm 93\%$		
New Mexico	<50 ± 173%	0	$<50 \pm 173\%$	0	<50 ± 173%	0	$1.0 \pm 244\%$	0
Oklahoma	0	0	0	0	0	0	0	0
Texas	0	$700 \pm 185\%$	0	$100 \pm 136\%$	0	$100\pm138\%$	0	$14.0 \pm 230\%$
Central Flyway Total	<50 ± 173%	$700\pm185\%$			$<50 \pm 173\%$	$100\pm138\%$		
Arizona	0	0	0	0	0	0	0	0
California	0	$1,700 \pm 196\%$	0	$1,700 \pm 138\%$	0	$1,700 \pm 138\%$	0	$1.0 \pm 240\%$
Idaho	0	0	$300 \pm 196\%$	0	$300 \pm 196\%$	0	0	0
Montana	0	0	0	0	0	0	0	0
Nevada	0	0	0	0	0	0	0	0
Pacific Flyway Total	0	$1,700 \pm 196\%$			$300\pm196\%$	$1{,}700 \pm 138\%$		
U.S. Total	$28,700 \pm 109\%$	$33,900 \pm 119\%$			$6,000 \pm 87\%$	$17,700 \pm 83\%$		

Table 21. Preliminary estimates of rail harvest during the 2003 and 2004 hunting seasons. Species-specific estimates were derived from 5-year running averages of species composition estimates from the Migratory Bird Wing Collection Survey.

	Sora	Sora		Virginia		er	King	
Flyway	2003	2004	2003	2004	2003	2004	2003	2004
Atlantic	6,500	7,800	100	200	5,600	8,200	< 50	< 50
Mississippi	13,400	30,200	500	700	0	0	400	0
Central	1,300	1,600	400	500	700	1,000	200	300
U.S. Total	21,200	39,600	1,000	1,400	6,300	9,200	600	300

Appendix A. Individuals who were responsible for getting the HIP sample frame for their state to the FWS.

Stacey Norris and Julie Perry, Alabama Department of Conservation and Natural Resources

Doris Kirchhofer, Alaska Department of Fish and Game

Amber Munig, Arizona Game and Fish Department

Alice Browning, Arkansas Game and Fish Commission

Amanda Palacios and Kim Shepherd, California Department of Fish and Game

Lyn Stevens, Colorado Division of Wildlife

Min Huang, Connecticut Department of Environmental Protection

Carla Cassell-Carter, Delaware Department of Natural Resources and Environmental Control

Debbie Manderfield, Florida Fish and Wildlife Conservation Commission

David Neyhart and Mike Hughes, Georgia Department of Natural Resources

Gary Rasco, Idaho Department of Fish and Game

Don Newton, Illinois Department of Natural Resources

Claire Moser, Indiana Department of Natural Resources

Steve Weaver, Iowa Department of Natural Resources

Vicki Shanley, Kansas Department of Wildlife and Parks

Sherry Kefauver, Kentucky Department of Fish and Wildlife Resources

Janis Landry, Louisiana Department of Wildlife and Fisheries

Bill Swan, Maine Department of Inland Fisheries and Wildlife

Brent Evans, Maryland Department of Natural Resources

Rick Kennedy, Massachusetts Division of Fisheries and Wildlife

Lisa Winters, Michigan Department of Natural Resources

Margaret Dexter, Minnesota Department of Natural Resources

Curtis Thornhill, Mississippi Department of Wildlife, Fisheries and Parks

Tom Kulowiec, Missouri Department of Conservation

Kevin Kauska, Montana Department of Fish, Wildlife and Parks

Kit Hams and Laurie Hookham, Nebraska Game and Parks Commission

Patty Wagner, Nevada Department of Wildlife

Bryan Murray, New Hampshire Fish and Game Department

Verna Gengler, New Jersey Division of Fish and Wildlife

Tim Mitchusson, New Mexico Department of Game and Fish

Art Jacobsen, New York Department of Environmental Conservation

Bobby Dunn, North Carolina Wildlife Resources Commission

Jerry Gulke, North Dakota Game and Fish Department

Cheryl Allen, Ohio Department of Natural Resources

Mike Liddiard, Oklahoma Department of Wildlife Conservation

Valerie Finger, Oregon Department of Fish and Wildlife

Valerie Kazakavage and Terry Heckrote, Pennsylvania Game Commission

Margaret McGrath, Rhode Island Division of Fish and Wildlife Resources

Billy McTeer and Phoebe Carter, South Carolina Department of Natural Resources

Corey Huxoll, South Dakota Game, Fish and Parks Department

Gary Clouse, Tennessee Wildlife Resources Agency

Kevin Kraii, Texas Parks and Wildlife Department

Tom Aldrich, Utah Division of Wildlife Resources

Tom Merrifield, Vermont Fish and Wildlife Department
Bob Ellis, Virginia Department of Game and Inland Fisheries
Jim Rieck, Washington Department of Wildlife
Steve Wilson and Joyce Newcomer, West Virginia Department of Natural Resources
Brian Dhuey, Wisconsin Department of Natural Resources
Roxanne Hudson and Tom Graham, Wyoming Game and Fish Department

#### Appendix B. Participants at the 2005 wingbees.

# Atlantic Flyway Wingbee Patuxent Wildlife Research Center - Laurel, Maryland

## U. S. Fish and Wildlife Service

Steve Barlow Karen Bollinger Ray Brown Allan Dansie Marilyn Eames Carl Ferguson

Carl Ferguson Ronnie Jones Dan Laber Robert Mack

Woody Martin Paul Padding Jay Pape Frank Polyak Bob Raftovich Ken Richkus

Becky Rosamond Eva Savage

Eva Savage Howard Spriggs Dorie Stolley Arthur Straughn

Chris Wicker Helen Woods

# Florida Fish & Wildlife Conservation

#### Comm.

Jamie Feddersen Eddie Harmon

#### Delaware Division of Fish and Wildlife

Tom Whittendale

# Maryland Department of Natural Resources

Patricia Allen Ian Hill Josh Homyack

#### West Virginia Department of Natural

# Resources

Michael Peters

#### New York Department of Environmental

Conservation
Michael Clark
Robin Holevinski

#### Pennsylvania Game Commission

Chad Eyler

#### Volunteers

Malcolm Livingston

Steve Noyes

# Mississippi Flyway Wingbee Southern Illinois University - Carbondale, Illinois

## U.S. Fish and Wildlife Service

Tom Charles Clayton Ferrell Becky Foust Dave Fronczak Calvin Gehri Milton Hubbard Woody Martin

Sara Mason
Pam Mathias
Paul Padding
Ken Richkus
Elisa Royce
Howard Spriggs

Becky Weigt

# Illinois Department of Natural Resources

Tim Krumwiede Richard Whitton

#### Iowa Department of Natural Resources

Dave Nicholson Julie Tobias

#### Arkansas Game & Fish

Jeremy Whiley

# Minnesota Department of Natural Resources

Rob Baden Dave Rave

#### Tennessee Wildlife Resources Agency

Dan Fuqua

#### Missouri Department of Conservation

Rob Vinson

#### Louisiana Department of Wildlife &

#### Fisheries

David Breithaupt
John Hanks

#### Ohio Division of Wildlife

Brett Beatty Ron Carter

#### Kentucky Department of Fish & Wildlife

Glen Bowman

Robert Colvis Scott Ferrell Jack Sloan

Gerold Burnett

Tim Stovall Brett Zalla

#### **Volunteers**

Doug Benning Al Novara

# Central Flyway Wingbee Flint Hills National Wildlife Refuge - Hartford, Kansas

#### U.S. Fish and Wildlife Service

Lyle Hancock Shane Kasson

Lisa Kennedy

Kammie Kruse Chris Leeser Woody Martin Paul Padding Ray Portwood

Ken Richkus Clay Ronish Jeffrey Sanchez

Jeffrey Sanchez John Solberg Howard Spriggs Phil Thorpe Dean Wyckoff

## Kansas Department of Wildlife & Parks

Wade Abbott

Sam Allreid

Eric Deneault

Helen Hands

Matt Hanvey

Marvin Kraft

Jerry Ney

Brent Theede

#### Nebraska Game & Parks Commission

Jeffrey Jones

Nick Lyman

Sean McKeehan

Randy Stutheit

#### Oklahoma Dept of Wildlife Conservation

Jeff Neal

Mike O'Meilia

Kelvin Schoonover

#### South Dakota Game, Fish & Parks Dept.

Mark Grovijahn

Will Morlock

Spencer Vaa

#### Texas Parks and Wildlife Department

Bill Johnson

Corey Mason

#### New Mexico Department of Game & Fish

Tim Mitchusson

#### Volunteers

Rick Warhurst

#### North Dakota Game & Fish Department

Mike Johnson Chris Knutson Mike Szymanski Jeremy Wentz

#### Wyoming Game & Fish Department

Larry Roberts

# Pacific Flyway Wingbee Coleman National Fish Hatchery - Anderson, California

#### U.S. Fish and Wildlife Service

Anthony Arendt

John Beckstrand

Chris Dau Marty Drut

Jacqueline Ferrier

Eric Fozier

Bill Henry

Jennifer Isola

Shannon Ludwig

Woody Martin

Joyce Moore

Paul Padding

Ted Rentmeister

Ken Richkus

**Howard Spriggs** 

## California Department of Fish & Game

Pete Figura

Greg Gerstenberg

Scott Hill

Richard Shinn

Melanie Weaver

Dan Yparraguirre

## Idaho Department of Fish and Game

Carrie Chalcraft

Jeffrey Knetter

#### Oregon Department of Fish & Wildlife

**Brad Bales** 

Mikal Cline

Tom Thornton

## Washington Department of Fish and Wildlife

Ron Friesz

Matt Monda

#### Nevada Department of Wildlife

Kyle Neill

#### **Volunteers**

Rich Finger

Shaun Oldenburger

Norman Saake

Jeremy Kwolek

James Laughlin