

2003 National Public Water Systems Compliance Report

2003 National Public Water Systems Compliance Report 2003 National Public Water Systems Compliance Report 2003 National Public Water Systems Compliance Report 2003 National Public Water Systems Compliance Report 2003 National Public Water Systems Compliance Report 2003 National Public Water Systems Compliance Report 2003 National Public Water Systems 2003 National Public Water Systems Compliance Report 2003 National Public Water Systems Compliance Repo

Office of Enforcement and Compliance Assurance (2201A) Washington, DC 20460

EPA 305-R-05-002 September 2005

National Summary of Public Water Systems Compliance in 2003 Introduction Findings What is EPA Doing to Improve Data Quality?9 TCR Violations National Summary of Compliance for Public Water Systems in Indian Country in 2003 Data Quality Conclusions and Recommendations

Appendix A

Glossary of Terms
Appendix B
Summaries of State Annual Compliance Reports
Appendix C
Map of Indian Lands
List of Tables
Table A–1: Significant Monitoring Violations for Annual State Public Water System ReportsA–4
Table A–2: Summary of Drinking Water Regulations for Public Water Systems During 2003
Table B–1: Summary of Elements Reported by StatesB–5

National Summary of Public Water Systems Compliance in 2003

INTRODUCTION

The National Public Water Systems Compliance Report for 2003 describes how the Environmental Protection Agency (EPA) and its state and tribal partners are meeting the goal of ensuring that Americans receive safe drinking water from public water systems.

Some of the ways that EPA measures attaining this goal is to track the number of public water systems that may not be meeting health-based drinking water standards, or monitoring and reporting requirements.

In 2003 94% of America's public water systems reported no violations of a health-based drinking water standard.

Public Water Systems

A Public Water System (PWS) is a system that provides water for human consumption, if such system has at least 15 service connections or regularly serves at least 25 individuals at least 60 days out of the year. A public water system can be one of three types:

- Community Systems (CWS) serve at least 15 service connections (which may include factories, schools, or places of housing that are on the same distribution system as residences) used by year-round residences or regularly serve at least 25 year-round residents.
- Non-transient Non-community Systems
 (NTNCWS) serve at least 25 of the same
 persons over six months per year not at their
 residence (e.g., schools or factories that have
 their own water source).
- Transient Non-community Systems (TNCWS) serve at least 25 persons (but not the same 25) over six months per year not at their residence (e.g., campgrounds or highway rest stops that have their own water source).

EPA prepares a National Public Water Systems Compliance Report for every calendar year. This report uses calendar year, which is from January through December, while other reports or databases may use the fiscal year which is from October through September. The report is an annual summary of reported violations at the nation's public water systems. This report also discusses the data we use to measure our success and the progress we are making in our efforts to increase data reliability and completeness. The report also summarizes and evaluates annual reports prepared by the states. ¹

The first part of this report provides a national picture of the public water system compliance using data from the Safe Drinking Water Information System/Federal Version (SDWIS). SDWIS is the national database where states and tribes with primacy report annually to EPA violations of the maximum contaminant levels, treatment techniques, significant monitoring and reporting, significant consumer notification, variance and/or exemptions. EPA aggregates these reported violations at all public water systems in states, commonwealths, territories and in Indian country to present a national summary of violations, and then presents summaries of significant monitoring and reporting violations, significant public notification violations, and violations of health-based standards at the different kinds of public water systems.

The second part of this report presents information on public water systems in Indian country.

A glossary of terms used in this report appears in Appendix A.

Summaries and evaluations of completeness of the states' annual public water systems reports for 2003 are presented in Appendix B.

¹ The term "state" includes 57 states, commonwealths, and territories that have been approved to implement the drinking water program within their jurisdiction. It also includes the Navajo Nation, which received EPA approval to implement its drinking water program on December 6, 2000. Federal approval to implement the drinking water program is called primary enforcement authority, or "primacy." During calendar year 2003, EPA directly implemented the drinking water program in Wyoming, the District of Columbia, and throughout most of Indian country other than the Navajo Nation. EPA is responsible for reporting violations in areas where the Agency directly implements the program.

How Does The Public Find Out If Its Drinking Water Is Safe?

Information Sent to Customers:

Consumer Confidence Report —

(http://www.epa.gov/safewater/ccr/pdfs/quickrefguide ccr.pdf) Every community water system is required to produce a yearly report identifying the contaminants detected in its water and the risks of exposure to those contaminants. The annual water quality report or consumer confidence report (CCR) provides customers with a more complete picture of drinking water quality and systems operations. The annual CCR tells customers what is in their water, where it comes from, and where they can obtain additional information. Large systems are required to mail their customers the report. While medium systems and small systems are required to produce the report, these systems may obtain a waiver from the mailing requirement. Very small systems are only required to print the report in the local newspaper.

Public Notification Rule — (http://www.epa.gov/safewater/pws/pn/rulefact.html) Public water systems must notify their customers if there has been a violation of drinking water standards. Public notification is intended to ensure that consumers will always know if there is a problem with their drinking water. Public water systems must notify the people who drink their water if the level of a contaminant in the water exceeds EPA, State, or tribal drinking water regulations, if there is a waterborne disease outbreak or any other situation that may pose a risk to the public health, if the water system fails to test its water as required, or if the system has a variance or exemption from the

regulations. Depending on the severity of the situation, water suppliers have 24 hours to one year to notify their customers. Public notification is provided in addition to the CCR.

Information on the Internet:

Safewater Web Site (http://www.epa.gov/safewater) — Provides information on the Safe Drinking Water Act, individual water systems, contaminants that may be in drinking water, and what individuals can do to help protect sources of their drinking water.

Additional Information:

Call the Community Water System — Billing statements should provide a number to call with questions.

State Public Water Systems Compliance Report — Each state's annual report discusses the violations at its public water systems. Most state reports include a list of violating facilities.

National Public Water Systems Compliance Report (this report) — Summarizes all reported violations at America's public water systems.

Safe Drinking Water Hotline (1-800-426-4791) — Answers questions about drinking water, lets callers order documents from EPA, and can refer callers to EPA experts if they need more information.

Envirofacts Web Site (http://www.epa.gov/enviro) — Allows the public to access EPA databases containing information on environmental activities that may affect air, water, and land anywhere in the United States.

WHAT INFORMATION IS IN THIS REPORT?

This report uses information from SDWIS/FED, the national database where EPA records information that the states are required to report about their public water systems. For the national public water system compliance reports, EPA examines SDWIS/FED records of violations of primary drinking water regulations that specify: 1) the maximum permissible level of a contaminant in water that is delivered to any user of a public water system (Maximum Contaminant Level or MCL); 2) techniques for treating water to make it safe; 3) monitoring and

reporting requirements (how and when water must be tested and the results reported); and 4) significant user notification violations.²

 While SDWIS/FED collects information on monitoring and reporting violations, only "significant" monitoring and reporting violations are counted in this report. A "significant" monitoring and reporting violation occurs, with rare exceptions, when no samples are taken or no results are reported during a compliance period. Table A-1 provides a more detailed description of significant monitoring violations for the different rules.

² This report tabulates only "significant" monitoring and reporting and notification (e.g., CCR) violations. Table A–1 presents descriptions of significant monitoring violations for the different drinking water regulations.

- A significant user notification violation occurs when a community water system completely failed to provide to its users a required report. Significant user notification violations include violations of the Consumer Confidence Report Regulation and violations of the Public Notification Regulations.
- The information provided in the Consumer Confidence Report (CCR) will supplement public notification that water systems must provide to their customers upon discovering any violation of a contaminant standard. The CCR should not be the primary notification of potential health risk posed by drinking water, but will provide customers with a snapshot of the quality of their drinking water supply.
- Public notification helps to ensure that consumers receive timely information about problems with their drinking water. These public notification requirements have always been a part of the Safe Drinking Water Act.

EPA routinely evaluates state programs by conducting data verification audits and triennial national summary evaluations. These triennial reviews revealed that only 65% of the apparent MCL violations and 23% of the apparent monitoring and reporting violations had been reported to SDWIS/FED (although what percent of the unreported monitoring and reporting violations are significant violations is unknown). Since the reviews, EPA and its state partners have worked towards the identification and resolution of any problems that may have produced data discrepancies in the past, and to prevent the occurrence of future problems.

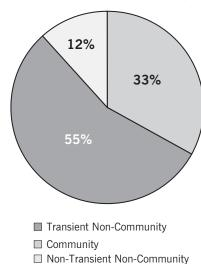
More discussions of data quality concerns, triennial reviews, and EPA's recommendations appear later in this report.

FINDINGS

Public Water System Sizes and Types

In 2003, 161,015 public water systems together served over 308 million users. The actual number of individuals served was smaller, because millions of Americans drank water from, and were counted as users by, more than one public water system during the course of the year.

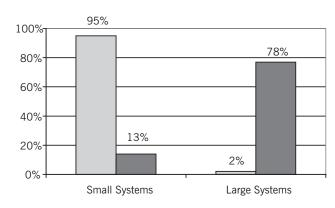
Percentage of Systems by Type



- 53,312 community water systems served more than 273 million people in their primary residences.
- 19,575 non-transient non-community systems (schools, factories) served over
 6 million people in places they frequented.
- 88,128 transient non-community systems (campgrounds, highway rest stops) served a constantly changing user base of over 28 million people.

Most public water systems were small, but large systems served a majority of the people who drank water from a public water system.

Size vs. Users Served³



☐ Percentage of Systems ☐ Percentage of Users Served

• 95% of America's public water systems (including nearly all of the transient non-community systems) served 3,300 or fewer users. Together, these 152,205 small systems provided service to only 13% of all users.

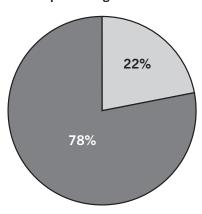
Because approximately 3% of public water systems are "medium" in size, i.e., serve between 3,301 and 10,000 users, and because approximately 9% of the population is served by them, this report omits a separate discussion of "medium" systems.

2% of America's public water systems served more than 10,000 users. Together, these 3,920 large systems provided service to 78% of all users.

Overall Compliance Picture

Most Americans received drinking water from public water systems that recorded no significant violations in 2003.

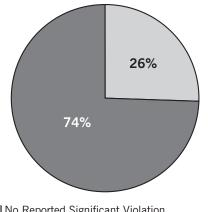
Users Served by PWS Without Reported Significant Violations



- Users Served by PWS without Reported Significant Violations
- Users Served by PWS with Reported Significant Violations

For 74% of the public water systems in America, there was no report of a health-based violation nor were there reports of significant monitoring and reporting violations. The primacy states reported either a health-based violation, a significant monitoring and reporting violation, or a significant CCR violation at 42,107 public water systems in 2003.

PWS with Reported Significant Violations



- No Reported Significant Violation
- Reported Significant Violation of Some Kind
- 78% of the population served by public water systems received drinking water from a system that reported no violations of a health-based standard, was not cited for a significant violation of a monitoring and reporting requirement, and issued a consumer confidence report, if required.
- There were 9,937 reported violations of the CCR Rule in 2003.

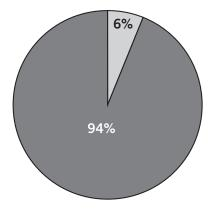
One violation of a variance or exemption was reported to SDWIS/FED during 2003.

Under Federal law, states can grant variances or exemptions to public water systems in limited circumstances allowing them to install alternative technology or giving them more time to meet a standard if public health is adequately protected in the interim. The states reported one violation of variances and exemptions for the few public water systems that were operating under a variance or exemption in 2003.

Health-Based Drinking Water Standards

94% of America's public water systems reported no violations of a health-based drinking water standard in 2003 which impacts 94% of the users served by public water systems.

PWS With No Reported Health-Based Violations

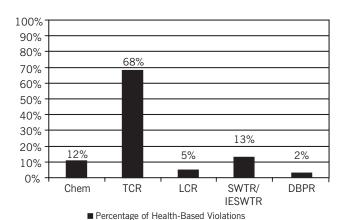


- Systems with Reported Health-Based Violations
- Systems with No Reported Health-Based Violations

The Maximum Contaminant Level for the Total Coliform Rule (TCR) is the health-based standard most frequently violated. SDWIS/FED recorded 14,435 violations of health-based standards in 2003. Sixty-eight percent (68%) of these violations were violations of the MCL for the Total Coliform Rule (TCR), which must be met by all types and sizes of public water systems.⁴

The health-based standard that was reported with the least number of violations was the Interim Enhanced Surface Water Treatment Rule (IESWTR) with just over a hundred violations. Only the largest public water systems are subject to the IESWTR.

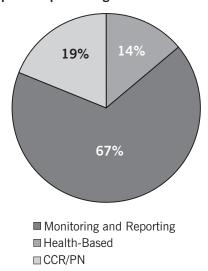
Percentage of Health-Based Violations by Rule



Monitoring and Reporting Drinking Water Standards

Approximately two-thirds of the 103,953 violations the states reported to SDWIS/FED in 2003 were for a public water system's significant failure to monitor and report, rather than a violation of a standard.

Type of Reported Significant Violations



- If a system did not monitor the quality of its water, it is impossible to know if it has violated a health-based requirement. For this reason, a system's significant failure to monitor and report is a major violation that must be addressed and corrected.
- 48% of the 70,122 significant monitoring and reporting violations reported by the states were violations of the monitoring and reporting requirements of the TCR. The states reported 9% fewer violations than the previous year. This was due to a 49% decrease in monitoring and reporting violations for the Chemical Contaminant Group rules.

For the annual compliance reports, EPA tracks violations of the contaminant rules in five categories: 1) **chemical contaminants (Chem)** — violations of rules for organic, inorganic (except for lead and copper), and radioactive contaminants — compliance with many organic and inorganic standards is determined on the basis of shared samples, with one missed sample resulting in a monitoring and reporting violation of many standards; 2) **total coliform (TCR)**; 3) **lead and copper (LCR)**; 4) **surface water treatment (SWTR)** Interim Enhanced Surface Water (IESWTR), filter backwash recycling rule; Long Term Enhanced Surface Water Treatment Rule; and 5) **Disinfection By-Product Rule (DBPR)**. Coliform bacteria are usually not a threat to humans, but their presence in drinking water can indicate a lapse in treatment and the possible presence of other, more dangerous microbes.

Does a Health-Based Violation Mean Drinking the Water Causes Illness?

It is important to note that a public water system's violation of a health-based standard does not mean that the people who drank the system's water got sick. A health-based violation means either that the system has exposed its users to what EPA has judged as an unreasonable risk of illness, or that the system has failed to treat its water to the extent EPA has iudged necessary to protect its users from an unreasonable risk of illness in the event that the regulated contaminant is present in source water. Many variables affect the likelihood of illness resulting from health-based violations, among them the duration of the violation, whether or not the violation occurred in an isolated section of a complex public water system, and the extent to which contamination exceeds the allowable level.

While modern treatment systems have substantially reduced the incidence of waterborne disease, drinking water contamination remains a significant health risk management challenge. Studies by the Centers for Disease Control (CDC) indicate that between 1980 and 1998 there were 419 outbreaks of illness linked to contamination in drinking water resulting in an estimated 511,000 cases of disease (Craun and Calderon, 1996; Levy et al., 1998; Barwick et al., 2000). The majority of outbreaks in the U.S. occurred at surface water systems. Nearly 80% of all reported cases of illness were associated with the 1993 *Cryptosporidium* outbreak in Milwaukee, WI, which resulted in an estimated 403,000 cases (MacKenzie et al. 1994; McDonald et al. 2001).

The number of waterborne disease outbreaks identified and reported in the CDC database is believed, however, to understate the actual incidence of outbreaks and cases of illness (Craun and Calderon, 1996; National Research Council, 1997). The most recent CDC report on outbreak data for 2001–2002 is available at http://www.cdc.gov/mmwr/PDF/SS/SS5308.pdf.

Recognized and reported waterborne disease outbreaks are usually the result of exposure to waterborne pathogens that cause acute gastrointestinal illness with diarrhea, abdominal discomfort, nausea, and vomiting. Because such illnesses are generally of short duration in healthy people, many individuals experiencing these symptoms do not seek medical attention. Where medical attention is sought, the pathogenic agent may not be identified through routine testing. Consequently, outbreaks are often not recognized in a community or, if recognized, are not traced to a drinking water source. Moreover, an unknown but probably significant portion of waterborne disease is endemic (i.e., isolated cases not associated with an outbreak) and, thus, is even more difficult to recognize. Waterborne disease information does not include information on diseases that would be caused by contaminants with chronic effects.

EPA's health-based standards are intended to provide an adequate margin of safety not just for healthy people, but also for populations that are at greater risk from waterborne disease. These sensitive subpopulations include children (especially the very young), the elderly, the malnourished, pregnant women, the disease-impaired (e.g., those with diabetes, cystic fibrosis), and a broad category of those with compromised immune systems, such as AIDS patients, those with autoimmune disorders (e.g., rheumatoid arthritis, lupus erythematosus, multiple sclerosis), transplant recipients, and those on chemotherapy (Rose, 1997). Immunocompromised persons are more likely than healthy individuals to contract waterborne disease, the severity and duration of their illness is often greater, and they are at a greater risk of death.

Community Water Systems

Although community water systems make up only one-third of the public water systems in America, they serve 87% of population served by public water systems.

- 76% of the population served by community water systems received drinking water from a system that reported no violations of a health-based standard, was not cited for a significant violation of a monitoring and reporting requirement, and issued a consumer confidence report as required.
- A little over 18,000 (34%) out of the over 53,000 community water systems had significant violations. Of the 273 million users served in their primary residence by community water systems, approximately 65 million received their water from one of the violating community water systems.
- Approximately 2,000 (23%) of the almost 8,560 larger community water systems serving more than 3,300 users had significant violations. These violating larger community systems served almost 58 million of the 273 million users served in their primary residence by community water systems.
- Of the approximately 44,800 small community water systems serving 3,300 users or less in their primary residence, over 16,100 (36%) had significant violations. Over 7.1 million users were served by these small community water systems.
- The Consumer Confidence Report (CCR) Rule requires all community water systems to provide an annual report to customers identifying the contaminants detected in their water and the health risks associated with those contaminants. As reported to SDWIS/FED, 87% of community water systems complied with the CCR Rule.
- In calendar year 2003, 7,155 community water systems were found to have a "significant" violation of the CCR Rule, meaning that the community water system completely failed to provide the required report.

Non-Community Water Systems

 Approximately 24,000 (22%) out of over 107,000 non-community water systems had

- significant violations. The vast majority of these were small non-community water systems serving 3,300 users or less. Together these small systems with significant violations served only 3.2 million users out of the approximately 35 million users served by non-community water systems.
- 52 (21%) out of 250 larger non-community water systems serving more than 3,300 users had significant violations. Together these 52 larger non-community systems served only about 658,000 (1.9%) users of the approximately 35 million users served by non-community water systems.

HOW DOES EPA HELP PWS COMPLY WITH REQUIREMENTS?

Primacy States and EPA engage in a variety of activities to help public water systems remain in and return to compliance, including formal enforcement actions, informal actions, and compliance and technical assistance. State and EPA compliance assistance efforts to help a source remain in or return to compliance may include:

- conducting on-site visits and sanitary surveys at public water systems (i.e., an on-site review of the water sources, facilities, equipment, operations, and maintenance to evaluate their adequacy in producing and distributing safe drinking water);
- helping systems invest in preventive measures;
- providing financial assistance for system improvements through the Drinking Water State Revolving Fund and other State funding programs;
- reviewing water system plans and specifications;
- conducting training sessions;
- holding public information meetings;
- lending specialized monitoring equipment; and
- publishing informational bulletins and newsletters on training events and other educational opportunities.

What Happens to Systems in Violation of the Requirements?

When a drinking water violation is detected and it is determined that compliance assistance is not the best tool to return a source to compliance, EPA guidelines require a response from the primacy agency as a condition of funding. Acceptable responses include a variety of formal and informal actions as the state or EPA attempts to return a violating public water system to compliance as quickly as possible.

Generally, the primacy agency's first responses to violations are informal actions such as:

- compliance assistance as appropriate;
- reminder letters:
- warning letters;
- notices of violation;
- · field visits; and
- · telephone calls.

If the violation continues or recurs, the primacy agency must initiate a formal enforcement response that requires the violating public water system to return to compliance. Formal enforcement responses include:

- citations:
- administrative orders with or without penalties;
- civil referrals to state attorneys general or to the Department of Justice;
- other sanctions such as denying permission for system expansion; and
- · filing criminal charges.

If a situation poses an imminent risk to public health, EPA and the state will issue an emergency order that requires the public water system to take the steps necessary to protect public health and return the system to compliance.

During 2003, EPA and its state partners initiated enforcement actions in response to drinking

water violations at public water systems in their jurisdictions. For new rules, EPA generally has primary enforcement authority until the States receive primacy for each new rule. EPA implemented the drinking water program in Wyoming, the District of Columbia, and in Indian country, except for the Navajo Nation. The Agency initiated enforcement responses in these areas and occasionally in the states, often at a state's invitation. Together, EPA and the states initiated over 2,900 formal enforcement actions, each action potentially addressing multiple violations.⁵

- In 2003 the states issued a total of 2,055
 formal enforcement actions, including 561
 administrative orders without penalty, 994
 administrative orders with penalty, 34 civil
 referrals to the states' Attorneys General, 464
 signed State Bilateral Compliance Agreements
 (BCA), and two civil cases filed.
- During the same period, EPA issued a total of 219 formal enforcement actions, including 212 Federal administrative orders, 4 Federal Emergency Orders, 2 Federal No longer subject to rule, and one signed Federal BCA.

These totals do not take into account informal enforcement actions, compliance assistance activities, or the public water systems that returned to compliance before EPA and state procedures would require initiation of a formal response.

EPA designates a public water system a significant noncomplier if the system has serious, frequent or persistent violations that may pose a threat to public health. States and EPA give significant noncompliers priority attention in their efforts to return violators to compliance and address violations with enforcement actions. For 2002 EPA and the states focused more of their attention on returning to compliance significant noncompliers that were identified as such in 2002.

 In calendar year 2003, EPA designated 16,731 public water systems significant noncompliers, which was a slight increase over the

⁵ There are several reasons why there will be a difference between the number of violations in a year and the number of formal enforcement responses. For example, a state may choose to address a system's violations informally in a manner that returns the system to compliance before the time interval has elapsed that by EPA guidance would necessitate initiation of a formal enforcement response. Also, it is not uncommon for the regulator to address all of a violating system's multiple violations in a single enforcement response. In addition, formal enforcement responses addressing violations discovered late in one reporting year are generally not initiated until early in the following year.

number of public water systems designated as noncompliers in 2001 and 2002. Most of these significant noncompliers in all these years served 3,300 or fewer users.

- In 2003 states and EPA addressed 6,346 significant noncompliers. Of the noncompliers addressed, 3,474 (55%) were new significant noncompliers identified in 2003. The other 2,872 were systems addressed as significant noncompliers in 2002 and earlier.
- The totals for significant noncompliers addressed do not take into account public water systems that are no longer significant noncompliers because of informal enforcement actions or compliance assistance, or public water systems that returned to compliance before EPA and state procedures would require initiation of a formal response.

HOW IS THE QUALITY OF THE DATA EPA USES FOR THIS REPORT?

The data used in this report came from EPA's national SDWIS/FED database. SDWIS/FED is composed of data that primacy states are required to submit to SDWIS/FED each quarter. EPA uses information in SDWIS/FED to assess progress in the implementation of regulations, to develop national enforcement and compliance priorities, and to provide information to the public.

EPA periodically conducts data verifications (independent, on-site audits) of primacy state and tribal drinking water programs to ensure that the primacy state is determining compliance in accordance with Federal regulations. Data verifications help detect differences between data in a state's files (whether electronic or hard copy) and data in SDWIS/FED.

As part of the ongoing data reliability efforts described in past National Public Water Systems Compliance Reports, EPA examined the results of data verifications conducted from 1999 to 2001 and previously from 1996 through 1998. The most recent (1999–2001) audits, which covered 31 states, analyzed data from 1,890 public water systems. The data audits reviewed inventory information (identifying systems, their number,

their size, and their type), apparent violations that either were reported or should have been reported, and any enforcement actions initiated.

EPA's review showed that the quality of the information the states reported to SDWIS/FED is improving, but the data are incomplete. This finding principally reflects differences between state and EPA regulatory interpretation rather than a preponderance of data management issues. Most of the SDWIS/FED data quality problems EPA identified were instances where violations that should have been recorded and reported did not appear in SDWIS/FED. EPA found that only a small percentage of this incompleteness is because SDWIS/FED will accept only properly transferred data. EPA's analysis of the data verifications found:

- 95% of all inventory data in SDWIS/FED was accurate and complete.
- The overall quality of SDWIS/FED violations data improved from the first assessment to the second from 68% to 75% for the Total Coliform Rule standard, but is low for other health-based standards and for monitoring and reporting.
- Most of the discrepancies between apparent and reported violations are because of unrecorded and unreported violations. This accounts for 62% of all discrepancies related to maximum contaminant level/treatment technique violations and 86% of all discrepancies related to monitoring and reporting violations.
- Only 27% of apparent monitoring and reporting violations had been reported to SDWIS/FED.
- 65% of the apparent MCL/treatment technique violations had been reported to SDWIS/FED.
- SDWIS/FED contained accurate and complete information on 82% of the enforcement actions found in the states' records.

WHAT IS EPA DOING TO IMPROVE DATA QUALITY?

EPA continues to work with its state partners to identify and resolve any problems that may have produced data discrepancies in the past and to

ensure that complete and accurate documentation is available to help assess the safety of the nations' drinking water.

- While the drinking water violation data have shown improvements from the 1996–1998 timeframe to the 1999–2001 timeframe, they are incomplete and will be evaluated for the 2002–2004 timeframe.
- EPA has set up a workgroup with the Association of State Drinking Water Administrators (ASDWA) to implement its updated 2003 Data Reliability Analysis and Action Plan (DRAAP). Implementation of the plan will begin in 2005.
- EPA has negotiated grant conditions with several states based upon the 2003 DRAAP. Under these grant conditions, the states would follow quality assurance/quality control plans for drinking water violation data reported to EPA and address the differences in interpretation of the regulation.
- EPA will be working with all states to implement the EPA Order 5360.1 A2 dealing with requirements for quality management systems.
- Changes to modernize SDWIS database should reduce data quality problems in the future from data entry to transmission.
 SDWIS Modernization focused on changes to make the quality checking function available to states before they send data to EPA, to provide a data entry format consistent with contemporary commercial data transfer formats, and to reduce the complexity of data entry into SDWIS/FED by standardizing processing.

The introduction to this report mentioned data verification audits and triennial national summary evaluations that will be discussed in this section of the report. The results of EPA's second triennial review of data quality in SDWIS/FED, Drinking Water Data Reliability Analysis and Action Plan (2003) (EPA 816-R-03-021, March 2004), includes an evaluation of data collected from 1999 through 2001. The first triennial review, published in 2000, analyzed drinking water data from 1996 through 1998 to establish a data quality baseline. The second review indicates that data in SDWIS/FED are highly accurate, but still incomplete.

The first triennial review of data quality for the period 1996 through 1998 resulted in a detailed data analysis report in 2000 and also produced an action plan for states and EPA to work together to improve data quality. The plan resulted in actions which included training state personnel, streamlining reporting to SDWIS/FED, making SDWIS error reporting and correction more user-friendly, reducing rule complexity, improving data verification audits (DVs), following-up with Regions after DVs, and encouraging states to notify water systems of sampling schedules annually. Like the first review, this second triennial review of data quality is largely based on DVs. The DVs, conducted between 1999 and 2001, reflect data for 1,890 randomly selected PWSs in 31 states. To support a comparative analysis, a similar set of analyses and methods were used in the second review as in the first, where possible.

The data quality of core inventory data was high and essentially remained the same as that determined for the first assessment (95% in the first triennial review versus 96% in the second triennial review). Data quality for enforcement data improved from 72% to 80% and remained of moderate quality. Notably, there were 80% fewer enforcement actions from the first assessment. Violations were grouped by maximum contaminant level (MCL), treatment technique (TT), and monitoring and reporting (M/R) violations. MCL violations were further broken down into Total Coliform Rule (TCR) MCL violations and Chemical and Radionuclides MCL violations (i.e., Other MCL).

Violations for the lead and copper rule were not included in the analysis. While quality has improved considerably in several areas, the analysis of DV findings found that the violations data reported by states to EPA were very accurate but incomplete in several important aspects, as described below.

- The overall data quality for health-based violations (i.e., MCL and SWTR TT) improved from 40% in the first round to 65%. The overall data quality for M/R violations increased from 9% to 23%.
- The Total Coliform Rule had the highest data quality, improving from 68% in the first assessment to 75% in the second. Data quality is lower, but improving, for other health-based standards including Chemicals

- and Radionuclides and the Surface Water Treatment Rule. Data quality for M/R violations has improved, but is still low.
- Most violation errors are due to incorrect compliance determinations by states, that is, violations not correctly identified as such.
 - Compliance determination errors accounted for slightly more than 50% of all MCL errors, and more than 85% of SWTR TT and M/R errors.
 - Half of the M/R errors were due to a failure of the state to assign a violation where sample data was missing from state files.
 - Data flow errors (data in state databases but not in SDWIS/FED) accounted for 9% of all errors.
 - Over-reporting of violations found in SDWIS/FED accounted for fewer than 2% of all errors. This is comparable to findings from the first assessment.
- Data quality estimates are similar across water system types.

More discussions of data quality concerns and EPA's recommendations appear later in this report.

HOW DOES EPA EVALUATE STATE REPORTS?

EPA reviewed each 2003 annual state report to determine if it met the requirements of the 1996 Amendments to SDWA. The contents of the state reports are summarized in Table B–1 in Appendix B. Table B–1 shows whether a state:

- submitted a report to EPA;
- included all required elements;
- satisfied its statutory requirement to publish and distribute summaries of the report that inform the public of the availability of the full report;
- identified the size and type of violating systems;
- discussed the compliance assistance and enforcement activities the state undertook in response to violations;

- included a list of PWSs with MCL or treatment technique violations, as EPA recommended in its guidance to states on preparing their reports;
- provided information to the public on availability of the reports; and
- included additional information of interest to the public, such as the number of public water systems in the state, their sizes and types, and background on the Safe Drinking Water Act and its implementation.

EPA provides a state-by-state summary of information reported in each state report in Appendix B. The standardized format includes an overall summary of the violations data the Safe Drinking Water Act requires states to report (i.e., violations with respect to MCLs, treatment technique violations, significant monitoring and reporting violations, and variances and exemptions). The summary for each state also tells how to obtain a copy of the state's full report. The annual summary is based on violations reported in the calendar year of 2003. In some instances, the data reported by a state in July of 2004 may not agree with data currently in SDWIS/FED. EPA's and the states' continual efforts to ensure that the information in the SDWIS/FED database is as accurate as possible may have resulted in updates and corrections to the data since the state published its report.

CONCLUSIONS AND RECOMMENDATIONS

Most Americans received water from systems which reported no violations of health-based standards, and for which the states reported no significant violations of monitoring and reporting requirements.

Comparison of 2002 and 2003 Data

There are some differences in the numbers of violations reported in 2002 and 2003. The total number of violations decreased by 9.4% from 2002. The number of significant violations of monitoring and reporting requirements decreased by 21,408 — a notable 23.4% decrease in violations between 2002 and 2003. In 2003, America's public water systems detected and reported 407 more violations of health-based standards — a 3% increase from 2002. The total violations include health-based and significant monitoring and reporting violations, along with violations of the CCR.

TCR Violations

In 2003, states reported the largest number of violations for the Total Coliform Rule. The Total Coliform Rule represented the group with the largest significant violations for the monitoring and reporting requirements. The 33,866 significant violations of monitoring and reporting requirements of the Total Coliform Rule represent 48% of all significant monitoring and reporting violations reported by the states in 2003. The Total Coliform Rule also continues to be the most violated health-based standard. The 9.881 violations of the health-based standards for the Total Coliform Rule represent 68% of all reported violations of health-based standards in 2003. For Total Coliform Rule Health-based violations of the rule increased 2%, while significant monitoring and reporting violations decreased 4%. While the number of Total Coliform Rule violations at all public water systems decreased between 2002 and 2003, the number of those violations at community water systems increased by over 9%.

Trends Since 1999

The number of significant violations reported since 1999 has been trending upward. Violations decreased in the most recent year. During the same period roughly 14% of the violations reported are violations of health-based standards, while the remaining approximately 87% of the violations are significant monitoring and reporting violations. Likewise the number of significant monitoring and reporting violations has increased steadily since 1999. Violations of the health-based standards fluctuated between small increases (5%) to small decreases (2–3%) during this period.

Implementation of Prior Year Recommendations

EPA incorporated the following recommendations for fiscal years 2000, 2001, and 2002:

States and EPA should continue working together to address significant violations of monitoring and reporting and notification requirements.

States and EPA should continue working together to address violations of MCL and treatment technique requirements.

Recognizing the importance of consistent, longterm efforts to protect the public from microbial contaminants of drinking water, EPA has made assuring compliance with the drinking water microbial rules part of its core drinking water enforcement and compliance program beginning in fiscal year 2005.

EPA Regions are working with states to evaluate how well public water systems, especially large systems, comply with the microbial rules and whether enforcement actions are being initiated when appropriate. Regions and states are also identifying and evaluating microbial risks to watersheds in an attempt to focus enforcement and compliance efforts on ensuring the safety of drinking water sources. Considerable effort will also be devoted to training and compliance assistance. EPA will work to build the capacity of small public water systems to maintain compliance both with established rules and with new microbial rules such as the Interim Enhanced Surface Water Treatment Rule and the Ground Water Rule. In Indian country, where almost all public water systems are small, EPA will focus resources on ensuring compliance with the microbial rules and the standards for nitrates in drinking water through implementation of its new strategy for the FY05-07 Tribal National Compliance and Enforcement Priority.

With respect to the rest of the drinking water program, states and EPA are continuing their efforts to implement the recommendations of the national public water system reports:

- EPA provides funding to support eight technology assistance centers that help small systems with training, technical assistance, and technology demonstrations.
- States and EPA help promote compliance with existing drinking water requirements by conducting numerous assistance activities, such as on-site visits and the development and distribution of easy-to-read guides and checklists.
- EPA funding established and maintains the Local Government Environmental Assistance Network (LGEAN), a source of free information on current and developing SDWA requirements (as well as technical assistance, peer counseling, and financial guidance). LGEAN can be accessed on the Internet at www.lgean.org or by calling toll-free 1-877-TO-LGEAN (865-4326).

- EPA is developing a list of approved compliance technologies that will encourage small systems to use the existing flexibility in the regulations in selecting treatment for drinking water while still providing adequate public health protection.
- The states and EPA are pursuing enforcement actions against violating public water systems both to discourage violations and to ensure public health protection.

Since September 1998, the findings and recommendations of the national public water systems reports have been incorporated into EPA's ongoing efforts to ensure the reliability of data in SDWIS/FED. In its first national report, EPA noted that compliance data in many individual state reports differed from the data reported to SDWIS/FED. In 1998, EPA, states, and drinking water stakeholders agreed that our data quality goal should be "100% complete, accurate, and timely data submitted by public water systems and primacy agencies, consistent with SDWA reporting requirements." Further analysis and discussions among the stakeholders led to establishment of interim milestones for how soon that goal will be achieved.

EPA, states, and the drinking water stakeholders made significant progress on most of the data recommendations of the earlier national reports — in some instances achieving full implementation. Among the major accomplishments, EPA has:

- improved the display of drinking water data in Envirofacts:
- characterized and quantified the data quality problem;
- taken interim steps to improve data quality, including improvements to the data entry tools states use to put information in SDWIS/FED and provision of a mechanism that enables water systems to confirm the accuracy of data before it is accepted by SDWIS/FED; and
- made a long-term commitment to achieve and maintain data quality goals.

2003 Report Recommendations

EPA, states, and drinking water stakeholders should continue to work cooperatively to improve the quality of compliance data. More remains to be done to achieve the goal of 100% accurate, complete, and timely information. Some of the next steps EPA, states, and the drinking water stakeholders have agreed to undertake include:

- streamlining data reporting and reducing rule complexity;
- conducting more training to ensure regulatory staff can accurately determine compliance with drinking water rules and data entry staff can upload complete and accurate data to SDWIS/FED;
- making SDWIS/FED error reports more user friendly and understandable to state drinking water managers;
- encouraging states to issue annual reminders to water systems of their compliance monitoring schedules;
- providing states with individual, prioritized recommendations for improving their data quality;
- performing more frequent data verification audits;
- calculating estimates for SDWIS/FED data quality every three years, or more frequently if data from a sufficient number of data verifications are available:
- working with the Association of State
 Drinking Water Administrators (ASDWA) to
 implement its updated 2003 Data Reliability
 Analysis and Action Plan (DRAAP);
 implementation of the plan will begin in
 2005:
- negotiating grant conditions with several states to encourage them to follow quality assurance/quality control plans for drinking water violation data reported to EPA and address the differences in interpretation of the regulation; and
- working with all states to implement the EPA Order 5360.1 A2 dealing with requirements for quality management systems.

National Summary of Compliance for Public Water Systems in Indian Country in 2003

INTRODUCTION

This section of the 2003 National Public Water Systems Compliance Report describes how the Environmental Protection Agency (EPA) and federally-recognized Indian tribes (tribes) are meeting the goal of ensuring that public water systems in Indian country provide safe drinking water.

PUBLIC WATER SYSTEMS IN INDIAN COUNTRY

Tribes may apply for eligibility to receive primary enforcement authority (known as primacy) to administer the drinking water program provided they meet the requirements of Sections 1413 and 1451 of the Safe Drinking Water Act (SDWA). As of 2003, only the Navajo Nation has received primacy for most public water systems on the Navajo Reservation. For the purposes of this report, EPA, therefore, administers the drinking water program in the rest of Indian country.

A glossary of terms used in this report appears in Appendix A. A map of the areas covered by this section appears in Appendix C.

PUBLIC WATER SYSTEMS IN ALASKA AND OKLAHOMA

Compliance figures for Alaska Native Villages outside of Indian country are not included in this section of the report. Similarly, compliance figures for 18 public water systems in Indian country located in Oklahoma are not included in this section of the report. In both cases, this information is found in the state reports for Alaska and Oklahoma, respectively. The state

reports do not, however, contain separate information on these public water systems.

DATA QUALITY

This report uses information from the Safe Drinking Water Information System/Federal Version (SDWIS/FED). SDWIS/FED is the national database where EPA records information on public water systems in Indian country. Public water systems in Indian country are required to report laboratory data to EPA. EPA uses the information to determine compliance with the national primary drinking water regulations of SDWA.

This report also discusses the limitations in the data EPA uses to measure its success and the steps it is taking to increase data reliability and completeness. The report also discusses EPA's compliance assistance, enforcement, and financial assistance programs. EPA plans to continue its data quality efforts during 2004 to ensure that SDWIS/FED contains complete and accurate information. A complete discussion of data quality is in the National Summary of Public Water Systems Compliance in 2003 under the section entitled Data Quality.

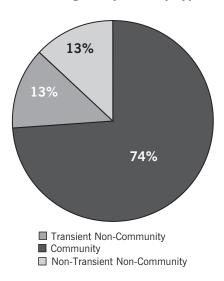
FINDINGS

In 2003, 814 public water systems in Indian country served 622,928 users.

- 599 community water systems served 505,749 people in their primary residences.
- 108 non-transient non-community systems (schools and factories) served 92,116 people in places they frequented.

• 107 transient non-community systems (campgrounds and highway rest stops) served 25,063 people who passed through.

Percentage of Systems by Type



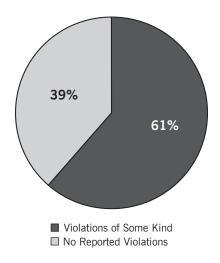
Almost all public water systems in Indian country were small. These small systems provide drinking water to the majority of the public who drank water in Indian country.

• 95% of public water systems in Indian country serve 3,300 or fewer people. These 775 small systems served 58% of the people who received water from public water systems in Indian country. Conversely, the other 39 public water systems in Indian country serve 42% of the people who received water from public water systems in Indian country.

As reported to SDWIS/FED, most public water systems in Indian country had violations.

• 314 of 814 water systems (39%) had no reported health-based or significant reporting violations.

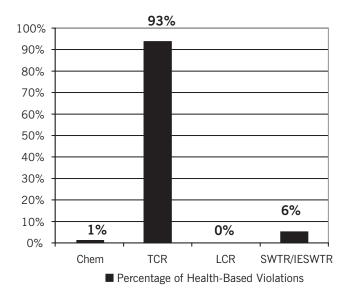
Systems with Reported Significant Violations



89% of public water systems in Indian country reported no violations of a health-based drinking water standard in 2003.

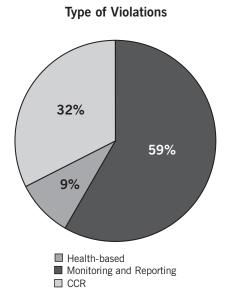
149 health-based violations in Indian country, including multiple violations by some systems, were reported to SDWIS/FED in 2003. The Maximum Contaminant Level (MCL) for the Total Coliform Rule (93%) was the health-based standard most frequently violated.

Percentage of Health-Based Violations by Rule



The vast majority of violations reported to SDWIS/FED in 2003 were for a public water system's significant failure to monitor and report, rather than health-based MCL or a treatment technique violations detected and reported by a system.

- Of the 1,616 violations reported to SDWIS/FED in 2003, 945 (59%) were significant violations of monitoring and reporting requirements. If a system did not monitor the quality of its water, it is impossible to know if it has violated health-based requirements. For this reason, a system's significant failure to monitor and report is a major violation that must be addressed and corrected.
- Public water systems in Indian country represent 0.5% of all public water systems in the United States and were responsible for 1.3% of all monitoring and reporting violations at public water systems reported to SDWIS/FED in 2003.



As reported to SDWIS/FED, 58% of community water systems in Indian country complied with

the Consumer Confidence Report Rule.

 The Consumer Confidence Report Rule requires all community water systems to provide an annual report to customers identifying the contaminants detected in their water and the health risks associated with those contaminants. • In calendar year 2003, 251 community water systems in Indian country were found to have a "significant" violation of the Consumer Confidence Report Rule, meaning that the community water system completely failed to provide the required report.

COMPLIANCE ASSISTANCE AND ENFORCEMENT

EPA uses multiple approaches to ensure public water systems in Indian country comply with SDWA regulations.

EPA's tribal compliance assistance program is designed to help maintain compliance with SDWA by building cooperative working relationships with utility managers, operators, other tribal environmental staff, and tribal elected officials. The program emphasizes information exchanges, operation assistance, and water quality monitoring.

Beginning in federal fiscal year 2005, EPA's Office of Enforcement and Compliance Assurance plans to focus increased attention on environmental issues in Indian country through implementation of its new Tribal National Compliance Priority. One of the goals is to improve compliance with drinking water standards by the end of fiscal year 2007. Between fiscal year 2005 and fiscal year 2008, EPA will work to improve the quality of public water system data, provide additional compliance assistance, and reduce the number of systems that are out of compliance with key microbial rules.

EPA gives information and assistance directly to tribal public water system operators, utility managers, and owners through training sessions, newsletters, telephone support, and system visits. On-site technical assistance is provided by engineers and qualified staff who work with tribes to assess current compliance status, develop monitoring schedules and compliance plans, and conduct sanitary surveys. EPA coordinates many of these activities with other federal agencies, including the Indian Health Service and the Bureau of Reclamation. Coordination also occurs with non-governmental organizations and inter-tribal consortia, including the Native American Water Association, the Rural Water Association, and the Rural Community Assistance Corporation.

EPA is also responsible for initiating enforcement actions against owners or operators of public water systems in Indian country if a system is not in compliance with SDWA. In most cases, EPA relies on compliance assistance and informal enforcement actions to facilitate a tribally-owned or -managed public water system's return to compliance. When a formal enforcement action is appropriate, EPA can initiate administrative orders, including emergency administrative orders, and refer civil and criminal cases to the Department of Justice. The "EPA Policy for the Administration of Environmental Programs on Indian Reservations" (EPA Indian Policy, 11/8/84) and the "Guidance on the Enforcement Principles Outlined in the 1984 Indian Policy" (EPA Tribal Enforcement Principles) guide the Agency's approach to bringing civil administrative or judicial enforcement actions against systems in Indian country.

Public water systems are required to monitor for 89 different contaminants and conduct analyses using a variety of EPA-approved analytical methods. Where a system fails to perform monitoring for some or all of the required contaminants, a separate monitoring and reporting violation is recorded for each missed contaminant. Each of these violations is enforceable.

FINANCIAL ASSISTANCE

EPA provides financial assistance to public water systems in Indian country to help build tribal capacity to operate and maintain systems in compliance with SDWA. Capacity building is a long-term solution which focuses on giving tribes grants, training, and technical assistance as they develop their environmental programs. EPA's Indian General Assistance Program builds tribal capacity by providing grants to plan, develop, and establish environmental protection programs, including drinking water programs.

EPA also distributes funds for specific drinking water program priorities. EPA set-aside \$5,953,200 in FY2003 for activities to support Tribal Public Water System Supervision (PWSS) Programs. This financial support allows EPA to operate PWSS programs in Indian Country and to provide grants to tribes and tribal organizations to address various aspects of the drinking water program such as:

- capacity development projects;
- source water and wellhead protection projects;
- development of a voluntary operator certification program for tribes; and
- provision of operator training and certification to tribal operators.

In the 1996 Amendments to SDWA, an infrastructure funding program was established to improve water supplies. Each year, 1.5% of the appropriation for the national Drinking Water State Revolving Fund program is set aside for American Indian communities and Alaska Native Villages. The initial set-aside from the 1997 appropriation amounted to \$19.25 million. Subsequent set-asides have been: \$10.87 million in fiscal year 1998; \$11.625 million in fiscal year 1999; \$12.3 million in fiscal year 2000; \$12.347 million in fiscal year 2001; \$12.75 million in fiscal year 2002; and \$12.667 million in fiscal year 2003. These funds are used to improve the infrastructure of water systems serving Tribal populations to achieve compliance with drinking water standards. This includes projects such as:

- distribution system improvements;
- community water system extensions;
- replacement of water mains;
- adding new wells;
- treatment improvements;
- · construction of new pumphouses; and
- · consolidation of PWS.

Finally, technical assistance and training for small tribally-owned or -operated public water systems are also provided. Through the cooperative agreements, small tribal public water systems receive information on training and technical assistance, wellhead and ground water protection, and source water protection.

CONCLUSIONS AND RECOMMENDATIONS

In 2003, EPA Regions reported that 39% of the public water systems in Indian country did not report a violation of a health-based standard, a significant monitoring and reporting violation, or a significant consumer notification violation. This

represents an overall decrease from 2002 when 77% of facilities did not report a violation of a health-based standard, a significant monitoring and reporting violation, or a significant consumer notification violation.

During 2003, there was a noticeable increase in the total number of significant violations of monitoring and reporting requirements in Indian country (from 799 in 2002 to 945 in 2003).

EPA continues to implement two primary recommendations from previous reports: (1) improve collection and maintenance of compliance data for public water systems in Indian country; and (2) place a priority on decreasing the number of monitoring and reporting violations to gain a full understanding of whether health-based violations exist. EPA will accomplish these recommendations by:

- improving the inventory of public water systems in Indian country;
- improving the collection and entry into SDWIS/FED of compliance and enforcement;
- continuing to work with tribal governments, utility managers, and water system operators to improve compliance with monitoring and reporting requirements and with health-based

- standards, particularly the Total Coliform Rule and Surface Water Treatment Rule;
- increasing EPA's field presence, conducting more frequent sanitary surveys, and engaging in targeted technical and compliance assistance and enforcement; and
- continuing to support and encourage capital improvements for public water systems to improve the infrastructure (and therefore compliance with SDWA requirements) of public water systems in Indian country, including grants provided under the Drinking Water Tribal Infrastructure Grant Tribal Set-Aside Program.

Ultimately, EPA continues to respond to compliance and enforcement issues at public water systems owned, operated, or managed by tribal governments in a manner consistent with SDWA, the EPA Indian Policy, and the EPA Tribal Enforcement Principles. Where compliance assistance is ineffective or where, among other things, there is a significant threat to human health or the environment, EPA takes appropriate steps to return systems to compliance, including formal enforcement actions.

Appendix A Glossary of Terms

Administrative Order

Formal enforcement actions issued by EPA or a State to address noncompliance at a public water system, usually by means of a compliance schedule with enforceable milestone dates.

Chemical Rules

Refers collectively to regulations that protect the public from unsafe levels of organic chemicals, inorganic chemicals (including lead and copper), and radioactivity in drinking water.

Community Water System

A public water system that serves at least 15 service connections used by year-round residents or regularly serves at least 25 year-round residents (e.g., homes, apartments and condominiums that are occupied year-round as primary residences).

Consumer Confidence Rule (CCR)

Requires community water systems to prepare and provide to their customers annual consumer confidence reports on the quality of the water delivered by the systems.

Disinfection/Disinfectant By Product Rule (DBPR)

Applies to community water systems and non-transient non-community systems, including those serving fewer than 10,000 people, that add a disinfectant to the drinking water during any part of the treatment process. The Stage 1 DBPR specifically addresses risks associated with disinfectants and disinfectant byproducts. This rule was published concurrently with the Interim Enhanced Surface Water Treatment Rule (IESWTR), which addresses control of microbial pathogens.

Federally-recognized Indian Tribe

An Indian tribe, band, nation, pueblo, community, or Alaska Native Village that the Secretary of the Interior acknowledges to exist as an Indian tribe pursuant to the Federally Recognized Indian Tribe List Act of 1994, 25 U.S.C. Section 479a. Maintained by the Department of the Interior, the list of federally-recognized tribes is updated periodically and published in the Federal Register. The latest list of federally-recognized Indian tribes is available at 65 Federal Register 12398 (March 13, 2000).

Filter Backwash Recycle Rule (FBRR)

Requires public water systems (PWSs) to review their backwash water recycling practices to ensure that they do not compromise microbial control. Under the FBRR, recycled filter backwash water, sludge thickener supernatant, and liquids from dewatering processes must be returned to a location such that all processes of a system's conventional or direct filtration including coagulation, flocculation, sedimentation (conventional filtration only) and filtration, are employed. Systems may apply to the State for approval to recycle at an alternate location. The Filter Backwash Rule applies to all public water systems, regardless of size.

Health-based Violation

A violation of either a Maximum Contaminant Level or a Treatment Technique requirement.

Inorganic Chemicals

These non-carbon based compounds (such as metals, nitrates, and asbestos) can either occur naturally in some sources of drinking water or be introduced by human activity. EPA has established MCLs for 15 inorganic contaminants. Violations of standards for lead and copper are addressed separately.

Interim Enhanced Surface Water Treatment Rule (IESWTR)

Applies to systems using surface water, or ground water under the direct influence of surface water, that serve 10,000 or more persons. The rule also includes provisions for states to conduct sanitary surveys for surface water systems regardless of system size.

Large System

A public water system that serves more than 10,000 people.

Lead and Copper Rule (LCR)

Requires a public water system to take steps to minimize the risk of exposure to lead and copper in drinking water by monitoring for these contaminants, installing corrosion control where required, and, where necessary, educating the public about ways to reduce exposure. A system may also be required to treat its source water or replace lead service lines.

Maximum Contaminant Level

The maximum permissible level of a contaminant in water delivered to any user of a public water system.

Maximum Disinfectant Residual Level (MDRL)

a level of a disinfectant added for water treatment that may not be exceeded at the consumer's tap without an unacceptable possibility of adverse health effect.

Monitoring and Reporting Violation

Refers to either a violation of a monitoring and reporting schedule or violation of contaminant-specific minimum testing schedules and operational reporting requirements. Those monitoring and reporting violations considered "significant" for the purposes of the state and national public water system compliance reports are described below in Table A–1.

Nitrate and Nitrite

Inorganic compounds that can enter water supplies, primarily from fertilizer runoff, livestock farms, and sanitary wastewater discharges.

Non-transient Non-community Water System

A non-community public water system that regularly serves at least 25 of the same persons over six months per year. A typical example of a non-transient non-community water system is a school or an office building that has its own water source, such as a drinking water well.

Organic Chemicals

These carbon-based compounds, such as solvents and pesticides, can enter drinking water through a variety of means, including factory discharges or runoff from crop lands. EPA has established MCLs for 56 organic contaminants.

Primacy

The Safe Drinking Water Act requires EPA, States, and Tribes to work as partners to ensure delivery of safe drinking water to the public. Any State or Indian Tribe can request responsibility for operation and oversight of the drinking water program within its borders. In order to receive this responsibility (called "primary enforcement authority" or "primacy"), a State or Tribe must show, among other things, that it has adopted drinking water regulations that are at least as stringent as Federal regulations, and demonstrate its capacity both to enforce those regulations and to implement other activities necessary to ensure compliance.

In the absence of State or Tribal primacy, EPA assumes responsibility for administering the drinking water program for that area. Of the 56 eligible States (defined to include Commonwealths, Territories, and the District of Columbia), all but Wyoming and the District of Columbia have primacy. During calendar year 2001, the EPA Regional Offices administered the drinking water program within these two jurisdictions and on all Tribal lands, except for the Navajo Nation.

Primary Drinking Water Regulations

These are regulations that apply to public water systems; specify contaminants which, in the judgment of the Administrator, may have an adverse effect on the health of persons; and specify for each such contaminant either a maximum contaminant level or a treatment technique.

Public Water System (PWS)

A system for the provision to the public of water for human consumption through pipes or other constructed conveyances, if such system has at least 15 service connections or regularly serves at least 25 individuals at least 60 days out of the year. A public water system can be either a community water system, a non-transient non-community water system, or a transient non-community water system.

Radionuclides

Radioactive particles, such as radium-226, radium-228, gross alpha, and beta particle/photon radioactivity, can occur naturally in water or may result from human activity. EPA has established MCLs for beta/photon emitters, alpha emitters, and combined radium 226/228.

Regional Offices

Responsible for implementing Environmental Protection Agency programs within their respective jurisdictions. Regional Offices cooperate with Federal, State, interstate, and local agencies, as well as with industry, academic institutions, and other private groups to ensure that Regional needs are addressed and that Federal environmental laws are upheld.

Small Systems

Public water systems that serve no more than 3,300 people.

Surface Water Treatment Rule (SWTR)

The Surface Water Treatment Rule requires a public water system served by surface water or by ground water under the influence of surface water to take steps (such as disinfection, filtration followed by disinfection, or watershed control) to reduce potential exposure to microbiological contamination.

Total Coliform Rule (TCR)

Establishes limits on coliform bacteria in water distribution systems. Although coliform bacteria, which are found in decaying organic material and in the intestinal tract of humans and animals, are usually not harmful to human health, their presence may indicate the presence of other, more dangerous microbial contamination.

SDWIS/FED

EPA's database for collecting safe drinking water monitoring results from oversight agencies. SDWIS stands for Safe Drinking Water Information System. Public Water Systems are required to report all monitoring results to the primary enforcement authority. States with primacy, or EPA where it administers the program, analyze the monitoring results, determine compliance, and report violations to EPA on a quarterly basis. EPA maintains records of these violations in SDWIS/FED. SDWIS/FED records only violations, not results that demonstrate compliance with drinking water standards.

Total Trihalomethanes

These chemicals can be by-products of chemical processes used to disinfect drinking water.

Transient Non-community Water System

A non-community water system that regularly serves at least 25 people (but not the same 25) over six months per year. A typical example is a campground or a highway rest stop that has its own water source, such as a drinking water well.

Treatment Technique

In cases where EPA has determined it is not technically or economically feasible to establish an MCL, the Agency can instead specify a treatment technique. These are treatment methods required by EPA to minimize the level of a contaminant in drinking water.

Variances and Exemptions

A public water system that cannot comply with a drinking water standard because of poor source water quality, or, in the case of small systems, inadequate financial resources, can be granted a variance to comply with less stringent, but still protective standards based on a specific EPA-approved technology available to the system. An exemption allows a PWS with compelling circumstances (including economic considerations) additional time to achieve compliance with applicable SDWA requirements, so long as public health is adequately protected.

TABLE A-1: SIGNIFICANT MONITORING VIOLATIONS FOR ANNUAL STATE PUBLIC WATER SYSTEM REPORTS

	Rule	Violation Type	Description	SDWIS Violation Code ¹	SDWIS Contaminant Code
Total Coliform Rule	Major routine	No samples collected during a compliance period	23	3100	
	Major repeat	No follow-up samples collected after a positive total coliform sample or no speciation	25	3100	
	Surface Water	Major (filtered)	Collected less than 90% of samples required during a compliance period	36	None
Treatment Rule	Treatment Rule	Major (unfiltered)	Collected less than 90% of samples required during a compliance period	31	None
	Lead and Copper Rule	Initial lead and copper tap	Either failed to collect the initial tap samples, and then failed to correct that omission within a) 3 months for large systems, b) 6 months for medium systems, or c) 12 months for small systems; or failed to submit the associated report	51	
	Follow-up or routine lead and copper tap	Failed to collect 1 or more required samples	52		
C	Phase I, II, IIB, and V Rules	Regular monitoring	Failed to collect any required samples ²	03	By contaminant
e	Total Trihalomethanes	Regular monitoring	Failed to collect any required samples	03	2950
m	Radionuclides	Regular monitoring	Failed to collect any required samples	03	4000, 4100, 4010

¹ EPA's Safe Drinking Water Information System (SDWIS/FED) makes no distinction between the sampling violations and the reporting violations associated with a sample collection requirement. Both violations are reported under the same violation code.

² Failure to collect "any required samples" means none of the required samples were collected.

TABLE A-2: SUMMARY OF DRINKING WATER REGULATIONS FOR PUBLIC WATER SYSTEMS DURING 2003

Applicability of Regulations					
Contaminant/Rule	Community Water Systems	Non-transient Non- Community Water Systems	Transient Non-Community Water Systems		
Organic Contaminants	All	Only treatment techniques for acrylamide and epichlorohydrin	AII		
Total Trihalomethanes Contaminants (TTHM)	Only systems serving more than 10,000	Surface water systems serving more than 10,000	None		
Inorganic Contaminants	All	All except arsenic and fluoride	None		
Nitrate and Nitrite Contaminants	All	All	AII		
Radionuclides Contaminants	All	None	None		
Total Coliform Rule	All	All	AII		
Surface Water Treatment	Some Only PWS using surface water or ground water under the direct influence of surface water (GWUDI)	Some Only PWS using surface water or GWUDI	Some Only PWS using surface water or GWUDI		
Lead and Copper Rule	All	None	All		
Interim Enhanced Surface Water Treatment Rule	For sanitary surveys all PWS using surface water or GWUDI; for other requirements those systems serving 10,000 or more	For sanitary surveys all PWS using surface water or GWUDI; for other requirements those systems serving 10,000 or more	For sanitary surveys all PWS using surface water or GWUDI; for other requirements those systems serving 10,000 or more		
Stage 1 Disinfectant/Disinfection By-Product Rule	PWS using surface water or GWUDI and serving 10,000 or more people	PWS using surface water or GWUDI and serving 10,000 or more people	PWS using chlorine dioxide and serving 10,000 or more people		
Filter Backwash Recycling Rule	Conventional or direct filtration PWS using surface water or GWUDI and recycle spent filter backwash, thickener supernatant, or liquids from dewatering processes	Conventional or direct filtration PWS using surface water or GWUDI and recycle spent filter backwash, thickener supernatant, or liquids from dewatering processes	Conventional or direct filtration PWS using surface water or GWUDI and recycle spent filter backwash, thickener supernatant, or liquids from dewatering processes		
Public Notification	All	All	All		
Consumer Confidence Rule	All	None	None		

Appendix B

Summaries of State Annual Compliance Reports

CONTENTS

Alabama	Montana B-35
Alaska	Nebraska
American SamoaB–9	Nevada
ArizonaB–10	New Hampshire
Arkansas	New Jersey
California	New Mexico
Colorado	New YorkB-41
Connecticut	North Carolina
Delaware	North Dakota
District of Columbia B-16	Northern Mariana IslandsB-44
Florida	Ohio
Georgia	Oklahoma
Guam	Oregon
HawaiiB-20	Pennsylvania
Idaho	Puerto Rico
Illinois	Rhode IslandB-50
Indiana	South Carolina
Iowa	South Dakota
Kansas	Tennessee
KentuckyB–26	TexasB-54
Louisiana	Utah
Maine	Vermont
MarylandB-29	Virgin Islands
MassachusettsB-30	Virginia
Michigan	Washington
Minnesota	West Virginia B-60
Mississippi	Wisconsin
Missouri	Wyoming

This Appendix presents a summary of each state report in a standardized format. The format includes an overall summary of the violations data specified in Section 1414 of the 1996 Safe Drinking Water Act (SDWA) Amendments (i.e., violations with respect to maximum contaminant levels (MCLs), treatment technique violations, significant monitoring and reporting requirements, significant notification violations, and variances and exemptions).

This Appendix summarizes the data reported by the States, but does not interpret it. Therefore, other factors must be taken into account before drawing conclusions about a State program. For example, public water systems are required to report all violations to the State, but State drinking water programs vary in the regulations they choose to emphasize. A State that decided to focus attention and resources on one particular rule may have discovered and reported many more violations of that rule than a State that chose to focus on a different rule. A disproportionate number of violations in a State could also indicate that the State needs to work with its public water systems to improve their compliance. Readers are cautioned to view the violations data provided in the State summaries within the context of each State and its individual drinking water program.

In 2003, EPA received State Public Water System Compliance Reports from 49 of the 57 primacy states, Commonwealths, Territories, and tribes. As in past years, American Samoa, Guam, and the Northern Mariana Islands did not submit reports, and, with limited exceptions, did not supply information to SDWIS/FED. EPA did not receive a report from Kentucky, Louisiana, Massachusetts, New Jersey, and the Navajo Nation. Appendix B supplies what information is available in SDWIS/FED to indicate violations at public water systems in the Pacific territories. Because the District of Columbia, Wyoming, and most Indian Tribes did not have primary enforcement responsibility for drinking water in calendar year 2003, EPA prepared reports for those jurisdictions.

Violations for 2003

EPA summarizes the number of MCL/MDRL, treatment technique, and significant monitoring and reporting violations¹ reported by each state in six categories:

- Violations of chemical contaminant requirements²
- Violations of the Total Coliform Rule
- Violations of the Surface Water Treatment Rule, Surface Water Treatment Rule, Interim Enhanced Surface Water Treatment Rule, Long Term Enhanced Surface Water Treatment Rule, and Filter Backwash Recycling Rule
- Violations of the Lead and Copper Rule
- Significant Notification or Consumer Confidence Rule Violation
- Violations of the Disinfection/Disinfectant Byproducts Rule

EPA summarizes the numbers of individual public water systems in violation in each of these five categories, as reported by the state. If a state's report did not include information in a category, EPA's summary notes the omission.

2003 Totals

EPA also summarizes the total number of systems in each state, the total number of significant violations reported, the total number of PWSs in violation and significant violations, if the state reported this information. When states did not provide information on the total number of public water systems, EPA supplied that information from the SDWIS/FED.

Systems in Violation

Systems in Violation is defined as the number of different systems with a reported violation of this type. Some states counted a system with multiple violations or violations in more than one category as one violating system. Other states counted a violating system each time it had a violation, or

¹ A comprehensive definition of significant monitoring and reporting violations including exceptions to the definition for the Total Coliform Rule and Lead and Copper Rule appears in Appendix A.

² MCL and significant monitoring violations for organic, inorganic, total trihalomethane (TTHM), nitrate and nitrite, and radionuclide contaminants.

once for each of the regulatory categories in which it had a violation. If EPA's review of a state's report indicated some violating systems were counted more than once, an asterisk notes that the state's number possibly overcounts violating systems.

Variances and Exemptions

There was one reported violation of a variance and exemption (in New York) in 2003.

Where to Obtain the 2003 Annual Public Water Systems Report

If a state's report includes information on how to obtain a copy of the report, that information is provided on the state summary page in this Appendix.

Table B-1: Summary of Elements Reported by States

		Repo	orted or Categ		tion		Provided	Identified Size and Type		Identified Each System with	Provided Information	Provided
State	Submitted Report	CCR	MCL	M/R	TT	Reported on V/E	Inventory Information	of Violating Systems	Enforcement Responses	MCL and TT Violations	to Public on Availability	Additional Information ¹
Alabama	х		х	х	х	х	Х		Х	Х	х	х
Alaska	х	х	х	х	х	х	х		Х	Х	х	х
American Samoa			-	-		-	Die	d not submit re	port.		-	-
Arizona	х	х	х	х	х		х					
Arkansas	х	х	х	х	х	х	Х	х	х	х	х	х
California	х		х			х			х	х	х	х
Colorado	х	х	х	х	х	х	х			х	х	Х
Connecticut	х		х			х	Х	х	х	х	х	х
Delaware	х		х	х	х		х		х		х	Х
District of Columbia							Die	d not submit re	port.		•	
Florida	х	х	х	х	х	х	Х				х	х
Georgia	х	х	х	х	х	х					х	Х
Guam							Die	d not submit re	port.		•	
Hawaii	х	х	х	х	х	х	х	х	х	х	х	Х
Idaho	х	х	х	х	х	х	Х		х		х	х
Illinois	х	х	х	х	х	х	х		х	х	х	Х
Indiana	х	х	х	х	х	х	Х	х	х	х	х	Х
lowa	х	х	х	х	х	х	х		х	Х	х	х
Kansas	х	х	х	х	х	х	х		х	х	х	Х
Kentucky						•	Die	d not submit re	port.		•	
Louisiana							Die	d not submit re	port.			
Maine	х	х	х	х	х		Х		х	х		х
Maryland	х	х	х	х	х	х	х	х	х	х	х	Х
Massachusetts						•	Die	d not submit re	port.		•	
Michigan	х	х	х	х	х	х	х		х	х	х	Х
Minnesota	х	х	х	х	х		х			х	х	Х
Mississippi	х	х	х		Х	х	х		х	х		Х
Missouri	х	х	х	х	Х		х		х	х	х	Х
Montana	х	х	х	х	Х	х	х		х		х	Х
Nebraska	х	х	х	х	Х	х	х		х	Х	х	Х

^{1.} An "x" in this column indicates the state submitted more information in its report than the minimum EPA recommends in guidance.

Table B-1: Summary of Elements Reported by States (continued)

		Repo	orted or Categ		tion		Provided	Identified Size and Type		Identified Each System with	Provided Information	Provided
State	Submitted Report	CCR	MCL	M/R	тт	Reported on V/E	Inventory Information	of Violating Systems	Enforcement Responses	MCL and TT Violations	to Public on Availability	Additional Information ¹
Nevada	х									Х		
New Hampshire	х	х	х	х	х	х	х	х	х	Х	Х	Х
New Jersey						•	Di	d not submit re	port.		•	
New Mexico	х	Х	х		Х	х	х			Х	Х	Х
New York	х		х	Х	х	х	х		х	Х	х	Х
North Carolina	х	х	х	х	х	х	х				х	Х
North Dakota	х	х	х	х	х	х	х			Х	х	х
Northern Mariana Islands						•	Di	d not submit re	port.		•	
Ohio	х	х	х	х	х		х	х		Х	х	х
Oklahoma	х	х	х			х	х		х	Х	х	х
Oregon	х	х	х	х	х	х	х		х	Х	х	х
Pennsylvania	х	х	х	х	х	х	х	х	х	Х	х	х
Puerto Rico	х		х			х	х		х	Х	х	х
Rhode Island	х	Х	х	х	х		х			Х		Х
South Carolina	х	Х	х	х	х	х	х		х	Х	Х	Х
South Dakota	х	Х	х	х	х	х	х		х		х	Х
Tennessee	х	Х	х	х	х		х		х	Х	х	Х
Texas	х	Х	х	х	х	х	х		х	Х		Х
Utah	х	х	х		х	х						
Vermont	х	Х	х	х	х	х	х		х	Х		х
Virgin Islands	х		х			х	х	х	х	Х	х	Х
Virginia	х	Х	х	х	х		х		х	Х	х	х
Washington	х	х	х	х	х	х	х			х	х	х
West Virginia	х	х	х	х	х	х				х	х	х
Wisconsin	х	х	х	х	х		х					х
Wyoming	х	х	х	х	х	х	х			Х	х	х

^{1.} An "x" in this column indicates the state submitted more information in its report than the minimum EPA recommends in guidance.

	MCL/I	MCL/MDRL		Technique	Significant Monitoring		
Violations Category	Violations	Systems in Violation	Violations	Systems in Violation	Violations	Systems in Violation	
Chemical Contaminant Group	3	3			132	20	
Total Coliform Rule	40	35			25	16	
Surface Water Treatment Rule, Interim Enhanced Surface Water Treatment Rule, Long Term Enhanced Surface Water Treatment Rule, and Filter Backwash Recycling Rule			0	0	0	0	
Lead and Copper Rule			0	0	6	6	
Consumer Confidence Report, Public Notification					NR	NR	
Disinfection Byproducts Rule	NR	NR	NR	NR	NR	NR	

Total Number of Regulated Systems	722
Total Number of Systems in Violation	NR
Total Number of Violations	206

Where to Obtain the 2003 Annual State Public Water Systems Report

Alabama's State Report is available by accessing the state's web site or by contacting:

ADEM Drinking Water Branch P. O. Box 301463 Montgomery, AL 36130-1463

Web Site: http://www.adem.state.al.us/viorep2000.html

E-mail: tsd@adem.state.al.us

Alabama's State Report can also be reviewed at the ADEM field offices in Birmingham, Decatur, and Mobile.

	MCL/I	MCL/MDRL		Technique	Significant Monitoring	
Violations Category	Violations	Systems in Violation	Violations	Systems in Violation	Violations	Systems in Violation
Chemical Contaminant Group	3	3			1,887	283
Total Coliform Rule	51	37			798	417
Surface Water Treatment Rule, Interim Enhanced Surface Water Treatment Rule, Long Term Enhanced Surface Water Treatment Rule, and Filter Backwash Recycling Rule			214	67	1,018	122
Lead and Copper Rule			0	0	104	87
Consumer Confidence Report, Public Notification					318	184
Disinfection Byproducts Rule	NR	NR	NR	NR	NR	NR

Total Number of Regulated Systems	1,614
Total Number of Systems in Violation	686
Total Number of Violations	4,393

Where to Obtain the 2003 Annual State Public Water Systems Report

Alaska's State Report is available by accessing the state's web site or by contacting:

ADEC DW/WW Program 555 Cordova Street Anchorage, AK 99501

Web Site: http://www.state.ak.us/dec/deh/water/violations.htm

Telephone: (907) 269-7647

	MCL/I	MDRL	Treatment	Technique	Significant Monitoring	
Violations Category	Violations	Systems in Violation	Violations	Systems in Violation	Violations	Systems in Violation
Chemical Contaminant Group	0	0			0	0
Total Coliform Rule	0	0			0	0
Surface Water Treatment Rule, Interim Enhanced Surface Water Treatment Rule, Long Term Enhanced Surface Water Treatment Rule, and Filter Backwash Recycling Rule			14	14	30	5
Lead and Copper Rule			0	0	6	6
Consumer Confidence Report, Public Notification					0	0
Disinfection Byproducts Rule	0	0	0	0	0	0

Total Number of Regulated Systems	22
Total Number of Systems in Violation	NR
Total Number of Violations	44

Where to Obtain the 2003 Annual State Public Water Systems Report

American Samoa did not publish an Annual Report. EPA generated data from SDWIS/FED.

	MCL/I	MCL/MDRL		Technique	Significant Monitoring	
Violations Category	Violations	Systems in Violation	Violations	Systems in Violation	Violations	Systems in Violation
Chemical Contaminant Group	75	36			76	68
Total Coliform Rule	140	115			22	22
Surface Water Treatment Rule, Interim Enhanced Surface Water Treatment Rule, Long Term Enhanced Surface Water Treatment Rule, and Filter Backwash Recycling Rule			4	4	108	16
Lead and Copper Rule			0	0	197	197
Consumer Confidence Report, Public Notification					389	389
Disinfection Byproducts Rule	NR	NR	NR	NR	NR	NR

Total Number of Regulated Systems	1,602
Total Number of Systems in Violation	422
Total Number of Violations	1,011

Where to Obtain the 2003 Annual State Public Water Systems Report

The state report did not provide information regarding public availability.

	MCL/I	MDRL	Treatment	Technique	Significant Monitoring	
Violations Category	Violations	Systems in Violation	Violations	Systems in Violation	Violations	Systems in Violation
Chemical Contaminant Group	20	7*			0	0
Total Coliform Rule	92	79			194	128
Surface Water Treatment Rule, Interim Enhanced Surface Water Treatment Rule, Long Term Enhanced Surface Water Treatment Rule, and Filter Backwash Recycling Rule			104	26	106	38
Lead and Copper Rule			0	0	5	5
Consumer Confidence Report, Public Notification					0	0
Disinfection Byproducts Rule	NR	NR	NR	NR	NR	NR

^{*} Possible overcounting of violating systems.

Total Number of Regulated Systems	1,139
Total Number of Systems in Violation	234
Total Number of Violations	521

Where to Obtain the 2003 Annual State Public Water Systems Report

Arkansas' State Report is available by accessing the state's web site or by contacting:

Arkansas Department of Health Shared Services 4815 West Markham Street Little Rock, AR 72205-2032

Web Site: http://www.healthyarkansas.com/eng/viol.htm

Attention: David Quattlebaum, Compliance/Enforcement Officer

Telephone: (501) 661-2623

Fax: (501) 661-2032

E-mail: dquattlebaum@healthyarkansas.com

Arkansas' State Report is also available at all local health units in Arkansas.

	MCL/MDRL		Treatment Technique		Significant Monitoring	
Violations Category	Violations	Systems in Violation	Violations	Systems in Violation	Violations	Systems in Violation
Chemical Contaminant Group	172	100*			181	106*
Total Coliform Rule	732	558			1,107	740**
Surface Water Treatment Rule, Interim Enhanced Surface Water Treatment Rule, Long Term Enhanced Surface Water Treatment Rule, and Filter Backwash Recycling Rule			87	41	30	16
Lead and Copper Rule			NR	NR	NR	NR
Consumer Confidence Report, Public Notification					NR	NR
Disinfection Byproducts Rule	NR	NR	NR	NR	NR	NR

^{*} Possible overcounting of violating systems.

^{**} The state report gives different counts in the text and in the accompanying tables. Counts from the text of the report are shown here.

Total Number of Regulated Systems	7,575†
Total Number of Systems in Violation	NR
Total Number of Violations	2,309

[†] State did not submit the information, so the information was generated from SDWIS/FED.

Where to Obtain the 2003 Annual State Public Water Systems Report

California's State Report is available by accessing the state's web site or by contacting:

Department of Health Services

Web Site: http://www.dhs.ca.gov/ps/ddwem/publications/pubindex.htm

Telephone: (916) 449-5577

	MCL/I	MCL/MDRL		Treatment Technique		Significant Monitoring	
Violations Category	Violations	Systems in Violation	Violations	Systems in Violation	Violations	Systems in Violation	
Chemical Contaminant Group	6	6			281	152	
Total Coliform Rule	65	58			404	269	
Surface Water Treatment Rule, Interim Enhanced Surface Water Treatment Rule, Long Term Enhanced Surface Water Treatment Rule, and Filter Backwash Recycling Rule			59	33	16	10	
Lead and Copper Rule			3	2	33	32	
Consumer Confidence Report, Public Notification					87	85	
Disinfection Byproducts Rule	0	0	2	2	12	4	

Total Number of Regulated Systems	2,083
Total Number of Systems in Violation	NR
Total Number of Violations	968

Where to Obtain the 2003 Annual State Public Water Systems Report

Colorado's State Report is available by accessing the state's web site or by contacting:

Colorado Department of Public Health and Environment

Water Quality Control Division

Attention: Annual Compliance Report

CADM-B2

4300 Cherry Creek Drive South

Denver, CO 80246

Web Site: http://www.cdphe.state.co.us/wq/Drinking_Water/Drinking_Water_Program_Home.htm

Lori Gerzina

WQCD Compliance Assurance & Data Management Unit

Telephone: (303) 692-3587 E-mail: lori.gerzina@state.co.us

	MCL/I	MDRL	Treatment Technique		Significant Monitoring	
Violations Category	Violations	Systems in Violation	Violations	Systems in Violation	Violations	Systems in Violation
Chemical Contaminant Group	34	17*			4,442	674*
Total Coliform Rule	508	298			2,124	1,006
Surface Water Treatment Rule, Interim Enhanced Surface Water Treatment Rule, Long Term Enhanced Surface Water Treatment Rule, and Filter Backwash Recycling Rule			NR	NR	NR	NR
Lead and Copper Rule			16	16	98	95
Consumer Confidence Report, Public Notification					NR	NR
Disinfection Byproducts Rule	NR	NR	NR	NR	NR	NR

^{*} Possible overcounting of violating systems.

Total Number of Regulated Systems	2,969
Total Number of Systems in Violation	NR**
Total Number of Violations	7,222

^{**} The state reported total number of systems with MCL and Treatment Technique violations (326) and total number of systems with Significant Monitoring and Reporting violations (946) separately.

Where to Obtain the 2003 Annual State Public Water Systems Report

Connecticut's State Report is available by accessing the state's web site or by contacting:

Drinking Water Division Offices Department of Public Health 450 Capitol Avenue Hartford, CT 06106-1365

Web Site: http://www.dph.state.ct.us/BRS/Water/Utility/Reports.htm

Telephone: (860) 509-7333

	MCL/I	MDRL	Treatment Technique		Significant Monitoring	
Violations Category	Violations	Systems in Violation	Violations	Systems in Violation	Violations	Systems in Violation
Chemical Contaminant Group	9	8			0	0
Total Coliform Rule	41	36			0	0
Surface Water Treatment Rule, Interim Enhanced Surface Water Treatment Rule, Long Term Enhanced Surface Water Treatment Rule, and Filter Backwash Recycling Rule			1	1	0	0
Lead and Copper Rule			0	0	8	8
Consumer Confidence Report, Public Notification					NR	NR
Disinfection Byproducts Rule	NR	NR	NR	NR	NR	NR

Total Number of Regulated Systems	519
Total Number of Systems in Violation	86
Total Number of Violations	59

Where to Obtain the 2003 Annual State Public Water Systems Report

Delaware's State Report is available by contacting:

Office of Drinking Water Division of Public Health Blue Hen Corporate Center 655 Bay Road, Suite 203 Dover, DE 19903

Telephone: (302) 739-5410

Fax: (302) 739-8388

District of Columbia 2003 PWS Compliance Report

Violations for 2003

	MCL/I	MDRL	Treatment Technique		Significant Monitoring	
Violations Category	Violations	Systems in Violation	Violations	Systems in Violation	Violations	Systems in Violation
Chemical Contaminant Group	0	0			0	0
Total Coliform Rule	0	0			0	0
Surface Water Treatment Rule, Interim Enhanced Surface Water Treatment Rule, Long Term Enhanced Surface Water Treatment Rule, and Filter Backwash Recycling Rule			0	0	0	0
Lead and Copper Rule			0	0	0	0
Consumer Confidence Report, Public Notification					0	0
Disinfection Byproducts Rule	0	0	0	0	0	0

Total Number of Regulated Systems	2
Total Number of Systems in Violation	0
Total Number of Violations	0

Where to Obtain the 2003 Annual State Public Water Systems Report

District of Columbia did not publish an Annual Report. EPA generated data from SDWIS/FED.

	MCL/I	MDRL	Treatment Technique		Significant Monitoring	
Violations Category	Violations	Systems in Violation	Violations	Systems in Violation	Violations	Systems in Violation
Chemical Contaminant Group	21	20*			149	149
Total Coliform Rule	276	242			694	530
Surface Water Treatment Rule, Interim Enhanced Surface Water Treatment Rule, Long Term Enhanced Surface Water Treatment Rule, and Filter Backwash Recycling Rule			2	2	0	0
Lead and Copper Rule			0	0	74	68
Consumer Confidence Report, Public Notification					149	149
Disinfection Byproducts Rule						

^{*} Possible overcounting of violating systems.

Total Number of Regulated Systems	6,500
Total Number of Systems in Violation	NR
Total Number of Violations	1,365

Where to Obtain the 2003 Annual State Public Water Systems Report

Florida's State Report is available by accessing the state's web site:

Web Site: http://www.dep.state.fl.us/water/drinkingwater

	MCL/I	MDRL	Treatment	Technique	Significant	Monitoring
Violations Category	Violations	Systems in Violation	Violations	Systems in Violation	Violations	Systems in Violation
Chemical Contaminant Group	5	5*			237	198*
Total Coliform Rule	133	106			593	396
Surface Water Treatment Rule, Interim Enhanced Surface Water Treatment Rule, Long Term Enhanced Surface Water Treatment Rule, and Filter Backwash Recycling Rule			1	1	0	0
Lead and Copper Rule			0	0	328	326
Consumer Confidence Report, Public Notification					459	399
Disinfection Byproducts Rule	10	4	1	1	8	3

^{*} Possible overcounting of violating systems.

Total Number of Regulated Systems	2,483†
Total Number of Systems in Violation	NR
Total Number of Violations	1,775

[†] State did not submit the information, so the information was generated from SDWIS/FED.

Where to Obtain the 2003 Annual State Public Water Systems Report

Georgia's State Report is available by accessing the state's website or by contacting:

Department of Natural Resources Environmental Protection Division Drinking Water Compliance and Enforcement Program 2 Martin Luther King, Jr. Drive, Suite 1362 East Atlanta, GA 30334

Web Site: http://www.gadnr.org Attention: Doug Davenport Telephone: (404) 651-5162

	MCL/I	MDRL	Treatment Technique		Significant Monitoring	
Violations Category	Violations	Systems in Violation	Violations	Systems in Violation	Violations	Systems in Violation
Chemical Contaminant Group	0	0			0	0
Total Coliform Rule	0	0			0	0
Surface Water Treatment Rule, Interim Enhanced Surface Water Treatment Rule, Long Term Enhanced Surface Water Treatment Rule, and Filter Backwash Recycling Rule			0	0	0	0
Lead and Copper Rule			0	0	2	2
Consumer Confidence Report, Public Notification					0	0
Disinfection Byproducts Rule	0	0	0	0	0	0

Total Number of Regulated Systems	12
Total Number of Systems in Violation	NR
Total Number of Violations	2

Where to Obtain the 2003 Annual State Public Water Systems Report

Guam did not publish an Annual Report. EPA generated data from SDWIS/FED.

	MCL/I	MDRL	Treatment	Technique	Significant Monitoring	
Violations Category	Violations	Systems in Violation	Violations	Systems in Violation	Violations	Systems in Violation
Chemical Contaminant Group	0	0			0	0
Total Coliform Rule	1	1			0	0
Surface Water Treatment Rule, Interim Enhanced Surface Water Treatment Rule, Long Term Enhanced Surface Water Treatment Rule, and Filter Backwash Recycling Rule			24	2	0	0
Lead and Copper Rule			0	0	0	0
Consumer Confidence Report, Public Notification					0	0
Disinfection Byproducts Rule	NR	NR	NR	NR	NR	NR

Total Number of Regulated Systems	131
Total Number of Systems in Violation	3
Total Number of Violations	25

Where to Obtain the 2003 Annual State Public Water Systems Report

Hawaii's State Report is available by contacting:

Hawaii Department of Health Safe Drinking Water Branch Environmental Management Division 919 Ala Moana Boulevard, Room 308 Honolulu, HI 96814-4920

Attention: William Wong, P.E., Chief

Telephone: (808) 586-4258

Fax: (808) 586-4351

E-mail: bwong@eha.health.state.hi.us

	MCL/I	MDRL	Treatment	Technique	Significant	Monitoring
Violations Category	Violations	Systems in Violation	Violations	Systems in Violation	Violations	Systems in Violation
Chemical Contaminant Group	14	9			175	116
Total Coliform Rule	161	129			353	293
Surface Water Treatment Rule, Interim Enhanced Surface Water Treatment Rule, Long Term Enhanced Surface Water Treatment Rule, and Filter Backwash Recycling Rule			7	7	0	0
Lead and Copper Rule			9	9	134	114
Consumer Confidence Report, Public Notification					NR	NR
Disinfection Byproducts Rule	NR	NR	NR	NR	NR	NR

Total Number of Regulated Systems	2,052
Total Number of Systems in Violation	575
Total Number of Violations	853

Where to Obtain the 2003 Annual State Public Water Systems Report

Idaho's State Report is available by accessing the state's web site or by contacting:

Idaho Department of Environmental Quality's six regional offices or the state's seven district health departments.

Web Site: http://www.deq.state.id.us/water/data reports/drinking water/reports.cfm

DEQ Regional Offices and District Health Departments

North Idaho Coeur d'Alene Regional Office 2110 Ironwood Parkway Coeur d'Alene, ID 83814 (208) 769-1422

North Central Idaho Lewiston Regional Office 1118 F Street Lewiston, ID 83501 (208) 799-4370

South Central Idaho Twin Falls Regional Office 601 Pole Line Road, Suite 2 Twin Falls, ID 83301 (208) 736-2190

Southeast Idaho Pocatello Regional Office 444 Hospital Way, #300 Pocatello, ID 83201 (208) 236-6160 Southwest Idaho Boise Regional Office 1445 North Orchard Boise, ID 83706-2239 (208) 373-0550

Eastern Idaho Idaho Falls Regional Office 900 N. Skyline, Suite B Idaho Falls, ID 83402 (208) 528-2650 Health District 1 Panhandle Health District Dept. 322 Marion Sandpoint, ID 83864 (208) 265-6384

Health District 2 North Central District Dept. 215 10th Street Lewiston, ID 83501 (208) 799-3100

Health District 3 Southwest District Health Dept. 920 Main Street Caldwell, ID 83605 (208) 455-5403

Health District 4 Central District Health Dept. 707 North Armstrong Place Boise, ID 83704

(208) 587-9225

Health District 5 South Central District Health Dept. 1020 Washington Street North Twin Falls, ID 83301 (208) 734-5900, Ext. 213

Health District 6 Southeastern District Health Dept. 1901 Alvin Ricken Drive Pocatello, ID 83201-2727 (208) 233-9080, Ext. 320

Health District 7 District Seven Health Dept. 254 "E" Street Idaho Falls, ID 83403-3597

(208) 523-5382

	MCL/I	MDRL	Treatment Technique		Significant Monitoring	
Violations Category	Violations	Systems in Violation	Violations	Systems in Violation	Violations	Systems in Violation
Chemical Contaminant Group	593	119			1,113	90
Total Coliform Rule	101	98			176	126
Surface Water Treatment Rule, Interim Enhanced Surface Water Treatment Rule, Long Term Enhanced Surface Water Treatment Rule, and Filter Backwash Recycling Rule			0	0	0	0
Lead and Copper Rule			11	8	18	15
Consumer Confidence Report, Public Notification					49	49
Disinfection Byproducts Rule	0	0	5	2	16	6

Total Number of Regulated Systems	5,956
Total Number of Systems in Violation	442
Total Number of Violations	2,082

Where to Obtain the 2003 Annual State Public Water Systems Report

Illinois' State Report is available by contacting:

Illinois EPA's Division of Public Water Supplies

Telephone: (217) 782-9470

	MCL/I	MDRL	Treatment Technique		Significant Monitoring	
Violations Category	Violations	Systems in Violation	Violations	Systems in Violation	Violations	Systems in Violation
Chemical Contaminant Group	69**	43*/**			2,251**	364*/**
Total Coliform Rule	484**	399**			2,483**	1,483**
Surface Water Treatment Rule, Interim Enhanced Surface Water Treatment Rule, Long Term Enhanced Surface Water Treatment Rule, and Filter Backwash Recycling Rule			10**	4	7	1
Lead and Copper Rule			0**	0**	92**	62**
Consumer Confidence Report, Public Notification					120**	95**
Disinfection Byproducts Rule	0	0	NR	NR	0	0

^{*} Possible overcounting of violating systems.

^{**} The state report gives different counts in the report than in the appended table. Counts from the report are shown here.

Total Number of Regulated Systems	4,425
Total Number of Systems in Violation	1,855
Total Number of Violations	5,516***

^{***} Total violations in the appended table (3,241) differs from the calculated total (5,516) from the report.

Where to Obtain the 2003 Annual State Public Water Systems Report

Indiana's State Report is available by accessing the state's web site or contacting:

Indiana Department of Environmental Management Office of Water Management Drinking Water Branch

Web Site: http://www.in.gov/idem/water/dwb/compliance/index.html

Telephone: (317) 308-3280

	MCL/I	MCL/MDRL		Treatment Technique		Significant Monitoring	
Violations Category	Violations	Systems in Violation	Violations	Systems in Violation	Violations	Systems in Violation	
Chemical Contaminant Group	51	27*			442	308*	
Total Coliform Rule	166	105			325	213	
Surface Water Treatment Rule, Interim Enhanced Surface Water Treatment Rule, Long Term Enhanced Surface Water Treatment Rule, and Filter Backwash Recycling Rule			6	3	0	0	
Lead and Copper Rule			0	0	58	26	
Consumer Confidence Report, Public Notification					17	17	
Disinfection Byproducts Rule	NR	NR	NR	NR	NR	NR	

^{*} Possible overcounting of violating systems

Total Number of Regulated Systems	2,037
Total Number of Systems in Violation	NR**
Total Number of Violations	1,065

^{**} The state reported the total number of systems with MCL, Treatment Technique, and Action Level violations (168) and the total number of systems with Significant Monitoring and Reporting violations (387) separately.

Where to Obtain the 2003 Annual State Public Water Systems Report

lowa's State Report is available by accessing the state's web site:

Web Site: http://www.state.ia.us/epd/wtrsuply/report/03report.htm

	MCL/I	MCL/MDRL		Treatment Technique		Significant Monitoring	
Violations Category	Violations	Systems in Violation	Violations	Systems in Violation	Violations	Systems in Violation	
Chemical Contaminant Group	68	32			11	10	
Total Coliform Rule	38	35			52	36	
Surface Water Treatment Rule, Interim Enhanced Surface Water Treatment Rule, Long Term Enhanced Surface Water Treatment Rule, and Filter Backwash Recycling Rule			14	9	7	3	
Lead and Copper Rule			3	3	7	7	
Consumer Confidence Report, Public Notification					153	153	
Disinfection Byproducts Rule	14	3	3	1	2	1*	

^{*} The state report gives different counts in the report than in the appended table. Counts from the report are shown here.

Total Number of Regulated Systems	1,069
Total Number of Systems in Violation	195
Total Number of Violations	372

Where to Obtain the 2003 Annual State Public Water Systems Report

Kansas' State Report is available by accessing the state's web site or by contacting:

Kansas Department of Health and Environment

Bureau of Water

1000 SW Jackson, Suite 420 Topeka, KS 66612-1367

Web Site: http://www.kdhe.state.ks.us/pws

Attention: Patti J. Croy

Telephone: (785) 296-3016

Fax: (785) 296-5509

E-mail: pcroy@kdhe.state.ks.us

State of Kentucky 2003 PWS Compliance Report

Violations for 2003

	MCL/I	MDRL	Treatment Technique		Significant Monitoring	
Violations Category	Violations	Systems in Violation	Violations	Systems in Violation	Violations	Systems in Violation
Chemical Contaminant Group	3	3			1	1
Total Coliform Rule	28	20			72	33
Surface Water Treatment Rule, Interim Enhanced Surface Water Treatment Rule, Long Term Enhanced Surface Water Treatment Rule, and Filter Backwash Recycling Rule			6	4	11	3
Lead and Copper Rule			0	0	86	70
Consumer Confidence Report, Public Notification					31	17
Disinfection Byproducts Rule	1	1	1	1	0	0

Total Number of Regulated Systems	619
Total Number of Systems in Violation	NR
Total Number of Violations	240

Where to Obtain the 2003 Annual State Public Water Systems Report

Kentucky did not publish an Annual Report. EPA generated data from SDWIS/FED.

State of Louisiana 2003 PWS Compliance Report

Violations for 2003

	MCL/I	MDRL	Treatment	Technique	Significant	Monitoring
Violations Category	Violations	Systems in Violation	Violations	Systems in Violation	Violations	Systems in Violation
Chemical Contaminant Group	5	3			0	0
Total Coliform Rule	141	114			31	26
Surface Water Treatment Rule, Interim Enhanced Surface Water Treatment Rule, Long Term Enhanced Surface Water Treatment Rule, and Filter Backwash Recycling Rule			6	3	0	0
Lead and Copper Rule			0	0	24	24
Consumer Confidence Report, Public Notification					886	683
Disinfection Byproducts Rule	5	3	5	3	0	0

Total Number of Regulated Systems	1,639
Total Number of Systems in Violation	NR
Total Number of Violations	1,103

Where to Obtain the 2003 Annual State Public Water Systems Report

Louisiana did not publish an Annual Report. EPA generated data from SDWIS/FED.

	MCL/I	MDRL	Treatment	Technique	Significant	Monitoring
Violations Category	Violations	Systems in Violation	Violations	Systems in Violation	Violations	Systems in Violation
Chemical Contaminant Group	7	7*			58	14*
Total Coliform Rule	360	222			1,005	532
Surface Water Treatment Rule, Interim Enhanced Surface Water Treatment Rule, Long Term Enhanced Surface Water Treatment Rule, and Filter Backwash Recycling Rule			13	12	2	2
Lead and Copper Rule			62	54	53	32
Consumer Confidence Report, Public Notification					29	22
Disinfection Byproducts Rule	4	2	0	0	0	0

^{*} Possible overcounting of violating systems.

Total Number of Regulated Systems	2,124
Total Number of Systems in Violation	760
Total Number of Violations	1,593**

^{**} Total violations in the report (1,587) is less than the calculated total (1,593). The difference is due to the inclusion of the new Disinfection Byproducts Rule and the Interim Enhanced Surface Water Treatment Rule.

Where to Obtain the 2003 Annual State Public Water Systems Report

Maine's State Report is available by contacting:

Maine Drinking Water Program

Attention: David E. Robbins, Compliance Section Manager

Telephone: (207) 287-8403

Fax: (207) 287-4172

	MCL/I	MDRL	Treatment	Technique	Significant	Monitoring
Violations Category	Violations	Systems in Violation	Violations	Systems in Violation	Violations	Systems in Violation
Chemical Contaminant Group	24	20*			48	36
Total Coliform Rule	355	323*			187	96
Surface Water Treatment Rule, Interim Enhanced Surface Water Treatment Rule, Long Term Enhanced Surface Water Treatment Rule, and Filter Backwash Recycling Rule			8	2	1	1
Lead and Copper Rule			16	16	114	111*
Consumer Confidence Report, Public Notification					74	74
Disinfection Byproducts Rule	0	0	NR	NR	0	0

^{*} Possible overcounting of violating systems.

Total Number of Regulated Systems	3,750
Total Number of Systems in Violation	597
Total Number of Violations	747

Where to Obtain the 2003 Annual State Public Water Systems Report

Maryland's State Report is available by accessing the state's web site or by contacting:

Nancy Reilman Maryland Department of the Environment Water Supply Program

Web Site: http://www.mde.state.md.us

Telephone: (410) 631-3729

State of Massachusetts 2003 PWS Compliance Report

Violations for 2003

	MCL/I	MDRL	Treatment	Technique	Significant Monitoring	
Violations Category	Violations	Systems in Violation	Violations	Systems in Violation	Violations	Systems in Violation
Chemical Contaminant Group	7	5			0	0
Total Coliform Rule	110	82			53	46
Surface Water Treatment Rule, Interim Enhanced Surface Water Treatment Rule, Long Term Enhanced Surface Water Treatment Rule, and Filter Backwash Recycling Rule			5	5	0	0
Lead and Copper Rule			73	61	145	111
Consumer Confidence Report, Public Notification					17	17
Disinfection Byproducts Rule	1	1	1	1	4	3

Total Number of Regulated Systems	1,685
Total Number of Systems in Violation	NR
Total Number of Violations	416

Where to Obtain the 2003 Annual State Public Water Systems Report

Massachusetts did not publish an Annual Report. EPA generated data from SDWIS/FED.

	MCL/MDRL		Treatment Technique		Significant Monitoring	
Violations Category	Violations	Systems in Violation	Violations	Systems in Violation	Violations	Systems in Violation
Chemical Contaminant Group	4	4			158	36
Total Coliform Rule	256	234			747	613
Surface Water Treatment Rule, Interim Enhanced Surface Water Treatment Rule, Long Term Enhanced Surface Water Treatment Rule, and Filter Backwash Recycling Rule			1	1	0	0
Lead and Copper Rule			0	0	31	31
Consumer Confidence Report, Public Notification					13	13
Disinfection Byproducts Rule	0	0	0	0	6	5

Total Number of Regulated Systems	12,110
Total Number of Systems in Violation	911*
Total Number of Violations	1,216**

^{*} Includes systems that violated the Interim Enhanced Surface Water Treatment Rule and the Disinfection Byproducts Rule.

Where to Obtain the 2003 Annual State Public Water Systems Report

Michigan's State Report is available by accessing the state's web site or by contacting:

Mr. Dan Dettweiler

Telephone: (517) 241-1373 E-mail: dettweid@michigan.gov

Ms. Kris Philip

Telephone: (517) 241-1238 E-mail: philipk@michigan.gov

Web Site: http://www.michigan.gov/deq/0,1607,7-135-3313_3675_3691---,00.html

^{**} Total violations in the report (1,223) differs from the calculated total (1,216). NOTE: A revised version of the Michigan 2003 ACR Report was made available in July 2005. The data in the revised version may differ from this summary.

	MCL/MDRL		Treatment Technique		Significant Monitoring	
Violations Category	Violations	Systems in Violation	Violations	Systems in Violation	Violations	Systems in Violation
Chemical Contaminant Group	9*	9*			0	0
Total Coliform Rule	276	275			86	68
Surface Water Treatment Rule, Interim Enhanced Surface Water Treatment Rule, Long Term Enhanced Surface Water Treatment Rule, and Filter Backwash Recycling Rule			61	33	14	8
Lead and Copper Rule			2	2	69	66
Consumer Confidence Report, Public Notification					20	14
Disinfection Byproducts Rule	NR	NR	NR	NR	NR	NR

^{*} The state report gives different counts in the report conclusion than in the text of the report. Counts from the report conclusion are shown here.

Total Number of Regulated Systems	8,300
Total Number of Systems in Violation	431
Total Number of Violations	537

Where to Obtain the 2003 Annual State Public Water Systems Report

Minnesota's State Report is available by accessing the state's web site or by contacting:

Minnesota Department of Health Division of Environmental Health Drinking Water Protection Section

P.O. Box 64975

St. Paul, MN 55164-0975

Web Site: http://www.health.state.mn.us/divs/eh/water/com/dwar/report03.html

Attention: Dennis Maki

Telephone: (651) 215-0770

Email: dennis.e.maki@health.state.mn.us

	MCL/I	MDRL	Treatment Technique		Significant Monitoring	
Violations Category	Violations	Systems in Violation	Violations	Systems in Violation	Violations	Systems in Violation
Chemical Contaminant Group	5	5			25	25*
Total Coliform Rule	44	42			49	45*
Surface Water Treatment Rule, Interim Enhanced Surface Water Treatment Rule, Long Term Enhanced Surface Water Treatment Rule, and Filter Backwash Recycling Rule			0	0	NR	NR
Lead and Copper Rule			0	0	6	6
Consumer Confidence Report, Public Notification					382	382
Disinfection Byproducts Rule	NR	NR	NR	NR	NR	NR

^{*} Possible overcounting of violating systems.

Total Number of Regulated Systems	1,380
Total Number of Systems in Violation	NR
Total Number of Violations	431

Where to Obtain the 2003 Annual State Public Water Systems Report

Mississippi's State Report is available by contacting:

Joan Cockrell

Bureau of Public Water Supply

Telephone: (601) 576-7528

	MCL/MDRL		Treatment Technique		Significant Monitoring	
Violations Category	Violations	Systems in Violation	Violations	Systems in Violation	Violations	Systems in Violation
Chemical Contaminant Group	28	24			252	88
Total Coliform Rule	527	339			960	523
Surface Water Treatment Rule, Interim Enhanced Surface Water Treatment Rule, Long Term Enhanced Surface Water Treatment Rule, and Filter Backwash Recycling Rule			7	6	0	0
Lead and Copper Rule			0	0	101	101
Consumer Confidence Report, Public Notification					485	288
Disinfection Byproducts Rule	NR	NR	NR	NR	NR	NR

Total Number of Regulated Systems	2,668
Total Number of Systems in Violation	NR
Total Number of Violations	2,360

Where to Obtain the 2003 Annual State Public Water Systems Report

Missouri's State Report is available by accessing the state's web site or by contacting:

Missouri Department of Natural Resources Public Drinking Water Branch Water Protection Program P.O. Box 176 Jefferson City, MO 65102

Web Site: http://www.dnr.state.mo.us/wpscd/wpcp/dw-index.htm

Telephone: (800) 361-4827 or (573) 751-5331

	MCL/I	MDRL	Treatment Technique		Significant Monitoring	
Violations Category	Violations	Systems in Violation	Violations	Systems in Violation	Violations	Systems in Violation
Chemical Contaminant Group	27	11*			853	193
Total Coliform Rule	231	167			794	433
Surface Water Treatment Rule, Interim Enhanced Surface Water Treatment Rule, Long Term Enhanced Surface Water Treatment Rule, and Filter Backwash Recycling Rule			7	7	36	8
Lead and Copper Rule			52	52	273	94
Consumer Confidence Report, Public Notification					11	11
Disinfection Byproducts Rule	0	0	NR	NR	0	0

^{*} Possible overcounting of violating systems.

Total Number of Regulated Systems	2,046
Total Number of Systems in Violation	NR
Total Number of Violations	2,284

Where to Obtain the 2003 Annual State Public Water Systems Report

Montana's State Report is available by contacting:

Montana Department of Environmental Quality P.O. Box 200901 Helena, MT 59620-0901

John Camden, Section Supervisor Public Water Supply Section Telephone: (406) 444-4071

Jon Dilliard, Manager

Public Water & Subdivisions Bureau Telephone: (406) 444-2409

	MCL/MDRL		Treatment Technique		Significant Monitoring	
Violations Category	Violations	Systems in Violation	Violations	Systems in Violation	Violations	Systems in Violation
Chemical Contaminant Group	105	53			33	12
Total Coliform Rule	234	177			184*	152
Surface Water Treatment Rule, Interim Enhanced Surface Water Treatment Rule, Long Term Enhanced Surface Water Treatment Rule, and Filter Backwash Recycling Rule			1	1	1	1
Lead and Copper Rule			2	2	7	7
Consumer Confidence Report, Public Notification					33	33
Disinfection Byproducts Rule	NR	NR	NR	NR	NR	NR

^{*} The state report gives different counts in the text of the report than in the accompanying table. Counts from the text are shown here.

Total Number of Regulated Systems	1,375
Total Number of Systems in Violation	375
Total Number of Violations	600

Where to Obtain the 2003 Annual State Public Water Systems Report

Nebraska's State Report is available by accessing the state's web site or by contacting:

Nebraska Department of Health and Human Services Regulation and Licensure 301 Centennial Mall South

P.O. Box 95007 Lincoln, NE 68509

Web Site: http://www.hhs.state.ne.us/enh/pwsindex.htm

Attention: Jo Ann Wagner Telephone: (402) 471-2541

Fax: (402) 471-6436

E-mail: joann.wagner@hhss.state.ne.us

Nebraska's State Report is also available through the Nebraska Library Commission.

	MCL/MDRL		Treatment Technique		Significant Monitoring	
Violations Category	Violations	Systems in Violation	Violations	Systems in Violation	Violations	Systems in Violation
Chemical Contaminant Group	1†	1†			0†	0†
Total Coliform Rule	69†	57†			183†	128†
Surface Water Treatment Rule, Interim Enhanced Surface Water Treatment Rule, Long Term Enhanced Surface Water Treatment Rule, and Filter Backwash Recycling Rule			1†	1†	0†	0†
Lead and Copper Rule			1†	1†	28	22
Consumer Confidence Report, Public Notification					93	54
Disinfection Byproducts Rule	0†	0†	0†	0†	0†	0†

[†] State did not submit the information, so the information was generated from SDWIS/FED.

Total Number of Regulated Systems	613
Total Number of Systems in Violation	216
Total Number of Violations	565*

^{*} Total violations in the report (565) differs from the calculated total (376).

Where to Obtain the 2003 Annual State Public Water Systems Report

Nevada's Report is available in public libraries around the state.

	MCL/MDRL		Treatment Technique		Significant Monitoring	
Violations Category	Violations	Systems in Violation	Violations	Systems in Violation	Violations	Systems in Violation
Chemical Contaminant Group	20	19			357	52
Total Coliform Rule	214	167			221	174
Surface Water Treatment Rule, Interim Enhanced Surface Water Treatment Rule, Long Term Enhanced Surface Water Treatment Rule, and Filter Backwash Recycling Rule			1	1	0	0
Lead and Copper Rule			10	10	24	24
Consumer Confidence Report, Public Notification					20	20
Disinfection Byproducts Rule	16	6	4	2	3	2

Total Number of Regulated Systems	2,243
Total Number of Systems in Violation	NR
Total Number of Violations	890

Where to Obtain the 2003 Annual State Public Water Systems Report

New Hampshire's State Report is available by accessing the state's web site or by contacting:

New Hampshire Department of Environmental Services Water Division, Water Supply Engineering Bureau 29 Hazen Drive P.O. Box 95 Concord, NH 03301

00110014, 1111 00001

Web Site: http://www.des.state.nh.us/wseb

Attention: Laurie Cullerot Telephone: (603) 271-2954

E-mail: lcullerot@des.state.nh.us

State of New Jersey 2003 PWS Compliance Report

Violations for 2003

	MCL/I	MDRL	Treatment Technique		Significant Monitoring	
Violations Category	Violations	Systems in Violation	Violations	Systems in Violation	Violations	Systems in Violation
Chemical Contaminant Group	13	10			62	19
Total Coliform Rule	160	117			640	485
Surface Water Treatment Rule, Interim Enhanced Surface Water Treatment Rule, Long Term Enhanced Surface Water Treatment Rule, and Filter Backwash Recycling Rule			0	0	0	0
Lead and Copper Rule			0	0	115	111
Consumer Confidence Report, Public Notification					0	0
Disinfection Byproducts Rule	0	0	0	0	15	13

Total Number of Regulated Systems	4,121
Total Number of Systems in Violation	NR
Total Number of Violations	1,005

Where to Obtain the 2003 Annual State Public Water Systems Report

New Jersey did not publish an Annual Report. EPA generated data from SDWIS/FED.

	MCL/I	MDRL	Treatment	Technique	Significant	Monitoring
Violations Category	Violations	Systems in Violation	Violations	Systems in Violation	Violations	Systems in Violation
Chemical Contaminant Group	34	16*			NR	NR
Total Coliform Rule	92	83			177	118
Surface Water Treatment Rule, Interim Enhanced Surface Water Treatment Rule, Long Term Enhanced Surface Water Treatment Rule, and Filter Backwash Recycling Rule			29	9	1	1
Lead and Copper Rule			0	0	16	16
Consumer Confidence Report, Public Notification					573	391
Disinfection Byproducts Rule	NR	NR	NR	NR	NR	NR

^{*} Possible overcounting of violating systems.

Total Number of Regulated Systems	1,246
Total Number of Systems in Violation	441
Total Number of Violations	922

Where to Obtain the 2003 Annual State Public Water Systems Report

New Mexico's State Report is available by accessing the state's web site or by contacting:

Fernando Martinez Drinking Water Bureau New Mexico Environment Department 525 Camino de los Marquez Santa Fe, NM 87505

Web Site: http://www.nmenv.state.nm.us/dwb/dwbtop.html

Telephone: (505) 827-1400

Telephone (toll-free): (877) 654-8720

	MCL/I	MDRL	Treatment	Technique	Significant	Monitoring
Violations Category*	Violations	Systems in Violation	Violations	Systems in Violation	Violations	Systems in Violation
Chemical Contaminant Group	NR	NR			NR	NR
Total Coliform Rule	NR	NR			NR	NR
Surface Water Treatment Rule, Interim Enhanced Surface Water Treatment Rule, Long Term Enhanced Surface Water Treatment Rule, and Filter Backwash Recycling Rule			NR	NR	NR	NR
Lead and Copper Rule			NR	NR	NR	NR
Consumer Confidence Report, Public Notification					NR	NR
Disinfection Byproducts Rule	NR	NR	NR	NR	NR	NR

^{*} State submitted the information without a breakdown by rule.

Total Number of Regulated Systems	10,081
Total Number of Systems in Violation	2,481
Total Number of Violations	7,133

Where to Obtain the 2003 Annual State Public Water Systems Report

New York's State Report is available by accessing the state's web site.

Web Site: http://www.health.state.ny.us/nysdoh/water/violations/2003/2003_compliance_report.htm

	MCL/I	MCL/MDRL		Treatment Technique		Significant Monitoring	
Violations Category	Violations	Systems in Violation	Violations	Systems in Violation	Violations	Systems in Violation	
Chemical Contaminant Group	87	44*			14,687	11,283*	
Total Coliform Rule	425	361*			4,369	2,637*	
Surface Water Treatment Rule, Interim Enhanced Surface Water Treatment Rule, Long Term Enhanced Surface Water Treatment Rule, and Filter Backwash Recycling Rule			7	5	0	0	
Lead and Copper Rule			0	0	219	192*	
Consumer Confidence Report, Public Notification					5,889	2,892*	
Disinfection Byproducts Rule	112**	42**	0	0	291	291	

^{*} Possible overcounting of violating systems.

^{**} Values based on MCL=0.08mg/l

Total Number of Regulated Systems	6,948
Total Number of Systems in Violation	4,521
Total Number of Violations	14,340***

^{***} Total violations in the report (14,340) differs from the calculated total (26,086).

Where to Obtain the 2003 Annual State Public Water Systems Report

North Carolina's State Report is available by accessing the state's web site or by contacting:

EPA's Safe Drinking Water Hotline Telephone: (800) 426-4791

North Carolina Public Water Supply Section

Telephone: (919) 715-3243

Web Site: http://www.deh.enr.state.nc.us/pws

E-mail: Martha.Fillinger@ncmail.net

	MCL/I	MDRL	Treatment Technique		Significant Monitoring	
Violations Category	Violations	Systems in Violation	Violations	Systems in Violation	Violations	Systems in Violation
Chemical Contaminant Group	1	1			22	2
Total Coliform Rule	17	14			84	69
Surface Water Treatment Rule, Interim Enhanced Surface Water Treatment Rule, Long Term Enhanced Surface Water Treatment Rule, and Filter Backwash Recycling Rule			3	3	0	0
Lead and Copper Rule			0	0	5	5
Consumer Confidence Report, Public Notification					46	37
Disinfection Byproducts Rule	0	0	0	0	0	0

Total Number of Regulated Systems	531
Total Number of Systems in Violation	92
Total Number of Violations	132*

^{*} Total violations in the report (132) differs from the calculated total (131). The difference is due to the inclusion of one violation of the Interim Enhanced Surface Water Treatment Rule.

Where to Obtain the 2003 Annual State Public Water Systems Report

North Dakota's State Report is available by contacting:

North Dakota Department of Health Division of Municipal Facilities P.O. Box 5520 1200 Missouri Avenue Bismarck, ND 58506-5520

Attention: LeeAnn Tillotson Telephone: (701) 328-5293

Fax: (701) 328-5200

E-mail: Itillots@state.nd.us

	MCL/I	MDRL	Treatment Technique		Significant Monitoring	
Violations Category	Violations	Systems in Violation	Violations	Systems in Violation	Violations	Systems in Violation
Chemical Contaminant Group	0	0			0	0
Total Coliform Rule	0	0			0	0
Surface Water Treatment Rule, Interim Enhanced Surface Water Treatment Rule, Long Term Enhanced Surface Water Treatment Rule, and Filter Backwash Recycling Rule			0	0	0	0
Lead and Copper Rule			0	0	109	109
Consumer Confidence Report, Public Notification					70	70
Disinfection Byproducts Rule	0	0	0	0	0	0

Total Number of Regulated Systems	128
Total Number of Systems in Violation	NR
Total Number of Violations	179

Where to Obtain the 2003 Annual State Public Water Systems Report

Northern Mariana Islands did not publish an Annual Report. EPA generated data from SDWIS/FED.

	MCL/I	MDRL	Treatment Technique		Significant Monitoring	
Violations Category	Violations	Systems in Violation	Violations	Systems in Violation	Violations	Systems in Violation
Chemical Contaminant Group	59*	27*			3,860	678**
Total Coliform Rule	294	557			1,755	1,152
Surface Water Treatment Rule, Interim Enhanced Surface Water Treatment Rule, Long Term Enhanced Surface Water Treatment Rule, and Filter Backwash Recycling Rule			224	45	6	4
Lead and Copper Rule			0	0	96	92
Consumer Confidence Report, Public Notification					145	145
Disinfection Byproducts Rule	NR	5	NR	NR	NR	39

^{*} The state report gives different counts in the summary table and another accompanying table. Counts from the summary table are shown here.

^{**} Possible overcounting of violating systems.

Total Number of Regulated Systems	5,522
Total Number of Systems in Violation	2,868
Total Number of Violations	7,237***

^{***} Total violations in the report (7,237) differs from the calculated total (6,939).

Where to Obtain the 2003 Annual State Public Water Systems Report

Ohio's State Report is available by accessing the state's web site or by contacting:

PWS Annual Compliance Report Ohio EPA — DDAGW P.O. Box 1049 Columbus, OH 43216-1049

Web Site: http://www.epa.state.oh.us/ddagw/annualreports.html

	MCL/I	MDRL	Treatment Technique		Significant Monitoring	
Violations Category	Violations	Systems in Violation	Violations	Systems in Violation	Violations	Systems in Violation
Chemical Contaminant Group	43	27*			129	104*
Total Coliform Rule	147	124*			1,254	602*
Surface Water Treatment Rule, Interim Enhanced Surface Water Treatment Rule, Long Term Enhanced Surface Water Treatment Rule, and Filter Backwash Recycling Rule			45	24	12	4
Lead and Copper Rule			NR	NR	4	3
Consumer Confidence Report, Public Notification					0	0
Disinfection Byproducts Rule	68	25	53	16	4	4

^{*} Possible overcounting of violating systems.

Total Number of Regulated Systems	1,656
Total Number of Systems in Violation	933*
Total Number of Violations	1,759

Where to Obtain the 2003 Annual State Public Water Systems Report

Oklahoma's State report is available by accessing the state's web site or by contacting:

Department of Environmental Quality Water Quality Division, 8th Floor 707 N. Robinson Oklahoma City, OK 73101-1677

Department of Environmental Quality Water Quality Division P.O. Box 1677 Oklahoma City, OK 73101-1677

Web Site: http://www.deq.state.ok.us/WQDnew/pws/index.html

	MCL/I	MDRL	Treatment Technique		Significant Monitoring	
Violations Category	Violations	Systems in Violation	Violations	Systems in Violation	Violations	Systems in Violation
Chemical Contaminant Group	6	6			576	478
Total Coliform Rule	205	159			1,492	910
Surface Water Treatment Rule, Interim Enhanced Surface Water Treatment Rule, Long Term Enhanced Surface Water Treatment Rule, and Filter Backwash Recycling Rule			47	25	110	52
Lead and Copper Rule			56	55	299	276
Consumer Confidence Report, Public Notification					230	230
Disinfection Byproducts Rule	NR	NR	NR	NR	4	2

Total Number of Regulated Systems	2,726
Total Number of Systems in Violation	1,399
Total Number of Violations	3,025*

^{*} Total violations in the report (3,021) is less than the calculated total (3,025). The difference is due to the inclusion of the new Disinfection Byproducts Rule and the Interim Enhanced Surface Water Treatment Rule.

Where to Obtain the 2003 Annual State Public Water Systems Report

Oregon's State Report is available by accessing the state's web site:

Web Site: http://www.dhs.state.or.us/publichealth/dwp/

Oregon's State report will also be published in the newsletter "The Pipeline."

	MCL/I	MDRL	Treatment	Treatment Technique		Significant Monitoring	
Violations Category	Violations	Systems in Violation	Violations	Systems in Violation	Violations	Systems in Violation	
Chemical Contaminant Group	164	109			6,601	731	
Total Coliform Rule	401	284			1,765	1,226	
Surface Water Treatment Rule, Interim Enhanced Surface Water Treatment Rule, Long Term Enhanced Surface Water Treatment Rule, and Filter Backwash Recycling Rule			173	7	182	77	
Lead and Copper Rule			4	4	55	49	
Consumer Confidence Report, Public Notification					701	576	
Disinfection Byproducts Rule	1	1	201	5	534	107	

Total Number of Regulated Systems	9,991
Total Number of Systems in Violation	2,479
Total Number of Violations	10,782

Where to Obtain the 2003 Annual State Public Water Systems Report

Pennsylvania's State Report is available by accessing the state's web site or by contacting:

Department of Environmental Protection Bureau of Water Supply and Wastewater Management P.O. Box 8467, 11th Floor RCSOB Harrisburg, PA 17105-8467

Web Site: http://www.dep.state.pa.us

Telephone: (717) 787-5017

	MCL/I	MDRL	Treatment Technique		Significant Monitoring	
Violations Category	Violations	Systems in Violation	Violations	Systems in Violation	Violations	Systems in Violation
Chemical Contaminant Group	14	11*			2,333	105*
Total Coliform Rule	269	129			2,064	245
Surface Water Treatment Rule, Interim Enhanced Surface Water Treatment Rule, Long Term Enhanced Surface Water Treatment Rule, and Filter Backwash Recycling Rule			369	175	1,039	131
Lead and Copper Rule			0	0	11	11
Consumer Confidence Report, Public Notification					NR	NR
Disinfection Byproducts Rule	27	10	NR	NR	9	7

^{*} Possible overcounting of violating systems.

Total Number of Regulated Systems	498
Total Number of Systems in Violation	NR
Total Number of Violations	6,135

Where to Obtain the 2003 Annual State Public Water Systems Report

Puerto Rico's Report is available by contacting:

Department of Health Public Water Supply Supervision Program Ponce de León Avenue, #431 Nacional Plaza 9th Floor, Suite 903 Hato Rey, PR 00917

	MCL/I	MDRL	Treatment Technique		Significant Monitoring	
Violations Category	Violations	Systems in Violation	Violations	Systems in Violation	Violations	Systems in Violation
Chemical Contaminant Group	5	3*			0	0
Total Coliform Rule	47	41			15	14
Surface Water Treatment Rule, Interim Enhanced Surface Water Treatment Rule, Long Term Enhanced Surface Water Treatment Rule, and Filter Backwash Recycling Rule			1	1	1	1
Lead and Copper Rule			1	1	9	9
Consumer Confidence Report, Public Notification					0	0
Disinfection Byproducts Rule	NR	NR	NR	NR	NR	NR

^{*} Possible overcounting of violating systems.

Total Number of Regulated Systems	474
Total Number of Systems in Violation	60
Total Number of Violations	79

Where to Obtain the 2003 Annual State Public Water Systems Report

Rhode Island's State report is available by accessing the state's web site.

Web Site: http://www.healthri.org/environment/dwq/index.php

The report was also distributed to Rhode Island's public water systems, legislature, and public libraries.

	MCL/I	MDRL	Treatment	Technique	Significant	Monitoring
Violations Category	Violations	Systems in Violation	Violations	Systems in Violation	Violations	Systems in Violation
Chemical Contaminant Group	69	23*			46	34*
Total Coliform Rule	93	72			138	75
Surface Water Treatment Rule, Interim Enhanced Surface Water Treatment Rule, Long Term Enhanced Surface Water Treatment Rule, and Filter Backwash Recycling Rule			0	0	7	6
Lead and Copper Rule			7	7	30	29
Consumer Confidence Report, Public Notification					30	30
Disinfection Byproducts Rule	**	**	NR	NR	NR	NR

^{*} Possible overcounting of violating systems.

^{**} Reported in the Chemical Contaminant Group

Total Number of Regulated Systems	1,563
Total Number of Systems in Violation	239
Total Number of Violations	420

Where to Obtain the 2003 Annual State Public Water Systems Report

South Carolina's State Report is available by accessing the state's web site or by contacting:

SCDHEC's Bureau of Water 2600 Bull Street

Columbia, SC 29201

Web Site: http://www.scdhec.net/water

Attention: Bruce Bleau

Telephone: (803) 898-4154

Fax: (803) 898-3795

E-mail: bleaubp@dhec.sc.gov

	MCL/I	MDRL	Treatment	Technique	Significant	Monitoring
Violations Category	Violations	Systems in Violation	Violations	Systems in Violation	Violations	Systems in Violation
Chemical Contaminant Group	16	10			477	40
Total Coliform Rule	55	38			96	67
Surface Water Treatment Rule, Interim Enhanced Surface Water Treatment Rule, Long Term Enhanced Surface Water Treatment Rule, and Filter Backwash Recycling Rule			5	2	0	0
Lead and Copper Rule			0	0	14	13
Consumer Confidence Report, Public Notification					63	56
Disinfection Byproducts Rule	*	*	NR	NR	NR	NR

^{*} Reported in the Chemical Contaminant Group

Total Number of Regulated Systems	514
Total Number of Systems in Violation	NR
Total Number of Violations	726

Where to Obtain the 2003 Annual State Public Water Systems Report

South Dakota's State Report is available by accessing the state's web site.

Web Site: http://www.state.sd.us/denr/des/drinking/PDF/ACR2003.pdf

	MCL/MDRL		Treatment Technique		Significant Monitoring	
Violations Category	Violations	Systems in Violation	Violations	Systems in Violation	Violations	Systems in Violation
Chemical Contaminant Group	0	0			18	16
Total Coliform Rule	32	30			114	115
Surface Water Treatment Rule, Interim Enhanced Surface Water Treatment Rule, Long Term Enhanced Surface Water Treatment Rule, and Filter Backwash Recycling Rule			32	21	23	26
Lead and Copper Rule			0	0	2	1
Consumer Confidence Report, Public Notification					9	9
Disinfection Byproducts Rule	7	4	0	0	6	6

^{*} Possible overcounting of violating systems.

Total Number of Regulated Systems	1,162
Total Number of Systems in Violation	162
Total Number of Violations	270

Where to Obtain the 2003 Annual State Public Water Systems Report

Tennessee's State Report is available by accessing the state's web site or by contacting:

Division of Water Supply-Central Office 401 Church Street 6th Floor, L&C Tower Nashville, TN 37243-1549 (615) 532-0191

Chattanooga EAC
Division of Water Supply
Suite 550-State Office Bldg.
540 McCallie Avenue
Chattanooga, TN 37402-2013
(888) 891-8332

Columbia EAC
Division of Water Supply
2484 Park Plus Drive
Columbia, TN 38401
(888) 891-8332

Cookeville EAC Division of Water Supply 121 South Willow Cookeville, TN 38502 (888) 891-8332

Johnson City EAC Division of Water Supply 2305 Silverdale Road Johnson City, TN 37601-2162 (888) 891-8332 Knoxville EAC Division of Water Supply Suite 220-State Plaza 2700 Middlebrook Pke Knoxville, TN 37219 (888) 891-8332

Nashville EAC Division of Water Supply 711 R. S. Gass Blvd. Nashville, TN 37216 (888) 891-8332 Jackson EAC Division of Water Supply 362 Carriage House Drive Jackson, TN 38305-2222 (888) 891-8332

Copies of the report are also located in most public libraries in the state and on the Department's web site at: http://www.state.tn.us/environment/dws/DWprogram.php#reports

	MCL/I	MDRL	Treatment	Technique	Significant	Monitoring
Violations Category	Violations	Systems in Violation	Violations	Systems in Violation	Violations	Systems in Violation
Chemical Contaminant Group	202	189*			N/A**	N/A**
ATotal Coliform Rule	143	142			1,577	1,220
Surface Water Treatment Rule, Interim Enhanced Surface Water Treatment Rule, Long Term Enhanced Surface Water Treatment Rule, and Filter Backwash Recycling Rule			59	47	758	403
Lead and Copper Rule			2	1	16	16
Consumer Confidence Report, Public Notification					614	614
Disinfection Byproducts Rule	***	***	NR	NR	NR	NR

^{*} Possible overcounting of violating systems

^{***} Reported in the Chemical Contaminant Group.

Total Number of Regulated Systems	6,676
Total Number of Systems in Violation	2,635
Total Number of Violations	3,374†

[†] Total violations in the report (3,374) differs from the calculated total (3,371).

Where to Obtain the 2003 Annual State Public Water Systems Report

Texas' State Report is available by contacting:

Buck Henderson

Telephone: (512) 239-0990

^{**} The Texas Natural Resource Conservation Commission conducts Chemical Contaminant Group monitoring for all systems.

	MCL/I	MDRL	Treatment Technique		Significant Monitoring	
Violations Category	Violations	Systems in Violation	Violations	Systems in Violation	Violations	Systems in Violation
Chemical Contaminant Group	8	8*			3,756	427*
Total Coliform Rule	96	76*			223	145
Surface Water Treatment Rule, Interim Enhanced Surface Water Treatment Rule, Long Term Enhanced Surface Water Treatment Rule, and Filter Backwash Recycling Rule			0	0	0	0
Lead and Copper Rule			0	0	52	52
Consumer Confidence Report, Public Notification					36	36
Disinfection Byproducts Rule	**	**	NR	NR	NR	NR

^{*} Possible overcounting of violating systems.

^{**} Reported in the Chemical Contaminant Group

Total Number of Regulated Systems	950†
Total Number of Systems in Violation	NR
Total Number of Violations	4,171

[†] State did not submit the information, so the information was generated from SDWIS/FED.

Where to Obtain the 2003 Annual State Public Water Systems Report

The state report did not provide information regarding public availability.

	MCL/MDRL		Treatment Technique		Significant Monitoring	
Violations Category	Violations	Systems in Violation	Violations	Systems in Violation	Violations	Systems in Violation
Chemical Contaminant Group	0	0			212	180*
Total Coliform Rule	138	106			142	101
Surface Water Treatment Rule, Interim Enhanced Surface Water Treatment Rule, Long Term Enhanced Surface Water Treatment Rule, and Filter Backwash Recycling Rule			0	0	0	0
Lead and Copper Rule			1	1	11	10
Consumer Confidence Report, Public Notification					32	32
Disinfection Byproducts Rule	**	**	NR	NR	NR	NR

^{*} Possible overcounting of violating systems.

^{**} Reported in the Chemical Contaminant Group

Total Number of Regulated Systems	1,362
Total Number of Systems in Violation	NR
Total Number of Violations	536

Where to Obtain the 2003 Annual State Public Water Systems Report

Vermont's State Report is available by accessing the state's web site or by contacting:

Vermont Department of Environmental Conservation Vermont Water Supply Division

103 South Main Street Waterbury, VT 05671-0403

Web Site: http://www.anr.state.vt.us/dec/watersup/wquality.htm

Telephone: (in state) (800) 823-6500 Telephone: (out of state) (802) 241-3400

	MCL/I	MDRL	Treatment Technique		Significant Monitoring	
Violations Category	Violations	Systems in Violation	Violations	Systems in Violation	Violations	Systems in Violation
Chemical Contaminant Group	0	0			21	21
Total Coliform Rule	35	27			76	52
Surface Water Treatment Rule, Interim Enhanced Surface Water Treatment Rule, Long Term Enhanced Surface Water Treatment Rule, and Filter Backwash Recycling Rule			0	0	NR	NR
Lead and Copper Rule			0	0	119	119
Consumer Confidence Report, Public Notification					NR	NR
Disinfection Byproducts Rule	NR	NR	0	0	NR	NR

Total Number of Regulated Systems	350
Total Number of Systems in Violation	NR
Total Number of Violations	251

Where to Obtain the 2003 Annual State Public Water Systems Report

The Virgin Islands' Report is available by contacting:

Department of Planning and Natural Resources Division of Environmental Protection

Virgin Islands' Report is also available at all public libraries, the University of the Virgin Islands' (UVI) library, UVI's Water Resource Research Institute, and at local laboratories.

	MCL/I	MDRL	Treatment Technique		Significant Monitoring	
Violations Category	Violations	Systems in Violation	Violations	Systems in Violation	Violations	Systems in Violation
Chemical Contaminant Group	168	64			532	25
Total Coliform Rule	333	272			1,018	693
Surface Water Treatment Rule, Interim Enhanced Surface Water Treatment Rule, Long Term Enhanced Surface Water Treatment Rule, and Filter Backwash Recycling Rule			14	13	0	0
Lead and Copper Rule			45	43	163	142
Consumer Confidence Report, Public Notification					79	49
Disinfection Byproducts Rule	NR	NR	NR	NR	NR	NR

Total Number of Regulated Systems	3,236
Total Number of Systems in Violation	1,086
Total Number of Violations	2,352

Where to Obtain the 2003 Annual State Public Water Systems Report

Virginia's State Report is available by accessing the state's web site or by contacting:

Central Office of the Office of Drinking Water

Robert A. K. Payne, JD, Director of Regulatory Enforcement

Web Site: http:\\www.vdh.state.va.us

Telephone: (804) 864-7498

	MCL/I	MDRL	Treatment Technique		Significant Monitoring	
Violations Category	Violations	Systems in Violation	Violations	Systems in Violation	Violations	Systems in Violation
Chemical Contaminant Group	67	31			144	108
Total Coliform Rule	478	352			977	675
Surface Water Treatment Rule, Interim Enhanced Surface Water Treatment Rule, Long Term Enhanced Surface Water Treatment Rule, and Filter Backwash Recycling Rule			63	24	21	4
Lead and Copper Rule			20	20	277	271
Consumer Confidence Report, Public Notification					757*	434**
Disinfection Byproducts Rule	NR	NR	NR	NR	NR	NR

^{*} This number includes violations that have taken place prior to calendar 2003.

^{**} Systems are considered in violation if they have not provided all reports for past years.

Total Number of Regulated Systems	4,131
Total Number of Systems in Violation	1,539
Total Number of Violations	2,804

Where to Obtain the 2003 Annual State Public Water Systems Report

Washington's State Report is available by accessing the state's web site or by contacting:

Department of Health Division of Drinking Water P.O. Box 47822 Olympia, WA 98504-7822

Web Site: http://www.doh.wa.gov/ehp/dw/enforcement/enflink2.htm

	MCL/I	MDRL	Treatment	Technique	Significant Monitoring	
Violations Category	Violations	Systems in Violation	Violations	Systems in Violation	Violations	Systems in Violation
Chemical Contaminant Group	5	3			288	9
Total Coliform Rule	20	18			713	326
Surface Water Treatment Rule, Interim Enhanced Surface Water Treatment Rule, Long Term Enhanced Surface Water Treatment Rule, and Filter Backwash Recycling Rule			65	28	291	55
Lead and Copper Rule			12	10	160	76
Consumer Confidence Report, Public Notification					191	132
Disinfection Byproducts Rule	NR	NR	NR	NR	NR	NR

Total Number of Regulated Systems	1,373
Total Number of Systems in Violation	485
Total Number of Violations	1,733*

^{*} Total violations in the report (1,733) differs from the calculated total (1,745).

Where to Obtain the 2003 Annual State Public Water Systems Report

West Virginia's State Report is available by accessing the state's web site or by contacting:

EPA's Safe Drinking Water Hotline (800) 426-4791

Web Site: http://www.wvdhhr.org/oehs/eed/rd&c/reports.asp

	MCL/I	MDRL	Treatment Technique		Significant Monitoring	
Violations Category	Violations	Systems in Violation	Violations	Systems in Violation	Violations	Systems in Violation
Chemical Contaminant Group	17	11			2,021	591
Total Coliform Rule	386	337			1,457	1,315
Surface Water Treatment Rule, Interim Enhanced Surface Water Treatment Rule, Long Term Enhanced Surface Water Treatment Rule, and Filter Backwash Recycling Rule			0	0	0	0
Lead and Copper Rule			9	9	104	84
Consumer Confidence Report, Public Notification					50	84
Disinfection Byproducts Rule	*	*	NR	NR	NR	NR

^{*} Reported in the Chemical Contaminant Group.

Total Number of Regulated Systems	11,393
Total Number of Systems in Violation	1,816
Total Number of Violations	4,044

Where to Obtain the 2003 Annual State Public Water Systems Report

The Wisconsin 2003 Annual Compliance Report is available by contacting:

Mark Nelson Bureau of Drinking Water and Groundwater P.O. Box 7921 Madison, WI 53707

Telephone: (608) 267-4230

Email: mark.nelson@dnr.state.wi.us

	MCL/MDRL		Treatment Technique		Significant Monitoring	
Violations Category	Violations	Systems in Violation	Violations	Systems in Violation	Violations	Systems in Violation
Chemical Contaminant Group	1	1			76	72
Total Coliform Rule	62*	42**			141	108
Surface Water Treatment Rule, Interim Enhanced Surface Water Treatment Rule, Long Term Enhanced Surface Water Treatment Rule, and Filter Backwash Recycling Rule			5	4	2	2
Lead and Copper Rule			0	0	3	3
Consumer Confidence Report, Public Notification					0	0
Disinfection Byproducts Rule	NR	NR	NR	NR	NR	NR

^{*} The state report gives different counts in the text and in the accompanying tables. Counts from the text of the report are shown here.

^{**} Possible overcounting of violating systems.

Total Number of Regulated Systems	747
Total Number of Systems in Violation	NR
Total Number of Violations	290*

^{*} The total number of violations in the summary table and text (290) differs from the total number of violations calculated from the Region 8 WY 2003 Compliance Report table (287).

Where to Obtain the 2003 Annual State Public Water Systems Report

Wyoming's State Report is available by accessing the state's web site or by contacting:

EPA's Region 8 Environmental Information Services Center

Web Site: http://www.epa.gov/region08/water/dwhome/wycon/wycon.html

Telephone: (303) 312-6312 or (800) 227-8917

E-mail: r8eisc@epa.gov

Appendix C Map of Indian Lands

