



MEXICO'S MAIN EVENT FOR THE NEW ENERGY MARKET 26, 27 y 28 JANUARY, 2016

Centro Banamex - Mexico City

North American Energy Markets















for

Energy Mexico 2016

January 26, 2016/ Mexico City, Mexico

by

Adam Sieminski

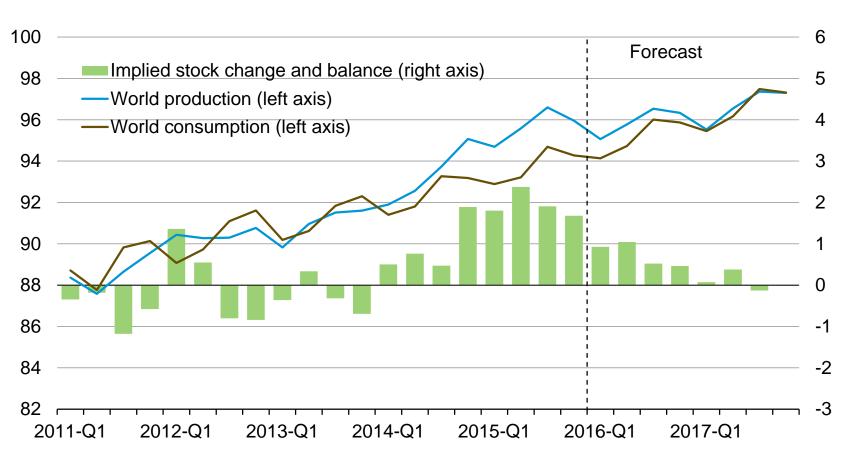
U.S. Energy Information Administration



Oil supply and demand begin to rebalance in 2017

world liquid fuels production and consumption balance million barrels per day

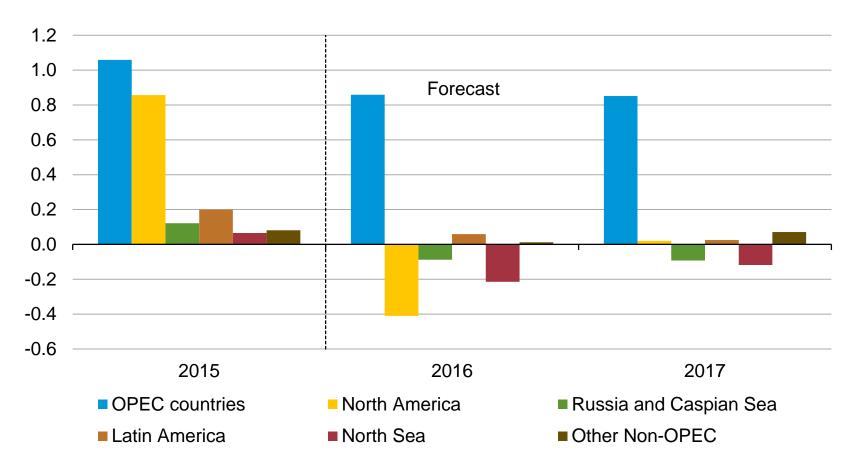
million barrels per day



Source: Short-Term Energy Outlook, January 2016

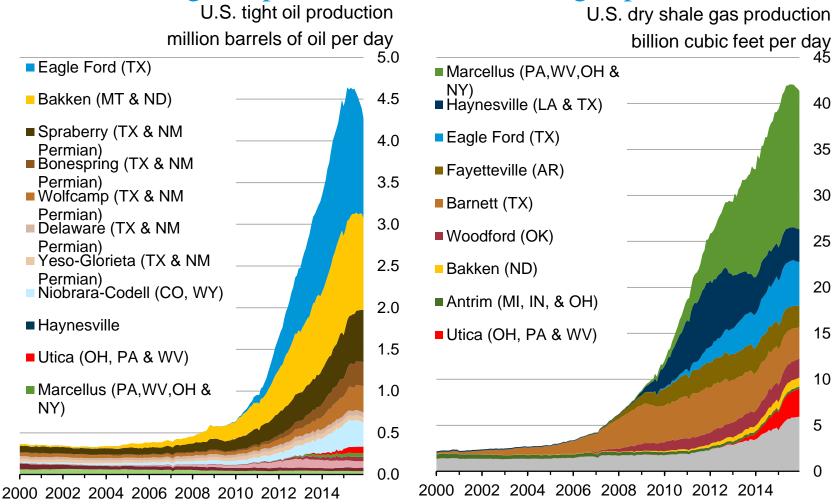
OPEC drives production growth as North American and other non-OPEC production declines

world crude oil and liquid fuels production growth million barrels per day



Source: Short-Term Energy Outlook, January 2016

U.S. tight oil represents 30% of North American oil production and U.S. shale gas represents 41% of natural gas production

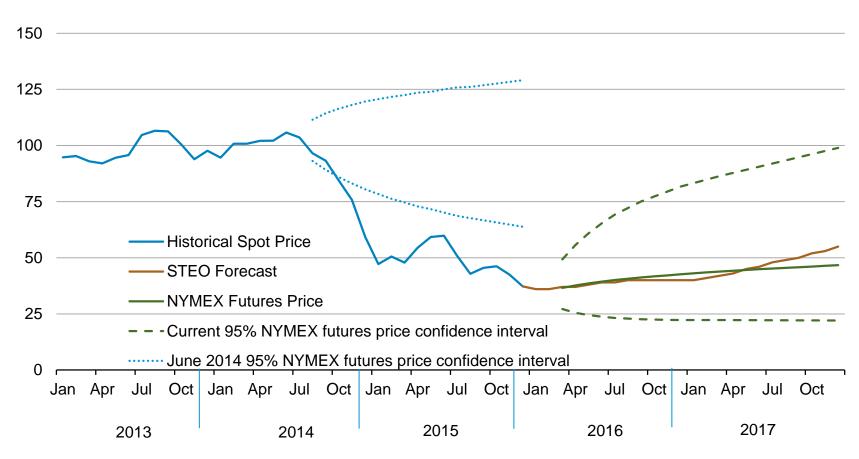


Sources: EIA derived from state administrative data collected by DrillingInfo Inc. Data are through December 2015 and represent EIA's official tight oil & shale gas estimates, but are not survey data. State abbreviations indicate primary state(s).



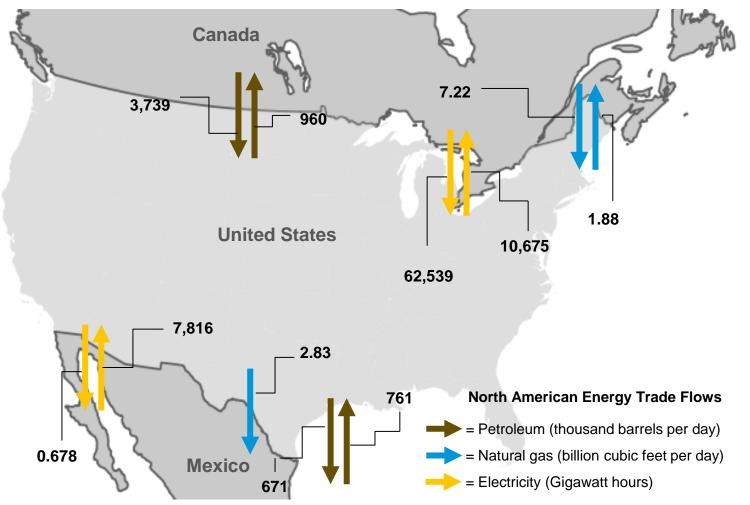
EIA expects WTI oil prices to remain low compared to recent history, but the market-implied confidence band is very wide

WTI price dollars per barrel



Source: Short-Term Energy Outlook, January 2016

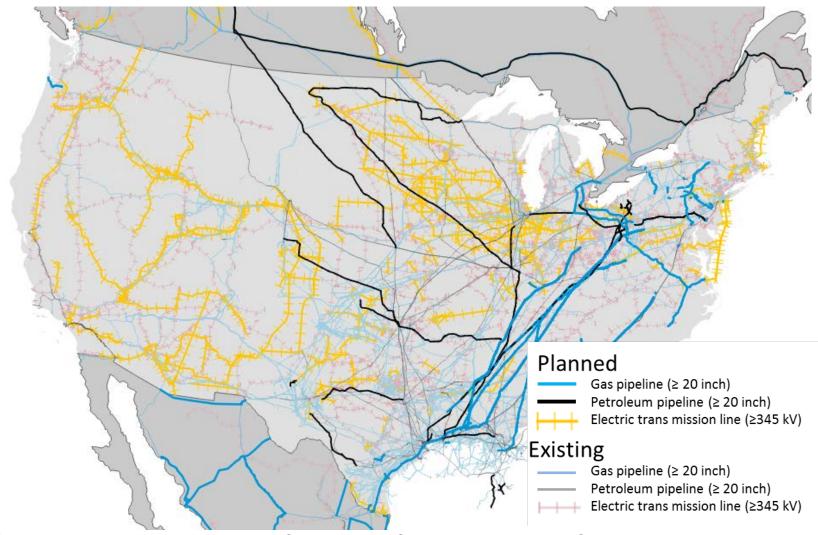
Natural gas trade with Mexico is up 67% since 2012 and petroleum trade with Canada is up 40%



Note: Petroleum and natural gas trade data are year-to-date through October 2015. Electricity is 2013 annual data. Source: U.S. Energy Information Administration



Infrastructure does not stop at the border; infrastructure plans are underway in all three countries



Source: EIA, Federal Energy Regulatory Commission, IHS Energy, ABB—Velocity Suite