

OIL SPILL PREPAREDNESS DIVISION MANUAL:

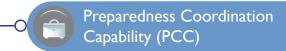
Standard Operating Procedures for 30 CFR §254 Regulatory Activities











Enforcement







Table of Contents

OSPD Manual Introduction	7
Purpose	7
Organization	7
Training	9
Annual Review and Revision	9
Regulatory Responsibilities and Relationships	10
Programmatic Regulatory Authority	10
Capability Target and Metrics	11
Records Management	11
Internal Policy Consistency Audits	11
Section I - OSRP Review Capability (ORC):	14
Introduction	15
Background	15
Plan Review Guidance: Nomenclature	18
OSRP Review Phases and Scope	19
Plan Review Guidance: Revision Requirements by 30 CFR §254.30	20
Revision Categories	21
OSRP Version Control Management	26
Plan Review Guidance: Documenting Plan Errors	27
Error Types and Qualifiers	28
Proper Error Documentation	28
OSRP Plan Review Process	29
ORC-2: OSRP Consultation	36
ORC-3: OSRP Rescissions	38
ORC Capability: Appendix Reference	42
Section 2 - Training and Exercise Compliance (TEC) Capability:	44
Introduction	45
Background	45
HSEEP	47

	NPREP	4/
	Regulatory Applicability	48
	Merged Exercise Programs	49
	Summary	49
	TEC-I: Industry-Led/Operator-Initiated Exercise Verification	50
	Objective	50
	OSPD Personnel Exercise Involvement and Restrictions	50
	Observation	50
	Exercise Design Team and Exercise Participation	51
	Regulatory Compliance Evaluation	52
	Exercise Noncompliance	53
	TEC-2: Unannounced/Government-Initiated Exercise	56
	Objective	56
	GIUEs	56
	TEC-3: International and OGA-Initiated Exercise Participation	66
	Objective	66
	TEC-4: Response Personnel Training Audit Program	68
	Objective	68
	RPTA Regulatory Activity Modes	68
	RPTA Compliance Verification Thresholds	69
	RPTA Frequently Asked Questions	69
	TEC Capability: Appendix Reference	73
Sectio	on 3 - Equipment Preparedness Verification Capability (EVC)	75
	Introduction	76
	Equipment Preparedness Verification Meeting	78
	Regulatory Applicability	78
	Tier I Records Review	79
	Tier II Performance Testing	79
	EVC Activity Limitations	80
	Summary	80

EVC-	I: Equipment Preparedness Verification	81
EVC-	2: Equipment Verification: Spill Response Operator Training	84
EVC	Capability: Appendix Reference	85
Section 4 - Inc	ident Response and Notification Capability (IRC)	87
Intro	duction	88
Back	ground	88
Incide	ent Response Readiness	89
	Internal Duty Positions	89
	Duty Teams	91
	Duty Rotations	92
Regul	atory Applicability	92
Sumn	nary	94
IRC-	: Spill Response & Notification Compliance	95
	Incident Preparedness Analysis Process	95
	Incident Preparedness Analysis Parts	97
	Part I: Initial Preparedness Review	99
	Part II: Follow-up Report Evaluation	99
	Incident Preparedness Analysis Protocols	99
	Incident Preparedness Analysis: Summary of Actions	99
	Pollution Preparedness Analyst Protocols	100
IRC-2	2: Incident Response Support	102
	Part I:Technical Assistance	102
	Response Readiness Levels	103
	Incident Response Communication Expectations	104
	ICS Roles and Responsibilities During Deployment	104
	Technical Assistance: Summary of Actions	106
	Part II:Trusted Agent Program	106
	Trusted Agent Roles and Responsibilities	107
	Summary	108
IRC F	requently Asked Questions	108
	IRC-I Spill Response and Notification Compliance	108
	IRC-2 Frequently Asked Questions:	111

Regulatory Activity Matrix with Intradepartmental Accountability	113
Incident Response and Notification Capability: Appendix Reference	117
Section 5 - Preparedness Coordination Capability (PCC)	119
Introduction	120
The Planning and Preparedness Paradigm	120
Background	122
Regulatory Applicability	123
Subpart C—Planning and Preparedness	124
OSPD Involvement in NRS Planning and Preparedness	126
Preparedness Coordination Capability (PCC): Appendix Reference	131
Section 6 - Standard Operating Procedure (SOP) for Enforcement	133
Standard Operating Procedure (SOP) for Enforcement: Appendix Reference	135
Master Appendix	AI
Appendix A: Acronym List	A2
Appendix B: Definitions	B5
ORC Capability: Appendix Reference	C15
TEC Capability: Appendix Reference	R69
EVC Capability: Appendix Reference	X79
Incident Response and Notification Capability: Appendix Reference	CC112
Standard Operating Procedure (SOP) for Enforcement: Appendix Reference	EE116

OSPD Manual Introduction

Purpose

The Department of the Interior, Bureau of Safety and Environmental Enforcement (BSEE), Oil Spill Preparedness Division (OSPD) has developed standard operating procedures (SOPs)—known collectively as the "OSPD Manual"—for applying current regulatory authorities uniformly throughout the nation. These internal agency guidelines, processes and other requirements for OSPD employees apply to offices in the three operational and geographically distinct regions (Gulf of Mexico, California and Alaska) and the headquarters component located in Sterling, VA.

The OSPD Manual establishes consistent guidelines for existing processes, and details entirely new processes not previously managed by OSPD but within OSPD regulatory authority. The OSPD Manual also provides a process for administrative record creation that is easily manageable, provides a detailed record of decision and greatly increases the efficiency of congressional inquiry processes and/or other governmental transparency requests. Written plainly enough for new employees, the SOPs within the OSPD Manual also work for experienced OSPD regulators by clearly organizing oil spill preparedness concepts and requirements. The OSPD Manual shall be utilized in all three distinct operational regions, is adaptable, and adds value to, but does not exceed or replace existing OSPD promulgated regulations: 30 CFR §254: Oil-Spill Response Requirement for Facilities Located Seaward of the Coast Line (30 CFR §254).

Organization

In order to organize and categorize key elements of OSPD's mission for the creation of the SOPs, the OSPD Manual utilizes language and concepts from the Presidential Policy Directive 8 (PPD-8), which sets forth the National Preparedness Goal. The National Preparedness Goal (available at: http://www.dhs.gov/presidential-policy-directive-8-national-preparedness)



Figure Intro-2. Visual representation of the relationships between strategic framework and goals, OSPD regulatory obligations, core capabilities and their corresponding standard operating procedures.



defines the core capabilities necessary to prepare for specific types of incidents that pose the greatest risk to the security of the Nation and emphasizes actions aimed at achieving an integrated, layered, and all-of-Nation preparedness approach that optimizes the use of available resources. A secure and resilient Nation has the capabilities required across the whole community to prevent, protect against, mitigate, respond to, and recover from the threats and hazards that pose the greatest risk. Additionally, the National Preparedness Goal defines core capabilities necessary to prepare for incidents that pose the greatest risk to the security of the Nation.

By ensuring offshore facility owners/operators meet the oil spill response preparedness standards set forth by 30 CFR §254, OSPD plays a key role in national preparedness of the U.S. To that end, the OSPD Manual is organized around five core capabilities (and a separate SOP for enforcement) that include individual SOPs within each of the five core capabilities. Each capability and corresponding SOPs establish internal policies and processes by which OSPD employees will operate on a day-to-day basis.

Each of the five core capabilities and enforcement procedures were drafted to ensure consistency and continuity with BSEE's mission, vision and organizational values. Additionally, the individual SOPs adhere conceptually to the two strategic goals as per BSEE's Strategic Plan for Fiscal Years 2012-2015 (see Table Intro-1). These strategies and goals define a clear pathway for each OSPD core capability, and assist in determining the boundary of actions for each SOP. As the strategic plan states, "All BSEE employees will ultimately have a connection between the work that they do, whether it be in the OCS or in the Washington, D.C. area, and the strategies that follow." Ultimately, the OSPD Manual is the daily operational 'instruction manual' for how OSPD will act as it fulfills its mission and vision concurrently with other BSEE personnel.

BSEE FY 2012-2015 Strategic Goals	
Strategic Goal 1:	Strategic Goal 2:
Regulate, enforce, and respond to OCS development using the full range of authorities, policies, and tools to compel safety, emergency preparedness, and environmental responsibility and appropriate development and conservation of the offshore oil and natural gas resources. ✓ Properly define, assess, and differentiate risks ✓ Build clear, consistent, comprehensive, and effective permitting processes ✓ Create, define, and expand regulatory approaches and tools ✓ Refine and enhance continuous offshore safety and environmental performance	Build and sustain the organizational, technical, and intellectual capacity within and across BSEE's key functions – capacity that keeps pace with OCS industry technological improvements, innovates in regulation and enforcement, and reduces risk through systemic assessment and regulatory and enforcement actions. ✓ Human capital, transformation: recruiting, training, and retaining to reflect the increasing expertise needed ✓ Technology and information management investment: revamp data systems, knowledge management, and research and innovation

Table Intro-1. BSEE's Strategic Plan for Fiscal Years 2012-2015

Training

In order to assist with the internal promulgation of the OSPD Manual, an informative pamphlet and several PowerPoint presentations have been developed. These tools, in conjunction with the OSPD Manual itself, shall be used as an initial introduction for OSPD personnel to daily operational requirements. The OSPD Manual, pamphlet and presentations are considered introductory and cannot be the sole basis for OSPD personnel training and continuing education.

Annual Review and Revision

The OSPD Chief has full responsibility to promulgate, update, or change the content of the OSPD Manual. Within 30 days of the OSPD Manual becoming official policy, the OSPD Chief shall develop an electronic tool (e.g., spreadsheet, database) to collect and organize suggested changes or updates to the content of the OSPD Manual. The OSPD Chief shall make informational requirements for suggested changes and updates very clear to OSPD personnel and those managing the suggested changes and updates collection tool. There are two ways the OSPD Manual can be updated; the preferred method is the annual review and revision process that makes permanent physical changes to the language of the OSPD Manual. The second, less preferred method is the use of policy statements that addresses the issue immediately, but does not incorporate permanent language into the OSPD Manual itself.

The first method involves the creation of an internal review board that meets annually to discuss potential revisions and provide recommendations on language to be incorporated into the OSPD Manual. On the 12-month anniversary of the OSPD Manual becoming official policy, the OSPD Chief shall convene an OSPD Manual Review Board. The OSPD Manual Review Board will meet within 30 days of the 12-month anniversary of the OSPD Manual becoming official policy and at a minimum be made up of the following OSPD personnel:

- one representative from the Gulf Oil Spill Preparedness Section,
- one representative from the California Oil Spill Preparedness Section,
- one representative from the Alaska Oil Spill Preparedness Section,
- one representative from the OSPD HQ office (other than the OSPD Preparedness Verification Branch Chief or the OSPD Chief),
- OSPD Preparedness Verification Branch Chief, and
- OSPD Chief.

The OSPD Manual Review Board's sole purpose is to review and discuss all suggested content changes or updates. Once a decision is made to accept or decline a suggested change or update, the reasons for that decision shall be noted within the suggested changes and updates collection tool. The suggested changes collection tool will become the administrative record and historical decision document for the entire lifespan of the OSPD Manual. All recommended changes and updates approved by the OSPD Manual Review Board shall be integrated into the OSPD Manual, informational pamphlet and training presentations within 60 days from the convening of the OSPD Manual Review Board.

This process will repeat itself on every 12-month anniversary date from the date the OSPD Manual became official internal OSPD policy.

The second method involves the use of policy statements written by the OSPD Chief that can update, amend or change policy within the OSPD Manual immediately. The use of policy statements is common among federal regulatory agencies as a way to provide immediate changes to internal policy that can't wait for the more formal change review process. OSPD personnel may recommend to the OSPD Chief, via their supervisors, immediate changes requiring a policy statement. When making a recommendation, OSPD personnel must provide sound reasoning as to why the changes should not wait for the annual OSPD Manual review and revision process.

Regulatory Responsibilities and Relationships

There are several key relationships among those that have regulatory responsibilities under 30 CFR §254. Across all of the OSPD Manual capabilities, the following terms are used: plan holder, owner/ operator, OSRP/regional OSRP and offshore facility or facility. For the purposes of this manual, OSRP and regional OSRP are synonymous, unless purposely distinguished by regulation or some other external document. Also, unless otherwise specified, plan holders and owner/operators are synonymous and define the same entity responsible for 30 CFR §254 compliance. This is consistent with 30 CFR §254.1(a):

Who must submit a spill-response plan? If you are the owner or operator of an oil handling, storage, or transportation facility, and it is located seaward of the coast line, you must submit a spill-response plan to BSEE for approval. Your spill-response plan must demonstrate that you can respond quickly and effectively whenever oil is discharged from your facility. Refer to § 254.6 for the definitions of "oil," "facility," and "coast line" if you have any doubts about whether to submit a plan.

There are exceptions to this hierarchy that are allowable under 30 CFR §254.3(a). In some cases, a plan holder's OSRP covers multiple affiliated owners/operators. This also may mean that those plan holders maintain multiple OSRPs. Before conducting any regulatory activity under this Manual, the applicable OSRP or regional OSRP relationship hierarchy shall be documented. OSPD personnel must be cognizant of these specific variances to the regulatory relationship hierarchy as it may influence regulatory activities and OSPD's decision-making process in some limited cases.

Programmatic Regulatory Authority

OSPD's legal authorities and required operational capabilities for the mission of OCS facility oil spill preparedness originate from 30 CFR §254. There is also the required connectivity to the National Response System (NRS), specifically 40 CFR §175(a):

During preparedness planning or in an actual response, various federal agencies may be called upon to provide assistance in their respective areas of expertise, as indicated in paragraph (b) of this section, consistent with agency legal authorities and capabilities.

¹The plan holder may be a parent company that does not own any facilities or it may be a company that owns facilities and has other affiliated companies.

The NRS identifies BSEE's legal authorities and capabilities within 40 CFR §175(b)(9)(v):

Minerals Management Service [BSEE]: Oversight of offshore oil and gas exploration and production facilities under the Outer Continental Shelf Lands Act and the CWA; oil spill response technology research; and establishing oil discharge contingency planning requirements for offshore facilities.

Capability Target and Metrics

Capability targets and metrics are performance threshold(s) for each core capability that will guide OSPD's allocation of resources to support national preparedness for oil spills originating from OSPD's regulated offshore facilities. For each of the five core capabilities and enforcement, capability targets and associated metrics and the additional resources needed to achieve these metrics shall be determined within 120 days of the OSPD Manual becoming official policy.

The OSPD Chief shall utilize the 120 days following the initial internal promulgation of the OSPD Manual to clearly define capabilities targets and metrics. Data shall be collected on the targets and metrics once they are established utilizing the least resource intensive method available. This shall include identification of the appropriate system or software for raw data collection, the appropriate reporting form, system or software to communicate interpreted data, and to clearly define the need to know requirements for data shared both up the chain of command and/or out to the regulated community.

Records Management

Records management is the responsibility of each OSPD Section. OSPD supervisors and the OSPD Chief shall work closely together to determine the best methodology for records management with an eye towards the specific needs of each Section and the information management software utilized by each Section. The OSPD Chief shall have final say on any issues or concerns that arise from records management procedures enacted by OSPD personnel. The OSPD Chief may stipulate records management procedures via an OSPD Manual Policy Statement at anytime.

Internal Policy Consistency Audits

In order to ensure consistent quality of regulatory information required to be collected and managed by OSPD personnel, the OSPD Chief may initiate, at anytime for any reason, an internal policy consistency audit. The internal policy consistency audit is designed to ensure that promulgation of the OSPD Manual has been consistent across the OSPD Sections, information is being collected, processed and managed consistent with OSPD Manual requirements and that regulatory authority is not exceeded or under utilized.

The OSPD Chief, via an audit memorandum, initiates internal policy consistency audits and has sole discretion on the scope, breadth and depth of the audit. Internal policy consistency audits may be done remotely or in person. If the scope of the audit requires additional resources, an audit team may be created. The audit team may include any OSPD employee as long as those employees are not assigned within the Section being audited at the time of the audit. The OSPD Chief may choose

to provide details regarding the scope of the audit to the appropriate OSPD supervisor prior to initiating any action and the OSPD supervisor may provide feedback on the need for an audit. However; only the OSPD Chief can make changes to the audit or stop an audit from taking place.

The OSPD Manual imposes no separate duties on facility owners or operators other than the requirements contained within 30 CFR §254. If there appears to be a conflict between what is stated in this guidance and what is stated in the regulatory requirements, 30 CFR §254 shall be followed. The statements in this document are intended solely as guidance. This document is not intended and cannot be relied upon to create rights, substantive or procedural, enforceable by any party in litigation with the United States.





Section I - OSRP Review
Capability (ORC):
Standard Operating Procedure



Introduction

Environmental stewardship refers to responsible use and protection of the natural environment through conservation and sustainable practices. The Oil Spill Response Plan (OSRP) is one of the most important aspects of ensuring to the American public that offshore energy exploration and production are activities that foster environmental stewardship. When Bureau of Safety and Environmental Enforcement (BSEE's) Oil Spill Preparedness Division (OSPD) personnel approve an OSRP, it is telling the American public that the owner/operator (0/0) of an offshore facility has demonstrated the ability to respond to a worst case discharge (WCD) to the maximum extent practicable. To that end, the OSRP Review Capability Standard Operating Procedures (SOPs), in concert with the BSEE's FY 2012-2015 Strategic Goals, have created a comprehensive system for OSRP review that:

- provides objective, justifiable, and documented verification of the offshore oil industry's oil spill preparedness, as directed by 30 CFR §254,
- guides the regulatory and administrative focus of OSPD employee activities by detailing clear OSRP review direction inside established legal boundaries,
- ensures administrative consistency across the entire life cycle of an OSRP, and
- develops an administrative record of decisions for every OSPD regulatory activity.

Ultimately, all regulatory actions taken by OSPD personnel should document connectivity back to an OSRP. The OSPD's paradigm should always reflect activities necessary for verification of an O/O's preparedness to respond to their WCD oil spill.

Background

Accepting, reviewing, processing, and managing hundreds of OSRPs in the three OSPD Sections presents opportunities for process improvement by OSPD personnel. Managing the OSRP compliance program within OSPD has many process challenges. For instance, after initial submission and approval, OSRPs must be reviewed at least every 2 years, and remain approved until they are rescinded by OSPD. There is no other limitation on the revision frequency for the plan holder; however, there are certain preparedness conditions that require the plan holder to submit a revision to their approved OSRP. OSPD may review a plan at anytime and require the plan holder to submit a revision if the plan has become out of date and/or difficult to use. OSPD may also require a revision to an approved OSRP if significant inadequacies are identified. It is incumbent upon OSPD to carefully maintain approved OSRP content compliance, as well as version control for all submitted plans and revisions.

OSRPs are lengthy documents, many exceeding 500 pages, and many details within each section and appendices of the OSRPs must be reviewed to verify that important information is correct. However, the review must also verify that the OSRP taken as a whole adequately demonstrates that an O/O is prepared to contain and recover an offshore facility's WCD to the maximum extent practicable.



The OSPD Manual's Review Capability SOPs must ensure that OSPD personnel comprehensively verify the accuracy of information in each OSRP section and appendix, and then document such action within the administrative record for future reference. Further, regular verification of the calculation for WCD scenarios must occur, as it is a driver for the overall response capability requirements for the OSRP. Additionally, verification for consistency with the National Oil and Hazardous Substances Pollution Contingency Plan (NCP) and local Area Contingency Plans (ACP) is often facilitated through review by outside agencies such as the U.S. Coast Guard (USCG).

Goals. The goal of these SOPs is to provide a nationwide standardized OSRP review process that seamlessly manages OSPD's OSRP review regulatory requirements. The OSRP Review Capability detailed here does this by establishing a form-based, simple, and comprehensive system of review that:

- creates a standardized OSRP review vocabulary
- minimizes workload impact to OSPD personnel
- does not require database software or other information management systems
- utilizes forms easily integrated with new data management systems
- adapts to mobile technology for potential field use
- creates an administrative record of all reviewer actions and decisions
- connects to all other OSPD 30 CFR §254 regulatory activities
- includes a rescission process that completes the OSRP life cycle
- establishes an OSPD consultation process

In order to better organize distinct regulatory activities within the OSRP Review Capability, regulatory activities are broken out into three individual SOPs:

- 1. Receiving and reviewing an OSRP (ORC-1)
- 2. OSPD Consultations (ORC-2)
- 3. OSRP Rescissions (ORC-3)

Each SOP has specific tasks related to the overall process of monitoring regulatory compliance with OSRP requirements. The following regulatory tasks and associated processes are covered by the SOPs as follows:

- 1. Receiving an OSRP (ORC-1)
 - a. Conducting a Phase I review
 - b. Assigning an OSPD Preparedness Analyst
 - c. Tracking progress of individual OSRP reviews within the queue



- 2. Reviewing an OSRP (ORC-1)
 - a. Initial OSRP Review (30 CFR §254.2(a))
 - b. OSRP Revision Processes (30 CFR §254.30)
 - c. WCD certifications (30 CFR §254.2(b))
 - d. NCP and ACP consistency reviews
 - e. Plan exercise requirements review
 - f. OSRP point of contact verification
- 3. OSPD Consultations (ORC-2)
 - a. Applicable OSRP consultations for Exploration Plans (EPs)/Development and Production Plans (DPPs)/Development Operations and Coordination Documents (DOCDs) and Application for Permit to Drill (APDs)
- 4. OSRP Rescissions (ORC-3)
 - a. Voluntary Rescissions
 - b. Involuntary Rescissions

The OSRP Review capability includes the following forms:

- 1. Receiving an OSRP (ORC-1)
 - a. OSRP Review Docket Control Cover Sheet
- 2. Reviewing an OSRP (ORC-1)
 - a. OSRP Master Review Matrices (MRM)
 - i. MRM Index
 - ii. MRM Subpart A
 - iii. MRM Subpart B
 - iv. MRM Subpart C
 - v. MRM Subpart D
 - vi. MRM Continuation
 - b. OSRP Reviewer's Quick Reference Guide
 - c. ACP Consistency Worksheet
 - d. Triennial Exercise Cycle: Compliance Worksheet
 - e. WCD Verification Worksheet
 - f. Points of Contact Verification Worksheet
 - g. OSRP Review: Submission Disposition



There are two job functions that OSPD personnel are required to fulfill in order to execute the OSRP Plan Review Capability as described within the SOPs:

Plans Coordinator: Personnel who provide administrative assistance to the entire OSRP review process. This individual tracks all submitted OSRPs, assigns OSRP reviews based on workload, tracks the number of days OSRPs are in the review queue, ensures OSRPs are reviewed in the required timeframe, and reviews, packages, and submits for delivery all official correspondence regarding the OSRPs to and from the planholder. The Plans Coordinator also ensures that all plans are filed according to regulations, creates and manages the OSPD tracking numbers for all plan reviews, and manages the OSRP docket filing system, both manually and electronically. If applicable, the administrative assistant should assist the plans coordinator as necessary or as his/her daily functions allow.

Preparedness Analyst: Personnel who provide all plan review functions for each Section beyond those duties established for the Plans Coordinator. Preparedness Analysts are the primary points of contact for any OSRPs assigned to them for review. Analysts are responsible for any timelines associated with plan review and work closely with the Plans Coordinator(s) to ensure that all plans are reviewed promptly and thoroughly.

These job functions may be performed by the same individual or the responsibilities may be divided among personnel of different grade levels and/or experience.

Plan Review Guidance: Nomenclature

Preparedness Analysts are free to work within the procedural system provided here, so long as all documents are utilized to provide an administrative record of actions that must be taken by policy to ensure that a thorough OSRP Review has been completed. Preparedness Analysts may create their own crosswalks or other systems to assist them with their plan review so long as it does not change the review processes and administrative record creation as defined by this SOP. It is recommended that reviewers read the entire OSRP prior to each review in order to get a feel for the workability of the document. This action will also allow for the greatest flexibility in understanding the overall structure and content of the plan. Ensuring workability, or documenting lack of usability and inadequacies are essential to the various OSRP revision processes defined by 30 CFR §254.30.

The analyst should keep in mind the basic reasons why the Federal Government requires these plans from 0/0's of facilities located seaward of the coastline:

- 1. To demonstrate that the 0/0 has ensured, by contract or other acceptable means, that the response resources necessary to respond to their WCD to the maximum extent practicable are readily available to them.
- 2. To determine if the information upon which the 0/0 and offshore facility personnel would rely on in the event of a spill is accurate, their assumptions are based in reality, and the equipment listed in the OSRP is appropriate for that particular environment.
- 3. To ensure that, in the event of a spill, the facility O/O's approved OSRP will work to effectively respond to a WCD to the maximum extent practicable.



After the Preparedness Analyst has been assigned an OSRP, he/she should read through the plan and critically evaluate the entire plan as outlined within this SOP. This is done by utilizing the Master Review Matrix for each subpart of 30 CFR §254, first under a Phase II Preliminary Review to confirm that the basic plan requirements from 30 CFR §254 are found within the plan. Once completed, a Phase III Preparedness Review should seek to determine how effectively Notice to Lessees and Operators No. 2012-N06 recommendations are implemented. This SOP establishes and further defines how the various OSRP review phases and scopes are used to complete a thorough OSRP review.

Once OSPD approves an OSRP, it is always approved until it is rescinded. Once approved, an OSRP may be reviewed by OSPD at any time, for any reason. Within an approved OSRP life cycle, the OSRP may either be in-compliance or not-in-compliance at any given time. In order for an OSRP to be incompliance it must meet all regulatory requirements. If the Preparedness Analyst determines that the plan does not meet all applicable regulatory requirements, then the plan is determined to be not-in-compliance and corrective and/or enforcement actions shall be initiated. The OSRP remains approved regardless of any on-going corrective action, revision process or enforcement action.

OSRP Review Phases and Scope

The OSRP Review Capability SOPs define different phases of a complete OSRP review, where each stage of review builds on the last. Each of those phases are numbered and labeled as follows:

Phase I Completeness Review: First stage of OSRP review process (review queue) that looks to verify that the submitted OSRP has all the component parts before it is placed into the review queue.

Phase II Preliminary Review: Second stage of OSRP review that verifies that the plan holder has met all the requirements found in 30 CFR §254.

Phase III Preparedness Review: Third and final stage of OSRP review that verifies that the plan holder has met all the requirements found in 30 CFR §254 and that any NTL recommendations have been incorporated properly. This phase requires a comprehensive look at the plan to ensure that the plan holder can respond to the maximum extent practicable.

Additionally, Phase II and III reviews include three distinct 'scope' levels to ensure that OSPD personnel have maximum flexibility when reviewing OSRPs. The following OSRP review scopes are defined below:

Full Review: An OSRP review that requires the entire document to be examined and evaluated.

Partial Review: A less than full OSRP review that requires certain sections or distinct aspects of the plan to be examined and evaluated, but does not require a full review to determine plan holder preparedness compliance.

Targeted Review: A less than partial OSRP review that requires specific pages or distinct paragraphs of text to be examined and evaluated for consistency, but does not require a partial or full review to determine plan holder preparedness compliance.



The Preparedness Analyst may change the review scope (full, partial, targeted) based on the OSRP or revision to be reviewed. The Preparedness Analyst may self-determine what review scope to utilize when assigned an OSRP to review, utilizing the following guidelines:

- 1. Initial OSRPs must always include at least one full review; subsequent amendments of the initial plan (i.e., revisions received by OSPD prior to approval of the initial OSRP) may require a targeted, partial or full review, depending on the type and extent of the changes to the OSRP.
- 2. Within 30 days of the submittal of modifications resulting from a review performed to comply with 30 CFR §254.30(a), or a letter indicating no modifications are necessary, the OSRP must be either partially or fully reviewed by a Preparedness Analyst to determine if any revisions should be required by OSPD in accordance with 30 CFR §254.30 (c) or (e). The decision whether to perform a full or partial review should consider the length of time that has passed since the last full review, e.g., if a full review has been performed within the last year, a partial review may be sufficient. OSPD personnel should note that compliance acknowledgement for 30 CFR §254.30(a) is a distinct regulatory action from the partial or full review that must follow a 30 CFR §254.30(a) submission.
- 3. Revisions submitted in accordance with 30 CFR §254.30(b) may require a targeted, partial or full review, depending on the type and extent of the changes to the OSRP.
- 4. Revisions submitted by a plan holder as a result of directions received from OSPD in accordance with 30 CFR §254.30(c) or (e) may require a targeted, partial or full review, depending on the type and extent of the required revision(s) to the OSRP.

Subsequent revisions, for purposes of determining OSRP review scope, means those OSRP revision submissions received by OSPD in direct response to the compliance outcome of the most recent review by OSPD personnel.

As previously mentioned, an OSRP may be reviewed by OSPD at any time, for any reason. In order to ensure oil spill preparedness accuracy, fairness in the regulatory process, and decisional transparency to the plan holder, each and every review that OSPD conducts on an OSRP shall be a distinct and separate regulatory action with its own administrative record.

Plan Review Guidance: Revision Requirements by 30 CFR §254.30

The OSRP life cycle includes four different revision categories as defined by 30 CFR §254.30. Each revision category includes its own unique processes, nomenclature and official correspondence language. However, when the Preparedness Analyst conducts the actual OSRP review, he/she must utilize the processes outlined within this SOP. This section of the SOP sets forth regulatory actions required by revisions within an OSRP life cycle and how OSPD communicates the compliance results to the plan-holder.

It is important to note that revisions do not invalidate former versions of the OSRP or change the approval status of the OSRP. A revision only provides new information that must be considered when evaluating the 0/0's ability to respond. If OSPD determines at any time that an OSRP revision



negatively impacts the O/O's ability to respond, OSPD will take appropriate action to ensure that the 0/0 remains prepared to respond to a WCD to the maximum extent practicable.

Prior to any OSRP review, Preparedness Analysts are required to review the revision history carefully to ensure that the applicable OSRP docket control sheet has correctly documented the OSRP life cycle. The OSPD internally maintained docket control sheet and the revision history located within each approved OSRP are expected to match to the maximum extent practicable. On occasion, plan holders submit revisions to approved OSRPs without self-identifying the revision category. Preparedness Analysts are encouraged to communicate with the plan holder to properly identify every OSRP revision submitted to OSPD. Once clarified by the plan holder, this should be documented in the administrative record and the OSRP docket control sheet. There are four revision categories, broken out by regulatory citation from 30 CFR §254.30: 30(a), 30(b), 30(c) and 30(e). The individual processes management for the four revision categories are described in detail below.

Revision Categories

a. 30 CFR §254.30(a) You must review your response plan at least every 2 years and submit all resulting modifications to the OSPD Chief. If this review does not result in modifications, you must inform the OSPD Chief in writing that there are no changes.

Preparedness Analysts are instructed to no longer use the term "biennial review" when describing compliance with 30 CFR §254.30(a). The term "biennial review" falsely implies that the review must take place every two years. In reality, the plan holder may conduct a 30 CFR §254.30(a) review as many times as they want, but at a minimum must review the entire plan at least every 2 years. This revision category is technically NOT part of OSPDs OSRP review process, it is OSPD's assurance that the plan holder is fully reviewing the plan regularly, or at a minimum every 2 years.

Compliance with 30 CFR §254.30(a) is evaluated using a three pronged test:

- 1. Did the plan holder state affirmatively that they reviewed their entire plan or state that the submittal is for compliance with 30 CFR 254.30(a)?
- 2. Did the plan holder provide any modifications or state that no changes were made?
- 3. Did the plan holder do both 1 and 2 at least once within two years?

If the plan holder did not meet these threshold requirements when submitting a 30 CFR §254.30(a) OSRP revision, then the plan holder is not-in-compliance and is subject to corrective and/or enforcement actions. As noted previously, plan holders may review their entire plan as many times as they want and each time they meet the three prong test above, they shall receive a new "review by date" for this revision category. OSPD shall verify the three-prong test threshold for every 30 CFR §254.30(a) submission.

Recall that plan holders that submit modifications in compliance with 30 CFR §254.30(a) must have their OSRP partially or fully reviewed by a Preparedness Analyst within 30 days from the submittal date. OSPD personnel should note that compliance acknowledgement for 30 CFR §254.30(a) is a distinct regulatory action from the partial or full review that must follow a 30 CFR §254.30(a) submission.



While it is up to the plan holder to ensure that they fully review their plan at least once every two years, it is incumbent on OSPD to appropriately manage each new 30 CFR $\S254.30(a)$ submission deadline date or "review by date". Plan holders shall receive a new "review by date" two years from the day the plan holder indicates that they have reviewed their entire response plan, and provided the necessary modifications, or indicate that there are no changes since the most recent verified 30(a) submission, approved 30(b), or in-compliance notice under the 30(c) or 30(e) revision categories.

When communicating with the plan holder regarding 30 CFR §254.30(a) compliance, OSPD does not accept or approve 30 CFR §254.30(a) submissions. The plan holder has either met all the requirements or not met all the requirements and is therefore in-compliance or not-in-compliance. Below is recommended language for Preparedness Analysts when managing 30 CFR §254.30(a) submissions:

If plan holder states no changes were made following their review: On ______, we received your letter informing us that you reviewed your Oil Spill Response Plan (OSRP) and did not make any changes. This submission is in compliance with requirements in 30 CFR §254.30(a). You must review your OSRP within the next two years and no later than_____ (two years from date submitted). If you have any questions regarding this letter, contact _____ at _____. If modifications were made and communicated: On _____ we received modifications resulting from your review of your Oil Spill Response Plan (OSRP). This submission is in compliance with requirements in 30 CFR §254.30(a). You must review your OSRP within the next two years and no later than_____ (two years from date submitted). If you have any questions regarding this letter, contact _____ at _____. If modifications submitted are "not complete": On ____ we received notification that you reviewed your Oil Spill Response Plan (OSRP) and the resulting modifications. During an internal verification process we determined that you did not submit all resulting modifications.

You must review your OSRP and submit modifications no later than____ (date from last complete submission). If you have any questions regarding this letter, contact ____ at ____.

This submission is not in compliance with the requirements in 30 CFR

b. 30 CFR §254.30(b) You must submit revisions to your plan for approval within 15 days whenever: (1) A change occurs which significantly reduces your response capabilities; (2) A significant change occurs in the worst case discharge scenario or in the type of oil being handled, stored, or transported at the facility; (3) There is a change in the name(s) or capabilities of the oil spill removal organization cited in the plan; or (4) There is a significant change to the Area Contingency Plan(s).

§254.30(a).



Compliance with this OSRP revision category is self-initiated by the plan holder and/or O/O. They are required to tell OSPD when there is an operational condition that meets one of the threshold criteria found within 30 CFR §254.30(b). Preparedness Analysts are encouraged to assist plan holders and/or O/Os upon request, if there are specific questions regarding the threshold criteria. NTL No. 2013-N02 specifically addresses 30 CFR §254.30(b)(2) and should be utilized by the regulated community to the maximum extent practicable to self-determine OSPD revision compliance.

All 30 CFR §254.30(b) OSRP revisions must be approved by OSPD. 30 CFR §254.30(b) OSRP submission approvals are granted on a case-by-case basis and quantitative one-size-fits-all guidance is not provided here. Preparedness Analysts shall conduct a thorough review of the 30 CFR §254.30(b) OSRP revision and determine compliance based on all available facts at the time of the review. Below is recommended language for Preparedness Analysts when managing 30 CFR §254.30(b) submission approvals:

30 CFR §254.30(b)(1): If the revision addresses the change that occurred which significantly reduced response capabilities and the capabilities are in compliance.
On we received your revisions to the approved regional Oil Spill Response Plan (OSRP) for by letter dated In accordance with 30 CFR §254.30(b)(1), you revised your OSRP
to indicate a change which significantly reduces your response capabilities. These revisions are approved.
30 CFR §254.30(b)(1): If the revision addresses the change that occurred which significantly reduced response capabilities and the capabilities are NOT in compliance with 30 CFR §254 (i.e. capabilities are not maximum extent practicable).
On we received your revisions to the approved regional Oil Spill Response Plan (OSRP) for by letter dated In accordance with 30 CFR §254.30(b)(1), you revised your OSRP to indicate a change which significantly reduces your response capabilities. These revisions are not approved. Our review of your revisions indicates a significant inadequacy in your OSRP. Under our authority in 30 CFR §254.30(e), we hereby require you to revise your OSRP to include a description of the response equipment that you will use to ensure your worst case discharge (WCD) is contained and recovered to the maximum extent practicable. You must submit this revision to OSPD in days.
30 CFR §254.30(b)(2): If the revision addresses a significant change in the WCD scenario or in the type of oil being handled stored or transported at the facility and the OSRP revision is in compliance.
On we received your revisions to the approved regional Oil Spill Response Plan (OSRP) for by letter dated In accordance with 30 CFR §254.30(b)(2), you revised your OSRP to indicate a change in the worst case discharge (WCD) [choose scenario/or the type of oil being handled stored or transported at the facility]. These revisions are approved.
30 CFR §254.30(b)(2): If the revision addresses a significant change in the WCD scenario

or in the type of oil being handled stored or transported at the facility and is NOT in compliance with 30 CFR §254 (i.e. capabilities are not maximum extent practicable).



On we received your revisions to the approved regional Oil Spill Response Plan (OSRP) for by letter dated In accordance with 30 CFR §254.30(b)(2), you revised your OSRP to indicate a change in the worst case discharge (WCD) [choose scenario/or the type of oil being handled stored or transported at the facility]. These revisions are not approved. Our review of your revisions indicates a significant inadequacy in your OSRP. Under our authority in 30 CFR 254.30(e), we hereby require you to revise your OSRP to address the [WCD scenario/or the type of oil being handled stored or transported at the facility] and include a description of the response equipment that you will use to ensure your worst case discharge (WCD) is contained and recovered to the maximum extent practicable. You must submit this revision to OSPD in days.
$30 \text{ CFR } \S 254.30(b)(3)$: If the revision addresses a change in the name(s) or capabilities of the oil spill removal organization cited in the plan and the OSRP revision is in compliance.
On we received your revisions to the approved regional Oil Spill Response Plan (OSRP) for by letter dated In accordance with 30 CFR §254.30(b)(3), you revised your OSRP to indicate a change in the name(s) or capabilities of the oil spill removal organization cited in the plan. These revisions are approved.
$30 \ \text{CFR} \ \S 254.30(b)(3)$: If the revision addresses a change in the name(s) or capabilities of the oil spill removal organization cited in the plan and is NOT in compliance with $30 \ \text{CFR} \ \S 254$ (i.e. capabilities are not maximum extent practicable).
On we received your revisions to the approved regional Oil Spill Response Plan (OSRP) for by letter dated In accordance with 30 CFR §254.30(b)(3), you revised your OSRP to indicate a change in the name(s) or capabilities of the oil spill removal organization cited in the plan. These revisions are not approved. Our review of your revisions indicates a significant inadequacy in your OSRP. Under our authority in 30 CFR 254.30(e), we hereby require you to revise your OSRP to address the change in the name(s) or capabilities of the oil spill removal organization cited in the plan and include a description of the response equipment that you will use to ensure the worst case discharge (WCD) is contained and recovered to the maximum extent practicable. You must submit this revision to OSPD in days.
30 CFR §254.30(b)(4): If the revision addresses a significant change to the Area Contingency Plan(s) and the OSRP revision is in compliance.
On we received your revisions to the approved regional Oil Spill Response Plan (OSRP) for by letter dated In accordance with 30 CFR §254.30(b)(4), you revised your OSRP to address a significant change to the Area Contingency Plan(s). These revisions are approved.
30 CFR §254.30(b)(4): If the revision addresses a significant change to the Area Contingency Plan(s) and is NOT in compliance with 30 CFR §254 (i.e. OSRP is not consistent with ACP or capabilities are not maximum extent practicable):
On we received your revisions to the approved regional Oil Spill Response Plan (OSRP) for by letter dated In accordance with 30 CFR §254.30(b)(4), you revised your OSRP to address a significant change to the Area Contingency Plan(s). These revisions are not approved. Our review of your revisions indicates a significant inadequacy in your OSRP. Under



our authority in 30 CFR 254.30(e), we hereby require you to revise your OSRP to ensure the response equipment that you will use to contain and recover the worst case discharge to the maximum extent practicable aligns with the change(s) to the Area Contingency Plan(s). You must submit this revision to OSPD in ____ days.

- 30 CFR §254.30(c) The OSPD Chief may require that you resubmit your plan if the plan has become outdated or if numerous revisions have made its use difficult.
- d. 30 CFR §254.30(d) The OSPD Chief will periodically review the equipment inventories of OSRO's to ensure that sufficient spill removal equipment is available to meet the cumulative needs of the owners and operators who cite these organizations in their plans.

30 CFR §254.30(e) The OSPD Chief may require you to revise your plan if significant inadequacies are indicated by: (1) Periodic reviews (described in 30 CFR §254.30(d)); (2) Information obtained during drills or actual spill responses; or (3) Other relevant information the OSPD Chief obtained.

Unlike the previous OSRP revision categories, it is up to the OSPD Preparedness Analyst to determine if a 30 CFR §254.30(c) or 30 CFR §254.30(e) revision is required. Preparedness Analysts should utilize the appropriate regulatory language when establishing that the plan holder must revise their OSRP. The revision threshold requirement is unique for 30 CFR §254.30(c) and 30 CFR §254.30(e). The threshold requirement to justify a plan holder to revise their OSRP under 30 CFR §254.30(c) authority is that the plan has become outdated or if numerous revisions have made the OSRP difficult to use.

The threshold requirement to justify a plan holder to revise their OSRP under 30 CFR §254.30(e) authority hinges on the term "significant inadequacies". The Preparedness Analyst must identify significant inadequacies related to periodic reviews as defined in 30 CFR §254.30(d), information obtained in drills or actual responses, or other relevant information that OSPD has obtained. Revision thresholds may be based on individual significant inadequacies, the cumulative impact of errors leading to an overall significant inadequacy (30 CFR §254.30(e)), or an outdated and unusable plan (30 CFR §254.30(c)). If there are several errors, but only one significant inadequacy, OSPD shall request all errors be addressed. See the section entitled Plan Review Guidance: Documenting Plan Errors within this SOP for more information on OSRP review error identification.

The Preparedness Analyst has the authority to review any plan at any time for any reason, and evaluate an OSRP's efficacy to respond to the worst case discharge to the maximum extent practicable. OSRP revision category (e) gives OSPD the most flexibility to ensure the plan is effective in its totality. It provides a 'catch-all' authority that OSPD should use when appropriate. Requiring plan holders to revise their approved OSRPs utilizing 30 CFR §254.30(c) and 30 CFR §254.30(e) authority shall be done on a case-by-case basis and quantitative one-size-fits-all guidance is not provided here.

Preparedness Analysts shall ensure that 30 CFR §254.30(c) and 30 CFR §254.30(e) correspondence to plan holders requiring an OSRP revision include a 30, 60 or 90 day deadline, dependent on the revision complexity. Below is recommended language for Preparedness Analysts when managing required revisions utilizing 30 CFR §254.30(c) and 30 CFR §254.30(e) authority:



30 CFR §254.30(c): If, for whatever well documented reason, OSPD determines a plan has become outdated or if numerous revisions have made its use difficult to the point that a response to the maximum extent practicable would likely be significantly impeded, send the following statement.

Initiating Statement: OSPD has determined your plan has become outdated or difficult to use from numerous revisions per our authority in 30 CFR §254.30(c). Specifically, you must address the following: (list outdated sections or specific issues related to numerous revisions here). You must resubmit your plan to OSPD by
Response if resubmitted plan met the requirement established in the initiating
statement: On we received your resubmitted OSRP. This plan is in compliance with 30 CFR §254.
30 CFR §254.30(e) Initiating Statement: OSPD has determined your plan has significant inadequacies per our authority in 30 CFR §254.30(e). Specifically, you must address the following: (list significant inadequacies here). You must resubmit your plan to OSPD by
Response if resubmitted plan meet the requirement established the initiating statement: On we received your required revision to OSRP. This plan is in compliance with 30 CFR §254.

The Preparedness Analyst should strive to list the "significant inadequacies" as succinctly as possible within the body of the letter. **Do not include the error type or qualifier, tables, or reprint other sections that need to be revised**, simply cite the regulatory requirement that is deficient and add any necessary amplifying information. The Preparedness Analyst should also be careful not to use the generic term "issues" to identify problems within the OSRP, there are only "significant inadequacies". See the section entitled *Plan Review Guidance: Documenting Plan Errors* within this SOP for more information on OSRP review error identification.

OSRP Version Control Management

If the plan holder submits modifications to their approved OSRP without referring to the regulatory requirement for the modifications, OSPD will initiate contact with the plan holder or their representative and discern if there is a regulatory requirement for the modifications to be submitted to OSPD. If the plan holder informs OSPD that it does not meet any of the 30 CFR §254.30 revision requirements, OSPD shall:

- 1. Internally document that a "non-regulatory/info-only submittal" was received.
- 2. Ensure proper version control utilizing Section specific methodology.
- 3. Respond to the plan holder stating that OSPD received the "non-regulatory/info-only submittal" and state that the "review by date" on file has not changed. OSPD should be clear to the plan holder that their "review by date" shall NOT change unless a verified 30(a) submission is documented.



Plan Review Guidance: Documenting Plan Errors

Very specific and standardized language shall be used to document plan errors discovered by OSPD Preparedness Analysts. These errors will then be reported back to plan holders via official correspondence. This is done to ensure consistency among reviewers, to avoid confusion from the regulated community and their contractors, and to reinforce the notion that this plan belongs to the 0/0.

When conducting an OSRP review, the Preparedness Analyst should file assessments and decision making facts resulting from the OSRP review within the official administrative record. This SOP stipulates the methods, forms and information that must be collected to conduct a proper OSRP review. By design, the OSRP Review SOPs require Preparedness Analysts to comment only on inadequacies or other negative conditions within the plan. However, the Preparedness Analyst has autonomy with regards to what is written within the forms to describe the identified OSRP inadequacies or other negative conditions. Therefore, it is important that Preparedness Analysts not provide independent solutions, alternate analysis or disseminate information to the plan holder and/or the O/O that they should be developing themselves. Preparedness Analysts should share their recommendations when applicable to a regulatory requirement. OSPD is ensuring that the OSRP meets the regulatory requirements as promulgated by 30 CFR §254, and OSPD should not predetermine strategy and tactics for the regulated community. Additionally, Preparedness Analysts must practice brevity to ensure that OSPD is not dictating plan operations or functions, misstating regulatory requirements, or creating new regulatory requirements. Overall, OSRP revision review correspondence should reflect our desire to work with the regulated community, and not to do their work for them or educate them about regulatory compliance requirements.

A note on what constitutes appropriate language and communication to the regulated community when conducting OSRP reviews: Analysts shall assume that every word they write will be read by the general public.

Finally, OSRP review dockets should not display personal opinions or unsupported conclusions. They should contain only information that is directly related to the OSRP review history contained within the docket itself. The details of the OSRP review docket should be completed and all remarks should be relative to the actual review and supported by sound and relevant documentation. Note that recommendations for change are not, by themselves, enough for the regulated community to make the change. All entries, narratives, comments, or conclusions made by the Preparedness Analyst when conducting an OSRP review shall be supported by regulatory requirements. Missing or additional required information does not need to be supplied by the Preparedness Analyst, however, the analyst should make a good faith effort to ensure clear communication to the plan holder as to how the specified information can be found and/or obtained. Every statement or other similarly prepared OSRP review document included in the OSRP review administrative record should have a signature or e-signature of the person who prepared the document.

Within the Master Review Matrix forms for each 30 CFR §254 subpart, there is ample space for Preparedness Analysts to write comments, identify errors, and/or note conclusions or concepts that need to be questioned or documented better by the plan holder. As stated previously, comments that document errors, negative conditions and/or significant inadequacies shall be standardized, direct, and as brief as possible.



Error Types and Qualifiers

The following are the three types of errors and their corresponding abbreviated error code that can be identified during an OSRP review:

Technical Errors (T): Incorrect use of terminology or some other specific incorrect issue peculiar to, or characteristic of, established oil spill preparedness concepts, standards, and/or methodologies.

Regulatory Errors (R): Misinterpretation of or clear noncompliance with applicable regulatory requirements (does not include NTLs).

Preparedness Errors (P): Disregard or misapplication of broader preparedness concepts found within standard industry guidelines, regulation, and NTLs.

Preparedness Analysts should further describe any errors by using the following error qualifiers and their corresponding abbreviated error qualifier code:

- Missing/Incomplete (MI)
- Incorrect/False (IF)
- Methodology Unsupported (MU)
- Inconsistent (IX)
- Improper Use (IU)

Proper Error Documentation

There are several ways that plan errors are documented by OSPD within the OSRP docket and administrative record. The master review matrices are designed for 'in-review' comments; this is the first place that an error is documented. The master review matrices force the Preparedness Analyst to establish quickly where the error was found, what regulatory requirement the error is associated with and/or what NTL recommendations were not properly followed. Once an OSRP review is completed, the Preparedness Analyst will complete the submission disposition form for the review. This form summarizes all errors identified by the OSRP review and does not provide details regarding the error. This provides the plan holder several ways to learn about the plan review results. The submission disposition form summarizes all errors, organized by regulatory and NTL recommendations, and the master review matrices are where plan holders and/or plan writers can go to get greater detail on individual errors.

Here is an example of proper error documentation: the Preparedness Analyst identified a technical error within the Master Review Matrix for subpart B. The error should document that the equipment owner is not listed with the response equipment as part of the plan holder's ability to contain and recover a discharge from their facility. This is most likely an omission that does not change the overall evaluation of the plan holder's preparedness to respond. However, the error must be identified. An example comment for this specific error within the master review matrix for Subpart B is as follows:



"Plan holder failed to detail the owner of the equipment identified in Appendix H. Regulatory error: Missing/Incomplete ownership data within Appendix H response equipment listing."

An example entry for this specific error within the submission disposition form is as follows:

"See MRM-B pg. X for Appendix H pg. X error: R-MI, No owner listed for equipment."

In general, comments during OSRP review should resemble these examples. Whenever possible, the analyst should identify where the error is documented in the master review matrices and where the error actually is within the OSRP. The language used to describe the error itself should be clear, concise and not assume facts not in evidence, nor seek to assume obvious ownership. The Preparedness Analyst must simply identify errors and broadly assist the regulated community with regulatory compliance, as well as ensure that the OSRP demonstrates that the plan holder can respond to their WCD to the maximum extent practicable. Ultimately, nationwide consistency in comments and feedback to the regulated community is important, as it prepares the regulated community and their contractors to have ownership in building, testing, and executing their plan.

As noted in the OSRP revisions section of this SOP, single regulatory errors or the cumulative effect of technical errors may meet the significant inadequacy threshold for a Preparedness Analyst to require an OSRP revision.

OSRP Plan Review Process

Step-by-step OSRP Review instructions are provided in the following tables:

- ORC-1, Table 1-1: Receiving and Reviewing an Initial OSRP
- ORC-1, Table 1-2: Plan Holder Initiated OSRP Review (includes 30(a) and 30(b) revisions)
- ORC-1, Table 1-3: OSPD Initiated OSRP Review (includes 30(c) and 30(e) revisions)

Other processes that may require a distinct OSRP review not related to the initial review or revision requirements and are not directly covered by the ORC flowchart:

• ORC-3, Table 1-4: Rescission Process for Approved OSRPs



	Receiving and Reviewing an I	
SOP ORC-1		Task Duty: Plans Coordinator
Task #	Regulatory Task/Sub-Task	Form or Letter
1.1	Receive an Initial OSRP from an Owner/Operator.	
1.2	Send notice to plan holder confirming new OSRP was received.	Letter or Email
1.3	Create new OSRP review docket and OSPD Tracking number.	Docket Control Cover Sheet
1.4	Begin Phase I Review.	Master Review Matrices (A/B/C/D)
1.5	Does the OSRP pass or fail the Phase I review?	
1.5.a	If plan failed Phase I, return the OSRP to plan holder.	OSRP Incomplete Submittal Letter
1.5.b	If plan passes Phase I, assign an OSPD Preparedness Analyst.	
SOP ORC-2		Task Duty: Preparedness Analyst
Task #	Regulatory Task/Sub-Task	Form or Letter
1.6	Determine Phase II review scope.	Docket Control Cover Sheet
1.7	Conduct Phase II review.	Master Review Matrices (A/B/C/D)
1.8	Determine Phase III review scope.	Docket Control Cover Sheet
1.9	Conduct Phase III review.	Master Review Matrices (A/B/C/D)
1.9.a	Complete WCD verification.	WCD Verification Worksheet
1.9.b	Complete point of contact verification.	Points of Contact Verification Worksheet
1.9.c*	Complete Area Contingency Plan consistency evaluation.	Area Contingency Plan Consistency Evaluation Worksheet
*NOTE	Task 1.9.c must be completed for the following rea WCD volume, or a decrease in response capability. optional. However, Preparedness Analysts may excrequirements on a case-by-case basis.	In all other instances, this task is
1.9.d	Complete the triennial exercise requirement evaluation.	Triennial Exercise Cycle Worksheet
_	Review all forms and complete a thorough OSRP	OSRP review forms
1.10	evaluation.	Coru review forms



1.12	Are changes/updates required prior to approval?	
1.12.a	If no, send official documents, no further action.	OSRP review forms and approval letter
1.12.b	If yes, do the identified error(s) indicate a significant inadequacy as described in 30 CFR §254.30(e)?	
1.12.b.1	If no, send official documents, go to task 1.14.	OSRP review forms and approval ltr.
1.12.b.2	If yes, send official documents, initiate 30(e) revision.	Review forms, revision required ltr.
1.13	When OSRP revision is submitted, initiate a new review activity and administrative record and utilize Table 1-1.	
1.14	Once changes/updates are incorporated, no further action.	OSRP Review Forms
SOP ENF-1		Task Duty: Preparedness Analyst / Enforcement Coordinator
Task #	Regulatory Task/Sub-Task	Form or Letter
1.15	Is an enforcement action warranted from any of the above tasks?	
1.15.a	If yes, reference Enforcement SOP.	INC Package Forms: IRC and ENF SOPs
1.15.b	If no, then no further enforcement action should be taken.	

 Table 1-1. Receiving and Reviewing an Initial OSRP



	Plan Holder Initiated OSRP Re	eview
SOP OR	C-1	Task Duty: Plans Coordinator
Task #	Regulatory Task/Sub-Task	Form or Letter
2.1	Receive 30 CFR §254.30(a) OSRP submission or receive notice that OSRP revision is necessary in compliance with 30 CFR §254.30(b).	
2.2	Obtain OSRP docket and, if necessary, document compliance with 30 CFR §254.30(a).	If applicable, 30(a) compliance letter
2.3	Conduct Phase I review.	Master Review Matrices (A/B/C/D)
2.4	Assign an OSPD Preparedness Analyst.	Docket Control Cover Sheet
SOP OR	C-2	Task Duty: OSPD Preparedness Analyst
Task #	Regulatory Task/Sub-Task	Form or Letter
2.5	Determine scope of Phase II review.	Docket Control Cover Sheet
2.6	Conduct Phase II review.	Master Review Matrices (A/B/C/D)
2.7	Determine scope of Phase III review.	Docket Control Cover Sheet
2.8	Conduct Phase III review.	Master Review Matrices (A/B/C/D)
2.8.a	Complete WCD verification.	WCD Verification Worksheet
2.8.b	Complete point of contact verification.	Points of Contact Verification Worksheet
2.8.c*	Complete Area Contingency Plan consistency evaluation.	Area Contingency Plan Consistency Evaluation Worksheet
*NOTE	Task 2.8.c must be completed for the following reasons: a WCD volume, or a decrease in response capability. In all o optional. However, Preparedness Analysts may exceed the requirements on a case-by-case basis.	ther instances, this task is
2.8.d	Complete the triennial exercise requirement evaluation.	Triennial Exercise Cycle Worksheet
2.9	Review all forms and complete a thorough OSRP evaluation.	OSRP review forms
2.10	Document OSRP Review final disposition.	Submission Disposition



2.11	Are further revisions required?	
2.11.a	If no, send official documents. No further action.	OSRP review forms and, if applicable, 30(b) approval letter
2.11.b	If yes, does the 30 CFR §254.30(b) submission contain insufficient information, does the identified error(s) make the OSRP outdated or difficult to use per 30 CFR §254.30(c), or does the identified errors indicate a significant inadequacy per 30 CFR §254.30(e)?	Review forms, revision required letter
2.12	When OSPD required revision is submitted, initiate a new review activity and administrative record and utilize Table 1-3.	OSRP review forms
		Task Duty: Preparedness
SOP EN	F-1	Analyst / Enforcement Coordinator
SOP EN	Regulatory Task/Sub-Task	
		Coordinator
Task #	Regulatory Task/Sub-Task Is an enforcement action warranted from any of the	Coordinator

 Table 1-2. Plan Holder Initiated OSRP Review (includes 30 CFR §254.30(a) and §254.30(b) revisions)





OSPD Initiated OSRP review			
SOP ORC-1		Task Duty: OSPD Personnel	
Task #	Regulatory Task/Sub-Task	Form or Letter	
3.1	Does OSPD have information that suggests an OSRP should be reviewed? Does new information suggest that an approved OSRP needs additional review?		
3.2	Obtain the OSRP docket, review revision history.	Docket Control Cover Sheet	
3.3	Begin Phase I review (optional task).	Master Review Matrices (A/B/C/D)	
3.4	Assign an OSPD Preparedness Analyst.	Docket Control Cover Sheet	
SOP ORC-2		Task Duty: OSPD Preparedness Analyst	
Task #	Regulatory Task/Sub-Task	Form or Letter	
3.5	Determine scope of Phase II review: Targeted, partial or full	Docket Control Cover Sheet	
3.6	Conduct Phase II review.	Master Review Matrices (A/B/C/D)	
3.7	Determine scope of Phase III review: Targeted, partial or full.	Docket Control Cover Sheet	
3.8	Conduct Phase III review.	Master Review Matrices (A/B/C/D)	
3.9.a	Complete WCD verification.	WCD Verification Worksheet	
3.9.b	Complete point of contact verification.	Points of Contact Verification Worksheet	
3.9.c*	Complete Area Contingency Plan consistency evaluation.	Area Contingency Plan Consistency Evaluation Worksheet	
	Task 3.9.c must be completed for the following reasons: a new OSRP, an increase in the WCD		
*NOTE	OTE volume, or a decrease in response capability. In all other instances, this task is optional. Preparedness Analysts may exceed these minimum external review requirements on a basis.		
3.9.d	Complete the triennial exercise requirement evaluation.	Triennial Exercise Cycle Worksheet	
3.10	Review all forms and complete a thorough OSRP evaluation.	OSRP review forms	



OSPD Initiated OSRP review			
3.11	Document OSRP Review final disposition.	Submission disposition form	
3.12	Did the Preparedness Analyst identify error(s) that make the OSRP outdated or difficult to use per 30 CFR §254.30(c), or identify errors that indicate a significant inadequacy per 30 CFR §254.30(e)?		
3.13	If no, do not send official documentation, no further action.	OSRP review forms	
3.14	If yes, send revision request letter.	Review forms, revision required letter	
3.15	When OSPD required revision is submitted, initiate a new review activity and administrative record and go to task 3.1.		
SOP ENF-1		Task Duty: Preparedness Analyst / Enforcement Coordinator	
Task #	Regulatory Task/Sub-Task	Form or Letter	
3.16	Is an enforcement action warranted from any of the above tasks?		
3.16.a	If yes, reference Enforcement SOP.	SOP: ENF	
3.16.b	If no, then no further enforcement action should be taken.	INC Package Forms: IRC and ENF SOPs	

 Table 1-3: OSPD Initiated OSRP Review (includes 30(c) and 30(e) revisions)



ORC-2: OSPD Consultation

OSPD consultations may occur as part of the review of a proposed Exploration Plan (EP), Development and Production Plan (DPP), or Development Operations Coordination Document (DOCD) and/or because of a change in WCD volume identified during the review of an Application for Permit to Drill (APD). OSPD consultations are expected to request interpretive information with regards to an applicable OSRP. It is incumbent upon OSPD personnel to manage expectations of the requesting agency, as OSPD shall only provide very specific information related to the applicable OSRP. EP, DPP or DOCD consultations will originate from the Bureau of Ocean Energy Management (BOEM) or BSEE depending on the plan and APD consultations will originate from the appropriate BSEE office.

For the EP/DPP/DOCD processes, 30 CFR §550.219 and .250 reference the need for information regarding potential spills of oil and hazardous substances and make a distinction between those O/O's that provide an OSRP to accompany the EP/DPP/DOCD (30 CFR §550.219/.250(a)(1)) and those that refer to an approved Regional OSRP (30 CFR §550.219/.250(a)(2)).

30 CFR §550.219(a) and .250(a)(1): Oil spill response planning. The material required under paragraph (a)(1) or (a)(2) of this section: (1) An OSRP for the facilities you will use to conduct your proposed development and production activities prepared according to the requirements of 30 CFR part 254, subpart B; or (2) Reference to your approved Regional OSRP (see 30 CFR 254.3 to include: (i) A discussion of your regional OSRP; (ii) The location of your primary oil spill equipment base and staging area; (iii) The name(s) of your oil spill removal organization(s) for both equipment and personnel; (iv) The calculated volume of your worst case discharge scenario (see 30 CFR 254.26(a)), and a comparison of the appropriate worst case discharge scenario in your approved regional OSRP with the worst case discharge scenario that could result from your proposed development and production activities; and (v) A description of the worst case oil spill scenario that could result from your proposed development and production activities (see 30 CFR 254.26(b), (c), (d), and (e)).

For O/Os that provide an OSRP to accompany the EP/DPP/DOCD, OSPD personnel should take the following action:

- 1. Determine, on a case-by-case basis, what constitutes 'prepared' for the requestor or assist the requestor in determining what constitutes 'prepared' utilizing the list below:
 - a. WCD Scenario (30 CFR §254.26)
 - b. Potential sensitive site impact list
 - c. List of equipment
 - d. Any other factor agreed upon by the requestor and OSPD personnel
- 2. Answer any questions the requesting agency has, as it relates to the OSRP or regional OSRP via email, do not speculate or make contingent approval statements.
- 3. Coordinate with the appropriate BSEE office to ensure OSPD is notified when an APD associated with the EP/DPP/DOCD is submitted to BSEE in order to ensure that an O/O is not operating without an approved OSRP or regional OSRP (or a written certification



that they have the capability to respond, to the maximum extent practicable, to their WCD, submitted to OSPD in accordance with 30 CFR 254.2(b).).

See Note 1 and 3 below.

For the O/Os that refer to an approved Regional OSRP, OSPD personnel should take the following action:

- 1. Determine if the well in question falls under the scope of an approved Regional OSRP.
- 2. Determine if the equipment list found within the EP/DPP/DOCD aligns with the Regional OSRP.
- 3. Determine if the EP/DPP/DOCD WCD volume leads to a scenario that requires additional capabilities.
- 4. Answer any questions the requesting agency has, as it relates to the OSRP or Regional OSRP via email, do not speculate or make contingent approval statements.
- 5. Coordinate with other BSEE offices to ensure that OSPD is notified when an APD related to the EP/DPP/DOCD is submitted in order to ensure that an O/O is not operating without an approved OSRP or regional OSRP (or a written certification that they have the capability to respond, to the maximum extent practicable, to their WCD, submitted to OSPD in accordance with 30 CFR 254.2(b).).
- 6. See Note 2 and 3 below.

NOTE-1: OSPD shall coordinate with BOEM whenever possible although the coordination process may differ slightly among BSEE Sections. OSPD will not approve a pre-decisional OSRP submitted with an EP/DPP/DOCD. OSPD may also need to assist BOEM in order educate external regulators that BOEM may not need a fully developed and approved OSRP to make determinations regarding National Environmental Policy Act (NEPA) requirements. Other requirements such as those pertaining to the Coastal Zone Management Act shall be determined on a case-by-case basis. OSPD personnel should make themselves available to BOEM or other external agencies for consultations that utilize a pre-decisional OSRP for NEPA analysis.

The O/O must meet all OSRP requirements before OSPD can approve an OSRP. BOEM may utilize a draft OSRP and consult with OSPD in order to make NEPA determinations. OSPD has sole responsibility for determining if the O/O is prepared to respond to an oil spill to the maximum extent practicable.

NOTE-2: For instances where OSPD receives information that a WCD volume has changed, OSPD personnel must first review the applicable OSRP in order to provide appropriate consultation. OSPD personnel must answer one primary question: does the OSRP demonstrate that the O/O has adequate capabilities to respond to the new scenario resulting from the new volume?

If yes, OSPD shall email the requestor saying that the capabilities are adequate to respond to the scenario resulting from the new WCD volume and no further action is necessary.

If no, the approved OSRP or regional OSRP remains approved, however, a revision must be submitted within 15 days after the APD is submitted. The revision must be approved by OSPD



before the APD can be approved, and before operations can begin. OSPD personnel should coordinate with other BSEE offices to determine when an APD is submitted by the O/O.

NOTE-3: This policy should be followed whenever possible. However, if there is disagreement between this policy and any currently valid SOPs, memorandums of understanding (MOUs) and/ or memorandums of agreement (MOAs), compliance with those applicable agreements should take precedence.

ORC-3: OSRP Rescissions

The life cycle of an OSRP is fairly simple. Once initially approved, an OSRP stays approved, irrespective of how many revisions are conducted. OSRP revision is a separate regulatory process that does not supersede any other permit or plan approval process. Rescinding an OSRP represents the end of the life cycle of an OSRP and is the only time after it has been initially approved that an OSRP can be rendered invalid.

There are two ways that an OSRP can be rescinded—by request of the plan holder (voluntary) or by actions initiated by OSPD personnel (involuntary). Table 1-4 below describes the step-by-step process for both voluntary and involuntary OSRP rescissions. The majority of rescinded OSRPs come after a transfer of offshore facilities from one 0/0 to another. In fact, many involuntary rescissions may come from the need to conduct "housekeeping" on various OSRPs to ensure that every offshore facility and/or O/O has an applicable and approved OSRP on file. Maintaining proper ownership information for each OSRP is of paramount importance. The transfer of operatorship by BOEM is generally the first notice OSPD personnel will have that a commercial transaction of some kind has occurred. OSPD should stay abreast of legal transfers of operations from one 0/0 to another and initiate proper OSRP rescission actions as necessary with the appropriate O/O. In some rare instances, an OSRP may be involuntarily rescinded due to gross regulatory non-compliance.

Once an OSRP has been identified for rescission, the entire OSRP docket must be reviewed for accuracy. OSRP rescissions should not take place without a full evaluation of the risks or potential unintended regulatory consequences. If the OSRP has incomplete information, the O/O must be informed of the issue as soon as possible. The Preparedness Analyst shall utilize a pre-rescission corrective action letter that identifies and communicates all the issues that an O/O must resolve prior to getting an OSRP rescinded. While there is no regulatory timeline to enforce rescission activities, OSPD should communicate the consequences of rescinding an OSRP that may cover another active facility or having improper or incomplete information within an approved OSRP.

If OSPD Preparedness Analysts discover substantial incomplete or incorrect information, the analyst may initiate a revision package from the O/O as per 30 CFR §254.30(c) or (e). This should only be done if the revision itself is necessary to complete an OSRP rescission, or to ensure that related OSRPs are not rendered ineffective due to the rescission itself. Information on how to initiate required OSRP revisions is found in the "Plan Review Guidance: Revision Requirements by 30 CFR §254.30" section above. Refer to Table 1-4 for step-by-step instructions and details regarding the voluntary and involuntary OSRP rescission process.



	OSRP Voluntary and Involuntary Rescission Process				
SOP OR	C-3	Task Duty: OSPD Preparedness Analyst			
Task #	Regulatory Task/Sub-Task	Form or Letter			
4.1	Receive or discover information that sufficiently informs the need to initiate a potential OSRP rescission.	Applicable OSRP Docket on file			
4.2	Obtain all files related to OSRP docket.	OSRP Docket on file			
4.3	Verify that all related offshore facilities include accurate and updated information.	OSRP Docket on file			
4.4	If all of the information is correct, draft rescission letter for supervisor review and signature.	OSRP Rescission Letter			
4.5*	Once rescission letter is signed and delivered to O/O, copy shall be placed in OSRP docket and the rescission control sheet filled out and placed in the docket. No further action is necessary.	OSRP Rescission Control Sheet and Docket on file			
*NOTE	Ensure OSRP docket file is clearly marked "rescinded" a from active OSRPs.	and that the docket is segregated			
4.6*	If incomplete, incorrect, or invalid information exists, draft a letter requesting pre-rescission corrective action.	Pre-Rescission Corrective Action Letter			
*NOTE	If the OSRP rescission is initiated due to offshore facilit to another, OSPD shall generally work with the seller. T necessary.				
4.7	As necessary, consult and/or coordinate with other bureaus or agencies to ensure that the O/O completes the corrective action request within a reasonable timeframe.	Pre-Rescission Corrective Action Letter			
4.8	If rescission process is delayed, ensure compliance with 30 CFR §254.30 and coordinate requested revision processes for any applicable OSRPs.				
4.8.a	If no other options exist for obtaining 0/0 cooperation on voluntary rescission, coordinate with supervisor for best course of action.				
4.9	Once pre-rescission corrective actions are complete, draft rescission letter for supervisor review and signature.	OSRP Rescission Letter			



4.10*	Once rescission letter is signed and delivered to O/O, copy shall be placed in OSRP docket. No further action is necessary.	OSRP Docket on file
*NOTE	Ensure OSRP docket file is clearly marked "rescinded" a from active OSRPs.	and that the docket is segregated
4.11	Is an enforcement action warranted from any of the above tasks?	
4.11.a	If yes, reference Enforcement SOP.	SOP: ENF
4.11.b	If no, then no further enforcement action should be taken.	INC Package Forms: IRC and ENF SOPs

 Table 1-4. Rescission Process for Approved OSRPs



This page intentionally left blank.

ORC Capability: Appendix Reference

Appendix A Acronym List	A2
Appendix B Definitions	B5
Appendix C Master Review Matrix (MRM) Package:	C16
Appendix C MRM Index	C16
Appendix D MRM Subpart A	D17
Appendix E MRM Subpart B	E23
Appendix F MRM Subpart C	F38
Appendix G MRM Subpart D	G42
Appendix H MRM Continuation	H46
Appendix I OSRP Docket Control Coversheet	148
Appendix J WCD Worksheet	J49
Appendix K Triennial Exercise Worksheet	K50
Appendix L ACP Consistency Evaluation Worksheet	L51
Appendix M POC Verification Worksheet	M63
Appendix N OSRP Submission Disposition Form	N64
Appendix O OSRP Reviewer's QRG	O65
Appendix P NTL No. 2012 N-06	P66
Appendix Q Rescission Control Sheet	Q68





Section 2 - Training and Exercise Compliance (TEC) Capability:

Standard Operating Procedure



Introduction

Exercises allow personnel from facility operators to spill response contractors to senior regulatory officials to validate the efficacy of any Owner/Operator's (0/0) Oil Spill Response Plan (OSRP), required under 30 CFR §254. Additionally, exercises allow for training and practice of strategic and tactical preparedness, protection, response, and recovery capabilities in a risk-reduced environment. Exercises are the primary tool for assessing preparedness and identifying areas for improvement, while demonstrating the regulated communities' resolve to prepare for their worstcase discharge (WCD) incidents. Further, both industry-initiated and/or Government-initiated unannounced exercises (GIUE) aim to help O/O's gain objective assessments of their capabilities so that gaps, deficiencies, and vulnerabilities are addressed prior to any real oil spill/discharge incident.

There are several layers of exercise-related regulatory requirements for offshore facilities under 30 CFR §254. These include, but are not limited to, the types of exercises required throughout a triennial exercise cycle, for example, the annual exercise to test an O/O's spill response management team (SRMT) and the requirement to exercise the entire OSRP at least once every 3 years. All of the individual exercise requirements interconnect to ensure that all aspects of planholders' preparedness efforts pay off during a real incident. Therefore, the importance of a robust, thorough, and coordinated offshore facility exercise and training compliance verification program cannot be overstated. The Training and Exercise Compliance (TEC) Capability component of the Oil Spill Preparedness Division (OSPD) Manual institutes four smaller regulatory programs based on the existing exercise and response personnel training regulatory requirements, and these have been grouped within four standard operating procedures (SOPs); see Table 2-1 below.

Within the paradigm of exercise-related regulatory requirements, there are two guidance documents that impact how OSPD will carry out its regulatory authority. Both the Homeland Security Exercise and Evaluation Program (HSEEP) and the National Preparedness for Response Exercise Program (NPREP) provide another layer of broad recommended activities associated with exercises. The TEC Capability SOPs seek to operationally blend all applicable sections of 30 CFR §254, HSEEP, and NPREP into a focused and coordinated offshore

facility exercise and response personnel training compliance verification program. As exercises are the primary way to evaluate the operational effectiveness of an O/O's OSRP, the activities instituted by this capability will work cooperatively and concurrently with the OSRP Review and Enforcement SOPs.

Background

30 CFR §254 has 4 subparts (A, B, C, and D). Subparts A and B deal primarily with the development, approval, review, and revision of OSRPs. Subpart D manages the OSRP requirements for facilities located in State Waters seaward of the coastline. What remains within Subpart C, unlike the rest of 30 CFR §254, are several different categories of regulatory requirements. The table included in Appendix R breaks down individual aspects of Subpart C by providing a crosswalk from individual 30 CFR §254 cites and the applicable SOP within OSPD's Training and Exercise Capability.



As previously mentioned, there are several OSPD regulatory activities covered by this group of SOPs, which include stand-alone or direct TEC activities and concurrent or indirect TEC activities. Both are categorized under the TEC capability to include the following:

	OSPD Regulatory Activities Covered by the TEC SOPs							
rect	TEC Regulatory Activities	30 CFR Cite		TEC Regulatory Activities	30 CFR Cite			
	Verification of SRMT annual training on specific topics.	§254.41(b)(1-4)	rect	Periodic OSRO equipment inventory: Ensure sufficient spill removal equipment available to meet cumulative needs of O/Os who cite them in their plans.	§254.30(d)			
	Qualified Individual (QI) is sufficiently trained to perform his/her duties.	§254.41 (c)	Indi					
	Compliance verification for all training certificates and training attendance records for at least 2 years.	§254.41(d)	Concurrent/Indirect	Verification that all records of services, personnel, and equipment can be provided by OSROs or cooperatives upon request.	§254.40			
Alone/Direct	Participation or evaluation of industryled exercises.	§254.42(b)(1-4)	Concu					
nd Alor	Verification and approval of annual, semiannual, and triennial exercise compliance credits, when requested.	§254.42(d)(1-5) and §254.42(i)		Compliance verification to ensure entire OSRP is exercised once every 3 years.	§254.42(a)			
Stand	Review and verification of all records related to spill response exercises within triennial exercise cycle.	§254.42(e)	TEC-1: Industry-Led/Operator-Initiated Exercise Verification Program: Exercise Compliance Evaluation TEC-2: Unannounced/Government-Initiated Exercises Program: GIUE Administration					
	,							
	Compliance verification with 30-day notice prior to any exercise required by §254.42(b)(1), (2), or (4).	§254.42(f)	TEC-3: International and Other Government Agency (OGA Initiated Exercise Involvement Program: External Exercise Involvement					
	Initiation and execution of Government Initiated Unannounced Exercises.	§254.42(g)	TEC-	4: Spill Response Management Team Trainin Program: Response Personnel Training Au	_			

Table 2-1. OSPD's Exercise Compliance Regulatory Activities

The stand-alone or direct regulatory activities are all covered within the TEC Capability Document. They have direct application to exercise compliance verification and, in some cases, can be done independently of any other regulatory activity. Concurrent or indirect regulatory activities are those that are not covered here, but may occur concurrently with the activities and regulatory compliance verification programs established within the TEC SOPs.

The SOPs contained within the TEC Capability document activities and tactics associated with the authorities found within the sections of 30 CFR §254 listed above. These individual regulatory authorities are further organized into the following four SOPs: Industry-led/operator-initiated exercise verification, unannounced/Government-initiated exercises, international and OGAinitiated exercise participation, and SRMT training verification. Each SOP has its own objective and establishes a separate regulatory activity program that corresponds with 30 CFR §254 cites. All of these SOPs and their programs are well-organized operational activities fully integrated with the guidelines and principles found within the HSEEP and NPREP process. Background information on both HSEEP and NPREP exercise development and execution regimes are discussed below, respectively.



HSEEP

HSEEP is a capabilities-based, objectives-driven exercise program that provides a standardized policy, methodology, and terminology for exercise design, development, conduct, evaluation, and improvement planning. HSEEP also provides tools and resources to facilitate the management of self-sustaining exercise programs. HSEEP methodologies are integrated wherever appropriate within this document, and should permeate all regulatory activities taken by OSPD with regard to exercise observation, participation, and evaluation.

OSPD personnel should recognize that HSEEP, in accordance with Homeland Security Presidential Directive 8 (HSPD-8) and the National Preparedness Goal, uses a progressive planning approach to individual exercises and exercise program management. This approach uses various exercises aligned to a common set of exercise program priorities and objectives with an increasing level of complexity over time. Consistent with a progressive approach, the GIUE program detailed within TEC-2 provides OSPD the flexibility to adjust the complexity of a spill scenario based on the applicable WCD. Further, OSPD could increase or decrease the complexity of any exercise based on the regulatory needs of individual exercise events.

The TEC capability is one of the five OSPD capabilities originally used to categorize the regulatory activities of OSPD. Therefore, in the spirit of the National Incident Management System (NIMS), HSEEP promulgates standardized policies and terminology usable by officials, emergency responders, and regulators at all levels of Government. Even though HSEEP is the accepted standardized policy and methodology for the execution of the National Exercise Program (NEP), for purposes of the TEC Capability it must also work alongside and in conjunction with the NPREP program. With the implementation of this document, OSPD will adopt HSEEP for all regulatory activities as set forth within the TEC Capability SOPs.

NPREP

NPREP was developed to establish a workable exercise program that meets the intent of section 4202(a) of the Oil Pollution Act of 1990 (OPA 90), amending section 311 (j) of the Federal Water Pollution Control Act (FWPCA), by adding new subsections for spill response preparedness [33 U.S.C. 1321 (j)]. NPREP was developed to provide a mechanism for compliance with the exercise requirements, while being economically feasible for the Government and oil industry to adopt and sustain. NPREP is a unified Federal effort and satisfies, if implemented properly, the exercise requirements of the U.S. Coast Guard (USCG), the Environmental Protection Agency (EPA), the Pipeline and Hazardous Materials Safety Administration (PHMSA), and the Bureau of Safety and Environmental Enforcement (BSEE). NPREP addresses the exercise requirements necessary for preparedness to an oil spill/discharge incident response. There are additional industry exercise and exercise-related training requirements contained in other Federal statutes and regulations that are not addressed within the NPREP guidelines specifically, but are addressed within the TEC Capability SOPs.

NPREP represents the minimum guidelines for ensuring adequate response preparedness. If personnel within the regulated community believe additional exercises or an expansion of the scope of the NPREP exercises are warranted to ensure enhanced preparedness, they are highly encouraged to conduct these exercises. NPREP exercises should be viewed as an opportunity



for continuous improvement of the response plans and the response system. Plan holders are responsible for addressing any issues that arise from evaluation of the exercises and for making necessary changes to the response plans to ensure the highest level of preparedness. Plan holders are required to meet the pollution response exercise requirements mandated by the Federal agency with regulatory oversight for the specific type of industry involved; e.g., vessels, marine transportation-related facilities, onshore and certain offshore non-transportation-related facilities, pipelines, and offshore facilities.

Regulatory Applicability

With respect to OSPD and offshore facilities, NPREP satisfies these requirements and can be used for exercise compliance under 30 CFR §254 Subpart C, as per 30 CFR §254.42(i). However, NPREP itself is a voluntary program and plan holders are not required to follow the NPREP guidelines. If plan holders choose not to follow NPREP guidelines, they may develop their own exercise program that complies with the regulatory exercise requirements. All plan holders, whether participating in the NPREP or following the exercise mandates of relevant agency regulations, will be subject to GIUEs mandated by OPA 90 and conducted by OSPD in accordance with 30 CFR §254.42(g). How OSPD selects, plans, initiates, executes, and reports out lessons learned with regard to these exercises are further described within the TEC-2 SOP.

For OSPD-regulated facilities, this document describes the processes by which the regulated community proves to OSPD that they have met 30 CFR §254 Subpart C requirements as well as how OSPD independently validates the efficacy of exercises and exercise-related training as required by 30 CFR §254. OSPD may also choose to do regulatory spot checks of any submitted exercise compliance documentation or independently and randomly spot check training and exercise-related records to verify the plan holders' compliance.

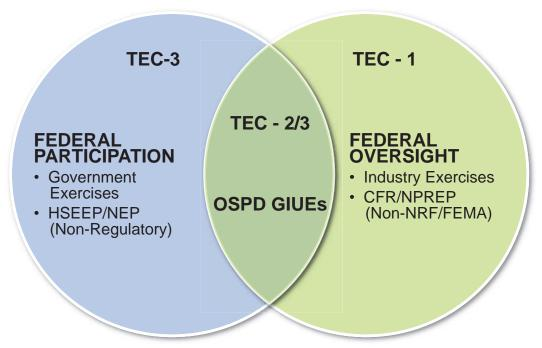


Figure 2-1: Exercise Programs With Federal Involvement.



Merged Exercise Programs

Refer to Figure 2-1, Exercise Programs With Federal Involvement, for a visual representation of the interactions, overlaps, and differences between HSEEP/NEP and NPREP exercise programs. For OSPD's purposes, the initiation and execution of GIUEs is where HSEEP/NEP and NPREP most overlap. OSPD will use HSEEP processes, modified as per the TEC-2 SOP, for all regulatory activities with regard to GIUEs. Also, under TEC-3, where international and OGAs may initiate exercises that OSPD has an interest in being involved with, presumably HSEEP will be utilized to the greatest extent possible by exercise design teams. No matter the type of exercise, who is the lead designer, or the organization methodology, OSPD personnel benefit from working within HSEEP and NPREP to complete their exercise compliance mission.

Similar to NPREP, there is no regulatory requirement for plan holders to conduct exercises in accordance with HSEEP principles. However, they are encouraged to do so as it is an excellent way to manage exercise development processes and would be consistent with GIUEs and other Government-initiated exercises that may involve industry. Based on the ways that HSEEP assists industry in developing exercises to meet regulatory compliance, FEMA has adopted it as the gold standard in exercise development and execution. HSEEP includes consistent terminology that can be used by all exercise planners, regardless of the nature and composition of their sponsoring agency or organization. HSEEP documents (available online) also provide tools to help exercise managers plan, conduct, and evaluate exercises to improve overall preparedness. HSEEP reflects lessons learned and best practices from existing exercise programs (such as NPREP) and can be adapted to the full spectrum of hazardous scenarios and incidents; e.g., natural disasters, terrorism, and technological disasters.

It is important to note that if an industry plan holder has developed one response plan that covers a fleet of vessels or regional operations of offshore platforms, this plan holder may utilize one exercise to meet multiple exercise requirements, with the exception of the QI notification exercises and the emergency procedures exercises, which are required for all manned vessels and unmanned barges, as per 33 CFR §155.101-5.

Summary

OSPD should remain aware that while exercise compliance can be achieved by following NPREP, it is not a requirement to use NPREP. The TEC Capability SOPs institutionalize that distinction by evaluating exercise compliance with actual regulatory citations, rather than NPREP guidelines. Simply put, the regulated community's exercise compliance can be met using NPREP or by utilizing their own program that complies with the primary regulatory exercise requirements; for offshore facilities that means compliance with exercise and response personnel training requirements of 30 CFR §254 Subpart C.

The TEC capability is one of the more difficult groupings of regulatory activities that OSPD must conduct. Preparedness compliance verification for OSPD's TEC capability is limited to ensuring exercise requirements are met and that the exercise-related training requirements are completed each year. For exercise compliance and GIUEs, HSEEP will function as the exercise development program within the context of the greater exercise compliance requirements (modified to best fit OSPD realities), whereas NPREP will remain as optional regulatory guidance provided by



various Federal regulators so that the regulated community continues to meet its triennial exercise requirements.

TEC-I: Industry-Led/Operator-Initiated Exercise Verification

Objective

This SOP establishes OSPD's Exercise Compliance Evaluation Program. These procedures detail how OSPD employees will verify compliance with the OSRP triennial exercise requirement for each plan holder specific to industry-led or operator-initiated oil spill preparedness exercises in accordance with 30 CFR §254.42(b) thru (f), (h), and (i). OSPD will also recognize and give credit for actual responses and/or exercises of which OSPD was not notified in accordance with 30 CFR §254.42(f) upon request and when supplied with all information necessary as per 30 CFR §254.42(d)(1-5).

OSPD Personnel Exercise Involvement and Restrictions

There are five ways OSPD personnel are involved with exercises, exercise planning, or regulatory oversight of exercises: observation (observer), design (planner), participation (player), control/evaluation (controller/evaluator) or regulatory compliance evaluation. Note that the regulatory compliance evaluation that may be conducted by OSPD is a distinct and separate function from all other exercise involvement (e.g., observer, planner, player, and controller/evaluator).

OSPD personnel may be tasked with any one of these five exercise related duties. OSPD personnel may also be asked to conduct more than one activity within any one-exercise evolution, however this should be avoided as much as possible. For example, OSPD design team members who also plan to evaluate an exercise or exercise component and, while that exercise is occurring, may be asked to participate or simulate OSPD reaction to a given scenario. In this case, the OSPD evaluator should not participate or simulate OSPD reaction. Exercise evaluators should provide

limited reaction to the scenario and make it clear to the exercise team

which role they are filling. Additionally, if OSPD is on-site conducting a regulatory compliance evaluation they shall make every attempt to refer the exercise team to OSPD personnel not already conducting an official evaluation of the ongoing exercise or already involved in the exercise itself. Note that these exercise involvement restrictions are specific to industry-led and operator-initiated exercises and do not apply to GIUEs.

Observation

OSPD personnel shall limit exercise observation to the greatest extent possible. Observation, simply for the purpose of observing, provides little or no real value to OSPD as a whole. In a practical sense, observation by OSPD employees will usually be limited to the OSPD Headquarters staff as part of an international exercise or interaction with other officials while an exercise takes





Exercise Design Team and Exercise Participation

Participation as an exercise design team member or planner must be preapproved by the OSPD Section Supervisor/Branch Chief so that appropriate staff and scheduling decisions can be made. OSPD personnel that are part of the design team may end up participating in the exercise as an exercise evaluator and provide feedback based on exercise evaluation guides (EEGs). EEGs evaluate the exercise or exercise components and are not part of OSPD's regulatory exercise compliance evaluation process described later in this section. OSPD personnel involved in exercise design generally do not participate in the actual exercise and are recommended to provide exercise or exercise component related evaluation assistance as necessary. It is also recommended that OSPD personnel involved in exercise design not conduct regulatory exercise compliance evaluations.

OSPD exercise participants will be selected based on the job requirements and the inherent expertise of the regulators and staff employed by OSPD. Table 2-2 lists the specific roles within NIMS/Incident Command System (ICS) that OSPD may participate in during any type of exercise. This list is not comprehensive and the OSPD Section Supervisor/Branch Chief must preapprove any participation role so that appropriate staff and scheduling decisions can be made. Also, the OSPD Chief must further approve participation in exercises by OSPD personnel in roles not listed here so as to ensure nationally consistent roles in NIMS/ICS command structures within exercises.

Plan holders should be encouraged to request OSPD participation via official correspondence at least 30 days prior to the initial exercise planning meeting or exercise date. Other Government exercises or international exercises should involve OSPD personnel as soon as possible in the planning process to ensure appropriate participation by OSPD personnel.

If an official request comes into OSPD requesting OSPD participation, a response should be sent within 5 days of receipt of the request. OSPD should work to participate in those exercises that have a direct impact on the regulated offshore community, and make appropriate decisions regarding commitment of OSPD personnel to exercises that can positively benefit OSPD, BSEE, regulatory partners/stakeholders and the regulated community. Decisions to decline OSPD participation must be cleared with the appropriate OSPD supervisor and briefed to the OSPD Chief.



ICS/NIMS Roles For OSPD Personnel During Oil Spill Incident Exerices						
ICS/NIMS Role and Description	Staffed by	CG-IMH Ref. Ver: 8/2006	CG-IMH Ref. Ver:			
Agency Representative (AREP): An AREP is assigned to the incident with delegated authority to make decisions on matters affecting that agency's participation in the incident. AREPs report to the Liaison Officer (LNO) or to the Incident Commander (IC) in absence of a LNO. OSPD personnel will provide assistance as a general subject matter expert (SME) for OSRPs, BSEE Field Offices and Regions, issues related to source control and other duties as assigned or as necessary.	OSPD (except Response Research Branch (RRB))	Page: 6-5 & 6-6				
Technical Specialist (THSP): THSPs have specialized knowledge or expertise and may function within the Planning Section or be assigned wherever their services are required. OSPD personnel may be assigned as OSRP specialists, equipment and capability specialists, or other technical specialists wherever OSPD specific expertise is required and/or as assigned.	OSPD & RRB	Page: 8-12 & 8-13				
Environmental Specialist (ENSP): Research and Development Specialist that may be assigned to conduct Alternative Technology (ART) Evaluations and/or other tasks as required or assigned.	RRB Only	Page: 8-12 & 8-13				

Table 2-2. Specific NIMS/ICS Roles for OSPD Personnel.

Regulatory Compliance Evaluation

This is the primary method of involvement for OSPD personnel as it relates to exercise and exerciserelated training regulated by 30 CFR §254. OSPD evaluation of individual plan holder's exercises and response personnel training is to determine whether or not the plan holder is meeting all regulatory requirements specific to the compliance activity being evaluated. With this in mind, the OSPD exercise and response personnel training evaluation process is form-based, consistent, and integrated with other OSPD SOPs in order to provide non-subjective compliance verification with the requirements of 30 CFR §254.42.

Specific parameters exist for OSPD personnel's evaluation of industry exercises and response personnel training and for giving feedback to the plan holder. While exercise observations may be reported to the plan holder, they must be tied to specific aspects of regulatory requirements. Anything communicated from OSPD personnel to anyone working within the regulated community may be construed as regulatory requirements or agency policy.

The evaluation process presented within this document relies on two triggers for OSPD evaluation regulatory activities—industry-provided 30-day notice before holding any exercise listed within 30 CFR §254.42(b), except notification exercises per 30 CFR §254.42(b)(3), and OSPD-initiated evaluations. OSPD-initiated regulatory compliance evaluations can happen anytime, regardless of whether industry provided proper 30-day notice. OSPD should rely on integrated regulatory activities, standard industry oversight, and random spot-checks in order to ensure maximum exercise and response personnel training compliance. This will allow OSPD multiple opportunities to evaluate how well prepared owners and operators of offshore facilities are to respond to their WCD to the maximum extent practicable. Accordingly, OSPD Sections should conduct evaluations on as many exercises as staffing levels allow.



Exercise Noncompliance

While there are specific guidelines for ensuring that all 30-day prior notifications are followed up, the question of those plan holders, facilities, or O/Os that either do not provide 30-day prior notifications or do not conduct required exercises or response personnel training as required will be addressed by ensuring that the entire OSPD Manual is fully utilized across all OSPD Sections. This is important in that the SOPs provide a connection across all the different OSPD regulatory activities and functions.

For instance, the TEC SOPs will feed exercise compliance information back to the applicable OSRP, and each OSRP can be tracked to ensure exercise compliance is happening every year by conducting a simple OSRP docket audit. Once this is fully implemented, it will become obvious when industry does not inform OSPD of planned exercises or does not conduct the required exercises. For example, an exercise compliance audit for the previous calendar year may be initiated in January or February. This audit would review OSRP training and exercise records and ensure they met their annual and/ or semi-annual exercise requirements.

The OSPD evaluation program laid out under the TEC Capability SOPs is a simplified and manageable way for OSPD to ensure that plan holders are held accountable for their exercise requirements, that SRMTs and QIs are trained appropriately, and that every part of an OSRP is exercised at least once in a three-year period in accordance with the requirements under 30 CFR §254 Subpart C. Any other OSPD regulatory activity that requires evaluation not listed here is covered by another capability within the OSPD Manual.





TEC-1 Flowchart

(Industry Led/Operator Initiated Exercise Verification)

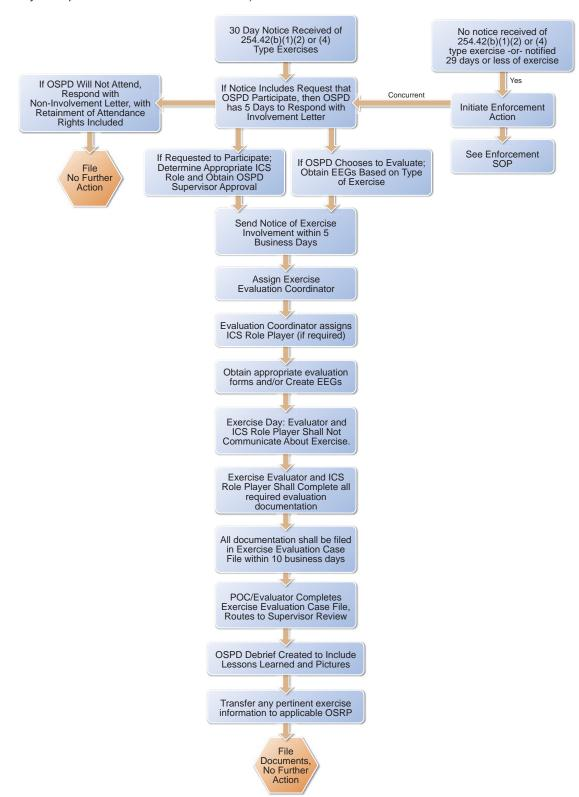


Figure 2-2. Industry-Led Exercises: Notification and Involvement Planning Timeline.



	TEC-1: Industry-Led/Operator-Initiated Exercise Verification						
Phase		Activity		Associated Materials		Timeline and Notes	
Exercise Compliance Program		Identify exercise evaluators Train exercise evaluators		TEC capability SOPs, forms, and organizational chart		New Personnel: 6 months on-the-job training (OJT) prior to independent regulatory	
		OSPD determines				actions.	
	30-Day Notification	If OSPD participation request	ted and the decision is	OSPD Section Op Schedul		If notification includes invitation to participate, response must be sent	
	Received	If OSPD participation request yes, describe involve		Scheuul	е	within 5 workdays.	
ies		OSPD personnel invest	igate discovery:				
ivit	Exercise	Corroborate exercise	type and date	Enforcemen	t SOP	Enforcement action initiated when no notice	
Act	Discovered, No Notice Received	Ensure no notification r	eceived by BSEE	ICS 214		exercise is corroborated, but not issued prior to	
Notification Activities	Notice Received	Initiate enforcement action, day notice received		Letter to the file		exercise date.	
Notifi	OSPD Notice of Involvement	Draft response for supervisor review	Determine if SRMT training would occur				
		Must contain reason for declination	Determine ability for OSPD to audit training	Involvement Notice	TEC-4 SOP	Response must be sent within 5 working days.	
		Must contain OSPD level of involvement	If potential exists for audit, add to response				
		Document need for obse	rvers or VIP tours			3 weeks prior to exercise	
	Observation	Request approval from OSPD Chief		ICS 214 Review guidance for OSPD observers		3 weeks prior to exercise	
	Observation	Finalize number of VIPs or observers				2 week prior to exercise	
		Coordinate onsite escort				One day prior/day of exercise	
ment		Determine: Design Team Effo role for OS				3 weeks or more prior to exercise	
OSPD Involvement	Design Team or In-Exercise	Assign OSPD personnel based on appropriateness		ICS 214 Any other documentation requested by exercise		2 weeks or more prior to exercise	
PD	Participation	Conduct pre-exe	rcise brief	controlle		1 week prior to exercise	
08		Conduct exe	ercise			Day of exercise	
		Assign lead evaluator (s	enior personnel)	ICS 214	ļ.	3 weeks prior to exercise	
	Regulatory Compliance	Develop evaluation mate	erial package/file	EEGs		2 week prior to exercise	
	Evaluation	Conduct pre-exercise brid	ef with OSPD team	Triennial Exercise Worksheet Notice of Evaluation Form		1 week prior to exercise	
		Audit exercise				Day of exercise	



	TEC-1: Industry-Led/Operator-Initiated Exercise Verification						
Phase		Activity	Associated Materials	Timeline and Notes			
		Compile all exercise-related paperwork		Immediately after			
	File	Complete all exercise-related paperwork	Exercise compliance and	exercise			
	Documentation	Ensure applicable OSRP file is updated	applicable OSRP case files	1 week after exercise			
S		Complete enforcement actions		2 weeks after exercise			
Postevaluation Activities	Exercise Credit Assessment	Receive industry request for exercise credit for actual spill response and/or exercise of which OSPD was not notified in accordance with 30 CFR 254.42(f)	Industry request letter and supporting documentation				
luatio		Review information provided, evaluate with §254.42(d)	30 CFR §254.42(d)	Within 10 days of receiving exercise credit letter			
teva		Draft response letter for supervisor's signature	Exercise compliance credit letter				
Pos		Include reasons and corrective action(s) for declination of credit					
		Collect exercise files					
	Exercise Compliance	Provide briefing to OSPD Section personnel	Exercise compliance, applicable OSRP and enforcement files	Once every quarter or month depending on exercise evaluation			
	Assessment Brief	Discuss regulatory patterns, repetitive issues, recurring equipment malfunctions, and best practices for exercise evaluation	OSKY and emorcement flies	frequency			

Table 2-3. Industry Led/Operator-Initiated Exercise Compliance Activities.

TEC-2: Unannounced/Government-Initiated Exercise

Objective

This SOP establishes OSPD's Government-Initiated Unannounced Exercise (GIUE) Administration Program. These procedures detail how OSPD employees will schedule, design, and implement GIUEs as well as verify compliance with the OSRP triennial exercise requirement for each plan holder following an unannounced oil spill preparedness exercise in accordance with 30 CFR §254.42(g). For facilities in State waters, coordination with the appropriate State agency is highly encouraged. If a State agency plans to conduct an oil spill response exercise on a facility in State waters, OSPD should coordinate with the State agency and participate in the exercise if possible in lieu of conducting a separate exercise.

GIUEs

In general, GIUEs are designed to give the agency with primary regulatory oversight over a particular industry the opportunity to evaluate, on a random basis, the response preparedness



of that industry within the legal boundaries set by regulation. For OSPD, that means planning, initiating, and evaluating the offshore regulated community's response to a GIUE as part of its organic regulatory activities.

In terms of the impact to the regulated community, every attempt is made to make this regulatory requirement as fair and reasonable as possible. For OSPD-regulated offshore facilities, the total number of GIUEs is determined by the OSPD Chief and may exceed 50 per year nationally. An individual 0/0 will not be required to participate in an OSPD unannounced exercise more than once per year, unless the results of previous exercises indicate that follow-up GIUEs are warranted due to poor performance during an exercise. A plan holder directed to participate in a GIUE is required to participate unless specific conditions exist that may result in safety hazards. The cost of the GIUE will be borne by the response plan holder.

For complex facilities that are regulated by two or more agencies, it is the responsibility of the exercising agency to notify and invite the participation of the other agency and the responsible On-Scene Coordinator in advance, so as to minimize the possibility of the facility undergoing exercises multiple times during a compressed time period. A plan holder that has successfully completed a GIUE for a particular facility generally will not be required to participate in another Federal GIUE for that facility for at least 36 months from the time of the last exercise provided that the exercise protocols and method of evaluation are equivalent. For unsuccessful GIUEs, the O/O may be required to participate in another GIUE, revise their OSRP to reflect lessons learned in the exercise, and/or implement an improvement plan. The plan holder must always maintain documentation of this participation and provide that documentation on request.

	Facility has never had to engage in a GIUE
	Facility has not had a GIUE in over 3 years
on	Facility has seen an increase in spills
ecti	Facility has a recent history (within 3 years) of 30 CFR §254 compliance issues
Facility Selection Criteria	Facility has a recent history (within 3 years) of other regulatory compliance issues*
cility Se Criteria	Facility had a significant change to its approved OSRP
acil	Facility's oil spill removal organization (OSRO) has a capability or management change
	Facility has unknown consistency with Area Contingency Plan (ACP), Geographical Response Plan
GIUE	(GRP), or Regional Contingency Plan (RCP)
9	OSPD is directed to initiate a GIUE on the facility
	Facility is conducting a source control exercise

Table 2-4. GIUE Selection Criteria.

*Other regulatory compliance issues mean that any documented violation of any other state or federal regulations related to a specific facility may be utilized to justify a GIUE on that facility.



Figure 2-3 and Tables 5-5a thru 5-5c below describe in detail how the modified HSEEP process will work for OSPD GIUE coordinators. This is the process for planning their GIUE only; OSPD evaluators should utilize TEC-1 for procedures on regulatory exercise compliance evaluation. Modifications to HSEEP include the development of the 30-30-30 planning cycle that better reflects the nature of OSPD GIUE administration.

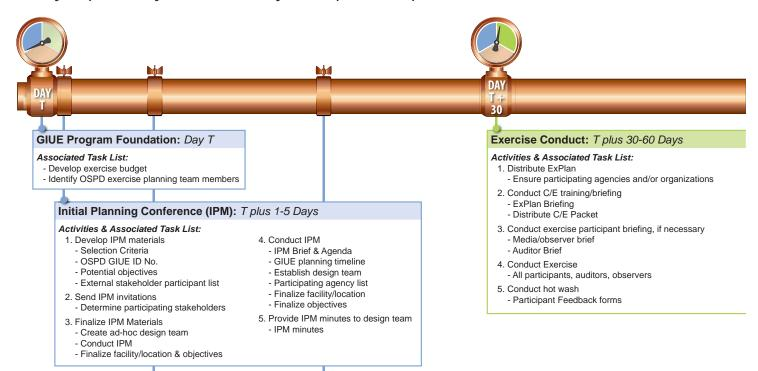


This page intentionally left blank.



OIL SPILL PREPAREDNESS DIVISION'S 30-30-30 CYCLE: A guide to Offshore GIUEs

30 days to plan, 30 days to execute, 30 days to complete final report



Mid-Term Planning Conference (MPM): *T plus 5-15 Days*

Activities & Associated Task List:

Develop draft Exercise Plan (ExPlan)

- Design scenario
- Equipment deployment decisions
- Assign: observers, auditors, & participators
- Complete job safety analysis
- 2. Develop draft Master Scenario Events List (MSEL)
 - Draft MSEL
- 3. Finalize MPM materials
 - Draft ExPlan
 - Draft MSEL
 - MPM Brief & Agenda
- Update GIUE planning timeline
- 4. Conduct MPM
 - Review Draft materials
 - Provide virtual site walk-thru
- 5. Provide MPM minutes to design team
 - MPM minutes

Final Planning Conference (FPM):

T plus 15-20 Days

Activities & Associated Task List:

- 1. Finalize ExPlan
- ExPlan
- 2. Run scenario model
 - Scenario model report
- 3. Develop draft Controller & Evaluator (C/E) Handbook
 - Draft C/E Handbook
- 4. Draft press release
 - Media/public information documentation
- 5. Finalize FPM materials
 - Press Release
 - Draft C/E Handbook
 - Draft MSEL
 - ExPlan
 - FPM Brief & Agenda
 - GIUE approximate initiation date
- 6. Conduct FPM
 - Press Release
 - Draft C/E Handbook
 - Draft MSEL
 - ExPlan
 - FPM Brief & Agenda
 - GIUE approximate initiation date
- 7. Finalize C/E Assignments
 - C/E assignments
- 8. Provide FPM minutes to design team
 - FPM minutes



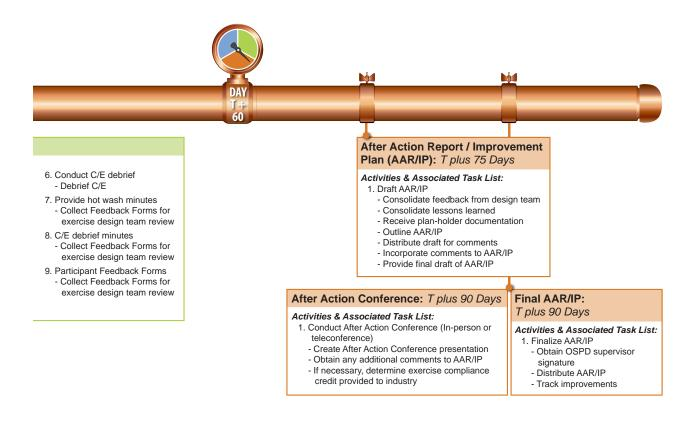


Figure 2-3: Timeline Graphic for HSEEP Compliant GIUE.



	TEC-2: Unannounced/Government-Initiated Exercise					
Pha	ase	Activity	Task List	Associated Materials	Timeline and Notes	
	OHIE E		Develop exercise budget	20 20 20 00 00 0	Day 'T' = first	
	GIUE P	rogram Foundation	Identify OSPD exercise planning team members	30-30-30 GIUE Planning Cycle	workday of 30-30-30 planning cycle	
			Selection criteria	TEC Capability SOPs, HSEEP		
	tive	D 1 IDM 1	OSPD GIUE ID No.		Within T + 2 Days	
	orat	Develop IPM materials	Potential objectives	forms, and organizational chart	Within T + 2 Days	
1	ollab		External stakeholder participant list			
(IPM)	other co	Send IPM invitations	Determine participating stakeholders	Draft email to external stakeholders	No later than T + 2 Days	
gu	or o		Create ad hoc design team			
eti	ence vice.	Finalize IPM materials	Conduct IPM	GIUE file, applicable OSRP file,	Within T + 4 Days	
ng Me	ia teleconference Internet service.		Finalize facility/location and objectives	facility map, charts, pictures, etc.	Within 1 + 4 Days	
lini	Initial Planning Meeting (IPM)1 Note: Informally held via teleconference or other collaborative Internet service.	Conduct IPM	IPM brief and agenda		No later than T + 5 Days	
lar			GIUE planning timeline			
al F			Establish design team	TEC Capability SOPs, HSEEP forms, GIUE file		
niti			Participating agency list			
-			Finalize facility/location			
1	te: Ir		Finalize objectives			
:	No	Provide IPM minutes to design team	IPM minutes	Send email to external stakeholders	Immediately after IPM	
			Design scenario		Within T + 10 Days	
		De ale de G.E. de l'es	Equipment deployment decisions	HSEEP example documents,		
(Ma	r M J	Develop draft Exercise Plan (ExPlan)	Assign observers, auditors, and participators	OSPD staffing schedule, ICS safety forms		
\			Complete job safety analysis			
g Mooting (MDM)	Meening	Develop draft Master Scenario Events List (MSEL)	Draft MSEL	HSEEP example MSELs	Within T + 10 Days	
			Draft ExPlan			
1		Prodra MDM contactal	Draft MSEL		William AFD.	
	r Id	Finalize MPM materials	MPM brief and agenda	GIUE file	Within T + 15 Days	
Ę.	Mid-Term Plannin		Update GIUE planning timeline			
T-F	la-1e	Conduct MPM	Review draft materials	Interim draft documents provided for review to include	No later than T + 15	
Ž	E	Conduct MI M	Provide virtual site walk-through	virtual tour of facility via maps, charts, pictures, etc.	Days	
		Provide MPM minutes to design team	MPM minutes	Send email to external stakeholders	Immediately after MPM	



	TEC-2: Unannounced/Government-Initiated Exercise					
Phase	Activity	Task List	Associated Materials	Timeline and Notes		
	Finalize ExPlan	ExPlan	Final draft ExPlan	Within T + 20 Days		
	Run scenario model	Scenario model report	Oil spill modeling software	Within T + 20 Days		
	Develop draft Controller and Evaluator (C/E) Handbook	Draft C/E Handbook	HSEEP example documents	Within T + 20 Days		
(W	Draft press release	Media/public information documentation	Example press release	Within T + 20 Days		
Final Planning Meeting (FPM)	Finalize FPM materials	Press Release Draft C/E Handbook				
eti		Draft MSEL	GIUE file	Within T + 20 Days		
Me		ExPlan				
ing		FPM brief and agenda				
uu		GIUE approximate initiation date				
Pla		Press release				
nal		Draft C/E Handbook		No later than		
Ei	Conduct FPM	Draft MSEL	Final draft documents for			
	Colluct FFM	ExPlan	administrative record	T + 20 Days		
		FPM brief and agenda				
		GIUE approximate initiation date				
	Finalize C/E	C/E aggious auto	Duelt C/E Handle at	Prior to conclusion		
	assignments	C/E assignments	Draft C/E Handbook	of FPM		
	Provide FPM minutes to	EDM	Send email to external	Immediately after		
	design team	FPM minutes	stakeholders	FPM		

Note 1: Minor GIUEs, those expected to last less than 6 hours, may merge the IPM and MPM together into one meeting within the T+20days timeframe. Major GIUEs, those expected to last between 6-12 hours, must adhere to the provided timeline.

Table 2-5a. Operations-Based Exercise Planning Timeline (30-30-30 Cycle Part I).



	TEC-2: Unannounced/Government-Initiated Exercise						
Phase	Activity	Task List	Associated Materials	Timeline and Notes			
	Distribute ExPlan	Ensure participating agencies and/or organizations	GIUE file and ExPlan	Within T + 35 Days			
	Conduct C/E training/	ExPlan briefing	C/E Handbook, MSEL, communications plan, C/E	Minimum 1 day before			
	briefing	Distribute C/E Handbook	assignments	exercise			
	Conduct exercise participant briefing, if necessary Conduct exercise***	Media/observer brief		Just prior to start of			
duc		Auditor brief		exercise			
Exercise Conduct		All participants, auditors, observers	GIUE file: All exercise documents	Day of exercise			
cercis	Conduct hot wash	Participant feedback forms		Within 2 hours after exercise			
E E	Conduct C/E debrief	Debrief C/E	C/E Debrief presentation	Within 1 day after exercise			
	Provide hot wash minutes		Hot wash minutes				
	C/E debrief minutes	Collect feedback forms for exercise design team review	C/E debrief minutes	Within 1 day after exercise			
	Participant Feedback Forms		Participant feedback forms				

Note 2: The GIUE may be initiated on any day within the 30-60 day time period from Day T (T + 30-60 days).

Note 3: While there is no prescribed method of picking GIUE initiation days, it is recommended that they be randomly selected within the 30 days of the second month of the 30-30-30 cycle.

Table 2-5b. Operations-Based Exercise Planning Timeline (30-30-30 Cycle Part II).



	TEC-2: Unannounced/Government-Initiated Exercise					
Phase	Activity	Task List	Associated Materials	Timelines and Notes		
After-Action Report/ Improvement Plan (AAR/IP)	Draft AAR/IP	Consolidate feedback from design team Consolidate lessons learned Receive plan holder documentation Outline AAR/IP Distribute draft for comments Incorporate comments to AAR/IP Provide final draft of AAR/IP	Draft AAR/IP GIUE file: All exercise-related documents from all involved parties	Within T + 75 Days		
After-Action Meeting	Conduct After-Action Meeting (In-person or teleconference)	Create After-Action Meeting presentation Obtain any additional comments to AAR/IP If necessary, determine exercise compliance credit provided to industry	Interim Draft AAR/IP GIUE file: All exercise-related documents from all involved parties	Within T + 90 Days		
Final AAR/IP	Finalize AAR/IP	Obtain OSPD supervisor signature Distribute AAR/IP Track improvements	Final AAR/IP GIUE file: All exercise-related documents from all involved parties	Within T + 90 Days		

Note 4: The GIUE coordinator has until the end of the next month to complete post GIUE activities. For example, if the GIUE was initiated on the 18th day of the second month of the cycle (Day T plus 48) the GIUE point of contact has the rest of the month (12 days approx.) and the entire 30 days of the last month of the cycle for a total of 42 days after the GIUE was initiated to complete all post exercise administrative record tasks.

Table 2-5c. Operations-Based Exercise Planning TimeLine (30-30-30 Cycle Part III).





TEC-3: International and OGA-Initiated Exercise Participation

Objective

This SOP establishes the External Exercise Involvement Protocols. These protocols detail how OSPD employees will work with international organizations and OGAs on oil spill preparedness exercises and verify compliance with the OSRP triennial exercise requirement for any plan holder that may have participated in the oil spill preparedness exercise in accordance with 30 CFR §254.42.

Factors, in order of importance, to be used when determining whether OSPD personnel should be involved in international or other Government agency exercises:

- 1. Were you requested to participate by the OSPD Chief or other BSEE or U.S. Department of the Interior senior management?
- 2. Would OSPD have any jurisdiction, authority, or expertise with regard to the exercise scenario and/or players?
- 3. If the answer to #2 was yes, would the exercise provide potential positive benefits by providing an opportunity for OSPD and its plan holders to interact in a consequence-free incident response environment?
- 4. Would OSPD personnel benefit from the experience of whatever involvement is proposed?
- 5. What is the current OSPD workload for the personnel potentially involved and how will it affect OSPD work products and projects?
- 6. What are the potential consequences for not being involved in the proposed exercise?
- 7. If necessary, respond to exercise planners with a counter proposal for OSPD involvement that better reflects the current operational needs of OSPD.

Once all of the above questions are answered, OSPD personnel should approach the appropriate OSPD supervisor with an involvement recommendation. This should then be briefed up to the OSPD Chief for final decision-making on recommended course of action. Table 2-6 below provides OSPD personnel with general guidance once a decision has been made regarding OSPD involvement.



TEC-3: International and Other Government Agency-Initiated Exercises								
OSPD Involvement	Involvement Type	Additional guidance	Potential time requirements					
	Observation	Review definition of observer	Minimal: Based on length of actual exercise					
		Document exercise via ICS 214						
	Evaluation	Review HSEEP materials for exercise evaluation and control	Medium to minimal: Should be relegated to design team member if possible. If OSPD evaluation occurs, must only be related to 30 CFR §254, not other regulatory programs unless agreed to prior to exercise.					
		Review provided EEGs						
		Ensure evaluation is related directly to exercise or OSPD-related regulatory issues						
	Participation	Review exercise plan	Medium: Based on level of participation, role within exercise, etc. Participants must fulfill exercise requirements.					
		Ensure OSPD staffing is adequate during exercise so participants can fully engage						
	Design Team	Review HSEEP materials for exercise planning	Maximum: Significant time required. Design team membership requires 100 percent commitment to all aspects of exercise planning.					
		Record all activities within ICS 214						
		If relevant, draft internal lessons learned document						
		Determine/manage additional OSPD personnel involvement						
	Other involvement with Supervisor's approval	OSPD may be asked to be involved in other parts of exercise planning, development or conduct. OSPD should be prepared to provide reasonable commitment to international agencies and other governments.	Determined on a case-by-case basis.					

 Table 2-6. Potential Time Requirements for Int'l and Other Government Agency Exercises.



TEC-4: Response Personnel Training Audit Program

Objective

This SOP establishes the Response Personnel Training Audit (RPTA) Program. These procedures detail how OSPD employees will conduct SRMT and QI annual training compliance reviews in accordance with 30 CFR §254.41(b)(1-4), (c) and (d).

RPTA Regulatory Activity Modes

OSPD employees will conduct SRMT and QI annual training compliance reviews in accordance with 30 CFR §254.41(b)(1-4), (c), and (d) whenever practicable. For purposes of providing a clear distinction between this regulatory compliance verification authority and all others, from this point forward, all work done under TEC-4 will be referred to as RPTA procedures. RPTA authority can be exercised via the following three regulatory activity modes:

- 1. Attend the training. During a planned exercise, the plan holder often schedules required annual training in association or conjunction with their planned exercise. OSPD personnel should already know about the exercise due to the 30-day notification requirement. Further, there is nothing preventing OSPD from inquiring if there is any exercise-related training to be scheduled before or after the exercise itself. It is recommended that this question be asked of plan holders any time notification is received. OSPD personnel have the option of physically sitting in on the training to ensure that the required topics are covered utilizing the RPTA process.
 - When utilizing RPTA authority in this manner, OSPD personnel must announce their presence at the training event and clearly state their name, organization, title, and purpose for being at the training. The efficacy of the instructor, the quality of the training material, and/or the functionality of the training room shall not be evaluated. Lastly, remember that OSPD can only conduct enforcement on exercises that are not reported to OSPD 30-days prior, and not response personnel training.
- 2. Review the training records onsite during an operator-led exercise. The same scenario as #1, only OSPD personnel could not physically attend and audit the training event. In this scenario, at an appropriate time that does not distract the plan holder from important exercise-related duties, OSPD would conduct a review of the training records utilizing the RPTA procedures. This regulatory activity is done onsite if the training and exercise are co-located. If they are not colocated, additional coordination efforts will be necessary.
- 3. Review the training records independently. This regulatory activity may be done offsite or onsite, if the training and exercise records are co-located.



RPTA Compliance Verification Thresholds

RPTA procedures are simple steps that utilize forms to complete regulatory compliance verification of a plan holder's SRMT, spill response coordinator, and alternates' training frequency and content. It also provides the plan holder with instantaneous feedback on compliance status. An evaluation of the SRMT, including the spill response coordinator and alternates' annual training involves ensuring that the following topics were covered:

- 1. Locations, intended use, deployment strategies, and the operational and logistical requirements of response equipment
- 2. Spill reporting procedures
- 3. Oil spill trajectory analysis and predicting spill movement
- 4. Any other responsibilities the SRMT may have

Concurrently to the SRMT, an audit of the training for the QI must determine if he or she is sufficiently trained to perform their duties.

RPTA Frequently Asked Questions

Question: How does OSPD verify plan holder compliance with SRMT training requirements

under 30 CFR §254.41(b)(1-4), (c), and (d)?

Answer: OSPD utilizes the RPTA program as detailed below.

Does the RPTA procedures apply to verification of spill response operating team **Question:**

(SROT) training requirements under 30 CFR §254.41(a)?

Answer: Yes. You can use RPTA procedures and the form to verify training compliance for

> SRMT, SROT, spill response coordinator and alternates, and QIs. SROT verification actions are technically part of the EVC-2 SOP however; SROT verification actions are

functionally tied to RPTA procedures.

Question: What qualifies as annually?

For purposes of RPTA regulatory activities, 1 year is defined as training that must **Answer:**

occur within each calendar year. Note that training that occurs January 2012 and then

again in November 2013 qualifies as annual training under RPTA guidelines.

Ouestion: Suppose that an initial OSRP is approved in early November. Does the plan holder have

> to complete all their response personnel training within that same calendar year, regardless of the limited remaining time to complete the annual requirements?

Answer: No. Response personnel are required to receive training before the initial OSRP can

> be approved, therefore the next annual training period should be considered to start the following calendar year, as long as the previous training occurred within 12 months of the date the initial OSRP was approved. The date of the previous training

should be included in the Initial OSRP.



Ouestion: When is a QI sufficiently trained to perform his or her duties?

Answer: For the QI threshold of determining sufficiently trained, OSPD must subjectively

> determine, based upon documentation provided, whether it is more likely than not that the training occurred and that the training received is sufficient for the QI to

perform his or her duties.

Question: What constitutes proof of compliance with regard to "covered" instruction topics?

Answer: Proof of compliance is subjective in that there is no set definition of what constitutes

> proof or what constitutes sufficient proof. OSPD personnel have the ability to discern, using their own best judgment, whether or not training took place, whether the training content met regulatory specifications, and whether or not all the necessary people were trained. Below are some RPTA scenarios that provide examples of what constitutes sufficient proof that, more likely than not, the plan holder is in compliance

with 30 CFR §254.41(b)(1-4), (c), and (d).

RPTA Example 1: Immediately following a minor GIUE, OSPD conducts an RPTA. The plan holder provides the following documentation:

1. Sign-in sheet dated 11/15/12 with every SRMT member's signature

- 2. A training agenda that indicates all required training topics were to be discussed
- 3. A student training booklet with presentations that suggest that all of the required training topics were covered

Given the above scenario, it would be prudent for the OSPD auditor to determine that it is more likely than not that the frequency of and training topics required for response personnel were adequately covered and that they have met the compliance requirements for 30 CFR §254.41(b) (1-4).

RPTA Example 2: Two days after a 15-barrel spill from an offshore facility, OSPD conducts an RPTA on the plan holder's SRMT and QI. The plan holder provides the following documentation:

- 1. Sign-in sheet with no date on it and half of the names found within the OSRP
- 2. A sign-in sheet from 2 years ago with the other half of the names found within the OSRP
- 3. A certificate of completion from a recognized QI training course dated 3 months prior
- 4. A training agenda that indicates all required training topics were to be discussed

Given the above scenario, it would be prudent for the OSPD to question whether the full SRMT had been trained annually. The information provided by the plan holder does not provide sufficient proof that, more likely than not, the required annual training took place. However, the QI has been sufficiently trained based on the recent certificate provided.



RPTA	R	Documentation Types (not a complete list)			
Modes	Job Title	Training Frequency	Specific Requirements	Records Retention	
	SRMT Spill Response Coordinator Alternates	Annually	Locations, intended use, deployment strategies, and the operational and logistical requirements of response equipment	All training certificates and training attendance records must be kept at the location designated in the OSRP for at least 2 years. They must be made available to any authorized BSEE representative upon request.	All documents must be clearly labeled and dated: Sign-in Sheets
Attend exercise- related training			Spill reporting procedures Oil spill trajectory analysis and predicting spill movement		Agendas Training Materials Slide Presentations
Review exercise- related			Any other responsibilities the SRMT may have		Course Curriculum Completion Certificates
training	QI	Not Specified	Must be sufficiently trained to perform QI duties		Training Certificates
Independent review	SROT	Annually	Attend hands-on training classes for deployment and operation of the spill response equipment that the SROT will use		Third-party written confirmation Video or audio recordings Applicable/relevant OGA
	SROT Supervisors		Directing response equipment deployment and operation		documents Any other directly relevant
Auditors shoul then determine failure decision	documentation				

 Table 2-7. RPTA Program Essentials.



This page intentionally left blank.

TEC Capability: Appendix Reference

Appendix A Acronym List	A2
Appendix B Definitions	B5
Appendix R 30 CFR §254 Subpart C to OSPD Manual Crosswalk	R70
Appendix S Triennial Cycle Worksheet	S72
Appendix T ICS-214/214a Activity Logs: Unit Log/Individual Log	T73
Appendix U Exercise Compliance Evaluation Form	U76
Appendix V Response Personnel Training Audit	V77
Appendix W TEC Control Sheet	. W78





Section 3 - Equipment Preparedness Verification Capability (EVC)



Introduction

Following the creation of the Bureau of Safety and Environmental Enforcement (BSEE) in fall 2011, inspections authority for offshore oil facilities remained with the regional supervisor and field offices. However, the authority to verify the preparedness of oil spill response equipment listed in approved oil spill response plans (OSRPs) is delegated to BSEE's Oil Spill Preparedness Division (OSPD). OSPD manages the compliance process for monitoring the preparedness and readiness levels of oil spill response equipment owned or contracted by offshore facilities owners/operators (0/0). See Table 3-1 for related statutory and regulatory authorities.

The Equipment Preparedness Verification Capability (EVC) Standard Operating Procedures (SOPs) support the essential regulatory purpose of OSPD, which is to ensure that the Nation's offshore resource explorers and petroleum energy providers are ready to respond when a discharge of oil occurs from any of their offshore facilities. An O/O's ability to respond effectively to an offshore worst-case discharge oil spill to the maximum extent practicable is directly related to the preparedness status of the equipment listed within the O/O's OSRP.

Therefore, equipment listed within the plan should be verified on a periodic basis by OSPD personnel to ensure that it is being properly maintained, is ready to be operated, and performs as specified by the manufacturer. The EVC SOPs stipulate a new process called the "Equipment Preparedness Verification Meeting" that relies on a tiered approach to regulatory compliance regarding oil spill response equipment. See Table 3-2 within the EVC-1 SOP for details on the overall process and actions taken by OSPD personnel during an equipment preparedness verification meeting. The equipment preparedness verification meeting has several procedural tiers. Tiers I and II are stipulated within EVC-1. Tier III is actually a deployment exercise and therefore requires initiation of a TEC activity. OSPD personnel also have the option to initiate a Response Personnel Training Audit. Tier III activities are covered in the EVC-2 section and require OSPD personnel to refer to the TEC section of the OSPD Manual to complete those regulatory activities.

Regarding the need to verify the preparedness of response equipment listed within a plan holder's OSRP, OSPD personnel may be asked, on occasion, to approve equipment movement from one geographic area to another by OSROs. This kind of request must always be redirected to plan holders and their contracted OSROs. OSPD does not approve or disapprove any movement or cascading of resources from one geographic area to another. Instead, OSPD personnel shall remind any OSRO that requests this approval to check with their plan holders in order to determine if moving or cascading equipment would affect an 0/0's capability to respond, to the maximum extent practicable, to a worst-case discharge or a substantial threat of such a discharge.



Applicable Statutory and Regulatory Citations: Offshore Facility Record Review and Inspection Authority 43 USC 1347(c) The Secretary and the Secretary of the Department in which the Coast Guard is operating shall individually, or jointly if they so agree, promulgate regulations to provide for— (1) scheduled onsite inspection, at least once a year, of each facility on the outer Continental Shelf which is subject to any environmental or safety regulation promulgated pursuant to this Act, which inspection shall include all safety equipment designed to prevent or ameliorate blowouts, fires, spillages, or other major accidents; and (2) periodic onsite inspection without advance notice to the operator of such facility to assure compliance with such environmental or safety regulations. 33 USC 1320(j)(6) Equipment Requirements and Inspection. Not later than 2 years after the date of enactment of this section, the President shall require-(A) periodic inspection of containment booms, skimmers, vessels, and other major equipment used to remove discharges; (B) vessels operating on navigable waters and carrying oil or a hazardous substance in bulk as cargo to carry appropriate removal equipment that employs the best technology economically feasible and that is compatible with the safe operation of the vessel. Clean Water Act (m)(2) For Facilities. (A) Recordkeeping. Whenever required to carry out the purposes of this section, the Administrator or the Secretary of the Department in which the Coast Guard is operating shall require the owner or operator of a facility to which this section applies to establish and maintain such records, make such reports, install, use, and maintain such monitoring equipment and methods, and provide such other information as the Administrator or Secretary, as the case may be, may require to carry out the objectives of this section. (B) Entry and Inspection. Whenever required to carry out the purposes of this section, the Administrator or the Secretary of the Department in which the Coast Guard is operating or an authorized representative of the Administrator or Secretary, upon presentation of appropriate credentials, may-(i) enter and inspect any facility to which this section applies, including any facility at which any records are required to be maintained under subparagraph (A); and (ii) at reasonable times, have access to and copy any records, take samples, and inspect any monitoring equipment or methods required under subparagraph (A). §254.43 Maintenance and periodic inspection of response equipment. Requirements for Facilities Located (a) You must ensure that the response equipment listed in your response plan is inspected at least monthly and is 30 CFR §254: Oil Spill Response maintained, as necessary, to ensure optimal performance. of the Coast Line (b) You must ensure that records of the inspections and the maintenance activities are kept for at least 2 years and are made available to any authorized BSEE representative upon request. §254.45 Verifying the capabilities of your response equipment. (a) The Regional Supervisor may require performance testing of any spill-response equipment listed in your response plan to verify its capabilities if the equipment: (1) Has been modified; (2) Has been damaged and repaired; or Seaward (3) Has a claimed effective daily recovery capacity that is inconsistent with data otherwise available to BSEE. (b) You must conduct any required performance testing of booms in accordance with BSEE approved test criteria. You may use the document "Test Protocol for the Evaluation of Oil-Spill Containment Booms," available from BSEE, for guidance. Performance testing of skimmers also must be conducted in accordance with BSEE approved test criteria. You may use the document "Suggested Test Protocol for the Evaluation of Oil Spill Skimmers for the OCS," available from BSEE, for guidance.

Table 3-1. All related statutory and regulatory authorities for offshore facility records review and inspections of equipment.

(c) You are responsible for any required testing of equipment performance and for the accuracy of the information

submitted.



Equipment Preparedness Verification Meeting

The equipment preparedness verification meeting process starts with a Tier I records review. Tier I records reviews allow OSPD personnel maximum flexibility in that personnel may choose to review records offline, or prior to meeting in person. This can assist OSPD personnel in focusing on certain equipment or records in order to maximize time when meeting in person. Procedures established for Tier I records reviews apply to both offline and in-person reviews. If discrepancies are noted in relation to regulations, and once on-site with the equipment in question, OSPD personnel may move on to a Tier II performance test. OSPD personnel should note that a Tier II performance test can only occur during the in-person equipment preparedness verification meeting. Finally, if none of these actions satisfy OSPD's ability to ensure that the equipment and their operators are fully prepared, a Tier III deployment exercise may be initiated. Tier III activities should be commenced in accordance with the Training and Exercise Compliance SOPs for evaluating an exercise (TEC-1) and conducting Government Initiated Unannounced Exercises (GIUEs) (TEC-2).

This approach to regulatory compliance allows maximum flexibility for OSPD personnel's limited time and resources. First, it allows for targeted preparedness verification utilizing established metrics to better focus OSPD resources. For instance, plan holders with no history of noncompliance or who have recently completed a fullscale exercise would not ordinarily be targeted for a preparedness verification meeting. Second, the Tier I records review may trigger a performance test, which ensures that equipment operators' record keeping is being evaluated along with equipment preparedness. Finally, it allows OSPD, via the preparedness verification meeting process, to confirm that oil spill response equipment is receiving appropriate maintenance to ensure it is ready to use when needed.

OSPD personnel should be clear to the OSRO and O/O representative that the tiered process for the equipment preparedness verification is not, in and of itself, an enforcement action. Further, Tier II and III actions within the equipment preparedness verification meeting are not negative conditions; they are simply regulatory methods for OSPD to verify the preparedness status of oil spill response equipment listed within certain approved OSRPs. The entire regulatory activity is conducted in accordance with 30 CFR §254 Subpart C requirements.

Regulatory Applicability

Table 3-1 provides a listing of the authorities delegated to the Department of the Interior (DOI) with regard to administrative recordkeeping and offshore facility entry and inspections. However, 30 CFR §254 narrows this authority dramatically as it relates to oil spill response equipment preparedness verification. This mirrors the general relationship between statutes and regulations, where a typical statute may establish an obligation or a mandate on behalf of a Federal agency. Then, in order to comply with that mandate, the agency will promulgate a regulation as to how the agency will enforce compliance with the statutory requirements.



Tier I Records Review

Tier I records review authority originates from 30 CFR §254.43(a) and (b). Whether offline or in person, OSPD personnel may request any applicable records, going back no more than 2 years for any response equipment listed within the OSRP. OSPD personnel shall continue to request records under 30 CFR §254.43(b) until the reviewer has determined compliance with 30 CFR §254.43(a). If the record(s) is in compliance, OSPD personnel should have no problem determining response equipment preparedness status. The compliance determination metric here comes from 30 CFR §254.43(a): "response equipment listed in your response plan is inspected at least monthly and is maintained, as necessary, to ensure optimal performance." Until the regulated community is provided greater specificity as to what type of records are required to ensure compliance with 30 CFR §254.43(a), OSPD personnel shall not be prescriptive regarding the type of records received. That is to say, no matter the format and record type, if OSPD can make a compliance determination, it should do so with the records provided by the regulated community. OSPD should expect that the records provided by owners and/or operators, to fulfill OSPD requests, include the following information to verify compliance with 30 CFR §254.43(a):

- 1. Monthly inspection records that show each piece of equipment within the scope of OSPD's inquiry was specifically inspected (e.g. visually) in a way that damage would be identified.
- 2. Preventative/Scheduled Maintenance Records that list all maintenance activities (repairs and/or modifications) that ensures optimal performance for each piece of equipment within the scope of OSPD's inquiry.

Tier II Performance Testing

Tier II performance testing authority originates from 30 CFR §254.45(a)(1), (2) and (3). OSPD personnel again have maximum flexibility, within the guidelines provided below, in determining what constitutes the need for a performance test. For the purpose of determining when a performance test is required, OSPD personnel shall utilize the following general guidelines:

- 1. *30 CFR §254.45(a)(1) Modification:* OSPD personnel must document any number of modifications to the original design or any change or alteration, however slight, made to improve any part of the equipment or make it more suitable or enhance its operational functioning in order to require a performance test.
- 2. 30 CFR §254.45(a)(2) Damaged and Repaired: OSPD personnel has discretion through records reviews, visual identification or any other appropriate method of determining and documenting that damages and repairs have occurred on a particular piece of equipment in order to require a performance test.
- 3. 30 CFR §254.45(a)(3) Has claimed effective daily recovery capacity (EDRC) that is inconsistent with data otherwise available to BSEE: OSPD personnel must provide legitimate and credible physical evidence whose authenticity can be corroborated of inconsistent EDRC data compared to that of what is assigned to the equipment in question before a performance test is authorized.



EVC Activity Limitations

Relative to regulatory applicability, it is important to summarize OSPD's policy regarding this capability. First, EVC activities originate with a plan holder's listed owned or contracted equipment. Requests for information regarding OSRO- or cooperative-owned equipment listed within a specific plan must always originate through the plan holder who lists it. This is beneficial to OSPD as it serves to confirm the status of the contractual relationship between the plan holder and OSRO and/ or cooperative. Second, requiring an operations or performance test can only be conducted for one of the three reasons found in 30 CFR §254.45(a)(1), (2) and (3). Finally, OSPD will only conduct unannounced equipment deployment under its authority to conduct unannounced drills (See EVC Tier III and TEC).

Providing OSPD personnel with clear regulatory compliance direction when it comes to preparedness verification is difficult considering the limitations on authority outlined in the previous paragraph. However, the equipment preparedness verification meeting concept provides the necessary procedures for establishing compliance verification with the 30 CFR §254 citations found within Table 3-1. In fact, once the equipment verification preparedness meeting process is initiated, OSPD personnel have a great deal of flexibility and authority specific to Tier I records reviews and Tier II performance testing.

Summary

The purpose of preparedness verification meetings is to determine if the oil spill response equipment that the O/Os list in their OSRPs is ready to be used during an oil spill response. Oil spill response equipment is the "life blood" of any OSRP, and plan holders must be motivated to stay abreast of the level of preparedness for all of their own or contracted equipment. If done regularly and across the entire regulated community, the preparedness verification meetings will motivate the regulated community to ensure that all oil spill response equipment is maintained in accordance with the requirements found in 30 CFR §254.

Recall that even though the statutory authority for offshore facility inspections is broad, for 30 CFR §254 compliance activities, the same authority is significantly narrower in scope as it relates to the regulatory oversight and preparedness verification of oil spill response equipment. Therefore, strict adherence to the EVC SOPs will keep OSPD personnel from overstepping their regulatory authority and maintain a nationally consistent and comprehensive preparedness verification compliance program.



EVC-I: Equipment Preparedness Verification

The equipment preparedness verification process is managed in a step-by-step manner utilizing tiered regulatory activities that must be closely followed; these activities make up what is known as the equipment preparedness verification meeting (see the introduction part of this capability for more information). A summary of activities, activity deadlines, and a cross-reference for the proper use of forms within every part of the meeting is listed in Table 3-2 below.

Note that the OSPD preparedness verification team lead shall coordinate a meeting that verifies the preparedness of one selected OSRP and should be attended by all interested parties whenever possible, including other Government agencies (OGA), the plan holder or his/her representatives, and applicable OSROs or cooperatives and their representatives.

The equipment preparedness verification meeting should only occur once all offline record review activities have been completed. Tier I activities include offline records reviews as well as additional on-site records reviews. Everyone attending should have a clear idea of the preparedness verification meeting process. To the greatest extent possible, the plan holder and applicable OSROs and contractors shall be prepared to ensure that Tier I, II and III activities for any piece of response equipment listed in the OSRP are ready to be carried out as requested.



Equipment Preparedness Verification Meeting (EVC-1)				
Activity	Timeframe	Form(s) Utilized	Comments	Other SOPs
OSRP Selection	On-site activities require minimum 5day notice to plan holder & OSRO	Preparedness Verification Worksheet (worksheet)		
Tier I Records Review: Offline	commence at anytime			
Schedule and Location Coordination	Minimum 5day notice to plan holder	Worksheet: Parts I and II	Location should be where most comprehensive records review can occur and provide access to equipment for potential performance testing. Multiple locations for one meeting are possible as long as OSPD personnel, in pairs, are located at every location.	
OGA Coordination	Minimum 48 hours prior to meeting Minimum 48 hours prior to meeting Worksheet: Part III OGA participation and goals must be fully documented and any regulatory outcomes should be included for the administrative record.			
Pre-brief and Job Safety Analysis (JSA)	ety Analysis No more than 1 to 2 brief and JSA. Utilize the worksheet and job aid checklist in concert to ensure that all required activities are			
Initiating the Meeting		Job Aid Checklist: Part 1	The team lead for OSPD shall initiate the meeting, make introductions, coordinate all personnel, make appropriate field decisions, and is solely authorized to speak on behalf of the OSPD Chief. Documentation, pictures, or other ancillary duties may be assigned to an assistant(s) as necessary. Utilize the worksheet and job aid checklist in concert to ensure that all required activities are documented and completed. The checklist substitutes for an ICS 214 for EVC SOPs.	
Tier I Records Review: Onsite	Day of meeting	Worksheet: Part V Job Aid Checklist: Part 2	Utilize the worksheet and job aid checklist in concert to ensure that all required activities are documented and completed. The checklist substitutes for an ICS 214 for EVC SOPs.	
Tier II Performance Testing	Day of meeting	Worksheet: Part VI & VII Checklist: Part 2 Supplemental Checklists Notice of Response Personnel Training Audit	Utilize the worksheet, job aid checklist, and equipment supplemental checklists in concert to ensure that all required activities are documented and completed. The checklist substitutes for an ICS 214 for EVC SOPs. During the performance test(s), the team lead has the option to conduct an equipment operator training verification audit as per the EVC-2 SOP.	EVC-2 TEC-4



Equipment Preparedness Verification Meeting (EVC-1)				
Activity	Timeframe	Form(s) Utilized	Comments	Other SOPs
Tier III Exercise Deployment	Day of meeting or up to 48 hours after initiation of meeting	Worksheet Part VIII Checklist Part 2 Supplemental Checklists Notice of Response Personnel Training Audit	Utilize the worksheet, job aid checklist, and equipment supplemental checklists in concert to ensure all required activities are documented and completed. The checklist substitutes for an ICS 214 for EVC SOPs. During the resource deployment, the team lead has the option to conduct an equipment operator training verification audit as per the EVC-2 SOP. Also, the team lead has the option to conduct exercise compliance verification as per the TEC SOPs.	TEC-1 EVC-2 TEC-4
Wrap-up and Results Notification	Day of meeting	All worksheets, checklists, and audit forms	Utilize the worksheet, job aid checklist, and equipment supplemental checklists in concert to ensure all required activities are documented and completed. The checklist substitutes for an ICS 214 for EVC SOPs. All worksheets, checklists, and audit forms shall be completed to the greatest extent practicable and copies shall be provided to the plan holder or plan holder's representative. A brief review of the completed worksheet shall be provided to any interested party. An equipment preparedness verification results letter will be sent within 10 working days that will formally announce the final results of the meeting. No comments should be made at this time on any potential enforcement action(s).	
Post meeting	Within 5 working days after meeting	Administrative record shall include all related forms	The administrative record for the entire equipment preparedness verification meeting process shall be completed, the equipment preparedness verification results letter drafted, and recommended corrective action and/or enforcement shall be provided to the appropriate OSPD supervisor for review within 5 working days. Once the file has been reviewed and approved, the team leader has another 5 working days to complete any enforcement action.	ENF
Corrective Action and Enforcement	Not to exceed 10 working days from initiation of meeting	Copies of all incident of noncompliance (INC)	The entire administrative records should be completed, reviewed, and approved. The results letter should be sent for delivery with the appropriate corrective action request and/or INC.	ENF

 Table 3-2. Equipment Preparedness Verification Meeting Activity Matrix




_	Majority of equipment listed in the OSRP has never been deployed in an exercise or
ior	otherwise been preparedness verified.
cat	Any of the equipment listed in the OSRP has not been exercise deployed or otherwise had
Verification teria	its preparedness verified in over 3 years.
ss Verit Triteria	Equipment listed within the OSRP has a history of improper records, failed during an
iess 3: 1 Cr	exercise, or is under any kind of manufacturer notice or recall.
sparedne Meeting: election (Plan holder has a recent history (within 3 years) of 30 CFR §254 compliance issues.
repa Me Sele	Plan holder has a recent history (within 3 years) of other regulatory compliance issues.
Equipment Preparedness Meeting: OSRP Selection Cri	Plan holder had a significant change to his/her approved OSRP.
ipm C	OSRP's primary contractor-owned equipment has a capability or management change.
Equ	OSPD is directed to initiate an equipment preparedness verification meeting with plan
	holder.

Table 3-3. OSRP Equipment Preparedness Verification Meeting Selection Criteria

EVC-2: Equipment Verification: Spill Response Operator Training

Equipment operator training verification utilizes the same process and forms as those used in the Response Personnel Training Audit (RPTA) program described within the TEC-4 SOPs. OSPD personnel have the flexibility to do equipment operator training verification separately or in conjunction with other regulatory activities, such as the equipment preparedness verification meeting. It is highly recommended that if Tier II activities commence as a result of the equipment preparedness verification meeting, OSPD personnel conduct an equipment operator training verification audit as well.

Regulatory personnel should refer to the RPTA section (TEC-4) of the OSPD Manual and utilize the appropriate forms to conduct the audit. The RPTA documentation should remain as part of the official record associated with the equipment preparedness verification meeting. An RPTA done in conjunction with a Tier III resource deployment should also remain in the preparedness verification administrative record. A copy of the completed RPTA may be placed within a TEC administrative record if OSPD personnel believe the information is pertinent to both TEC and EVC activities.



EVC Capability: Appendix Reference

Appendix A Acronym List	A2
Appendix B Definitions	B5
Appendix X Preparedness Verification Worksheet	X80
Appendix Y Preparedness Verification Job Aid*	Y84
Appendix Z Tier II Supplemental Checklists	Z88
Oil Spill Boom (Except Offshore and Fire)	Z88
Spill Response Vessels Only	Z90
Wildlife Management	Z92
Skimming System	Z94
Offshore Boom System	Z98
Fire Boom System	Z100
Dispersant Application System	Z102
Temporary Storage Device	Z104
Equipment Not Otherwise Categorized	Z106
Additional Comments	Z108
Appendix AA Photo Log	AA110
Appendix BB EVC Control Sheet	BB111







Introduction

The Oil Spill Preparedness Division (OSPD) has two distinct standard operating procedures (SOPs) under the Incident Response Capability (IRC)—Offshore Incident Spill Response and Notification Compliance and Incident Response Support. Of these two SOPs, only offshore incident spill response and notification (IRC-1) has a clear regulatory compliance component. The compliance activity found in IRC-1 is linked to the general response plan and reporting requirements found in 30 CFR §254. The IRC-2 SOP establishes technical assistance protocols, creates the Trusted Agent Program, and includes internal personnel accountability management.

Background

Under IRC-1 and IRC-2, OSPD has two basic categories of activities—conducting an Incident Preparedness Analysis (IPA) and providing technical assistance/serving as a Trusted Agent, respectively. Each activity has duty positions filled by OSPD staff, assigned to it that ensure the activity is completed successfully. IPA's initiated under OSPD's 30 CFR §254 authority are managed by the person who is acting as the duty Pollution Preparedness Analyst (PPA).

The PPA position must be filled by qualified OSPD personnel and staffed on a rotational basis by a member of the OSPD Duty Team. The duty PPA may be assisted, as necessary, by technical assistance duty positions, which are in turn filled by Pollution Preparedness Specialists (PPS) and/or the Support Officer (SO). Under IRC, each duty position has a job description and job task breakdown associated with it, and both activities have a minimum number of personnel assigned to them based on the complexities of the activity. The duty positions, duty rotations, response readiness levels and minimum personnel assigned per task are clearly identified within this document. Table 4-1 lists the tasks for which each duty position is responsible.

IRC-1: Offshore Facility Spill Response and Notification		IRC-2: Incident Response Support		
Primary Task: Incident Preparedness Analysis		Primary Tasks: Technical Assistance or Trusted Agent	Response Readiness Level	
Part-I: Initial Preparedness Review		Non-deployed	2	
P	art-II: Follow-up Report Evaluation	Deployed: On-Site or incident		
Part I & II (as	IPA Administrative Record	command post (ICP)	1	
required)	Preparedness Recommendations	Active spill		
	Assigned Duty Position(s)			
Primary: Pollution Preparedness Analyst Secondary: Pollution Preparedness Specialist, Support Officer or Trainee		Primary: Pollution Preparedness Spec Secondary: Support Officer or Train		

Table 4-1. Regulatory tasks assigned to duty positions per Incident Response Capability SOP.



Incident Response Readiness

Internal Duty Positions

As mentioned previously, several duty positions have been developed to further delineate and provide clarity to those tasks required under the IRC SOPs. The duty positions include the PPA, PPS, SO and/or Trainee. Their individual job descriptions and typical duties are listed within Tables 4-2a thru 4-2e Note that there is no rank or seniority that accompanies these duty positions, no hazard pay, or any such incentives; they are simply designed to incorporate daily duty job tasking seamlessly into the routine regulatory operations and organization of each OSPD Section. The duty positions should be filled based on each person's specific educational background, training, and experience with the exception of the support officer or trainee. This duty position shall be filled with the most junior or least experienced person for purposes of mentorship and advanced on-thejob training. Once the trainee has obtained enough pertinent on-the-job experience with both IPA and response deployment, he/she can be placed in other duty positions.

Incident Response Pollution Preparedness Duty Position Descriptions

Pollution preparedness analysts work closely with, and receive support from, all levels of Government (Federal, state, local, territories, and tribal) including engineers, scientists, occupational health and safety specialists, legal advisors, mineral resource managers, public affairs specialists, and others involved in investigation, analysis or evaluation of pollution incidents originating from offshore platform oil discharge incidents. Typical duties include:

- Review and evaluate suspected violations regarding unreported or underreported oil pollution discharges
- Determine which spill reports to investigate, and coordinate compliance and enforcement activities with other BSEE offices and Government agencies
- Analyze and evaluate compliance with all spill reporting requirements
- Review 0/0 submitted response preparedness evaluations for one barrel or greater spills
- Conduct evaluation of response preparedness in relation to general requirements found within the applicable and approved Oil Spill Response Plans (OSRPs)
- Determine the nature of suspected violations and obtain information regarding suspected violations
- Monitor follow-up actions in cases where violations were found, and review compliance monitoring reports
- Research and keep informed of pertinent information and developments in areas such as BSEE laws, regulations, notice to lessees, and other compliance-related guidance documents
- Prepare written, oral, tabular, and graphic reports summarizing requirements and regulations, including enforcement documentation
- Coordinate with incident investigation teams and provide recommendations on pertinent information to collect, potential violations, and data interpretation.
- Prepare, organize, and maintain inspection and/or training records
- Determine the nature of regulatory violations and actions to be taken, and issue incidents of noncompliance (INCs); participate in enforcement hearings as necessary
- Learn and observe proper safety precautions, rules, regulations, and practices so that unsafe conditions can be recognized and proper safety protocols implemented
- Inform individuals and groups of pollution preparedness regulations and as appropriate, summarize inspection findings, explain how problems can be corrected
- Inform other regulatory/compliance professionals, and the 0/0 about potential or actual oil pollution problems related to offshore spills

Table 4-2a. OSPD Duty Team Position Descriptions.

Pollution Preparedness Analyst (PPA)



Pollution Preparedness Specialist (PPS)

Incident Response Pollution Preparedness Duty Position Descriptions

Pollution preparedness specialists work closely with, and receive support from, all levels of Government (Federal, state, local, territories, and tribal) including engineers, scientists, occupational health and safety specialists, legal advisors, mineral resource $managers, public \ affairs \ specialists, and \ others \ involved \ in \ preventing, preparing, responding, recovering, and \ mitigating \ offshore$ platform oil discharge incidents. Typical duties include:

- Ensure compliance with pollution preparedness directives, regulations, policies, standards, and guidance
- Assist, as appropriate, the regulated community with interpretation and implementation of oil pollution preparedness standards, regulations, practices, training, and procedures to minimize or eliminate oil pollution threats and actual
- Analyze, evaluate and assess OSRP processes, SOPs, or guidance for compliance with established pollution preparedness directives, regulations, policies, standards, and guidance
- Advise other regulatory/compliance professionals on OSRPs, recordkeeping, drills/exercises, and oil spill response equipment
- Provide technical expertise and advice on preparedness and response activities to eliminate or mitigate discharges associated with offshore oil exploration
- Develop plans to ensure that OSPD will continue essential functions during ongoing spill investigations and/or responses
- Analyze, review, and implement activities supporting OSPD continuity of operations (COOP), continuity of government, and other contingency planning;
- Provide incident response and preparedness training, exercises, and assistance expertise to those that request within the National Response System (NRS)
- Manage components of pollution preparedness program and activities during a response, including ICP activation and operations
- Determine needed and available resources (e.g., technical expertise, equipment, infrastructure) and capacities, as well as future resources, to support incident response activities
- Propose alteration of emergency response procedures based on regulatory changes, technological changes, or knowledge gained from outcomes of previous emergency situations
- Maintain and update all resource materials associated with emergency preparedness plans
- Keep informed of Federal, state and local regulations affecting emergency plans, and ensure that plans adhere to these regulations
- Prepare emergency situation status reports that describe response and recovery efforts, needs
- Attend meetings, conferences, and workshops related to emergency management in order to learn new information and to develop working relationships with other pollution preparedness specialists
- Assess safety compliance or operational risks and develop risk management strategies by completing a job safety analysis

Table 4-2b. OSPD Duty Team Position Descriptions.



Incident Response Pollution Preparedness Duty Position Descriptions

Pollution preparedness support officers or OSPD trainees work closely with pollution preparedness analysts and specialists by providing technical assistance, coordination, and communication as well as performing other duties as assigned. The support officer or trainee will not deploy alone and will assist any other Government agencies involved in preventing, preparing, responding, recovering, and mitigating offshore platform oil discharge incidents. Typical duties include:

- Assist the duty analyst and/or specialist as requested
- Provide reach-back assistance for duty analyst and/or specialists deployed to an ICP
- Assist with assessing safety compliance or operational risks and develop risk management strategies by completing a job safety analysis
- Assist with implementation of better communication, monitoring, or enforcement activities of 30 CFR §254 regulatory activities related to the ongoing incident and/or IPA
- Provide assistance to deployed personnel with regard to specific OSRP data, complete reviews and carry out other pollution preparedness compliance activities as directed
- As needed, conduct onsite evaluations of recordkeeping procedures to meet the requirements for offshore pollution preparedness and provide technical assistance with regard to the procedures during an incident and/or IPA
- Research the regulatory history of specific O/O, keep informed about compliance trends, and assess the possible impact of any changes to what is stipulated within the applicable OSRP
- Maintain situational awareness of approval status of other necessary plans and environmental permits required by applicable owner/operator
- As needed, provide support to, assist in, and participate in any official negotiations with other Government agencies about environmental permitting (e.g. National Pollutant Discharge Elimination System) and other pertinent compliance issues
- Provide regulatory guidance to offshore facility management and other relevant operators as directed
- Assist in review or updates to policies in order to ensure compliance with any applicable pollution preparedness guidance, standards, or regulations

Table 4-2c. OSPD Duty Team Position Descriptions.

Duty Teams

The nature of oil spill reports is that they can come at any time, without warning, especially with the various reporting thresholds and requirements found in 30 CFR §254.46. Multiple reports may also be received at any one time, requiring concurrent initial and/or field deployments (see Table 4-4 for oil and chemical reporting requirements).

The goal of this SOP is to ensure sustainable preparedness compliance despite the complexities of operating in the offshore environment. Therefore, if OSPD is ensuring maximum spill reporting, and completing compliance verification activities in a fair and consistent manner, 0/0 of offshore facilities will respond with more thorough and robust OSRPs and overall response readiness. Given the operational paradigm of the offshore-regulated community, OSPD must develop a workable readiness posture within current staffing levels. To accomplish this, the IRC SOPs stipulate a carefully managed duty rotation consisting of trained personnel assigned to specific job-tasks. The IRC adopts that response workload management tactic by creating pollution preparedness Duty Teams, consisting of duty positions (already described) on a specific duty rotation. The Duty Teams readiness level is determined by ongoing oil spill incident activity. Refer to IRC-2 for further information regarding OSPD readiness levels.



Duty Rotations

In order to carry out the objectives and meet the goals of the IRC, a duty rotation of OSPD personnel must be instituted. While the duty rotation system will primarily impact and benefit the Gulf Oil Spill Preparedness Section, the rotation will work across all Sections and is set up to establish, as a matter of OSPD policy, internal back-up assistance for all Sections. The design of the duty rotation system is based on the current staffing of each OSPD office. The duty rotation system consists of teams of individuals, made up of personnel with specific job-related qualifications that fit into the internal job descriptions listed above in Table 4-2a-c.

The duty rotation will not create new tasking; rather it will more fairly distribute IRC work across each OSPD Section. Each duty rotation is staffed with personnel that take turns with duty responsibilities for a predetermined amount of time. The IRC SOPs recommend 1-month rotations, but may be reduced with the OSPD Chief's approval. The minimum number of personnel filling the duty positions (three per team in the Gulf and two per team in California and Alaska) shall not be altered without the OSPD Chief's approval.

Incident Notification and Response Capability Duty Schedule				
	Gulf of	f Mexico	California	Alaska
	Team A	Team B	CA Team	AK Team
Bu	Analyst	Analyst	Analyst or Specialist	Analyst or Specialist
n staffing roster	Specialist	Specialist	Analyst or Support Officer	Analyst or Support Officer
Minimum duty re	Support Officer or Trainee	Only two-member tear		ns in both CA and AK*
Mi	3 members*	3 members*	*All Sections may request assistance	

Table 4-3. IRC SOPs duty schedule per OSPD Section.

Regulatory Applicability

Table 4-4 includes all the statutes that require 0/0 to report spills of oil or chemicals to the NRS. As stated previously, the IRC-2 SOP establishes the methodology for OSPD to provide spill response technical assistance within the NRS. However, not all response support will include an IPA as described in IRC-1. IPAs may be initiated concurrently with incident response support, but for some spills, OSPD will not have IPA authority. For instance, releases of a hazardous substance from an offshore facility may require technical assistance from OSPD, but is not included in the spill incident follow up reporting required by 30 CFR §254.46.





Notification Requirements: Mandatory Oil and Chemical Spill Reporting					
OSPD Requirements					
	Whom do I notify if an oil spill occurs?				
20 CED 5254 46 (*)	(a) You must immediately notify the National Response Center (NRC) at 1-800-424-8802 if you observe:				
30 CFR §254.46 (a)	(1) An oil spill from your facility				
	(2) An oil spill from another offshore facility				
	(3) An offshore spill of unknown origin				
	 (b) In the event of a spill of one barrel or more from your facility, you must orally notify the Regional Supervisor without delay. You also must report spills from your facility of unknown size but thought to be one barrel or more. (1) If a spill from your facility not originally reported to the Regional Supervisor is 				
30 CFR §254.46 (b)	subsequently found to be one barrel or more, you must then report it without delay. (2) You must file a written follow-up report for any spill from your facility of one barrel or more. The Regional Supervisor must receive this confirmation within 15 days after the spillage has been stopped. All reports must include the cause, location, volume, and remedial action taken. Reports of spills of more than 50 barrels must include information on the sea state, meteorological conditions, and the size and appearance of the slick. The Regional Supervisor may require additional information if it is determined that an analysis of the response is necessary.				
NRS Requirements					
33 CFR §153.203	Procedure for the notice of discharge. Any person in charge of a vessel or of an onshore or offshore facility shall, as soon as they have knowledge of any discharge of oil or a hazard-ous substance from such vessel or facility in violation of section 311(b)(3) of the Act, immediately notify the National Response Center (NRC), U.S. Coast Guard, 2100 2nd St., SW., Stop 7238, Washington, DC 20593-7238, toll free telephone number: 1-800-424-8802, direct telephone: or at (202) 267-2675, or Fax: (202) 267-1322. If direct reporting to the NRC is not practicable, reports may be made to the Coast Guard or EPA predesignated on-scene coordinator (OSC) for the geographic area where the discharge occurs. All such reports shall be promptly relayed to the NRC. If it is not possible to notify the NRC or the predesignated OSC immediately, reports may be made immediately to the nearest Coast Guard unit, provided that the person in charge of the vessel or onshore or offshore facility notifies the NRC as soon as possible. A report made under this section satisfies the reporting requirements of 151.15 of this chapter and of 46 CFR §4.05-1, if required under that provision.				



Notification Requirements: Mandatory Oil and Chemical Spill Reporting			
40 CFR §302.6 (a)	Any person in charge of a vessel or an offshore or an onshore facility shall, as soon as he or she has knowledge of any release (other than a federally permitted release or application of a pesticide) of a hazardous substance from such vessel or facility in a quantity equal to or exceeding the reportable quantity determined by this part in any 24-hour period, immediately notify the National Response Center (NRC) (at the toll free number 1-800-424-8802); in Washington, DC, or at, (202) 267-2675; the facsimile number is (202) 267-1322).		
40 CFR §110.6	Any person in charge of a vessel or of an onshore or offshore facility shall, as soon as he or she has knowledge of any discharge of oil from such vessel or facility in violation of section 311(b)(3) of the Act, immediately notify the National Response Center (NRC) at the toll free number 1-800-424-8802; in the Washington, DC metropolitan area, (202) 426–2675. If direct reporting to the NRC is not practicable, reports may be made to the Coast Guard or EPA predesignated On-Scene Coordinator (OSC) for the geographic area where the discharge occurs. All such reports shall be promptly relayed to the NRC. If it is not possible to notify the NRC or the predesignated FOSC immediately, reports may be made immediately to the nearest Coast Guard unit, provided that the person in charge of the vessel or onshore or offshore facility notifies the NRC as soon as possible. The reports shall be made in accordance with such procedures as the Secretary of Transportation may prescribe. The procedures for such notice are set forth in U.S. Coast Guard regulations, 33 CFR part 153, subpart B and in the National Oil and Hazardous Substances Pollution Contingency Plan, 40 CFR part 300, Subpart E.		
40 CFR §117.21	Any person in charge of a vessel or an onshore or an offshore facility shall, as soon as he has knowledge of any discharge of a designated hazardous substance from such vessel or facility in quantities equal to or exceeding, in any 24-hour period, the reportable quantity determined by this part, immediately notify the appropriate agency of the United States Government of such discharge. Notice shall be given in accordance with such procedures as the Secretary of Transportation has set forth in 33 CFR 153.203. This provision applies to all discharges not specifically excluded or reserved by another section of these regulations.		

Table 4-4. Regulatory citations for oil and chemical spill incident reporting.

Summary

For a comprehensive look at OSPD personnel requirements under the IRC SOPs, refer to Table 4-10, the Incident Response and Regulatory Activity Matrix. This matrix provides a crosswalk from the regulatory requirements for each IRC SOP, to associated OSPD actions, and finally to the type and minimum duty personnel necessary to carry out those actions. The incident response and regulatory activity matrix also lists appropriate forms and documentation that may be required and any briefing thresholds for OSPD, BSEE, or the Department of the Interior (DOI).



It should be noted that experienced responders are not born from training classes, but from on-the-job training responding to spills, working within an ICP, and utilizing the Incident Command System (ICS). Field experience related to spill response, attending ICS training courses, and adhering to the IPA protocols will assist in the creation of a seasoned group of reliable, deployable OSPD personnel capable of conducting IPAs, providing technical assistance, and/or acting as a Trusted Agent.

IRC-I: Spill Response & Notification Compliance

The objective of this SOP is to establish how OSPD will conduct an Incident Preparedness Analysis (IPA). IRC-1 establishes the threshold for, and policies related to, OSPD's duty PPA and how he or she will conduct IPAs involving offshore facilities or other locations to verify compliance with 30 CFR §254.5(a), (b), (c) and (d), 30 CFR §254.46 (a), (b) and (c) and other applicable spill reporting laws and regulations.

In general, the IPA (Part I and II) is designed to determine whether a plan holder's response to an oil spill from their facility was sufficient given the general response plan requirements established in 30 CFR §254.5 **General response plan requirements**:

- (a) The response plan must provide for response to an oil spill from the facility. You must immediately carry out the provisions of the plan whenever there is a release of oil from the facility. You must also carry out the training, equipment testing, and periodic drills described in the plan, and these measures must be sufficient to ensure the safety of the facility and to mitigate or prevent a discharge or a substantial threat of a discharge.
- (b) The plan must be consistent with the National Oil and Hazardous Substances Pollution Contingency Plan (NCP) and the appropriate Area Contingency Plan(s) (ACP).
- (c) Nothing in this part relieves you from taking all appropriate actions necessary to immediately abate the source of a spill and remove any spills of oil.

(d) In addition to the requirements listed in this part, you must provide any other information the Regional Supervisor requires for compliance with appropriate laws and regulations.

Incident Preparedness Analysis Process

In order to better understand the scope of the IPA process, the definition of an IPA and the role of the PPA are defined here:

1. The IPA is an inquiry for the purpose of determining whether applicable statutes or regulations were followed, and if not, formulating recommendations for corrective action and disseminating lessons learned to appropriate parties. An IPA requires an objective gathering and analysis of information, which will ensure that the final analysis is as accurate as possible. The IPA consists of two parts, the length of which depend on the findings of fact, whether there are corrective action recommendations, OSRP revision requirements and/or enforcement actions.



- Part I is a fact based analysis of any spill reports from 30 CFR §254 facilities that evaluates the spill reporting compliance, the immediacy and acuracy of the spill report and a notification procedure consistency review with the approved OSRP.
- b. Part II is a fact based analysis of any follow-up reports requred under 30 CFR §254.46(b) and may be conducted independently from a Part-I IPA. Also, a Part-II IPA may include an entirely separate set of corrective action recommendations, OSRP revision requirements and/or enforcement actions.
- 2. The PPA shall conduct IPAs following a report of any oil spill incident in order to discover incident specific preparedness gaps or issues. The preparedness gaps or issues discovered should then be analyzed to determine how they are best addressed relative to 30 CFR §254 preparedness requirements, to include approved OSRP plan revisions. The PPA has an obligation to identify and obtain relevant information from all available sources in order to resolve all of the issues under analysis.

It is vital for the PPA to understand that the IPA does not preempt, prevent or overlap ongoing civil or criminal investigations conducted by BSEE. The IPA is limited to preparedness issues only and is an important feedback process to ensure that

- 1. The approved OSRP is being carried out following an oil spill incident,
- 2. That the regulatory reporting requirements are being met by the plan holder, and
- 3. That the incident is fully evaluated and analyzed to improve on the entire preparedness process and the O/O's preparedness/readiness status.

It is also important to understand the difference between the PPA's focus compared to that of the U.S. Coast Guard's (USCG's) Pollution Investigator (PI). For example, the USCG PI will focus on the fact that the spill occurred and ensure appropriate response and removal actions are taken afterward. The USCG will also ensure that the overall response is consistent with the NCP and provide Federal On-Scene Coordinator (FOSC) response oversight as necessary (See Table 4-5 for more information).

The IPA focus shall be the facilities preparedness level prior to the incident and ensure that their actions were consistent with their approved OSRP, verify the accuracy of the spill notification, and evaluate compliance with the notification requirements. The OSPD PPA will ensure that proper follow-up reporting occurs and that referrals to other BSEE officials are prompt and accurate. Proper intra-agency coordination during an IPA is imperative, as OSPD's analytical focus does not include prevention. The IPA process will measure the ability of the OSRP to be enacted and work according to plan specifics, and will provide the regulated entity with incident-specific feedback in addition to any regulatory follow up, especially if the spill is over one barrel.

OSPD's unique focus on the preparedness and notification aspect of an oil spill requires a standardized, thorough, and manageable analytical process. Whenever possible, the IPA process should be part of an ICS organization (See Table 4-8 for ICS positions that OSPD personnel shall fill during an oil spill incident). Additionally, personnel conducting IPA tasks outside the office environment shall follow all applicable safety rules and maintain the buddy system with at least one other BSEE employee.



Incident Preparedness Analysis Parts

The two-Part IPA process corresponds to the regulatory authority discussed in the introduction section of this capability. The two Parts of an IPA are:

- 1. Initial preparedness review (30 CFR §254.5 and 30 CFR §254.46(a))
- 2. Follow-up report evaluation (30 CFR §254.5 and 30 CFR §254.46(b))

The IRC SOP includes several forms that assist in the IPA process. The IPA Datasheet assists the PPA by documenting all appropriate incident related documents and organizing collected information into an administrative record. Once the IPA is complete the PPA utilizes the datasheet and all other related forms to document and link the IPA to OSRP revisions, corrective actions and/or enforcement actions as appropriate.

The IPA's sole focus is on the <u>preparedness</u> aspect of the oil spill incident. To assist the PPA and remove potential confusion, Table 4-5 compares and contrasts prevention, preparedness, and response regulatory schemes. In order to complete an IPA, the PPA must ensure that coordination on a complex incident response takes place both internally and externally to OSPD. While Table 4-5 is not an exhaustive list, it does highlight the different analytics that must be reviewed with regards to preparedness once an oil spill incident occurs. The PPA shall ensure that only facts and information related to preparedness are collected to support IPA conclusions, OSPD decisions, and corrective or enforcement actions.



	Potential Incident Analytical Questions per Regulation				
	Definitions		30 CFR §250: Prevention (BSEE Region Focus)	30 CFR §254: Preparedness (OSPD Focus)	40 CFR §300: Response (USCG Focus)
egulatory Controls		Pollution prevention describes activities that reduce the amount of pollution generated by a process, whether it is consumer consumption, driving, or industrial production. In contrast to most pollution control strategies, which seek to manage a pollutant after it is formed and reduce its impact upon the environment, the pollution prevention approach seeks to increase the efficiency of a process, thereby reducing the amount of pollution generated at its source.		Pollution preparedness refers to specific actions that may be required by regulation or relevant standards and that are taken as precautionary measures to ensure that a responsible party can adequately respond to an oil spill. These actions can include both physical preparations (such as on-call oil spill response organizations, writing oil spill response plans) and trainings for spill management teams. Preparedness is an important quality in achieving goals and in avoiding and mitigating negative outcomes.	Pollution response is a term for a series of appropriate and/or regulatory required actions and precautions taken by a responsible party or their surrogate in the event of an environmental incident.
Types of Oil Pollution Regulatory Controls	Potential Questions	Initial Actions:	Were appropriate pollution reduction measures taken?	Was the discharge reported immediately? Were follow-up reports filed as required (based on quantity spilled) with all necessary information? Has the information been verified?	Was the discharge reported immediately, or as soon as the responsible party had knowledge? Is the information accurate?
		Initial Response Actions:	Was pollution reduction via engineering controls initiated, installed, or performed properly and in accordance with regulation?	Was the responsible party's response personnel (QI, Spill Response Management Team (SRMT), etc.) adequately trained and prepared to respond?	Did the responsible party take action in accordance with the NCP and/or as directed by the Federal On-scene Coordinator (FOSC)?
		Post-Emergency Response Actions:	Were previously recommended pollution prevention controls instituted promptly?	Were provisions of the OSRP carried out following a discharge of oil from the facility and, if so, were they effective? If the OSRP provisions were not effective in responding to the oil discharge or threat of oil discharge, are OSRP revisions required?	Are all onsite responders trained to appropriate Occupational Safety and Health Administration standards?

 Table 4-5. Example post oil spill analytical focus matrix.



Part I: Initial Preparedness Review

Each day, the OSPD PPA shall review NRC reports, Regional Supervisor referrals, or other sources of offshore spill information and ensure that spills are being reported and followed up on as per 30 CFR §254.5 and 30 CFR §254.46. Once a spill report or some other actionable information suggests that 30 CFR §254 compliance needs to be further evaluated, a Part-I IPA shall be initiated. As part of every Part-I IPA, OSPD personnel shall cross-reference the incident details with the applicable OSRP and conduct an internal regulatory history check.

Part II: Follow-up Report Evaluation

A Part-II IPA should be conducted whenever 30 CFR §254.46(b) requirements are applicable to an oil spill incident. Applicable oil spill incidents are when 1 barrel or greater of oil is discharged from a 30 CFR §254 regulated facility. A Part-II IPA ensures that the follow up report required by 30 CFR §254.46(b) was thoroughly reviewed and generates an administrative record. The IPA datasheet is utilized for Part-II IPAs and shall reference any related INCs and/or required OSRP revisions. OSPD personnel tasked to complete regulatory activities that originated from an IPA must conduct those activities consistent with applicable OSPD Manual SOPs.

Incident Preparedness Analysis Protocols

The PPA must utilize established administrative and regulatory protocols and procedures when conducting an IPA. He or she shall ensure routine communications occur between OSPD and BSEE's established compliance and enforcement directorate. For high profile incidents involving either multiple response agencies or with high media interest the PPA shall coordinate any required messaging through the OSPD Chief.

When appropriate, collaboration, cooperation, and communication with stakeholders, other Government agencies and the private sector may be necessary to complete an IPA. All documents related to an IPA must be stored securely and managed as For Official Use Only (FOUO). Some aspects of the IPA may contain private and/or confidential business information that shall not be released unless or until the OSPD Chief or his designee has determined that the release complies with the Freedom of Information Act and/or the Privacy Act. Additionally, the IPA administrative record should link back to the applicable and approved OSRP and any other regulatory activities initiated due to IPA recommendations.

Incident Preparedness Analysis: Summary of Actions

- 1. Duty pollution preparedness analyst reviews daily spill reports
 - Maintains situational awareness on all spill reports from facilities in the designated area of responsibility
 - For every such reported spill, reviews for IPA applicability



- 2. If applicable, complete a Part-I IPA:
 - a. Evaluate compliance with 30 CFR §254.46(a)
 - b. Evaluate compliance with 30 CFR §254.5
- 3. If applicable, complete a Part-II IPA:
 - a. Ensure compliance timelines and review the required follow up report provided by the owner/operator as per 30 CFR §254.46(b)
 - b. Evaluate compliance with 30 CFR §254.5
- 4. Coordinate all IPA activities with the appropriate Regional Supervisor (e.g., Field Operations) that may include activities conducted by personnel in those offices (e.g., inspectors or engineers)
- 5. As appropriate, coordinate with USCG Pollution Investigators during actual spill response
- 6. Report critical incident information regularly to OSPD HQ
- 7. Complete required forms, compile information, and submit IPA and any associated records and/or report(s) in accordance with the administrative record process to appropriate OSPD supervisor for review
- 8. For Gulf Oil Spill Preparedness Section only: As necessary, with PPA recommendation and OSPD Section Chief approval, the PPA should conduct an IPA brief to OSPD staff for potential OSRP revisions, Government Initiated Unannounced Exercise (GIUE) discussions or other potential regulatory activities that may be warranted in accordance with the IPA findings.
- 9. For CA and AK: IPA should be reviewed for impact on applicable and approved OSRPs, GIUE decisions and other regulatory activities that may be warranted in accordance with the IPA findings

Pollution Preparedness Analyst Protocols

When conducting an IPA, the PPA should follow these general analytical protocols:

- 1. Never include opinions in any official communication
- 2. State/write the facts based on the available information
- 3. Quickly determine whom to coordinate with internal and external to BSEE
- 4. Decide when enough information has been collected to justify corrective action and enforcement recommendations
- 5. Remain professional and polite at all times
- 6. Be a good listener





The PPA shall complete some or all of the following actions while conducting an IPA:

- 1. Request for information (as necessary)
- 2. Coordinate information gathering from other BSEE representatives
- 3. Make an onsite visit (as necessary)
- 4. Obtain as much pertinent information as available
- 5. Analyze information obtained
- 6. Complete forms, write summary report(s), create the administrative record

Information requested should be related to the issues that triggered the IPA. An information request could contain some or all of the following:

- 1. The policies and procedures regarding the practice, procedure, or protocol that OSPD is evaluating and analyzing
- 2. Documents pertaining to OSPD's dealing with the 0/0 in the situation
- 3. Documents showing how other Government agencies may have interacted with the facility owner/operator
- 4. Documents showing how the OSRO or any other contractor was managed during the oil spill incident
- 5. A statement from the facility 0/0 addressing OSPD issues



IRC-2: Incident Response Support

The objective of this SOP is to establish direction and guidance for how and when OSPD employees shall provide incident specific technical assistance under the NRS, in accordance with 40 CFR §175(a), and/or any other request as deemed appropriate by the OSPD Chief. IRC-2 also establishes guidance for OSPD personnel who act as the BSEE Trusted Agent. The Trusted Agent will perform liaison duties between the USCG and BSEE personnel whenever requested.

Part I: Technical Assistance

IRC-2 utilizes the Duty Team system to carry out the assistance and subject matter expertise requirements within the NRS. Refer to the duty positions, schedule, and rotation information described within the IRC Introduction Section. Note that actions taken under this SOP are not related to regulatory oversight and compliance assurance; rather they are specific to providing technical assistance and subject matter expertise to the FOSC in responding, removing, and mitigating an oil spill that discharged from a 30 CFR §254 regulated offshore facility.

IRC-2 is purposely conceptual in nature and provides a general outline of responsibilities and expectations for OSPD personnel assigned to oil spill incident response. This SOP could not possibly cover every request received via the NRS; therefore, the Table 4-6 below provides a general list of the types of assistance that OSPD provides to other agencies:

Š		IRC-2 Technical Assistance
All Response Readiness Levels	Primary Task	Technical Assistance
	Assistance	Non-deployed
	Types	Deployed: On-Site or ICP
	Assigned Duty Position(s)	Primary: Pollution Preparedness Analyst or Specialist Secondary: Support Officer or Trainee

Table 4-6. Regulatory tasks assigned to duty positions for IRC-2.

OSPD personnel selected and deployed to the field to fulfill the technical assistance and/or subject matter experts (SMEs) role within a response or at an ICP shall support operations until relieved, replaced, or demobilized by incident command. Also, the OSPD Chief may choose to remove, remove and replace, or add training staff to any deployed personnel at any time. OSPD personnel may request deployment changes via the appropriate OSPD supervisor. The OSPD Chief will make any proposed deployed staffing changes necessary on a case-by-case basis.



Response Readiness Levels

OSPD's primary mission does not include maintaining a 24/7/365 incident response posture. However, OSPD should be able to provide NCP assistance when requested or when the OSPD Chief directs OSPD's presence at an incident. In order to better prepare and organize OSPD personnel for potential incident response duties, OSPD personnel have three response readiness posture levels as per Table 4-7 below:

Level	Response Readiness Levels	Readiness Posture
3	Incident Awareness	Routine Operations/Business Hours
2	Collection and/or Consultation	Active Spill: 24/7 as necessary (non-deployed)
1	Active	Active Spill: 24/7 as necessary (deployed)

Table 4-7. OSPD Response Readiness Posture Levels for IRC-2 Technical Assistance.

The response readiness levels are utilized along with the duty positions, teams and rotations introduced earlier within the IRC. Generally, OSPD remains at a level-3 readiness posture. The readiness posture changes only when there is an active spill from an offshore facility that is regulated by 30 CFR §254 or when OSPD personnel are activated via the Trusted Agent Program. Each OSPD Section will self-determine a change in the readiness level for a particular region. The posture level change must be declared to the OSPD Chief before compensatory time, over time or other off-hours compensation or travel is authorized. OSPD supervisors should estimate how long the readiness posture change will last when making this declaration to the OSPD Chief. At a minimum, OSPD supervisors must update any change to their response readiness posture to the OSPD Chief every 12 hours.

OSPD personnel should utilize the following general categories that justify deployment to an on-site response or an ICP:

- 1. A Unified Command is established for an actual or potential oil spill incident (including loss of well control) from a facility that has an approved OSRP
- 2. A Federal On-Scene Coordinator requests OSPD assistance
- 3. A plan holder deploys oil spill response equipment to abate an oil spill from their facility without direct over-sight or direction from a Federal On-Scene Coordinator



Incident Response Communication Expectations

OSPD activities related to an incident response, regardless of the response readiness posture level, must be communicated both laterally and vertically within BSEE. At any response readiness level, OSPD personnel may be asked to communicate ongoing and relevant information from an active oil spill incident response. OSPD personnel should utilize National Incident Management System (NIMS)/ICS documentation and concepts to easily communicate within BSEE.

OSPD personnel are expected to communicate to the OSPD Chief whenever the following occurs (note that this list is not comprehensive and depending on the exigencies of the incident, may be amended):

- 1. A 201 brief occurs
- 2. OSPD receives a resource request
- 3. Oil spill incident response *critical* developments
- 4. Any deviation from the applicable OSRP
- 5. USCG daily situation/pollution reports

In this context, 'critical' developments mean significant issues such as loss of well control, coastline impact, responders safety concerns, or other critical developments that impact incident response efficacy.

In this context, 'deviation' means any action taken during the incident response that is not consistent with the applicable OSRP. This should not be considered a negative condition warranting enforcement, rather a trigger for OSPD to investigate why the incident response necessitated a deviation from the applicable OSRP response recommendations. The deviation should be reported to the OSPD Chief and an IPA should be initiated when appropriate. See IRC-1 for information regarding how to conduct an IPA.

OSPD personnel, at any response readiness level assigned to an incident response must provide a daily update to the OSPD Chief. OSPD personnel should avoid re-creating the wheel as much as possible and work within the ICS/NIMS system. For instance, utilizing the 201 for an initial briefing to the OSPD Chief or using the USCG daily situation/pollution reports to provide an update on the incident response. OSPD personnel should also prepare a brief for BSEE Public Affairs, as directed by the OSPD Chief.

ICS Roles and Responsibilities During Deployment

As per the internal duty rotation requirements, deployed personnel must, at a minimum, go in pairs and shall be supported by dedicated personnel. Implementation of the internal duty positions ensure that travel requests, personnel issues, recall decisions and any other real-time decision is made promptly to support deployed personnel. Deployed personnel must ensure adequate communications back to the OSPD Section for dissemination throughout BSEE as required. For



AK and CA personnel, OSPD headquarters personnel should be assigned to provide assistance as necessary.

OSPD personnel who are deployment eligible shall be assigned personal protective equipment (PPE) as directed by applicable DOI, BSEE and OSPD safety policy. OSPD personnel who are deployment eligible shall be trained prior to any incident deployment as directed by applicable DOI, BSEE and OSPD training policy.

Deployed OSPD personnel must also coordinate with DOI's Office of Environmental Policy and Compliance to ensure that appropriate reimbursable expenses are documented. DOI's Environmental Compliance Memorandum No. ECM 12-4, dated October 25, 2012, gives specific guidance on how to obtain Pollution Removal Funding Authorizations (PRFA's) from Federal On-Scene Coordinators for reimbursable Oil Spill Response Activities. This memorandum is included as an appendix to the IRC SOPs.

Table 4-8 below provides additional NIMS/ICS compliant roles and position descriptions for OSPD personnel deployed to the field, with the exception when activated or deployed under the Trusted Agent program:

ICS/NIMS Roles For OSPD Personnel During Oil Spill Incidents				
ICS/NIMS Role and Description	Staffed by	CG-IMH Ref. Ver: 8/2006	CG-IMH Ref.	
Agency Representative (AREP): An AREP is assigned to the incident with delegated authority to make decisions on matters affecting that agency's participation in the incident. AREPs report to the Liaison Officer (LNO) or to the Incident Commander (IC) in absence of a LNO. OSPD personnel will provide assistance as a general SME for OSRPs, BSEE Field Offices and Regions, issues related to source control and other duties as assigned or as necessary.	PPA/PPS	Page: 6-5 & 6-6		
Technical Specialist (THSP): THSPs have specialized knowledge or expertise and may function within the Planning Section or be assigned wherever their services are required. OSPD personnel may be assigned as OSRP specialists, equipment and capability specialists, or other technical specialists wherever OSPD specific expertise is required and/or as assigned.	PPA/PPS/SO + Response Research Branch (RRB)	Page: 8-12 & 8-13		
Environmental Specialist (ENSP): Research and Development Specialist that may be assigned to conduct Alternative Technology (ART) Evaluations and/or other tasks as required or assigned.	RRB Only	Page: 8-12 & 8-13		

Table 4-8. Specific NIMS/ICS Roles for OSPD Personnel.

Deployed personnel shall not be assigned additional work while deployed and their current workload will be managed appropriately, depending on length of deployment. Once deployed personnel have returned to the office, they shall not resume regular work until all deployment related work products are completed and accepted as satisfactory. Supervisors shall work diligently to ensure that personnel deployed long-term (10 working days or greater) get the personal time necessary to ensure a smooth return to their routine work schedules.



It is recommended that deployed personnel complete a trip report to communicate any positive or negative situations in relation to the deployment. This will be the sole official method to provide feedback to the OSPD Chief regarding any deployment. OSPD personnel that have been deployed are encouraged to address any issues related to personnel, staffing, recourses, equipment, training, and SOPs within their trip report, but it must include recommendations.

Technical Assistance: Summary of Actions

- 1. OSPD Duty Team maintains oil spill incident situational awareness
- 2. If oil spill incident is reported, or deployment threshold(s) are met:
 - a. Brief appropriate OSPD supervisor, declare response readiness level change
 - b. Coordinate with USCG Incident Management Division
 - c. Coordinate with BSEE Region and/or District Office(s)
 - d. Ensure pre-deployment connectivity between ICP and OSPD Duty Team
- 3. Establish incident-specific intradepartmental lines of required communication
 - a. Deployed personnel daily briefing requirements
 - b. Personnel travel and logistics assistance with appropriate OSPD supervisor
 - c. Review OSPD deployment reporting thresholds and briefing standards
- 4. Post-deployment, provide Trip Report
 - a. Detail positives and negatives
 - b. Provide recommendations and lessons learned for future deployment scenarios
 - c. Describe OSRP deviations and/or recommended OSRP revisions

Part II: Trusted Agent Program

The OSPD Trusted Agent Program is activated during those incidents or situations where OSPD does not have clear jurisdiction or authority, but can provide specialized liaison assistance between the BSEE regional and district field offices ("BSEE field offices") and the USCG or other NCP environmental response agencies. OSPD is uniquely suited to provide liaison and communication assistance for BSEE field offices, as OSPD routinely works side-by-side with both USCG pollution responders and BSEE regional and district personnel.

The OSPD Trusted Agent essentially fills the role of NIMS ICS LNO for incidents where ICS hasn't been formally established or where two or more agencies need coordinating assistance. The Trusted Agent may be requested by the BSEE field offices, the USCG, or other NCP response agencies and be deployed onsite or offsite as necessary. Similar to an LNO, the Trusted Agent works to achieve mutual understanding or unity of effort between regulatory agencies, while remaining focused on the best utilization of resources. Once activated and assigned to a duty post, the Trusted Agent will maintain the Trusted Agent title until he/she is no longer required or until the Trusted Agent must transition into some other NIMS/ICS role, as required by a change in the incident or situation.



Knowledge of the incident and its geographic area and previously established relationships/ familiarity with involved entities can greatly simplify or ease the job of the Trusted Agent. For this reason, local personnel who normally work within the impacted offshore-regulated community are good choices for the Trusted Agent role. To this end, OSPD personnel active in the local Area Committee and/or who attend Regional Response Team (RRT) meetings are good candidates for Trusted Agents.

Trusted Agent Roles and Responsibilities

For those incidents where a Trusted Agent is requested, a general set of protocols and actions have been identified. Upon the initial meeting with agency representatives, the Trusted Agent's primary responsibilities include, but are not limited to, the following:

- 1. Be a point of contact for agency representatives.
- 2. Maintain a list of assisting and cooperating agencies and agency representatives, 0/0 and their representatives, including name and contact information.
- 3. As appropriate, ensure that the needs of assisting and cooperating agencies are met.
- 4. Assist in establishing and coordinating interagency contacts.
- 5. Keep agencies supporting the incident aware of incident status.
- 6. If requested, work closely with the Public Information Officer to ensure a clear delineation of responsibility for stakeholder's interaction.
- 7. Monitor incident operation to identify current or potential inter-organizational problems.
- 8. Participate in coordination calls, planning meetings or other coordinated communication events, and provide limitations and capability of assisting agency resources.
- 9. Coordinate response resource needs for any other regulatory incident investigation or analysis requirements.
- 10. Ensure that all required agency forms, reports and documents are completed and shared between the appropriate agencies prior to stand-down or demobilization.
- 11. Debrief all appropriate agency representatives and the appropriate OSPD supervisor prior to stand-down or demobilization.
- 12. Meet all communication and coordination responsibilities as requested, yet inside the parameters established for the OSPD Trusted Agent.
- 13. Maintain an activity log (ICS 214).

Note that the list of roles and responsibilities above is not comprehensive and the Trusted Agent may need to improvise actions based on the needs of any given situation or incident. OSPD's Trusted Agent Program utilizes a similar response readiness level system, with level 2 representing nondeployed Trusted Agent activation and level 1 representing Trusted Agent activation that includes deployment.



Level	Response Readiness Levels	Readiness Posture
3	Incident Awareness	Routine Operations/Business Hours
2	Trusted Agent Activated	Active Incident: 24/7 as necessary (non-deployed)
1	Trusted Agent Activated	Active Incident: 24/7 as necessary (deployed)

 Table 4-9. OSPD Response Readiness Posture Levels for IRC-2 Trusted Agent Program.

Generally, OSPD remains at a level-3 readiness posture. The readiness posture changes only when there is an active spill from an offshore facility that is regulated by 30 CFR §254 or when OSPD personnel are requested via the Trusted Agent Program. Each OSPD Section will self-determine a change in the readiness level for a particular region. The posture level change must be declared to the OSPD Chief before comp time or other off-hours compensation is authorized. OSPD supervisors should estimate how long the readiness posture change will last when making this declaration to the OSPD Chief. At a minimum, OSPD supervisors must update any change to their response readiness posture to the OSPD Chief every 12 hours.

Summary

The IRC-2 Part I and II SOPs establish guidelines for NRS related technical assistance and creates the OSPD Trusted Agent Program to assist BSEE Field Offices and USCG coordinate their respective regulatory duties. Trusted Agent requests should occur during incidents or in situations where OSPD has no definitive jurisdiction or authority, but has some expertise with each interested agency. OSPD's environmental response knowledge, combined with their connection to the offshore regulatory environment is extremely important whether requested to consult, provide technical assistance, or activated as a Trusted Agent. Therefore, it is incumbent on OSPD personnel to provide their expertise and professionalism in accordance with the procedures outlined within this SOP.

IRC Frequently Asked Questions

IRC-1 Spill Response and Notification Compliance

Q1. What is the purpose of the Incident Preparedness Analysis (IPA)?

A1: An IPA is the preparedness related regulatory activities authorized by 30 CFR §254 following an oil spill from an OSPD regulated offshore facility. The IPA has been divided into two distinct Parts. Part I is a review to confirm compliance with the requirement to report a discharge of oil from an offshore facility as per 30 CFR §254.46(a). Part II is a review to confirm compliance with the requirement to provide a follow-up report following a discharge of oil greater than 1 barrel from an offshore facility as per 30 CFR §254.46(b). Both IPA Parts include a review and evaluation of the plan holder's response to the spill as it relates to the general response plan requirements found in 30 CFR §254.5.



Q2. An NRC or other spill report has been sent to BSEE and forwarded to OSPD personnel. What happens next?

A2: A Part-I IPA is only initiated on oil spill reports that meet an internal review threshold. The duty Pollution Preparedness Analyst (PPA) shall use common sense and job related experience to evaluate whether an oil spill notification from a 30 CFR §254 regulated facility should include a Part-I IPA. Notifications that don't require an IPA should be filed in accordance with Section specific policy.

Q3. As the duty PPA, I have decided that a Part-I IPA should be conducted on an oil spill notification. How do I initiate the Part-I IPA?

A3: A part-I IPA may be initiated for any reason by the duty PPA. For example, if an oil spill incident occurred and the PPA has reason to believe that the plan holder was non-compliant with the general response plan requirements as per 30 CFR §254.5. PPAs should complete the IPA datasheet and collect any information necessary to evaluate compliance with notification requirements.

Q4. I completed the IPA and determined that the plan holder was in compliance. Now what?

A4: Determining and documenting compliance is just as important as determining and documenting non-compliance. Remember that the effort level by OSPD personnel is most likely the same regardless of outcome. Therefore, OSPD personnel must account for all IPA related activity and document compliance and non-compliance. If the plan holder is in compliance, use the IPA datasheet to document the regulatory activity and the outcome of the evaluation. Include the documentation supporting your conclusion.

Q5. Why do I have to fill out the IPA datasheet regardless of the compliance outcome?

A5: It is important to document every regulatory activity undertaken by OSPD personnel. This provides valuable resource management data and ensures that every decision made by OSPD is appropriately and consistently documented. For each IPA conducted by OSPD personnel, there should be a corresponding OSPD tracking number. Every enforcement action or OSRP revision that stems from an IPA should have a separate OSPD tracking number, and linkages should be documented.

Q6. I completed an IPA and determined the plan holder was not in compliance. Now what?

A6: If the plan holder failed to comply with notification or reporting requirements for a specific oil spill incident, then an enforcement action should be taken.

Q7. What is an INC enforcement package?

A7: An INC enforcement package is made up of the INC form (BSEE-1832) and the applicable noncompliance record. The non-compliance record template is part of the Enforcement (ENF) SOP and shall be used for all proposed INCs. The non-compliance record is the PPA's way to communicate to the OSPD Chief the facts of the case and why an INC should be issued to the plan holder. It provides documentation, context, and background for your decision regarding non-compliance. The noncompliance record should include the evidence collected in the IPA datasheet. In fact, if the IPA was thoroughly completed, the INC package is nothing more than a cut and paste reorganized version of the IPA results and the INC form.



Please note that the INC form should NOT include the non-compliance narrative. It should simply reference the actual violation and the supporting information report. Here is the example language for a typical Part-I IPA INC package: "Failure to immediately notify the National Response Center. For additional information see attached supporting information". The INC form should be sent to the plan holder with the supporting information report included as an enclosure or attachment.

Q8. When is a Part-II IPA required?

A8: A Part-II IPA is required anytime a follow-up report is required to be filed with BSEE in accordance with a 30 CFR §254.46(b). The Part-II IPA evaluates compliance with 30 CFR §254.46(b). requirements regarding the written follow up reports required within 15 days following the incident. The Part-II IPA includes a review and evaluation of the plan holder's response to the spill as it relates to the general response plan requirements found in 30 CFR §254.5.

Q9. As the duty PPA, what if I determine in the Part-II IPA that they did not provide all the required information? What if they did not file the report with BSEE within 15 days after the spillage was stopped?

A9: The PPA should create an INC package for non-compliance with 30 CFR §254.46(b), either for not providing all the required information within the follow-up report or for not filing the follow-up report on time.

Q10. What if during the Part-II IPA, I determine that the response to the spill needs a more detailed analysis?

A10: 30 CFR §254.46(b)(2) gives OSPD the authority to require additional information if it is determined that an analysis of the response is necessary. The PPA should consult with the other members of the Duty Team and the supervisor as necessary to make this determination. The PPA should utilize a standard request for information (RFI) letter that includes the OMB control number. This should all be included in the Part-II IPA. PPAs shall utilize the most recent approved RFI letter within their Section. Due to the unique nature of each RFI, an example document is not provided within these SOPs.

Q11. As the duty PPA, what if I determine that no notification or follow-up report noncompliance exists, but believe that the OSRP should be revised to reflect new information, technologies or other data obtained due to this oil spill incident?

A11: The IPA datasheet can be used to document and then refer or recommend corrective actions, enforcement actions and/or OSRP revisions. If the PPA collects enough information to support a revision to an approved OSRP, the PPA should document that within the IPA and refer the matter to appropriate OSPD personnel to initiate the OSRP required revision process. The required referral actions are unique to each Section.

Q12. As the duty PPA, I just received a spill notification for a 100-barrel oil spill incident from a 30 CFR §254 regulated offshore facility. I already know I will need to do a Part-II IPA as those are required for anything over 1 barrel. If I determine I need to do a Part-I IPA as well, can I use one IPA datasheet to document both Part-I and Part-II IPAs?

A12: Yes. Be aware that there is a temporal aspect for a dual IPA that may necessitate doing a Part-I and Part-II IPA separately per 30 CFR §254.46(b)(2). This means having two unique OSPD tracking



numbers for each IPA Part. However, if a two-part IPA is necessary, the PPA may use one IPA datasheet for the entire IPA.

Q13. Why are IPA's called IPA's and not incident investigations?

A13: OSPD has determined that avoiding confusion with other regulatory programs within BSEE is important. The term IPA also better illustrates exactly what offshore oil spill incident activities OSPD personnel are analyzing and evaluating in order to make better regulatory decisions specific to offshore oil spill planning and preparedness.

Q14. What if there is an oil spill notification and in addition to an IPA being conducted, OSPD personnel are deployed. Are there any specific administrative record keeping requirements for deployed personnel?

A14: Yes. The PPA or PPS shall create an IRC file and OSPD tracking number that documents an oil spill incident deployment. The personnel deployed should provide appropriate documentation for the administrative record. For instance, ICS forms, incident action plans, and other incident specific paperwork related to the technical assistance request. If any regulatory activity stems from this deployment, those records shall be kept in the separate and most appropriate administrative record and corresponding OSPD tracking number.

IRC-2 Frequently Asked Questions:

Q1. How does OSPD provide oil spill incident response support to NRS agencies?

A1: OSPD provides oil spill incident response support to NRS agencies by utilizing a duty team system. The OSPD Duty Team operates on the following principles:

- a. For CA and AK: OSPD personnel are expected to maintain the two primary duty positions year round. These positions are the PPA and the PPS and are encouraged to rotate between personnel at the Section's discretion.
- b. For Gulf Oil Spill Preparedness Section: Two Duty Teams will rotate every thirty days (one calendar month) in order to better distribute the workload across Gulf Oil Spill Preparedness Section OSPD personnel. Each of the teams consists of three duty positions. These positions are the PPA, the PPS and the SO or trainee. Personnel management within the Duty Teams is at the discretion of the Gulf Oil Spill Preparedness Section Chief.
- c. When on duty, these Duty Teams manage their response readiness level. All OSPD personnel located in the Section, assigned to Duty Teams that are on duty remain at a level-3 response readiness level (see Table 4-7 for more information). The response readiness level shall remain at 3 until OSPD duty personnel are requested to provide technical assistance or determine that technical assistance is required. This is also true for the Trusted Agent Program.
- d. When requested or when OSPD personnel recognize that a situation may require greater situational awareness, the readiness level should be changed to level 2 and the appropriate OSPD supervisor shall be notified. Once the readiness level is changed, a reassessment of this readiness level must occur every 12 hours. The supervisor or OSPD senior staff may waive this update requirement.



- e. Anytime OSPD personnel are deployed, the readiness level shall change to level 1. This signifies the maximum readiness state for OSPD and all personnel within a Section at readiness level 1 should expect to support deployed personnel as necessary.
- f. OSPD personnel shall not be granted compensatory time, over time or other off-hours benefits unless the response readiness level has been changed and the appropriate OSPD supervisor concurs with the change.
- g. At response readiness level 1 or 2, OSPD personnel should be prepared to provide IPA regulatory activities, technical assistance and/or act as the Trusted Agent. The Duty Teams deploy and provide oil spill incident response support to an incident command or the applicable FOSC. See Table 4-8 for additional information on which duty positions would provide individual oil spill incident response support when deployed.
- h. The Duty Team, or most appropriate Duty Team position, must create an IRC file for any oil spill incident response support that decreases the response readiness level. See the supporting information management protocols on how to build an administrative record for the IRC SOPs.

Q2. Why does the Trusted Agent Program exist and how is it different from providing **Technical Assistance to NRS agencies?**

A2: The Trusted Agent Program exists to provide liaison-like assistance between BSEE personnel in other offices and the USCG during incidents or situations where OSPD does not have clear jurisdiction and authority. The Trusted Agent Program exists at the request of BSEE personnel in other offices who need assistance providing the USCG and other NRS agencies the information they request during an offshore incident. Typically, the information flow doesn't need to be interpreted by OSPD personnel, rather OSPD is a way for outside agencies to obtain information from non-OSPD BSEE personnel. See Part II: Trusted Agent Program above for additional information on the Trusted Agent Program.

Q3. What ICS role should I play when deployed to an ICP or on-site command post?

A3: There are specific ICS positions that OSPD is most appropriate to fill when assigned to an ICP. See Table 4-8 for more information on these ICS positions. OSPD personnel may not serve in any other ICS position unless approved by the OSPD Chief or Preparedness Verification Branch Chief.



Regulatory Activity Matrix with Intradepartmental Accountability

	Incident Response and Regulatory Activity Matrix			
Regulatory Activity and/or Incident Response SOP	Required OSPD Actions	Minimum OSPD Staff*	Potential Documents and Forms	Briefing Thresholds and Requirements
an CFR §254.5 General response plan requirements. (a) The response plan must provide for response to an oil spill from the facility. You must immediately carry out the provisions of the plan whenever there is a release of oil from the facility. You must carry out the provisions of the plan whenever there is a release of oil from the facility. You must carry out the training, equipment testing, and periodic drills described in the plan, and these measures must be sufficient to ensure the safety of the facility and to mitigate or prevent a discharge or a substantial threat of discharge. (b) The plan must be consistent with the National Contingency Plan (s). (c) Nothing in this part release you from taking all appropriate actions necessary to immediately adate the source of a spill and remove any spills of oil. (d) In addition to the requirements listed in this appropriate laws and regulations. (a) You must provide any other information the appropriate laws and regulations. (a) You must immediately notify the National Response Center (1-800-424-8802) if you observe: (1) An oil spill from another offshore facility (2) An oil spill from another offshore facility	Review spill/pollution reports daily from any/all sources. If a spill occurs evaluate the O/O's response against the following general response plan requirements: • Did the O/O's immediately carry out the provisions of the OSRP when a discharge occurred from a facility? • Did the O/O carry out the training, equipment testing and periodic drills described in the plan? • Were all the above measures sufficient to ensure facility safety and mitigate or prevent an oil discharge or substantial threat of an oil discharge? • Is the plan consistent with the NCP and appropriate ACP? • Did the O/O take all appropriate actions necessary to remove any oil spills? • Did the O/O provide any other information the OSPD Chief needed to determine compliance with appropriate laws and regulations? • Review spill/pollution reports daily from any/all sources • Follow-up phone calls on all spill reports • Determine if USCG initiated pollution investigation • Obtain pictures or other evidence related to discharge • Chart or map the spill/sheen report • Coordinate with Regional Supervisor/Field Office for consistent investigation • Complete Spill Report Disposition Form	Office: Analyst (1) Field Deployed: Analyst(1) PPA/PPS/SO-T (1)	ICS-214 NRC reports CG Pollution Reports	201 brief Resource Request Incident critical developments Deviation from OSRP Media Interest BP Owned/ Operated USCG response



5		
201 brief Resource Request Incident critical developments Deviation from OSRP Media Interest BP Owned/ Operated USCG response	See above	When deployed: Daily activity updates
ICS-214 NRC reports Witness statement Request for Information letter IPA Datasheet SOP	See above	ICS-214 Trip report
Office: Analyst (1) SO/T (1) Field Deployed: PPA (1) PPS (1) Field Support: SO-T (1) *Minimum staffing shall not be met with unqualified personnel-in- training	See 30 CFR §254.46(a)	ICP Deployed: Analyst (1) Specialist (1) ICP Support: A/S (1) Active Spill: Analyst (1) Specialist (1) SO-T (1)
Review spill/pollution reports daily from any/all sources. If a spill occurs, evaluate the 0/0's reporting actions agianst the following reporting requiremnts: • Verify that spills over one barrel were reported to the Regional Supervisor • Ensure that spills reported as unknown in quantity are updated to reflect most accurate amount, given evidence • Initiate field/follow-up investigation (FFI) • Coordinate with USCG Pollution Investigators to update NRC reports or USCG MISLE-database information • Ensure that 0/0 provides report on spill of one barrel or more within 15 days after spillage has stopped • Ensure that the required information was reported regarding spills of one barrel or more • Ensure that the required information was reported regarding spills of S0 barrels or more • Detail reported cause in FFI and file report as required within applicable OSRP file • All spills, spill reports, and cause analysis offered by an 0/0 from a particular facility shall be evaluated against all other spills from that facility shall be evaluated against all other spills from that facility to determine potential patterns of	 See actions for 30 CFR §254.5 and §254.46(a) above, and Every attempt shall be made to establish a responsible party for spills reported as "unknown source" 	 Maintain connectivity to active spill responses involving offshore facilities, develop common operational picture Initiate Incident Preparedness Assessment (IPA), concurrently ensure OSPD is ready to deploy ICP assistance as necessary If requested or ordered, deploy to an incident's command post, and assume most appropriate ICS position ICS-214 forms shall be utilized to document actions taken while deployed as an OSPD representative The preparedness assistance team shall be utilized whenever OSPD personnel are deployed Complete full IPA, incorporating all aspects of the spill notification, response, removal, and follow-up
		& Sanstistal Assistance & Trusted Agent
(b) In the event of a spill of one barrel or more from your facility, you must orally notify the Regional Supervisor without delay. You also must report spills from your facility of unknown size but thought to be one barrel or more. (1) If a spill from your facility not originally reported to the Regional Supervisor is subsequently found to be one barrel or more, you must then report it without delay. (2) You must file a written follow-up report for any spill from your facility of one barrel or more. The Regional Supervisor must receive this confirmation within 15 days after the spillage has been stopped. All reports must include the cause, location, volume, and remedial action taken. Reports of spills of more than 50 barrels must include information on the sea state, meteorological conditions, and the size and appearance of the slick. The Regional Supervisor may require additional information if it is determined that an analysis of the response is necessary.	(c) Ifyou observe a spill resulting from operations at another offshore facility, you must immediately notify the responsible party and the Regional Supervisor.	40 CFR §300.175(a): During preparedness planning or in an actual response, various federal agencies may be called upon to provide assistance in their respective areas of expertise, as indicated in paragraph (b) of this section, consistent with agency legal authorities and capabilities. 40 CFR §300.175(b)(9)(v): Minerals Management Service [BSEE]: Oversight of offshore oil and gas exploration and production facilities under the Outer Continental Shelf Lands Act and the CW4; oil spill response technology research; and establishing oil discharge contingency planning requirements for offshore facilities.



Any other Government agency requests assistance		•	If request approved by OSPD Chief, then initiate actions listed for IRC-2 above, as necessary	OSPD Chief Consult	ICS-214 Trip report	OSPD Chief approval
In addition to job tasking above, and if your office functions are relocated under continuity of operations (COOP) requirements, additional personnel accountability actions shall occur during an incident or natural disaster that disrupts normal OSPD working conditions and/or environment.	COOP Requirements	• •	Each OSPD member shall report to his or her respective division group/supervisor at least once every 24 hours, or as directed The appropriate OSPD supervisor shall report personnel accountability to the OSPD Chief, at least once every 24 hours, or as directed	All personnel	ICS-214	Any disruption of normal workplace environment

Table 4-10. Incident response regulatory activity matrix for IRC-1 and IRC-2 SOPs.



This page intentionally left blank.

Incident Response and Notification Capability: Appendix Reference

Appendix A Acronym List	A2
Appendix B Definitions	B5
Appendix CC Incident Preparedness Analysis Data Sheet	CC113
Appendix DD IRC Control Sheet	DD115





Section 5 - Preparedness Coordination Capability (PCC)



Introduction

Preparedness coordination is an essential aspect to ensuring the success of a consistent national oil spill response preparedness program. Additionally, the Bureau of Safety and Environmental Enforcement (BSEE) is an essential component to the National Response System (NRS) as promulgated by the National Oil and Hazardous Substances Pollution Contingency Plan (NCP). Refer to the Incident Response and Notification Capability (IRC) for specific NRS responsibilities for Oil Spill Preparedness Division (OSPD) personnel. The activity of preparedness coordination as it relates to regulatory activities under 30 CFR §254 is inextricably linked to the concept of preparedness for disasters or other emergencies. This document has been organized utilizing the principles from the Federal Emergency Management Agency's (FEMA's) National Preparedness Goal:

A secure and resilient nation with the capabilities required across the whole community to prevent, protect against, mitigate, respond to, and recover from the threats and hazards that pose the greatest risk.

OSPD is concerned with the ability of offshore facility owners/operators (0/0) to respond to their worst case oil discharge to the maximum extent practicable. OSPD provides a service to the Nation by ensuring that the 0/0's preparedness level meets regulatory requirements. OSPD does this by organizing their regulatory authority into five core capabilities that are used to reach capability targets that ensure compliance verification for the regulated community.

While OSPD is solely responsible for ensuring that offshore facilities are meeting their preparedness requirements, those efforts are not accomplished in a vacuum. A broad interagency coordination effort must be concurrently maintained in order to ensure maximum preparedness by the regulated community. This also means that OSPD itself must be able to provide appropriate oversight to oil spill response preparedness operations. This includes all of the regulatory activities found within OSPD's five core capabilities. Therefore, a broad spectrum of outreach, coordination, and support of subcommittees and task forces by OSPD personnel is necessary to provide for maximum regulatory compliance for all offshore facilities. This outreach is organized and is done under the purview of the NCP's promulgation of the NRS.

This capability provides a basic roadmap for why and how OSPD will accomplish planning and preparedness activities primarily detailed within 40 CFR §300 Subpart C. Combined with principles from the field of emergency management, FEMA, and other preparedness experts, this capability seeks to ensure that OSPD personnel are fully engaged and coordinating activities with stakeholders, external agencies, committees, and other groups as required by law or as directed by the OSPD Chief.

The Planning and Preparedness Paradigm

In the post Deepwater Horizon regulatory environment, the importance of consistent planning and preparedness coordination cannot be overstated. As detailed below, the NCP via the NRS sets forth a robust and multilayered planning and preparedness organization that requires renewed and sustained focus by every person assigned to OSPD. Further, it is only through interagency coordination via the NRS that OSPD personnel can be assured that when an oil spill occurs from



an offshore facility, the O/O and the contracted oil spill removal organizations are able to actually do what their plans say they can do. While OSPD is singularly responsible for ensuring compliance with 30 CFR §254 by offshore facilities, once an oil spill occurs, the NRS response mechanisms are initiated and OSPD will find itself working side by side with all of the NCP identified Federal, State, local, tribal, and industry stakeholders. There will be an expectation, both internally and externally, by the NRS that everyone will understand and fill their role. OSPD's success within the confines of the NRS is directly proportional to its engagement within the NCP's planning and preparedness for oil and hazardous substance responses. OSPD also helps ensure other NRS agencies are prepared to fulfill their roles by providing information and expertise. For example, facility and worst case discharge scenario information is regularly provided to Area Committees.

To be clear, the notion of planning and preparedness for disaster response is not a new one. State and local responders, private sector and industry, with support from FEMA have created and maintain a skilled cadre of professional emergency managers and responders. Furthermore, emergency managers have a great deal to teach OSPD as it establishes itself as a critical member of NRS planning and preparedness.

In Disaster Response: Principles of Preparation and Coordination, considered by emergency managers as the quintessential handbook on disaster response based on its utility and thoroughly researched scientific references, Dr. Eric Auf der Heide identifies principles regarding disaster preparation. The principles most pertinent to NRS planning and preparedness activities are quoted here, with bold-type emphasis added:

For disaster planning to be effective, it must be inter-organizational. The typical response to a disaster includes multiple independent organizations from the private sector as well as from agencies of city, county, state, federal, and special district governments. Often, they have planned independently and end up responding that way, with little grasp of how each fits into the overall response. When planning has been done on an interorganizational basis, it is more likely to result in a coordinated response.

The process of planning is more important than the written document that results.

One aspect of disaster planning often overlooked is the importance of the process. Often it is more important than the written document that results. One reason for this is that those who participate in developing the plan are more likely to accept it. This is preferred over adopting a plan written by someone else who may not understand local circumstances. But, there is another aspect of equal importance—the personal contacts that develop. A number of researchers have observed that pre-disaster contacts among representatives of emergency organizations result in smoother operations in subsequent disasters. Organizations are more likely to interface if the contact is not with total strangers. Furthermore, in the process of planning, the participants become familiar with the roles of other individuals and organizations involved in the disaster response.

In disasters, what are thought to be 'communications problems' are often coordination problems in disguise. One key to understanding disaster communication problems is the concept of pre-incident communications. In efficient routine emergency operations, the vast majority of communications have occurred prior to the incident. The goals and tasks are often determined by tradition. They are formalized in statutes, contracts,



and charters. Within various organizations, they are addressed in rules, regulations, performance standards, and standard operating procedures. The important point here is that many of these tasks are known beforehand and do not have to be communicated for each event to which an organization responds. Yet, a number of observations in disasters have revealed a lack of pre-impact communications among key local disaster response organizations such as law enforcement agencies, fire departments, local emergency management agencies, and organizations in the health and welfare sectors. This may be compounded by the fact that organizations responding to disasters often include many who have had minimal previous contact, because they do not respond to local emergencies on a routine basis. When organizations have interacted and coordinated with each other beforehand, they have had fewer problems doing so in a disaster.

Those who work together well on a daily basis tend to work together well in disasters. Even under the pressure of a disaster, certain preliminary information has to be exchanged before meaningful communication and coordination can take place with a member of an unfamiliar organization. Examples of the types of critical information needed include: what the organization's legitimate role is in the disaster response; whether that person has a legitimate position in that organization; and the competence and reliability of that person.

Emergency organizations with disaster operations responsibility frequently hesitate to coordinate with others unless these questions have been addressed. This hesitancy may exist even though there are formal plans or arrangements for the different organizations to coordinate. Unfortunately, the urgency of the disaster situation often precludes the time necessary to determine the answers to these questions on-the-spot. The result is that, unless they have been addressed before the disaster, there is a reluctance to depend on the activities of other organizations and a failure to coordinate and communicate with them. When one is dependent on other team members, particularly in life-threatening situations, he needs to feel confident in their competence and reliability. Developing this level of trust often requires "pre-incident" contact over a period of time.

Even though planning and preparedness activities for oil and chemical spills fall under the NCP, the basic principles of preparation and coordination apply to NRS planning and preparedness activities. As OSPD personnel integrate more fully within the NRS, they should recognize that there are multiple opportunities for coordinated planning at various levels of Government.

Background

40 CFR §300 promulgates the NRS, which facilitates an ability for effective national response to oil discharges, releases of hazardous substances, and/or pollutants and contaminants whether accidental or deliberate. The NRS provides a framework for coordination among Federal, state, and local responders and responsible parties to respond effectively to the kinds of discharges and releases just described and include four levels of contingency planning (Federal, regional, area, and local and site-specific industry) that guide response efforts. NRS coordinated planning and preparedness is no small effort; it requires integrating elements of a host of Federal and state statutes and implementing regulations with disparate purposes.



For instance, there is little or no connectivity between the Environmental Protection Agency, the U.S. Coast Guard, and OSPD with regard to the regulatory management of facility plans for oil spills that are drafted and maintained by industry. Each agency handles their plans differently because each of their regulations are written for an industry that operates in specific geographic zones within the United States. This works very well, as regulatory management of plans is handled by the appropriate oversight agency and ensures national consistency. What is unique is that each facility oil spill plan is interconnected within the NCP via the NRS as it relates to planning for a response and an actual response to an oil discharge or a release to the environment of a hazardous substance, pollutant, or contaminant. For OSPD personnel resource commitment purposes, these standard operating procedures (SOP) promulgate a consistent and permanent presence within the NRS planning and preparedness bodies.

Regulatory Applicability

The NCP via the NRS has set forth a thorough planning and preparedness system that OSPD must stay connected to, to the greatest extent possible. Below is an excerpt from the NCP describing the planning and preparedness system within the NRS.



Subpart C—Planning and Preparedness

§300.200 General

This subpart summarizes emergency preparedness activities relating to discharges of oil and releases of hazardous substances, pollutants, or contaminants; describes the three levels of contingency planning under the national response system; and cross-references state and local emergency preparedness activities under SARA Title III, also known as the "Emergency Planning and Community Right-to-Know Act of 1986" but referred to herein as "Title III." Regulations implementing Title III are codified at 40 CFR subchapter J.

§300.205 Planning and coordination structure

- (a) National. As described in §300.110, the NRT is responsible for national planning and coordination.
- (b) Regional. As described in §300.115, the RRTs are responsible for regional planning and coordination.
- (c) Area. As required by section 311(j) of the CWA, under the direction of the federal OSC for its area, Area Committees comprising qualified personnel of federal, state, and local agencies shall be responsible for: (1) Preparing an ACP for their areas (as described in § 300.210(c)); (2) Working with appropriate federal, state, and local officials to enhance the contingency planning of those officials and to assure preplanning of joint response efforts, including appropriate procedures for mechanical recovery, dispersal, shoreline cleanup, protection of sensitive environmental areas, and protection, rescue, and rehabilitation of fisheries and wildlife; and (3) Working with appropriate federal, state, and local officials to expedite decisions for the use of dispersants and other mitigating substances and devices.
- (d) State. As provided by sections 301 and 303 of Title III, the SERC of each state, appointed by the Governor, is to designate emergency planning districts, appoint Local Emergency Planning Committees (LEPCs), supervise and coordinate their activities, and review local emergency response plans, which are described in § 300.215. The SERC also is to establish procedures for receiving and processing requests from the public for information generated by Title III reporting requirements and to designate an official to serve as coordinator for information.
- (e) Local. As provided by sections 301 and 303 of Title III, emergency planning districts are designated by the SERC in order to facilitate the preparation and implementation of emergency plans. Each LEPC is to prepare a local emergency response plan for the emergency planning district and establish procedures for receiving and processing requests from the public for information generated by Title III reporting requirements. The LEPC is to appoint a chair and establish rules for the LEPC. The LEPC is to designate an official to serve as coordinator for information and designate in its plan a community emergency coordinator.
- (f) As required by section 311(j)(5) of the CWA, a tank vessel, as defined under section 2101 of title 46, U.S. Code, an offshore facility, and an onshore facility that, because of its location, could reasonably be expected to cause substantial harm to the environment by discharging into or on the navigable waters, adjoining shorelines, or exclusive economic zone must prepare and submit a plan for responding, to the maximum extent practicable, to a worst case discharge, and to a substantial threat of such a discharge, of oil or a hazardous substance.
- (g) The relationship of these plans is described in Figure 4.

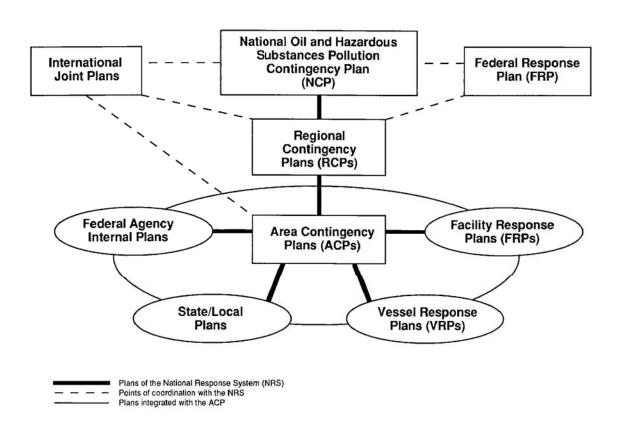


40 CFR §300.205(g) makes reference to the relationship of the plans described within 40 CFR §300 Subpart C. That relationship is reproduced below as Figure 1. Subpart C clearly works to connect and functionally link the various planning bodies and their preparedness work at all levels of Government: national, regional, area, local and site specific. It is the connectivity to this system that will ensure overall success of OSPD's regulatory mission in the event that a discharge of oil from an offshore facility actually occurs.

While not specifically identified within the NRS, for purposes of the OSPD Manual, an oil spill response plan (OSRP) is treated as a facility response plan (FRP) as identified in Figure 1. The connectivity for OSRPs would also mirror that of the FRPs as shown. This is consistent with the external agency review required for OSRPs under ORC-2, which requires review and comment in context with the applicable Area Contingency Plan (ACP) via the Area Committee.

Figure 5-1. Relationship of NRS Plans

Relationship of Plans





OSPD Involvement in NRS Planning and Preparedness

As stated previously, the Preparedness Coordination Capability (PCC) SOP internally promulgates a nationally consistent OSPD presence within each level of NRS planning and preparedness. Given the importance of active and consistent participation within all levels of planning and preparedness and the limited personnel and resources of OSPD, commitment levels for OSPD personnel have been developed. Table 5-1 and 5-2 work together to provide a clear understanding of OSPD's personnel resource commitment to each planning and preparedness body by providing a one-word description that clearly represents the associated level of OSPD involvement. The levels of involvement are major, medium, and minor (see Table 5-1) and allow the OSPD Chief to assist the OSPD supervisors in better management of their personnel resources for interagency NRS planning and preparedness activities.

Commitment Descriptor Level	Commitment Descriptor Level Defined
Major	Every meeting must be attended; personnel shall participate in taskforces, and subcommittees as part of their OSPD duties. OSPD personnel should be ready to provide consistent and routine OSPD operational briefs appropriate to the governing level of the planning and preparedness body. OSPD personnel shall strive to maintain regular connections with other attendees. Recommend that two people are assigned to ensure regular and consistent attendance at all times. Meetings attended and participated by OSPD HQ personnel, should communicate relevant information to the appropriate OSPD supervisor as necessary within two working days of every meeting. Trip reports to the OSPD Chief via the OSPD supervisor are required within 2 working days of every meeting.
Medium	Attend at least one meeting per year and personnel may be rotated through, as consistency is not an issue with this planning and preparedness body. OSPD personnel should be ready to provide OSPD operational briefs as requested. OSPD personnel shall maintain specific relationships with other attendees as previously identified by the appropriate OSPD supervisor. Meetings attended and participated by OSPD HQ personnel, should communicate relevant information to the OSPD supervisor as necessary within two working days of every meeting. Trip reports to the OSPD Chief via the OSPD supervisor are required within 2 working days of every meeting.
Minor	Attend meetings as necessary or as directed. OSPD operational briefs will be provided as required. Trip reports to the OSPD Chief via the OSPD supervisor will be required on a case by case basis.

Table 5-1. OSPD Personnel Commitment Levels



OSPD's Role in NRS Planning and Preparedness Activi	ities
	OSPD
40 CFR §300 Regulatory Cites with Additional Information	Commitment
	Level
(a) Federal agencies should: (1) Plan for emergencies and develop procedures for addressing oil discharges and releases of hazardous substances, pollutants, or contaminants; (2) Coordinate their planning, preparedness, and response activities with one another; (3) Coordinate their planning, preparedness, and response activities with affected states, local governments, and private entities; and (4) Make available those facilities or resources that may be useful in a response situation, consistent with agency authorities and capabilities. (b) Three fundamental kinds of activities are performed pursuant to the NCP: (1) Preparedness planning and coordination for response to a discharge of oil or release of a hazardous substance, pollutant, or contaminant; (2) Notification and communications; and (3) Response operations at the scene of a discharge or release.	All OSPD: Major Note: Adherence to OSPD Manual satisfies this requirement
§ 300.110 National Response Team National planning and coordination is accomplished through the NRT. Description: The National Response Team (NRT) is comprised of representatives of 15 federal agencies, each with responsibilities and expertise in various aspects of emergency response to oil and hazardous substance pollution incidents. The NRT has nationwide responsibilities for interagency planning, policy, and coordination for pollution incidents of all sizes and kinds. The NRT meets regularly and provides policy guidance and assistance. The NRT may be activated during an incident, if needed, to provide national-level advice and assistance, as well as access to member agency resources that could not be provided at the Regional Response Team (RRT) level. The NRT also closely coordinates closely with the Interagency Coordinating Committee on Oil Pollution Research and National Schedule Coordination Committee.	HQ: Major Sections: Minor
§ 300.115 Regional Response Teams (a) Regional planning and coordination of preparedness and response actions is accomplished through the RRT. In the case of a discharge of oil, preparedness activities will be carried out in conjunction with Area Committees, as appropriate. The RRT agency membership parallels that of the NRT, as described in § 300.110, but also includes state and local representation.	HQ: Medium
Description: The Regional Response Teams (RRT) ensures that the multi-agency resources and expertise of the NRS are available to support the FOSC as needed during a pollution incident. There are 13 RRTs, one for each of the ten EPA federal regions, plus one for Alaska, one for the Caribbean, and one for Oceania. The RRTs are comprised of representatives from the 15 federal NRS member agencies, plus state representatives, and are co-chaired by the EPA and USCG.	Sections: Major



OSPD's Role in NRS Planning and Preparedness Activ	ities
40 CFR §300 Regulatory Cites with Additional Information	OSPD Commitment Level
S300.210 Federal contingency plans There are three levels of contingency plans under the national response system: The National Contingency Plan, RCPs, and ACPs. These plans are available for inspection at EPA regional offices or USCG district offices. (a) The National Contingency Plan. The purpose and objectives, authority, and scope of the NCP are described in \$300.1 through 300.3. (b) Regional Contingency Plans. The RRTs, working with the states, shall develop federal RCPs for each standard federal region, Alaska, Oceania in the Pacific, and the Caribbean to coordinate timely, effective response by various federal agencies and other organizations to discharges of oil or releases of hazardous substances, pollutants, or contaminants. RCPs shall, as appropriate, include information on all useful facilities and resources in the region, from government, commercial, academic, and other sources. To the greatest extent possible, RCPs shall follow the format of the NCP and be coordinated with state emergency response plans, ACPs, which are described in \$300.210(c), and Title III local emergency response plans, which are described in \$300.215. Such coordination should be accomplished by working with the SERCs in the region covered by the RCP. RCPs shall contain lines of demarcation between the inland and coastal zones, as mutually agreed upon by USCG and EPA. (c) Area Contingency Plans. (1) Under the direction of an [On-Scene Coordinator (OSC)] and subject to approval by the lead agency, each Area Committee, in consultation with the appropriate RRTs, [USCG District Response Groups (DRGs)], the [National Strike Force Coordination Center (NSFCC)], [Scientific Support Coordinators (SSCs)], LEPCs, and [State Emergency Response Commissions (SERCs)], shall develop an ACP for its designated area. This plan, when implemented in conjunction with other provisions of the NCP, shall be adequate to remove a worst case discharge under \$300.324, and to mitigate or prevent a substantial threat of such a discharge, from a vessel,	For Area Contingency Planning Committees: HQ: Minor Sections: Major



OSPD's Role in NRS Planning and Preparedness Activities		
40 CFR §300 Regulatory Cites with Additional Information	OSPD Commitment Level	
§ 300.215 Title III local emergency response plans	For SERCs/	
This section describes and cross-references the regulations that implement Title III. These regulations are codified at 40 CFR part 355.	LEPCs:	
(a) Each LEPC is to prepare an emergency response plan in accordance with section 303 of Title III and review the plan once a year, or more frequently as changed	HQ: Minor	
circumstances in the community or at any facility may require. Such Title III local emergency response plans should be closely coordinated with applicable federal ACPs and state emergency response plans.	Sections: Minor	

 Table 5-2. OSPD Commitment Levels for NRS Planning and Preparedness

Policy Adapted From Auf Der Heide, Erik. 1989. Disaster Response: Principles of Preparation and Coordination. 1st ed. C.V. Mosby Company.



This page intentionally left blank.

Preparedness Coordination Capability (PCC): Appendix Reference

Appendix A	Acronym List	A 2
Appendix B	Definitions	3 5





Section 6 - Standard Operating Procedure (SOP) for Enforcement



OSRP Review Capability (ORC)

Training and Exercise
Compliance Capability (TEC)

Equipment Preparedness Verification Capability (EVC)

Incident Response and Notification Capability (IRC)

Preparedness Coordination Capability (PCC)

Enforcement



OSPD will issue Incidents of Non-compliance (INCs) utilizing currently existing INC forms and processes. The Preparedness Analyst who identifies the non-compliance will prepare an INC and a non-compliance record with supporting information documenting the circumstances of non-compliance for review by a Senior Preparedness Analyst. The non-compliance record should include detailed information pertinent to each instance of regulatory non-compliance. The Senior Preparedness Analyst will review the INC and non-compliance record for completeness and accuracy and then forward to the Section Supervisor or Preparedness Verification Branch Chief, as appropriate, who will indicate concurrence or non-concurrence with issuing the INC by signing the non-compliance record. The Senior Preparedness Analyst will then sign and issue the INC and file the INC and the supporting non-compliance record along with the ENF Control Sheet in the appropriate docket file.

(Note: This process may be altered as necessary due to pending organizational changes.)

Standard Operating Procedure (SOP) for Enforcement: Appendix Reference

Appendix A A	cronym List	A2
Appendix B D	Pefinitions	B5
Appendix EE	ENF Control Sheet	EEII7
Appendix FF 1	Non-compliance Record Template	FFI18

This page intentionally left blank.

Master Appendix

Appendix A Acronym ListA2
Appendix B Definitions
Appendix C Master Review Matrix (MRM) Package:C16
Appendix C MRM IndexC16
Appendix D MRM Subpart AD17
Appendix E MRM Subpart BE23
Appendix F MRM Subpart CF38
Appendix G MRM Subpart DG42
Appendix H MRM ContinuationH46
Appendix I OSRP Docket Control CoversheetI48
Appendix J WCD Worksheet
Appendix K Triennial Exercise WorksheetK50
Appendix L ACP Consistency Evaluation WorksheetL5 I
Appendix M POC Verification WorksheetM63
Appendix N OSRP Submission Disposition FormN64
Appendix O OSRP Reviewer's QRG O65
Appendix P NTL 2012 N-06P66
Appendix Q Rescission Control SheetQ68
Appendix R 30 CFR §254 Subpart C to OSPD Manual Crosswalk
Appendix S Triennial Cycle WorksheetS72
Appendix T ICS-214/214a Activity Logs: Unit Log/Individual LogT73
Appendix U Exercise Compliance Evaluation FormU76
Appendix V Response Personnel Training AuditV77
Appendix W TEC Control SheetW78

Appendix X Preparedness Verification WorksheetX80	
Appendix Y Preparedness Verification Job Aid*	
Appendix Z Tier II Supplemental ChecklistsZ88	
Oil Spill Boom (Except Offshore and Fire)Z88	
Spill Response Vessels OnlyZ90	
Wildlife ManagementZ92	
Skimming SystemZ94	
Offshore Boom SystemZ98	
Fire Boom SystemZ100	
Dispersant Application SystemZ102	
Temporary Storage DeviceZ104	
Equipment Not Otherwise CategorizedZ106	
Additional CommentsZ108	
Appendix AA Photo LogAA I I 0	
Appendix BB EVC Control SheetBBIII	
Appendix CC Incident Preparedness Analysis Data Sheet CC113	
Appendix DD IRC Control SheetDD115	
Appendix EE ENF Control SheetEE117	
Appendix FF Non-compliance Record TemplateFF118	

Appendix A: Acronym List

List of Acronyms	
AAR	After Action Report
AAR/IP	After Action Report/Improvement Plan
ACP	Area Contingency Plan
APD	Application for Permit to Drill
ASTM	American Society for Testing and Materials
ВОЕМ	Bureau of Ocean Energy Management
BOEMRE	Bureau of Ocean Energy Management, Regulation and Enforcement
BSEE	Bureau of Safety and Environmental Enforcement
C/E	Controller and Evaluator
CFR	Code of Federal Regulations
СОР	Common Operational Picture
DOCD	Development Operations Coordination Document
DOI	U.S. Department of the Interior
DWH	Deepwater Horizon
EDRC	Effective Daily Recovery Capacity
EED	Environmental Enforcement Division
EEG	Exercise Evaluation Guide
EP	Exploration Plan
EPA	Environmental Protection Agency
ENF	Enforcement
EVC	Equipment Verification Capability
FEMA	Federal Emergency Management Agency
FO	Field Operations
FOIA	Freedom of Information Act
FOSC	Federal On-Scene Coordinator
FOUO	For Official Use Only
FPM	Final Planning Meeting
FWPCA	Federal Water Pollution Control Act
GIUE	Government-Initiated Unannounced Exercise
GOM	Gulf of Mexico
HSEEP	Homeland Security Exercise and Evaluation Program
HSPD	Homeland Security Presidential Directive
HSRO	Hazardous Substance Response Organization

ICP	Incident Command Post
ICS	Incident Command System
IMT	Incident Management Team
INC	Incident of Noncompliance
IPM	Initial Planning Meeting
IRU	Investigations and Review Unit
JSA	Job Safety Analysis
MMS	Minerals Management Service
MPM	Mid-term Planning Meeting
MSEL	Master Scenario Events List
MTR	Marine Transportation–Related
NCP	National Oil and Hazardous Substances Pollution Contingency Plan (usually referred to as the National Contingency Plan)
NEP	National Exercise Program
NEPA	National Environmental Policy Act
NEXS	National Exercise Schedule
NIMS	National Incident Management System
NOSC	National Commission of the BP Deepwater Horizon: Oil Spill and Offshore Drilling
NPREP	National Preparedness for Response Exercise Program
NRC	National Response Center
NRF	National Response Framework
NRS	National Response System
NRT	National Response Team
NSC/HSC	National Security Council/Homeland Security Council
NTL	Notice to Lessees and Operators
0/0	Owner/Operator
OCS	Outer Continental Shelf
OCSLA	Outer Continental Shelf Lands Act
OGA	Other Government agency
OIG	Office of Inspector General
OPA	Oil Pollution Act of 1990
OSC	On-Scene Coordinator
OSFR	Oil Spill Financial Responsibility
OSPD	Oil Spill Preparedness Division
OSRO	Oil Spill Removal Organization

OSRP	Oil Spill Response Plan
PHMSA	Pipeline and Hazardous Materials Safety Administration
PINC	Potential Incident of Noncompliance
POC	Points of Contact
QA/QC	Quality Assurance/Quality Control
QI	Qualified Individual
RP	Responsible Party
RPTA	Response Personnel Training Audit
RRT	Regional Response Team
RS	Regional Supervisor
SME	Subject Matter Expert
SMT/SRMT	Spill Management Team
SW1/SKW1	Spill Response Management Team
SOP	Standard Operating Procedure
SROT	Spill Response Operating Team
TCL	Target Capabilities List
TEC	Training and Exercise Compliance Capability
TIMS	Technical Information Management System
TSD	Temporary Storage Devices
TTX	Tabletop Exercises
UC	Unified Command
USCG	U.S. Coast Guard
UTL	Universal Task List
VOCs	Volatile Organic Compounds
WCD	Worst Case Discharge

Appendix B: Definitions

The following defined terms are those that originated from several sources, including, but not limited to, 30 CFR §254, HSEEP, and NPREP. Some definitions have been updated and modified to incorporate OSPD regulatory activities. Those terms that have updated or modified from their original document have not been substantively changed and are identified with an asterisk.

After-Action Meeting: As soon as possible after completion of the draft After-Action Report (AAR), the lead evaluator, members of the evaluation team, and other members of the exercise planning team should conduct an After-Action Meeting to present, discuss, and refine the draft AAR, and to develop an Improvement Plan (IP). This meeting is a chance to present the AAR to participating entities in order to solicit feedback and make necessary changes. A list of corrective actions should be generated, identifying what will be done to address the recommendations, who (what agency or person) is responsible, and the timeframe for implementation.

After-Action Report/Improvement Plan: The main product of the evaluation and improvement planning process is the AAR/IP. The AAR/IP has two components—an AAR, which captures observations of an exercise and makes recommendations for post-GIUE improvements, and an IP, which identifies specific corrective actions and, if necessary, initiates compliance enforcement. The lead evaluator and the exercise planning team draft the AAR and submit it to meeting participants prior to the After-Action Meeting. The draft AAR is completed first and distributed to meeting participants for review no more than 30 days after the exercise is conducted. The final AAR/IP is an outcome of the After-Action Meeting and should be disseminated to participants no more than 60 days after the exercise is conducted. Even though the AAR and IP are developed through different processes and perform distinct functions, the final AAR and IP should always be printed and distributed jointly as a single AAR/IP following an exercise.

Area: That geographic area for which a separate and distinct ACP has been prepared, as described in the OPA 90. For EPA areas with subarea plans or annexes to the ACP, the EPA Regional Administrator shall decide which subarea plan is to be exercised within the triennial cycle.

Area Committee: Area Committees are those committees comprised of Federal, state and local officials, formed in accordance with section 4202 of the OPA 90, whose task is to prepare an ACP for the area for response to a discharge of oil or hazardous substance.

Area Spill Management Team: The Area Spill Management Team is the group of individuals within the Coast Guard or EPA On-Scene Coordinator organization with responsibility for spill response management within the respective area. The Area Spill Management Team should include state and local personnel whenever possible.

Capabilities-Based Planning: Capabilities-based planning is defined as planning, under uncertainty, to build capabilities suitable for a wide range of threats and hazards while working within an economic framework that necessitates prioritization and choice. Capabilities-based planning is the basis for guidance such as the *National Preparedness Goal*.

Capability: A capability may be delivered with any combination of properly planned, organized, equipped, trained, and exercised personnel to achieve an intended target.

Certification: Certification is the act of confirming that an exercise (1) was completed; (2) was conducted in accordance with the PREP guidelines, meeting all objectives listed; and (3) was evaluated using a mechanism that appraised the effectiveness of the response or contingency plan.

Complex: A complex is a facility regulated under section 311 (j) of the Federal Water Pollution Control Act (33 U.S.C. 1321 [j]) by two or more Federal agencies.

Debrief: A debriefing is a forum for planners, *facilitators*, *controllers*, and *evaluators* to review and provide feedback after the exercise is held. It should be a facilitated discussion that allows each person an opportunity to provide an overview of the functional area they observed and document strengths and areas for improvement. The *exercise planning team* leader or the *exercise program manager* facilitate debriefs, and results are captured for inclusion in the *AAR/IP*. A debriefing is different from a *hot wash*, in that a hot wash is intended for players to provide feedback.

Equipment Deployment Exercise: An equipment deployment exercise is an exercise during which response equipment is deployed to a specific site and operated in its normal operating medium.

Equipment Activation: Equipment activation is the movement, staging, deployment, or operation of response equipment, as determined by the plan holder in consultation with the exercise design team.

Evaluation: One of the five phases of the exercise process, evaluation is the cornerstone of exercises; it documents strengths and opportunities for improvement in an entity's preparedness and is the first step in the improvement process. Under the HSEEP, evaluations are conducted through player observation and the use of Exercise Evaluation Guides (EEGs), which outline exercise performance measures expected from players.

Evaluators: Selected from participating agencies, evaluators are chosen based on their expertise in the functional areas they will observe. Evaluators use EEGs to measure and assess performance, capture unresolved issues, and analyze exercise results. Evaluators passively assess and document players' performance against established emergency plans and exercise evaluation criteria, in accordance with HSEEP standards. Evaluators have a passive role in the exercise and only note the actions/decisions of players without interfering with exercise flow.

Event: Within the MSEL, an event is an expected action that is expected to take place during an exercise.

Exercise Design Team: This team is comprised of Federal, state, and industry representatives who have responsibility for designing an area exercise.

Exercise Evaluation Guide: EEGs are HSEEP documents that support the exercise evaluation process by providing evaluators with consistent standards for observation, analysis, and AAR/IP development. Each EEG is linked to a target capability and provides standard activities, performance measures, and tasks to be evaluated based on the exercise objectives. Additionally, an EEG contains a Capability Narrative section, in which evaluators provide a general chronological narrative of exercise events associated with the capability, and an Evaluator Observations section in which evaluators provide specific strengths and areas of improvement linked to the capability. The consistent guidelines provided in EEGs facilitate creation of AAR/IPs, resulting in actionable IPs that target specific personnel, planning, organization, equipment, and training needs within capabilities.

Final Planning Meeting: The FPM is the final forum for the exercise planning team to review the process and procedures for exercise conduct, final drafts of all exercise materials, and all logistical requirements. During the FPM, there should be no major changes made to either the design or the scope of the exercise, or to any supporting documentation. The FPM ensures all logistical requirements have been arranged, all outstanding issues have been identified and resolved, and all exercise products are ready for printing.

For Official Use Only (FOUO): FOUO is the term used within DOI to identify unclassified information of a sensitive nature, not otherwise categorized by statute or regulation, the unauthorized disclosure of which could adversely impact a person's privacy or welfare, the conduct of Federal programs, or other programs or operations essential to national interest. Information impacting the National Security of the United States and classified Confidential, Secret, or Top Secret under Executive Order 12958, "Classified National Security Information," as amended, or its predecessor or successor orders, is not to be considered FOUO. FOUO is not to be considered classified information. (From http://www.fas.org/sgp/othergov/dhs-sbu.html)

Ground Truth: Ground Truth is a component of exercise documentation comprised of the detailed elements of the scenario that must remain consistent during exercise development and be conducted to ensure that realism is maintained and objectives are met in the unscripted move-countermove exercise environment.

Ground Truth Advisor: In preparedness exercises, the Ground Truth advisor tracks how the moves and countermoves of the spill response operating/management teams and players (e.g., regulatory agency, natural resource trustees, responsible party) change the fabric of the exercise environment, potentially creating additional elements of the Ground Truth, but never detracting from it.

Hazardous Substance: For the purposes of PREP Section 3, the chemicals for which plan holders are required to prepare response plans by the Coast Guard under 33 CFR §154, §155.

Hazardous Substance Response Organization (HSRO): For the purposes of PREP Section 3, HSRO refers to companies involved with hazardous substance response, removal, and remediation. This acronym does not suggest the same classification standards that are required by OSROs.

Homeland Security Exercise and Evaluation Program: HSEEP is a capabilities- and performance—based exercise program that provides standardized policy, doctrine, and terminology for the design, development, conduct, and evaluation of homeland security exercises. HSEEP also provides tools and resources to facilitate the management of self-sustaining homeland security exercise programs.

Hot Wash: A hot wash is a facilitated discussion held immediately following an exercise among exercise players from each functional area. It is designed to capture feedback about any issues, concerns, or proposed improvements players may have about the exercise. The hot wash is an opportunity for players to voice their opinions on the exercise and their own performance. This facilitated meeting allows players to participate in a self-assessment of the exercise play and provides a general assessment of how the entity performed in the exercise. At this time, evaluators can also seek clarification on certain actions and what prompted players to take them. Evaluators should take notes during the hot wash and include these observations in their analysis. The hot wash should last no more than 30 minutes.

Improvement Plan: For each task, the IP lists the corrective actions that will be taken, the responsible party or agency, and the expected completion date. The IP is included at the end of the AAR.

Industry: For the purpose of these guidelines, industry means the vessels, marine transportation–related (MTR) facilities, onshore and certain offshore non-transportation–related facilities, pipelines, and offshore platforms for which response plans for oil spills are required to be submitted by O/Os. The response plan requirements and regulations for these entities are administered by the Coast Guard, EPA, Pipeline and Hazardous Materials Safety Administration, and Bureau of Safety and Environmental Enforcement.

Initial Planning Meeting: The IPM is typically the first step in the planning process and lays the foundation for the exercise. Its purpose is to gather input from the exercise planning team on the scope, design requirements and conditions (such as assumptions and artificialities), objectives, level of participation, and scenario variables (e.g., location, threat/hazard selection), and MSEL. During the IPM, the exercise planning team decides on exercise location, schedule, duration, and other details required to develop exercise documentation. Planning team members should be assigned responsibility for the tasks outlined during the meeting.

Injects: Injects are MSEL entries that controllers must simulate; they include directives, instructions, and decisions. Exercise controllers provide injects to exercise players to drive exercise play toward the achievement of objectives. Injects can be written, oral, televised, and/or transmitted via any means; e.g., fax, phone, email, voice, radio, or sign. Injects can be contextual or contingency. A controller introduces a contextual inject to a player to help build the exercise operating environment. For example, if the exercise is designed to test information-sharing capabilities, an MSEL inject can be developed to direct a controller to select an actor to portray a suspect. The inject could then instruct the controller to prompt another actor to approach a law enforcement officer and inform him/her that this person was behaving suspiciously. A controller verbally introduces a contingency inject to a player if players are not performing the actions needed to sustain exercise play. This ensures that play moves forward, as needed, to adequately test performance of activities. For example, if a simulated secondary device is placed at an incident scene during a terrorism response exercise, but is not discovered, a controller may want to prompt an actor to approach a player to say that he/she witnessed suspicious activity close to the device location. This should prompt the responder's discovery of the device, and result in subsequent execution of the desired notification procedures.

Integrated Timeline: The integrated timeline provides a retrospective timeline of exercise events created during exercise analysis.

Lead Evaluator: The lead evaluator should participate fully as a member of the *exercise planning team*, and should be a senior-level individual familiar with *prevention*, *protection*, *response*, and/or *recovery* issues associated with the exercise; plans, policies, and procedures of the exercising entity; Incident Command and decisionmaking processes of the exercising entity; and interagency and/or interjurisdictional coordination issues relevant to the exercise. The lead evaluator must have the management skills needed to oversee a team of *evaluators* over an extended process, as well as the knowledge and analytical skills to undertake a thorough and accurate *analysis* of all *capabilities* being tested during an exercise.

Lessons Learned: Lessons learned are knowledge and experience (both positive and negative) derived from observations and historical study of actual operations, training, and exercises. Exercise AAR/IPs should identify lessons learned and highlight best practices, and should be submitted to the Department of Homeland Security for inclusion in the lessons learned/best practices Web portal, www.llis.gov, which serves as a national network for generating, validating, and disseminating lessons learned and best practices.

Master Scenario Events List: The MSEL is a chronological timeline of expected actions and scripted events that controllers inject into exercise play to generate or prompt player activity. It ensures necessary events happen so that all objectives are met. Larger, more complex exercises may also employ a Procedural Flow (ProFlow), which differs from the MSEL in that it only contains expected player actions or events. The MSEL links simulation to action, enhances exercise experience for players, and reflects an incident or activity meant to prompt players to action. Each MSEL record contains a designated scenario time, an event synopsis, the name of the controller responsible for delivering the inject and, if applicable, special delivery instructions, the task and objective to be demonstrated, the expected action, the intended player, and a note-taking section.

Master Scenario Events List Meeting: The MSEL Meeting may be held in preparation for more complex, operations-based exercises, specifically to review the scenario timeline and focus on MSEL development.

Mid-Term Planning Meeting: The MPM, an operations-based exercise planning meeting, is used to discuss exercise organization and staffing concepts; scenario and timeline development; and scheduling, logistics, and administrative requirements. It is also a session to review draft documentation; e.g., scenario, ExPlan, C/E Handbook, MSEL. (Note: An MSEL Meeting can be held in conjunction with or separate from the MPM to review the scenario timeline for the exercise.)

National Exercise Schedule: NEXS is a compilation of all national-level, Federal, state, and local exercises. NEXS provides basic information on each planned exercise including the exercise name, location, date, major *participants*, and points of contact. It also serves as a management tool and reference document for *exercise planning* and enables exercise visibility to planners and leadership.

National Incident Management System: The NIMS standard was designed to enhance the ability of the United States to manage domestic incidents by establishing a single, comprehensive system for incident management. It is a system mandated by HSPD-5 that provides a consistent, nationwide approach for Federal, state, local, and tribal governments; the private sector; and nongovernmental organizations to work effectively and efficiently together to prepare for, respond to, and recover from domestic incidents, regardless of cause, size, or complexity.

National Preparedness Goal: The National Preparedness Goal defines the core capabilities necessary to prepare for the specific types of incidents that pose the greatest risk to the security of the Nation. The Goal emphasizes actions aimed at achieving an integrated, layered, and all-of-Nation preparedness approach that optimizes the use of available resources. Specifically, the Goal defines success as: A secure and resilient Nation with the capabilities required across the whole community to prevent, protect against, mitigate, respond to, and recover from the threats and hazards that pose the greatest risk.

National Response System: Under 40 CFR Part 300 (The National Oil and Hazardous Substances Pollution Contingency Plan), the National Response System (NRS) includes the National Response Team, Regional Response Teams, Area Committees, On-Scene Coordinators, and state and local government entities involved with response planning and coordination. The PREP, consistent with OPA 90 objectives, specifically involves the private sector with the NRS in order to ensure effective exercise development, delivery, and coordination.

Objectives: Exercise objectives must be established for every exercise. Well-defined objectives provide a framework for *scenario* development, guide individual organizations' objective development, and inform exercise *evaluation* criteria. Entities should frame exercise objectives with the aim of attaining *capabilities* established as priorities at the Federal, state, and local level, as captured in the entity's *Multi-Year Training and Exercise Plan* and schedule. Objectives should reflect specific capabilities that the exercising entity establishes as priorities, and the *tasks* associated with those capabilities. Objectives should be *simple, measurable, achievable, realistic, and task-oriented* (*SMART*). Planners should limit the number of exercise objectives to enable timely execution and to facilitate design of a realistic scenario.

Observers: Observers do not directly participate in the exercise; rather, they observe selected segments of the exercise as it unfolds while remaining separated from player activities. Observers view the exercise from a designated observation area and are asked to remain within the observation area during the exercise. A dedicated group of exercise controllers should be assigned to manage these groups. In a *discussion-based* exercise, observers may support the development of player responses to the situation during the discussion by delivering messages or citing references.

Observer Briefing: An observer briefing is a pre-exercise overview given by one or more members of the *exercise planning team* to educate *observers* about program background, *scenario*, schedule of *events*, observer limitations, and any other miscellaneous information. (Note: Many times, observers are unfamiliar with public safety procedures and have questions about the activities they see. Designating someone to answer questions, such as a response agency PIO, will prevent observers from asking questions of *players*, *controllers*, or *evaluators*).

Oil Spill Removal Organization (OSRO): An OSRO is an entity that provides response resources. An OSRO includes, but is not limited to, any for-profit or not-for-profit contractor, cooperative, or inhouse response resources established in a geographic area to provide required response resources.

On-Scene Coordinator (OSC): The OSC is the Federal official predesignated by EPA or the USCG prior to an oil spill to coordinate and direct Federal responses under Subpart D of the National Contingency Plan (NCP), or the official designated by the lead agency to coordinate and direct removal actions under Subpart E of the NCP.

Operating Environments: For the purposes of PREP, there are three types of operating environments (33 CFR §154, 33 CFR §155, 40 CFR §112): River and Canals, Great Lakes/Inland, and Ocean (near shore, offshore, and open ocean). If an OSRO operates in all three environments, the OSRO is required to conduct an exercise of the minimum amount of equipment in each of the environments. If the OSRO only operates in two of the environments, it must conduct the exercises in the two environments.

Participants: Participants are the overarching group that includes all *players, controllers, evaluators,* and staff involved in conducting an exercise.

Participant Feedback Form: Participant Feedback Forms are used to obtain information on perceptions of the exercise and how well each participant thought his/her unit performed. This information can provide insight into why events happened the way they did or why some expected actions did not take place. Participant Feedback Forms are distributed before a hot wash and collected at the end, and the evaluation team reviews them in order to capture any useful information. Participant Feedback Forms also serve to solicit general feedback on exercise quality, which can be provided to the exercise planning team to help implement improvements in future exercises because this contributes to several portions of the AAR/IP.

Personal Protective Equipment: Equipment that meets the requirements contained in OSHA Hazardous Waste Regulations 29 CFR §1910.120.

Plan Holder: The plan holder is the owner, operator, or in some cases an affiliated company, submitting a response plan required by Federal regulation that covers one or more facilities (e.g., vessels, MTR facilities, onshore and certain offshore non-transportation-related facilities, pipelines, or offshore facilities).

Planning Meetings: The *exercise planning team* holds planning meetings as forums to *design* and *develop* exercises. The *scope*, type, and complexity of an exercise determines the number of meetings necessary to successfully conduct an exercise. These milestones of the exercise planning process are typically comprised of the *IPM*, the *MPM*, and the *FPM*. Potential additional exercise planning meetings include the *C&O Meeting* and the *MSEL Meeting. Discussion-based* exercises usually convene IPMs and FPMs, whereas *operations-based* exercises may call for an IPM, MPM, FPM, as well as an MSEL Meeting.

Player: Players have an active role in *preventing*, *responding* to, or *recovering* from the risks and hazards presented in the exercise *scenario*, by either discussing (in a discussion-based exercise) or performing (in an *operations-based* exercise) their regular roles and responsibilities. *Players* initiate actions that will respond to and/or mitigate the simulated emergency.

Player Briefing: The player briefing, held immediately prior to an *operations-based* exercise, addresses individual roles and responsibilities, exercise parameters, safety, badges, and any other logistical items. For a *drill* or *FSE*, player briefings typically take place in the *assembly area*.

Preparedness: The preparedness mission is the range of deliberate, critical tasks and activities necessary to build, sustain, and improve the operational capability to prevent, protect against, respond to, and recover from domestic incidents. Preparedness is a continuous process involving efforts at all levels of Government and between Government and private sector and nongovernmental organizations to identify threats, determine vulnerabilities, and identify required resources. It also involves the existence of plans, procedures, policies, training, and equipment necessary at the Federal, state, and local level to maximize the ability to prevent, respond to, and recover from major incidents. The term "readiness" is used interchangeably with preparedness.

Primary Oversight Agency: The primary oversight agency is the agency with regulatory authority over a particular industry. For the purposes of the PREP, the four primary oversight agencies and the industries they regulate are the USCG (vessels, MTR facilities), the EPA (onshore and certain offshore non-transportation-related facilities), the Research and Special Programs Administration (pipelines), and the BSEE (offshore facilities).

Qualified Individual (QI): A QI is the person located in the United States who meets the requirements identified in the respective Federal regulations (USCG, EPA, PHMSA, BSEE), and who is authorized to do the following: (1) Activate and engage in contracting with OSROs; (2) act as a liaison with the On-Scene Coordinator; and (3) obligate funds required to effectuate response activities. The QI will be the individual or a designee identified in the response plan.

Recommendations: Recommendations, based on *root-cause analysis*, are listed in all *AAR/IPs*. Recommendations are the identification of areas for improvement as noted during an exercise.

Root Cause Analysis: Root-Cause Analysis of the integrated timeline focuses on identifying the most basic causal factor for why an expected action did not occur or was not performed as expected.

Safety Controller: The safety controller is responsible for monitoring exercise safety during exercise setup, conduct, and cleanup. All exercise *controllers* assist the safety controller by reporting any safety concerns. The safety controller should not be confused with the safety officer, who is identified by the incident commander during exercise play.

Scenario: A scenario provides the backdrop and storyline that drive an exercise. The first step in designing a scenario is determining the type of threat/hazard (e.g., chemical, explosive, cyber, natural disaster) to be used in an exercise. The hazards selected for an exercise should realistically stress the capabilities an entity is attempting to improve through its exercise programs. A hazard should also be a realistic representation of potential threats faced by the exercising entity. For discussion-based exercises, a scenario provides the backdrop that drives participant discussion. For operations-based exercises, the scenario should provide background information on the incident catalyst of the exercise. For prevention exercises, the scenario should include the Ground Truth.

Scope: Scope is an indicator of the level of Government or private sector participation in exercise play, regardless of *participant* size. Scope levels include local, multilocal, regional (within a state), state, multi-state, Federal, national, international, and private sector.

Self-Certification: Self-certification is the term used to indicate when the plan holder declares that he or she has met the following standards: (1) Completion of the exercise; (2) conducting the exercise in accordance with the PREP guidelines, meeting all objectives listed; and (3) evaluation of the exercise using a mechanism that appraises the effectiveness of the response or contingency plan.

Self-Evaluation: Self-evaluation means that the plan holder is responsible for carefully examining the effectiveness of the plan for response during the exercise. The plan holder may choose the mechanism for conducting this appraisal, as long as it appropriately measures the plan effectiveness. The plan holder is responsible for addressing issues that arise in the exercise that would lead to improvements in the response plan or any aspect of preparedness for spill response. The plan holder is responsible for incorporating necessary changes to the response plan as a result of the exercise.

Seminars: Seminars orient *participants* to authorities, strategies, plans, policies, procedures, protocols, resources, concepts, and/or ideas. Seminars provide a good starting point for entities that are developing or making major changes to their plans and procedures.

Simple, Measurable, Achievable, Realistic, Task-Oriented (SMART): SMART is a set of guidelines for developing viable exercise *objectives*.

Simulation: (1) An electronic simulation is a method for predicting the results of implementing a model over time. (2) Simulation of nonparticipating personnel and agencies is a technique for increasing realism in exercises.

Spill Response Management Team: The spill response management team is the group of personnel identified to staff the appropriate organizational structure to manage spill response implementation in accordance with the response plan.

Subject Matter Expert: SMEs add functional knowledge and expertise in a specific area or in performing a specialized job, task, or skill to the *exercise planning team*. They help to make the *scenario* realistic and plausible, and ensure that entities have the appropriate *capabilities* to respond.

Tabletop Exercise: For the purpose of the PREP, a tabletop exercise is an exercise of the response plan and the spill response management team's response efforts without the actual deployment of response equipment. For the purpose of HSEEP, TTXs are intended to stimulate discussion of various issues regarding a hypothetical situation. They can be used to assess plans, policies, and procedures or to assess types of systems needed to guide the prevention of, response to, or recovery from a defined incident. During a TTX, senior staff, elected or appointed officials, or other key personnel meet in an informal setting to discuss simulated situations. TTXs are typically aimed at facilitating understanding of concepts, identifying strengths and shortfalls, and/or achieving a change in attitude. Participants are encouraged to discuss issues indepth and develop decisions through slow-paced problem solving rather than the rapid, spontaneous decisionmaking that occurs under actual or simulated emergency conditions. TTXs can be breakout (i.e., groups split into functional areas) or plenary; i.e., one large group.

Tasks: Tasks are specific, discrete actions that individuals or groups must complete or discuss during an exercise to successfully carry out an activity. Successful execution of performance measures and tasks, either sequentially or in parallel, is the foundation for activities, which are, in turn, the foundation of capabilities.

Timely: (As used in relation to USCG and EPA Government-initiated unannounced exercise programs.) means the times established in the appropriate response planning regulations issued by the EPA and USCG for providing response resources to a small or average most probable spill.

Unified Command: This entity is a command structure consisting of the On-Scene Coordinator, the State representative, the Responsible Party, and other parties as appropriate. The Unified Command is utilized during a spill response to achieve the coordination necessary to carry out an effective and efficient response.

Verification: Verification is the act of ensuring that an exercise was properly documented and certified. The Coast Guard, EPA, PHMSA, or BSEE shall conduct verification activities as per each agency's own SOP. Verification of the exercise and exercise-related training records may be conducted through normal operations of the regulatory agency, such as inspections, boarding, spot checks, evaluations, audits, or other systems developed to ensure exercises are being conducted and properly documented.

Vessel: For the purpose of the oil spills, a vessel is any vessel required by 33 CFR §155.1015 to submit a response plan. For the purpose of hazardous substance releases, a vessel is any vessel required by 33 CFR §155. 3030 to submit a response plan. A vessel includes unmanned barges.

Workshop: The workshop, a type of *discussion-based* exercise, represents the second tier of exercises in the *building block approach*. Although similar to *seminars*, workshops differ in two important aspects— increased *participant* interaction, and a focus on achieving or building a product; e.g., plans, policies. A workshop is typically used to test new ideas, processes, or procedures; train groups in coordinated activities; and obtain consensus. Workshops often use breakout sessions to explore parts of an issue with smaller groups.



This page intentionally left blank.

ORC Capability: Appendix Reference

Appendix C. Master Review Matrix (MRM) Package:	C16
Appendix C MRM Index	C16
Appendix D MRM Subpart A	D17
Appendix E MRM Subpart B	E23
Appendix F MRM Subpart C	F38
Appendix G MRM Subpart D	G42
Appendix H MRM Continuation	H46
Appendix I OSRP Docket Control Coversheet	148
Appendix J WCD Worksheet	J49
Appendix K Triennial Exercise Worksheet	K50
Appendix L ACP Consistency Evaluation Worksheet	L51
Appendix M POC Verification Worksheet	M63
Appendix N OSRP Submission Disposition Form	N64
Appendix O OSRP Reviewer's QRG	O65
Appendix P NTL No. 2012 N-06	P66
Appendix Q Rescission Control Sheet	Q68

Master Review Matrix Completion Index*	Review Scope: Full Partial Targeted
OSPD Tracking Number:	OSRP Name:
§254.1 Who must submit a spill response plan?	§254.27 What information must be included in the "Dispersant Use Plan" Appendix?
□ P-I □ P-II □ P-III Comments? Y / N A-1	□ P-I □ P-II □ P-III Comments? Y / N B-12
§254.2 When must I submit a response plan?	§254.28 What information must be included in the "In Situ Burning Plan" Appendix?
□ P-I □ P-II □ P-III □ Comments? Y / N A-2	□ P-I □ P-II □ P-III Comments? Y / N B-13
§254.3 May I cover more than one facility in my response plan?	§254.29 What information must be included in the "Training and Drills" Appendix?
□ P-I □ P-II □ P-III □ Comments? Y / N □ A-3, 4	□ P-I □ P-II □ P-III Comments? Y / N B-14
§254.4 May I reference other documents in my response plan?	§254.42 Exercises for response personnel and equipment.
□ P-I □ P-II □ P-III □ Comments? Y / N A-5	□ P-I □ P-II □ P-III Comments? Y / N C-1
§254.5 General response plan requirements.	§254.44 Calculating response equipment effective daily recovery capacity (EDRC).
□ P-I □ P-II □ P-III □ Comments? Y / N □ A-5, 6	□ P-I □ P-II □ P-III □ Comments? Y / N □ C-2
§254.7 How do I submit my response plan to the BSEE?	§254.47 Determining the volume of oil ofyour WCD scenario.
□ P-I □ P-II □ P-III □ Comments? Y / N A-6	□ P-I □ P-II □ P-III □ Comments? Y / N □ C-3, 4
§254.21 How must I format my response plan?	§254.50 Spill response plans for facilities located in State waters seaward of the coastline.
□ P-I □ P-II □ P-III □ Comments? Y / N B-1	□ P-I □ P-II □ P-III Comments? Y / N D-1
§254.22 What information must be included in the "Introduction and Plan Contents" section?	§254.51 Modifying an existing Outer Continental Shelf (OCS) response plan.
□ P-I □ P-II □ P-III □ Comments? Y / N B-2	□ P-I □ P-II □ P-III Comments? Y / N D-1
§254.23 What information must I include in the "Emergency Response Action Plan" section?	§254.52 Following the format for an OCS response plan.
☐ P-I ☐ P-II ☐ P-III ☐ Comments? Y / N ☐ B-3, 4, 5, 6, 7	□ P-I □ P-II □ P-III Comments? Y / N D-1
§254.24 What information must be included in the "Equipment Inventory" Appendix?	§254.53 Submitting a response plan developed under State requirements.
☐ P-I ☐ P-II ☐ P-III ☐ Comments? Y / N ☐ B-8	□ P-I □ P-II □ P-III □ Comments? Y / N □ D-2, 3
§254.25 What information must be included in the "Contractual Agreements" Appendix?	§254.54 Spill prevention for facilities located in State waters seaward of the coastline.
□ P-I □ P-II □ P-III □ Comments? Y / N B-8	□ P-I □ P-II □ P-III Comments? Y / N □ D-4
§254.26 What information must be included in the "WCD Scenario" Appendix?	
□ P-I □ P-II □ P-III Comments? Y / N B-9, 10, 11	□ P-I □ P-II □ P-III Comments? Y / N

*NOTE: This index is for reference purposes only and any citation section not selected here was not reviewed as part of this OSRP Review activity.

		_		
OSPL	OSPD Tracking Number:	OSRP Name:		
	30 CFR §254 Subpart A: General	Notice to Lessees # 2012-N06: Guidance Document and Instructions for Preparing Regional Oil Spill Response Plans	ocument and Instructions for tesponse Plans	Review Completed
.esbouse bjsn?	(a) If you are the owner or operator of an oil handling, storage, or transportation facility, and it is located seaward of the coastline, you must submit a spill response plan to the Bureau of Safety and Environmental Enforcement (BSEE) for approval. Your spill response plan must demonstrate that you can respond quickly and effectively whenever oil is discharged from your facility. Before to 8254,6 for the definitions of "oil".	Page 2, Lines 65-67: During BSEE's review of regional OSRPs, Oil Spill Preparedness Division (OSPD) staff will analyze the content to ensure that you demonstrate the ability to respond quickly and effectively whenever oil is discharged from a covered facility as required by 30 CFR §254. Page 2, Lines 73-76: The goal for this NTL is to clarify the requirements in 30 CFR §254 and ensure national consistency in regional OSRP preparation. This NTL is also designed to encourage you to include in your OSRPs flexible and innovative offshore oil spill response techniques, particularly for a continuous high-rate spill.	I OSRPs, Oil Spill Preparedness ure that you demonstrate the oil is discharged from a covered the requirements in 30 CFR §254 eparation. This NTL is also flexible and innovative offshore oil ous high-rate spill.	P-I P-II P-III
ı Iliqs s tir	"facility." and "coastline" if you have any doubts about whether to submit a plan.	Comments ¹ :		
uqns 18	(b) You must maintain a current response plan for an abandoned facility until you physically remove	Not Specifically Addressed by NTL		☐ P-I ☐ P-II
snm onW	or assituates the justifity of and the regional Supervisor notifies you in writing that a plan is no longer required.	Comments:		
1.422	(c) Owners or operators of offshore pipelines carrying essentially dry gas do not need to submit a	Not Specifically Addressed by NTL		□ P-I □ P-II
30 CFR §2	pian. However, you must submit a plan for a pipeline that carries: (1) Oil, (2) Condensate that has been injected into the pipeline, (3) Gas and naturally occurring condensate	Comments:		
	(d) and (e) Not applicable to plan review			

compliance evaluations do not require a written statement in the comments section once the phased review has been checked complete. However, a negative compliance Footnote 1: As defined by 30 CFR §254.6, 'you' means the owner or operator and in the case of an offshore facility, any person owning or operating such offshore facility. When conducting an OSRP review, the reviewer shall attempt to evaluate if the owner or operator complied with the applicable regulatory requirement. Positive evaluation does require a written comment statement by the OSRP reviewer. This applies to the entire review process as documented within this forms package.

Review Completed	□ P-I	mination.)
Notice to Lessees # 2012-N06: Guidance Document and Instructions for Preparing Regional Oil Spill Response Plans	Not Specifically Addressed by NTL	Comments: (Reviewer shall utilize Worst Case Discharge Verification Worksheet to assist in compliance determination.)
30 CFR §254 Subpart A: General	(a) You must submit, and BSEE must approve, a response plan that covers each facility located	facility. To continue before you may use that facility. To continue operations, you must operate the facility in compliance with the plan. (b) Despite the provisions of paragraph (a) of this section, you may operate your facility after you submit your plan while BSEE reviews it for approved plan, you must certify in writing to the Regional Supervisor that you have the capability to respond, to the maximum extent practicable, to a worst case discharge. The certification must show that you have ensured by contract, or other means approved by the Regional Supervisor, the availability of private personnel and equipment necessary to respond to the discharge. Verification from the organization(s) providing the personnel and equipment must accompany the certification from than 2 years without an approved plan. (c) If you have a plan that BSEE already approved, you are not required to immediately rewrite the plan to comply with this part. However, you must submit the information this regulation requires when submitting your first plan revision (see § 254.30) after the effective date of this rule. The Regional Supervisor may extend this deadline upon request.
		30 CFR §254.2 When must I submit a response plan?

30 CFR §254 Subpart A: General Preparing Regional Oil Spill Response Plans Completed	(a) Your response plan may be for a single lease or facilities. All the leases or facilities in your plan must have the same owner or operator (including affiliates) and must○OSRP Submission Considerations: Page 2, Lines 54-57□ P-II	De located in the same BSEE Region (see definition (In some cases, a plan holder's OSRP may cover multiple affiliated owners/operators. See the Regulatory (In some cases, a plan holder's OSRP may cover multiple affiliated owners/operators. See the Regulatory (In some cases, a plan holder's OSRP may cover multiple affiliated owners/operators. See the Regulatory (In some cases, a plan holder's OSRP may cover multiple affiliated owners/operators. See the Regulatory (In some cases, a plan holder's OSRP may cover multiple affiliated owners/operators. See the Regulatory (In some cases, a plan holder's OSRP may cover multiple affiliated owners/operators. See the Regulatory (In some cases, a plan holder's OSRP may cover multiple affiliated owners/operators. See the Regulatory (In some cases, a plan holder's OSRP may cover multiple affiliated owners/operators.)	(b) Regional Response Plans must address all the elements required for a response plan in Subpart B, Oil Spill Response Plans for Outer Continental Shelf Facilities, or Subpart D, Oil Spill Response□ P-II	Requirements for Facilities Located in State Waters Seaward of the Coastline, as appropriate.	(c) When developing a Regional Response Plan, youPage 5, Lines 198-200□ P-Imay group leases or facilities subject to the approval of the Regional Supervisor for the purposes of:□ P-II	lating response times Comments:	(2) Determining quantities of response equipment Not Specifically Addressed by NTL \Boxed{\text{Determining quantities of response equipment}} \Boxed{\text{Continuous P-I}} \Boxed{\text{P-II}}	Comments:	(3) Conducting oil spill trajectory analyses Not Specifically Addressed by NTL D-II	Comments:
30 CFR §254 Subp	,	be located in the same B. of Regional Response Pla						₽R §254.		

	30 CFR §254 Subpart A: General	Notice to Lessees # 2012-N06: Guidance Document and Instructions for Preparing Regional Oil Spill Response Plans	Review Completed
e bjan?	(4) Determining WCD scenarios	Page 28, Appendix H. Worst Case Discharge Scenarios (30 CFR §254.3(c)(4) and 30 CFR §254.26)	□ P-I □ P-II
ı in my respons		Comments: (Reviewer shall utilize Worst Case Discharge Verification Worksheet to assist in compliance determination.)	mination.)
ytiliset end	(5) Identifying areas of special economic and environmental importance that may be impacted and the strategies for their protection.	Not Specifically Addressed by NTL	□ P-I □ P-II □ P-III
er more than c		Comments:	
.3 May I co	(d) The Regional Supervisor may specify how to address the elements of a Regional Response Plan. The Regional Supervisor also may require that Regional Response Plans contain additional information, if necessary, for compliance with	Page 4, Lines 164-175 Page 5, Lines 202-205 Page 34: Appendix J. Oceanographic and Meteorological Information [30 CFR §254.3(d)]	P-I P-II
30 CEK §524	appropriate laws and regulations.	Comments:	

	30 CFR §254 Subpart A: General	Notice to Lessees # 2012-N06: Guidance Document and Instructions for Preparing Regional Oil Spill Response Plans	Review Completed
254.4 May I reference other ents in my response plan?	You may reference information contained in other readily accessible documents in your response plan. Examples of documents that you may reference are the National Contingency Plan (NCP), Area Contingency Plan (ACP), BSEE, or Bureau of Ocean Energy Management environmental documents, and Oil Spill Removal Organization (OSRO) documents that are readily accessible to the Regional Supervisor. You must ensure that the Regional Supervisor possesses or is provided with copies of all OSRO documents you	Page 2, Lines 69-71: BSEE will evaluate whether you have demonstrated that sufficient measures are in place to ensure that all spill response efforts are efficient, coordinated, and effective as required by the NCP. Page 34: Appendix K. Bibliography (30 CFR §254.4) List each referenced publication showing the title, author(s)/editor(s), publisher, and date of publication. Comments:	□ P-II
-	reference. You should contact the Regional Supervisor if you want to know whether a reference is acceptable.		
nslan	(a) The response plan must provide for response to an oil spill from the facility. You must immediately carry out the provisions of the plan whenever there is a release of oil from the facility.	OSRP Content Considerations: Page 3, <i>Lines</i> 103-121 Page 5, <i>Lines</i> 207-208: Clarify that, when identifying adequate provisions for monitoring the movement of a spill under § 254.23(g)(2), you should use the distance of facilities farthest from shore.	□ P-I □ P-II
al response ents	tou must use carry out the training, equipment testing, and periodic drills described in the plan, and these measures must be sufficient to ensure the safety of the facility and to mitigate or prevent a discharge or a substantial threat of a discharge.	Comments:	
4.5 Gener meriuper	(b) The plan must be consistent with the NCP and the appropriate ACP(s).	Page 4, Lines 141-157	P-I
30 CŁK §52		Comments: (Reviewer shall utilize the ACP Consistency Evaluation Worksheet to assist in compliance determination.)	ination.)

	30 CFR §254 Subpart A: General	Notice to Lessees # 2012-N06: Guidance Document and Instructions for Preparing Regional Oil Spill Response Plans	Review Completed
	(c) Nothing in this part relieves you from taking all appropriate actions necessary to immediately abate the source of a spill and remove any spills of oil.	Page 3, Lines 123-130 Page 4, Lines 178-190 Page 5, Lines 192-196	P-I
		Comments:	
blan requ	(d) In addition to the requirements listed in this part, you must provide any other information the Regional Supervisor requires for compliance with appropriate laws and regulations.	Page 3, Lines 132-139	P-I
30 CEB		Comments:	
\$ 254.6	§ 254.6 Definitions. (Not included here, not applicable to plan review)	an review)	
	30 CFR §254 Subpart A: General	Notice to Lessees # 2012-N06: Guidance Document and Instructions for Preparing Regional Oil Spill Response Plans	Review Completed
e blan to	You must submit the number of copies of your response plan that the appropriate BSEE regional office requires. If you prefer to use improved information technology such as	OSRP Review and Revision Procedures Page 6, Lines 224-238	P-I
30 CFR §254.7 Hospons	Eigectronic filing to submit your plan, ask the Regional Supervisor for further guidance.	Comments:	
\$254.8	May I appeal decisions under this part?	(Not included here, not applicable to plan review)	
\$254.9	Authority for information collection. (Not included	here, not applicable to plan review)	

OSP	OSPD Tracking Number:	OSRP Name:	
	30 CFR §254 Subpart B: Oil Spill Response Plans (OSRPs) for Outer Continental Shelf (OCS) Facilities	Notice to Lessees # 2012-N06: Guidance Document and Instructions for Preparing Regional Oil Spill Response Plans	Review Completed
\$25	§254.20 Purpose. (Not included here, not applicable to plan review)	ble to plan review)	
an?		Page 5: Section 1. OSRP Quick Guide (Optional) Provide a concise set of easy-to-follow instructions that you will adhere to in the event of an oil spill. Instructions should include all immediate actions and notifications that you are required to take or make. Flowcharts, check lists, and tables may be used as you deem appropriate.	P-1
tormat my response pl	if you include a cross-reference table to identify the location of required sections. You may use alternate contents if you can demonstrate to the Regional Supervisor that they provide for equal or greater levels of preparedness.	Comments:	
I 1sum wo	(b) Your plan must include:(1) Introduction and plan contents(2) Emergency response action plan(3) Appendices	Page 5: Section 2. Table of Contents	P-I P-II P-III
30 CFR §254.21 H		Comments:	

3 Re	30 CFR §254 Subpart B: Oil Spill Response Plans (OSRPs) for Outer Continental Shelf (OCS) Facilities	Notice to Lessees # 2012-N06: Guidance Document and Instructions for Preparing Regional Oil Spill Response Plans	Review Completed
nsl9 bn	The "Introduction and Plan Contents" section must provide: (a) Identification of the facility that the	Page 9: Section 3. Introduction (30 CFR §254.22) Page 19: Appendix A. Facility Information [30 CFR §254.22(a) and 30 CFR §254.23(e)]	□ P-I □ P-II □ P-III
ntroduction a		Comments:	
ıl" əht ni t	(b) A table of contents.	Page 5: Section 2. Preface [30 CFR §254.22(b)]	□ P-I □ P-II
t be includec s. section?		Comments:	
	(c) A record of changes made to the plan	Page 5: Section 2. Preface [30 CFR §254.22(b)]	P.I P.II
smrofni tsdV		Comments:	
V 22.₽∂	(d) A cross-reference table, if needed, because you are using an alternate format	Page 5: Section 2. Preface [30 CFR §254.22(b)]	☐ P-I ☐ P-II
30 CŁK §53	Jor your plans.	Comments:	

r Review Completed	P-I		P-I		□ P-I □ P-II	
Notice to Lessees # 2012-N06: Guidance Document and Instructions for Preparing Regional Oil Spill Response Plans	Page 10: Section 4. Organization (30 CFR §254.23(a)-(c))	Comments:	Page 10: Section 4. Organization (30 CFR §254.23(a)-(c))	Comments:	Page 10: Section 4. Organization (30 CFR §254.23(a)-(c))	Comments:
30 CFR §254 Subpart B: Oil Spill Response Plans (OSRPs) for Outer Continental Shelf (OCS) Facilities	The "Emergency Response Action Plan" section is the core of the response plan. Put information in easy-to-use formats such as flow charts or tables where appropriate.	section?	"nsIq	on a 24-nour basis. The team must include a trained spill response coordinator and alternate(s) who have the responsibility and authority to direct and coordinate response operations on your behalf. You must describe the team's organizational structure as well as the responsibilities and authorities of each position on the spill management team.	"Еше	trained and available on a 24-nour basis to deploy and operate spill response equipment. They must be able to respond within a reasonable minimum specified time. You must include the number and types of personnel available from each identified labor source.

	30 CFR §254 Subpart B: Oil Spill Response Plans (OSRPs) for Outer Continental Shelf (OCS) Facilities	Notice to Lessees # 2012-N06: Guidance Document and Instructions for Com Preparing Regional Oil Spill Response Plans	Review Completed
(d) A plan operations primary an systems av	(d) A planned location for a spill response operations center and provisions for primary and alternate communications systems available for use in coordinating	Page 11: Section 5. Spill Response Operations Center and Communications [30 CFR □ P- §254.23(d)] □ P-	P-I P-II P-III
and directing spi You must provide the response ope must provide any primary and secc that will be used.	and directing spill response operations. You must provide telephone numbers for the response operations center. You also must provide any facsimile numbers and primary and secondary radio frequencies that will be used.	Comments:	
(e) A listir characteri	(e) A listing of the types and characteristics of the oil handled, stored,	Page 19: Appendix A. Facility Information [30 CFR §254.22(a) and 30 CFR §254.23(e)] \Box P- \Box P-	□ P-I □ P-II
	מן מוויס סט נפת מני מנפ למכוונים.	Comments:	
(f) Proced	(f) Procedures for the early detection of a spill.	Page 11: Section 6. Spill Detection and Source Identification and Control [30 CFR □ P- §254.23(f) and (g)] □ P-	P-I P-II
		Comments:	

3 R	30 CFR §254 Subpart B: Oil Spill Response Plans (OSRPs) for Outer Continental Shelf (OCS) Facilities	Notice to Lessees # 2012-N06: Guidance Document and Instructions for Preparing Regional Oil Spill Response Plans	Review Completed
	(g) Identification of procedures you will follow in the event of a spill or a substantial threat of a spill. The procedures should show appropriate	Page 12: Section 7. QI, SMT, SROT, and OSRO Notifications [30 CFR §254.23(g)(1)]	□ P-I □ P-II □ P-III
ê	response levels for differing spill sizes including those resulting from a fire or explosion. These will include, as appropriate:	Comments:	
	(1) Your procedures for spill notification. The plan must provide for the use of the oil spill reporting forms included in the Area Contingency Plan (ACP) or an equivalent	Page 12: Section 8. External Notifications [30 CFR §254.23(g)(1)] Page 27: Appendix G. ICS Compliant Notification and Reporting [30 CFR §254.23(g)(1)]	☐ P-I ☐ P-II ☐ P-III
		Comments:	
		Page 12: Section 7. QI, SMT, SROT, and OSRO Notifications [30 CFR §254.23(g)(1)]	□ P-I □ P-II
54.23 What inform Aesponcy Response	postion, corporate data esseptione number (including facsimile number if applicable): (A) The QI (B) The spill response coordinator and alternate(s) (C) Other spill response management team members	Comments:	
	(ii) You must also provide names, telephone numbers, and addresses for the following:	Page 13: Section 9. Available Technical Expertise [30 CFR §254.23(g)(1)(ii)(B)]	P-I P-II
	(B) Federal, State, and local regulatory agencies that must be consulted to obtain site-specific environmental information (C) Federal, State, and local regulatory agencies that must be notified when an oil spill occurs	Comments:	

30 Re Co	30 CFR §254 Subpart B: Oil Spill Response Plans (OSRPs) for Outer Continental Shelf (OCS) Facilities	Notice to Lessees # 2012-N06: Guidance Document and Instructions for Preparing Regional Oil Spill Response Plans	Review Completed
		Page 13: Section 11. Spill Assessment [30 CFR §254.23(g)(2)]	P-I
	(2) Your methods to monitor and predict spill movement;	Comments:	
	(3) Your methods to identify and prioritize the beaches, waterfowl, other marine and shoreline resources, and areas of special economic and environmental importance	Page 13: Section 10. Strategic Response Planning [30 CFR §254.23(g)(3)] Page 14: Section 12. Resource Identification and Prioritization for Protection [30 CFR §254.23(g)(3)]	□ P-I □ P-II □ P-III
formation must nse Action Plar		Comments:	
	(4) Your methods to protect beaches, waterfowl, other marine and shoreline resources, and areas of special economic or environmental importance	Page 14: Section 13. Resource Protection Methods [30 CFR §254.23(g)(4)]	P-I
		Comments:	
	(5) Your methods to ensure that containment and recovery equipment as well as the response personnel are mobilized and deployed at the spill site	Page 14: Section 14. Mobilization and Deployment Methods [30 CFR §254.23(g)(5)] Page 32: Appendix I. Subsea Containment Information (30 CFR §254.23(g) and 30 CFR §254.24)	□ P-I □ P-II □ P-III
		Comments:	

3 Re C	30 CFR §254 Subpart B: Oil Spill Response Plans (OSRPs) for Outer Continental Shelf (OCS) Facilities	Notice to Lessees # 2012-N06: Guidance Document and Instructions for Preparing Regional Oil Spill Response Plans	Review Completed
uoi	(6) Your methods to ensure that devices for the storage of recovered oil are	Page 15: Section 16. Oil and Oiled Debris Disposal Procedures [30 CFR §254.23(g)(6) and (g)(8)] $\hfill\Box$	□ P-I □ P-II
y Response Act	sufficient to allow containment und recovery operations to continue without interruption	Comments:	
"Emergenc <u>.</u>	(7) Your procedures to remove oil and oiled debris from shallow waters and along shorelines and for rehabilitating waterfowl that become oiled	Page 15: Section 15. Oil and Oiled Debris Removal Procedures [30 CFR §254.23(g)(5)] and (g)(7)] Page 15: Section 17. Wildlife Rescue and Rehabilitation Procedures [30 CFR §254.23(g)(7)]	P-I P-II P-III
		Comments:	
ni I teum ı 92 "nsIA	(8) Your procedures to store, transfer, and dispose of recovered oil and oil-contaminated materials and to ensure that all disposal is in accordance with	Page 15: Section 16. Oil and Oiled Debris Disposal Procedures [30 CFR §254.23(g)(6) and (g)(8)]	☐ P-I ☐ P-II ☐ P-III
nat information	Federal, State, and local requirements	Comments:	
Z54.23 W	(9) Your methods to implement a dispersant use plan and an in situ burning plan	Page 16: Section 18. Dispersant Use Plan (30 CFR §254.23(g)(9) and §254.27) Page 17: Section 19. <i>In Situ</i> Burning Plan (30 CFR §254.23(g)(9) and 30 CFR §254.28) Page 17: Section 20. Other Strategies [30 CFR §254.23(g)]	□ P-I □ P-II □ P-III
30 CŁK §		Comments:	

Review Completed	P-1		P-I	
Notice to Lessees # 2012-N06: Guidance Document and Instructions for Preparing Regional Oil Spill Response Plans	Page 27: Appendix E. Response Equipment (30 CFR §254.24) Page 27: Appendix F. Support Services and Supplies (30 CFR §254.24)	Comments:	Page 25: Appendix D. Contractual Agreements (30 CFR §254.25)	Comments:
30 CFR §254 Subpart B: Oil Spill Response Plans (OSRPs) for Outer Continental Shelf (OCS) Facilities	Your "Equipment Inventory Appendix" must include: (a) An inventory of spill response materials and sumples services		Your "Contractual agreements" appendix must furnish proof of any contracts or membership agreements with OSROs, cooperatives, spill response	3, 13 6 12 6 6 6 12 12 6 7
30 Res Cor		30 CFR §254.24 What information r included in the "Equipment Inven Appendix?		30 GFR §254.25 What information of missertinoo" and ni babulani bd bartadd "straens of sign of

Review Completed	DP-II DP-III	□ P-I	P-I P-II
Notice to Lessees # 2012-N06: Guidance Document and Instructions for Preparing Regional Oil Spill Response Plans	Page 1-2, Lines 38-49: BSEE encourages you to specifically describe your planned response strategy for each WCD scenario included in your regional OSRP. Page 28: Appendix H. WCD Scenarios (30 CFR §254.3(c)(4) and 30 §254.26) Comments: (Reviewer shall utilize Worst Case Discharge Verification Worksheet to assist in compliance determination.)	Page 28: Appendix H. WCD Scenarios (30 CFR §254.3(c)(4) and 30 §254.26) Comments:	Page 2, Lines 49-51: The response strategy should also consider the potential for use of surface and subsea dispersants, in situ burning, mechanical recovery, wildlife protection, rescue and rehabilitation strategies and real-time response capability.
30 CFR §254 Subpart B: Oil Spill Response Plans (OSRPs) for Outer Continental Shelf (OCS) Facilities	The discussion of your WCD scenario must include all of the following elements: (a) The volume of your WCD scenario determined using the criteria in §254.47. Provide any assumptions made and the supporting calculations used to determine this volume.	(b) An appropriate trajectory analysis specific to the area in which the facility is located. The analysis must identify onshore and offshore areas that a discharge potentially could affect. The trajectory analysis chosen must reflect the maximum distance from the facility that oil could move in a time period that it reasonably could be expected to persist in the environment.	(c) A list of the resources of special economic or environmental importance that potentially could be impacted in the
3(Re Cα		30 CFR §254.26 What informati	

Review Completed		□ P-I □ P-II
Notice to Lessees # 2012-N06: Guidance Document and Instructions for Preparing Regional Oil Spill Response Plans	Comments:	Page 2, Lines 81-83: Clarify that BSEE will evaluate the description of the OSRP WCD scenario response strategy by carefully weighing all factors addressed in §254.26 to determine if the strategy is sufficient to contain and recover the discharge to the maximum extent practicable. Page 2, Lines 83-89: These factors include the total effective daily recovery capacity (EDRC) as calculated in accordance with §254.44(a) and the suitability of equipment within the limits of current technology as required in §254.46(e). BSEE review of OSRPs is necessarily informed by information obtained during the Deepwater Horizon oil spill response, during which the total EDRC calculated for all equipment listed in the OSRP overestimated the amount of oil that could be removed from the water. Page 3, Lines 90-95: BSEE review of OSRPs is not limited to assessing whether the calculated EDRC for the listed mechanical equipment equals the WCD volume. A fully developed response strategy includes a list of all dedicated recovery equipment and the operating characteristics of the systems associated with each skimmer. The plan should demonstrate the ability to contain and recover the WCD to the maximum extent practicable based on the descriptions of the response equipment and other available response elements functioning together. Page 31: Appendix H. WCD Scenarios (30 CFR §254.3(c)(4) and 30 CFR §254.26)
30 CFR §254 Subpart B: Oil Spill Response Plans (OSRPs) for Outer Continental Shelf (OCS) Facilities	areas identified by your trajectory analysis. The strategies that you will use for their protection must also be stated. At a minimum, this list must include those resources of special economic and environmental importance, if any, specified in the appropriate ACP(s).	(d) A discussion of your response to your WCD scenario in adverse weather conditions. This discussion must include: (1) A description of the response equipment that will be used to contain and recover the discharge to the maximum extent practicable. This description must include the types, location(s) and owner, quantity, and capabilities of the equipment. You also must include the effective daily recovery capacities, where applicable. You must capacities using the methods described in §254.44. For operations at a drilling or production facility, your scenario must show how you will cope with the initial spill volume upon arrival at the scene and then support operations for a blowout lasting 30 days.
		30 CFR §254.26 What information must be in the

Review	P-I
Notice to Lessees # 2012-N06: Guidance Document and Instructions for Preparing Regional Oil Spill Response Plans Comments:	Page 32: Appendix H. WCD Scenarios (30 CFR §254.3(c)(4) and 30 CFR §254.26) Comments:
Response Plans (OSRPs) for Outer Continental Shelf (OCS) Facilities (2) A description of the personnel, materials, and support vessels that would be necessary to ensure that the identified response equipment is deployed and operated promptly and effectively. Your description must include the location and owner of these resources as well as the quantities and types (if applicable). (3) A description of your oil storage, transfer, and disposal equipment. Your description must include the types, location and owner, quantity, and capacities of the equipment.	(4) An estimation of the individual times needed for: (i) Procurement of the identified containment, recovery, and storage equipment transportation vessel(s) (ii) Procurement of equipment transportation vessel(s) (iii) Procurement of equipment transportation vessel(s) (iv) Equipment loadout [transfer of equipment to transportation vessel(s)]; (v) Travel to the deployment site (including any time required for travel from an equipment storage area) (vi) Equipment deployment

30 CFR §254 Subpart B: Oil Spill Response Plans (OSRPs) for Outer Continental Shelf (OCS) Facilities	Notice to Lessees # 2012-N06: Guidance Document and Instructions for Preparing Regional Oil Spill Response Plans	Review Completed
 (e) In preparing the discussion required by paragraph (d) of this section, you must: (1) Ensure that the response equipment, materials, support vessels, and strategies listed are suitable within the limits of current technology for the range of environmental conditions 	Page 3, Lines 95-101: BSEE encourages the use of new technology and response systems that will increase the effectiveness of mechanical recovery tactics. OSRPs should be prepared by first developing a strategy that would respond to the WCD to the maximum extent practicable, then identifying the resources that would be required to implement the strategy, and finally identifying equipment (including mechanical recovery equipment) and logistics that would meet those resource requirements. Page 32: Appendix H. WCD Scenarios (30 CFR §254.3(c)(4) and 30 CFR §254.26)	P-1 P-11 P-111
anticipated at your facility.	Comments:	
(2) Use standardized, defined terms to describe the range of environmental conditions anticipated and the		
Examples of acceptable terms include those defined in American Society for Testing of Materials (ASTM) publication		
F625-94, Standard Practice for Describing Environmental Conditions Relevant to Spill Control Systems for Use		
on Water, and ASTM F818-93, Standard Definitions Relating to Spill Response Barriers.		

Review Completed	
Notice to Lessees # 2012-N06: Guidance Document and Instructions for Preparing Regional Oil Spill Response Plans	Page 16: Section 18. Dispersant Use Plan (30 CFR §254.23(g)(9) and §254.27) The following are examples of what you should include in your dispersant use plan: i. The dispersants listed in your inventory that are specifically for subsea use. ii. A discussion of your assumptions on dispersant effectiveness over time. iii. A discussion of your assumptions on dispersant effectiveness over time. iii. A discussion of any preapproval process for product use. Include copies of the applicable up-to-date Regional Response Team (RRT) documents for the approval process. v. If applicable, describe your understanding and applicability of guidance from the National Response Team (NRT) or appropriate RRT on the use of subsea dispersants, including the process for approval, and any required monitoring protocols to be implemented concurrently with subsea dispersant application. Include information about the use of subsea and vessel dispersant application as a method to reduce exposure to volatile organic chemicals (VOCs) and allow vertical access during well control and containment activities. Comments:
30 CFR §254 Subpart B: Oil Spill Response Plans (OSRPs) for Outer Continental Shelf (OCS) Facilities	Your dispersant use plan must be consistent with the National Contingency Plan Product Schedule and other provisions of the National Contingency Plan (NCP) and the appropriate ACP(s). The plan must include: (a) An inventory and a location of the dispersants and other chemical or biological products that you might use on the oils handled, stored, or transported at the facility (b) A summary of toxicity data for these products (c) A description and location of any application equipment required as well as an estimate of the time to commence application after approval is obtained (d) A discussion of the application procedures (e) A discussion of the conditions under which the product use may be requested (f) An outline of the procedures to be followed in obtaining approval for product use.
,, ,,	30 CFR §254.27 What information must be included in the "Dispersant Use Plan" Appendix?

s for Review Completed	th any n your
Notice to Lessees # 2012-N06: Guidance Document and Instructions for Preparing Regional Oil Spill Response Plans	Page 17, <i>In-Situ</i> Burning Plan (30 CFR 254.23(g)(9) and 30 CFR 254.28) Provide your <i>in-situ</i> burning plan. Ensure that your <i>in-situ</i> burning plan is consistent with any guidance from the NCP and the appropriate ACP(s). Include the following information in your <i>in-situ</i> burning plan: **In-situ burning plan: **In-Situ burn equipment - A description of the <i>in-situ</i> burn equipment, including its availability, location, and owner. BSEE encourages you to describe the operational service life of this burn equipment. BSEE also encourages you to discuss procedures for maintaining <i>in-situ</i> burn equipment BSEE also encourages you to discuss procedures for maintaining <i>in-situ</i> burn equipment BSEE also encourages you to discuss procedures for maintaining <i>in-situ</i> burn equipment BSEE also encourages you to discussion of your <i>in-situ</i> burning procedures - A discussion of your <i>in-situ</i> burning procedures - A discussion of environmental effects of an <i>in-situ</i> burn. **C. Environmental Effects - A discussion of the circumstances in which <i>in-situ</i> burn. **E. Conditions for Use - A discussion of the circumstances in which <i>in-situ</i> burning may be appropriate. **E. Decision Processes - Your guidelines for making the decision to ignite. **E. Decision Processes - Your guidelines for making the decision to ignite. **E. Decision Processes and copies of the applicable up-to-date RRT documents that you will use in the approval process. **Comments:
	tent VCP d d d d tu
30 CFR §254 Subpart B: Oil Spill Response Plans (OSRPs) for Outer Continental Shelf (OCS) Facilities	The in situ burning plan must be consistent with any guidelines authorized by the NCP and the appropriate ACP(S). The in situ burning plan must include: (a) A description of the in situ burning aquipment including its availability, location, and owner (b) A discussion of the in situ burning procedures, including provisions for ignition of an oil spill (c) A discussion of environmental effects of an in situ burn (d) Your guidelines for well control and safety of personnel and property (e) A discussion of the circumstances in which in situ burning may be appropriate (f) Your guidelines for making the decision to ignite (g) An outline of the procedures to be followed to obtain approval for an in situ burn
	30 CFR §254.28 What information must be included in the " <i>In Situ</i> Burning Plan" Appendix?

OSPD	OSPD Tracking Number:		OSRP Name:	
30 CF	30 CFR §254 Subpart C: Related Requirements for Outer Continental Shelf (OCS) Facilities	Notice to Less for	Notice to Lessees # 2012-N06: Guidance Document and Instructions for Preparing Regional Oil Spill Response Plans	Review Completed
\$254.4	§254.40 Records. (Not included here, not applicable to plan review)	ı review)		
\$254.4	§254.41 Training your response personnel. (Not included here, not applicable to plan review)	nere, not applicab	ole to plan review)	
əsuc	(a) You must conduct an exercise of your entire response plan at least once every 3 years (triennial	Not Specifically.	Not Specifically Addressed by NTL	□ P-I
cises for respo	exercise). Too may sausly this requirement by conducting separate exercises for individual parts of the plan over the 3-year period; you do not have to conduct an exercise of your entire response plan at one time.	Comments: (Revie	Comments: (Reviewer shall utilize Triennial Exercise Cycle Compliance Worksheet to assist in compliance determination.)	determination.)
	(b) All records of spill response exercises must be maintained for the complete 3-year exercise cycle.	Not Specifically.	Not Specifically Addressed by NTL	□ P-I
	1	Comments:		

30 CFR	30 CFR §254 Subpart C: Related Requirements for Outer Continental Shelf (OCS) Facilities	Notice to Lessees # 2012-N06: Guidance Document and Instructions for Preparing Regional Oil Spill Response Plans	Review Completed
\$254.43	Maintenance and periodic inspection of response	§254.43 Maintenance and periodic inspection of response equipment. (Not included here, not applicable to plan review)	
e Sity	(a) You are required by §254.26(d)(1) to calculate the effective daily recovery capacity of the response	Not Specifically Addressed by NTL	□ P-I
30 CFR §254.44 Calculating response equipment effective daily recovery capac	equipment themusical in your response plan that would be used to contain and recover your worst case discharge (WCD). You must calculate the EDRC of the equipment by multiplying the manufacturer's rated throughput capacity over a 24-hour period by 20 percent. This 20 percent efficiency factor takes into account the limitations of the recovery operations due to available daylight, sea state, temperature, viscosity, and emulsification of the oil being recovered. You must use this calculated rate to determine if you have sufficient recovery capacity to respond to your WCD scenario. (b) If you want to use a different efficiency factor for specific oil recovery devices, you must submit evidence to substantiate that efficiency factor. Adequate evidence includes verified performance data measured during actual spills or test data gathered according to the provisions of §2554.45(b) and (c).	Comments:	
\$254.45	Verifying the capabilities of your response equipm	§254.45 Verifying the capabilities of your response equipment. (Not included here, not applicable to plan review)	
\$254.46	§254.46 Whom do I notify if an oil spill occurs? (Not included here, not applicable to plan review)	ed here, not applicable to plan review)	

Review Completed	□ P-I □ P-II	mination.)
Notice to Lessees # 2012-N06: Guidance Document and Instructions for Preparing Regional Oil Spill Response Plans	Not Specifically Addressed by NTL	Comments: (Reviewer shall utilize Worst Case Discharge Verification Worksheet to assist in compliance determination.)
30 CFR §254 Subpart C: Related Requirements for Outer Continental Shelf (OCS) Facilities	You must calculate the volume of oil of your WCD scenario as follows:	 (a) For an oil production platform facility, the size of your WCD scenario is the sum of the following: (1) The maximum capacity of all oil storage tanks and flow lines on the facility. Flow line volume may be estimated. (2) The volume of oil calculated to leak from a break in any pipelines connected to the facility considering shutdown time, the effect of hydrostatic pressure, gravity, frictional wall forces and other factors. (3) The daily production volume from an uncontrolled blowout of the highest capacity well associated with the facility. In determining the daily discharge rate, you must consider reservoir characteristics, casing/production tubing sizes, and historical production and reservoir pressure data. As required by §254.26(d)(1), your scenario must discuss how to respond to this well flowing for 30 days. (b) For exploratory or development drilling operations, the size of your WCD scenario is the daily volume possible from an uncontrolled blowout. In determining the daily discharge rate, you must consider any known reservoir characteristics are unknown, you must consider the characteristics of an explanation for the selection of the reservoir(s) used. As required by §254.26(d)(1), your scenario must discuss how to respond to this well flowing for 30 days.
30 CF for		30 CFR §254.47 Determining the volume of oil of your WCD scenario

Review Completed	☐ P-I ☐ P-II	mination.)
Notice to Lessees # 2012-N06: Guidance Document and Instructions for Preparing Regional Oil Spill Response Plans	Not Specifically Addressed by NTL	Comments: (Reviewer shall utilize Worst Case Discharge Verification Worksheet to assist in compliance determination.)
30 CFR §254 Subpart C: Related Requirements for Outer Continental Shelf (OCS) Facilities	(c) For a pipeline facility, the size of your WCD scenario is the volume possible from a pipeline	(1) Add the pipeline system leak detection time to the shutdown response time. (2) Multiply the time calculated in paragraph (c)(1) of this section by the highest measured oil flow rate over the preceding 12-month period. For new pipelines, you should use the predicted oil flow rate in the calculation. (3) Add to the volume calculated in paragraph (c)(2) of this section the total volume of oil that would leak from the pipeline after it is shut in. (a) Add to the volume by taking into account the effects of hydrostatic pressure, gravity, frictional wall forces, length of pipeline segment, tie-ins with other pipelines, and other factors. (d) If your facility which stores, handles, transfers, processes, or transports oil does not fall into the categories listed in paragraph (a), (b), or (c) of this section, contact the Regional Supervisor for instructions on the calculation of the volume of your WCD scenario.

OSPD Tracking Number:	ng Number:		OSRP Name:	
30 CFR §2. Requireme Wate	30 CFR §254 Subpart D: Oil Spill Response Requirements for Facilities Located in State Waters Seaward of the Coastline	Notice to Lessees Pre	Notice to Lessees # 2012-N06: Guidance Document and Instructions for Preparing Regional Oil Spill Response Plans	Review Completed
or State	0/0s of facilities located in State Waters seaward of the coastline must submit a	Not Specifically Addressed by NTL	ressed by NTL	□ P-I □ P-II
30 CFR §254.50 S response plans fo facilities located in a Waters seaward of	spin response plan to the bureau of supery and Environmental Enforcement (BSEE) for approval. You may choose one of three methods to comply with this requirement. The three methods are described in §254.51, §254.52, and §254.53.	Comments:		
inental	You may modify an existing response plan covering a lease or facility on the OCS to include a lease or facility in State Waters located seaward of the coastline. Since	OSRP Submission Considerations <i>Page</i> choose the option to modify an existing r offshore waters seaward of the coastline.	OSRP Submission Considerations <i>Page 2 Paragraph 2</i> : You are encouraged to choose the option to modify an existing regional OSRP and include facilities in State offshore waters seaward of the coastline.	□ P-I □ P-II
30 CFR §254.51 Mod existing Outer Cont Shelf (OCS) respons	this plan would cover more than one lease or facility, it would be considered a Regional Response Plan. You should refer to §254.3 and contact the appropriate regional BSEE office if you have any questions on how to prepare this Regional Response Plan.	Comments:		
rmat	You may develop a response plan following the requirements for plans for	Not Specifically Addressed by NTL	ressed by NTL	□ P-I
30 CFR §254 Following the fo for an UCS response pla	part.	Comments:		

Review Completed	□ P-1 □ P-11	(tion.)	□ P-I □ P-II		□ P-I □ P-II		□ P-I	
Notice to Lessees # 2012-N06: Guidance Document and Instructions for Preparing Regional Oil Spill Response Plans	Not Specifically Addressed by NTL	Comments: (Reviewer shall utilize ACP Consistency Evaluation Worksheet to assist in compliance determination.)	Not Specifically Addressed by NTL	Comments:	Not Specifically Addressed by NTL	Comments:	Not Specifically Addressed by NTL	Comments:
30 CFR §254 Subpart D: Oil Spill Response Requirements for Facilities Located in State Waters Seaward of the Coastline		The plan must contain all the elements the State and OPA require and must: (1) Be consistent with the requirements of the National Contingency Plan and appropriate Area Contingency Plan (2).	(2) Identify a qualified individual and require immediate communication between that person		(3) Identify any private personnel and equipment necessary to remove, to the maximum extent	Spructures, a worst case discring ge as defined in \$254.47. The plan must provide proof of contractual services or other evidence of a contractual agreement with any oil spill response organizations or spill management team members who are not employees of the owner or operator.		the safety of the facility and the mitigation or prevention of a discharge or the substantial threat of a discharge.

30 Re	30 CFR §254 Subpart D: Oil Spill Response Requirements for Facilities Located in State Waters Seaward of the Coastline	Notice to Lessees # 2012-N06: Guidance Document and Instructions for Preparing Regional Oil Spill Response Plans	Review Completed
	(5) Describe the procedures you will use to periodically update and resubmit the plan for	Not Specifically Addressed by NTL	□ P-I
	approvated each significant change.	Comments:	
a	(b) Your plan developed under State requirements also must include the following information:	Not Specifically Addressed by NTL	□ P-I
er Stat	(1) A list of the facilities and leases the plan covers and a map showing their location	Comments:	
pun pa	(2) A list of the types of oil handled, stored, or transported at the facility	Not Specifically Addressed by NTL	□ P-I
velope		Comments:	
	(3) Name and address of the State agency to whom the plan was submitted	Not Specifically Addressed by NTL	□ P-I
		Comments:	
g a resp require	(4) Date the plan was submitted to the State	Not Specifically Addressed by NTL	□ P-I
		Comments:	
ıqns s	(5) If the plan received formal approval, the name of the approving organization, the date of	Not Specifically Addressed by NTL	□ P·I
§524.5	approvai, and a copy of the state agency s approvai letter if one was issued	Comments:	
30 CFR	(6) Identification of any regulations or standards used in preparing the plan	Not Specifically Addressed by NTL	P-1
E		Comments:	

30 CFR §254 Subpart D: Oil Spill Response Requirements for Facilities Located in State Waters Seaward of the Coastline
You may reference information contained in state Waters You may reference information contained in state Waters (30 CFR §254.54) Response plan. Examples of documents that you If your OSRP covers facilities in State Waters:
may reference are the National Contingency Plan (NCP), Area Contingency Plan (ACP), BSEE, a. Describe the steps you are taking to prevent oil spills or to mitigate the substantial threat of Such a discharge.
environmental documents, and Oil Spill Bemoval Organization (OSRO) documents that apply are readily accessible to the Regional Supervisor. You must ensure that the Regional
Supervisor possesses or is provided with copies c. Describe the industry safety and pollution prevention standards the facilities meet.
of all USKU documents you reference. You should contact the Regional Supervisor if you want to know whether a reference is acceptable.

OSPD	OSPD Tracking Number:		OSRP Name:	
	30 CFR §254	Notice to Lessees No. 2012-N06: G Regional	Notice to Lessees No. 2012-N06: Guidance Document and Instructions for Preparing Regional Oil Spill Response Plans	Review Completed
f, Box 1	Applicable 30 CFR §254 Cite:	Applicable NTL Section:		P-I
Additional Comment Page		Comments:		
2 xo	Applicable 30 CFR §254 Cite:	Applicable NTL Section:		P-1 P-11 P-111
Additional Comment Page 1, B		Comments		

P-1 P-11		P-1 P-11 P-111	
Applicable NTL Section:		Applicable NTL Section:	
Applicable	Comments:	Applicable	Comments:
Applicable 30 CFR §254 Cite:		Applicable 30 CFR §254 Cite:	
	Additional Comment Page 2, B	ħ	Additional Comment Page 2, Box

OIL SPILL R	ESPON	SE PLAN	I: D(OCKE'	T CON	TRO	L COV	ER S	HEET		
Docket #:		OSRP Name:								Page:	
☐ WCD Certification? Date Accepted:		Date Expir	es:		30(a)						
Initial OSRP Approval Date:	OSPD Track	ting No.:			Grid:						
OSRP Revision Complian	ce Block	OSPD T	rackin	ıg #:				•		•	
30(a) Review Requirement		30(b) Revisio			OSPI		ed Revisio		Referenc		
□ 30(a) Received Date:		□ 30(b)(1)	□ 30(□ 30(c)	-	(d) and 30(Track	ing #:	
☐ Phase I Conducted Date:		□ 30(b)(3)	□ 30(□ 30(e))(2) 🗆 3	0(e)(3)			
30(a) Revision Submittal Compliant? Y / 30(b) Revision Submittal Approved? Y /	N N	Additional OSR	P Reviev	w activity i	nformation:			_	Comp	leted	
Compliance Notification Date: ENF Activity Code:									Target Date	Actual Date	
Note: 30(a) submissions shall only generate an OSPD Tracking number		Preliminary Re v □Partial □Targ		Conducte							
when an OSRP review activity is			eteu	Reviewe							
initiated. Only one OSPD Tracking number per revision compliance block.		Preparedness R o □Partial □Targ		Conducte							
• •				Reviewe	d by:						
OSRP Revision Complian	ce Block	OSPD T									
30(a) Review Requirement		30(b) Revisio			OSPI		ed Revision		Referenc Track		
□ 30(a) Received Date:		□ 30(b)(1)	□ 30(□ 30(c)	-	(d) and 30(Track		
☐ Phase I Conducted Date:		☐ 30(b)(3) Additional OSR	☐ 30(nformation	□ 30(e))(3) 🗆 3	0(e)(2)			
30(a) Revision Submittal Compliant? Y / 30(b) Revision Submittal Approved? Y /		Additional OSK	i iteviev	v activity i	mormation.			_	Comp		
Compliance Notification Date: ENF Activity Code:									Target Date	Actual Date	
Note: 30(a) submissions shall only		Preliminary Rev		Conducte	ed by:						
generate an OSPD Tracking number when an OSRP review activity is	□Full [∃Partial □Targ	eted	Reviewe	d by:						
initiated. Only one OSPD Tracking	Phase III:	Preparedness R	eview	Conducte	ed by:						
number per revision compliance block.	Reviewed by.										
OSRP Revision Compliance Block OSPD Tracking #:											
30(a) Review Requirement 30(b) Revisions for Approv			OSPI		ed Revision			nced OSPD king #:			
□ 30(a) Received Date:		□ 30(b)(1)	□ 30(□ 30(c)		(d) and 30(1140	Killg #:	
☐ Phase I Conducted Date:		☐ 30(b)(3) Additional OSR	☐ 30(nformation	□ 30(e))(3) 🗆 3	0(e)(2)			
30(a) Revision Submittal Compliant? Y / 30(b) Revision Submittal Approved? Y /		Traditional obit	i itevie.	v detivity i					Completed		
Compliance Notification Date: ENF Activity Code:									Target Date	Actual Date	
Note: 30(a) submissions shall only	Phase II:	Preliminary Rev	view	Conducte	ed by:						
generate an OSPD Tracking number		□Partial □Targ	Reviewe	d by:							
when an OSRP review activity is initiated. Only one OSPD Tracking	Phase III:	Preparedness R	eview	Conducte	ed by:						
number per revision compliance block.	□Full [□Partial □Targ	eted	Reviewe	d by:						
OSRP Revision Complian	ce Block	OSPD T									
30(a) Review Requirement		30(b) Revisio	т —		OSPI		ed Revision		Reference Tracki		
□ 30(a) Received Date:		□ 30(b)(1)	□ 30(□ 30(d) and 30(e)(1)				TTACKI	iig π.	
☐ Phase I Conducted Date:		☐ 30(b)(3) Additional OSR	☐ 30(nformation	□ 30(e))(3) 🗆 3	0(e)(2)			
30(a) Revision Submittal Compliant? Y / 30(b) Revision Submittal Approved? Y /		riduidonal osic	i iteviet	v activity is	mormation.			-	Comp		
Compliance Notification Date: ENF Activity Code:									Target Date	Actual Date	
Note: 30(a) submissions shall only		Preliminary Rev		Conducte	ed by:						
generate an OSPD Tracking number	□Full [□Partial □Targ	eted	Reviewe	d by:						
when an OSRP review activity is initiated. Only one OSPD Tracking	Phase III:	Preparedness R	eview	Conducte	ed by:						
number per revision compliance block.		□Partial □Targ		Reviewe	d by:						

																	1				
Worst	Cas	+ Dica	sharae	Vor	ific	ation:		0SP	D'I	Tracking Nu	mbei	r:					WCD	Scena	ario N	o	of
Certification							eet	OSR	P N	Name:					W	CD Sce	nario II			ility Naı	
Instructions: 05	to vei	rify the W	WCD calcu	ulations	s prov	vided by the	e plan	hold	er.	Each form s	shoul	ld ide	entify v	whether th	ne	Are	a:		Blo	ck:	
WCD is for cert	l per w	vorkshee	et and any	y unuse	d port	tions of the	e form	ı shall	l be	e lined out w	vith r	reviev	wer in	itials and	date.	API	:		Mile	es to Sh	ore:
□ 30 CFR §254	.2(b) v	WCD Cer	tification	(Block	s 1 & 2	2) 🗆 08	SRP Re	eview	7, no	on-WCD Ce	rtific	ation	ı (Bloc	ks 1, 3 & 4	ł)						
BLOCK 1: V	VCD	Verific	ation			30 C	FR §2	54.47	' De	etermining (the v	olum	ne of o	il of <u>yo</u> ur v	vorst	case d	lischarg	ge sce	nario.		
(a) For an oil production platform facility, the size of your WCD scenario is the sum of	capa stora flow facili volui	The maxinacity of all age tanks lines on t ity. Flow me may b mated	ll oil s and the line	to lea pipeli consid effect gravit	ik fron ines co dering t of hyd	lume of oil om a break in onnected to g shutdown ordrostatic processors	n any o the fo o time, ressur	acility the re,	, d	(3) The dai uncontrolle well associa the daily di reservoir cl tubing sizes reservoir pa	ed blo ated v schar harac s, and	owou with rge ro cteris d hist	t of th the fac ate, yo stics, co	e highest c cility. In de u must con asing/prod	apaci etermi nsider luctio	ining - on	Wo Volu	CD ıme:	you mu to n		l)(1), ario uss how d to this
the following:	Volu	ıme: (Pag	ge)	+ Vol	ume:	(Page))			+ Volume:	(Page	e	.)				=		Υe	es 🗆	No □
	<u> </u>			<u> </u>			_												_		
(b) For explorate or development drilling operation the size of your V scenario	ons,	discharg characte	ge rate, yo teristics ar	ou must re unkno	t consi own, y	ider any kno you must co	own re	eserve er the	oir cha	wout. In dete characterist aracteristics of the reser	tics. I of an	If rese ny an	ervoir aalog r	-	1	WCI Volun		§254 scena how	ario m to res _l	d by)(1), you lust disc pond to ig for 30	cuss this
		Volume:	::		(Id	entify page	e num	bers	of e	explanation,	if pr	ovid	ed.)		=			Ŋ	Yes □) No	0 🗆
					$\dot{-}$				_		Ţ				•						
(c) For a pipeling facility, the size of your WCD scenar the volume possifrom a pipeline by You must calculothis volume as follows:	of rio is ible break.	system time to	ld the pipe n leak dete o the shute nse time.	ection	par higi pre pip) Multiply ti ragraph (c) ghest measu eceding 12- pelines, you flow rate in)(1) of ured of month should	f this : il flow h peri d use	sector rations of the section of the	tion by the ate over the For new e predicted	u C ej u	(c)(2) would Calcul effects wall fo	of thi leak f late th s of hy orces,	he volume s section to from the po is volume of drostatic p length of p nes, and ot	he tot ipelind by tak pressu ipelin	al volu e after king int ere, gra ne segm	me of o it is shu to accou vity, fri	oil that ut in. unt the ection	t e al	W(Volu	CD ume:
follows:		Time:	(Page	_)	x F	Flow rate: (l	Page _)	_		+	- Volu	ume (I	Page)						=	
(d) If your facility contact the Region														es listed in	para	graph	(a), (b)	, or (c _.) of th	is sectio	n,
BSEE Instruction Date:	ıs Rec	eived	List assu	mption	s/calc	culations:												WC	D Vol	ume:	
DI OC	77.0	WCD C				TI.			_			T.,	:0	<i>C</i>	D/	SEE wil	"		CD (Certifica	
§254.2(b) To operate a facility without an	certi Superv to resp practi	ify in writ visor that pond, to t icable, to	Certifica iting to the at you have the maxin a WCD or a discharg	e Region re the ca num ext r a subsi	ıpabili tent	you ho other lity Region availa	ave en mean nal Su ability quipm	nsured is app upervi of pri nent n	d by rov isor ivat iece	te personnel	r	the pro per equ acc	organ oviding rsonne	l and nt must ny the	al op fo ye	allow you to operate a facility for more than 2 years without an approved plan.		s c	Status: Accepted Not Accepted Incomplete		
	☐ Vei	rified				□ Ve	erified	Į.					Verifi	ed] Verifi	ied				
									_												
Block 3: W((§254.26: What the "W(at info	ormation		nclude in				Bl	loc	Notice to Appendi	Less	sees 2	2012-1	N06:	st]	C=Con	mplete nment I	included
§254.26 R	Review	<u>/</u> §25	54.26	Revie V I	C	Appendix	κН	Rev V	/iev	W Apper	ıdix I	н -	Revie V I	ew App	endix	к Н.	Reviev V I	w C	Other	Comme	ents:
(a)		(d)(4	4)(ii)			H. (intro)	\Box	Ť	_	H.c.ii		\Rightarrow	V	H.c.	v(5)(i	ii)	<u> </u>				
(b) (c)	\vdash		4)(iii) 4)(iv)	,——'		H.a.i H.a.ii	\longrightarrow	\dashv	+	H.c.iii H.c.iv		+	-		v(5)(i v(5)(i		+				
(d)			4)(v)	#		H.b.i			I	H.c.v(1	1)	$\!$			v(5)(v						
(d)(1) (d)(2)	\Box		4)(vi)			H.b.ii H.b.iii		\vdash	4	H.c.v(2		4	-								
(d)(3)	廿	(e)(1 (e)(2				H.b.iv			⇉	H.c.v(3 H.c.v(4	_										

							CDN T	OCDD Tracking Mumber	N P	phor.						BLO	BLOCK 4			Col	Core Plan Components	ın Col	noun	ents	
K I		riei	Triennial Exercise Cycle:	ycle:			5	i acivii	15 14 cm						0,0	2000	_	O concitonon	- 100 100	2		Dog	, ,		<u> </u>
Broc		Con	ipliance Works	leet] Check	☐ Check box to record OSRP exercise compliance	record	OSRP e	xercis	e comp	pliance			org. Design		- all 0	liai ne	shous	υ U	deau _	nesponse sundeau	ddne	
	Date Range:	From		To		0	SPD D	OSPD Docket Number:	Numk	er:															
	Exercise Co	mplia	Exercise Compliance Worksheet Applicability:	cability:	Instru	ıction	ı s: Forn	ctions: Form can be utilized for OSRP review, using one	utilize	d for 0	SRP re	بview, ۱	using or	ne ,			pənisi								
CK 5		Spill Re	S254.42(a): Oil Spill Response Plan (OSRP)	Complete	form p	er plaı	ı per 3-3	form per plan per 3-year cycle or one form per exercise evaluated.	cle or or	ne forn	n per e.	xercise	evalus	ted.	ficatio	szilido AR əte		19mss 9mnie	Y19V0	rection	lseoq:	portat	Ing la	ainter ireme	rentat
BFO	Review Exercise Evaluation	Evaluati	on	Blocks 1–6			Trie	Triennial Exercise Cycle Tracking	xercise	Cycle	Track	king													
[☐ §254.42(b): Exercise-Specific Event	ercise-5	pecific Event	Complete	CY:			CY:			CY:								2		ພບງ				
				BIOCKS 1-5	_	Quarters	S		Quarters	rs		n On -	Quarters				[
	Legal Citation		Exercise Type		1	2 3	4	2	9	8 2	6	10	11	12										\dashv	
	§254.42(b)(1)*	SRM	SRMT Tabletop Exercise																						
K 3	§254.42(b)(2)*	Onsh	Onshore Equipment Deployment																						
roc	§254.42(b)(3)	Quali	Qualified Individual (QI) Notification	ion																					
В	§254.42(b)(4)*	Oil S _l Equi	Oil Spill Removal Organization (OSRO) Equipment Deployment	SRO)																					
	§254.42(g)	Gove	Government-Initiated Unannounced Exercises	ed Exercises																					
	Exercise Modifiers order to qualify co	s: Place	Exercise Modifiers: Place an additional "X" where appropriate in order to qualify compliance for any exercise(s) documented.	ropriate in ıented.																					
		:ә	Large continuous spill?																						
	§254.42(c):	o Typ	Short spill duration?																						
	Scenario Range		Limited volume?																						
		os	Worst case discharge?																						
		7	Owner/Operator																						
OCK 2	Exercise creait and documentation	апа эп	OSRO																						
Br		eq pλ:																							
	Triennial cycle record keeping																								
	*§ 254.42(f): 30-Day Notice):																							
	§254.42(h):		Frequency or location																						
	Bureau of Safety &Environmental	cje or	Equipment: Deployed or operated	perated																					
	Enforcement required change		Deployment: Procedures or strategies	or strategies																					
9 ХЭ	Instructions: Plac	ce an "X	Instructions: Place an "X" in this row if one exists in the column	he column	Per 30 (CFR §	254.42(a □ No	CFR §254.42(a): OSRP exercised within triennial cycle $\hfill\square$ No	P exerc	ised w	ithin tr	riennia	ıl cycle:												
BFO	above it. i fienilai entire bottom row	ii cycie t v has an	above it. Thennial cycle exercise compilance acmeved only when entire bottom row has an "X."	t only when	Reviewer Signature:	r Sign	ature:						Enfc	rceme	Enforcement Action:		Yes	No [ENF	ENF OSPD Tracking #:) Trac	king			
																			-					l	

Area Contingency Plan (A		List All External Agency and POC(s):
Consistency Evaluation Wor	rksheet OSRP Name:	
30 CFR §254.5(b) The plan must be consistent with the National Contingency Plan and the appropriate ACP(s).	Instructions: This worksheet is designed for one external ager to provide comments on the OSRP in order to evaluate and vali Comments should be submitted via the Area Committee and or	date OSRP tactical content with the appropriate ACP.
ACP Name:	USCG and ACP Committee Chair:	
OSRP	to ACP Crosswalk	External Review
OSRP Table of Contents	to Her Grosswark	LATEI Hai Review
Phase III: Preparedness	Interrelated ACP Information	Comments
	ACP Information Location: Comments:	Summary:
Section 1 OSRP Quick Guide		
Section 2 Preface	ACP Information Location: Comments:	Summary:
a. Table of Contents	Commence	
b. Record of Revisions		
c. Cross-Reference Table		
Section 3 Introduction	ACP Information Location: Comments:	Summary:
a. Companies Covered	commences.	
b. Purpose and Use		
c. Type of Facilities		
d. Facility Information Statement		
e. Coverage Area		
f. ACPs		
g. Contract Certification Statement		
Section 4 Organization	ACP Information Location: Comments:	Summary:
a. Qualified Individual (QI)		
b. Spill Management Team		
c. Spill Response Operating Team		
d. Oil Spill Removal Organizations (OSRO)		
e. Support Services		
Section 5 Spill Response Operations Center and Communications	ACP Information Location: Comments:	Summary:

Area Contingency Plan (A	OSPD Tracking Number:	List All External Agency and POC(s):
Consistency Evaluation Wo	-	
30 CFR §254.5(b) The plan must be consistent with the National Contingency Plan and the appropriate ACP(s).	Instructions: This worksheet is designed for one external at to provide comments on the OSRP in order to evaluate and v. Comments should be submitted via the Area Committee and	alidate OSRP tactical content with the appropriate ACP.
ACP Name:	USCG and ACP Committee Chair:	
OSRF	to ACP Crosswalk	External Review
OSRP Table of Contents		
Phase III: Preparedness	Interrelated ACP Information	Comments
a. Spill Response Operations Center		
b. Communications		
Section 6 Spill Detection and Source Identification and Control	ACP Information Location: Comments:	Summary:
a. Spill Detection		
b. Pipeline Spill Detection and Location		
c. Source Control		
Section 7 QI, Spill Response Operating Team (SROT), and OSRO Notifications	ACP Information Location: Comments:	Summary:
a. Reporting Procedures		
b. Company Contact Information		
c. SROT Contact Information		
d. OSRO Contact Information		
e. Subsea Containment Organization Information		
f. Internal Spill Reporting Documents		
Section 8 External Notifications	ACP Information Location: Comments:	Summary:
a. Reporting Procedures		
b. External Contact Information		

Area Contingency Plan (Ac Consistency Evaluation Wor		List All External Agency and POC(s):
30 CFR §254.5(b) The plan must be consistent with the National Contingency Plan and the appropriate ACP(s).	Instructions: This worksheet is designed for one external age to provide comments on the OSRP in order to evaluate and val Comments should be submitted via the Area Committee and or	idate OSRP tactical content with the appropriate ACP.
ACP Name:	USCG and ACP Committee Chair:	
OSRP	to ACP Crosswalk	External Review
OSRP Table of Contents Phase III: Preparedness	Interrelated ACP Information	Comments
c. External Spill Reporting Documents		

OSRP Table of Contents Phase III: Preparedness	Interrelated ACP Information	Comments
c. External Spill Reporting Documents		
Section 9 Available Technical Expertise	ACP Information Location: Comments:	Summary:
Section 10 Strategic Response Planning	ACP Information Location: Comments:	Summary:
Section 11 Spill Assessment	ACP Information Location: Comments:	Summary:
a. Locating a Spill		
b. Determining the Size and Volume of a Spill		
c. Predicting Spill Movement		
d. Monitoring and Tracking Spill Movement		

	OSPD Tracking Number:	List All External Agency and POC(s):
Area Contingency Plan (A		Exernal rigency and 1 00(5).
Consistency Evaluation Wo		
30 CFR §254.5(b) The plan must be consistent with the National Contingency Plan and the appropriate ACP(s).	Instructions: This worksheet is designed for one external ager to provide comments on the OSRP in order to evaluate and vali Comments should be submitted via the Area Committee and or	date OSRP tactical content with the appropriate ACP.
ACP Name:	USCG and ACP Committee Chair:	
OSRF	to ACP Crosswalk	External Review
OSRP Table of Contents		
Phase III: Preparedness	Interrelated ACP Information	Comments
Section 12 Resource Identification and Prioritization for Protection	ACP Information Location: Comments:	Summary:
Section 13 Resource Protection Methods	ACP Information Location: Comments:	Summary:
Section 14 Mobilization and Deployment Methods	ACP Information Location: Comments:	Summary:

Area Contingency Plan (A	OSPD Tracking Number:	List All External Agency and POC(s):
Consistency Evaluation Wor		
30 CFR §254.5(b) The plan must be consistent with the National Contingency Plan and the appropriate ACP(s).	Instructions: This worksheet is designed for one external ager to provide comments on the OSRP in order to evaluate and vali Comments should be submitted via the Area Committee and or	date OSRP tactical content with the appropriate ACP.
ACP Name:	USCG and ACP Committee Chair:	
OSRP	to ACP Crosswalk	External Review
OSRP Table of Contents		DAKOT HAT TROVIO
Phase III: Preparedness	Interrelated ACP Information	Comments
Section 15 Oil and Oiled Debris Removal Procedures	ACP Information Location: Comments:	Summary:
a. Offshore Procedures		
b. Shallow Water and Shoreline Procedures		
c. Response Efficiency		
Section 16 Oil and Oiled Debris Disposal Procedures	ACP Information Location: Comments:	Summary:
Section 17 Wildlife Rescue and Rehabilitation Procedures	ACP Information Location: Comments:	Summary:
Section 18 Dispersant Use Plan	ACP Information Location: Comments:	Summary:
a. Dispersants Inventory		

Assa Caralina and Blass (A	OSPD Tracking Number:	List All External Agency and POC(s):
Area Contingency Plan (A Consistency Evaluation Wo		
30 CFR §254.5(b) The plan must be consistent with the National Contingency Plan and the appropriate ACP(s).	Instructions: This worksheet is designed for one external age to provide comments on the OSRP in order to evaluate and val Comments should be submitted via the Area Committee and o	idate OSRP tactical content with the appropriate ACP.
ACP Name:	USCG and ACP Committee Chair:	· ·
OSRF	P to ACP Crosswalk	External Review
OSRP Table of Contents Phase III: Preparedness	Interrelated ACP Information	Comments
b. Toxicity Data		
c. Application Equipment		
d. Application Methods		
e. Conditions for Use		
f. Approval Procedures and Documents		
Section 19 In Situ Burning Plan	ACP Information Location: Comments:	Summary:
a. In Situ Burning Equipment		
b. Procedures		
c. Environmental Effects		
d. Safety Provisions		
e. Conditions for Use		
f. Decision Processes		
g. Approval Procedures and Documents		

Area Contingency Plan (A	OSPD Tracking Number:	List All External Agency and POC(s):
Consistency Evaluation Wor		
30 CFR §254.5(b) The plan must be consistent with the National Contingency Plan and the appropriate ACP(s).	Instructions: This worksheet is designed for one external ages to provide comments on the OSRP in order to evaluate and value Comments should be submitted via the Area Committee and or	idate OSRP tactical content with the appropriate ACP.
ACP Name:	USCG and ACP Committee Chair:	
OSRP	to ACP Crosswalk	External Review
OSRP Table of Contents Phase III: Preparedness	Interrelated ACP Information	Comments
Section 20 Other Strategies (optional)	ACP Information Location: Comments:	Summary:
a. Product Inventory		
b. Toxicity Data		
c. Application Equipment		
d. Application Methods		
e. Conditions for Use		
f. Approval Procedures and Documents Forms		
	ACP Information Location: Comments:	Summary:

Section 21 Documentation

Area Contingency Plan (AC	List All External Agency and POC(s):	
Consistency Evaluation Wor		
30 CFR §254.5(b) The plan must be consistent with the National Contingency Plan and the appropriate ACP(s).	Instructions: This worksheet is designed for one external ager to provide comments on the OSRP in order to evaluate and vali Comments should be submitted via the Area Committee and or	date OSRP tactical content with the appropriate ACP.
ACP Name:	USCG and ACP Committee Chair:	
OSRP	to ACP Crosswalk	External Review
OSRP Table of Contents Phase III: Preparedness	Interrelated ACP Information	Comments
Section 22 Prevention Measures for Facilities Located in State Waters	ACP Information Location: Comments:	Summary:
Appendix A. Facility Information	ACP Information Location: Comments:	Summary:
a. Table 1	comments.	
b. Table 2		
c. Table 3		
d. Table 4		
Appendix B. Training Information	ACP Information Location: Comments:	Summary:

	OSPD Tracking Number:	
Area Contingency Plan (A	List All External Agency and POC(s):	
Consistency Evaluation Woo		
30 CFR §254.5(b) The plan must be consistent with the National Contingency Plan and the appropriate ACP(s).	Instructions: This worksheet is designed for one external ager to provide comments on the OSRP in order to evaluate and vali Comments should be submitted via the Area Committee and or	date OSRP tactical content with the appropriate ACP.
ACP Name:	USCG and ACP Committee Chair:	
OSRP	to ACP Crosswalk	External Review
OSRP Table of Contents Phase III: Preparedness	Interrelated ACP Information	Comments
Appendix C. Drill Information	ACP Information Location: Comments:	Summary:
Appendix D. Contractual Agreements	ACP Information Location: Comments:	Summary:
Appendix E. Response Equipment	ACP Information Location: Comments:	Summary:
a. Spill Response Equipment Inventory		
b. Inspection and Maintenance Programs		

Area Contingency Plan (A	OSPD Tracking Number:	List All External Agency and POC(s):						
Consistency Evaluation Wo								
30 CFR §254.5(b) The plan must be consistent with the National Contingency Plan and the appropriate ACP(s).	Instructions: This worksheet is designed for one external ager to provide comments on the OSRP in order to evaluate and vali Comments should be submitted via the Area Committee and or	date OSRP tactical content with the appropriate ACP.						
ACP Name:	USCG and ACP Committee Chair:							
OSRP to ACP Crosswalk External Review								
OSRP Table of Contents Phase III: Preparedness	Interrelated ACP Information	Comments						
Appendix F. Support Services and Supplies	ACP Information Location: Comments:	Summary:						
Appendix G. Incident Command System – Compliant Notification and Reporting a. Internal Spill Reporting b. External Spill Reporting	ACP Information Location: Comments:	Summary:						
Appendix H. Worst Case Discharge (WCD) Scenarios	ACP Information Location: Comments:	Summary:						
Determination of Volume for WCD Scenarios								
b. Choice of WCD Scenarios To Include in Your OSRP								
c. WCD Scenario Discussion								
Appendix I Subsea Containment Information	ACP Information Location: Comments:	Summary:						

Area Contingency Plan (A		List All External Agency and POC(s):
Consistency Evaluation Wor	rksheet OSRP Name:	
30 CFR §254.5(b) The plan must be consistent with the National Contingency Plan and the appropriate ACP(s).	Instructions: This worksheet is designed for one external ager to provide comments on the OSRP in order to evaluate and vali Comments should be submitted via the Area Committee and or	date OSRP tactical content with the appropriate ACP.
ACP Name:	USCG and ACP Committee Chair:	
OSRP	to ACP Crosswalk	External Review
OSRP Table of Contents Phase III: Preparedness	Interrelated ACP Information	Comments
a. Organizations		
b. Coordination		
c. Materials, Supplies, and Equipment		
d. Contractual Agreements		
e. Operating Team		
f. Equipment Inventory		
Appendix J Oceanographic and Meteorological Information	ACP Information Location: Comments:	Summary:
a. Oceanographic Information		
b. Meteorological Information		

		T
	OSPD Tracking Number:	List All External Agency and POC(s):
Area Contingency Plan (AC	CP)	
Consistency Evaluation Wor	Sksheet OSRP Name:	
30 CFR §254.5(b) The plan must be consistent with the National Contingency Plan and the appropriate ACP(s).	Instructions: This worksheet is designed for one external ages to provide comments on the OSRP in order to evaluate and valicomments should be submitted via the Area Committee and or	date OSRP tactical content with the appropriate ACP.
ACP Name:	USCG and ACP Committee Chair:	
OSRP	to ACP Crosswalk	External Review
OSRP Table of Contents	I a constant la CD I de constant	6
Phase III: Preparedness	Interrelated ACP Information	Comments
	ACP Information Location:	Summary:
	Comments:	
Appendix K Bibliography		

		tact Verification: Plan Review Worksheet	POC Worksheet # of						
Instructions: The validator must verify that each qualified individual (QI) and certain Spill Management Team (SMT) member's contact information listed within an OSRP is accurate. For purposes of this worksheet, the SMT members that must have their contact information validated are the Command and General staff. If possible, two SMT member's contact information shall be verified per command and general staff position. Additionally, the validator shall randomly select 10 points of contact listed within the OSRP for additional contact information validation.									
Validator	Validator 100% of the QI & SMT members selected must have at least one contact method accurately listed or the OSRP may be outdated.								
Threshold	alidatol								
						-			
BLOCK	K 1: POC V	Verification Log	nstructions: Detail belo	<u> </u>	nation that needs to be up	odated, changed, or corrected.			
Pag	ge Number,	POC, and Title	Contact Method	Contact Info Accurate?	Commen	ts/Recommendations			
BLOCK 2: Validator's Signature(s)									
Page Rai	nges	Date Validated	Validator Nar			idator Signature			
-				-		-			

Oil Snill Resr	Dil Spill Response Plan Review: OSPD Tracking Number:						Date:	
	on Disposition							
	Review Documentation		Block 2: Correspondence Index Block 4: Review Error Coo				•	
	ontrol Cover Sheet (photocopy		210011210011	Бронис	1100 11	TOTAL	Dioc	Error Types:
	Matrix: Subpart A							Technical Error (T)
☐ Master Review	Matrix: Subpart B							Regulatory Error (R)
☐ Master Review	Matrix: Subpart C							Preparedness Error (P)
☐ Master Review	Matrix: Subpart D	Block	x 3: 30 CFR §2.	54 Subm	nittal l	Reviewed		Error Qualifiers:
☐ Worst Case Disc	charge Verification Worksheet		Check all that a	pply to th	is revie	ew:		Missing/Incomplete (MI)
☐ Points of Conta	ct Verification Worksheet		☐ Initial ☐ 30(a) Biennial				Incorrect/False (IF)	
☐ Area Contingen	cy Plan Consistency Workshee	et 30(b	□ 30(b)(1) □ 30(b)(2) □ 30(b)(3) □ 30(b)(4)			Met	thodology Unsupported (MU)	
☐ Triennial Exerc	ise Worksheet		□ 30(c)	□ 3	30(d) an	d 30(e)(1)		Inconsistent (IX)
☐ Other:			□ 30(e)(2)		□ 30(e)(3)	Improper Use (IU)	
	Block	k 5: Phase	II Preliminary	Consoli	idated	Findings		
	e are no Phase II deficiencies, $f l$ be the deficiency utilizing the $f e$							erence them by Review Matrix l missing key SMT members)
Regulatory Requirem	nents Not Met: See Comments	below:				☐ Regulat	ory Requ	irements Met: No Further Action
			I Preparedne					
	e are no Phase III issues, leave e deficiency utilizing the error			ank. If the	re are Pl	nase III issues, r	eference	them by Review Matrix page
NTL Recommendation	ons Not Met: See Comments be	low:	□N	otice to Les	ssees #2	2012-N06 Reco	mmenda	tions Fulfilled: No Further Action
	lock 7: OSRP Review Co	ompliance	Status		Bloc	k 8: Subseq Submittal	uent	Block 9: Enforcement
RR: Revisi	NFA: No Further Action SNA: Submittal Not Approved RR: Revision Required SA: Submittal Approved		Indi	cate next subn		Enforcement Referral? Y / N		
Initial Cert./Plan:	Compliance Outcomes for					J		ENF OSPD Tracking No.:
☐ Approved, NFA	☐ 30(a): Submission Requir	rement Met	☐ 30(c): Review	-	-	tial Plan Resubi	nittal	
☐ Approved, RR	☐ 30(a): Reviewed, NFA		☐ 30(c): Review	-	-	(a) Biennial		
☐ Not Approved	☐ 30(a): Reviewed, RR		☐ 30(e): Review	-	-	(b) Resubmissi	on	Comments/Notes:
	☐ 30(b): Reviewed, SA and	NFA	☐ 30(e): Review	ed, RR	□ 30			
	☐ 30(b): Reviewed, SA and	RR .			□ 30	(e)		

Oil Spill Response Plan (OSRP) Reviewers' Quick Reference Guide

OSRP Reviewers: This does not replace the full directions and process descriptions found within the Oil Spill Preparedness Division (OSPD) Manual.

Phase I Completeness Review: First stage of OSRP review process (review queue) that looks to verify that the OSRP submitted has all of the component parts before it is submitted into the review queue.

OSRP Review Scope: (Phase II and III only)

Full: An OSRP review that requires the entire document to be examined and evaluated.

Phase II Preliminary Review: Second stage of OSRP review that seeks to verify that the plan holder has met all the requirements found in 30 CFR §254 only.

Partial: A less than full OSRP review that requires certain sections or distinct aspects of the plan to be examined and evaluated, but does not require a full review to determine plan holder preparedness compliance.

Phase III Preparedness Review: Third and final stage of OSRP review that seeks to verify that the plan holder has met all the requirements found in 30 CFR §254 and the applicable Notice to Lessees (NTL). This phase requires a comprehensive look at the plan to ensure that the plan holder can respond to the maximum extent practicable.

Targeted: A less than partial OSRP review that requires specific pages or distinct paragraphs of text to be examined and evaluated for consistency, but does not require a partial or full review to determine plan holder preparedness compliance.

practicable. plan holder preparedness compliance.						
Error Ty	pes:			os	SRP Review Type Concepts	
Technical (T): Incorrect use of terminology or some other specific incorrect issue peculiar to or Type		Review Terminolo	ogy	Legal Citation	Reviewer Guidance	
characteristic of established concepts, standards, and		Initial	Initial Review		30 CFR §254 Subpart A	Plan holder determines that OSRP is required.
Regulatory (R): Misinto		muai	Change or Updat	te	Not defined by regulation	Avoid using revision process terminology.
noncompliance of app requirements (does n			30(a) Review		30 CFR §254.30(a)	Submission is required and should be acknowledged.
Preparedness (P): Disrega broader preparedness co		Approved	Revisions for Appro	oval	30 CFR §254.30(b)	Plan holder submits required revisions for approval
industry standards, guidelii include regu			OSPD Required Revisions		30 CFR §254 (c) & (e)	Plan holder is requested to submit revisions to plan.
Error Qualifiers: Missing/Incomplete (MI)	Methodology Unsupported (MU) Inconsistent (IX)	requirement. not be utiliz	ne term "modification" shall mean changes to an OSRP related to the equirement. The term "amendment" is not defined by the current value to the utilized. Once approved, OSRPs are evaluated for compliance			of 30 CFR §254 and therefore shall cordance with the 30 CFR §254.30
Incorrect/False (IF)	Improper Use (IU)	bieiii		nrequ	uirements. Also, OSRPs are alway	
	ons for Initial Review	D : C 1:11	Required Form	DD M		oroved Plan Review
	nation, rejer to the OSRP i	кечеж Саравііі	ty (ORC Section of OS	1	anual) for specific process path	
1. Receive initial OSRP.			Docket Control Cover Sheet	1a.	Initiate approved OSRP revisio	n review.
2. Create Docket and OSPD	Fracking Number and Ca	se File.	Cover Sneet	1h	30(h) revisions must be submi	tted for approval within 15 days.
3. Conduct Phase I Review.				10.	10. 30(b) Tevisions must be submitted for approval within 13 day	
4a. If Phase I passes, send pl	an holder receipt notifica	ation.	Master Review		1c. Phase I Review: Required for 30(a) submission compliance 1c. Phase I Review: Recommended, but optional for all other	
4b. If Phase I fails, return to	plan holder for resubmit	tal.	Matrix for all applicable	reviews.		
5. Assign OSRP to Prepared	ness Analyst.		Subparts	2. Obtain OSRP Docket and create applicable case file.		
6a. Conduct Phase II and III	Review.			2a. Conduct Phase II and III Review.		V.
6b. Complete Worst Case Di	scharge (WCD) Verificati	on.	WCD Form	2b.	2b. Complete WCD Verification.	
6c. Complete Points of Conta	act Verification.		POC Form	2c. (2c. Complete POC Verification.	
6d. Complete Area Continge	ncy Plan (ACP) Consister	ncy Analysis.	ACP Form	2d.	2d. Complete ACP Consistency Analysis.	
6e. Fill out Triennial Exercise Analysis (utilize historical data).			TEC Form	2e.	2e. Complete Triennial Exercise Analysis.	
6f. Complete External Review and analyze for OSRP compliance.			Submission	2f. (Complete External Review and	analyze for OSRP compliance.
7. Compile and review OSRP evaluation.			Disposition	3. C	3. Compile docs within case file and complete review evaluation.	
8a. If approved, send notice	w/ revision requirement	ts if necessary.	Applicable			l is compliant; complete case file.
8b. If not approved, send no	tice w/ recommended ch	anges.	Regulatory Letter		If OSRP and revision submitted propriate revision required not	* '
9. Each re-submission of an	initial plan requires a ne	w case-file.	Submission		ach new revision submitted re	•
10. Send approval notification	on.		Dispo & Matrices		lan holder notification must st isions submitted are accepted a	pulate whether modifications or and/or compliant.

OSPE	OSPD Tracking Number:		OSRP Name:	
	30 CFR §254	Notice to Lessees No. 2012-N06: G Regional	Notice to Lessees No. 2012-N06: Guidance Document and Instructions for Preparing Regional Oil Spill Response Plans	Review Completed
l, Box 1	Applicable 30 CFR §254 Cite:	Applicable NTL Section:		□ P-I □ P-II □ P-III
Additional Comment Page		Comments:		
2 xo	Applicable 30 CFR §254 Cite:	Applicable NTL Section:		P-1 P-11 P-111
Additional Comment Page 1, B		Comments		

Rescission Control Sheet

Docket #:	OSRP Name:		
OSPD Tracking #:			
Rescind Received Date:		Rescind	Date:
		☐Not Rescind	
Conducted by:		Date:	
Reviewed by:		Date:	
Signed by:		Date:	
Comments:			

TEC Capability: Appendix Reference

Appendix R 30 CFR §254 Subpart C to OSPD Manual Crosswalk	R70
Appendix S Triennial Cycle Worksheet	.S72
Appendix T ICS-214/214a Activity Logs: Unit Log/Individual Log	T73
Appendix U Exercise Compliance Evaluation Form	U76
Appendix V Response Personnel Training Audit	V77
Appendix W TEC Control Sheet\	N78

	30 CFR §254 Subpart C to Oil Spill Preparedness Division (OSPD) Manual Crosswalk	SOP Co	Compliance Verification Description
	§254.40 Records: You must make all records of services, personnel, and equipment provided by the Oil Spill Removal Organization (OSRO) or cooperatives available to any authorized Bureau of Safety and Environmental Enforcement (BSEE) representatives upon request.	EVC TEC	All Records Review
sə	§254.41 Training your response personnel: (a) You must ensure that the members of your spill response operating team who are responsible for operating response equipment attend hands-on training classes at least annually. This training must include the deployment and operation of the response equipment they will use. Those responsible for supervising the team must be trained annually in directing the deployment and use of the response equipment.	EVC-2 Sp TEC-4	Spill Response Operating Team (SROT) Training
iliti	§254.41(b) You must ensure that the Spill Response Management Team, including the spill response coordinator and alternates, receive annual training. This training must include instruction on:		
3e5	§254.41(b)(1) Locations, intended use, deployment strategies, and the operational and logistical requirements of response equipment;		,
H H	§254.41(b)(2) Spill reporting procedures;	TEC-4	SRMT Training
әц	§254.41(b)(3) Oil spill trajectory analysis and predicting spill movement; and		
SI	§254.41(b)(4) Any other responsibilities the spill management team may have.		
ાદુક	§254.41(c) You must ensure that the Qualified Individual (Q!) is sufficiently trained to perform his or her duties.		QI Training
ıəui	§254.41(d) You must keep all training certificates and training attendance records at the location designated in your response plan for at least 2 years. They must be made available to any authorized BSEE representative upon request.	TEC-4 EVC-2	Training Records Review
quo	§254.42 Exercises for your response personnel and equipment: (a) You must exercise your entire response plan at least once every 3 years (triennial exercise). You may satisfy this requirement by conducting separate exercises for individual parts of the plan over the 3-year period; you do not have to exercise your entire response plan at one time.	ORC-1	Oil Spill Response Plan (OSRP) Review
:GL	§254.42(b) In satisfying the triennial exercise requirement, you must, at a minimum, conduct:		SRMT Tabletop Exercise
ıno.	§254.42(b)(1) An annual spill management team tabletop exercise. The exercise must test the spill management team's organization, communication, and decision making in managing a response. You must not reveal the spill scenario to team members before the exercise starts.	sauc	(TTX) Annual Requirement
ioj s:	§254.42(b)(2) An annual deployment exercise of response equipment identified in your plan that is staged at onshore locations. You must deploy and operate each type of equipment in each triennial period. However, it is not necessary to deploy and operate each individual piece of equipment.	ı.eme	Deployment Exercise Requirement
uəu	§254.42(b)(3) An annual notification exercise for each facility that is manned on a 24-hour basis. The exercise must test the ability of facility personnel to communicate pertinent information in a timely manner to the QI.	TEC-1	Notification and QI Exercise Requirement
aduirer	§254.42(b)(4) A semiannual deployment exercise of any response equipment that the BSEE Regional Supervisor requires an owner or operator to maintain at the facility or on dedicated vessels. You must deploy and operate each type of this equipment at least once each year. Each type need not be deployed and operated at each exercise.	A seist	Semiannual Dedicated Equipment Deployment Exercise Requirement
ted Re	§254.42(c) During your exercises, you must simulate conditions on the area of operations, including seasonal weather variations, to the extent practicable. The exercises must cover a range of scenarios over the 3-year exercise period, simulating response to large continuous spills, spills of short duration and limited volume, and your worst case discharge (WCD) scenario.	isl Exe	Variation of Exercise Simulation and Scenario Requirement
C: Rela	§254.42(d) BSEE will recognize and give credit for any documented exercise conducted that satisfies some part of the required triennial exercise. You will receive this credit whether the owner or operator, an OSRO, or a Government regulatory agency initiates the exercise. BSEE will give you credit for an actual spill response if you evaluate the response and generate a proper record. Exercise documentation should include the following information:	TEC-1	Exercise Recognition Requirement
ılt	§254.42(d)(1-5) Type of exercise; date and time of the exercise; description of the exercise; objectives met; lessons learned.	TEC-2	
edqns	§254.42(e) All records of spill response exercises must be maintained for the complete 3-year exercise cycle. Records should be maintained at the facility or at a corporate location designated in the plan. Records showing that the OSRO and oil spill removal cooperatives have deployed each type of equipment also must be maintained for the 3-year cycle.	50	Triennial Exercise Records Retention Requirement
	§254.42(f) You must inform the Regional Supervisor of the date of any exercise required by paragraph $(b)(1)$, (2) , or (4) of this section at least 30 days before the exercise. This will allow BSEE personnel the opportunity to witness any exercises.	TEC-1	30-Day Exercise Notification Requirement
	\$254.42(g) The Regional Supervisor periodically will initiate unannounced drills to test the spill response preparedness of owners and operators.	TEC-2 Una	Government-Initiated Unannounced Exercise Authority

	30 CFR §254 Subpart C to Oil Spill Preparedness Division (OSPD) Manual Crosswalk	SOP ID	Compliance Verification Description
	§254.42(h) The Regional Supervisor may require changes in the frequency or location of the required exercises, equipment to be deployed and operated, or deployment procedures or strategies. The Regional Supervisor may evaluate the results of the exercises and advise the owner or operator of any needed changes in response equipment, procedures, or strategies.	TEC-1 TEC-2 TEC-3	BSEE Authority To Modify Exercise Requirements
S	§254.42(i) Compliance with the National Preparedness for Response Exercise Program (PREP) Guidelines will satisfy the exercise requirements of this section. Copies of the PREP document may be obtained from the Regional Supervisor.	TEC	NPREP Guidelines Authorized
eilitie	§254.43 Maintenance and periodic inspection of response equipment (a) You must ensure that the response equipment listed in your response plan is inspected at least monthly and is maintained, as necessary, to ensure optimal performance.	EVC-1	Equipment Maintenance and Periodic Inspection Record
Fa	§254.43(b) You must ensure that records of the inspections and the maintenance activities are kept for at least 2 years and are made available to any authorized BSEE representative upon request.	ı	Review
ental Sheli	§254.44 Calculating response equipment effective daily recovery capacities (EDRCs) (a) You are required by §254.26(d)(1) to calculate the EDRC of the response equipment identified in your response plan that you would use to contain and recover your WCD. You must calculate the EDRC of the equipment by multiplying the manufacturer's rated throughput capacity over a 24-hour period by 20 percent. This 20 percent efficiency factor takes into account the limitations of the recovery operations due to available daylight, sea state, temperature, viscosity, and emulsification of the oil being recovered. You must use this calculated rate to determine if you have sufficient recovery capacity to respond to your WCD scenario.	ORC-1	Oil Spill Response Plan (OSRP)/Effective Daily Recovery Capacity (EDRC) Review
uitno	§254.44(b) If you want to use a different efficiency factor for specific oil recovery devices, you must submit evidence to substantiate that efficiency factor. Adequate evidence includes verified performance data measured during actual spills or test data gathered according to the provisions of §254.445(b) and (c).		
iter C	§254.45 Verifying the capabilities of your response equipment (a) The Regional Supervisor may require performance testing of any spill response equipment listed in your response plan to verify its capabilities if the equipment:		
10	§254.45(a)(1) Has been modified;		
Or	§254.45(a)(2) Has been damaged and repaired; or	EVC-1	Equipment Inspection and
J S.	§254.45(a)(3) Has a claimed EDRC that is inconsistent with data otherwise available to BSEE.		Equipment Testing Records
rement	§254.45(b) You must conduct any required performance testing of booms in accordance with BSEE-approved test criteria. You must use the document "Test Protocol for the Evaluation of Oil-Spill Containment Booms", available from BSEE, for guidance. Performance testing of skimmers also must be conducted in accordance with BSEE-approved test criteria. You may use the document "Suggested Test Protocol for the Evaluation of Oil Spill Skimmers for the Outer Continental Shelf (OCS)," available from BSEE, for guidance.		Review
inl	§254.45(c) You are responsible for any required testing of equipment performance and for the accuracy of the information submitted.	EVC	
Rec	§254.46 Whom do I notify if an oil spill occurs? (a) You must immediately notify the National Response Center (1-800-424-8802) if you observe:		
pə	\$254.46(a)(1) An oil spill from your facility;		
ela	§254.46(a)(2) An oil spill from another offshore facility; or		
В	§254.46(a)(3) <i>An offshore spill of unknown origin.</i>		
: 3	§254.46(b) In the event of a spill of one barrel or more from your facility, you must orally notify the Regional Supervisor without delay. You also must report spills from your facility of unknown size but thought to be one barrel or more.	IRC	Spill Reporting and Notification
Jec	§254.46(b)(1) If a spill from your facility not originally reported to the Regional Supervisor is subsequently found to be one barrel or more, you must then report it without delay.		0
dqns	§254.46(b)(2) You must file a written followup report for any spill from your facility of one barrel or more. The Regional Supervisor must receive this confirmation within 15 days after the spillage has been stopped. All reports must include the cause, location, volume, and remedial action taken. Reports of spills of more than 50 barrels must include information on the sea state, meteorological conditions, and the size and appearance of the slick. The Regional Supervisor may require additional information if it is determined that an analysis of the response is necessary.		
	§254.46(c) If you observe a spill resulting from operations at another offshore facility, you must immediately notify the responsible party and the Regional Supervisor.		
	§254.47(a) thru (d) Determining the volume of oil of your WCD scenario	0RC-1	OSRP/WCD Review

Assessment Containment Recovery Recovery Recovery Recovery Recovery Recovery Recovery Recovery Recovery								חסאנ	Tracl	Zing N	-Imp	ישני.						B	BLOCK 4	4			Core	e Plan	Core Plan Components	noun	nent	y.	
Particle Range Compilating Worksheet Applicabilities Compilation Worksheet Application Compilation Worksheet Compilation Worksheet Application Compilation Worksheet Application Compilation Worksheet	KI		rien	niai Exercise U	ycle:					0) i	r Deci	\vdash	Onor	ori or o	l Recr	9000		Reen	93	Sur	ļ troc	
Part Ranger Prof.	Broc		Com	pliance Worksh	neet			☐ Che	ck box	to rec	ord OS	RP ex	ercise	comp	liance		jo	g. Desi	-	Opera	апопа	al Kes	SOUSE		kesp	esilo	dne	nod	
Precise Compliance Worksheet Applicability Complete		Date Range:	From	<u> </u>	Го))SPD	Dock	et Nu	ımbe	II.					ľ												
State Complement Compleme		Exercise Cor	mplian	ce Worksheet Appli	icability:	 Instr	ctio	ns: Fo	rm can	ı be uti	ilized f	or OS	RP rev	view, ι	using o	ne .	u	noiti							noi		ээиги	ju;	noi
5554.42(b) - 15054.42(b) - 2504.42(b) - 250	OCK 5	\square §254.42(a): Oil S Review Exercise Ev	Spill Resp	ponse Plan (OSRP)	Complete Blocks 1–6	form p	er pla	n per .	3-year iennia	cycle c	or one	torm j	per ex racki	rercise	evalu	ated.	tificatio	szilidoM							sportat		Mainte	cnreme	ımentat
Size 4.2(b) 17 17 17 17 17 17 17 1	BI			0.00	Complete	CY:			CY				CY:	0			oN	Tiet?							Trar		.diup	Pro	Docr
Secretary Secr			ercise-Sp	ecific Event	Blocks 1–5	ð	uarte	L.S		Qua	ırters			On	arters			S		ΪŪ)			ЕС		
S254.42[0](27) Staff Tabletop Exercises S254.42[0](27) Control Exercises S2		Legal Citation		Exercise Type						9	7	8	6	10	11	12													
S254-42(b) Onshore Equipment Deployment S254-42(b) Onshore Equipment Deployment OSBO) Onshore Equipment Deployment OSBO) Onshore Equipment Deployment OSBO) Osbo		§254.42(b)(1)*	SRMT 1	Tabletop Exercise																									
S254.42(b) Qualified Individual (QQ) Nortification S254.42(b) Qualified Individual (QQ) Nortification S254.42(b) Qualified Individual (QQ) Nortification S254.42(b) Qualified Individual QQ Qualified Individual	K 3	§254.42(b)(2)*	Onshor	e Equipment Deployment																									
S254.42(b) 40 Soli Exercise Modifieres: Piace an additional X where appropriate in order to quality compliance through general to quality compliance to quality to quality quali	roc	§254.42(b)(3)	Qualifie	ed Individual (QI) Notificat	tion																								
S254.42(g) Covernment chitated Unannounced Exercises Particle Supportation Particle Supportati	В	§254.42(b)(4)*	Oil Spil Equipn	Il Removal Organization (O)SRO)																								
Exercise Modifiers: Place an additional "X" where appropriate in order to qualify compliance for any vertices (s) documented. Sach 4.2(c)		§254.42(g)	Govern	ment-Initiated Unannound	ced Exercises																								
S254.42(t): Part spill duration? Scenario Rouge Exercise credit and documentation of the commentation of the cumentation		Exercise Modifiers. order to qualify cor	s: Place ar ımpliance	n additional "X" where app ! for any exercise(s) docum	propriate in nented.																								
Szchaz(c): Factor continuous Factor cont				Large continuous spill?																									
Scenario Range Fig. Limited volume? Exercise credit and documentation CSRO Connection Reservation CSRO Connection Reservation CSRO Connection Reservation CSRO C		§254.42(c):	qvT o	Short spill duration?																									
Syst4.42(d): Exercise credit and documentation Syst4.42(d):		Scenario Range	insnə:	Limited volume?																									
S254.42(d):				Worst case discharge?																									
SSZ 4.42(e)		§254.42(d):		Owner/Operator																									
\$254.42(e): Frequency color deeping Frequency or location Frequency or location Per 30 CFR §25.4.42(a): OSRP exercised within triennial cycle exercise compliance achieved only when the bottom row has an "X." Enforcement Action: Per 30 CFR §25.4.42(a): OSRP exercised within triennial cycle exercise compliance achieved only when Per 30 CFR §25.4.42(a): OSRP exercised within triennial cycle exercise compliance achieved only when Per 30 CFR §25.4.42(a): OSRP exercised within triennial cycle exercise compliance achieved only when Per 30 CFR §25.4.42(a): OSRP exercised within triennial cycle exercise compliance achieved only when Per 30 CFR §25.4.42(a): OSRP exercised within triennial cycle exercise compliance achieved only when Per 30 CFR §25.4.42(a): OSRP exercised within triennial cycle exercise compliance achieved only when Per 30 CFR §25.4.42(a): OSRP exercised within triennial cycle exercise compliance achieved only when Per 30 CFR §25.4.42(a): OSRP exercised within triennial cycle exercise compliance achieved only when Per 30 CFR §25.4.42(a): OSRP exercised within triennial cycle exercise compliance achieved only when Per 30 CFR §25.4.42(a): OSRP exercised within triennial cycle exercise compliance achieved only when Per 30 CFR §25.4.42(a): OSRP exercised within triennial cycle exercise compliance achieved only when Per 30 CFR §25.4.42(a): OSRP exercised within triennial cycle exercise compliance achieved only when Per 30 CFR §25.4.42(a): OSRP exercised within triennial cycle exercise compliance achieved only when Per 30 CFR §25.4.42(a): OSRP exercised within triennial cycle Per 30 CFR §25.4.42(a): OSRP exercised within triennial cycle Per 30 CFR §25.4.42(a): OSRP exercised within triennial cycle Per 30 CFR §25.4.42(a): OSRP exercised within triennial cycle Per 30 CFR §25.4.42(a): OSRP exercised within triennial cycle Per 30 CFR §25.4.42(a): OSRP exercised within triennial cycle Per 30 CFR §25.4.42(a): OSRP exercised within triennial cycle Per 30 CFR §25.4.42	OCK 2	Exercise creait a documentation		OSRO																									
*\$254.42(f): *\$254.42(f): *\$254.42(h): **Bureau of Safety **Bu	Br	§ 254.42(e): Triennial cycle	viewed by:																										
*§254.42(f): 30-Day Notice §254.42(h): Bureau of Safety & Equipment: Deployed or operated Enforcement required change Enforcement share in Triennial cycle exercise compliance achieved only when above it. Triennial cycle exercise compliance achieved only when the postor in the bottom row has an "X." Enforcement Action: □ Yes □ No Enforcement Action Service Action Serv		гесоги кееріпу							-																				
S254.42(h): Bureau of Safety & Equipment: Deployed or operated Bureau of Safety & Equipment: Deployed or operated Enforcement Enforcement Frequired change Enforcement Frequired change Bore an "X" in this row if one exists in the column above it. Triennial cycle exercise compliance achieved only when above it. Triennial cycle exercise compliance achieved only when entire bottom row has an "X". Bureau of Safety & Equipment: Deployed or operated Bery 254.42(a): OSRP exercised within triennial cycle: Per 30 CFR §254.42(a): OSRP exercised within triennial cycle: Deployment: Procedures or strategies Per 30 CFR §254.42(a): OSRP exercised within triennial cycle: Deployment: Procedures or strategies Per 30 CFR §254.42(a): OSRP exercised within triennial cycle: Deployment: Procedures or strategies Per 30 CFR §254.42(a): OSRP exercised within triennial cycle: Deployment: Procedures or strategies Per 30 CFR §254.42(a): OSRP exercised within triennial cycle: Deployment: Procedures or strategies Per 30 CFR §254.42(a): OSRP exercised within triennial cycle: Deployment: Procedures or strategies Per 30 CFR §254.42(a): OSRP exercised within triennial cycle: Deployment: Procedures or strategies Per 30 CFR §254.42(a): OSRP exercised within triennial cycle: Deployment: Procedures or strategies Per 30 CFR §254.42(a): OSRP exercised within triennial cycle: Deployment: Procedures or strategies Per 30 CFR §254.42(a): OSRP exercised within triennial cycle: Deployment: Procedures or strategies Per 30 CFR §254.42(a): OSRP exercised within triennial cycle: Deployment: Procedures or strategies Per 30 CFR §254.42(a): OSRP exercised within triennial cycle: Dep 10		*§ 254.42(f): 30-Day Notice	<i>a</i>																										
Equipment: Deployed or operated Equipment: Deployed or operated Equipment: Deployed or operated Equipment: Deployment: Procedures or strategies Per 30 CFR §254.42(a): OSRP exercised within triennial cycle: Per 30 CFR §254.42(a): OSRP exercised within triennial cycle exercise compliance achieved only when above it. Triennial cycle exercise compliance achieved only when entire bottom row has an "X." Enforcement Action: Per 30 CFR §254.42(a): OSRP exercised within triennial cycle exercise compliance achieved only when entire bottom row has an "X." Enforcement Action: Per 30 CFR §254.42(a): OSRP exercised within triennial cycle exercise compliance achieved only when entire bottom row has an "X." Enforcement Action: Per 30 CFR §254.42(a): OSRP exercised within triennial cycle exercise compliance achieved only when exists in the column above it. Triennial cycle exercise compliance achieved only when exists in the column above it. Triennial cycle exercise compliance achieved only when exists in the column above it. Triennial cycle exercise compliance achieved only when exists in the column above it. Triennial cycle exercise compliance achieved only when exists in the column above it. Triennial cycle exercise compliance achieved only when exists in the column above it. Triennial cycle exercise compliance achieved only when exists in the column above it. Triennial cycle exercise compliance achieved only when exists in the column and the cycle exercise compliance achieved only when exists in the cycle exercise compliance achieved only when exists in the cycle exercise compliance achieved only when exists in the cycle exercise compliance achieved only when exists in the cycle exercise compliance achieved only when exists in the cycle exercise compliance achieved only when exists in the cycle exercise compliance achieved only when exists in the cycle exercise compliance achieved only when exists in the cycle exercise compliance achieved only when exists in the cycle exercise compliance achieved only		§254.42(h):	:ət	Frequency or location																									
Enforcement required change Enforcement required change Enforcement change Enforcement change Enforcement Action: Deployment: Procedures or strategies Per 30 CFR §254.42(a): OSRP exercised within triennial cycle: Per 30 CFR §254.42(a): OSRP exercised within triennial cycle exercise compliance achieved only when above it. Triennial cycle exercise compliance achieved only when entire bottom row has an "X." Enforcement Action: □ Yes □ No		Bureau of Safety &Environmental	cje oi	Equipment: Deployed or o	perated																								
Instructions: Place an "X" in this row if one exists in the column above it. Triennial cycle exercise compliance achieved only when entire bottom row has an "X." Per 30 CFR §254.42(a): OSRP exercised within triennial cycle: □ Yes □ No Reviewer Signature: Enforcement Action: □ Yes □ No		Enforcement required change	niO	Deployment: Procedures c	or strategies																								
above It. It Thennia Cycle exercise compulance acmieved only when Reviewer Signature: Reviewer Signature: Enforcement Action: Enforcement Action: Yes No ENF OSPD Tracking	9 X	Instructions: Place	se an "X" i	in this row if one exists in t	the column	Per 30	CFR {	\$254.4.	2(a): 0 o	SRP e2	xercise	ed witl	hin tri	ennia	l cycle:														
	BFO	above it. i riennial entire bottom row	r cycle exe	ercise compilance acnievec X."	a only when	Reviewe		ature:							Enf	orcem	ent Ac		☐ Yes		0/	ENF (OSPD	Track	king #	<u>;;</u>			

1. Incident Name		2. Operational Period (Date/Time) From: To:	UNIT LOG ICS 214-OS
3. Unit Name/Designat	tors	4. Unit Leader (Name and Incident Cor	
5. Personnel Assigned			
NAME		ICS POSITION	HOME BASE
6. Activity Log (Continu	ue on Revers		
TIME		MAJOR EVENTS	
7 Dronand by		n.	oto/Timo
7. Prepared by:		Di	ate/Time
UNIT LOG		June 2013	ICS 214-09

1. Incident Name	2. Operational Period (Date/Time	UNIT LOG (CONT.) ICS 214-OS
	From: To:	ICS 214-0S
6. Activity Log (Continue on l	Reverse)	•
TIME	MAJOR EVENTS	
7. Prepared by:		Date/Time
UNIT LOG	June 2013	ICS 214-OS

1. Incident	t Name	2. Operational Period (Date/T From: To	ime) :	INDIVIDUAL LOG ICS 214a-OS
3. Individu	ıal Name	4. Incident Command System (ICS) Section	5. Assignment/Location	
6. Activity	Log	-	Page	of
Time		Major Ever	nts	
7 D	d hor		Data /Time	
7. Prepare	u by:		Date/Time	
INDIVIDU	AL LOG	June 2013		ICS 214a-OS

E	xercise Com Evaluation	phanee	Tracking Numb	er:		Date:		
	Block 1: Exe	rcise Type	Block	2: Notification	Block 3: Ex	kercise Name	and Loca	ition
	§254.42(b)(1)	SRMT TTX	☐ Yes ☐ No	Date:				
	§254.42(b)(2)	Onshore Equipment Deployment	□ Yes □ No	Date:				
	§254.42(b)(3)	QI Notification			Evaluatio	on Form #	_ of	
	§254.42(b)(4)	Offshore Equipment Deployment	□ Yes □ No	Date:	Block	4: Initiating	Authority	
	§254.42(g)	Government-Initiated (If checked, skip Block		Exercise	□ Owner □ Oper	rator	□ Owner	/Operator
				5: Objectives Evalua				
				nd evaluated, check each	objective that is met	and add brief con	nments as ne	ecessary.
5A:		p Exercise Compli	ance Evalua		C		Object	· +2
5A-1:	List of Associa	nanagement team's		Evaluator	comments		Object	ive met?
orgar maki		ation, and decision					□ Yes	□ No
5A-2: revie		nanagement team in a (a) Knowledge of					□ Yes	□ No
	Proper notification	ns					☐ Yes	□ No
(c)	Communications s	ystem					☐ Yes	□ No
(d)	Ability to access 0	SRO					□ Yes	□ No
	Coordination of OS	SRO containment and					□ Yes	□ No
per	Coordination of orgressions of conse	ganization or agency nsibility for spill					□ Yes	□ No
res	Ability to effective sponse activity with stem infrastructure	National Response					□ Yes	□ No
	Ability to access in ntingency Plan	nformation in the Area					□ Yes	□ No
5B:	Equipment De	ployment Exercis	e Compliano	e Evaluation				
	Demonstrate abilionnel to deploy and	ty of spill response operate equipment.					□ Yes	□ No
	Evaluate deploymus spill scenarios.	ent strategies under					□ Yes	□ No
5C:	Government-I	nitiated Unannoui	nced Exercis	ses				
	Conduct proper no announced scenari	otifications to respond o.					□ Yes	□ No
equip	oment to respond to						□ Yes	□ No
	Demonstrate ability by ment of equipment of	ty to conduct timely nt.					□ Yes	□ No
	Demonstrate ability	ty to conduct proper to scenario.					□ Yes	□ No
Block 6	May the plan holder claim exercise credit?	Additional Commen	ss:					
Exer	cise Evaluator/Te	am Lead:				Time/Date	:	
Drint	Namo		Signatur					

Response Personn	el Training Audit OSPD Tra	acking Number:		Date:	
Block 1: Audit Mode	Block 2: Auditee and A	Audit Location	Block 3:	Records Retention	n
Attend Training Exercise-Related	Organization/Plan holder being audited	d:	attendance records	tificates and training	□ Yes
Training			designated in the O	SRP for the last 2 years?	□ NU
☐ Independent	Provide facility's physical address or GF	PS coordinates:		being made available to E representative upon	□ Yes
Preparedness Verification			request?	, .	□ No
	Block 4: Response Personn	iel Training Complia	ance Verificatio	on	
	ng Requirements per I.41(a), (b), and (c)	Training Recor	ds Verification p	oer 30 CFR §254.41((d)
Instructions: Only one organiza personnel can be audited per fo appropriate training group bein		Instructions: For each train evidence that the required the training records provide minimum training requiren the planholder's training re	training took place wi led for that group indi ments. Check No if the	ithin a calendar year. Chec icate that the plan holder r ey do not adequately indica	ck Yes if met the ate that
(a) ☐ Spill Response Oper	rating Team (SROT)				
Operators attend hands-on tr deployment and operation of	raining classes to include the f the response equipment they will use.				
Operator supervisors must be and use of the response equip	e trained in directing the deployment pment.		Traininş	g records adequate? 🛚 Ye	es 🗆 No
(b) 🗆 Spill Response Man	agement Team (SRMT)				
	deployment strategies, and the quirements of response equipment?				
(2) Spill reporting procedure	s?				
(3) Oil spill trajectory analysi	is and predicting spill movement?				
(4) Any other responsibilities	s the SRMT may have?		Training	g records adequate? 🛚 Ye	es 🗆 No
(b) □ Spill Response Coor	dinator and Alternates				
	deployment strategies, and the quirements of response equipment?				
(2) Spill reporting procedure	s?				
(3) Oil spill trajectory analysi	is and predicting spill movement?				
(4) Any other responsibilities	s the SRMT may have?		Training	g records adequate? 🗆 Ye	es 🗆 No
(c) □ Qualified Individual	 *	-			
Must be sufficiently trained to (*No annual requirement)	o perform Qualified Individual duties.		Training	g records adequate? 🛚 Ye	es 🗆 No
Response Personnel Train	de details for any inadequate training reco	ords and include any enforcer		•	
Print Name	Signature			Time/Bate.	

TEC Control Sheet

				-							-
Docket #:					OSRP Name	e:					
OCDOs											
OSROs SMT	Pos	nonco	Shoreline		Well Conta	inmont	Wildlife		Oth	or	
JIVI I	l ves	sponse	Siloreille		vven Conta	mment	vviidille	5	Ott	101	
			1				I				
Notification Da	ate										
Exercise Date											
TEC Compliance B	Block	OSPD Tracking #:				Date:					
□41(a) □4	41(b)	Initiated by:	Training Audited		Audited	Obse	erved	Participate	d	In Compl	liance
□41(c) □4	42(b)(1)		□Yes □No	□Y	es 🗆 No	□Yes	□No		□No	□Yes	□No
☐ 42(b)(2) ☐42(b)(3) ☐4	42(b)(4)		Ву:	Ву:		By:		Ву:			
	42(g)										
F. (1		I		l		I	
Enforcement Activity Code		Comments:									
Activity code	•										
After Action:									Date	e Comple	eted
									+		

EVC Capability: Appendix Reference

Appendix X Preparedness Verification Worksheet	X80
Appendix Y Preparedness Verification Job Aid*	Y84
Appendix Z Tier II Supplemental Checklists	Z88
Oil Spill Boom (Except Offshore and Fire)	Z88
Spill Response Vessels Only	Z90
Wildlife Management	Z92
Skimming System	Z94
Offshore Boom System	Z98
Fire Boom System	Z100
Dispersant Application System	Z102
Temporary Storage Device	Z104
Equipment Not Otherwise Categorized	Z106
Additional Comments	Z108
Appendix AA Photo Log	AA110
Appendix BB EVC Control Sheet	BB111

	Oil Spill Resp	onse Equ	ipment:	os	SPD T	Гracking No.			
Pre	paredness Ve	erification	Worksho	eet Pr	epar	ed by:			
Oil Spil	l Preparedness Division	Office:							
	Facility Name:						GPS Coordin	nates (decimal-degree format):
Depot	Street Address:								
nent]	City, State:								Zip:
Part I: Equipment Depot	Facility Description (est	imate number of	onsite staff and ar	ny other per	rtine	ent characteri	stics):		
Part	Check all that apply:	□ OSRO Faci	lity 🗆 On	shore Facili	ity	□ Offshore	Facility	□ 01	ther:
	\square Inventory Only	☐ Inventory an	d Verification	□ Joint P	repa	aredness Veri	fication		
Part III: Part II: Coordination OGAs and Notification	 Verification a a. BSEE Re b. Nearest c. USCG N d. Applica The prepared A copy of this 	l/or corrective ac	on and notification on District Office dent Management ce Coordination	n (documents: : Division Clenter: itory authoral time: plemental n	nt th	e date each a	gency was co	ntacte	d):der for informational
	Block 1	Docu	ment the personal revi			ipment (PPE) ble job safety l			re activities and
	☐ Hard hat	☐ Safety	gloves	Hearing p	rote	ction	Other PP	E:	
	☐ Steel-toed shoes	☐ Safety	glasses	BSEE Unif	orm				
lysis	☐ Reflective vest	□ PFD		Flight helr	net				
' Ana	☐ Steel-toed snow boo	ts 🗆 Parkas	;	Thermal g	love	es .			
afety	☐ Snow pants	☐ Aircre	w anti-exposure f	light suit					
Part IV: Safety Analysis		e there additional dressed specific t		tified or Yes / No	Sit	e-specific job	safety hazaro	d analy	ysis addendum:
Pa	If no, stop here and con	tinue onto Part V.							
	If yes, is the activity too	risky to continue	? Yes / No						
	If yes, contact appropria	ate OSPD supervis	or for further gui	dance.					
	If no, document addition this form.	nal hazards and th	nen continue onto	Part V of					

	Tier I: Records Review
eview	Oil spill response equipment preparedness verification is conducted using a tiered approach; starting with a Tier I records review (off-site and on-site) and an on-site equipment inventory. Select the authority that applies:
Part V: Records Review	□ 30 CFR §254.30: When must I revise my response plan? (d) The Regional Supervisor will periodically review the equipment inventories of OSROs to ensure that sufficient spill removal equipment is available to meet the cumulative needs of the O/Os who cite these organizations in their plans.
tV: Re	□ 30 CFR §254.40 Records. You must make all records of services, personnel, and equipment provided by OSROs or cooperatives must be made available to any authorized Bureau of Safety and Environmental Enforcement (BSEE) representative upon request.
Par	□ 30 CFR §254.43 Maintenance and periodic inspection of response equipment. (a) You must ensure that the response equipment listed in their response plan is inspected at least monthly and is maintained, as necessary, to ensure optimal performance. (b) You must ensure that records of the inspections and the maintenance activities are kept for at least 2 years and are made available to any authorized BSEE representative upon request. (NOTE: You means the owner or the operator)
	ch a copy of the records request letter to this form. Document any recordkeeping issues and detail the corrective action mmendations below, include dates if the review is/was completed offsite. Add any comments regarding the on-site equipment inventory.
Docu	ament your decision and justification to either end the verification activity or continue with a Tier II performance test.

Part VI: Tier II Performance Test

30 CFR §254.45 Verifying the capabilities of your response equipment.

(a) The Regional Supervisor may require performance testing of any spill response equipment listed in the OSRP to verify its capabilities if the equipment:

- 1) Has been modified
- 2) Has been damaged and repaired or
- 3) Has claimed effective daily recover capacity (EDRC) that is inconsistent with data otherwise available to BSEE (c) You are responsible for any required testing of equipment performance and for the accuracy of the information submitted.

Performance testing is limited to ensuring that the equipment is stored appropriately, can be mobilized for transport within a reasonable amount of time, can be turned on and sufficiently operated by personnel, and operates within manufacturer specifications. Identify the regulatory authority, document the serial number and add a brief summary of the performance test outcome. 1. Make/Model and Serial No.: ☐ Modification ☐ Damaged and repaired ☐ Inconsistent EDRC Comments: 2. Make/Model and Serial No.: \square Modification ☐ Damaged and repaired ☐ Inconsistent EDRC Comments: 3. Make/Model and Serial No.: ☐ Modification ☐ Damaged and repaired ☐ Inconsistent EDRC Comments: 4. Make/Model and Serial No.: ☐ Modification ☐ Damaged and repaired ☐ Inconsistent EDRC Comments: 5. Make/Model and Serial No.: \square Modification $\hfill\square$ Damaged and repaired ☐ Inconsistent EDRC Comments: 6. Make/Model and Serial No.: ☐ Modification ☐ Damaged and repaired ☐ Inconsistent EDRC Comments: 7. Make/Model and Serial No.: \square Modification $\hfill\square$ Damaged and repaired ☐ Inconsistent EDRC Comments: 8. Make/Model and Serial No.: \square Modification $\hfill\square$ Damaged and repaired ☐ Inconsistent EDRC Comments: 9. Make/Model and Serial No.: ☐ Modification ☐ Damaged and repaired ☐ Inconsistent EDRC Comments: 10. Make/Model and Serial No.: ☐ Damaged and repaired ☐ Inconsistent EDRC ☐ Modification Comments:

	it	Using the equipment identified for Tier II prequired per equipment category below. E					
	klis	Equipment Category		<u>Suppleme</u>	nt Checklist	(QTY)	
	Chec	Oil Spill Boom (Except Offshore and Fire)			A		
,	Equipment Verification Supplemental Checklist	Spill Response Vessels Only			В		
	men	Wildlife Management			С		
'	ble	Skimming System			D		
Part VII:	Sup	Offshore Boom System			E		
Part	tion	Fire Boom System			F		
	ficat	Dispersant Application System			G		
	/eri	Temporary Storage Device			Н		
	int \	Equipment Not Otherwise Categorized			I		
	bme	Additional Comments			J		
	qui	(Reserved for future editions)			K		
	Ξ	(Reserved for future editions)			L		
Part VIII: Tier III Deployment Exercise		The O/O may take credit for the deployme exercise is as follows: 30 CFR §254.42 Exercises for your resp frequency or location of the required exerci Supervisor may evaluate the results of the estrategies. Specify equipment from Part VI, provide T tracking number:	onse personnel and ses, equipment to be d exercises and advise th	equipme leployed an e 0/0 of a	nt. (h) The Regional S d operated, or deployi ny needed changes in r	upervisor mo ment proced esponse equ	ay require changes in the ures or strategies. The Regional ipment, procedures, or
Part IX: Data Summary		Percentage of equipment verified within OSRP:		Tier III c	onducted? Yes / No	OSPD Tra	acking Number:
	mmary	Percentage of equipment verified within depot:		Number of corrective action recommend		ecommenda	tions:
Par	Data Su	Number of equipment performance tested	onsite:	Enforcer	nent case? Yes / No	OSPD Tra	acking Number:
		Tier II Equipment performance results	Passed:		Failed:		Unavailable:
	lock	OSPD Team Lead:	Date:	Sig	nature:		Date:
Part X:	Signature Block	OSPD Team Member:	Date:	Sig	nature:		Date:
	Sign	OSPD Team Member:	Date:	Sig	nature:		Date:

Oil Spill Equipment *Preparedness Verification Job Aid**

Part 1: Pre-brief and Equipment Depot/Facility Entry Part 2: Verification Areas

Tier I: Records Review

Tier II: Equipment Performance Testing

Tier III: Deployment Exercise

Item	Verification Part 1: Pre-brief and Equipment Depot/Facility Entry
□ 1-01	Coordinate with the plan holder a minimum of 5 days in advance to schedule on-site preparedness verification meeting. Ensure that they are prepared to initiate every tier activity within the preparedness verification process.
□ 1-02	Send a verification activity notification email to the following offices/agencies at least 15 business days prior to the scheduled preparedness verification meeting: Appropriate OSPD supervisor, Nearest USCG Sector Incident Management Division (IMD) Chief, National Strike Force Coordination Center's (NSFCC's) Preparedness Coordinator at the NSFCC, and Applicable State agency with similar regulatory authority.
□ 1-03	The preparedness verification worksheet should be completed to account for all off-site records reviews prior to the verification team pre-brief. However, additional records may be reviewed at anytime during this activity.
1-04	Equipment preparedness verification meetings are prearranged and the team should utilize an ICS 214 to document the preparedness verification meeting activities.
1-05	All preparedness verification meetings shall be conducted with a minimum of two OSPD personnel, with one designated as team lead. The appropriate OSPD supervisor must approve any deviance from this minimum staffing.
□ 1-06	The team lead shall address all of the meeting attendees with a review of the entire preparedness verification process, including regulatory authority and the Tier I, II, and III goals.
1-07	Ensure a job hazard analysis is completed to include any OGA regulators. If another agency has prepared an independent job hazard analysis, obtain a copy for the administrative record.
□ 1-08	Establish contact with onsite equipment depot representatives and/or plan holder representative. All OSPD must present credentials and establish your regulatory authority.
1-09	Ensure that required equipment depot personnel are onsite. If there is any delay beyond what is reasonable, document that the requested personnel and/or equipment were unavailable to the team. Attempt to complete as much of the activity as possible.
□ 1-10	The OSPD team lead shall ensure that all members have clear job tasks, ensuring that the activity log, photo log, and appropriate checklists are being utilized and that all personnel are within line of sight of each other at all times.
□ 1-11	All OSPD onsite activities and photos must be documented as part of the official record. Any and all notes taken shall remain as part of the official record.

^{*} The Oil Spill Equipment (OSE) Preparedness Verification Job Aid is an internal OSPD document only. It is designed to assist OSPD personnel with the equipment preparedness verification activities as detailed within the OSPD Manual. The equipment verification capability (EVC) shall be followed when conducting these activities in the field. This form shall remain as part of the EVC activity administrative decision record, but shall not be released to the plan holder or OSRO representative.

Item	Verification Part 2: Tier I On-Site Records Review
□ 2-01	If an off-site records review was conducted in advance of the site visit, determine if additional on-site records review is necessary and/or appropriate. If an on-site records review is not necessary, the team may continue onto a Tier II performance test (checklist on next page). If on-site records review is necessary, go to checklist item 2-02.
□ 2-02	Utilizing an onsite conference room or other room with adequate lighting and furniture, begin the on-site records review. The team may determine that additional records need to be reviewed for any reason, at any time.
	Per 30 CFR §254.43(a), review current monthly maintenance and inventory records. The team may flag equipment for Tier II performance testing if any equipment has any of the following conditions documented: Mechanical or operational problems, operability modifications, effective daily recovery capacity discrepancies, or any associated documentation that calls into question the veracity of the record(s) that are being or have been examined.
2-04	Ensure that any records not available at the site of the inspection are submitted to OSPD for review.
2-05	Per 30 CFR §254.43(b) ensure that all types of records associated with flagged equipment are available for immediate review.
□ 2-06	30 CFR §254.42(b)(2) Successful exercise deployments of flagged equipment may be substituted for the Tier II performance test at the discretion of the verification team lead. If the team chooses to accept the Tier II substitution, all appropriate records for the deployment exercise must be reviewed and verified.
2-07	2-07 If no preparedness activities are required beyond Tier I, the appropriate EVC documentation shall be completed and placed within the administrative record for the EVC activity.

Item	Verification Part 2: Tier II Equipment Performance Testing
□ 3-01	During the review of maintenance records, in conjunction with a review of the applicable OSRO equipment inventory, equipment flagged for a Tier II performance test should be documented on the preparedness verification worksheet. Utilizing the worksheet or other activity log, request via the facility point of contact (POC) that the flagged equipment be performance tested onsite as soon as possible.
3-02	Obtain and utilize the appropriate Tier II equipment verification supplemental checklists to provide the team with a template for verifying the preparedness status and operability during the performance test. Every checklist item must be marked to document a complete and thorough EVC activity.
□ 3-03	Prior to the actual performance test and once the equipment is made available; the team shall record the current condition of each piece of equipment and document any discrepancies as compared to the inventory list.
3-04	The team lead shall ensure that all equipment performance test activities are photo documented and logged via the preparedness verification worksheet and ICS 214. The team must include, as part of the administrative record for the entire preparedness verification process, this job-aid and the corresponding equipment verification supplemental checklists.
3-05	All equipment must be fully functional on first start-up attempt. Fully functional is defined as equipment running and operable to manufacturer specifications after the first start-up attempt. Any equipment not fully functional on first start-up attempt should be repaired if possible on-site, and pass a second performance test while the team is on-site. If the equipment does not pass the second performance test it may be flagged for a Tier III deployment exercise.
3-06	The plan holder must demonstrate that the inoperable equipment has an equivalent replacement or that the unavailability does not constitute a significant reduction on their response capability. Any questions regarding a reduction in capability should be discussed with the appropriate OSPD supervisor.
3-07	Each Tier II performance test conducted per piece of equipment shall have one supplemental checklist and be properly documented within the preparedness verification worksheet. Any equipment that is fully functional on the first start-up attempt but that cannot be properly operated by the available personnel should be flagged for a Tier III deployment exercise and the 0/0 of the applicable OSRP should be referred for enforcement.
3-08	If performance testing equipment aboard a USCG inspected vessel, ensure that the performance test is limited to oil spill response equipment. Preparedness verification of the power, navigation systems, and sea worthiness of OSRO vessels are not allowed as the USCG regulates them. However, any anomalies with those specific systems shall be referred to the local USCG Sector Prevention Department, Chief of Inspections.
3-09	Once all preparedness verification activities are complete, the team lead shall complete the Oil Spill Response Equipment Preparedness Verification Worksheet. A copy of the completed form shall be provided to the plan holder POC or facility representative once the entire EVC activity has been completed.
□ 3-10	With all preparedness verification meeting attendees present, provide an oral summary of the results to the plan holder POC or facility representative. The team lead shall endeavor to answer any relevant questions or note the questions for more formal answers at a later date.
□ 3-11	If Tier III actions are not necessary, the verification meeting ends with an exit interview with all EVC activity participants. Copies of the worksheet and other applicable forms shall be emailed to the plan holder once the administrative record is complete. If a Tier III deployment exercise is warranted, continue to #4-01.

Item	Verification Part 2: Tier III Deployment Exercise
□ 4-01	Planned exercise deployments of flagged equipment may be substituted for the Tier III exercise deployment at the discretion of the verification team lead. If the team chooses to accept the Tier III substitution, that triggers an automatic exercise compliance verification requirement for OSPD personnel. The team lead shall coordinate with the appropriate OSPD staff to ensure the exercise verification is conducted per OSPD Manual, TEC-1 SOP.
□ 4-02	If there is no planned exercise deployment for the Tier III flagged equipment in the near future (as determined by the team lead) then the plan holder POC or facility representative has 48 hours from the initiation of the preparedness verification meeting to complete the Tier III deployment exercises, requested under the preparedness verification process, utilizing the authority found in 30 CFR §254.42(h), do not need to comply with 30 CFR §254.42(f), do not need to comply with 30 CFR §254.42(f) 30-day notification requirements. NOTE 2: The plan holder may use the Tier III deployment exercise for appropriate exercise credit under the exercise requirements set forth by 30 CFR §254.42.
□ 4-03	Prior to the beginning of the exercise deployment, the team lead should ensure that the equipment operators are trained to appropriately participate in the exercise deployment, under the OSPD Manual's TEC-1 SOP. Once a Tier III deployment exercise is requested, this will necessitate an exercise verification docket to be created onsite. NOTE 3: Ideally, every preparedness verification team is prepared to conduct a Tier III deployment exercise and the corresponding deployment exercise evaluation as per the OSPD Manual.
4-04	The team shall ensure that a Tier III deployment exercise by the plan holder is conducted and that it is evaluated by OSPD within 48 hours of the initiation of the preparedness verification meeting. Results from the deployment exercise shall be documented for each docket and administrative record.
4-05	The equipment preparedness verification process cannot be completed until all tier activities have been completed for all applicable dockets. Once all preparedness verification activities are completed, the team lead should refer back to items #3-08 and #3-09 with regard to completing the Oil Spill Response Equipment Preparedness Worksheet and applicable tier II supplemental forms.

Supplemental Checklist A: Oil Spill Boom (Except Offshore and Fire)	OSPD Tracking Number:	
Equipment Location (facility/depot):	Completed by:	
Equipment Name and Type:	Initial Result: ☐ Pass ☐ Unavailable ☐ Repaired Comments:	tepaired 🗆 Fail
Equipment ID Number:		
Oil Spill Equipment Preparedness Verification Evaluation	Corrective Action Determination and Comments	nd Comments
is the constraint and production of the contract of the contra	Corrective Action? Yes No Not Applicable (N/A)	(N/A) \square Not Evaluated (N/E)
A1. Is the boom stored properly and protected from the elements in a way that minimizes, to the greatest extent practicable, damage to the equipment?	Comments:	
A2. Is the boom anchoring systems (to include floats, stakes, or anything else needed to conduct booming strategies on water or near shore) stored with or near this boom? If so, how? If not, indicate any limitations to rapid deployment.	Corrective Action?	□ N/E
A3. Are all connectors, cables, and tension members functioning properly?	Corrective Action?	□ N/E
A4. <u>Check boom skin:</u> Is there any physical damage or excessive wear of any type resulting from use or storage, including holes, gouges, tears, rips, crimps, or abrasions?	Corrective Action?	□ N/E
A5. <u>Check boom skin:</u> Is there any sign of defect or deterioration in material or construction, including brittleness, irregular seal techniques, unfinished components, or poor product finishing?	Corrective Action?	□ N/E
A6. Check all metal and plastic mechanical parts: Is there any physical damage or excessive wear of any type resulting from use or storage such as cracks, breaks, abrasions, or deformation?	Corrective Action?	□ N/E
A7. Check all metal and plastic mechanical parts: Do all the appropriate parts of the boom and boom assembly have the ability to move, flex, and connect as designed? (Boom should be flexible and move freely.)	Corrective Action?	□ N/E
A8. Check all metal and plastic mechanical parts: Are there signs of defect or deterioration in material or construction? Is there corrosion? Are there poorly manufactured components or is there an overall failure of individual boom parts?	Corrective Action?	□ N/E
A9. <u>Check all metal and plastic mechanical parts:</u> Select sections of boom to deploy in water. Once deployed, do all the boom section bladders stay afloat?	Comments:	□ N/E

440 Cl111		7 - 1 - 1 - 1 - 1 - 1 - 1 - 1 - 1 - 1 -		Corrective Action? \[\Price \text{Yes} \]	□ No	N/A	□ N/E
A10. <u>Check an metal and</u> personnel during b	a piasuc mechanical part: boom deployment or duri.	ATO. <u>Check all metal and plastic mechanical parts.</u> Is utere a potential safety nazaru to response personnel during boom deployment or during any other aspect of boom operation?	y nazaru to response om operation?	Comments:			
A11. Are there any obvious probeing able to perform onwith a skimming system?	ous problems with the borr on-water oil containn ystem?	A11. Are there any obvious problems with the boom that might prevent a towing vessel from being able to perform on-water oil containment and recovery operations in conjunction with a skimming system?	owing vessel from ons in conjunction	Corrective Action?	□ N ₀	N/A	□ N/E
A12. Does any part of the boom sho could result in spillage of the co operator deploying the boom?	A12. Does any part of the boom show signs of wear, damage, faulty could result in spillage of the contained oil or create safety has operator deploying the boom?		design, or deterioration that ards for the on-water	Corrective Action?	□ No	N/A	□ N/E
A13. Lifting points: Is th or other imperfecti means from storag	Lifting points: Is there rust or are there deform: or other imperfections that might result in failu means from storage location, trailers, or boats?	A13. <u>Lifting points</u> : Is there rust or are there deformations in the metal, damage, cracks in welds, or other imperfections that might result in failure when moving the boom by crane or other means from storage location, trailers, or boats?	mage, cracks in welds, _oom by crane or other	Corrective Action?	ON O	N/A	□ N/E
A14. Boom anchoring sy of major abrasions, premature failure v	Boom anchoring systems: Are floats, anchors of major abrasions, cracks, surface ruptures, premature failure when deployed on water?	A14. Boom anchoring systems: Are floats, anchors, and other parts of the anchoring systems free of major abrasions, cracks, surface ruptures, or other imperfections that could result in premature failure when deployed on water?	nchoring systems free nat could result in	Corrective Action?	0N	N/A	□ N/E
A15. Boom section conn lock connectors mc	A15. Boom section connectors: Are the boom section connectors in lock connectors move freely and stay secure when deployed o		good condition and do quick- n water?	Corrective Action?	□ No	N/A	□ N/E
A16. When multiple boom sections are danchoring systems, is there any evic connectors, anchors, and/or floats?	om sections are deployed is is there any evidence of rs, and/or floats?	A16. When multiple boom sections are deployed on water and secured with appropriate anchoring systems, is there any evidence of failure from any portion of the boom, connectors, anchors, and/or floats?	h appropriate of the boom,	Corrective Action?	ON O	N/A	□ N/E
A17. Is soft boom stored with or near t storage, and usability if deployed.	d with or near this boom? lity if deployed.	A17. Is soft boom stored with or near this boom? If so, check its condition, appropriateness of storage, and usability if deployed.	appropriateness of	Corrective Action?	ON	N/A	□ N/E
Document results from 1	Tier II Performance testir	Document results from Tier II Performance testing below and for any follow-up conducted at a later date. Only one OSPD tracking number shall be used per Tier II test. Utilize the results section	w-up conducted at a later	date. Only one OSPD trac	king number shall be use	ed per Tier II test. Utilize 1	the results section
Verification Results	ın Results	Verification	fication Results	Verification Results	n Results	Verification Results	on Results
Date:		Date:		Date:		Date:	
□ Pass □ Unavailable □ Repaired □ Fail	Comment:	☐ Pass ☐ Unavailable ☐ Repaired ☐ Fail	Comment:	☐ Pass ☐ Unavailable ☐ Repaired ☐ Fail	Comment:	☐ Pass ☐ Unavailable ☐ Repaired ☐ Fail	Comment:

Supplem	ental Checklist B: S	Supplemental Checklist B: Spill Response Vessels Only	els Only	OSPD Tracking Number:			
Equipment Location (facility/depot):	cility/depot):			Completed by:			
Equipment Name and Type:	уре:			Initial Comments:	Initial Result: 🗆 Pass 🗀 Unavailable 🗀 Repaired	vailable Repaired	□ Fail
Equipment ID Number:							
Oil Spill Eq	Oil Spill Equipment Preparedness Verifica	lness Verification E	tion Evaluation	Corre	Corrective Action Determination and Comments	nination and Comn	nents
B1. What is the length of the Vessel intended by the manufacturer?	of the Vessel? Is the vesse anufacturer?	What is the length of the Vessel? Is the vessel capable of operating in the environment intended by the manufacturer?	the environment	Comments:		Not Applicable (N/A)	□ Not Evaluated (N/E)
B2. Does the vessel of a Inspection?	a USCG Issued Certificate	Does the vessel of a USCG Issued Certificate of Inspection? If so, is there a valid Certificate of Inspection?	re a valid Certificate of	Corrective Action?	es 🗆 No 🗎 N/A	N/E	
B3. Is the vessel able to limitations on the a	Is the vessel able to get underway using its own propulsion syster limitations on the ability for the vessel to get underway properly?	Is the vessel able to get underway using its own propulsion systems? Are there any obvious limitations on the ability for the vessel to get underway properly?	Are there any obvious	Comments:	es 🗆 No 🗎 N/A	N/E	
B4. Are there any other p recovery operations?	r problems that might pro	Are there any other problems that might prevent the vessel from being able to perform oil recovery operations?	ng able to perform oil	Comments:	es 🗆 No 🗎 N/A		
Document results from	Tier II Performance testir	Document results from Tier II Performance testing below. Only one OSPD tracking number shall be used per Tier II test. Utilize the results section below for any follow-up conducted at a later date.	tracking number shall be	used per Tier II test. Utili:	ze the results section belc	ow for any follow-up cond	ducted at a later date.
Verification Results	on Results	Verification Results	ın Results	Verification Results	n Results	Verification Results	on Results
Date:		Date:		Date:		Date:	
□ Pass□ Unavailable□ Repaired□ Fail	Comment:	☐ Pass ☐ Unavailable ☐ Repaired ☐ Fail	Comment:	☐ Pass ☐ Unavailable ☐ Repaired ☐ Fail	Comment:	☐ Pass ☐ Unavailable ☐ Repaired ☐ Fail	Comment:

This page intentionally left blank.

Suppl	Supplemental Checklist C: Wildlife Management	C: Wildlife Manage	ment	OSPD Tracking Number:			
Equipment Location (facility/depot):	:ility/depot):			Completed by:			
Equipment Name and Type:	/pe:			Initial Comments:	Result: 🗆 Pass 🗀 Una	Initial Result: 🗆 Pass 🗀 Unavailable 🗀 Repaired 🗀 Fail	□ Fail
Equipment ID Number:							
Oil Spill Eq	Oil Spill Equipment Preparedness Verification Evaluation	lness Verification E	valuation	Corre	ctive Action Detern	Corrective Action Determination and Comments	nents
C1. Is the wildlife mana	Is the wildlife management equipment transport container in	sport container in satisfac	satisfactory condition?	Corrective Action?	No	□ Not Applicable (N/A) □ Not	□ Not Evaluated (N/E)
C2. Are the wildlife reh operational?	Are the wildlife rehabilitation trailer and/or other wildlife management-related trailers operational?	· other wildlife managem	ent-related trailers	Corrective Action?	es □ No □ N/A	□ N/E	
C3. Does the propulsion	Does the propulsion system operate properly?	ly?		Corrective Action?	es \square No \square N/A	□ N/E	
C4. Are the wildlife man the elements in a w equipment?	Are the wildlife management equipment and/or trailers stored properly and protected from the elements in a way that minimizes, to the greatest extent practicable, damage to the equipment?	d/or trailers stored prope greatest extent practical	erly and protected from ole, damage to the	Corrective Action?	es \square No \square N/A	□ N/E	
C5. When connected to loud warning sounc guns within the ma	When connected to propane tanks and set for operation, do the hazing guns produce their loud warning sound at set intervals? Are all of the propane tanks used to operate the hazing guns within the manufacturer's established lifespan?	or operation, do the hazir. of the propane tanks use lifespan?	g guns produce their d to operate the hazing	Corrective Action?	es □ No □ N/A	□ N/E	
C6. Does any part of the wild! design, or deterioration th hazards for the operator?	Does any part of the wildlife management equipment show signs of wear, damage, faulty design, or deterioration that could result in malfunctioning equipment or create safety hazards for the operator?	quipment show signs of v malfunctioning equipmer	vear, damage, faulty nt or create safety	Corrective Action? Tes	es □ No □ N/A	N/E	
Oocument results from T	Fier II Performance testin	ig below. Only one OSPD	tracking number shall be	Document results from Tier II Performance testing below. Only one OSPD tracking number shall be used per Tier II test. Utilize the results section below for any follow-up conducted at a later date.	ze the results section belo	ow for any follow-up cond	ducted at a later date.
Verification Results	n Results	Verification Results	on Results	Verification Results	n Results	Verification Results	on Results
Date:		Date:		Date:		Date:	
□ Pass□ Unavailable□ Repaired□ Fail	Comment:	☐ Pass☐ Unavailable☐ Repaired☐ Fail	Comment:	☐ Pass ☐ Unavailable ☐ Repaired ☐ Fail	Comment:	☐ Pass☐ Unavailable☐ Repaired☐ Fail	Comment:

This page intentionally left blank.

	Supplemental Checklist D: Skimming	sklist D: Skimming System	OSPD Tracking Number:
Equ	Equipment Location (facility/depot):		Completed by:
Edu	Equipment Name and Type:		Initial Result: Pass Unavailable Repaired Fail Comments:
Equ	Equipment ID Number:		
	Oil Spill Equipment Preparedness Verificati	rredness Verification Evaluation	Corrective Action Determination and Comments
D1.	Check or write-in skim-head type:	□ Weir □ Brush □ □ Drum □ Belt □ □ Disc □	Comments:
D2.	Check all that apply or write-in included support systems:	☐ Crane ☐ Trailer ☐ Hydraulic System ☐ Other:	Comments:
D3.	Do the boom and outrigger deploy and operate properly?	operate properly?	Corrective Action? \square Yes \square No \square Not Applicable (N/A) \square Not Evaluated (N/E) Comments:
D4.	Are all winches, cables, and blocks functioning properly?	tioning properly?	Corrective Action? Nes No N/A Comments:
D5.	Lifting points: Is there rust or are ther or or or or or other imperfections that might resumeans from storage location, trailers or	Lifting points: Is there rust or are there deformations in the metal, damage, cracks in welds, or other imperfections that might result in failure when moving the load by crane or other means from storage location, trailers or boats? Has the crane been load test certified?	Corrective Action? Nes No N/A Comments:
D6.	Does any part of the skimming system deterioration that could result in malfi operator?	Does any part of the skimming system show signs of wear, damage, faulty design, or deterioration that could result in malfunctioning equipment or create safety hazards for the operator?	Corrective Action? No Prescrive Action. N
D7.	Is the lifting sling in satisfactory condit certified?	Is the lifting sling in satisfactory condition? If required, has the sling been load test certified?	Comments:
D8.		If applicable, is the skimming system transport trailer in satisfactory condition?	Comments:
D9.	If applicable, is the skimming system equipment stored properly elements in a way that minimizes, to the greatest extent practica equipment?	If applicable, is the skimming system equipment stored properly and protected from the elements in a way that minimizes, to the greatest extent practicable, damage to the equipment?	Comments:

	Corrective Action? \square Yes \square No \square \square N/A	
D10. Is there any evidence of current or past leakage from any of the hoses or connections? Are there drip pans or sorbent pads for secondary leak containment available to operators?	Comments:	
D11. Hoses and hose connections: Are hoses free of abrasions, cracks, surface bubbles, or other imperfections that could result in premature failure? Also, are there signs of multiple repairs of the hoses?	Comments:	
D12. Hoses and hose connections: Are the hose connections in good condition and do quick-lock connectors move freely?	Comments:	
D13. Hoses and hose connections: Is there any evidence of current or past leakage from any of the hose clamps or connections?	Comments:	
D14. Flotation devices: Do the devices show evidence of damage from impacts, degradation from environmental conditions, excessive wear, brittleness, or other problems that would impact the buoyancy of the device?	Comments:	
D15. Moving Parts: Request that the oil spill removal organization operates each selected prime mover and pump onsite and verified during operation whether the prime mover starts.	Comments:	
D16. Moving Parts: If applicable, is hydraulic or pneumatic pressure at level needed to operate equipment?	Comments:	
D17. Moving Parts: Do impellers, screws, rollers, belts, doors, drive mechanisms, or other moving parts move and operate as designed?	Comments:	
D18. Moving Parts: Do valves, handles, or other moving parts move and operate as designed?	Comments:	
D19. Moving Parts: Do moving parts have guards to prevent harm to the operator?	Comments:	
D20. Moving Parts: Do any of the parts show signs of wear or damage that could result in their failure to move freely and reduce skimming capacity?	Comments:	

D21. Construction Integ damage, or deterio	rity: Does any part of the ration that could preven	D21. Construction Integrity: Does any part of the prime mover or pump show signs of wear, damage, or deterioration that could prevent that equipment from operating as designed?	ow signs of wear, rating as designed?	Corrective Action?	es	□ N/E	
D22. If applicable, do the communications systems function properly?	e communications systen	ns function properly?		Corrective Action?	es \square No \square N/A		
D23. If applicable, do the	e remote sensing instrum	D23. If applicable, do the remote sensing instruments function properly?		Corrective Action?	es 🗆 No 🗎 N/A	□ N/E	
D24. Safety: Do automat	ed safety shutdown syst	D24. Safety: Do automated safety shutdown systems trip at preset levels?		Corrective Action?	es 🗆 No 🗎 N/A	□ N/E	
D25. Safety: Do any part problems with tho:	Safety: Do any parts of the prime mover or pump poproblems with those parts been properly resolved?	D25. Safety: Do any parts of the prime mover or pump pose risks to the operator and, if so, have problems with those parts been properly resolved?	erator and, if so, have	Corrective Action? □ Yes	es \square No \square N/A	□ N/E	
Document results from	lier II Performance testii	Document results from Tier II Performance testing below. Only one OSPD tracking number shall be used per Tier II test. Utilize the results section below for any follow-up conducted at a later date.	racking number shall be u	used per Tier II test. Utiliz	ce the results section belo	ow for any follow-up cond	ducted at a later date.
Verification Results	n Results	Verification Results	n Results	Verification Results	n Results	Verification Results	on Results
Date:		Date:		Date:		Date:	
☐ Pass ☐ Unavailable ☐ Repaired ☐ Fail	Comment:	☐ Pass ☐ Unavailable ☐ Repaired ☐ Fail	Comment:	□ Pass□ Unavailable□ Repaired□ Fail	Comment:	□ Pass □ Unavailable □ Repaired □ Fail	Comment:

This page intentionally left blank.

	Supplemental Checklist E: Offshore Boom System	OSPD Tracking Number:	
Equ	Equipment Location (facility/depot):	Completed by:	
Equ	Equipment Name and Type:	Initial Result: Pass Unavailable Repaired Fail Comments:	
Equ	Equipment ID Number:		
	Oil Spill Equipment Preparedness Verification Evaluation	Corrective Action Determination and Comments	
E1.	Check all that apply or write-in	Comments:	
E2.	If applicable, is the offshore boom system transport trailer in satisfactory condition?	Corrective Action? Yes No Not Applicable (N/A) Comments:	Not Evaluated (N/E)
E3.	Is the boom stored properly and protected from the elements in a way that minimizes, to the greatest extent practicable, damage to the equipment?	Corrective Action? Yes No NA N/E Comments:	
E4.	Check boom skin: Is there any physical damage or excessive wear of any type resulting from use or storage, including holes, gouges, tears, rips, crimps, or abrasions?	Corrective Action? Yes No NA N/E Comments:	
E5.	Check boom skin: Are there any signs of defect or deterioration in material or construction, including brittleness, irregular seal techniques, unfinished components or poor product finishing?	Corrective Action? Yes No NA N/E Comments:	
E6.	Lifting points: Is there rust or are there deformations in the metal, damage, cracks in welds, or other imperfections that might result in failure when moving the load by crane or other means from storage location, trailers or boats? Has the crane been load test certified?	Corrective Action? Yes No N/A N/E Comments:	
E7.	Is there any physical damage such as cracks, breaks, abrasions, or deformation, or excessive wear of any type resulting from use or storage?	Corrective Action? Yes No N/A Comments:	
E8.	Do all the appropriate parts of the boom and boom assembly have the ability to move, flex or connect as designed? Parts should move freely.	Corrective Action? Yes No NA N/E Comments:	
E9.	Are there signs of defect or deterioration in material or construction? Is there corrosion or are there poorly manufactured components or an overall failure of individual boom parts?	Corrective Action?	

				Corrective Action? Yes	es \square No \square N/A	□ N/E	
E10. Select sections of boinflated?	om to inflate. Once infla	E10. Select sections of boom to inflate. Once inflated, do all the boom section bladders stay inflated?	n bladders stay	Comments:			
				Corrective Action? Yes	es 🗆 No 🗀 N/A	□ N/E	
E11. Is there a potential safety hazard other aspect of boom operations?	safety hazard to respons n operations?	E11. Is there a potential safety hazard to response personnel during boom deployment or any other aspect of boom operations?	deployment or any	Comments:			
				Corrective Action? Yes No	es □ No □ N/A	□ N/E	
E12. Does any part of the offshore boom system show signs of wear, that could prevent it from operating as designed?	Does any part of the offshore boom system show : that could prevent it from operating as designed?	show signs of wear, damag gned?	damage, or deterioration	Comments:			
Document results from Ti	ier II Performance testin	Document results from Tier II Performance testing below. Only one OSPD tracking number shall be used per Tier II test. Utilize the results section below for any follow-up conducted at a later date.	racking number shall be u	used per Tier II test. Utiliz	e the results section belo	w for any follow-up cond	lucted at a later date.
Verification Results	ı Results	Verification Results	n Results	Verification Results	n Results	Verification Results	n Results
Date:		Date:		Date:		Date:	
☐ Pass ☐ Unavailable ☐ Repaired ☐ Fail	Comment:	☐ Pass ☐ Unavailable ☐ Repaired ☐ Fail	Comment:	☐ Pass ☐ Unavailable ☐ Repaired ☐ Fail	Comment:	☐ Pass ☐ Unavailable ☐ Repaired ☐ Fail	Comment:

	Supplemental Checklist F: Fire Boom System	OSPD Tracking Number:	
Equ	Equipment Location (facility/depot):	Completed by:	
Equ	Equipment Name and Type:	Initial Result: Pass Unavailable Repaired Fail Comments:	
Equ	Equipment ID Number:		
	Oil Spill Equipment Preparedness Verification Evaluation	Corrective Action Determination and Comments	
F1.	Check all that apply or write-in	Comments:	
F2.	If applicable, is the fire boom system transport trailer in satisfactory condition?	Comments: Comments:	d (N/E)
F3.	Is the fire boom towing system (to include floats, bridals, cables, cooling/pump systems, and anything else needed to conduct <i>in situ</i> burn operations on water) stored with or near the fire boom? If so, how? If not, indicate any limitations to rapid deployment.	Corrective Action?	
F4.	Is the fire boom system stored properly and protected from the elements in a way that minimizes, to the greatest extent practicable, damage to the equipment?	Corrective Action? No N/A N/E No/E No/E	
F5.	Are the contained oil igniters collocated with the fire boom and in good working condition?	Corrective Action? No N/A N/E No/E No/E	
F6.	Has the fire boom been reconditioned from prior use? If so, note the date of use and verify that it is operational in its current state and account for this conditional state when completing the remainder of the fire boom evaluation.	Corrective Action?	
F7.	Check fire boom skin: Is there any physical damage or excessive wear of any type resulting from use or storage, including holes, gouges, tears, rips, crimps, or abrasions?	Corrective Action? Nes No NA N/E Comments:	
F8.	Is there rust or are there deformation in the metal damage, cracks in welds or other imperfections that might result in failure when moving the fire boom by crane or other means from storage location, trailers, or boats?	Corrective Action?	
F9.	Check fire boom skin: Are there any signs of defect or deterioration in material or construction, including brittleness, irregular seal techniques, unfinished components or poor product finishing?	Corrective Action? \square Yes \square No \square N/A \square N/E Comments:	

				V Caraitte A caritations	I I	N A	r
F10. Do all the appropric flex or connect as d	Do all the appropriate parts of the fire boom and boom flex or connect as designed? Parts should move freely.	F10. Do all the appropriate parts of the fire boom and boom assembly have the ability to move, flex or connect as designed? Parts should move freely.	the ability to move,	Comments:	ON I		n
F11. Is there any evidenc there drip pans or s	ce of current or past leak: sorbent pads for secondal	F11. Is there any evidence of current or past leakage from any of the hoses or connections? Are there drip pans or sorbent pads for secondary leak containment available to operators?	or connections? Are able to operators?	Comments:	es □ No □ N/A	N/E	m
F12. Select sections of fir afloat and does the	Select sections of fire boom to deploy in water. Once deploye afloat and does the cooling/pump system operate properly?	Select sections of fire boom to deploy in water. Once deployed, does the fire boom stay afloat and does the cooling/pump system operate properly?	ne fire boom stay	Comments:	es \square No \square N/A	N/E	m
F13. Are floats, towing sy major cracks, hose I failure when deploy	Are floats, towing systems, and other parts of the f. major cracks, hose ruptures, or other mechanical is failure when deployed for <i>in situ</i> burn operations?	Are floats, towing systems, and other parts of the fire boom cooling/pump systems free of major cracks, hose ruptures, or other mechanical issues that could result in premature failure when deployed for <i>in situ</i> burn operations?	ump systems free of ult in premature	Comments:	es \square No \square N/A		m
F14. Is there a potential any other aspect of operator and, if so, l	safety hazard to response boom operations? Do any have problems with them	F14. Is there a potential safety hazard to response personnel during fire boom deployment or any other aspect of boom operations? Do any parts of the fire boom system pose risks to the operator and, if so, have problems with them been properly resolved?	oom deployment or stem pose risks to the	Comments:	es □ No □ N/A	N/E	m
F15. Are there any probl able to perform on-	lems with the fire boom ti water oil containment an	F15. Are there any problems with the fire boom that might prevent a towing vessel from being able to perform on-water oil containment and <i>in situ</i> burn operations?	g vessel from being	Comments:	sa □ No □ N/A	□ N/E	m
F16. Does any part of the that could result in operator deploying	e fire boom show signs of spillage of the contained the fire boom or collectir	F16. Does any part of the fire boom show signs of wear, damage, faulty design, or deterioration that could result in spillage of the contained oil or create safety hazards for the on-water operator deploying the fire boom or collecting burnable oil for <i>in situ</i> burn operations?	ign, or deterioration 1s for the on-water burn operations?	Corrective Action?	es □No □ N/A	□ N/E	m
F17. Do automated safet	F17. Do automated safety and shutdown system trip at preset leve	trip at preset levels?		Corrective Action?	sa □ No □ N/A	□ N/E	E
Document results from T	Document results from Tier II Performance testing below. Only one	ig below. Only one OSPD ti	racking number shall be	: OSPD tracking number shall be used per Tier II test. Utilize the results section below for any follow-up conducted at a later date.	re the results section belo	w for any follow-up con	ducted at a later date.
Verification Results	n Results	Verification Results	n Results	Verification Results	n Results	Verificati	Verification Results
Date:		Date:		Date:		Date:	
□ Pass□ Unavailable□ Repaired□ Fail	Comment:	□ Pass□ Unavailable□ Repaired□ Fail	Comment:	☐ Pass ☐ Unavailable ☐ Repaired ☐ Fail	Comment:	□ Pass □ Unavailable □ Repaired □ Fail	Comment:

	Supplemental Checklist G: Dispersant Application System	OSPD Tracking Number:	
Equ	Equipment Location (facility/depot):	Completed by:	
Equ	Equipment Name and Type:	$\begin{tabular}{ll} \textbf{Initial Result:} & \square \ \textbf{Pass} \ \square \ \textbf{Unavailable} \ \square \ \textbf{Repaired} \\ \textbf{Comments:} \end{tabular}$	ed 🗆 Fail
Equ	Equipment ID Number:		
	Oil Spill Equipment Preparedness Verification Evaluation	Corrective Action Determination and Comments	mments
G1.	Check the platform that the dispersant application system is or is intended to be installed within:	Comments:	
G2.	Is dispersant collocated with the dispersant system platform? If yes, document the type and quantity of dispersant. If no, document the logistics necessary to obtain dispersant for onwater operations.	Corrective Action? Yes No Not Applicable (N/A) Comments:	Not Evaluated (N/E)
G3.	Does the propulsion system operate properly?	Corrective Action? Yes No NA Comments:	□ N/E
G4.	If applicable, is the dispersant stored properly and protected from the elements in a way that minimizes, to the greatest extent practicable, chemical deterioration?	Corrective Action? Yes No N/A	□ N/E
G5.	Does all of the dispersant application apparatus work properly?	Corrective Action? Nes No NA Comments:	□ N/E
G6.	Are all hoses free of abrasions, cracks, surface bubbles, or other imperfections that could result in premature failure? Also, are there signs of multiple repairs of the hoses?	Corrective Action? Yes No N/A	□ N/E
G7.	Are the hose connections in good condition? Is there any evidence of current or past leakage from any of the hoses or connections?	Corrective Action? Yes No N/A Comments:	□ N/E
G8.	Preparedness team should request that the equipment be operated as circumstances allow.	Corrective Action? No No NA	□ N/E

The team should witness the al whether impellers, screws, roll move and operate as designed.	vitness the ability of the u, screws, rollers belts, doc as designed.	The team should witness the ability of the unit to move water, and verify during operation whether impellers, screws, rollers belts, doors, drive mechanisms or other moving parts move and operate as designed.	ify during operation ther moving parts	Comments:			
G9. Do any of the parts freely and/or redu	Do any of the parts show signs of wear or damage the freely and/or reduce dispersant application volume?	G9. Do any of the parts show signs of wear or damage that could result in their failure to move freely and/or reduce dispersant application volume?	their failure to move	Corrective Action?	es \square No \square N/A	□ N/E	
G10. Does any part of the deterioration that create a safety haz	Does any part of the dispersant application apparatus show sign deterioration that could prevent the dispersant applicator from create a safety hazard for the operator and/or crew?	s show sign cator from	is of wear, damage, or operating as designed or	Corrective Action? \(\text{Yes} \) No Comments:	es \square No \square N/A	□ N/E	
Document results from	Tier II Performance testin	Document results from Tier II Performance testing below. Only one OSPD tracking number shall be used per Tier II test. Utilize the results section below for any follow-up conducted at a later date.	racking number shall be u	used per Tier II test. Utili:	ze the results section belc	ow for any follow-up cond	ducted at a later date.
Verificatio	Verification Results	Verification Results	n Results	Verification Results	n Results	Verificatio	Verification Results
Date:		Date:		Date:		Date:	
☐ Pass ☐ Unavailable ☐ Repaired ☐ Fail	Comment:	☐ Pass ☐ Unavailable ☐ Repaired ☐ Fail	Comment:	□ Pass □ Unavailable □ Repaired □ Fail	Comment:	☐ Pass ☐ Unavailable ☐ Repaired ☐ Fail	Comment:


	Supplemental Checklist H: Temporary Storage Device	OSPD Tracking Number:	
Equ	Equipment Location (facility/depot):	Completed by:	
Equ	Equipment Name and Type:	Initial Result: Comments:	
Equ	Equipment ID Number:		
	Oil Spill Equipment Preparedness Verification Evaluation	Corrective Action Determination and Comments	
H1.	Check all that apply or write-in	Comments:	
	included support systems:		
H2.	Is the temporary storage device transport trailer in satisfactory condition?	Comments:	I (N/E)
НЗ.	Is the temporary storage device stored properly and protected from the elements in a way that minimizes, to the greatest extent practicable, damage to the equipment?	Comments:	
H4.	Lifting (tie down and tow points): Does rope of any kind show signs, as applicable, of deterioration, abrasion, wear dry rot, rust, or damage; i.e., conditions that would reduce its strength?	Corrective Action?	
Н5.	Barges and Bladders: Do the devices show evidence, as applicable, of damage from impacts, exposure to chemicals, degradation from environmental conditions, excessive wear, brittleness, rust, or other problems that would impact the buoyancy of the device or its ability to contain oil?	Comments:	
Н6.	If condition and operability of devices is in question, the operator(s) should be requested to test the barges, fill tanks with water, or inflate bladders with air to verify their ability to perform as designed.	Comments:	
Н7.	For vessel Temporary Storage Device's (TSDs), does any part of the vessel show signs of fatigue damage, faulty design, or deterioration that could result in spillage of the collected oil or create safety hazards for the operator.	Comments:	

Document results from	Tier II Performance testir	Document results from Tier II Performance testing below. Only one OSPD tracking number shall be used per Tier II test. Utilize the results section below for any follow-up conducted at a later date.	racking number shall be ı	used per Tier II test. Utili	ze the results section belo	ow for any follow-up conc	ducted at a later date.
Verificati	Verification Results	Verification Results	n Results	Verification Results	on Results	Verification Results	on Results
Date:		Date:		Date:		Date:	
☐ Pass ☐ Unavailable ☐ Repaired ☐ Fail	Comment:	☐ Pass ☐ Unavailable ☐ Repaired ☐ Fail	Comment:	☐ Pass ☐ Unavailable ☐ Repaired ☐ Fail	Comment:	□ Pass□ Unavailable□ Repaired□ Fail	Comment:

Supplemental Checklist I: Equipment Not Otherwise Categorized	OSPD Tracking Number:	
Equipment Location (facility/depot):	Completed by:	
Equipment Name and Type:	Initial Result: Pass Unavailable Repaired Fail Comments:	
Equipment ID Number:		
Oil Spill Equipment Preparedness Verification Evaluation	Corrective Action Determination and Comments	
11. Write-in any additional support equipment that is part of this evaluation:		
12.	Corrective Action? \square Yes \square No \square Not Applicable (N/A) \square Not Evaluated (N/E) Comments:	ed (N/E)
13.	Corrective Action? Nes No NA N/E Comments:	
14.	Corrective Action? Ves No N/A N/E Comments:	
15.	Corrective Action? No N/A Comments:	
16.	Corrective Action? No N/A N/E Comments:	
17.	Corrective Action? No N/A No N/E Comments:	

				Voc	N/N N/N	1 N /E	
.83				Comments:			
19.				Corrective Action?	es 🗆 No 📗 N/A		
110.				Comments:	es 🗆 No 📗 N/A	□ N/E	
111.				Comments:	es \square No \square N/A		
112.			1	Comments:	es \square No \square N/A	□ N/E	
113.				Comments:	es □No □ N/A	□ N/E	
Document results from	Tier II Performance testir	Document results from Tier II Performance testing below. Only one OSPD tracking number shall be used per Tier II test. Utilize the results section below for any follow-up conducted at a later date.	racking number shall be ı	used per Tier II test. Utiliz	ze the results section belc	w for any follow-up cond	ducted at a later date.
Verification Results	on Results	Verification Results	n Results	Verification Results	n Results	Verification	Verification Results
Date:		Date:		Date:		Date:	
□ Pass □ Unavailable □ Repaired □ Fail	Comment:	☐ Pass ☐ Unavailable ☐ Repaired ☐ Fail	Comment:	☐ Pass☐ Unavailable☐ Repaired☐ Fail	Comment:	□ Pass □ Unavailable □ Repaired □ Fail	Comment:

Supplemental Checklist J: Additional Comments	OSPD Tracking Number:
Equipment Location (facility/depot):	Completed by:
Equipment Name and Type:	Initial Result: ☐ Pass ☐ Unavailable ☐ Repaired ☐ Fail Comments:
Equipment ID Number:	
Oil Spill Equipment Preparedness Verification Evaluation: Additional Comments	ation Evaluation: Additional Comments
J1. Additional comments from checklist item number:	
J2. Additional comments from checklist item number:	



Date/Time:
OSPD Photo Log

OSPD Photo Log	Log Date/Time:	OSPD Tracking Number:	Photographer(s):	
				_ (
Picture #: Date:	Photographer:	Picture #: Date:	Photographer:	
Description:		Description:		
Person(s) Photographed:		Person(s) Photographed:		

EVC Control Sheet			
Docket #:		OSRP Name:	
OSPD Tracking #:			Date:
	T		
OSRO:	City, State:		
☐ Inventory Only	☐ Inventory and V	erification/	☐ Joint Preparedness Verification
Tier I: Requested date:	Received date	:	Completed date:
Tier II: □ Pas	sed 🗆 Faile	ed □l	Jnavailable
Comment:			
Tier III: Date:			
Comment:			
Enforcement referral:	□Yes	□No	
Conducted by:			

Incident Response and Notification Capability: Appendix Reference

Incident Preparedness Analysis Data Sheet Summary of Findings and Potential Non-Compliance Citation(s): check all that apply Incident Preparedness Analysis Type:
------ Part II ☐ Both ☐ Compliance Verified? **OSRP Name:** ☐ Enforcement OSPD Tracking Number: Corrective Action Recommendation ☐ OSRP Revision Tracking Number: IPA Initiated Date: | Plan-Holder: #2 ☐ Enforcement OSPD Tracking Number: Corrective Action Recommendation Pollution Preparedness Analyst(s): ☐ OSRP Revision Tracking Number: ☐ 30 CFR §254. OSPD Tracking No. incident Response: Incident Date: Narrative: # \vdash #1

Complete Data Sheet as necessary.

No

No further action required.

Yes

State Spill Report #

Location: (Physical Address or GPS coordinates)

☐ Enforcement OSPD Tracking Number:

☐ Enforcement OSPD Tracking Number:

☐ OSRP Revision Tracking Number:

☐ 30 CFR §254.

#3

☐ Corrective Action Recommendation

☐ OSRP Revision Tracking Number:

☐ 30 CFR §254.

#4

☐ Corrective Action Recommendation

Recommendation Only Recommendation Only Recommendation Only Recommendation Only ☐ Recommendation Only Recommendation Only Recommendation Only Recommendation Only Compliance Verification Method OSRP Revision Incident Preparedness Analysis Corrective Action Recommendations □ INC Oil Pollution Incident Preparedness Analysis: Action Items 2 3 4

- 1	
Š.	

IPA Checklist

Requirements	Record Observations, Provide Compliance Evidence and Comments
 NRC/Incident report: Is the incident report accurate and complete? Is the spill one barrel or more? Is the spill 50 barrels or more? 	Attach original and updated (if required) incident reports
 Witness statements: (if applicable) Are witness statements available and complete? Confirm details with witnesses. Any other records from witnesses; e.g., photos. 	Attach record of conversation, witness statements, photos
Risk assessment/Job safety analysis Completed, approved, and available as described in their OSRP?	Attach risk assessment, evidence of implementation
Documents/Records:	Attach documents/records or list documents with version number/date
 Incident Timeline: (as necessary) Obtain from BSEE Region or District Field Offices the sequence of events. that lead to the incident. Sequence of events following the incident. 	
 Non-Compliance Analysis: Sequence of events leading to non-compliance. Relative significance of causes for non-compliance. Risk assessment of non-compliance reoccurring. 	Attach risk assessment
System Improvements: Recommendations for addressing non-compliance: Regulatory/Notice to Lessees interpretation. Oil Spill Response Plan (OSRP) revision. OSRP implementation. Contractor monitoring and evaluation.	
 Non-Adoption Risk Assessment: Potential effect of another similar incident (on response personnel, response organization, etc.). Relative significance of incident causes and effects. 	Attach risk assessment
Review any documented historical noncompliance. Review any incidents of noncompliance or other violations. See Enforcement Standard Operating Procedures document for enforcement recommendation(s). Complete Non-compliance Record.	Attach incident investigation report

IRC Control Sheet				
Docket #:	OSRP Name:		OSRP Name:	
OSPD Tracking #:				Date:
Incident/ Response:	NRC#:			State Spill Report #:
Activity Date:	Location/GPS Coordinates:			
Enforcement Activity Code:	Conducted by:			
	Reviewed by:			

Standard Operating Procedure (SOP) for Enforcement: Appendix Reference

Appendix EE ENF Control Sheet......EE117
Appendix FF Non-compliance Record Template......FF118

ENF Control Sheet Docket #: **OSRP Name:** OSPD Tracking #: Date: Reviewed by: Date: Request for Signed by: Date: Information Received Date: ENF Compliance Block Initiated by: Warning Facility Shut-In \square Yes \square No □Yes □No □E-802 □E-801 By: By: □E-821 □E-831 □E-832 □E-841 □E-842 □G-803 Reviewed by: Date: ☐ Other:_____ Signed by: Date: Comments: ☐ No Further Action □ Corrected Rescinded Close Out Letter □Appealed Reviewed by: Date: Signed by: Date:

Date Correct:

Rescind Date:

Appealed Date:

Corrective Action:

OSPD NON-COMPLIANCE RECORD: #I-02945-20140815 GULF OIL SPILL PREPAREDNESS SECTION

Type of Violation: Failed to submit an Oil Spill Response Plan as per 30 CFR 254.1

Date Submitted: August 15, 20XX

1. Violator:

(Operator of Facility) XXX Street, Suite X Houston, Texas 77002

Business Phone: (999) 999-9999

Operator Representative: Mr. X Representative

2. <u>Location of Violation:</u>

N/A

3. Nature of the Violation:

Following a review of BSEE records for (Operator), it was discovered that the Operator failed to submit an Oil Spill Response Plan (OSRP) for facilities located seaward of the coast line as required by 30 CFR 254.1.

First violation: Operating facilities without an approved regional Oil Spill Response Plan [30 CFR 254.1]

4. Other Information:

BSEE records indicated that Operator (BSEE ID 00000) is the owner/operator of facilities that are seaward of the coast line (Attachment 1).

You must submit a response plan that covers your facilities located seaward of the coast line that have not been physically removed or abandoned and are currently storing, transmitting, or handling oil in accordance with 30 CFR 254.1. You may also certify in writing to the OSPD Branch Supervisor that you have the capability to respond to the maximum extent practicable to a worst case discharge or a substantial threat of such a discharge per 30 CFR 254.2(b).

5. Compliance Reviewer:

(BSEE Senior Preparedness Analyst)
Bureau of Safety and Environmental Enforcement
Oil Spill Preparedness Division, Preparedness Verification Branch
New Orleans, LA 70123

Phone: (504) 736-9999

6. Requirement for Corrective Act

As per the attached INC, OSPD is requiring (the Operator) to submit an OSRP per 30 CFR 254.1 for any facilities have not been physically removed or abandoned and are currently storing, transmitting, or handling oil and ensure they maintain compliance with the regulations in the future.

8. Attachments:

BSEE INC Form BSEE-1832: ENF ID#

The information in this Non-Compliance Record is complete and accurate to the bes	t of my
knowledge, information, and belief.	

	OSPD Senior Preparedness Analyst
I recommend filing an action against the	he violator(s) described above.
OSPD Preparedness Verification Bran	ch, Gulf Oil Spill Preparedness Section Supervisor
Date	

ATTACHMENT 1

BSEE's Office of Offshore Regulatory Programs, Oil Spill Preparedness Division, Environmental Enforcement Division, regional offices, Office of Administration and directorate offices carry out the key functions of the bureau. BSEE has offices in the Alaska, Pacific and Gulf regions, in Sterling, VA and in Washington, D.C.

www. bsee.gov

News Releases

www.bsee/gov/ BSEE-Newsroom/index.aspx





http://www.linkedin.com/docompany/bureau-of-safety-and-environmental-enforcement



