

### **Public Accounting Report**

THE INDEPENDENT NEWSLETTER OF THE ACCOUNTING PROFESSION SINCE 1978

AUGUST 2014 | VOLUME XXXVIII, NO. 8

#### **IN THIS ISSUE**

- Powerful influencers in students' employer picks
- 2 Professors Survey participants who've worked in accounting firms
- 2 Where do Professors Survey participants spend their time?
- Top 50 Undergraduate U.S. accounting programs
- Top 50 Master's U.S. accounting programs
- Top 25 Doctoral U.S. accounting programs
- 6 Top Undergraduate accounting programs by faculty size
- Top Master's accounting programs by faculty size
- 8 Map: Where are Professors Survey participants?



### Austin remains awesome in professors' eyes, but other programs rate 'Grade A'

The South is rising as schools in Dixie rally.

The University of Texas has practically formed a habit of sweeping No. 1 in all categories when accounting professors pick the top U.S. accounting programs in Public Accounting Report's Annual Professors Survey. The Longhorns once again topped the lists in 2014—but other schools are shining in the eyes of professors.

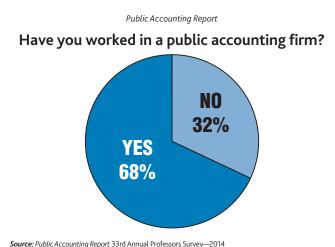
While Texas ranked No. 1 in the overall undergraduate, master's and doctoral rankings for 2014 (See pages 3, 4 and 5.), other schools topped the charts in their size categories. (See pages 6 and 7.) For schools with 16 to 21 faculty members, the University of Michigan took the top spot for master's programs, while the University of Mississippi was voted No. 1 for its undergraduate program. For schools with 15 or fewer faculty, the University of Virginia was top-ranked for both its master's and undergraduate programs. (See pages 6 and 7.)

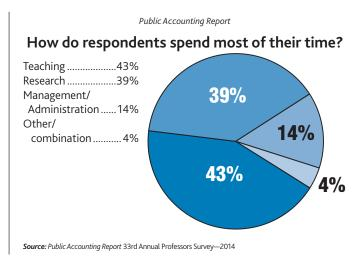
Public Accounting Report's 33rd Annual Professors Survey—2014 allowed accounting professors nationwide to rank five accounting programs. This year's survey also examined which schools were most frequently ranked No. 1 by professors who didn't cast their No. 1 vote for the school where they work. (See p. 5.) When viewed from that perspective, the Top 10 rankings for each degree reveal insightful variations from the Top 10 as ranked among the Top 50.

And where exactly are these voting professors? For the first time, PAR gives readers an idea of where the survey participants are located. (See map, p. 8.)

Public Accounting Report's Annual Professors Survey is the nation's only survey that allows accounting professors to rank the nation's best accounting programs. The survey is a proprietary product necessitating confidentiality for the sake of protecting its participants, as well as PAR's own competitive interests. Professors from nearly 200 U.S. colleges and universities participated in the 2014 survey.

Look for additional information about Public Accounting Report's 33rd Annual Professors Survey—2014 in the main issue of PAR accompanying this EXTRA edition and in future issues of PAR.

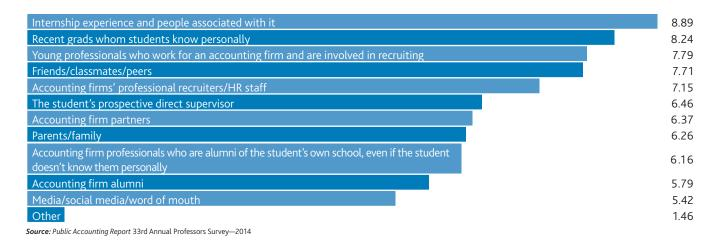




Public Accounting Report

#### Who Has the Most Influence When Students Consider Job Offers?

Accounting professors were asked to rank, on a scale of 0-10, which of the following influencers are the most powerful when students choose among job offers, with 0 being the least influential and 10 being the most influential. This graph depicts their responses.



#### PUBLIC ACCOUNTING REPORT

Don Torres

THE INDEPENDENT NEWSLETTER OF THE ACCOUNTING PROFESSION SINCE 1978

**VOLUME XXXVIII, NO. 8** 

Editor

julie.lindy@wolterskluwer.com

**Senior Contributing Editor** Bryan Powell bryanpowell.par@gmail.com

**Contributing Editors** Tony Powell tony.powell@wolterskluwer.com

Sandra Lim sandra.lim@wolterskluwer.com

**CCH Journals and Newsletters** Email Alert for the Current Issue Sign Up Here... CCHGroup.com/Email/Journals

**Production Editor Managing Editor** 

Terry Vaughan **Coordinating Editor** Jim Walschlager

PUBLIC ACCOUNTING REPORT (ISSN 0161-309X) is published monthly by CCH, a part of Wolters Kluwer, 4025 W. Peterson Ave., Chicago, Illinois 60646. Subscription inquiries should be directed to 4025 W. Peterson Ave., Chicago, IL 60646.

Phone: 800.449.8114 | Fax: 773.866.3895 | Email: cust\_serv@cch.com

Permissions requests: Requests for permission to reproduce content should be directed to CCH, permissions@cch. com.

Photocopying or reproducing in any form in whole or in part is a violation of federal copyright law and is strictly forbidden without the publisher's consent. No claim is made to original governmental works; however, within this product or publication, the following are subject to CCH's copyright: (1) the gathering, compilation, and arrangement of such government materials; (2) the magnetic translation and digital conversion of data, if applicable; (3) the historical, statutory, and other notes and references; and (4) the commentary and other materials.

©2014 CCH Incorporated. All Rights Reserved.

### Public Accounting Report 33rd Annual Professors Survey—2014 Top 50 Undergraduate Rankings

Top 50 Underg				guate Ka	ankings	
2014 Ranking	2013 Ranking	School		2014 Ranking	2013 Ranking	School
1	1	University of Texas		26	25 (T)	Arizona State University
2	2	University of Illinois		27	29	Bentley University
3	3	Brigham Young University		28	27	University of Iowa
4	5	University of Notre Dame		29	22	University of Utah
5	6	University of Southern California		30	38	University of Arizona
6	4	University of Mississippi		31	30	Baylor University
7	7	Texas A&M University		32	42	College of William & Mary
8	23	University of Alabama		33	32	Texas Tech University
9	8	Indiana University		34	16	Northern Illinois University
10	11 (T)	University of Georgia		35	39	Boston College
11	9	University of Florida		36	44 (T)	Villanova University
12	10	The Ohio State University		37	34	Utah State University
13	17	University of Wisconsin		38	NR	Virginia Tech
14	13	Michigan State University		39	35	University of Connecticut
15	11 (T)	University of Missouri		40	NR	University of South Florida
16	14	University of Pennsylvania		41	NR	University of South Carolin
17	18	Miami University (Ohio)		42	NR	University of Texas-Dallas
18	21	University of Virginia		43	33	Florida State University
19	19 (T)	University of Washington		TIE	37	Texas Christian University
20	28	New York University		45	NR	Emory University
21	19 (T)	Wake Forest University		46	NR	University of Kansas
22	24	University of Tennessee		TIE	NR	University of North Texas
23	15	CUNY—Baruch College		48	NR	Iowa State University
24	25 (T)	Penn State		49	NR	Pace University
25	35 (T)	North Carolina State University		50	NR	Ohio University

**Note:** Some schools listed may offer variations to traditional bachelor's degrees in accounting, such as concentrations and integrated degrees. All schools are main campus unless otherwise indicated. NR = Not ranked; (T) = Tie **Source:** *PAR* research based on professors rankings of accounting programs at U.S. colleges and universities. Survey was conducted during April and May 2014.

Public Accounting Report 33rd Annual Professors Survey—2014 Top 50 Master's Rankings						
2014 Ranking	2013 Ranking	School		2014 Ranking	2013 Ranking	School
1	1	University of Texas		27	19	Miami University (Ohio)
2	3	University of Illinois		28	22	University of Utah
3	2	Brigham Young University		29	29	Texas Tech University
4	4	University of Notre Dame		30	32 (T)	North Carolina State University
5	6	University of Southern California		31	32 (T)	Bentley University
6	7	University of Michigan		32	16	Northern Illinois University
7	8	Texas A&M University		33	45	University of South Carolina
8	26	University of Alabama		34	NR	University of Texas-Dallas
9	14	University of Georgia		35	34	Florida State University
10	9	Indiana University		36	NR	Rutgers
11	13	University of Florida		37	37	Utah State University
12	11	University of Missouri		38	NR	University of North Texas
13	20	University of Wisconsin		39	39 (T)	Vanderbilt University
14	12	The Ohio State University		40	27	University of Connecticut
15	10	University of North Carolina		41	30	Baylor University
16	15	Michigan State University		42	NR	University of Kansas
17	5	University of Mississippi		43	NR	Clemson University
18	23	University of Virginia		44	NR	University of Arkansas
19	21	University of Washington		45	NR	Virginia Tech
20	17	Wake Forest University		46	31	Southern Methodist University
21	25	Arizona State University		47	38	College of William & Mary
22	28	University of Iowa		48	NR	Case Western Reserve University
23	24	University of Tennessee		49	41	Boston College
24	34 (T)	Penn State		50	NR	Kansas State University
25	39 (T)	University of Arizona		TIE	NR	University of South Florida
26	18	CUNY—Baruch College				

**Note:** Master's degrees in accounting and integrated degrees only; does not include MBAs. All listings are main campus only unless othewise indicated. **Source:** *PAR* research based on professors' rankings of accounting programs at U.S. colleges and universities and published accounting department faculty data. Survey was conducted in April and May 2014.

### Public Accounting Report 33rd Annual Professors Survey—2014 Top 25 Doctoral Programs

2014	2012	
2014 Ranking	2013 Ranking	School
1	1	University of Texas
2	3	University of Chicago
3	2	Stanford University
4	5	University of Illinois
5	4	University of Michigan
6	6	University of Pennsylvania
7	7	University of North Carolina
8	10	Texas A&M University
9	8	University of Mississippi
10	9	University of Washington
11	11	Michigan State University
12	24	University of Alabama
13	12	Indiana University
14	21 (T)	Cornell University
15	15	University of lowa
16	14	University of Georgia
17	13	University of Southern California
18	23	University of Wisconsin
19	25	University of Arizona
20	16	University of Missouri
21	19	University of Florida
22	18	Penn State
23	21 (T)	Massachusetts Institute of Technology
24	20	Harvard University
25	17	The Ohio State University

(T) = Tie **Source:** *PAR* research based on professors' rankings of accounting programs at U.S. colleges and universities that offer doctoral degrees in accounting. Survey was conducted during May and June 2014.

## Pie Slices Differently Using Only No. 1 Votes

Participants in *PAR*'s Annual Professors Survey may rank five schools. The cumulative result of those rankings is used to create the Top 50 rankings displayed on the preceding pages.

But among professors who ranked schools where they don't work as No. 1, the rankings shape up a bit differently. Following is how the 2014 Top 10 undergraduate and master's degrees rankings look when only those votes are considered—when professors give the top nod to programs where they don't work.

# Public Accounting Report 33rd Annual Professors Survey—2014 Undergraduate Accounting Programs Most Frequently Voted No. 1 by Professors at Other Schools

Ranking	nking School	
1	University of Texas	
2	2 Brigham Young University	
3	University of Illinois	
4	4 University of Mississippi	
5	University of Alabama	
6	University of Notre Dame	
7	Texas A&M University	
8	University of Missouri	
9	Indiana University	
TIE	University of Pennsylvania	

**Note:** Some schools listed may offer variations to traditional bachelor's degrees in accounting, such as concentrations and integrated degrees. All schools are main campus unless otherwise indicated. **Source:** *PAR* research based on professors rankings of accounting programs at U.S. colleges and universities. Survey was conducted during April and May 2014.

#### Public Accounting Report

### 33rd Annual Professors Survey—2014 Masters Programs Most Frequently Voted No. 1 by Professors at Other Schools

Ranking	School	
1	University of Texas	
2	Brigham Young University	
3	University of Illinois	
TIE	University of Mississippi	
5	University of Alabama	
6	Texas A&M University	
7	University of Missouri	
8	University of Notre Dame	
9	University of Florida	
TIE	Michigan State University	

**Note:** All schools are main campus unless otherwise indicated. **Source:** *PAR* research based on professors rankings of accounting programs at U.S. colleges and universities. Survey was conducted during April and May 2014.

Copyright of Public Accounting Report is the property of CCH Incorporated and its content may not be copied or emailed to multiple sites or posted to a listserv without the copyright holder's express written permission. However, users may print, download, or email articles for individual use.