CVSA and **FMCSA**

SSDQ Performance Measures: Fatal Crash Completeness (FCC) Non-Fatal Crash Completeness (NFCC) Crash Consistency Indicator (CCI)

April 21–22, 2013
CVSA Spring Workshop



Office of Research and Information Technology

Introduction

Candy Brown

Presenter, Crash Reporting Measures and Reports

Kevin Berry

Presenter, Improvement Strategies



Agenda

- Overview of Crash Reporting Measures
- Why Reporting All Crash Records Matters
- Training Objectives and Expected Outcomes
- How Ratings Are Determined
- How to Interpret Data Quality Reports
- When and How to Improve Data Quality





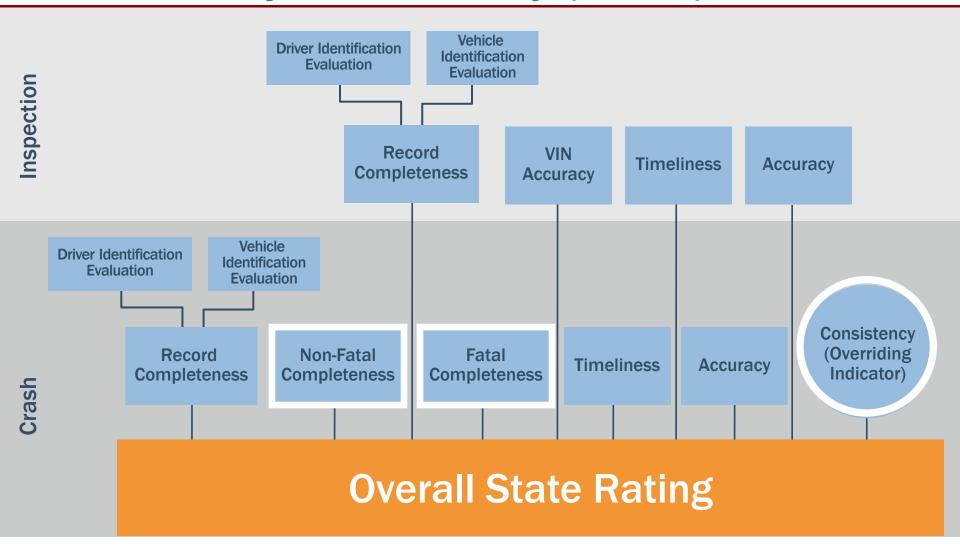
Overview of Crash Reporting Measures

- Fatal Crash Completeness (FCC): the number of a State's Motor
 Carrier Management Information System (MCMIS) fatal records
 reported during a calendar year compared to the number of Fatality
 Analysis Reporting System (FARS) fatal records over the same year
- Non-Fatal Crash Completeness (NFCC): the number of non-fatal crash records reported to MCMIS during a 12-month period compared to an expected range of non-fatal crash records
- Crash Consistency Indicator (CCI): the number of non-fatal crash records reported to MCMIS during a 12-month period compared to the average number of non-fatal crash records reported over the prior three years





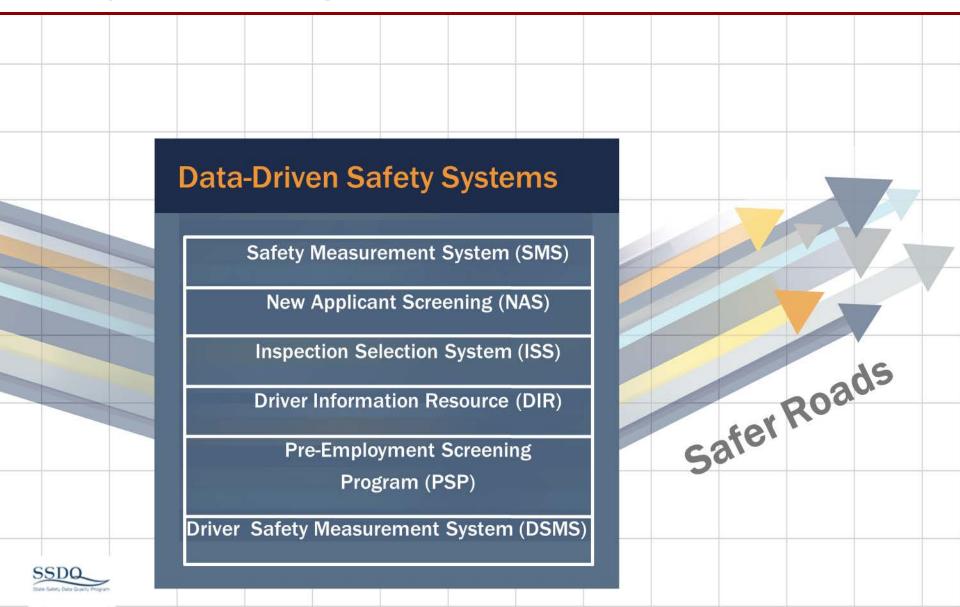
State Safety Data Quality (SSDQ) Measures







Why Reporting All Crash Records Matters



Training Objectives

- Explain the three crash reporting measures
- Review the reports available and how to use the FARS/MCMIS Matching Tool
- Show how data collection and processing can affect crash reporting ratings
- Identify Federal Motor Carrier Safety Administration (FMCSA) resources for improving data quality



Expected Outcomes

- Understand the three crash reporting measures
- Interpret the crash reporting rating results
- Interpret the FARS/MCMIS Matching Tool results
- Identify potential sources of collection and reporting issues
- Know the FMCSA resources available to help make improvements



How Fatal Crash
Completeness (FCC)
Ratings Are Determined





FCC Methodology and Evaluation Period

- Compares counts of MCMIS fatal crash records to FARS fatal crash records
 - Includes all trucks
 - Buses not included
- Based on date of event, not date of upload
- Calendar year evaluation period
- Current event date range January December 2011
 - MCMIS data updated monthly
 - FARS data updated when available





FCC Rating

- Ratings calculated each month
- Results posted on the A&I Data Quality Website

Number of MCMIS Fatal Records

Number of FARS Records

= MCMIS as a % of FARS

Ratir	ng	Criteria
Good		MCMIS as a % of FARS is ≥ 90%
Fair		MCMIS as a % of FARS is 80 – 89%
Poor		MCMIS as a % of FARS is < 80%
Insufficient Data		State has <15 FARS records AND MCMIS as a % of FARS is < 80%



How to Interpret FCC Data Quality Reports





How to Use Data Quality Reports

Two types of reports:

- 1 Rating Results
- 2 FARS/MCMIS Matching Tool Reports

What you can do with them:




Spot inconsistencies in reporting

Review/correct specific records





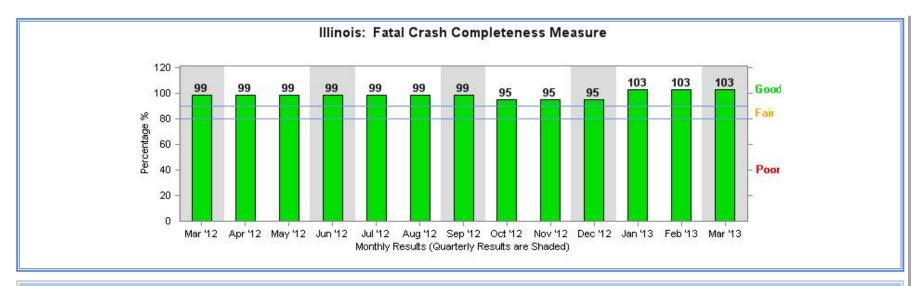
FCC Monthly Rating Results







FCC Rating Results



	Illinois: Fatal Crash Completeness Measure <u>Download Data</u>								
Monthly	MCMIS		Fatal	Fatal Crash Records					
Results	Run Date	Rating	Crash Year	FARS	MCMIS	MCMIS as a % of FARS			
Mar '13	3/22/2013	•	2011	120	123	103%			
Feb '13	2/22/2013	•	2011	120	123	103%			

How to Interpret

- Report displays the last 13 ratings
- Rating based on the number of fatal MCMIS crashes records as a percent of FARS

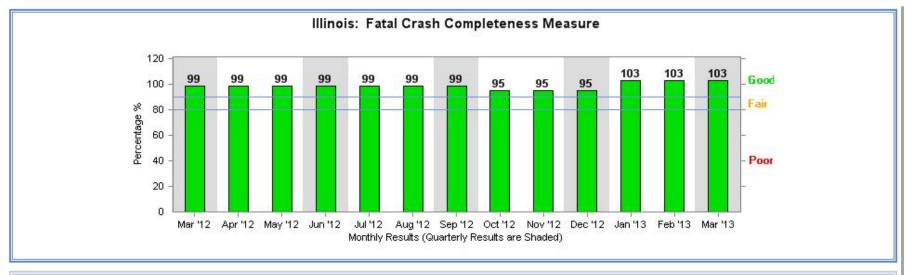
When to Act

- Unusual or significant difference in percent of records
- Even when the rating is Good



FCC Rating Results

Room for Improvement, even with Good Ratings



Illinois: Fatal Crash Completeness Measure <u>Download Data</u>								
Monthly	MCMIS		Fatal	Fatal Crash Records				
Results	Run Date	Rating	Crash Year FARS		MCMIS	MCMIS as a % of FARS		
Mar '13	3/22/2013	•	2011	120	123	103%		
Feb '13	2/22/2013	•	2011	120	123	103%		

- Equal counts in MCMIS and FARS do not mean all crash records match
- Crash records could still be missing from either FARS or MCMIS



FARS/MCMIS Matching Tool Reports

Matched, Potentially Matched, and Not Matched Fatal Records

	Rec	ords Matched	1	Records Pot	entially Matched		Records	Not Matched			Show All Ro	ecords	
	Illinois: 2011 FARS to MCMIS Records Not Matched (as of March 22, 2013)												
	Source	Date	Time	Case/Report Number	County	Identifi	Vehicle cation Number	US DOT#	MC/MX#	Driver Age	Driver License State	Vehicle Type	Fatal?
FAF	RS Truck a	and Bus Reco	rds Not Matcl	ned to MCMIS Recor	ds								
1	FARS	12/26/2011	09:48 PM	832	LEE	1XK	TD29X5WJ7	01009802		51	IL	Truck	Υ
2	FARS	12/13/2011	11:42 AM	811	COOK	1T8	8T4C20712	350651		54	IL	Bus	Υ
3	FARS	12/12/2011	05:41 PM	809	LAKE	1FD	LF47F5REA			29	WI	Truck	Υ
4	FARS	11/7/2011	08:09 PM	746	LA SALLE	1FD	AF57R68EC			47	IL	Truck	Υ
MC	MCMIS Fatal Records Not Matched to FARS Records												
1	MCMIS	11/7/2011	12:16 PM	IL00M2189335	RANDOLPH	1XP7D	B9XX4D829928	10558		35	ОН	Truck	Υ
2	MCMIS	7/12/2011	11:04 AM	IL00M2148166	MCHENRY	55	5418S-Y-CC			66	IL	Truck	Υ
3	MCMIS	7/5/2011	06:56 AM	IL00M2148241	соок	2FUYD	DYB1TA710076	237360				Truck	Υ
4	MCMIS	6/17/2011	03:45 AM	IL00M2139842	MACON	1FVXZ	CXB3YHG18804	1223277		51	IL	Truck	Υ

- Review FARS/MCMIS Matching Tool results each quarter
- Resolve potentially matched and not matched
- Ratings calculated each month and posted on the A&I Data Quality Website



17



FARS/MCMIS Matching Tool Reports

Potentially Matched Fatal Crash Records

				IIIi		o MCMIS Potentially Match Sets of March 22, 2013)	ed Record					
	Source	Date	Time	Case/Report Number	County	Vehicle Identification Number	US DOT#	MC/MX#	Driver Age	Driver License State	Vehicle Type	Fatal?
FAF	S Truck a	and Bus Reco	rds Potentia	lly Matched to MCMI	S Non-Fatal Crash	Records						
4	FARS	10/23/2011	04:22 PM	770	WILL	4V4NC9GH33N3	1575065		61	IL	Truck	Υ
1	MCMIS	10/23/2011	04:22 PM	ILU100102789	WILL	34FV55329XM016575			61	IL	Truck	N
2	FARS	9/12/2011	10:13 AM	800	COOK	5FYD4FV148B0			40	IL	Bus	Υ
4	MCMIS	9/12/2011	11:01 AM	ILU110055754	соок	5FYD4FV148B034016			40	IL	Truck	N
3	FARS	9/2/2011	06:40 AM	745	LIVINGSTON	2FZHRJBA7XAA	1639926		26	IL	Truck	Υ
J	MCMIS	9/2/2011	06:40 AM	ILU100308898	LIVINGSTON	1FZHRJBA7XAA51858	1639926	604265	26	IL	Truck	N
	FARS	8/17/2011	01:00 PM	544	WILLIAMSON	1M2AT04Y07M0	01999502		60	IL	Truck	Υ
4	MCMIS	8/17/2011	01:00 PM	IL00M2164419	WILLIAMS							N
_	FARS	4/15/2011	10:34 PM	151	cook -	Crash record	designa	ated a	tow	in MCI	MIS	Υ
5	MCMIS	4/15/2011	10:32 PM	IL00M2122055	COOK							N
	FARS	3/27/2011	12:48 PM	170	Potential match to FARS record						Υ	
6	MCMIS	3/27/2011	12:48 PM	ILU100364332	COOK -	Corrected rec	ord rec	eives	high	er Cras	h	N

How NFCC Ratings Are Determined





NFCC Methodology and Evaluation Period

- Determines rating based on number of MCMIS non-fatal crash records reported compared to range of expected non-fatal crash records
- FCC is a factor in the rating
- Based on date of event, not date of upload
- Rolling 12-month period
- Excludes the most recent six months









- Step 1: Input State Fatal Data
 - 12 months of State fatal crash records from MCMIS
 - MCMIS records updated on a monthly basis







- Step 2: Process Data Through a Statistical Model
- Improvements made in 2012
 - More State data
 - More recent crash data
 - Adjustments based in amount of urban-rural traffic
 - Data ranges rather than single number targets are generated



22





Rating Ranges							
Under R	eporting		Over Reporting				
Poor *	Fair	Good	Fair				
Below expected range	Below expected range	Within expected range	Above expected range				

Assigns a base rating of 'Insufficient Data' if Reported MCMIS Fatal Records is less than 15 AND Non-Fatal Records is within the Poor Rating Range.





 Input State Fatal Data



2. Process Data Through A Statistical Model



Compare State Non-Fatal Data to Model Results



4. Determine Rating Results

Rating		Criteria
Good		MCMIS non-fatal count falls within Good rating range AND FCC rating is Good or Fair
Fair		MCMIS non-fatal count falls within Fair rating range AND FCC rating is Good or Fair
Poor		MCMIS non-fatal count falls within Poor rating range AND FCC rating is Good, Fair, or Poor
Insufficient Data		Base rating is assigned Insufficient Data OR Reported MCMIS non-fatal records fall within Good or Fair rating range AND FCC rating is Poor OR Insufficient Data



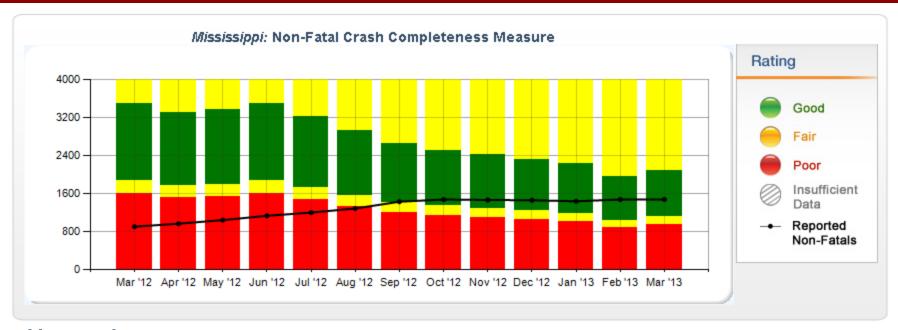
Office of Research and Information Technology

How to Interpret NFCC Data Quality Reports





NFCC Rating Results



How to Interpret

- Report displays the last 13 ratings in a bar chart and a table
- Rating indicates how the reported non-fatal count compares to expected range
- Compare current and previous results to identify trends

Mississi	Mississippi : Non-Fatal Crash Completeness Measure									
		Reported		Rating Ranges						
Monthly Results	* Rating		MCMIS Records		r Reporting	Good	Over Reporting			
		Fatal	Non-Fatal	Poor*	Fair	0000	Fair			
Mar '13	-	47	1,474	< 939	939 - 1,104	1,105 - 2,086	> 2,086			
Feb '13	-	44	1,472	< 874	874 - 1,028	1,029 - 1,947	> 1,947			
Jan '13	•	50	1,434	< 1,004	1,004 - 1,180	1,181 - 2,225	> 2,225			

How CCI Ratings Are Determined



27



Evaluation Period = Event Date Range

- Determines rating based on the number of MCMIS non-fatal records over 12 months as a percentage of the prior three-year average
- Rolling 12-month evaluation excludes the most recent three months







CCI Rating

- Ratings calculated each month
- Results posted on the A&I Data Quality Website

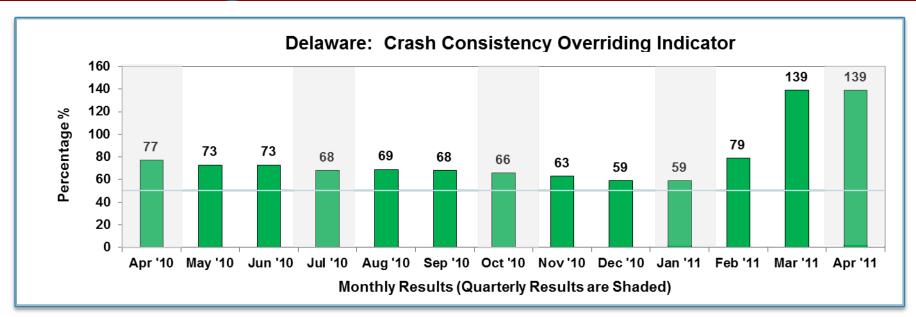
Number of Non-Fatal RecordsAvg of Prior 3 Years Non-Fatal Records = Reported Records

Ratir	ng	Criteria
No Flag		Estimate Reported is ≥ 50%
Red Flag		Estimate Reported is < 50%
Insufficient Data		State has <15 records reported in current timeframe AND State has <15 records reported in previous three-year average AND Estimate Reported is <= 50%





CCI Rating Results



How to Interpret

- Report displays the last 13 ratings in a bar chart and a table
- Compares 3-year average to current counts
- Compare current and previous results to identify trends

When to Act

- Unusual or significant change in reporting
- Downward trends nearing 50%

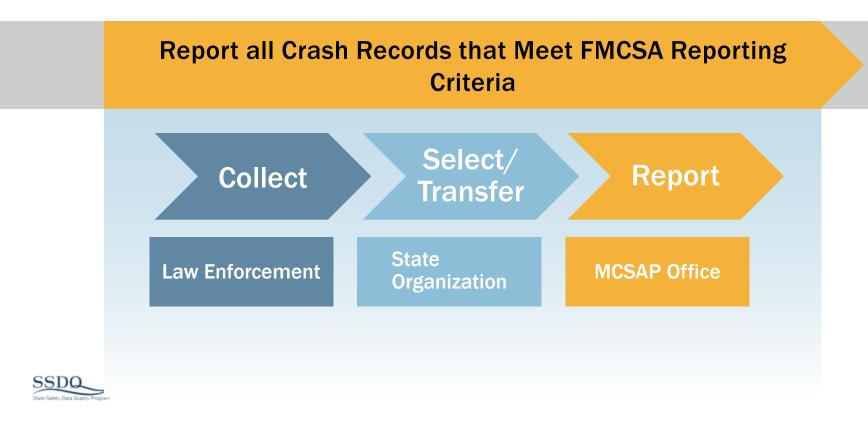
How to Improve Data Quality





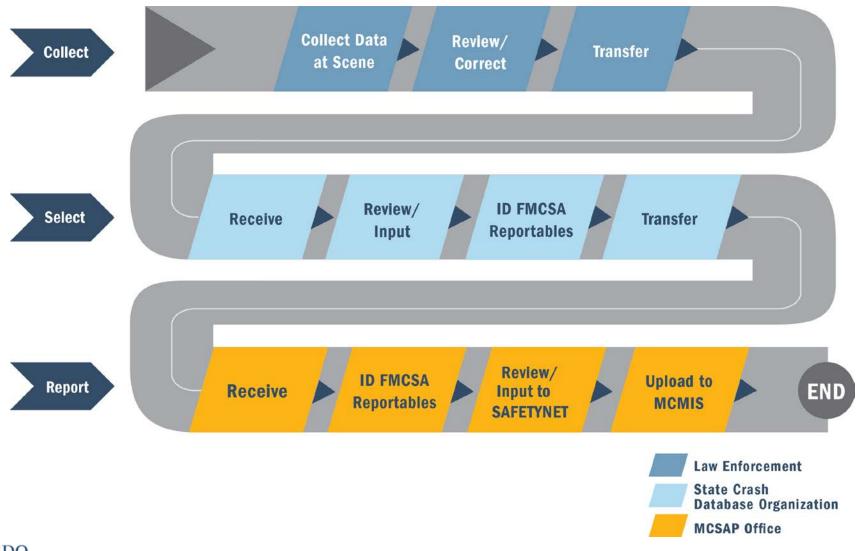
Data Collection and Reporting Process

Key to improving crash reporting:
 Apply FMCSA reporting requirements throughout the reporting process





Crash Data Collection and Reporting Process





33



Capture and Transfer Correct Data at the Scene



Possible Actions: Improve Training and Tools



- Formal training in CMV crash form completion
- Feedback to individual officers and/or agencies
- Crash form content and layout
- Visor cards

Possible Actions: Ensure Transfer of All Reports

- Validate all eligible reports are captured and transferred
- Pay attention to system updates or changes in electronic collection





Include FMCSA Requirements in State Data Processing



Possible Actions at State Crash Repository

- Validate all eligible reports are captured and transferred
- Ensure FMCSA reporting criteria are understood and applied





Upload All FMCSA Records



Possible Actions in the MCSAP Office

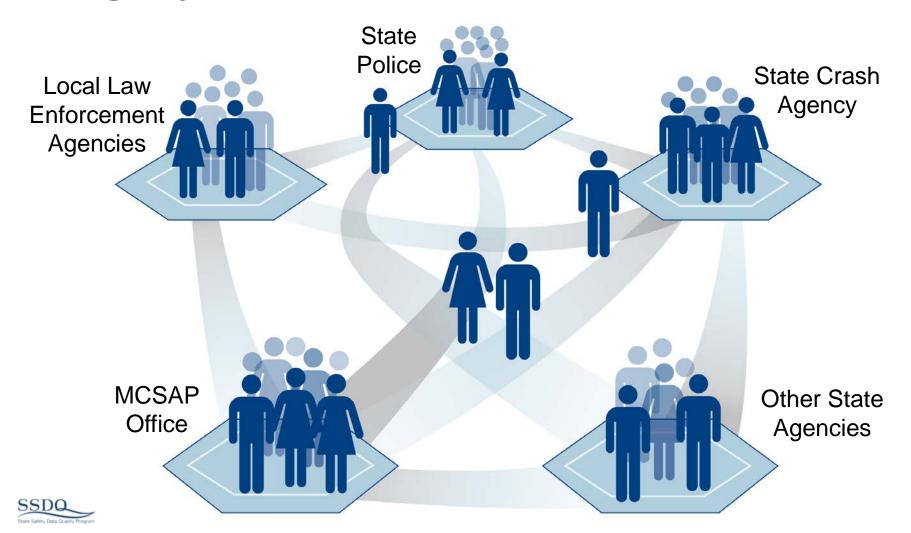
- Monitor quantity of incoming records
- Ensure FMCSA reporting criteria are understood and applied
- Upload to MCMIS daily and use activity logs
- Coordinate regularly with the FARS office to ensure you are getting all fatals
- Call your TA with questions about reportability





What to Do Next

Interagency Coordination: How Does It Work in Your State?



Contacts

Candy Brown

SSDQ Measure Development and Analysis

Candace.Brown@dot.gov

617-494-3856

Kevin Berry

Technical Analyst

Kevin.Berry@dot.gov

617-494-2857



Training Recap

I am now able to:

- ✓ Understand the FCC and NFCC measure methodology
- ✓ Interpret the FCC and NFCC rating results
- ✓ Understand the CCI rating and results
- ✓ Identify points in the reporting process to review and identify for improvement
- ✓ Know the FMCSA resources available to help make improvements

