



Traffic Sign Concentration

Sign Concentration

Sign Concentration

Sign Concentration



### Traffic signal is ahead

8007-090412-v2b

## EMERGENCY SIGNAL AHEAD

8007-090412-v2b

Traffic signal at a fire station to help fire engines or ambulances leave the station

8007-090412-v2b



8007-090412-v2b

Traffic circle or roundabout ahead

8007-090412-v2b



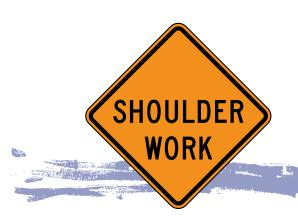
Two way traffic

8007-090412-v2b



#### Railroad crossing ahead

8007-090412-v2b



8007-090412-v2b

Expect construction on the side of the road (shoulder) ahead (typically means to slow down and stay alert)

8007-090412-v2b



8007-090412-v2b

Expect workers on the road ahead (typically means to slow down and stay alert)

8007-090412-v2b




Detour (follow the detour signs for a different route due to construction or a crash)



Tells the driver to slow down and stay alert ahead. (Construction zones often have narrowed lanes or changing traffic roadway patterns.)

8007-090412-v2b

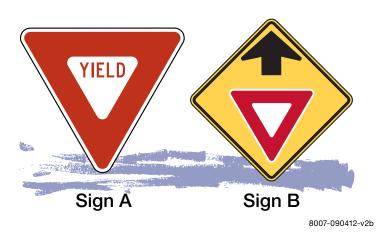


Sign A: Tells the driver (motorist or bicyclist) to stop at the sign

Sign B: Tells the driver a stop sign is

coming up


8007-090412-v2h



Sign A: Tells the driver (motorist or bicyclist) to yield (let other traffic go first) at the sign

Sign B: Tells the driver a yield sign is coming up

8007-090412-v2k



Traffic (motorists and bicyclists)
are not allowed to enter the

roadway in this direction

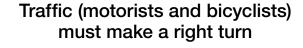


# Traffic (motorists and bicyclists) are not allowed to enter the roadway in this direction

8007-090412-v2b



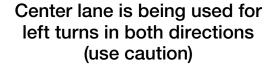
8007-090412-v2b



8007-090412-v2b



8007-090412-v2b



8007-090412-v2b



Traffic flows only in the direction of the arrow

8007-090412-v2b



#### Pedestrians are not allowed

8007-090412-v2b



8007-090412-v2b



8007-090412-v2b



8007-090412-v2b

Bicyclists and pedestrians follow the detour signs for a different route

8007-090412-v2b



Sidewalk closed ahead (advises pedestrian to cross to the other side of the street)

8007-090412-v2b





Sign A: Good (safe) route for bicyclists

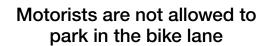
Sign B: Numbered for bicyclists to be able to follow a designated mapped route



8007-090412-v2b



8007-090412-v2b



8007-090412-v2b



8007-090412-v2b



8007-090412-v2b



Vehicles entering right turn lane must yield to bicyclists



Bicyclists must yield to pedestrians

8007-090412-v2b

8007-090412-v2b

8007-090412-v2b



Bicyclists stay to the left, pedestrians stay to the right on a shared-use path

8007-090412-v2b

BIKE LANE

Bike lane is marked on the roadway ahead


8007-090412-v2b





Marked bike lane is ending ahead

8007-090412-v2b

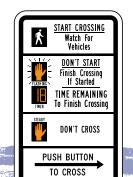


8007-090412-v2b

8007-090412-v2b

Pedestrian push-button and pedestrian signal meanings

8007-090412-v2b



Pedestrian push-button and pedestrian signal meanings – including countdown timer

8007-090412-v2b




Warning for bicyclists that roadway is slippery when wet; ride with care, maintain your balance

8007-090412-v2b



Warning for bicyclists to prepare for a steep downhill ahead



Sign A: Expect pedestrians to be present in the area
Sign B: A location to expect pedestrians to be crossing

Motorists and bicyclists should be prepared to slow down or stop

8007-090412-v2b



Warning to motorists to expect bicyclists riding on the roadway (bicyclists are allowed to ride on the road)

8007-090412-v2b



Warning to road users to expect bicycles crossing at this location

8007-090412-v2b



Sign A: School area is ahead.

Motorists and bicyclists should stay alert and slow down.

Sign B: Shows where children might be crossing the street. Stay alert and slow down.

8007-090412-v2h