







Traffic signal is ahead



Traffic signal at a fire station to help fire engines or ambulances leave the station



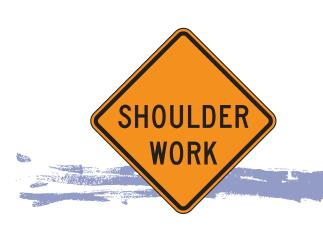
Traffic circle or roundabout ahead



Two way traffic



Railroad crossing ahead



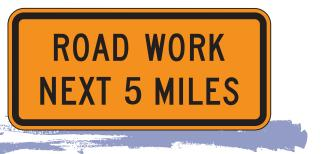
Expect construction on the side of the road (shoulder) ahead (typically means to slow down and stay alert)



Expect workers on the road ahead (typically means to slow down and stay alert)



Detour (follow the detour signs for a different route due to construction or a crash)



Tells the driver to slow down and stay alert ahead. (Construction zones often have narrowed lanes or changing traffic roadway patterns.)



Sign A: Tells the driver (motorist or bicyclist) to stop at the sign Sign B: Tells the driver a stop sign is

coming up



Sign A: Tells the driver (motorist or bicyclist) to yield (let other traffic go first) at the sign

Sign B: Tells the driver a yield sign is coming up



Traffic (motorists and bicyclists) are not allowed to enter the roadway in this direction



Traffic (motorists and bicyclists) are not allowed to enter the roadway in this direction



Traffic (motorists and bicyclists) must make a right turn



Center lane is being used for left turns in both directions (use caution)



Traffic flows only in the direction of the arrow



Pedestrians are not allowed



Bicyclists are not allowed



Bicyclists and pedestrians follow the detour signs for a different route



Sidewalk closed ahead (advises pedestrian to cross to the other side of the street)





Sign A: Good (safe) route for bicyclists

Sign B: Numbered for bicyclists to be able to follow a designated mapped route



Motorists are not allowed to park in the bike lane



A bicycle parking area is available



Vehicles entering right turn lane must yield to bicyclists



Bicyclists must yield to pedestrians



Bicyclists stay to the left, pedestrians stay to the right on a shared-use path



Bike lane is marked on the roadway ahead



Marked bike lane is ending ahead



Pedestrian push-button and pedestrian signal meanings



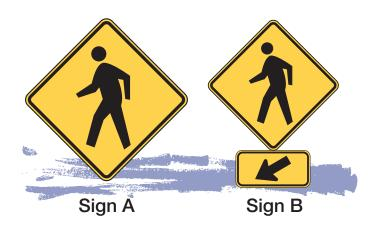
Pedestrian push-button and pedestrian signal meanings – including countdown timer



Warning for bicyclists that roadway is slippery when wet; ride with care, maintain your balance



Warning for bicyclists to prepare for a steep downhill ahead



Sign A: Expect pedestrians to be present in the area

Sign B: A location to expect pedestrians to be crossing

Motorists and bicyclists should be prepared to slow down or stop



Warning to motorists to expect bicyclists riding on the roadway (bicyclists are allowed to ride on the road)



Warning to road users to expect bicycles crossing at this location



Sign A: School area is ahead.

Motorists and bicyclists should stay alert and slow down.

Sign B: Shows where children might be crossing the street. Stay alert and slow down.