

WORKSHEET FOR A MARSHALL MIX DESIGN **AASHTO T 245**

Project:

Contractor:

Asphalt supplier:

Sources for: Aggregates:

Testing laboratory name:

Testing performed by:

Testing reported by:

English Metric

SUMMARY OF THE PROPOSED JOB-MIX-FORMULA

- 1. Percent asphalt by mass of total mix^{1} , (P_b)
- 2. Air voids (V_a)
- 3. Voids in mineral aggregate (VMA)
- 4. Maximum specific gravity (G_{mm})
- 5. Recommended plant mixing temperature, (Attach Temperature Viscosity Curve)
- 6. Effective specific gravity of aggregate (G_{se})
- 7. Marshall stability,
- 8. Marshall flow,

Gradation Designation:

Date: Class & Grading of mixture: Grade of asphalt: Mineral filler:

Phone:

9. Specific gravity of binder (G_b)

- 10. Specific gravity of mineral filler
- 11. Dust-to-Binder ratio (DP)
- 12. Moisture susceptibility test results: ²
 - a. Dry strength,
 - b. Wet strength,
 - c. Index of retained strength, %


GRADATION TARGET VALUES AND ALLOWABLE DEVIATIONS					SPECIFIC (GRAVITY AND AB	SORPTION
Sieve Sizes	Job Mix Formula Target Value ³	Target Value Specification Range %	Allowable Deviation ⁴ %		Fine Aggregate (AASHTO T 84)	Coarse Aggregate (AASHTO T 85)	Combined Aggregate
				-			
				Bulk SG (G _{sb})			
				Bulk SSD SG			
				Apparent $SG(G_{sb})$			
				Absorption	%	%	%
				-			

¹ Establish asphalt cement content (percent by mass of mix) to the nearest 0.01 percent.
² See contract for moisture susceptibility test method: AASTHO T 165/T 167 or AASTHO T 283.

³ Establish target values to the nearest 0.1 percent as a part of the job mix formula.

⁴ Allowable deviations plus or minus from established target values.

WORKSHEET FOR A MARSHALL MIX DESIGN (Continued)



Stockpile Gradation

Sieve Size	Stockpile A %	Stockpile B %	Stockpile C %	Stockpile D %	Stockpile E %	Blended Stockpile Gradation	Job Mix Formula Target Values	Specification Limits

Aggregate Properties

Property	Result	Specification	Property	Result	Specification
LA Abrasion, % - Grading AASHTO T 96			Fractured Faces, % - ASTM D 5821		
Sodium Sulfate Soundness, % AASHTO T 104			Sand Equivalent AASHTO T 176, Alt method #2, reference method		
Durability index (Coarse) AASHTO T 210			Other:		
Durability index (Fine) AASHTO T 210			Other:		

WORKSHEET FOR A MARSHALL MIX DESIGN (Continued)


Trial Number	A MAKSHA 1		2	inucu)	3	
% Asphalt by mass of total mix, (P _b)						
Effective Binder Content (P _{be})						
Specimen height,						
Marshall Stability,						
Marshall Flow,						
Bulk specific gravity, (G _{mb})						
Bulk unit mass,						
Max. specific gravity, (G _{mm})						
Dust-to-Binder ratio, (DP)						
% Air voids, (V _a)						
% Voids in mineral aggregate, (VMA)						
Average Marshall Stability value,						
Average Marshall Flow value,						
Average % Air voids, (V _a)						
Average % Voids in mineral aggregate, (VMA)						
Trial Number	4		5		6	
% Asphalt by mass of total mix, (P_b)						
Effective Binder Content (Pbe)						
Specimen height,						
Marshall Stability,						
Marshall Flow,						
		_				
Bulk specific gravity, (G _{mb})						
Bulk specific gravity, (G _{mb}) Bulk unit mass,						
Bulk unit mass,						
Bulk unit mass, Max. specific gravity, (G _{mm})						
Bulk unit mass, Max. specific gravity, (G _{mm}) Dust-to-Binder ratio, (DP)						
Bulk unit mass, Max. specific gravity, (G _{mm}) Dust-to-Binder ratio, (DP) % Air voids, (V _a)						
Bulk unit mass, Max. specific gravity, (G _{mm}) Dust-to-Binder ratio, (DP) % Air voids, (V _a) % Voids in mineral aggregate, (VMA)						
Bulk unit mass, Max. specific gravity, (G _{mm}) Dust-to-Binder ratio, (DP) % Air voids, (V _a) % Voids in mineral aggregate, (VMA) Average Marshall Stability value,						

Test Results for Each of the Individual Moisture Susceptibility Test Specimens

Pe	rcent asphalt binder	:	AASHTO	OT 165/T 167	AA	SHTO T 283	Specimen Dia	: 6 inch	4 inch
An	tistrip, type, amoun	t:					Freeze cycle:	Yes	No
Γ	Sample I.	D.							Average
ſ	Height	Dry							
	-	Wet							
	Bulk Specific	Dry							
	Gravity	Wet							
	Air	Dry							
	Voids	Wet							
		Dry							
	Strength	Wet							
	Retained Strengtl	1, %							


WORKSHEET FOR A HVEEM MIX DESIGN (Continued)

Design Curves for Proposed Job Mix Formula (JMF)



% Asphalt binder (Pb)

% Asphalt binder (P_b)



RECLAIMED ASPHALT PAVEMENT (RAP) DATA SHEET

Location:

Sampled by: _____

Tested by: _____

Date: _____

	RA	AP 1	RAP 2		
% of RAP in Mixture					
Sieve Size	Dry Gradation	T 308 Burned Gradation	Dry Gradation	T 308 Burned Gradation	

AC by % mix, Pb		
	Specific Gravity	Specific Gravity
Gmm		
Gse Gse = (100 - Pb)/(10/Gmm - Pb/Gb)		
Gsb Gsb = Gse/(((Pba*Gse)/(100*Gb)) + 1)		
Pba = (assumed)		
Gb = (assumed)		

Remarks: