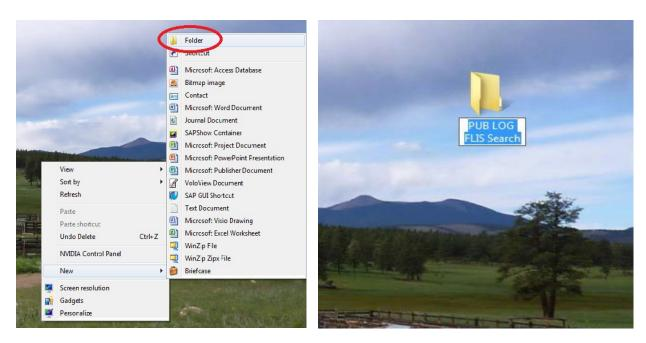
PUB LOG FLIS SEARCH DOWNLOAD INSTRUCTIONS

PUB LOG FLIS Search is a downloadable web service that users install to their PC. A one-time download of the executable file is all that is required for making the web service function. Data files are not included. The executable file connects to a secured server that stores and returns data with each query. This data is updated weekly. Users will be notified if an update to the executable file is required.

DOWNLOAD INSTRUCTIONS

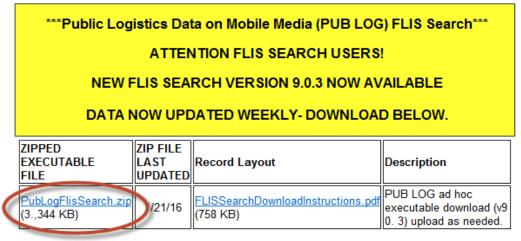
1. Right click on your desktop, select 'new', click on 'folder' to create a new folder on your desktop. Label the new folder 'PUB LOG FLIS Search'.



2. Direct web browser to https://public.logisticsinformationservice.dla.mil/foia/foia_reading.aspx

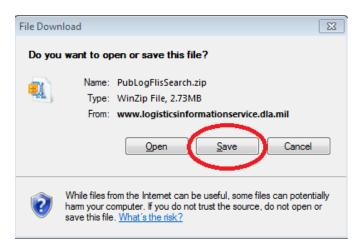


3. Select 'PubLogFlisSearch.zip' from website.

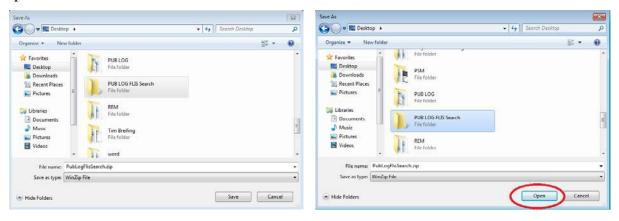


Download Instructions: Internet Explorer: <Right Click> File Name and "Save Target as..."

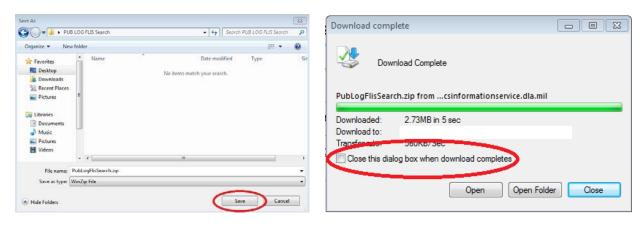
4. When File download box appears select 'SAVE'.



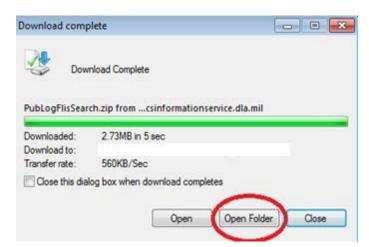
5. Select 'Desktop, and then click once on the new 'PUB LOG FLIS Search' folder to select it. Click 'open'.



6. Note: Ensure the check box next to 'Close this dialog box when download completes' is NOT checked when the download box appears after clicking save. Click on Save.



7. Once download is complete, select 'Open Folder'.



8. Right click on 'PubLogFlisSearch.zip' and select 'Open with WinZip'.

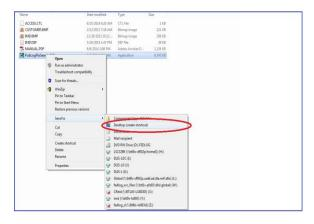




9. Select '1-Click Unzip' and files will be extracted to Pub LOG FLIS Search folder created on desktop.

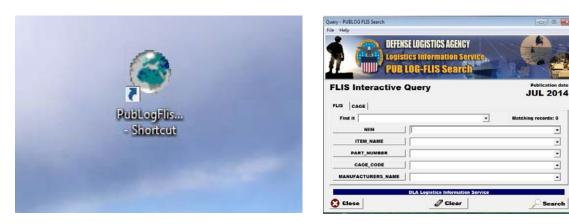


10. When unzipped folder opens, right click on 'PubLogFlisSearch.EXE' and select 'Send to' and then click on 'Desktop (Create Shortcut)'.



11. Close folder.

12. To use PUB LOG FLIS Search select 'PubLogFlisSearch.EXE' shortcut created on desktop.



If you require assistance downloading PUB LOG FLIS Search please contact the DLA Customer Interaction Center: 1-877-352-2255 or DSN 661-7766, Email: dlacontactcenter@dla.mil.

•