

2015 NORTH TEXAS SOFTBALL

FACT AND RECORDS BOOK





2015 NORTH TEXAS SOFTBALL

FACT AND RECORDS BOOK

INIEAN GREEN

SOFTBALL

North Texas Athletics Department

1301 S. Bonnie Brae Denton, TX 76207 Office: (940) 565-2662

Shipping Address - Use this for overnight - FED EX / UPS 1251 South Bonnie Brae Shipping Dock Denton, TX 76207

> Mailing Address - US Postal Service ONLY 1155 Union Circle #311397 Denton, TX 76203

> > www.meangreensports.com

Credits: the North Texas Media Relations Department **Photography:** Rick Yeatts

Mean Green Mission Statement

* To Promote and monitor the educational achievement and personal growth of student-athletes, emphasizing that their educational growth and development is the primary purpose of intercollegiate athletics

* To conduct an athletics program that protects and enhances the physical and educational welfare of student-athletes

* To provide fair and equitable opportunity for all student-athletes and staff participating in intercollegiate sport activities, regardless of gender or ethnicity

* To promote the principles of good sportsmanship and honesty in compliance with the University of North Texas, state, NCAA and conference regulations

* To conduct a competitive athletics program that promotes faculty, staff, student and community affiliation with the University of North Texas

* To serve the community through public service and outreach activities which positively reflect on the University of North Texas and promote good will in the community.

TABLE OF CONTENTS

2 **PROFILES**

Following The Mean Green	2
Head Coach	3
Assistant Coaches	ō
2015 Roster	ó
Player Profiles	7
Newcomer Profiles)

21 2014 IN REVIEW

2014 Statistics 21
2014 Results 22
Game Bests

24 RECORDS

History 24
All-Time Results
Year-By-Year Statistics 31
All-Time Awards 34
NCAA Statistical Leaders 35
All-Time Letterwinners
All-Time Series
Annual Statistical Leaders
Single-Game Individual Records 40
Single-Game Team Records 41
Season Records 42
Career Records 44
Team Bests

North Texas Softball Quick Facts

Founded: 1890

Location: Denton, Texas Enrollment: 36, 216 President: Dr. Neal Smatresk Nickname: Mean Green Colors: Green and White Affiliation: Division I-A Conference: Conference USA Athletic Director: Rick Villarreal

Softball Staff

Head Coach: Tracey Kee (East Carolina '90) Record at North Texas: 31-22 (second season) Overall Record: 715-383-1 (17 seasons) Associate Head Coach: Natalie Kozlowski (first season) Assistant Coach: Christina Merrida (first season) Volunteer Assistant Coach: Addison Staley (second season) Athletic Trainer: Alex Crawford Softball Office Phone Number: 940.369.7958

Facility Information

Home Field: Lovelace Stadium Capacity: 371 Pressbox Phone: 940.369.7777 Field Dimensions: Left Field: 200 ft./Center Field: 220 ft./Right Field: 200 ft. Outfield Fence Height: 6 ft Record at Lovelace Stadium: 109-81-1 (eight seasons)

Softball History

First Era of Softball: 1985-88 Record: 37-136 First Year in New Era: 2004 Record in New Era: 273-352-1 All-Time Record: 310-488-1

2015 Preview

2014 Record: 29-24 2014 Conference USA Record: 14-9 (fifth place in regular season) Conference Tournament Finish: Tied for third Letterwinners Returning/Lost: 12/6 Starters Returning/Lost: 6/5 Pitchers Returning/Lost: 2/2 Newcomers: 5

Media Relations Office

SID: Taylor Brasher Office phone: 940.565.3671 Cell phone: 214.783.2752 Email: Taylor.Brasher@unt.edu Web Site: www.meangreensports.com Mailing Address: North Texas Athletic Department 1155 Union Circle #311397 Denton, TX 76203 Delivery Address: 1251 South Bonnie Brae Shipping Dock - Denton, TX 76207

Social Media





PROFILES → covering the Mean Green

The North Texas Athletic Media Relations Department welcomes your interest in Mean Green athletics. We will make every effort to aid your press coverage of our programs. For information on softball student-athletes or coaches, to set up interviews or photo shoots, please contact Taylor Brasher at 214.783.2752.

Media Credentials

All requests for media credentials must be requested from Taylor Brasher at 214.783.2752. at least 24 hours before a game.

Interviews

All athlete and coach interviews must be coordinated with the media relations department. We ask that all interview requests be made at least 24 hours in advance. No interviews are conducted on game days. Players' cell phone numbers will not be given out. Generally, players and coaches are available for interviews after practice at Lovelace Stadium.

Photographers

Credentials will only be issued to accredited photographers and should be requested in the same manner as regular media passes. Please make sure you read the guidelines about shooting a softball game at Lovelace Stadium, which are located in the softball pressbox.

Wireless: Wireless internet is available in the North Texas press area for all members of the working media.

Statistics: Complete box scores will be available to the media following each game. Complete media packets, including game programs, game notes and updated releases will be available prior to each game.

Mean Green on the Web

Statistics and news releases on North Texas softball and all 16 Mean Green athletic programs are available 24 hours a day, seven days a week at www.MeanGreenSports. com, the official website of North Texas Athletics.

Live Stats

Live stats through Stat Broadcast will be available for every home game. Visit MeanGreenStats.com to access the live stats page.

2015 Opponent Media Relations Directory

Opponent	SID Contact	Email	Phone	Website
Abilene Christian	Chris Macaluso	cjm11a@acu.edu	325-674-6171	www.acusports.com
Arizona State	Jeremy Hawkes	jdhawkes@asu.edu	480-965-9544	www.thesundevils.com
Baylor	Kyle Robarts	Kyle_Robarts@baylor.edu	254-227-1975	www.baylorbears.com
Boise State	Aaron Juarez	aaronjuarez@boisestate.edu	208-426-3438	www.broncosports.com
Boston U	Scott Ellis	msellis@bu.edu	617-353-2872	www.goterriers.com
Charlotte*	Travis Blanshan	T.Blanshan@uncc.edu	704-687-1025	www.charlotte49ers.com
Creighton	Jeremy Strachan	jstrachan@creighton.edu	402-280-5801	www.gocreighton.com
FAU*	Justin Johnson	jjohn218@fau.edu	561-302-0461	www.fausports.com
FIU*	Jill Boucher	jfbouche@fiu.edu	305-348-2084	www.fiusports.com
Houston		jmckerna@central.uh.edu	713-743-9407	www.uhcougars.com
Illinois State	Zach Wadley	zwadley@ilstu.edu	815-954-3458	www.goredbirds.com
LA Tech*	Malcolm Butler	mbutler@latech.edu	318-257-3145	www.latechsports.com
Marshall*	Kyle Gibson	gibson210@live.marshall.edu	304-696-4662	www.herdzone.com
Middle Tenn.*	Chase Colliton	colliton@goblueraiders.com	615-898-2378	www.goblueraiders.com
Nebraska	Matt Smith	msmith@huskers.com	402-472-2263	www.huskers.com
Northern Iowa	Riley Ubben	ubbenr@uni.edu	319-273-3783	www.unipanthers.com
Oklahoma	Karl Anderson	karl.anderson@ou.edu	405-325-8571	www.soonersports.com
Oklahoma State	Austin Chappell	james.chappell@okstate.edu	214-674-6762	www.okstate.com
Oregon	Joe Waltasti	waltasti@uoregon.edu	541-346-7332	www.goducks.com
Seton Hall	Vincent Novicki	vincent.novicki@shu.edu	973-761-9493	www.shupirates.com
Southern Miss.*	Chris Whitehead	Christopher.Whitehead@usm.edu	601-266-4503	www.southernmiss.com
Stephen F. Austin	Brian Newton	newtonb@sfasu.edu	936-468-5800	www.sfajacks.com
Texas A&M	Kelsey Appleton	kappleton@athletics.tamu.edu	979-845-5725	www.12thman.com
Texas Southern	Andrew Roberts	robertsal@tsu.edu	713-313-1931	www.athletics.tsu.edu
Tulsa	Eric Hollier	eric-hollier@utulsa.edu	918-631-2492	www.tulsahurricane.com
UAB*	Jon Hevron	jhevron@uab.edu	205-934-0724	www.uabsports.com
UT-Arlington		michael.eldridge@uta.edu	817-201-6389	www.utamavs.com
UTEP*	Drew Bonney	arbonney@utep.edu	915-747-7447	www.utepathletics.com
UTSA*	Jordan Korphage	jordan.korphage@utsa.edu	210-501-4006	www.goutsa.com
Washington	Traci Bode	tbode@ica.washington.edu	206-543-2230	www.gohuskies.com
WKU*		whitney.tarpy@wku.edu	270-745-4363	www.wkusports.com
Conference USA*	Tim McNamara	tmcnamara@c-usa.org	214-774-1300	www.conferenceusa.com

PROFILES → head coach





Tracey Kee

Head Coach

Second Year East Carolina

Tracey Kee, who will begin her second year in charge in 2014-

15, was hired in August of 2013, and she became the fourth Mean Green softball head coach in the current era.

In her first season with the program, Kee took the Mean Green to record heights, including the most wins in the team's 10-year history with 31 in 2014.

Her effect on the unit was seen right away as she established her more advanced defensive schemes and took a hands-on role with the pitching staff from the start. Under her tutelage, senior pitcher Ashley Kirk broke the North Texas single-season wins record with 22 victories. She also set the single-season strikeout record with 214.

As a whole, Kee led North Texas to several team records, which included most conference wins (14), most runs scored (272), most RBI (242) and highest batting average (.279).

The Mean Green also saw four players named All-Conference USA, and junior center fielder Kat Strunk was named the C-USA Newcomer of the Year, the first specialty award in program history.

"After conducting a nationwide search and doing our due diligence, we are excited to introduce Tracey Kee as our new head women's softball coach," North Texas Athletics Director Rick Villarreal said. "To acquire a three-time Conference USA Coach of the Year and NCAA participant, who has had several seasons with over 50 wins against top-level competition will help us take a step to the next level. Her team's accomplishments on the field, in the classroom and in the community are exemplary of the success we want our student athletes to achieve."

Kee spent 26 seasons at East Carolina as a player, assistant and head coach. Following a standout playing career and successful six-year run as the assistant coach, she was given the reigns to the Pirates prior to the 1997 season and did not look back. She earned Coach of the Year honors four times including three in C-USA.

"I am very grateful for the opportunity to lead the North Texas softball program," Kee said. "From the

moment I stepped on campus, I knew Rick's vision of Mean Green athletics was something I wanted to be a part of."

In 16 seasons as the East Carolina head coach, she compiled a 684-362 record, and guided the Pirates to four NCAA Tournament appearances including three in her last five years. Kee and her staff were also named a National Fastpitch Coaches Association Mideast Region Coaching Staff-of-the-Year honoree twice.

"I believe North Texas' softball program is on the cusp of doing great things," Kee said. "With continued commitment and hard work, this program will be one of pride, success and tradition."

She also pulled in nine league championships, with back-to-back C-USA Tournament titles in 2010 and 2011. From 2009 to 2011, no Conference USA program won more games than East Carolina's 125.

ECU recorded 41 victories in 2011 to become only the fourth team in C-USA history to win 40 or more games in three-straight seasons. Kee's clubs have reached the 40-victory plateau 12 of her 16 seasons. Four times her teams have tallied 50 or more wins, including the 2000 group she directed to a schoolrecord 60 victories. Personally, she reached the 650win threshold as a head coach in 2011.

ECU won its first C-USA titles in 2010, claiming both the regular season and tournament titles before repeating as tournament champions in 2011.

In just her first season as head coach in 1997, Kee's team posted a 49-24 record, and she was named Big South Coach-of-the-Year. Two seasons later, in 1999, East Carolina won 50 games and made its first-ever appearance in the NCAA Tournament.

Under Kee's tutelage, many players have earned all-conference and all-region honors. During her time in the Big South, she led 11 all-conference players, two rookie-of-the-year selections, the league's tournament MVP, Denise Reagan, in 1999 and the two-time league player-of-the-year in Polonius (1998 and 1999).

The Kee File

Age: 45

Hometown: Richmond, Virginia High School: Saint Gertrude (Va.) H.S. Alma Mater East Carolina University, 1990 (B.S.) East Carolina University, 1995 (M.E.)

Coaching Career

Overall Record: 715-383 (17 Years) Record At North Texas: 31-22 (Second Year)

Coaching Experience

2013-present: University of North Texas, Head Coach 1997-2012: East Carolina University, Head Coach 1991-96: East Carolina University, Assistant Coach

Championships Won

- 1997 Big South Regular Season
- 1998 Big South Regular Season
- 1999 Big South Regular Season Big South Tournament
- 2000 East Coast Athletic Conference Tournament
- 2001 East Coast Athletic Conference Tournament
- 2010 Conference USA Regular Season Conference USA Tournament
- 2011 Conference USA Tournament

Coaching Awards

2010 & 2011- NCAA Mideast Coaching Staff of the Year 2005, 2009 & 2010 - Conference USA Coach of the Year 1997 - Big South Conference Coach of the Year

Collegiate Experience

1987-1990: East Carolina * Four-year starter at catcher or third base, two-time captain, recipient of the Texas Gulf Outstanding Female Scholar-Athlete Award.

Accolades

* Inducted into the Saint Gertrude High School Athletic Hall of Fame in Richmond, Virgina.

* Won three USSSA All-World titles in slow-pitch.



The accolades continued in Conference USA as Kee's players received12 first-team selections and 15 second-team honors. Additionally, 14 student-athletes have been named to the all-rookie team with two named the league's freshman-of-the-year.

In 2009, Kee led Toni Paisley to Conference USA Female Athlete-of-the-Year honors, becoming just the second softball selection in league history. Kee also helped Paisley to three-straight C-USA Pitcher-of-the-Year awards from 2009-11 and to Louisville Slugger/NFCA Third-Team All-America honors in 2010. Six players have also received all-region recognition under Kee since joining C-USA.

Kee played her high school ball at Saint Gertrude in Richmond, Va., from 1983-86 before a stellar career for East Carolina from 1987-1990. In January of 2009, she was inducted into the St. Gertrude Athletic Hall of Fame.

She graduated from ECU in May of 1990 with a bachelor's degree in physical education and, in 1995, earned her master's degree from ECU in exercise and sport science with a concentration in physical education.

KEE YEAR-BY-YEAR

Year	School	Overall	Conference	Highlights
1997	East Carolina	49-24	13-3	ECU school record for wins; Big South Conference
				Regular Season Champions
1998	East Carolina	43-21	14-2	Big South Conference Regular Season Champions
1999	East Carolina	50-20	11-3	Big South Conference Regular Season Champions;
				Big South Conference Tournament Champions;
				NCAA Regionals
2000	East Carolina	60-17	2-8	ECU school record for wins; Big South Conference
				Regular Season Champions; Big South Conference
				Tournament Champions; NCAA Regionals
2001	East Carolina	51-23	3-7	ECAC Champions
2002	East Carolina	38-26	10-13	Conference-USA Tournament Participant
2003	East Carolina	24-31	5-19	
2004	East Carolina	47-24-1	10-14	Conference-USA Tournament Participant
2005	East Carolina	55-19	17-7	Conference-USA Tournament Participant
2006	East Carolina	40-24	13-11	Conference-USA Tournament Participant
2007	East Carolina	40-20	14-9	Conference-USA Tournament Participant; Regular
				season runner-up; Conference Tournament runner-up
2008	East Carolina	37-30	10-12	Conference-USA Tournament Participant; NCAA
				Regionals At-Large Bid
2009	East Carolina	40-15	19-5	Conference-USA Tournament Participant; Regular
				season runner-up;
2010	East Carolina	44-18	16-5	Conference-USA Regular Season Champions; Con
				ference USA Tournament Champions; NCAA
				Regionals
2011	East Carolina	41-22	14-10	Conference USA Tournament Champions; NCAA
				Regionals
2012	East Carolina	25-28	11-12	Conference-USA Tournament Participant;
2014	North Texas	31-22	14-9	Conference USA Tournament Semi-Finalist
Career	16 Seasons	684-362-1 (.	654) 182-140 (.565)	





Natalie Kozlowski

Associate Head Coach

First Year ► Hofstra

Natalie Kozlowski enters her first year with the Mean Green as the associate head coach for the softball team.

In her last stop, Kozlowski was the Director of Education for the NFCA (National Fastpitch Coaches Association) in Louisville, KY.

Prior to that, Kozlowski spent 12 years with the East Carolina, including the last six as an associate head coach, working primarily with the offense and outfielders. In addition to her on-field work, Kozlowski was the Pirates' recruiting coordinator, scouting director and conditioning coach.

Kozlowski was part of two National Fastpitch Coaches Association (NFCA) Mideast Region Coaching Staff-of-the-Year awards. The staff she was a part of guided the Pirates to consecutive NCAA Tournament regional final appearances and Conference USA Tournament championships while capturing the program's first C-USA regular season crown in 2010.

In addition to sharing the NFCA regional honor, Kozlowski has been an invaluable asset to Kee when the latter was named the C-USA Coach-of-the-Year in 2005, 2009 and 2010. From 2001-12, the Pirates amassed a record of 482-280-1 with Kozlowski as an assistant or associate head coach. In eight of those seasons, the team reached 40 or more victories.

Prior to arriving at East Carolina, Kozlowski was an assistant to the softball team for one year and to the basketball team for two at Towson University in Towson, Md. She also spent two years as an assistant with the George Mason University softball program in Fairfax, Va., before her stint at Towson. Kozlowski gained additional experience coaching softball and basketball for three years at Smith Academy High School in Hatfield, Mass.

Kozlowski earned a Bachelor of Science degree in exercise science from Hofstra University, where she was a member of the basketball and softball teams for four seasons. On the basketball court, she led the Pride in assists as a junior with 78 after being named the team's most improved player a year earlier.

She played softball for one of the most recognized coaches in the game, Bill Edwards, who was inducted into the NFCA Hall of Fame in 2009 and is a ninetime NFCA Region Coach-of-the-Year. Kozlowski's 1992 team finished the year as the regular-season East Coast Conference champion, league-tournament champion and No. 3 ranked squad in the Northeast Region.

As a freshman, she was honored as the most improved player. Her senior year, Kozlowski was named an all-conference selection while also earning honors as a District I GTE Academic All-America. She also earned the Dr. Sylvia J. Giallombardo Award for academic and athletic excellence, one of the most prestigious awards given at Hofstra.

After graduating from Hofstra, Kozlowski enrolled at the University of Massachusetts at Amherst where she earned a master's degree in exercise physiology in 1995.

In 1996, the Elmira, N.Y., native was inducted into the Athletic Hall of Fame at Notre Dame High School. During her four years at the institution, she earned 12 varsity letters as a member of the basketball, softball, soccer, track and volleyball squads.



PROFILES

assistant coaches

Christina Merrida

Assistant Coach

First Year East Carolina

Christina Merrida begins her first season as assistant coach with North Texas softball.

Merrida played under Kee and current North

Texas associate head coach Natalie Kozlowski as a player at East Carolina from 2007-10. While at East Carolina, Merrida helped the Pirates win the Conference USA Championship in 2010.

Merrida comes to North Texas from Trinity Valley Community College in Athens, Texas where she was an assistant coach. She worked with the outfielders and the slappers for the 2013-14 season. Merrida also served as a volunteer assistant at Chowan University in Murfreesboro, N.C. from 2012-13.

While at ECU, the centerfielder was named to the preseason All-Conference USA team as a senior. She went on to bat .269 that season, posted 50 hits and stole 21 bases. She was a part of team that won the school's first Conference USA regular season and tournament championships and won a pair of NCAA Tournament games, including knocking out host and No. 7 national seed Texas.

Merrida was a four-year starter at centerfield for the Pirates. Over the course of her career, she was one of the team's leaders in runs scored and stolen bases. She finished fourth on the team in 2009 with a .281 batting average and 26 runs scored. As a sophomore, shed led the Pirates in runs scored with 37 and was second in stolen bases with 17.

Merrida earned her bachelor's degree in Communication fromEast Carolina University in May 2011.



Addison Staley

Volunteer Asst. Coach

Second Year

TWU

Staley begins her second season as a volunteer assistant coach for North Texas softball after a stellar playing career at nearby TWU.

At TWU, Staley was a two-time all-conference player in the outfield. As a junior in 2011, she batted .331 and was named to the All-Lone Star Conference Second Team. She received first-team all-conference honors in 2012 after hitting .351 with 60 hits. She also received Daktronics All-South Central Region First Team and NFCA All-South Central Second Team honors. She earned the inaugural Lone Star Conference Golden Glove (left field) in 2012.

Academically, she was a two-time Lone Star Conference Commissioner's Honor Roll selection and a 2012 Capital One Academic All-District First Team honoree.

She started her collegiate career at McLennan Community College in Waco, Texas and was a two-time all-conference player there.

She received a bachelor's of science degree in kinesiology- all level PE and is currently in the kinesiology master's program at North Texas.



PROFILES ╘

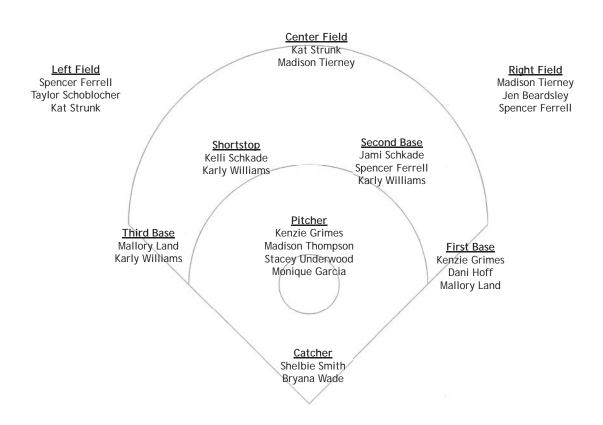
2015 roster

Ь ALPHABETICAL ROSTER

No.	Player	Ht.	Cl.	Pos.	B/T	Hometown (Last School)
4	Sarah Barker	5-2	Fr.	IF/OF	L/R	Beach City, TX (Barbers Hill HS)
2	Jen Beardsley	5-3	Sr.	OF	L/R	Flower Mound, TX (Marcus HS)
14	Spencer Ferrell	5-3	Jr.	UT	L/R	Dallas, TX (Cameron College)
10	Monique Garcia	5-5	Fr.	Р	R/R	Lubbock, TX (Coronado HS)
20	Kenzie Grimes	5-9	So.	P/1B	R/R	Arcadia, CA (Arcadia HS)
00	Dani Hoff	5-2	Sr.	IF	L/L	Garland, TX (Garland HS)
18	Mallory Land	5-7	So.	UT	R/R	Parkville, MO (Park Hill South HS)
6	Jami Schkade	5-6	Jr.	IF	R/R	Albany, TX (Illinois)
12	Kelli Schkade	5-7	So.	IF	R/R	Albany, TX (Missouri)
16	Taylor Schoblocher	5-9	Jr.	UT	R/R	Forney, TX (North Forney HS)
5	Shelbie Smith	5-6	So.	C/OF	R/R	Edmond, OK (Edmond Memorial HS)
3	Kat Strunk	5-5	Sr.	OF	R/R	Grand Prairie, TX (NCTC)
19	Madison Thompson	5-9	Sr.	Р	R/R	Sand Springs, OK (Charles Page HS)
7	Madison Tierney	5-4	Jr.	OF	L/R	Austin, TX (Vandegrift HS)
15	Stacey Underwood	5-10	So.	Р	R/R	Hico, TX (McLennan CC)
23	Bryana Wade	5-8	Jr.	С	R/R	Choctaw, OK (Mount St. Mary HS)
11	Karly Williams	5-7	Jr.	UT	R/R	Castroville, TX (Medina Valley HS)

Head Coach: Tracey Kee Associate Head Coach: Natalie Kozlowski Assistant Coach: Christina Merrida Volunteer Assistant: Addison Staley

╘ MEAN GREEN BY POSITION



6







Dani Hoff

Infield

Sr. ▶ 5-2 ▶ L/L Garland, TX → (Garland HS)

North Texas 2014

- Started all 53 games at first base
- Won CollegeSportsMadness.com Player of the Week (2/25/14)

• Finished the year with the highest batting average on the team (.355) and the second-highest slugging percentage (.529)

- Had the longest Mean Green hitting streak on the season with 13
- Also had the second-longest reached base streak on the team with 13
- Had seven multi-RBI games
- Tied her career high in RBI with four against Nicholls St.
- Scored a career-high three runs against Prairie View A&M
- · Posted five three-hit games, good for second highest on the team
- With her 640th career putout against UTSA, she moved into third place all time
- Hit 13 doubles on the season, tying herself and a pair of others for fifth place on the single-season list
- Had three two-double performances including one in C-USA play against UTSA
- Also grabbed her first career triple against UTSA
- Tied her career high with three walks against Marshall

2013

- Started all 53 games of the season at first base
- · Second on team with a .291 batting average
- Led the team and the conference with 13 doubles
- Tied for third on the single-season list at North Texas with 13 doubles
- Knocked in her first RBI of the season with a sacrifice fly against Memphis
- · Went 2-for-2 with two RBI in the second game against Memphis
- Walked twice in the championship game of the Texas Classic against No. 7 Texas • Scored the game-winning run against Dayton
- · Was named to the all-tournament team at the Lovelace Invitational
- · Led team in the tournament with a .333 batting average
- Hit .467 in five games at the CenturyLink Classic
- · Posted two doubles in the doubleheader against No. 19 Baylor
- Tied the game in the win against Baylor with an RBI double
- · Posted two doubles in the three-game series against Middle Tennessee
- · Went 3-for-3 with two RBI in the opening game against ULM
- · Knocked in the game-winning run against SFA with a sacrifice fly
- Knocked in two runs in the conference tournament against Troy

2012

- Started 37 of the 55 games at first base or designated player
- · Posted first career hit against Sam Houston
- Recorded first extra-base hit and home run in grand fashion
- Hit a walk-off grand slam in 8-4 victory against Middle Tennessee
- Drew a bases-loaded walk against Hartford
- · Drew two walks against Hartford
- Scored winning run against Hartford
- Drew bases-loaded walk in seventh inning of 9-8 win against WKU

Season Highs

- AB: 5 (3 times)
- Runs: 3 vs. Prairie View A&M (2/21/14)
- Hits: 3 (5 times)
- RBI: 4 vs. Nicholls St. (2/14/14)
- HR: 1 (5 times)
- 2B: 2 (3 times)
- SB: 1 (6 times)
- TB: 6 vs. Northern Iowa (2/15/14)
- BB: 3 at Marshall (4/13/14)
- Hitting Streak: 13 games

Career Highs

AB: 5 (3 times)

- Runs: 3 vs. Prairie View A&M (2/21/14)
- Hits: 3 (6 times)
- RBI: 4 (2 times)
- HR: 1 (7 times)
- SB: 1 (6 times)
- TB: 6 vs. Northern Iowa (2/15/14)

BB: 3 (2 times)

Hitting Streak: 13 games

High School

- Named Dallas Morning News First Team All-District as a senior
- Hoff and the Garland softball team finished with an 18-13-2 record in 2011, fall-
- ing in the Class 5A Region II area playoffs
- Hit .488 as a senior with 30 RBI
- Was named the district defensive MVP in 2010
- Lettered all four years in softball at Garland High School
- Hit .474 as a junior and was named all-district in 2009 and 2010
- Named academic all-district in 2008 and 2009
- Played travel ball with the Texas Glory

Personal

· Daughter of Tim and Kim Hoff

• Born June 1, 1993

HOFF	'S CA	REER S	STAT	'S																			
											OV	ERA	LL										
Year	Avg.	G-GS	AB	R	Н	2B	3B	HR	RBI	TB	SLG%	BB	HBP	SO	GDP	OB%	SF	SH	SB-ATT	РО	Α	E	FLD%
2012	.198	40-37	96	9	19	1	0	1	10	23	.240	13	0	10	0	.294	0	2	0-0	211	7	7	.969
2013	.291	53-53	158	16	46	13	0	1	24	62	.392	16	0	28	0	.352	2	2	6-7	288	15	6	.981
2014	.355	53-53	172	34	61	13	1	5	34	91	.529	24	0	13	0	.434	0	2	6-8	287	10	3	.990
TOTAL	.296	146-143	426	59	126	27	1	7	68	176	.413	53	0	51	0	.372	2	6	12-15	786	32	16	.981



PROFILES → player profiles





Outfield

Sr. \blacktriangleright 5-3 \blacktriangleright L/R Flower Mound, TX \rightarrow (Marcus HS)

North Texas 2014

Started a career-high 18 games and played in 40
Set a career high in runs scored with two in

the win over SFA

- Hit a career-high two hits three times
- Has a pair of two-RBI games against Southern and Prairie View
- Started in the lead-off spot at Oklahoma State
- Knocked in her second-career double against Prairie View A&M
- Set a career high in walks with two at Marshall
- Had a pair of two-steal games, both of which came against Southern

2013

- Started three games
- Saw action as a pinch runner in 20 games
- Scored 10 runs as a pinch runner
- Scored runs against Texas A&M Corpus Christi
- Scored run in the championship game of the Texas Classic against Texas
- Posted the first hit of her career in a pinch-hitting opportunity against Memphis
- Knocked in the first run of her career with the hit
- Started first game of career against Iowa
- Posted a pinch-hit double against Baylor and scored a run
- Scored a run against Texas A&M Corpus Christi
- Started a game at designated player against ULL
- Scored a run against Middle Tennessee

2012

- Saw action as a pinch runner in 33 games
- Scored 16 runs
- Saw action in the outfield and recorded an at-bat against Texas State

High School

- Was a Wendy's Heisman All-American as a senior
- Voted team captain her senior year
- Named second-team all-district as a senior
- Was a DFW All-Star
- Posted a .444 batting average during the 2010 playoffs when Marcus High School
- advanced to the 6-5A regional quarterfinals
- Was a two-time all-district team honorable mention in 2009 and 2010
- In 2009, her high school team was 6-5A District champions and regional finalists
- Stole 46 consecutive bases over two seasons before being thrown out.

Personal

- Daughter of Rick and Lauren Beardsley
- Born March 27, 1993
- Has one brother, Danny

Season Highs

AB: 3 (10 times) Runs: 2 vs. SFA (4/2/14) Hits: 2 (3 times) RBI: 2 (2 times) 2B: 1 vs. Prairie View A&M (2/21/14) SB: 2 (2 times) TB: 2 (4 times) BB: 1 (2 times) Hitting Streak: 4 games

Career Highs

 AB:
 3 (11 times)

 Runs:
 1 (28 times)

 Hits:
 1 (2 times)

 RBI:
 2 (2 times)

 2B:
 1 (2 times)

 SB:
 2 (2 times)

 SB:
 2 (2 times)

 TB:
 2 (5 times)

 BB:
 1 vs. Texas A&M CC (3/1/13)

 Hitting Streak:
 4 games

BEAR	DSLE	Y'S CA	REE	R ST	ATS	5																	
											OV	ERAI	LL										
Year	Avg.	G-GS	AB	R	Н	2B	3B	HR	RBI	TB	SLG%	BB	HBP	SO	GDP	OB%	SF	SH	SB-ATT	РО	Α	E	FLD%
2012	.000	33-0	2	16	0	0	0	0	0	0	.000	1	0	1	0	.333	0	0	0-1	0	0	0	.000
2013	.200	29-3	10	12	2	1	0	0	1	3	.300	2	0	7	0	.333	0	0	2-2	0	0	0	.000
2014	.254	40-18	59	14	15	1	0	0	6	16	.271	4	0	14	0	.302	0	0	8-9	9	0	1	.900
TOTAL	.239	102-21	71	42	17	2	0	0	7	19	.268	7	0	22	0	.308	0	0	10-12	9	0	1	.900

2015 NORTH TEXAS SOFTBALL FACT AND RECORDS BOOK







Kat Strunk

Outfield

Sr. \blacktriangleright 5-5 \blacktriangleright R/R Grand Prairie, TX \blacktriangleright (NCTC)

North Texas 2014

• Named the Conference USA Newcomer of the Year, the first specialty award winner in

- program history • Was named to the All-Conference USA Second Team
- Led the team in RBI with 42, good for the fourth most in North Texas singleseason history
- Led the team in multiple-RBI games with 12
- Started all 53 games for the Mean Green in center field
- Posted 13 multi-hit games
- Hit game-tying home run in bottom of the 7th against JMU in season opener to force extras
- Recorded a season-high three hits vs. (RV) Northern Iowa
- Had a career-high 5 RBI against Prairie View A&M
- Hit two home runs against UTSA and recorded four RBI in the game as well

NCTC

- Led the Lady Lions to a 51-16 record and the Region V championship game
- The 51 wins tied for the most in school history
- Named first-team all-conference as a sophomore
- Hit .461 with 100 hits, 20 doubles, three triples, 16 home runs and 53 RBI
- Was 19 of 20 on stolen base attempts
- Set 10 NCTC season or career records at the plate

• Hit .450 with seven home runs and 51 RBIs as a freshman at North Central Texas College

• Set single-season school records in at-bats (211), hits (95), doubles (22) and bat-ting average

• Was named all-conference and all-region after the Lions advanced to regionals in 2012

• Was selected to participate in the Texas Junior College All-Star Game

High School

• At South Grand Prairie High School, the outfielder was a two-time second-team all-state player

• Was named District 5-5A Co-Defensive Player of the Year and honorable mention all-area as a senior

• During her junior year, she was named district offensive player of the year

Personal

- Born on Dec. 17, 1992
- Daughter of Russell and Alice Strunk
- Has one sister, Allison Ausema

Season Highs

- AB: 5 at Middle Tennessee (3/9/14)
- Runs: 2 (5 times)
- Hits: 3 (2 times)
- **RBI:** 5 vs. Prairie View A&M (2/21/14)
- HR: 2 vs. UTSA (3/15/14)
- 2B: 1 (8 times)
- SB: 1 (7 times)
- TB: 8 vs. UTSA (3/15/14)
- BB: 2 (3 times)
- Hitting Streak: 6 games

Career Highs

 AB:
 5 at Middle Tennessee (3/9/14)

 Runs:
 2 (5 times)

 Hits:
 3 (2 times)

 RBI:
 5 vs. Prairie View A&M (2/21/14)

 HR:
 2 vs. UTSA (3/15/14)

 2B:
 1 (8 times)

 SB:
 1 (7 times)

 TB:
 8 vs. UTSA (3/15/14)

 BB:
 2 (3 times)

 Hitting Streak:
 6 games

STRUI	NK'S (CARE	ER ST	TATS	5 (NG	ORT	ΉT	EXA	S)														
											OV	'ERA	LL										
Year	Avg.	G-GS	AB	R	Н	2B	3B	HR	RBI	TB	SLG%	BB	HBP	SO	GDP	OB%	SF	SH	SB-ATT	РО	Α	E	FLD%
2014	.311	53-53	148	30	46	8	1	7	42	77	.520	21	4	20	0	.406	2	8	7-10	85	4	2	.978
TOTAL	.311	53-53	148	30	46	8	1	7	42	77	.520	21	4	20	0	.406	2	8	7-10	85	4	2	.978



PROFILES → player profiles





Pitcher

Sr. ► 5-9 ► R/R Sand Springs, OK ► (Charles Page HS)

North Texas 2014

Won her first start of the season against Winthrop, pictching a complete game
Struck out a career-high five batters against

Prairie View A&M

• Pitched a complete game against Texas, only giving up two runs

2013

- Drew five walks in eight pinch-hitting opportunities
- Saw action as a pinch runner, pinch hitter, and at first and second base at the Texas Classic
- Drew a walk in her first career at-bat against Texas A&M Corpus Christi
- Scored a run against Memphis
- Saw pinch-hitting opportunities against Nebraska-Omaha and Dayton
- Drew a walk in a pinch-hitting opportunity against Texas A&M CC
- \bullet Drew a bases-loaded walk as a pinch hitter in the eighth inning of the 3-2 win against FAU
- Walked in the game-winning run
- Saw action as a pinch hitter and pinch runner at UTA
- Drew two walks against UTA

2012

- Made four appearances in the circle
- Started first game of career against Austin Peay
- Pitched four innings and gave up two runs off five hits
- Struck out two batters in two innings of work against Northern Illinois
- Scored two runs as pinch runner in series against WKU
- Scored game-tying run in 9-8 victory

High School

- Was named an Oklahoma Large East All-State pitcher as a senior in 2010
- In her career, she pitched 20 shutouts, posted a 1.1 earned run average, recorded five no-hitters and struck out 526 batters
- Received all-region and first-team all-conference honors as a senior
- Was a three-time All-Centennial Conference pitcher and a two-time Tulsa World All-Metro Honorable Mention

• Was a Tulsa World All-Metro Second Team honoree and a ESPN Rise Magazine Southwest Female Athlete of the Week in 2009

- Was No. 1 in her class at Charles Page High School and was named a Wendy's High School Heisman School winner in 2010
- Earned Oklahoma High School Fastpitch Coaches Association Academic All-
- State honors and academic all-conference honors in 2010
- Played travel ball for Tulsa Elite

THOMPSON'S CAREER STATS

											OV	ERA	LL										
Year	Avg.	G-GS	AB	R	Н	2B	3B	HR	RBI	ТВ	SLG%	BB	HBP	so	GDP	OB%	SF	SH	SB-ATT	РО	Α	Е	FLD%
2012	.000	3-0	0	2	0	0	0	0	0	0	.000	0	0	0	0	.000	0	0	0-0	0	4	1	.800
2013	.000	13-0	4	2	0	0	0	0	1	0	.000	7	0	1	0	.636	0	0	0-0	6	1	0	1.000
2014	.000	1-0	0	0	0	0	0	0	0	0	.000	0	0	0	0	.000	0	0	0-0	3	21	1	.960
TOTAL	.000	17-0	4	4	0	0	0	0	1	0	.000	7	0	1	0	.636	0	0	0-0	9	26	2	.946
total THOM			-	-	-	•	-		-								-						
			-	-	-	•	-		-			ГСНІ	NG				-						
			-	-	-	IINC	G ST		IP	Н		ICHI ER	NG BB	SO	2B	3B H	IR	AB	B/AVG	WP	НВР	BK	
THOM	IPSO	N'S CA	REE	R PI	ТСН	IINC G S	G ST	TATS	<u>IP</u> 8.2	<u>H</u> 12	PI			<u>so</u> 3	2B	<u>3B</u> H		AB 52				<u>BK</u>	
THOM Year	IPSON ERA	N'S CA	REE	R PI		IINC	G ST н	SV			PI' R	ER	BB	<u>SO</u> 3 23	2B 2 9	0			B/AVG	WP		BK 2 0	<u>SHA</u> 4 5

Season Highs

- IP: 7 vs. Texas (3/11/14)
- K: 5 vs. Prairie View A&M (2/21/14)

Career Highs

- IP: 7 vs. Texas (3/11/14)
- K: 5 vs. Prairie View A&M (2/21/14)

Personal

- Daughter of Kevin and Janet Thompson
- Born May 31, 1993
- Has one brother, Mackenzie







Madison Tierney

Outfield

Jr. ► 5-4 ► L/R Austin, TX ► (Vandergrift HS)

North Texas 2014

Played in 18 games for the Mean Green
Started off the season with an ankle injury, causing her to miss significant time

- Posted an on-base percentage of .667
- Scored a run four times including a pair in the series against Marshall
- Also stole a base against Marshall

2013

- Started 28 of the 53 games in the outfield
- Third on the team with 11 stolen bases
- Started her first game at left field in the championship game of the Texas Classic against No. 7 Texas
- Went 2-for-2 with one run scored against Texas
- Saw action in all five games at the Texas Classic
- Went 2-for-3 with two runs scored in a start against Texas State
- Posted her first career double against FIU
- Scored the first run of the game against OSU
- Went 1-for-3 against OSU
- Knocked in a run with a double against FAU

High School

• Was a two-time first-team all-district player at Vandegrift High School in Austin, Texas

• Batted .468 as a junior, stole 44 bases and was named team MVP as a sophomore and junior

- Was named academic all-district as a junior
- Played travel ball for Texas Blaze Gold and batted .300 in 2011

Personal

- Daughter of Peter and Cynthia Tierney
- Born Oct. 22, 1993
- Has one sister, Sarah

Season Highs

AB: 1 at Baylor (4/29/14) Runs: 1 (four times) Hits: RBI: HR: SB: 1 at Marshall (4/12/14) TB: BB: 1 (twice) Hitting Streak:

Career Highs

AB: 4 vs. Texas Tech (2/22/13)
Runs: 2 vs. Texas State (3/2/13)
Hits: 2 (twice)
RBI: 1 at FAU (3/26/13)
HR:
SB: 1 (twelve times)
TB: 2 (four times)
BB: 1 (eight times)
Hitting Streak: 7 games

TIERN	NEY'S	CARE	ER S	ТАТ	S																		
		0.00	4.0	n		a D	a D			77 D		ERA			CDB	ODW	0.5			DO		F	EI D
Year	Avg.	G-GS	AB	K	H	2B	3B	HR	RBI	TB	SLG%	BB	HBP	SO	GDP	OB%	SF	SH	SB-ATT	PO	A	E	FLD
2013	.226	43-28	62	17	14	2	0	0	1	16	.258	6	0	26	0	.294	0	1	11-11	33	0	2	.94
2014	.000	18-0	1	4	0	0	0	0	0	0	.000	2	0	1	0	.667	0	0	1-1	2	0	0	1.00
TOTAL	.222	61-28	63	21	14	2	0	0	1	16	.254	8	0	27	0	.310	0	1	12-12	35	0	2	.94



PROFILES → player profiles





Utility

Jr. → 5-7 → R/R Castroville, TX → (Medina Valley HS)

North Texas 2014

• Started 22 games at second or third base • Hit the go-ahead home run to beat Texas

• One of three on unit awarded with a Conference USA Academic Medal, an honor

- earned by maintaining a 3.75 cumulative GPA
- Had a team-high .1000 steal percentage
- Had a pair of hits in the win over SFA
- Scored a season-high two runs against Prairie View A&M
- Also stole a base in the game against Prairie View A&M
- Posted a pair of RBI in the win over Texas State

• Dropped four sacrifice bunts on the season including two during the series at Middle Tennessee

2013

- Started all 53 games at second base or shortstop
- Sixth on the team with 18 RBI and .237 average
- · Posted her first hit in the opening game against Memphis
- Went 1-for-1 with one run scored and one RBI against Memphis
- Knocked in two runs in the semi-final game against Memphis

• Knocked in a run against No. 7 Texas in the championship game of the Texas Classic

• Knocked in the game-winning run against Dayton

• Hit the first home run of her career in the championship game of the Texas Shootout against Baylor

• Turned two double plays in the doubleheader against FIU

• Went 2-for-2 with two runs scored and a home run in the second game against Trov

- Hit an in-the-park homer
- Only second Mean Green player in school history to accomplish feat
- First ITPH in North Texas softball history since 2005
- Tied the game against South Alabama with an RBI triple
- Went 3-for-4 in win against FAU in conference tournament

High School

- Played in Texas Girls Coaches Association All-Star game as a senior
- Hit .530 with six home runs as a senior

• Was named a 2011 Texas Girls Coaches Association All-State player after leading

- the Medina Valley High School softball team in triples and home runs
- Batted .417 as a junior and went error-free in district play
- Received first-team all-district honors as a sophomore, junior and senior
- Named honorable mention as a freshman

```
• In 2010,
```

she led the team in steals, hits and triples and was named the offensive MVP • Was

- a two-time Medina Valley Athlete of the Year
- Lettered in basketball and volleyball
- Was a two-time all-area and all-district in basketball

Season Highs

- AB: 4 (three times)
- Runs: 2 vs. Prairie View A&M (2/21/14)
- Hits: 2 vs. SFA (2/22/14)
- RBI: 2 vs. Texas State (2/23/14)
- HR: 1 vs. Texas State (2/23/14)
- SB: 1 vs. Prairie View A&M (2/21/14)
- **TB:** 4 vs. Texas State (2/23/14)
- BB: 1 (three times)
- Hitting Streak: 3 games

Career Highs

AB: 4 (five times)
Runs: 2 (five times)
Hits: 2 (seven times)
RBI: 2 (twice)
HR: 1 (three times)
SB: 1 vs. Prairie View A&M (2/21/14)
TB: 4 (twice)
BB: 2 vs. Texas A&M CC (3/3/13)

- Hitting Streak: 4 games
- Named Texas Girls Coaches Association All-Region and All-State as a senior in basketball
- Holds the career scoring record at Medina Valley
- Named MVP as senior
- Named team's offensive MVP in basketball as a junior
- Named academic all-district
- Played travel ball with the Texas Bombers Gold

Personal

- Daughter of Stephanie Williams
- Born June 15, 1994
- Has one sister, Alexandra

WILLI	IAMS'	CARE	ER S	ТАТ	S																		
											OV	ERA	LL										
Year	Avg.	G-GS	AB	R	Н	2B	3B	HR	RBI	TB	SLG%	BB	HBP	SO	GDP	OB%	SF	SH	SB-ATT	PO	Α	E	FLD%
2013	.237	53-53	135	19	32	5	1	3	18	48	.356	13	0	35	0	.298	3	2	1-2	113	79	8	.960
2014	.153	28-22	59	10	9	0	0	1	3	12	.203	3	1	12	0	.206	0	4	1-1	44	27	2	.973
TOTAL	.211	81-75	194	29	41	5	1	4	21	60	.309	16	1	47	0	.271	3	6	2-3	157	106	10	.963







14 Spencer Ferrell

Utility

So. ► 5-7 ► L/R Dallas, TX ► (Cameron)

North Texas 2014

Named Second-Team All-Conference USA
Started every game for North Texas
Super utility player that started at left field,

right field and second base

• Her 17 sacrifice hits was a North Texas single-season record

Cameron

- Named to the Daktronics All-South Central Region Second Team
- Named second-team all-conference
- Led Cameron with a .413 batting average as a freshman in 41 games played
- Recorded 19 multi-hit games
- Started her collegiate career with a 15-game hitting streak
- Batting average was fourth highest in the Lone Star Conference
- Named to the Southeastern Regional Invitational All-Tournament Team after

going 9-for-15 with a .600 batting average

High School

- Was a four-year starter at Rowlett High School
- Named defensive player of the year as a freshman
- Was named second-team all district as a freshman and sophomore
- Was a first-team all district as a junior and senior
- Named Team MVP as a junior
- Received the offensive player of the year award as a senior
- Helped her team to a 5A district championship as a freshman and sophomore

Season Highs

- AB: 5 at Florida Atlantic (5/8/14) Runs: 3 (twice)
- Hits: 2 at Florida Atlantic (5/8/14)
- RBI: 2 (three times)
- HR:
- SB: 2 vs. Nicholls (2/21/14)
- TB: 3 (four times)
- BB: 3 at UTEP (3/22/14)
- Hitting Streak: 3 games

Career Highs

AB: 5 at Florida Atlantic (5/8/14)
Runs: 3 (twice)
Hits: 2 at Florida Atlantic (5/8/14)
RBI: 2 (three times)
HR:
SB: 2 vs. Nicholls (2/21/14)
TB: 3 (four times)
BB: 3 at UTEP (3/22/14)
Hitting Streak: 3 games

FERRE	ELL'S	CARE	ER ST	FAT S	S																		
											OV	(ERA)	LL										
Year	Avg.	G-GS	AB	R	Н	2B	3B	HR	RBI	TB	SLG%	BB	HBP	SO	GDP	OB%	SF	SH	SB-ATT	PO	Α	E	FLD%
2014	.308	52-51	146	24	45	6	1	0	12	53	.363	23	0	25	0	.402	0	17	9-11	77	54	5	.963
TOTAL	.308	52-51	146	24	45	6	1	0	12	53	.363	23	0	25	0	.402	0	17	9-11	77	54	5	.963



PROFILES → player profiles



16 Taylor Schoblocher

Utility

Jr. ► 5-9 ► R/R Forney, TX ► (North Forney HS)

North Texas 2014

Saw action at shortstop and right fieldHit an RBI single at GeorgiaHit the second walk-off home run of her

career against Northern Iowa

- Posted a career-high four hits in the win over Abilene Christian
- Tied a career high when she scored three runs at Middle Tennessee

2013

- Started 43 of the 53 games at left field, catcher or designated player
- Named second-team all-Sun Belt at-large
- Led the team with 11 home runs
- Tied for fourth on the single-season home run list
- Set the record for most home runs hit by a freshman
- Tied for the team lead with 32 RBI
- Posted her first hit against No. 7 Texas
- Went 2-for-2 against Texas with a double and an RBI
- Went 2-for-3 against Oklahoma State with a double
- Posted her first home run against Baylor
- Her three-run homer gave North Texas a 3-1 lead against Baylor
- Hit a pinch-hit three-run homer to seal the come-from-behind win against Troy
- Hit two home runs in the 10-2 win against Troy
- Ended the game on a run-rule with the solo shot
- Gave North Texas a 4-3 lead against No. 19 Baylor with a solo home run
- Sealed the run-rule victory against Middle Tennessee with a two-run homer
- Hit two home runs against ULM
- Hit a walk-off grand slam to win the game against UTA
- Tied a school record with five RBI
- Drove in two runs with an RBI single in the conference tournament against FAU
- Hit a solo home run against WKU in the conference tournament

High School

- Was named to the Texas Sports Writers All-State Softball Team in 2011
- \bullet Posted a .556 batting average and was named District 13-3A Offensive Player of the Year
- Batted .484 and hit 17 home runs as a junior and repeated as offensive player of the year
- Was named to the Dallas Morning News All-Area Team in 2010 and 2011

Personal

- Daughter of Ted and Kristi Schoblocher
- Born May 23, 1994
- Has three sisters, Kayla, Sarah and Emma

Season Highs

- AB: 5 vs. Abilene Christian (2/20/14)
- Runs: 3 at Middle Tennessee (3/9/14)
- Hits: 4 vs. Abilene Christian (2/20/14)
- RBI: 3 (twice)
- 2B: 1 (seven times)
- HR: 1 (five times)
- SB: 1 (twice)
- TB: 6 at Middle Tennessee (3/9/14)
- BB: 2 vs. (six times)

Hitting Streak: 4 games (twice)

Career Highs

AB: 5 vs. Abilene Christian (2/20/14)

Runs: 3 (twice)

- Hits: 4 vs. Abilene Christian (2/20/14)
- RBI: 5 vs. UTA (4/30/13)
- 2B: 1 (ten times)
- HR: 2 vs. Troy (3/17/13)
- SB: 1 (six times)
- TB: 8 vs. Troy (3/17/13)
- BB: 2 vs. (seven times)
- Hitting Streak: 7 games

SCHO	BLOG	CHER'S	CA	REE	R ST	TAT	S																
											OV	ERA	LL										
Year	Avg.	G-GS	AB	R	Н	2B	3B	HR	RBI	TB	SLG%	BB	HBP	SO	GDP	OB%	SF	SH	SB-ATT	РО	Α	Е	FLD%
2013	.260	49-43	123	21	32	3	0	11	32	68	.553	13	0	41	0	.331	0	2	4-4	111	5	1	.991
2014	.271	51-51	144	26	39	7	1	5	21	63	.438	26	0	42	0	.380	1	2	2-4	22	7	3	.906
TOTAL	.266	100-94	267	47	71	10	1	16	53	131	.491	39	0	83	0	.358	1	4	6-8	133	12	4	.973







23 Bryana Wade

Catcher

Jr. ▶ 5-8 ▶ R/R Choctaw, OK ▶ (Mount St. Mary HS)

North Texas 2014

• Started 47 of 49 games at catcher or designated player

Tied the North Texas single-season record

throwing out 23 runners attempting to steal

- Walked 32 times, good for second-most in NT single-season history
- Had the second-highest on-base percentage on the unit (.423)
- Hit a two-run home run in the opener against JMU
- Walked three times in the game against Winthrop
- Had four two-hit games on the season
- Hit a homer against No. 18 Tulsa in the final series of the season
- Also scored a season-high two runs against No. 18 Tulsa

2013

- Started 36 of 53 games at catcher or designated player
- Led the team with 21 walks
- Posted her first career hit in the opening game against Memphis
- Tied game against Iowa with her first career home run
- Posted home run as second hit of her career
- Posted home run in her 11th career at-bat, tying her as the eighth fastest North
- Texas player to hit her first career home run
- Threw out her first runner against Texas State
- \bullet Went 1-for-1 against UTA with two walks and a stolen base
- Stole two bases in the third game against Troy
- Threw out two runners in the series against FAU
- Drew four walks in the series against ULL
- Gave North Texas a 5-3 lead with a solo home run against No. 19 Baylor
- Threw out two runners in win against Baylor
- Went 2-for-3 in the third win against Middle Tennessee with an RBI double
- Threw out two runners in game against Oklahoma
- Drew two walks against ULM

High School

- Was a finalist for the 2011 Gatorade Player of the Year after a standout career at Mount St. Mary High School
- Over her four-year career, she recorded a batting average of .462, knocked in 91 RBI and hit 20 home runs
- Was named a 2011 Middle West All-State Catcher and was a four-time allconference player
- Named to the Oklahoman Little All-City First Team roster in 2012
- Was also named to the 2011 All-Region Team and led her team to the 2010 3A state championship
- Was a three-time first-team All-City Catcher and a two-time offensive player of the year
- Was a four-year letterwinner in basketball and was named second-team Central
- All-Conference in 2010
- Played travel ball for Oklahoma Twisters Gold

Season Highs

- AB: 4 vs. Tulsa (5/4/14)
- Runs: 2 vs. Tulsa (5/4/14)
- Hits: 2 (four times)
- RBI: 2 vs. James Madison (2/7/14)
- HR: 1 (three times)
- SB: 1 (three times)
- TB: 5 vs. Tulsa (5/4/14)
- BB: 3 vs. Winthrop (2/9/14)
- Hitting Streak: 3 games

Career Highs

AB:	4 (twice)
Runs:	2 (three times)
Hits:	2 (five times)
RBI:	2 (twice)
HR:	1 (five times)
SB:	2 vs. Troy (3/17/13)
TB:	5 (5/4/14)
BB:	3 vs. Winthrop (2/9/14)
Hittin	g Streak: 3 games (2014)

Personal

- Daughter of William Wade; and Jamie and Steve Utterback
- Born July 23, 1994.

WADI	E'S CA	REER	STAT	ГS																			
											OV	ERA]	LL										
Year	Avg.	G-GS	AB	R	Н	2B	3B	HR	RBI	TB	SLG%	BB	HBP	SO	GDP	OB%	SF	SH	SB-ATT	PO	Α	E	FLD%
2013	.193	42-36	83	11	16	4	0	2	11	26	.313	21	3	32	0	.370	1	1	3-3	175	31	1	.995
2014	.202	49-47	94	18	19	2	0	3	9	30	.319	32	4	29	0	.423	0	4	3-4	266	33	2	.993
TOTAL	.198	91-83	177	29	35	6	0	5	20	56	.316	53	7	61	0	.399	1	5	6-7	441	64	3	.994



ROFILES player profiles

Shelbie Season Highs Smith AB: 4 vs. Tulsa (5/3/14) Runs: 3 vs. Abilene Christian (2/20/14) Catcher/Outfield Hits: 2 vs. UTSA (3/15/14) RBI: 3 vs. UTSA (3/16/14) So. ▶ 5-6 ▶ R/R HR: 1 (2 times) Edmond, OK > (Edmond Memorial 2B: 1 at Middle Tennessee (3/9/14) HS) SB: 1 (two times) TB: 5 vs. UTSA (3/15/14) North Texas 2014 • Started 19 games and saw action in 34 in her BB: 2 vs. Abilene Christian (2/20/14) first year Hitting Streak: 2 games • Made first career defensive start at catcher Career Highs • Made collegiate debut against #23 Georgia as a pinch hitter and played catcher AB: 4 vs. Tulsa (5/3/14) Runs: 3 vs. Abilene Christian (2/20/14) Hits: 2 vs. UTSA (3/15/14) RBI: 3 vs. UTSA (3/16/14) HR: 1 (2 times)

- 2B: 1 at Middle Tennessee (3/9/14)
 - SB: 1 (two times)
 - TB: 5 vs. UTSA (3/15/14)
 - BB: 2 vs. Abilene Christian (2/20/14)

Hitting Streak: 2 games

against Southern

- Scored a career-high three runs against Abilene Christian
- Got a pair of hits against UTSA
- Hit her first double at Middle Tennessee
- Hit her first home run against UTSA and blasted another at Baylor
- Posted a career-high three RBI against UTSA
- Walked twice against Abilene Christian

High School

- Was an all-state catcher for Edmond Memorial in Edmond, Okla
- Led her team to a 23-10 record during her senior campaign and was named allstate, first-team all-region and first-team all-district
- As a junior, she was named to the District 3 First Team and was recognized as the Oklahoma High School Athlete of the Week
- Started her career by being named mid-state honorable mention as a freshman

SMITH'S CAREER STATS OVERALL Year G-GS AB R н 2B 3B HR RBI ΤВ SLG% BB HBP SO GDP OB% SF SH SB-ATT FLD% Avg 2014 .164 34-19 12 10 1 0 2 11 17 .279 0 22 0 .243 2 2-4 32 0 1.000 61 7 2 4 TOTAL 2 17 .279 0 22 2 2 2-4 32 0 .164 34-19 12 10 1 0 11 7 .243 4 1.000 61 0







18 Mallory Land

Utility

So. ► 5-7 ► R/R Parkville, MO ► (Park Hill South HS)

North Texas 2014

Recorded the first hit of her career as the DP against Winthrop
Started in the field for the first time as the

third baseman against Southern

• Also stole two bases in the game against Southern

High School

- Was a four-time first-team all-conference and all-district player
- Was voted overall MVP during her junior and senior seasons at Park Hill South High School

• As a junior, she was named Class 4 All-State Second Team

- Was a first-team all-region selection as a sophomore and junior
- As a sophomore, she was named her team's offensive MVP and all-metro
- Named All-Northland and offensive MVP as a freshman

Season Highs

AB: 4 at FAU (5/8/14) Runs: 1 vs. Southern (2/14/14) Hits: 1 vs. Winthrop (2/8/14) RBI: 1 vs. Prairie View A%M (2/21/14) HR: SB: 2 vs. Southern (2/14/14) TB: 1 vs. Winthrop (2/8/14) BB: 1 (three times) Hitting Streak: 1 game Career Highs

AB: 4 at FAU (5/8/14)
Runs: 1 vs. Southern (2/14/14)
Hits: 1 vs. Winthrop (2/8/14)
RBI: 1 vs. Prairie View A%M (2/21/14)
HR:
SB: 2 vs. Southern (2/14/14)
TB: 1 vs. Winthrop (2/8/14)
BB: 1 (three times)
Hitting Streak: 1 game

LAND	'S CA	REER	STA	ГS																			
											OV	ERA	LL										
Year	Avg.	G-GS	AB	R	Н	2B	3B	HR	RBI	TB	SLG%	BB	HBP	SO	GDP	OB%	SF	SH	SB-ATT	PO	Α	Е	FLD%
2014	.043	20-5	23	1	1	0	0	0	1	1	.043	3	0	5	0	.154	0	0	2-2	2	5	0	1.000
TOTAL	.043	20-5	23	1	1	0	0	0	1	1	.043	3	0	5	0	.154	0	0	2-2	2	5	0	1.000



PROFILES → player profiles



20 Kenzie Grimes

Pitcher/First Base

So. ► 5-9 ► R/R Arcadia, CA ► (Arcadia HS)

2014 North Texas

• Recorded her first collegiate career start on Feb. 15 against Southern, pitching 5.0 innings of two-hit ball en route to five strikeouts and

her first ever victory

- Pitched a career high 5.2 innings of relief effort at FIU on April 26
- Struck out 22 batters in only 32.1 total innings of play
- Finished her first season of collegiate pitching with a 1-1 record, 2 saves and a 4.11 ERA

High School

- Was a three-time MVP and a three-time first-team all-league selection
- Named MVP her senior year after hitting .567 with eight home runs
- Hit .435 as a junior, including seven home runs
- Was named first-team all-league as a sophomore and junior
- Was named rookie of the year
- Was a three-time scholar-athlete

• Is the younger sister of Caitlin Grimes, who was a four-year letterwinner for the Mean Green from 2009-12.

Season Highs

AB: 3 vs. UTSA (3/15/14)
Runs: 1 vs. Prairie View A%M (2/21/14)
Hits: 1 (three times)
RBI: 2 at Marshall (4/13/14)
HR:
SB:
TB: 1 (three times)
BB: 1 (twice)
Hitting Streak: 2 games

Career Highs

AB: 3 vs. UTSA (3/15/14)
Runs: 1 vs. Prairie View A%M (2/21/14)
Hits: 1 (three times)
RBI: 2 at Marshall (4/13/14)
HR:
SB:
TB: 1 (three times)
BB: 1 (twice)
Hitting Streak: 2 games

Season Highs

- IP: 5.2 at FIU (4/26/15)
- K: 5 vs. Southern (2/15/14)

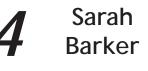
Career Highs

- IP: 5.2 at FIU (4/26/15)0
- K: 5 vs. Southern (2/15/14)

GRIM	ES' CA	AREEF	R STA	TS																			
											OV	ERA	LL										
Year	Avg.	G-GS	AB	R	Н	2B	3B	HR	RBI	TB	SLG%	BB	HBP	SO	GDP	OB%	SF	SH	SB-ATT	PO	Α	Е	FLD%
2014	.200	13-2	15	1	3	0	0	0	3	3	.200	2	0	6	0	.294	0	0	0-0	0	10	0	1.000
TOTAL	.200	13-2	15	1	3	0	0	0	3	3	.200	2	0	6	0	.294	0	0	0-0	0	10	0	1.000
GRIM	ES' CA	AREER	PIT	CHI	NG S	STA	ГS																
											PI	гсні	NG										
Year	ERA	W-L	APP	GS	CC	G SI	H	SV	IP	H	R	ER	BB	SO	2B	3B 1	IR	AB	B/AVG	WP	HBP	BK	SHA
2014	4.11	1-1	15	1	1	0/	/0	2	32.1	39	23	19	10	22	4	2	6	152	.285	1	4	0	1
TOTAL	4.11	1-1	15	1	1	0/	/0	2	32.1	39	23	19	10	22	4	2	6	152	.285	1	4	0	1

2015 North Texas Softball Fact And Records Book





Infield/Outfield

Fr. ▶ 5-2 ▶ L/R Beach City, TX > (Barbers Hill HS)

High School

• Was a two-time first-team all-district (Freshman/Junior)

· Named second team all-district as a sopho-

- more
- Helped lead Barbers Hill HS to three Region 3 Area Championships
- Named to the academic all-district team three times
- Member of Fellowship of Christian Athletes, National Honor Society, and PALS
- Played her travel ball with the TX Bombers HTX



Jami Schkade

Infield

Jr. ▶ 5-6 ▶ R/R Albany, TX ▶ (Illinois)

Illinois 2014 · Sat out due to injury

Illinois 2013

- Was a Big Ten All-Defensive Team (2B) player as a sophomore
- Was an Academic All-Big Ten
- Was an NFCA All-America Scholar Athlete
- Appeared in 39 games as a sophomore, making 34 starts at second base
- Was the only Big Ten starting infielder to go errorless in conference play, earning a spot on the inaugural Big Ten All-Defensive Team
- •Tallied nine hits, including two doubles and a triple, with two RBI, seven walks and five runs in 61 at-bats

Illinois 2012

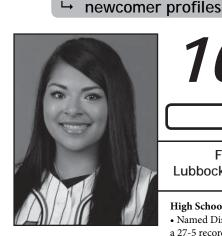
• Secured 15 hits, including a pair of doubles, while scoring 11 runs and earning nine RBIs in 52 games played, including 38 starts

• Served mainly as Illinois' second baseman, also drawing seven walks while stealing four bases

• Started at second in her first game played for the Illini, going 1-for-3 against #25 Louisville on Feb. 10 with a single

High School

- Was a three-time All-Texas First Team recipient
- Was a two-time Central Texas All-Big Country
- Was a three-time first team all-district
- Was a two-time district MVP (2010-11)
- Hit .531 with a .776 slugging percentage, 17 doubles, three triples and 41 RBIs as
- a senior, leading Albany to the Texas State Tournament in the process



PROFILES

Monique 10 Garcia

Pitcher

Fr. ▶ 5-5 ▶ R/R Lubbock, TX > (Coronado HS)

High School

• Named District 3-4A MVP after compiling a 27-5 record, 1.25 ERA and 307 strikeouts during her junior season

· Pitched a no-hitter in the district championship game to lead Lubbock Coronado to the title

• Appears in the Coronado program record book 14 times for single season tallies; including first for strikeouts, second for wins, third for innings pitched (195.1), fourth for appearances (34), and fifth for shutouts (11)

• Named the Avalanche Journal All-City and All-South Plains Softball Pitcher of the Year

- Nominated for the Gatorade Player of the Year award
- · Played club ball for Texas Glory Gold



PROFILES here newcomer profiles





So. ► 5-7 ► R/R Albany, TX ► (Missouri)

Missouri 2014

• Started 30 games for the Tigers at second base, third base and outfield

• batted .227 and registered 20 hits, including four doubles, three triples and three home runs in her lone year in Columbia

High School

• Earned Texas Class 1A All-State recognition after all four seasons of her standout career for Albany High School and head coach Jimmie Fuentes

Was a MaxPreps Small School All-American

• Recognized as District 4-1A MVP after her junior and senior seasons in 2012 and 2013

• Hit .718 as a senior in 2013 with an impressive 26 doubles, 13 triples and 14 home runs, totaling 82 RBI

• Batted .620 as a junior in 2012, also boasting a .968 fielding percentage

• Earned recognition as the Texas Sportswriters' Class 1A Co-Player of the Year in 2012

• Was named her district's Newcomer of the Year as a freshman in 2010 and earned district first team honors

• Was a three-time all-regional team selection, also earning all-regional offensive MVP twice in her career

• Finished high school career with 12 letters in all sports



15 Stacey Underwood

Pitcher

So. ▶ 5-10 ▶ R/R Hico, TX ▶ (McClennan)

McLennan CC 2014

• Picked up a 20-4 record with two saves, 131 strikeouts and a conference-leading 0.94 ERA

Led McLennan to 46-10 overall record, the most wins in program history
Recorded two wins to sweep Cisco and claim the North Texas Junior College Athletic Conference Championship and advance to the Region V Tournament

High School

• Named softball District Newcomer of the Year as a Freshman, Defensive Player of the Year as a sophomore, and District MVP and Pitcher of t he Year as a senior

Set school records for most strikeouts pitched and home runs hit as a senior
Led softball team to claim the district championship for the first time in H.I.S.D history

• Earned volleyball District Defensive MVP as a senior, leading her team to the Regionals round for the first time in H.I.S.D history

• Was a three-time regional qualifier in track, including a streak her junior season that made her the District, Area, and Regional Champion in shot put her senior year, taking home the silver medal at the State Championships

• Was a two-time first team all-district and all-region in basketball, named district MVP and first team all-state her senior year

• Was a two-time district medalist and regional qualifier in golf, placed seventh in Region as a senior

• Tore her ACL during her junior year and missed all sports, still managed to recover to have a highly decorated senior campaign in five varsity sports





$1 \rightarrow 2014$ Overall Batting Statistics

Player	AVG	GP-G			Н	2B	3B	HR	RBI	TB	SLO			HBP							SB-ATT	PO	Α	E	FLD%
HOFF, Danielle	.355	53-5	3 172	34	61	13	1	5	34	91	.!	529	24	0	13		0.4	134	0	2	6-8	287	10	3	.990
FOSTER, Brooke	.337	51-5		46	62	9	1	15	38	118		541	10	1	18			374	0	3	7-10	106	80	12	.939
STRUNK, Kat	.311	53-5	3 148	30	46	8	1	7	42	77	.!	520	21	4	20		0.4	106	2	8	7-10	85	4	2	.978
FERRELL, Spencer	.308	52-5	1 146	24	45	6	1	0	12	53		363	23	0	25		0.4	402	0	17	9-11	77	54	5	.963
TERRY, Jordan	.289	52-5		32	44	11	3	5	33	76		500	16	11	24		0.3	397	0	4	3-4	53	50	13	.888
MILLER, Jackie	.275	52-5		19	41	8	5	2	27	65		436	14	1	31			337	2	5	9-11	68	3	3	.959
SCHOBLOCHER, Tay		51-5		26	39	7	1	5	21	63	.4	138	26	0	42		0.3	380	1	2	2-4	22	7	3	.906
BEARDSLEY, Jennifer		40-1	8 59	14	15	1	0	0	6	16		271	4	0	14		0.3	302	0	0	8-9	9	0	1	.900
WADE, Bryana	.202	49-4		18	19	2	0	3	9	30		319	32	4	29			423	0	4	3-4	266	33	2	.993
GRIMES, Kenzie	.200	13-2		1	3	0	0	0	3	3		200	2	0	6	(294	0	0	0-0	0	10	0	1.000
SMITH, Shelbie	.161	34-1		12	10	1	0	2	11	17		274	7	0	22			239	2	1	2-4	32	4	0	1.000
WILLIAMS, Karly	.153	28-2		10	9	0	0	1	3	12		203	3	1	12			206	0	4	1-1	44	27	2	.973
MCGANN, Sarah	.133	12-1	. 15	1	2	1	0	0	2	3		200	0	0	2	(0.1	133	0	0	0-0	4	0	0	1.000
LAND, Mallory	.043	20-5	23	1	1	0	0	0	1	1)43	3	0	5	(0.1	154	0	0	2-2	2	5	0	1.000
TIERNEY, Madison	.000	18-0) 1	4	0	0	0	0	0	0		000	2	0	1		0.0	667	0	0	1-1	2	0	0	1.000
THOMPSON, Madiso	n .000	1-0	0	0	0	0	0	0	0	0		000	0	0	0		0.0	000	0	0	0-0	3	21	1	.960
POOLE, Lauren	.000	1-0	0	0	0	0	0	0	0	0		000	0	0	0	(0.0	000	0	0	0-0	0	14	0	1.000
Totals	.279	53-5	3 1423	272	397	67	13	45	242	625	.4	139	187	22	264		1.3	370	7	50	60-79	1066	346	48	.967
Opponents	.251	53-5	3 1371	229	344	56	7	54	202	576	.4	420	188	30	283	(0.3	352	8	23	31-55	1058	376	73	.952
LOB - Team (360), Op	op (324).	DPs turne	ed - Team	(10), C	Opp (7). IBB -	Tea	m (0), (Эрр (3).																
→ 2014 Ov	erall	Pitchi	ing St	atist	tics																				
Player E	RA	W-L	APP (as c	G	SHO/C	BO	SV	IP	Н	R	ER	BB	SO	2B	3B	HR	AB	В	Avg.	WP	HBP	BK	SFA	SHA
KIRK, Ashley 3	5.43	22-10	36	33	16	3/0		0	187.2	145	110	92	122	214	26	2	25	683		.212	14	9	0	4	12
POOLE, Lauren 3	5.48	6-5	21	9	5	2/0		0	76.1	91	47	38	25	24	17	1	8	307		.296	4	14	0	2	5
GRIMES, Kenzie 4	.11	1-1	15	1	1	0/0		2	32.1	39	23	19	10	22	4	2	6	137		.285	1	4	0	0	1
THOMPSON, M 5	5.28	2-6	18	10	2	1/0		0	59.2	69	49	45	31	23	9	2	15	244		.283	6	3	0	2	5
Totals 3	.81	31-22	53 5	53 3	24	6/0		2	356.0	344	229	194	188	283	56	7	54	1371		.251	25	30	0	8	23
Opponents 4	.05	22-31	53 5	53	24	2/1		4	352.2	397	272	204	187	264	67	13	45	1423		.279	22	22	3	7	50
PB - Team (9), Wade 2	7, Smith,	S. 2, Opp	(10). SBA	A/ATT	- Wade	e (25-48	8), Ki	irk (16-	36), The	ompso	n (8-8), Smi	ith, S.	(6-7),	Poole (4-7),	Grim	es, K (3-4).					

└→ Conference USA Batting Statistics

Player	AVG	GP-GS	AB	R	н	2B	3B	HR	RBI	ТВ	SLG%	BB	HBP	so	GDP	OB%	SF	SH	SB-ATT	РО	Α	Е	FLD%
STRUNK, Kat	.362	23-23	69	15	25	4	0	4	19	41	.594	9	1	6	0	.438	1	4	3-5	35	2	1	.974
FOSTER, Brooke	.346	21-21	81	22	28	6	0	8	19	58	.716	4	0	4	0	.376	0	1	2-2	49	36	5	.944
FERRELL, Spencer	.333	23-22	63	10	21	2	0	0	5	23	.365	11	0	9	0	.432	0	10	3-5	39	33	3	.960
MILLER, Jackie	.323	23-23	65	7	21	5	3	0	19	32	.492	7	0	8	0	.378	2	3	5-5	30	2	0	1.000
HOFF, Danielle	.316	23-23	76	14	24	5	1	1	10	34	.447	10	0	7	0	.395	0	2	2-3	132	7	2	.986
SCHOBLOCHER, Taylor	r .288	22-22	59	15	17	3	0	4	7	32	.542	17	0	14	0	.447	0	1	1-2	7	0	0	1.000
TERRY, Jordan	.286	23-23	70	17	20	5	1	3	12	36	.514	10	4	8	0	.405	0	2	2-2	24	29	5	.914
BEARDSLEY, Jennifer	.216	18-12	37	3	8	0	0	0	2	8	.216	3	0	7	0	.275	0	0	2-3	5	0	0	1.000
WADE, Bryana	.214	21-20	42	9	9	0	0	2	3	15	.357	13	1	13	0	.411	0	2	1-1	119	15	1	.993
SMITH, Shelbie	.138	15-8	29	3	4	1	0	1	8	8	.276	1	0	9	0	.156	2	0	0-2	10	2	0	1.000
WILLIAMS, Karly	.133	9-7	15	4	2	0	0	0	0	2	.133	1	0	3	0	.188	0	2	0-0	14	8	0	1.000
GRIMES, Kenzie	.143	5-2	7	0	1	0	0	0	2	1	.143	1	0	3	0	.250	0	0	0-0	0	4	0	1.000
MCGANN, Sarah	.000	3-1	3	0	0	0	0	0	0	0	.000	0	0	0	0	.000	0	0	0-0	0	0	0	.000
LAND, Mallory	.000	5-0	3	0	0	0	0	0	0	0	.000	0	0	1	0	.000	0	0	0-0	0	0	0	.000
THOMPSON, Madison	.000	1-0	0	0	0	0	0	0	0	0	.000	0	0	0	0	.000	0	0	0-0	0	4	1	.800
TIERNEY, Madison	.000	9-0	0	3	0	0	0	0	0	0	.000	1	0	0	0	1.000	0	0	1-1	1	0	0	1.000
POOLE, Lauren	.000	1-0	0	0	0	0	0	0	0	0	.000	0	0	0	0	.000	0	0	0-0	0	11	0	1.000
Totals	.291	23-23	619	122	180	31	5	23	106	290	.468	88	6	92	0	.382	5	27	22-31	467	161	18	.972
Opponents	.264	23-23	609	107	161	25	2	24	95	262	.430	86	17	119	0	.369	3	10	12-21	463	178	31	.954
	((-) -	(-)			(-) -	(-)														

LOB - Team (160), Opp (149). DPs turned - Team (5), Opp (3). IBB - Team (0), Opp (2).

└→ Conference USA Pitching Statistics

Player	ERA	W-L	APP	GS	CG	SHO/CBO	SV	IP	Н	R	ER	BB	so	2B	3B	HR	AB	B/Avg.	WP	HBP	BK	SFA	SHA
GRIMES, Kenzie	3.42	0-0	6	0	0	0/0	1	14.1	18	8	7	3	5	2	1	2	61	.295	0	3	0	0	1
KIRK, Ashley	3.55	10-3	15	14	5	1/0	0	73.0	51	41	37	59	90	7	0	8	260	.196	7	4	0	0	3
POOLE, Lauren	3.73	4-4	12	6	4	1/0	0	50.2	64	34	27	15	16	12	1	6	206	.311	2	8	0	2	4
THOMPSON, M	8.40	0-2	8	3	0	0/0	0	18.1	28	24	22	9	8	4	0	8	82	.341	4	2	0	1	2
Totals	4.16	14-9	23	23	9	2/0	1	156.1	161	107	93	86	119	25	2	24	609	.264	13	17	0	3	10
Opponents	4.08	9-14	23	23	11	1/1	1	154.1	180	122	90	88	92	31	5	23	619	.291	10	6	1	5	27

PB - Team (5), Wade 4, Smith, S. 1, Opp (2). SBA/ATT - Wade (9-17), Kirk (7-14), Poole (3-5), Smith, S. (3-4), Thompson (1-1), Grimes, K (1-1).



2014 Season Results • Record: 31-22 • Home: 18-10 • Away: 11-10 • Neutral: 2-2 • C-USA: 14-9 •

	• 1000101.51 22	2 • 11011		110009.11	10 • 110		0 0011 11 7	•	
Game date	Opposing team	Score	rhe/rhe	Innings	Overall	Conference		ttend	Time
Feb 07, 2014	vs James Madison	W 7-1	7-10-0/1-5-1	(8)	1-0-0	0-0-0	Kirk (W 1-0)	78	2:48
Feb 07, 2014	at #23 Georgia	L 2-10	2-3-1/10-11-1	6	1-1-0	0-0-0	Poole (L 0-1)	208	1:53
Feb 08, 2014	at #23 Georgia	L 4-7	4-4-3/7-7-4	7	1-2-0	0-0-0	Kirk (L 1-1)	337	2:02
Feb 08, 2014	vs Winthrop	L 2-5	2-7-1/5-6-0	7	1-3-0	0-0-0	Thompson (L 0-1)	97	2:08
Feb 09, 2014	vs Winthrop	W 4-1	4-6-1/1-1-1	7	2-3-0	0-0-0	Kirk (W 2-1)	112	2:05
Feb 14, 2014	NICHOLLS	W 8-4	8-9-1/4-9-2	7	3-3-0	0-0-0	Thompson (W 1-1)	112	2:30
Feb 14, 2014	SOUTHERN	W 9-0	9-9-0/0-1-4	5	4-3-0	0-0-0	Poole (W 1-1)	112	8:00
Feb 15, 2014	NORTHERN IOWA	W 8-6	8-11-1/6-10-2	7	5-3-0	0-0-0	Kirk (W 3-1)	326	2:40
Feb 15, 2014	SOUTHERN	W 9-1	9-9-0/1-2-0	5	6-3-0	0-0-0	Grimes, K (W 1-0)	347	1:20
Feb 16, 2014	NORTHERN IOWA	W 7-6	7-8-1/6-10-1	7	7-3-0	0-0-0	Kirk (W 4-1)	341	2:30
Feb 20, 2014	TEXAS STATE	W 1-0	1-4-0/0-1-0	7	8-3-0	0-0-0	Kirk (W 5-1)	452	1:53
Feb 20, 2014	ABILENE CHRISTIAN	W 12-8	12-15-1/8-14-3	7	9-3-0	0-0-0	Poole (W 2-1)	451	2:24
Feb 21, 2014	PRAIRIE VIEW A&M	W 18-0	18-12-1 /0-3-2	5	10-3-0	0-0-0	Thompson (W 2-1)	489	2:10
Feb 22, 2014	STEPHEN F. AUSTIN	W 13-4	13-16-2/4-5-2	7	11-3-0	0-0-0	Kirk (W 6-1)	450	1:50
Feb 23, 2014	TEXAS STATE	W 3-1	3-3-2/1-4-1	7	12-3-0	0-0-0	Kirk (W 6-1)	498	2;05
Mar 01, 2014	WICHITA STATE	L 4-5	4-8-1/5-7-1	7	12-4-0	0-0-0	Thompson (L 2-2)	502	1:53
Mar 01, 2014	MCNEESE	L 2-5	2-7-3/5-3-0	(8)	12-5-0	0-0-0	Kirk (L 7-2)	503	2:21
Mar 03, 2014	at Houston	W 6-1	6-8-1/1-4-2	7	13-5-0	0-0-0	Kirk (W 8-2)	263	2:25
*Mar 08, 2014	at Middle Tennessee-1	W 5-1	5-11-1/1-5-1	7	14-5-0	1-0-0	Kirk (W 9-2)	124	2:26
*Mar 08, 2014	at Middle Tennessee-2	W 8-1	8-13-0/1-9-2	7	15-5-0	2-0-0	Poole (W 3-1)	112	2:10
*Mar 09, 2014	at Middle Tennessee	W 11-5	11-10-1/5-6-4	7	16-5-0	3-0-0	Kirk (W 10-2)	200	2:37
Mar 11, 2014	TEXAS-1	L 2-10	2-3-0/10-15-1	7	16-6-0	3-0-0	Kirk (L 10-3)	605	2:35
Mar 11, 2014	TEXAS-2	L 1-2	1-5-1/2-3-1	7	16-7-0	3-0-0	Thompson (L 2-3)	605	2:15
Mar 12, 2014	OKLAHOMA STATE	W 4-3	4-8-0/3-8-1	7	17-7-0	3-0-0	Kirk (W 11-3)	220	2:20
*Mar 15, 2014	UTSA-1	W 3-0	3-8-0/0-1-0	7	18-7-0	4-0-0	Kirk (W 12-3)	398	2:20
*Mar 15, 2014	UTSA-2	L 6-10	6-7-1/10-11-1	7	18-8-0	4-1-0	Poole (L 3-2)	407	3:15
*Mar 16, 2014	UTSA	W 10-7	10-10-3/7-12-1	7	19-8-0	5-1-0	Kirk (W 13-3)	219	2:30
Mar 19, 2014	at Texas Tech-1	L 1-5	1-6-1/5-5-0	7	19-9-0	5-1-0	Kirk (L 13-4)	-	1:59
Mar 19, 2014	at Texas Tech-2	L 4-5	4-8-1/5-9-2	7	19-10-0	5-1-0	Grimes, K (L 1-1)	255	1:58
*Mar 21, 2014	at UTEP-1	W 8-5	8-9-0/5-10-0	7	20-10-0	6-1-0	Kirk (W 14-4)	-	2:19
*Mar 21, 2014	at UTEP-2	W 8-0	8-12-0/0-3-1	6	21-10-0	7-1-0	Poole (W 4-2)	208	1:40
*Mar 22, 2014	at UTEP	W 11-4	11-10-0/4-10-3	7	22-10-0	8-1-0	Poole (W 5-2)	241	2:21
*Mar 29, 2014	UAB-1	L 1-9	1-5-2/9-9-1	6	22-11-0	8-2-0	Kirk (L 14-5)	489	2:16
*Mar 29, 2014	UAB-2	L1-5	1-5-3/5-13-0	7	22-12-0	8-3-0	Poole (L 5-3)	491	2:10
*Mar 30, 2014	UAB	L 1-2	1-6-0/2-4-0	7	22-13-0	8-4-0	Kirk (L 14-6)	369	2:05
Apr 02, 2014	STEPHEN F. AUSTIN	W 5-4	5-9-1/4-6-0	7	23-13-0	8-4-0	Kirk (W 15-6)	231	2:03
*Apr 05, 2014	LA TECH-1	W 3-1	3-8-0/1-1-0	7	24-13-0	9-4-0	Kirk (W 16-6)	409	1:52
*Apr 05, 2014	LA TECH-2	L 2-3	2-3-3/3-7-0	7	24-14-0	9-5-0	Poole (L 5-4)	476	2:03
Apr 09, 2014	at Oklahoma State	L 4-7	4-6-1/7-7-5	7	27-16-0	11-6-0	Kirk (L 16-7)	225	2:15
*Apr 12, 2014	at Marshall-1	W 7-3	7-8-0/3-8-2	7	28-16-0	12-6-0	Kirk (W 17-7)	352	2:37
*Apr 12, 2014	at Marshall-2	W 9-8	9-13-0/8-10-3	7	29-16-0	13-6-0	Kirk (W 18-7)	511	2:58
*Apr 13, 2014	at Marshall	W 8-2	8-5-1/2-3-4	7	30-16-0	14-6-0	Kirk (W 19-7)	372	2:27
Apr 16, 2014	UTA	W 3-0	3-4-0/0-3-1	7	25-14-0	9-5-0	Kirk (W 20-7)	459	2:15
Apr 23, 2014	at #17 Oklahoma	L 0-3	0-1-0/3-7-0	7	30-17-0	14-6-0	Thompson (L 2-4)	894	1:40
*Apr 26, 2014	at FIU	L1-7	1-7-0/7-2-1	7	30-18-0	14-7-0	Kirk (L 20-8)	0	2:12
*Apr 26, 2014	at FIU	L 0-7	0-4-0/7-7-0	7	30-19-0	14-8-0	Thompson (L 2-5)	197	1:47
*Apr 27, 2014	at FIU	L 2-10	2-5-1/10-10-0	5	30-20-0	14-9-0	Poole (L 5-5)	195	1:58
Apr 29, 2014	at #17 Baylor	L 1-7	1-4-1/7-6-0	7	30-21-0	14-9-0	Kirk (L 20-9)	742	2:04
*May 03, 2014	#18 TULSA-1	L 3-7	3-5-0/7-11-1	(9)	25-15-0	9-6-0	Thompson (L 2-6)	682	2:49
*May 03, 2014	#18 TULSA-2	W 3-2	3-4-1/2-3-2	7	26-15-0	10-6-0	Kirk (W 21-9)	672	2:10
*May 04, 2014	#18 TULSA	W 11-8	11-12-1/8-6-4	7	27-15-0	11-6-0	Poole (W 6-5)	603	2:40
May 8, 2014	at Florida Atlantic	W 5-4	5-10-1/4-5-4	(10)	31-21-0	14-9-0	Kirk (W 22-9)	349	246
May 9, 2014	vs Tulsa	L 1-7	1-4-3/7-6-0	7	31-22-0	14-9-0	Kirk (L 22-10)	0	2:01
1 * *				-	-				-

22



Individual Batting

IN REVIEW

→ game bests

At-Bats	
	(fourteen times))
Runs Scored	3
	(eleven times)
Hits	4
Taylor Schobloo	cher vs ACU (2/20/14)
BIs	5
	e View A&M (2/21/14)
Doubles	
	(four times)
riples	2
	dle Tennessee (3/9/14)
Home Runs	2
	nk vs UTSA (3/15/14)
otal Bases	, s
otal Dases	Kat Strunk (3/15/14)
Valks	
varks	(four times)0
acrifice Hits	``´´
	er Ferrell (three times)
acrifice Flies	
actifice Thes	(seven times)
Stolen Bases	
	vs Southern (2/14/14)
Hit By Pitch	
1	runk vs Tulsa (5/9/14)
Caught Stealing	, ,
aught Stealing	(nineteen times)
Runners LOB	(five times)
	(live tilles)
→ Individual Fie	lding
Putouts	
	e vs Winthrop (2/9/14)
Di julia Madee	

Passed Balls1

Innings Pitched 10.0

Strikeouts.....13

└→ Individual Pitching

Spencer Ferrell (twice) Brooke Foster at Texas Tech (3/19/14)

Jordan Terry vs McNeese (3/1/14)

Ashley Kirk at Florida Atlantic (5/8/14)

Ashley Kirk vs. Winthrop (2/9/14)

(nine times)

Putouts	
	at Florida Atlantic (5/8/14)
Assists	
	vs. UAB (3/29/14)
Errors	
	(six times)
Passed Balls	2
	vs. UTSA (3/16/14)
Double Plays Turned	1
	(ten times)

→ Team Pitching

Team Fielding

L,

Innings Pitched	
Ũ	at Florida Atlantic (5/8/14)
Strikeouts	
	vs. Winthrop (2/9/14)

└→ Team Batting
At-Bats
at FAU (5/8/14)
Runs Scored
vs. Prairie View A&M (2/21/14)
Hits
RBIs
vs. Prairie View A&M (2/21/14)
Doubles4
vs. Southern (2/15/14)
at Middle Tennessee (5/8/14)
Triples
vs. Prairie View A&M (2/21/14)
Home Runs4
vs. James Madison (2/7/14)
Total Bases27
vs Prairie View A&M (2/21/14)
vs. SFA (2/22/14)
Walks
(five times)
Sacrifice Hits4
at Middle Tennessee (3/8/14)
Sacrifice Flies
at UTEP (3/22/14)
Stolen Bases
vs. Southern (2/14/14))
Hit By Pitch
Caught Stealing
vs. UTSA (3/15/14)
Strikeouts
vs. Texas (3/11/14) at Texas Tech (3/19/14)
at Texas Tech (3/19/14)

RECORDS

In May of 2002, North Texas athletic director Rick Villarreal announced that the Mean Green would field a Div. I softball team for the first time in 16 years. The team would assemble in the fall of 2003 with the spring of 2004 being the team's first season. Denia Park in Denton was selected as the team's home field and was the site of North Texas' first win of the 2004 season.

When North Texas opened its season against Texas A&M in 2004, it marked the second time in school history that North Texas has sponsored softball. For four years from 1985-88, NT sanctioned a team while it was a member of the Southland Conference. The program struggled with limited scholarships and four head coaches in as many seasons, compiling an overall record of 37-136 and going 11-38 in conference play.

Highlights from that era are few and far between, although the Lady Eagles, as they were called then, left a few marks worth remembering. In 1985, Jearlynn Johnson shared the conference lead in home runs. That same season, pitcher Gayle Edwards shared the league record for most complete games in a tournament. In 1988, Kris Fletcher led the Southland in doubles.

2004

The Mean Green swept a doubleheader against Northwood on Feb. 10 at Denia Park, snapping a six-game losing streak. Freshman pitcher Katy Maxey won the first game, 3-1, while junior lefthander Mandy Hacker shutout Northwood in the nightcap, 5-0. The friendly confines of Denia Park proved to be just that for the Mean Green; NT went 13-13 at home.

On the road, North Texas managed only nine wins with seven of them coming down the stretch. The Mean Green's schedule proved to be a daunting task. The NT squad faced nine teams ranked in the NFCA/USA Today Top 25 Poll, including No.1 UCLA and No. 2 Arizona.

2005

North Texas returned all its starters for the Mean Green's second season and a new head coach, Kelly Burns. Highlights from the 2005 season include the capturing of the Tulsa Invite championship, six conference victories and two wins in the Sun Belt Conference Tournament.

Senior Stephanie Cranmer was named All-Sun Belt both of her years at North Texas and left the program as the team's leader in batting average, hits, multiple-hit games and on-base percentage.

2006

In its third year, the Mean Green softball team continued to take steps towards becoming a top program. Its largest steps came on the offensive side, where North Texas set a number of individual and team records. In 2006, the Mean Green set or tied eight individual batting game records and four team batting game records. Almost all the players saw their offensive numbers jump dramatically from the previous year.

Susan Waters became the most decorated player in the young history of the program. She set the single-season home run record at North Texas in 2006 with 18 long balls and is the career record holder with 49. She set 10 single-season marks in 2006 and currently holds 11 career records at North Texas. She was named first-team All-Sun Belt two years in a row and became the first softball student-athlete at North Texas to be named ESPN The Magazine Academic All-District in 2006.

As a team, the Mean Green hit 44 home runs in 60 games in 2006, almost doubling last year's total of 23. Sophomore Kristina Fowler hit the team's 44th home run during the tournament. The three-run home run helped defeat Western Kentucky for the second time. Fowler proved to be a thorn in the Hilltoppers' side; she posted the game-winning hit in both wins against Western Kentucky. She also picked up both of the wins in the circle in those games. She finished the tournament with a 2-1 record and was named to the all-tournament team. She led the team with five runs batted in during the tournament and batted .400 in the four games.

Classmate Katya Muller joined her on the all-tournament team. She finished the season on a 13-game hitting streak, setting a school record. She posted three two-hit games and led the team with seven hits in the tournament. The shortstop batted .538 in the tournament and finished her sophomore season hitting with a .332 average. The .332 average is a single-season best. Her 69 hits during the season is also a single-season record, surpassing Stephanie Cranmer's 66 hits set in 2004.

2007

24

In 2007, the Mean Green played in its brand new softball complex; Lovelace Stadium. Located in Mean Green Village next to the soccer field, Lovelace Stadium provided a true home-field advantage for the Mean Green. The team also had a locker room and training facilities near the field.

Also in 2007, North Texas picked up two historic wins. The Mean Green defeated Texas Tech, 4-2, on the road. In the Sun Belt Tournament, NT upset top-seeded Louisiana-Lafayette. The victory against the Ragin' Cajuns was the first in the series for the Mean Green and handed ULL its first loss in Sun Belt tournament history.

North Texas placed two players on the All-Sun Belt First Team. For the first time in the history of the program,

Notable Firsts In 2004

▶ The Mean Green's first hit of the 2004 inaugural season was a big one - a home run by freshman Susan Waters that tied the game against No. 18 Texas A&M by the score of 1-1 on Feb. 4. With the home run Waters also posted the team's first run scored and RBI. Other firsts during NT's opening game: At Bet Katr Margure

At-Bat: Katy Maxey Single: Stephanie Cranmer Walk: Katy Maxey Stolen Base: Ana Vega Putout: Heather Bostic First Pitch: Mandy Hacker First Strikeout: Mandy Hacker

▶ The Mean Green's first double of the 2004 season came against Pacific on Feb. 6. Junior **Ana Vega** posted her first hit in a Mean Green uniform with the tally.

▶ North Texas held its first lead in its fifth game against Northwestern State on Feb. 7. The Mean Green held a 2-0 lead after two innings of play. Northwestern State came back to defeat NT, 7-2.

▶ North Texas won its first game in the new era of Mean Green softball on Tuesday, Feb. 10 against Northwood. **Katy Maxey** secured the first victory for NT.

• Kelei Walker posted NT's first triple in the new program on Feb. 15 against UMKC.

• Susan Waters became the first Mean Green player to hit two home runs in a single game on Saturday, March 20 against NW OSU.

▶ The Mean Green won its first conference game as the newest member of the Sun Belt Conference, defeating Middle Tennessee State, 7-2, on April 17.

• Stephanie Cranmer became the first Mean Green player to post four hits in a single game against Louisiana-Lafayette on Sunday, April 25. two players were named all-conference. Susan Waters was named to the first-team All-Sun Belt for the second year in a row, while Katya Muller received All-Sun Belt honors for the first time.

Waters and Muller led the Mean Green in most offensive categories. In her final season, Waters set four single-season season records. The third baseman finished the season batting a school-record .341. She also set records with 45 run scored, 23 walks and an on-base percentage of .422. In total, she holds 13 single-season records.

Muller had another stellar season for the Mean Green. She led the team with 63 hits, 13 doubles and two triples. She finished just behind Waters with a .332 hitting percentage, matching her sophomore year mark. She posted seven home runs, three of which were hit against Louisiana-Lafayette during the regular season.

The Mean Green also continued to be a national leader in double plays. Throughout the season, North Texas was ranked first or second in double plays per game.

2008

TJ Hubbard, an assistant for the Mean Green through its entire existance, started his first year at the helm of North Texas for the 2007-08 season. The 2008 team won a school record 27 games and picked up wins against Oklahoma State, Texas Tech and Creighton. Lovelace Stadium proved to be a home-field advantage with the Mean Green going 14-9 in its home venue.

Katya Muller and Mallory Cantler were named firstteam all-conference with Muller earning the nod for the second straight year. Muller left the program as the school's all-time hit leader. Cantler was also named to the Sun Belt Conference All-Tournament Team, and finished her freshman campaign by setting single-season records in batting average, hits and doubles.

As a team, North Texas set team bests in wins, batting average, runs scored, hits, doubles, total bases, slugging percentage and RBI.

2009

In 2009, North Texas became the fastest team to reach the 20-win mark, posted the second-most wins and the best winning percentage in school history.

For the third straight year, the Mean Green had two players named to the All-Sun Belt team. Mallory Cantler was named to the first team for the second straight year, while Mariza Martinez was named to the second team. Martinez also became the first North Texas player to be named to the Louisville Slugger/NFCA All-Central Region First Team.

2010

North Texas recorded many firsts in 2010: its first winning season (29-20), the most wins in school history (29), a school-record 52 home runs. The Mean Green also picked up big wins against nationallyranked opponents: No. 15 Texas and No. 24 Baylor. North Texas posted its highest finish in the Sun Belt (third) and tied its best finish in the conference tournament (2-2, third).

For the first time, the Mean Green had three players

named to the All-Sun Belt team. Mallory Cantler was named to the first team for the third straight year, while Mariza Martinez was named to the second team a second straight time. Ashley Lail became the first North Texas pitcher to receive all-conference honors after being named to the second team.

Fellow senior pitcher Kayla Lawson was named to the Sun Belt Conference All-Tournament Team after picking up the win against Florida Atlantic in the tournament. Lawson had her best year, posting a 2.21 ERA and an 8-4 record.

Head coach TJ Hubbard picked up his 60th career win in 2010, becoming the winningest softball coach at North Texas. He finished the season with a winloss record of 82-81 after three years as head coach.

2011

The 2011 softball season was a roller-coaster ride for the Mean Green, full of ups and downs and twists and turns. A senior-heavy team was full of experience and the early part of the season showcased that potential. A tournament title and big home wins propelled the Mean Green up, but tough losses on the road and shaky play against conference opponents brought the season to an early halt with a miss of the conference tournament.

The Mean Green continued to set team and individual records under head coach T.J. Hubbard. North Texas set two single-game individual records and tied six, and recorded five single-game team records. Seven career records were set in 2011.

Cantler and Martinez went on to leave North Texas as two of the most decorated North Texas softball players in school history. Cantler became the first softball player at North Texas to earn all-Sun Belt honors four consecutive years. She earned first-team honors her first three years and capped her senior season with second-team accolades.

Cantler set the career doubles record in 2011 and came up two hits shy of tying the career hit record at North Texas. She finished second in career hits and RBI and left North Texas holding five career batting records and four season batting records. The senior led the Mean Green in 2011 with a .319 batting average, 51 hits, 32 RBI and nine home runs.

Martinez set the career runs record in 2011 against South Alabama. She also holds the career stolen base record and is second in career home runs with 36. She finished second on the team in 2011 with eight. She left North Texas with her name in the top 3 of 14 career school records.

2012

The 2012 Mean Green softball team won eight of its last 10 games to record its second winning season in school history at 28-26-1. Faced with one of its toughest schedules, North Texas struggled against the nationally-ranked teams but won the majority of its games at home and set a program best in conference play.

North Texas entered the conference tournament in Florida on a six-game winning streak as the No. 4 seed. After dropping the opening game against WKU, North Texas responded with two wins and lost in the semi-finals to top-seeded Louisiana-Lafayette. The third-place finish tied a program best.

The 28 wins were the second-most victories compiled in a single-season in school history and the 26 losses

RECORDS → history



the second fewest. Only the 2010 team accomplished more than the 2012 squad. In conference play, North Texas set a program record with 13 wins.

The Mean Green set four team records in 2012: runs scored, RBI, walks and strikeouts. The records epitomized the team's season. Head coach T.J. Hubbard emphasized patience at the plate in 2012, and the result was a lot of walks and more at-bats, which led to more runs and RBI.

The pitching squad had one of its best seasons, recording the most strikeouts in a single-season and the second-lowest ERA. Ashley Kirk was named to the all-tournament team at the Sun Belt Conference Tournament, leading the Mean Green to its two wins.

Maddelyn Fraley produced one of the top singleseason performances at North Texas. She capped her season by receiving first-team All-Sun Belt honors at designated player. She finished her senior season by leading the team with a .322 batting average, 13 home runs and 47 RBI. Fraley knocked in the second-most RBI in school history and third most home runs.

2013

The 2013 Mean Green softball team won nine of its last 12 regular season games to record its third winning season in school history at 29-24. North Texas also tied a school record for most wins in a single season with 29.

Playing in its final Sun Belt Conference season, North Texas faced one of the most competitive conference seasons in recent history. The Mean Green recorded a 12-9 record in the conference, tying its second-best mark in school history.

North Texas swept its last two conference series to move up the rankings and earn a No. 4 seed at its final Sun Belt Conference Tournament. The top three teams in the Sun Belt (USA, WKU, and ULL) went on to receive bids to the NCAA Tournament. North Texas went 1-8 against those teams, placing fourth in the regular season and tying for third in the conference tournament.

It took eight innings but North Texas won its opening game at the conference tournament in Troy, Ala. against FAU for the first time since 2007. The Mean Green fell to WKU in the second round but came back to eliminate Troy from the tournament with a 5-2 victory. USA came up with four runs in the fourth inning to knock the Mean Green out of the tournament in the semifinals. WKU and USA went on to face each other in the conference championship.

Brooke Foster was named to the Sun Belt Conference All-Tournament Team for her performance in Troy. Foster led the team in the tournament with five RBI. The honor capped a stellar season for the junior. In 2013, Foster led the team with a .377 batting average, 66 hits and 25 multi-hit games. She was second on the team with 10 doubles and 14 stolen bases and third with 31 RBI.

She was one of three players to be named to the allconference team, tying another school record. Ashley Kirk was named second-team all-conference, while Foster and freshman Taylor Schoblocher were named to the second-team at-large team.



2014

In its first season under head coach Tracey Kee, the Mean Green softball team made history, shattering several team records, receiving three all-conference selections and being awarded its first specialty award recipient en route to a program-best 31 games.

As a unit, North Texas broke several team records including runs scored (272), RBI (242), batting average (.272) and on-base percentage (.370).

The Mean Green earned a No. 5 seed in its first Conference USA Championship and lost, 7-1, in its semi-final game against eventual champion Tulsa.

Leading North Texas in her final year was senior ace pitcher Ashley Kirk, who thoroughly shattered every major North Texas pitching stat during her 22-win season, a program-best mark. She struck out 214 batters, breaking her own single-season team record, and she concluded her career with 61 wins in 100 starts, both team records. She was named second-team all-Conference USA.

Senior Brooke Foster, the Mean Green's sole firstteam all-conference USA and C-USA All-Tournament Team selection, finished her illustrious career by setting the all-time hits record (225) in the C-USA Championship against Florida Atlantic. Furthermore, Foster finished her final home game in epic fashion, hitting a walk-off grand slam to clinch the series over No. 18 Tulsa.

Transfer Kat Strunk wasted no time making her mark for North Texas upon her arrival from local NCTC. She etched her way into the single-season record books with her team-high 42 RBI, and she was given the program's first specialty award when the league voted her the Conference USA Newcomer of the Year. She was also named second-team all-conference USA for her efforts.

RECORDS→ all-time results

\rightarrow **ALL-TIME RESULTS**

2004 (Overall: 22-57, 6-14 Sun Belt)

2004 (Overall: 22-57, 6-14 Sun Belt)			
2/4	at Texas A&ML, 6-1 (6)		
2/6	vs. University of Pacific!L, 10-2 (5)		
2/6	vs. Auburn ! L, 7-2		
2/7	vs. Wichita State!L, 11-2		
2/7	vs. Northwestern State!L, 7-2		
2/8	at Baylor! L, 3-0		
2/10	NORTHWOODW, 3-1; W, 5-0		
2/14	vs. Bethune Cookman=L, 4-0		
2/14	vs. Kansas=L, 8-1		
2/14	vs. KentuckyL, 6-3 (8)		
2/15	vs. UMKC=L, 3-1		
2/18	at #4 OklahomaL, 7-2; L, 5-4		
2/19	SAM HOUSTON STATE L, 6-3		
2/20	CREIGHTON% W, 8-0		
2/20	SW MISSOURI STATE% W, 5-4		
2/21	#21 OKLAHOMA STATE% L, 8-2		
2/21	NEW MEXICO% L, 3-1		
2/22	WICHITA STATE%L, 4-0		
2/22	UT-ARLINTON%		
2/27	vs. Marshall^ L, 4-0		
2/27	at Chattanooga^L, 5-1		
2/28	vs. #9 Alabama^L, 8-0 (5)		
2/28	vs. UT-Martin^ L, 5-1		
2/20	vs. Buffalo^ L, 2-1		
2/29	vs. Tennessee Tech^L, 1-0		
3/2	at Oklahoma StateW, 4-2		
3/5	at No. 2 Arizona@L, 11-0 (5)		
33/6	vs. UTEP@		
3/6	vs. Indiana@L, 8-3		
3/7	vs. Northern Iowa@L, 6-0		
3/11	vs. No. 23Oregon State University+ L, 9-0 (5)		
3/12	vs. No. 1 UCLA+L, 6-0		
3/12	at No. 15 Fresno State+L, 8-0 (6)		
3/12	vs. San Diego State+L, 1-0		
3/13	vs. San Diego State+L, 1-0 vs. Long Beach State+L, 1-0		
3/13	vs. Utah+L, 4-0 (8)		
3/14	at Cal State Northridge L, 9-0 (6)/L, 3-1		
3/20	NW OKLA STATE W, 9-1 (5)/L, 2-1 (8)		
3/23	UT-ARLINGTON L, 10-2		
3/26	HARVARD#L, 8-0		
3/26	NORTHERN COLORADO#W, 8-7 (8)		
3/27	NEW MEXICO# W, 7-1		
3/27	NORTHERN COLORADO#W, 11-3 (5)		
3/28	HARVARD#W, 4-3 (8)		
3/28	NEW MEXICO# W, 7-6		
3/30	PRAIRIE VIEW A&M W, 6-1/W, 2-1		
4/6	at Wichita State L, 3-0/L, 5-0		
4/10	at Florida International* L, 2-0/L, 7-2		
4/11	at Florida International*L, 8-4/L, 3-2 (8)		
4/17	MIDDLE TENNESSEE*		
4/18	MIDDLE TENNESSEE* L, 16-2 (5)/L, 11-1		
4/21	at UT-Arlington		
4/24	UL-LAFAYETTE*L, 3-0/L, 3-1		
4/25	UL-LAFAYETTE*L, 1-0 (8)/L, 9-3		
4/28	at Baylor L, 4-0/L, 8-3		
5/1	at New Mexico State*L, 6-4/W, 4-2		
5/2	at New Mexico State*		
5/8	at Western Kentucky*		
5/9	at Western Kentucky*L, 1-0/W, 2-1		
5/13	vs. Western Kentucky \$		
5/13	vs. Louisiana-Lafayette\$L, 7-0		
5/14	vs. New Mexico State\$L, 4-2		

	uicates nome game			
	* - Sun Belt Conference game			
! (Baylor Tournament)				
= (UT-San Antonio Tournament)				
-	th Texas/Betlin Round-Up)			
	t Cutlery Classic)			
	enbrand Classic) -			
	rick's Hallowell Chevrolet Classic)			
	n Green / Wells Fargo Classic)			
\$ Sun B	elt Conference Tournament			
2005 (One will 15 20 (14 Gray Dalk)			
	Overall: 15-38, 6-14 Sun Belt)			
2/4	at No. 23 Texas A&ML, 8-0 (5)			
2/11	vs. Centenary!L, 3-0			
2/12	at UTSA!L, 9-0 (5)			
2/13	vs. UTEP! L, 1-0 (8)			
2/13	vs. Texas A&M Corpus Christi! L, 1-0			
2/15	at Texas StateW, 2-1			
2/19	vs. Lipscomb#L, 5-1			
2/19	vs. Creighton# L, 7-1			
2/19	vs. Lipscomb#L, 6-5			
2/20	vs. Creighton#L, 1-0 (8)			
2/20	at No.14 Oklahoma#L, 5-1			
2/22	at Stephen F. AustinW, 8-5			
2/25	NEW MEXICO\$			
2/25	SOUTHWEST MISSOURI\$L, 1-0 (9)			
2/26	TEXAS A&M-CORPUS CHRISTI\$ L, 4-2			
2/28	vs. Western Michigan L, 1-0			
	vs. Western Michigan L, 1-0 vs. Wichita State% L, 5-1			
3/4	vs. Oklahoma State%W, 4-3			
3/4				
3/5	vs. Louisiana-Monroe%W, 4-3 (9)			
3/5	at Tulsa%W, 4-2			
3/6	vs. Wisconsin%W, 3-1			
3/15	STEPHEN F. AUSTIN L, 10-8			
3/18	at Oklahoma StateL, 2-0			
3/23	at No. 6 TexasL, 4-1/L, 2-0			
3/30	No. 8 OKLAHOMAL, 9-1 (5)			
4/5	at Wichita StateL, 5-2			
4/9	FIU*L, 5-3/L, 5-0			
4/10	FIU*L, 9-2/L, 4-1			
4/16	at Middle Tennessee*W, 10-6,/W, 2-0			
4/17	at Middle Tennessee* W, 3-1/L, 1-0			
4/23	at Louisiana-Lafayette*L, 1-0/L, 12-1 (5)			
4/24	at Louisiana-Lafayette* L, 4-2/L, 12-1 (5)			
4/27	BAYLOR L, 9-7			
4/30	NEW MEXICO STATE*L, 1-0/W, 3-2			
5/1	NEW MEXICO STATE*L, 3-1/W, 5-2			
5/4	at No. 10 OklahomaL, 11-3 (5)			
5/7				
5/7 5/8	WESTERN KENTUCKY*L, 2-0/L, 9-6			
5/8	WESTERN KENTUCKY*L, 2-0/L, 9-6 WESTERN KENTUCKY*L, 8-3/W, 11-4			
5/8 5/12	WESTERN KENTUCKY*L, 2-0/L, 9-6 WESTERN KENTUCKY*L, 8-3/W, 11-4 New Mexico State^W, 2-0			
5/8	WESTERN KENTUCKY*L, 2-0/L, 9-6 WESTERN KENTUCKY*L, 8-3/W, 11-4			

Bold indicates home game

5/13 New Mexico State^ L, 3-0 Bold indicates home game

* - Sun Belt Conference game

! UTSA Fastpitch Express Classic

Oklahoma Nike Tournament

\$ North Texas Mean Green Classic

% Embassy Suites-Tulsa Invite

^ Sun Belt Conference Tournament

2006 (0	Overall: 22-38, 3-12 Sun Belt)
2/11	vs. Louisiana Tech!W, 7-4
2/11	at Sam Houston State! L, 9-1 (6)
2/12	vs. Louisiana Tech!W, 9-6
2/12	at Sam Houston State! L, 14-7
2/15	TEXAS STATE L, 2-0/W, 2-0
2/16	WICHITA STATEL, 7-3/L, 5-0
2/20	at Nicholls W, 5-3/L, 6-4
2/24	vs. Louisiana Monroe#W, 6-1
2/24	vs. Boston College#W, 6-4 (8)
2/25	vs. Eastern Illinois#L, 7-1
2/25	vs. Creighton#W, 5-4
2/26	at Tulsa# L, 7-2
3/1	LOUISIANA MONROE W, 8-0 (5)/W, 4-3
3/8	at No. 2 Texas L, 5-0/L, 9-1 (5)
3/11	vs. Utah Valley State%W, 8-5 (8)
3/11	at No. 14 Oklahoma%L, 10-1 (6)
3/12	vs. Utah Valley State%W, 7-0
3/12	at No. 14 Oklahoma% L, 10-5
3/14	at Wichita StateL, 7-5/L, 8-0 (5)
3/22	No. 15 OKLAHOMA L, 7-0
3/28	at Louisiana Monroe W, 6-2/L, 6-1
3/31	vs. Portland State\$L, 11-3 (5)
3/31	vs. Saint Mary's College\$W, 10-5
4/1	vs. North Dakota State\$
4/1	at Nevada\$ L, 6-5
4/2	at Nevada\$ L, 6-4
4/5	TEXAS A&M-CC W, 10-2 (6)/W, 4-2
4/8	at FIU*L, 4-1/L, 3-0
4/9	at FIU*L, 3-1
4/13	TEXAS TECHL, 8-2/L, 3-1
4/14	MIDDLE TENNESSEE*L, 8-5
4/15	MIDDLE TENNESSEE*W, 8-2/L, 11-1 (6)
4/19	at Stephen F. Austin
4/22	No. 13 Louisiana-Lafayette*L, 2-0/L, 5-0
4/23	No. 13 Louisiana-Lafayette*L, 21-9 (5)
4/27	at No. 18 Baylor L, 7-3
4/29	at Troy*W, 1-0 (11)/L, 5-4 (10)
4/30	at Troy*
5/3	at No. 21 Oklahoma L, 4-0
5/6	at Western Kentucky*L, 7-6/L, 4-0
5/7	Western Kentucky*L, 6-5
5/11	vs. Western Kentucky^W, 4-2
5/11	vs. FIU^L, 4-2
5/12	vs. Western Kentucky^W, 4-3
5/12	vs. Troy^L, 9-0 (5)
	licates home game

* - Sun Belt Conference game

! Sam Houston Invitational Tournament

Holiday Inn Select Tulsa Festival

% OU Worth Invitational

\$ University of Nevada Tournament

^ Sun Belt Conference Tournament

28

2007 (Overall: 22-36, 10-14 Sun Belt)	
2/9	vs. Colorado State!W, 6-3	
2/9	at New Mexico State! L, 7-6	
2/10	vs. Sam Houston State!W, 5-1	
2/10!	vs. Colorado State! L, 8-7	
2/11	vs. Sam Houston State!W, 3-1	
2/16	vs. Texas A&M-Corpus Christ#W, 10-1	
2/16	at No. 10 Texas#L, 10-2 (6)	
2/17	vs. San Diego State#L, 4-0	
2/17	at No. 10 Texas#L, 7-1	
2/18	vs. Texas A&M-Corpus Christ#L, 8-4	
2/20	at Oklahoma StateL, 9-0 (5)	
2/21	NICHOLLS STATEL, 10-3/L, 4-3	
3/1	at No. 6 Oklahoma%L, 4-1	
3/2	vs. Iowa State%L, 9-1	
3/2	vs. Tulsa%L, 14-1 (5)	
3/3	vs. Kansas%L, 7-4	
3/3	vs. Kansas% L, 10-0 (5)	
3/4	vs. Iowa State% L, 4-2 (9)	
3/6	at ArkansasL, 7-3	
3/10	LOUISIANA MONROE*W, 4-3/W, 7-6	
3/11	LOUISIANA MONROE* W, 6-5	
3/15	LOUISIANA TECH	
3/17	at South Alabama*L, 1-0/L, 4-3	
3/18	at South Alabama*W, 1-0	
3/21	CENTRAL ARKANSAS W, 5-2/W, 9-1 (6)	
3/24	at Florida Atlantic*L, 8-1 (5)	
3/25	at Florida Atlantic*	
3/27	UMKC	
3/28	at Texas TechW, 4-1	
3/31	FIU*W, 8-2/L, 6-4	
4/1	FIU*	
4/4	UT ARLINGTONL, 1-0 (8)	
4/7	at Middle Tennessee* L,3-1/L, 3-0	
4/8	at Middle Tennessee*W, 3-2	
4/11	No. 2 OKLAHOMA L, 9-2	
4/14	TROY*L, 9-2/W, 10-4	
4/15	TROY* L, 2-1	
4/21	at Western Kentucky*L, 5-2/L, 2-0	
4/22	at Western Kentucky [*] W, 9-7	
4/25	at UT-ArlingtonW, 6-3	
4/28	No. 22 LOUISIANA-LAFAYETTE L, 6-5/L, 12-3	
4/29	No. 22 LOUISIANA-LAFAYETTE L, 4-2	
5/2	STEPHEN F. AUSTIN	
5/9	vs. No. 23 Louisiana-Lafayette^W, 6-5	
5/10	vs. Troy^L, 7-2	
5/10	vs. Western Kentucky^L, 5-0	
Bold in	dicates home games	
* - Sun Belt Conference game		
! NMSU Hotel Encanto de Las Cruces Invite		
	ersity of Texas Tournament	
	Tournament	
^ Sun Belt Conference Tournament		

2008 (Overall: 27-33, 9-15 Sun Belt)
2/9	CREIGHTON!W, 3-0
2/9	TULSA! W, 7-5
2/10	TULSA!L, 6-4 (10)
2/10	TEXAS STATE! L, 5-2
2/13	at Louisiana Tech W, 1-0/L, 8-6
2/16	at Sam Houston StateL, 2-0/L, 3-2
2/20	OKLAHOMA STATE W, 5-2
2/22	vs. Sam Houston State# L, 1-0
2/22	vs. Temple# L, 4-3
2/23	vs. Sam Houston State#W, 4-3
	at No. 3 Texas A&M#L, 13-1 (5)
2/24	at No. 3 Texas A&M#L, 9-1 (6)
3/1	vs. Memphis\$L, 4-0
	at No. 10 Oklahoma\$L, 9-0 (5)
3/2	vs. Memphis\$W, 5-4
3/3	at No. 10 Oklahoma\$L, 8-0 (6)
3/5	at Stephen F. Austin L, 5-2/W, 3-2
3/8	at Louisiana Monroe*L, 4-1/W, 11-1
3/9	at Louisiana Monroe*W, 4-2
3/12	TEXAS WOMAN'S L, 5-4
3/15	SOUTH ALABAMA* W, 6-5 (9)/W, 9-6
3/16	SOUTH ALABAMA* L, 6-4
3/18	TEXAS TECH W, 4-3
3/19	UTSA W, 9-4
3/21	FLORIDA ATLANTIC*L, 1-0 (8)
3/22	FLORIDA ATLANTIC* W, 9-1 (6)/W, 5-0
3/26	at UTA W, 7-1/L, 10-5
3/29	at FIU*W, 5-4/L, 11-8
3/30	at FIU*L, 7-4
4/1	at Oklahoma StateL, 5-0
4/2	NORTHWESTERN STATEW, 15-0 (5) /W, 11-4
4/5	MIDDLE TENNESSEE* . L, 8-4/W, 13-4 (5)
4/6	MIDDLE TENNESSEE* L, 4-3
4/9	at Centenary College W, 4-2/W, 6-4
4/12	at Troy* L, 8-4
4/13	at Troy*L, 4-0/L, 10-2 (6)
4/16	at Texas Woman's
4/19	WESTERN KENTUCKY*L, 1-0/W, 13-7
4/19	WESTERN KENTUCK1 [*] L, 1-0 ⁷ W, 13-7
4/23	at Louisiana-Lafayette* L, 8-0 (6)/L, 8-0 (5)
4/24	at Louisiana-Lafayette*L, 3-2
4/30	UTA W, 3-2
5/7	at Troy^ L, 4-3
5/8	vs. Florida Atlantic^W, 4-3
5/9	at TroyW, 4-2 (13)
5/9	vs. ULM L, 5-1
Cans ir	ndicates home game
	Palt Conform co como

Caps indicates nome game	
* - Sun Belt Conference gan	ne

! Quality In	n North	Texas	Tournament

Texas A&M Invitational

\$ Residence Inn Oklahoma Invitational

^ Sun Belt Conference Tournament, Troy Ala.

2009 (Overall: 26-28, 11-12 Sun Belt)	
2/13	at Texas A&M-Corpus Christi!	W, 4-3
2/14	vs. Detroit Mercy!	W, 6-0
2/14	vs. Creighton!	
2/15	vs. Creighton!	L, 4-3 (9)
2/15	vs. Indiana State!	W, 2-1
2/17	at UTSAV	V, 8-3/L, 8-0
2/20	IOWA STATE#	W, 7-4
2/20	MISSOURI STATE#	L, 2-1 (8)
2/21	CENTRAL ARKANSAS#	W, 5-0
2/21	BUTLER#	W, 2-0
2/22	WICHITA STATE#	W, 7-6
2/25	OKLAHOMA STATE	L, 8-6/L, 4-2
2/28	KANSAS\$	W, 5-2
2/28	HARVARD\$	
3/1	HARVARD\$	L, 3-2
3/4	STEPHEN F. AUSTIN (2)	N, 3-1/L, 9-5
3/7	ULM* (2)I	., 9-3/W, 4-2
3/7	ULM*	L, 5-4
3/13	at South Alabama*	
3/14	at South Alabama*	W, 6-4 (8)
3/15	at South Alabama*	canceled
3/17	UTA	
3/19	at Texas	L, 5-3
3/21	at Florida Atlantic* (2)W, 10-	
3/22	at Florida Atlantic*	L, 4-3 (10)
3/25	at No. 8 Oklahoma	
3/28	FIU *	L, 5-3
3/29	FIU* (2)V	N, 7-2/L, 6-2
3/31	BAYLOR (2)	N, 7-5/L, 2-1
4/4	at Middle Tennessee* (2)	L, 1-0/L, 3-2
4/5	at Middle Tennessee*	
4/8	at Texas Tech	
4/10	TROY* (2)W	
4/11	TROY*	
4/15	LOUISIANA TECH (2)L	
4/17	at Western Kentucky* (2)	
4/19	at Western Kentucky*L,	
4/22	No. 13 OKLAHOMA	
4/25	LOUISIANA-LAFAYETTE*.L,	
4/26	LOUISIANA-LAFAYETTE*	
4/30	at Texas State	
5/6	vs. FIU^	
5/7	vs. No. 22 Louisiana-Lafayette^	

Caps indicates home game * - Sun Belt Conference game

! Texas A&M- Corpus Christi Tournament # Sleep Inn Classic

\$ Quality Inn & Suites Invitational

^ Sun Belt Conference Tournament

RECORDS → all-time results

_		
2010 (Overall: 29-20, 12-9 Sun B	elt)
2/11	at Mississippi Valley State	canceled
2/12	vs. Stephen F. Austin!	canceled
2/13	vs. Alabama-Birmingham	! canceled
2/13	at Mississippi State!	canceled
2/17	at Stephen F. Austin	W, 7-0 (8)/L, 5-2.
2/19	DRAKE#	L, 6-2
2/19	ARKANSAS#	W, 10-2
2/20	COLORADO STATE#	L, 8-7
2/20	BUFFALO#	L, 5-3
2/26	vs. California-Riverside\$	W, 9-1
2/27	at UTSA\$	W, 5-4
2/27	vs. California-Riverside\$	L, 8-5
2/28	vs. California-Riverside\$	W, 7-2
2/28	at UTSA\$	L, 2-1
3/3	at No. 25 Oklahoma State	L, 7-0
3/5	at Centenary College	W, 5-0/W, 5-2
3/10	at No. 12 Oklahoma	L, 6-4
3/13	at ULM* W,	7-6 (8) /L, 8-0 (6)
3/14	at ULM*	W, 3-2
3/16	NO. 15 TEXAS	W, 1-0
3/20	SOUTH ALABAMA*	canceled
3/21	SOUTH ALABAMA*	canceled
3/24	UTA	W, 2-0
3/25	UTSA	W, 4-3
3/27	FLORIDA ATLANTIC*	W, 7-4/L, 4-1
3/28	FLORIDA ATLANTIC*	L, 7-3
4/2	at FIU*	W, 10-2/W, 5-1
4/3	at FIU*	L, 10-9
4/7	at No. 24 Baylor W	7, 11-3 (5) /W, 5-3
4/10	MIDDLE TENNESSEE*V	V, 2-0/W, 12-4 (5)
4/11	MIDDLE TENNESSEE*	L, 4-2
4/14	TEXAS STATE	W, 3-1/W, 9-1 (6)
4/16	at Troy*	L, 2-1
4/17	at Troy*	W, 7-1/W, 3-0
4/24	•	, 10-2 (6) /W, 5-1
4/25	WKU*	W, 4-2
5/1	at Louisiana-Lafayette*	L, 2-0/L, 2-1
5/2	at Louisiana-Lafayette*	L, 9-0 (5)
5/5	at UTA	W, 3-2 (8)
5/6	No. 10 OKLAHOMA	L, 6-1
5/12	No. 6 Troy^	L, 8-0 (6)
5/13	No. 2 FIU^	W, 2-1
5/14	No. 4 FAU^	W, 5-1
5/14	No. 6 Troy^	L, 2-1
Caps ir	ndicates home game	

Caps indicates home game * - Sun Belt Conference game

! Mississippi State Tournament

Sleep Inn Classic \$ UTSA Tournament

^ Sun Belt Conference Tournament

	(Overall: 22-30, 7-16 Sun Be		
2/10	vs. Cal State Bakersfield!	W, 8-4 (11)	
2/11	vs. Appalachian State!	W, 6-0	
2/11	vs. No. 18 Stanford!	L, 5-2	
2/12	vs. Oregon State!	L, 3-2	
2/12	vs. No. 14 Oregon!	L, 12-4	
2/13	vs. Northwestern!	L, 8-4	
2/18	No. 21 NEBRASKA#	L, 5-2	
2/19	TENNESSEE TECH#	W, 5-4	
2/20	NORTHWESTERN STAT	E# W, 5-1	
2/20	CENTENARY (5)#	W, 11-2	
2/25	UTSA	W, 14-10	
3/2	No. 10 OKLAHOMA	L, 3-0	
3/4	UTEP\$	W, 7-0	
3/4	LOUISIANA TECH\$	W, 3-2	
3/5	MISSISSIPPI\$	W, 4-3	
3/5	WICHITA STATE\$	W, 9-0	
3/6	WICHITA STATE\$	W, 9-1	
3/9	MISSOURI STATE	L, 1-0/L, 8-5	
3/12	No. 17 LOUISIANA-LAFAYE	TTE* L, 5-2/L, 7-3	
3/13	No. 17 LOUISIANA-LAFA	AYETTE*W, 8-5	
3/16	No. 18 BAYLOR	L, 6-1/W, 9-8	
3/18	at Middle Tennessee*	L, 5-4/L, 6-4	
3/19	at Middle Tennessee*	L, 4-1	
3/23	at No. 18 Oklahoma State	L, 9-5	
3/26	FIU*	W, 3-2/L, 12-3	
3/27	FIU*	L, 8-3	
3/30	No. 11 MISSOURI	L, 4-1/W, 9-2	
4/2	at WKU*	L, 5-3/L, 2-1	
4/3	at WKU*	W, 11-7	
4/6	at UTA	W, 1-0	
4/9	at Florida Atlantic*	L, 3-0/L, 7-6	
4/10	at Florida Atlantic*	L, 5-4	
4/14	at No. 5 Texas	L, 8-0 (5)	
4/16	ULM*	L, 7-2/W, 8-1	
4/17	ULM*	W, 2-1	
4/19	at Texas State	L, 2-1	
4/21	at South Alabama*	L, 5-0	
4/22	at South Alabama*	W, 5-3/L, 4-2	
4/27	STEPHEN F. AUSTIN	canceled	
4/30	TROY*	L, 8-2/W, 9-1 (5)	
5/1	TROY*	canceled	
5/4	UTA	W, 3-2	
5/4	at No. 15 Oklahoma	L, 9-1	
Caps indicates home game			
* - Sun Belt Conference game			
! Kajikawa Classic (Arizona State) # Sleep Inn Classic			

Sleep Inn Classic \$ Courtyard Classic **RECORDS**→ all-time results



2012 (Overall: 28-26-1, 13-10 Sun	Belt)
2/10	vs. No. 11 Oklahoma State!	L, 2-0
2/10	at No. 20 Houston!	canceled
2/11	vs. Sam Houston State!	W, 9-1 (5)
2/11	vs. Texas A&M-Corpus Chr	
2/12	at No. 20 Houston!	L, 10-1
2/12 2/17	NORTHERN ILLINOIS#	
		W, 8-3 W, 5-0
2/17	MISSOURI STATE# WICHITA STATE#	-
2/19 2/24	vs. Texas State\$	W, 12-9 L, 1-0 (9)
-		
2/24	vs. Texas Tech\$	L, 10-0 (8)
2/25	vs. Stephen F. Austin\$	W, 3-1
2/25	at No. 9 Baylor\$	L, 3-2
2/26	at No. 9 Baylor\$	L, 2-1
2/29	No. 8 OKLAHOMA	L, 4-1
3/2	vs. Loyola-Chicago^	W, 12-9
3/2	at Tulsa^	L, 7-2
3/3	vs. Austin Peay College^	W, 13-2 (5)
3/3	vs. Austin Peay College^	W, 4-3 (8)
3/4	vs. Tulsa^	L, 6-1
3/10		5 (10)/L, 5-4 (9)
3/11	at No. 11 Louisiana-Lafayet	
3/14	at No. 15 Baylor	L, 2-1 (11)
3/17	MIDDLE TENNESSEE*W,	10-2 (5)/W, 8-4
3/18	MIDDLE TENNESSEE*	W, 7-3
3/21	vs. Hartford	W, 4-3(9)
3/21	vs. South Florida	canceled
3/22	vs. Dartmouth	L, 7-6 (8)
3/24	at FIU*	W, 9-4/L, 5-1
3/25	at FIU*	L, 6-5 (8)
3/31	WESTERN KENTUCKY*	W, 9-8/W, 4-3
4/1 4/6	WESTERN KENTUCKY* FLORIDA ATLANTIC*L, 5	T, 6-6
4/0	FLORIDA ATLANTIC [*]	-3 (8)/ W, 8-0 (3) W, 9-1 (5)
4/11	TEXAS STATE	L, 6-0/W, 7-1
4/14	at ULM*	L, 2-1/L, 2-1
4/15	at ULM*	W, 4-1
4/18	at No. 6 Oklahoma	L, 9-4
4/21	SOUTH ALABAMA*	W, 2-1/L, 3-1
4/22	SOUTH ALABAMA*	L, 2-0
4/28	at Troy*	W, 3-0/W, 4-1
4/29	at Troy*	W, 4-3
5/2	STEPHEN F. AUSTIN	W, 3-2
5/5 5/9	NORTHWESTERN STATI No. 5 WKU%	L, 3-1
5/10	No. 8 FAU%	W, 3-0
5/10	No. 2 FIU%	W, 9-0
5/11	No. 1 ULL%	L, 5-1
Cape ir	ndicates home game	
<u>^</u>	Belt Conference game	
! Hilto	n Houston Plaza Classic	
	ield Inn and Suites Classic	
	s Shootout ersity of Tulsa Tournament	
	ference Tournament	



RECORDS→ all-time results

2013 (Overall: 29-24, 12-9 Sun Belt)

2014 (Overall: 31-22, 14-9 Conference USA)

2013 (0	Jveran. 23-24, 12-3 Sun Dett)	
2/8	vs. Memphis!	W, 6-2
2/8	at No. 7 Texas!	L, 9-1
2/9	vs. Texas A&M Corpus Christ	ti! W, 11-3 (5)
2/9	vs. Memphis!	W, 9-1 (5)
2/10	vs. No. 7 Texas!	L, 5-4
2/15	OKLAHOMA STATE#	L, 8-0
2/15	NEBRASKA-OMAHA#	L, 4-3
2/16	IOWA#	L, 4-1
2/16	DAYTON#	W, 3-2
2/20	at UTSA	L, 7-0/L, 2-0
2/21	vs. Texas State\$	W,1-0
2/22	vs. Texas Tech\$	W, 5-3
2/23	vs. No. 25 Baylor\$	L, 8-3
2/23	vs. UTA\$	W, 4-3
2/24	vs. No. 25 Baylor\$	L, 9-3
3/1	vs. Texas A&M Corpus Christ	ti% W, 7-3
3/1	at Texas State%	W, 7-5
3/2	vs. Purdue%	L, 6-2
3/3	vs. Texas State%	W, 9-3
3/3	vs. Texas A&M Corpus Christ	ti% W, 9-1 (5)
3/10	FIU*	L, 1-0/W, 2-1
3/16	TROY* I	L, 10-8/W, 8-6
3/17	TROY*	W, 10-2 (5)
3/20	at Oklahoma State	W, 4-3
3/23	at WKU*	W, 8-1/L, 4-3
3/24	at WKU*	canceled
3/26	at Florida Atlantic*	L, 3-2
3/27	at Florida Atlantic*	W, 6-0/W, 7-2
4/6	LOUISIANA-LAFAYETTE*	L, 10-0/L, 8-2
4/7	LOUISIANA-LAFAYETTE*	L, 5-0
4/13	at No. 23 South Alabama*	L, 3-2/L, 12-1
4/14	at No. 23 South Alabama*	canceled
4/17	No. 19 BAYLOR	W, 5-3/L, 2-1
4/20	at Middle Tennessee*	W, 3-2/W, 8-1
4/21	at Middle Tennessee*	W, 10-2 (6)
4/23	No. 1 OKLAHOMA	L, 12-1 (6)
4/24	at UTA	L, 2-1
4/27		W, 8-0/W, 8-7
4/28	ULM*	W, 8-0
4/30	UTA	W, 8-7
5/1	at Stephen F. Austin	W, 2-1 (8)
5/8	No. 5 FAU^	W, 7-6 (8)
5/9	No. 1 WKU^	L, 3-1
5/10	No. 6 Troy^	W, 5-2
5/10	No. 2 South Alabama^	L, 5-0
Caps inc * - Sun I ! Texas # Lovela \$ Texas % Centr	s are central licates home game Jelt Conference game Classic ace Invitational Shootout at Texas State uryLink Classic (San Marcos, TX) elt Conference Tournament (Troy,	AL)

	-	,
2/7	vs. James Madison!	W, 7-1
2/7	at No. 23 Georgia!	L, 10-2
2/8	at Georgia!	L, 7-4
2/8	vs. Winthrop!	L, 5-2
2/9	vs. Winthrop!	W, 4-1
2/14	NICHOLLS STATE#	W, 8-4
2/14	SOUTHERN#	W, 9-0
2/15	NORTHERN IOWA#	W, 8-6
2/15	SOUTHERN#	W, 9-1
2/16	NORTHERN IOWA#	W, 7-6
2/20	TEXAS STATE\$	W, 1-0
2/20	ABILENE CHRISTIAN\$	W, 12-8
2/21	PRAIRIE VIEW A&M\$	W, 18-0
2/22	STEPHEN F. AUSTIN\$	W, 13-4
2/23	Texas State\$	W, 3-1
3/1	WICHITA STATE	L, 5-4
3/1	MCNEESE STATE%	L, 5-2
3/2	MCNEESE STATE%	canceled
3/2	WICHITA STATE%	canceled
3/4	at Houston	W, 6-1
3/8	at Middle Tennessee (2)*	W, 5-1/W, 8-1
3/9	at Middle Tennessee*	W, 11-5
3/11	TEXAS (2)	L, 10-2/L, 2-1
3/12	OKLAHOMA STATE	W, 4-3
3/15	UTSA (2)*	W, 3-0/L, 10-6
3/16	UTSA*	W, 10-7
3/19	at Texas Tech (2)	L, 5-1/L, 5-4
3/21	at UTEP (2)*	W, 8-5/W, 8-0
3/22	at UTEP*	W, 11-4
3/29	UAB (2)*	L, 9-1/L, 5-1
3/30	UAB*	L, 2-1
4/2	STEPHEN F. AUSTIN	W, 5-4
4/5	LOUISIANA TECH (2)*	W, 3-1/L, 3-2
4/6 4/9	LOUISIANA TECH* at Oklahoma State	L, 3-2 L, 7-4
4/9 4/12	MARSHALL (2)*	L, 7-4 W, 7-3/W, 9-8
4/12	MARSHALL [*]	W, 7-37 W, 9-8 W, 8-2
4/16	UTA	W, 3-2 W, 3-0
4/23	at No. 17 Oklahoma	L, 3-0
4/26	at FIU (2)*	L, 7-1/L, 7-0
4/27	at FIU*	L, 7 17L, 7 0 L, 10-2
4/29	at No. 17 Baylor	L, 10 2 L, 7-1
5/3	TULSA (2)*	L, 7-3/W, 3-2
5/4	TULSA*	U, 7 57 W, 5 2 W, 11-8
5/8	at Florida Atlantic^	W, 5-4
5/9	vs. Tulsa^	L, 7-1
All time	s are central	

All times are central

Caps indicates home game * - Conference USA game ! Red and Black Showcase, University of Georgia

Lovelace Invitational

\$ Texas Shootout at North Texas

% Best Western/Courtyard Classic at North Texas

^ Conference USA Tournament



└→ YEAR-BY-YEAR RESULTS

Year	Head Coach	Overall	Pct.	Conf.	Pct.	Postseason Tournaments
2004	Stacey Segal	22-57	.278	6-14	.300	Sun Belt Tournament (1-2)
2005	Kelly Burns	15-38	.283	6-14	.300	Sun Belt Tournament (2-2)
2006	Kelly Burns	22-38	.366	3-12	.200	Sun Belt Tournament (2-2)
2007	Kelly Burns	22-36	.379	10-14	.416	Sun Belt Tournament (1-2)
2008	T.J. Hubbard	27-33	.450	9-15	.375	Sun Belt Tournament (2-2)
2009	T.J. Hubbard	26-28	.481	11-12	.478	Sun Belt Tournament (0-2)
2010	T.J. Hubbard	29-20	.591	12-9	.571	Sun Belt Tournament (2-2)
2011	T.J. Hubbard	22-30	.423	7-16	.304	Sun Belt Tournament (N/A)
2012	T.J. Hubbard	28-26-1	.518	13-10-1	.562	Sun Belt Tournament (2-2)
2013	T.J. Hubbard	29-24	.571	12-9	.571	Sun Belt Tournament (2-2)
2014	Tracey Kee	31-22	.584	14-9	.608	C-USA Tournament (1-1)
Total (10	years):	273-352-1	.436	89-125	.415	

\mapsto HEAD COACHING HISTORY

Head Coach	Years	Record	Pct.					
Stacey Segal	1	16-46*	.258					
Kelly Burns	3	59-112	.345					
TJ Hubbard	6	161-161-1	.500					
Tracey Kee	1	31-22	.584					
* resigned before the end of the season								

31

► year-by-year statistics

\mapsto YEAR-BY-YEAR NORTH TEXAS STATISTICS

2004 Pitching	ERA	W-L	APP	GS	CG	SH	sv	IP	Н	R	ER	BB	so	2B	3B	HR	AB	B/AVG	WP	HBP	BK	SHA
NORTH TEXAS	3.89	22-56	79	79	38	3/0	2	513.0	648	365	285	149	210	99	18	47	2397	.305	22	45	0	67
Opponent	1.63	56-22	79	79	37	26/8	7	532.2	428	181	124	138	369	71	4	19	1956	.219	18	28	3	68
2004 Hitting	Avg.	G-GS	AB	RН	2B	3B	HR	RBI TB	SLG	%	BB	HBP	so	GDP	OB%	SF	SH	SB-ATT	РО	А	ΕI	FLD%
NORTH TEXAS	.219	79-79	1956	181 42		4	19	152 564	.28		138	28	369	7	.279		68	72-99	1539	748	21	.950
Opponents	.305	79-79	2122	365 64		18	47	317 924	.43		149	45	210	4	.361		67	113-140	1598	719		.957
opponents	.505	,,,,,	2122	565 6.		10	17	517 521	.15	,5	115	15	210	1	.501	11	07	115 110	1590	715	105	
2005 Pitching	ERA	W-L	APP	GS	CG	SH	SV	IP	Н	R	ER	BB	SO	2B	3B	HR	AB	B/AVG	WP	HBP	BK	SHA
NORTH TEXAS	3.80	15-38	53	53	30	2/0	3	349.2	389	227	190	99	191	88	14	43	1595	.280	15	59	0	38
Opponent	1.98	38-14	53	53	30	17/5	3	360.0	273	128	102	76	388	52	13	23	1327	.206	17	23	0	17
2005 Hitting	Avg.	G-GS	AB	R H	2B	3B	HR	RBI TB	SLG	%	BB	HBP	SO	GDP	OB%	SF	SH	SB-ATT	РО	Α	ΕI	FLD%
NORTH TEXAS	.206	53-53	1327	128 27	73 52	13	23	115 420	.31	17	76	23	388	5	.259	8	17	17-25	1049	402	54	.964
Opponents	.280	53-53	1389	227 38	89 88	14	43	207 634	.45	56	99	59	191	2	.352	19	38	75-90	1080	333	47	.968
**																						
2006 Pitching	ERA	W-L	APP	GS	CG	SH	sv	IP	Н	R	ER	BB	so	2B	3B	HR	AB	B/AVG	WP	HBP	вк	SHA
NORTH TEXAS	4.48	22-38	60	60	27	4/1	3	393.1	488	315	252	181	185	81	14	54	1864	.307	23	31	0	46
Opponent	3.02	38-22	60	60	31	11/1	3	403.2	377	216	174	123	353	69	14	44	1562	.241	15	17	1	35
- 11																						
2006 Hitting	Avg.	G-GS	AB	R H	2B	3B	HR	RBI TB	SLG	0⁄.	BB	HBP	so	GDP	OB%	SF	SH	SB-ATT	РО	А	ΕI	FLD%
NORTH TEXAS	.241	60-60	1562	216 37		14	44	198 606			123	1101	353	0	.302		35	22-29	1177	497	71	.959
Opponents	.307	60-60	1587	315 48		14	54	284 759	.30		181	31	185	4	.385		46	55-79	1211	403	74	.956
- 11														-								
2007 Pitching	ERA	W-L	APP	GS	CG	SH	SV	IP	н	R	ER	BB	so	2B	3B	HR	AB	B/AVG	WP	HBP	BK	SHA
NORTH TEXAS	4.28	22-36	<u>APP</u> 58	58	24	2/0	2	385.2	453	292	236	194	221	73	1	43	1849	.288	23	32	DK 11	<u>38</u>
Opponent	2.75	36-22	58	58	28	8/2	2	389.2	356	206	153	126	312	64	3	42	1509	.236	23	27	1	47
															ODA							
2007 Hitting NORTH TEXAS	Avg. .236	G-GS 58-58	AB 1509	R H 206 35	2B	<u>3B</u> 3	HR 42	RBI TB 180 552	<u>SLG</u> .36		BB 126	1100 HBP 27	SO 312	GDP 4	<u>OB%</u> .305		<u>SH</u> 47	SB-ATT 18-24	PO 1157	<u>A</u> 474	<u>E</u> 90	FLD% .948
Opponents	.230	58-58 58-58	1509	200 31		1	42	180 552 264 657	.30		120	32	221	4	.303		38	68-85	1169	474	90 78	.940
Opponents	.200	50-50	1574	272 40	5 75	1	-15	204 057		. /	174	52	221	0	.575	11	50	00-05	1107	111	70	.754
2008 Pitching	ERA	W-L	APP	GS	CG	SH	SV	IP	Н	R	ER	BB	so	2B	3B	HR	AB	B/AVG	WP	HBP	BK	SHA
NORTH TEXAS	3.53	27-33	60	60	27	4/0	1	399.0	416	267	201	167	264	69	14	32	1856	.264	35	52	13	46
Opponent	3.03	33-27	60	60	31	11/3	6	406.2	449	248	176	136	377	78	2	43	1623	.277	25	28	1	57
2008 Hitting	Avg.	G-GS	AB	R H	2B	3B	HR	RBI TB	SLG	%	BB	HBP	so	GDP	OB%	SF	SH	SB-ATT	РО	Α	ΕI	FLD%
NORTH TEXAS	.277	60-60	1623	248 44	19 78	2	43	213 660	.40)7	136	28	377	1	.341	10	57	25-35	1197	519	76	.958
Opponents	.264	60-60	1578	267 41	6 69	14	32	230 609	.38	36	167	52	264	1	.351	13	46	64-78	1220	456	75	.957
2009 Pitching	ERA	W-L	APP	GS	CG	SH	SV	IP	н	R	ER	BB	so	2B	3B	HR	AB	B/AVG	WP	HBP	BK	SHA
NORTH TEXAS	3.27	26-28	54	54	34	6/0	1	366.1	380	233	171	168	227	37	2	39		.263	19	43	0	54
Opponent	3.28	28-26	54	54	24	4/1	3	363.1	379	215	170	111	337	54	2	49		.265	16	23	1	50
				_										_		-						
2009 Hitting	Avg.	G-GS	AB	R H	<u>2B</u>	<u>3B</u>	HR	RBI TB	SLG		BB	HBP	SO	GDP	<u>OB%</u>	SF	SH	SB-ATT	PO	A		FLD%
NORTH TEXAS Opponents	.265 .263	54-54 54-54	1429 1445	215 37 233 38		2 2	49 39	193 584 202 538	.40 .37		111 168	23 43	337 227	0 1	.327 .355		50 54	56-77 60-72	1097 1090	543 423	79 59	.954 .962
Opponents	.205	51-51	1445	235 50	50 57	2	57	202 550	.57	2	100	45	227	1	.555	0	54	00-72	1070	425	57	.902
2010 Pitching	ERA	W-L	APP	GS	CG	SH	SV	IP	н	R	ER	BB	so	2B	3B	HR	AB	B/AVG	WP	HBP	BK	SHA
NORTH TEXAS	2.35	29-20	49	49	22	6/3	3	322.0	292	162	108	135	200	39	4	22	1225	.238	15	30	0	47
Opponents	3.51	20-29	49	4	26	5/1	0	321.0	359	211	161	145	295	57	6	52	1303	.276	26	7	4	27
2010 11:44	4	0.00	4.17	р II	20	20	IID		et cu	0/	DD	IIDD	60	CDB	OBM	CT.	CII	OD ATT	DO		г 1	
2010 Hitting NORTH TEXAS	<u>Avg.</u>	G-GS	AB 1303	<u>R H</u>		<u>3B</u>		RBI TB 191 584			BB	HBP	<u>SO</u> 295	GDP	<u>OB%</u>		<u>27</u>	SB-ATT	<u>PO</u> 966	<u>A</u>		FLD%
Opponent	.276 .238	49-49 49-49	1225	211 35 162 29		6 4	52 22	191 584 131 405	.44		145 135	7 30	295	2 2	.350 .328		47	33-45 43-52	966 963	460 383	72 56	.952 .960
Opponent	.230	49-49	1225	102 25	12 39	4	22	151 405	.55	,1	155	50	200	2	.520	2	47	45=52	905	565	50	.900
2011Pitching	ERA	W-L	APP	GS	CG	SH	SV	IP	н	R	ER	BB	so	2B	3B	HR	AB	B/AVG	WP	HBP	BK	SHA
NORTH TEXAS	3.76	22-30	52	52	25	4/1	0	348.1	367	234	187	161	253	55	8	31	1595	.272	36	24	2	50
Opponents	3.17	30-22	52	52	28	5/0	4	349.0	357	217	158	133	290	58	8	39	. 259	33	15	3	11	31
2011 11:00	4-	0.00	4.00	n	AP	1 P	IIP	DDI TO	01.01	0/	DP	HPP	60	CDR	OBC	OF	011	OD ATT	P.O.		г.	
2011 Hitting	Avg.	G-GS	AB	R H		<u>3B</u>	HR	RBI TB			BB	HBP		GDP	<u>OB%</u>			SB-ATT	PO	<u>A</u>		FLD%
NORTH TEXAS	.259	52-52	1379	217 35 234 36		8	39 21	194 548 202 531	.39 . 39		133	15	290	5 2	.328 . 357		31 50	40-52	1045 1047	442	60 73	.961
Opponent	.272	52-52	1351			8	31				161	24	253					65-76		408		. 952
2012 Pitching	ERA	W-L	APP	GS	CG	SH	SV		H	R	ER		SO	<u>2B</u>		HR	AB	B/AVG	WP	HBP		SHA
NORTH TEXAS	3.07	28-26	55-55	24	5/2	3	378		212	166	193	292	43	5		438	.239	14	35	3	11	45
Opponents	3.77	26-28	55-55	26	5/0	1	377	7.1 401	253	203	192	261	48	6	48 1	511	.265	29	12	11	6	26
2012 Hitting	Avg.	G-GS	AB	R H	2B	3B	HR	RBI TB	SLG	%	BB	HBP	so	GDP	OB%	SF	SH	SB-ATT	РО	А	ЕТ	FLD%
NORTH TEXAS	.265	55-55	1511	253 40		6	48	221 605			192	12	261	5	.352		26	29-36	1135		71	.956
Opponents	.239	55-55	1438	212 34			33	179 496			193	35	292	0	.341		45	73-86		475		.966





└→ YEAR-BY-YEAR NORTH TEXAS STATISTICS

2013 Pitching	ERA	W-L	APP	G	s co	SH	S	V	IP	Н	R I	R I	BB	so	2B	3B	HR	AB	B/AVG	WP	HBP	BK	SHA
NORTH TEXAS	3.49	29-24	53-53	28	3 4/1	6	3	43.1	336	214	171 1	83 2	75	59	4	37 1	306	.257	35	24	0	6	46
Opponents	3.79	24-29	53-53	21	7/1	4	3	41.1	357	227	185 1	50 3	37	62	7	40 1	378	.259	13	13	6	11	15
2013 Hitting	Avg.	G-GS	AB	R	H 2	3 3B	HF	R RBI	TB	SLG%	BB	HE	3P	SO	GDP	OB%	SF	SH	SB-ATT	PO	Α	E	FLD%
NORTH TEXAS	.259	53-53	1378	227	357 6	2 7	40	201	553	.401	150		13	337	0	.335	11	15	66-74	1030	383	47	.968
Opponents	.257	53-53	1306	214	336 5	4	37	189	514	.394	183		24	275	4	.357	6	46	52-63	1022	347	63	.956
2014 Pitching	ERA	W-L	APP	G	s ce	SH	S	V	IP	Н	R I	R I	BB	SO	2B	3B	HR	AB	B/AVG	WP	HBP	BK	SHA
NORTH TEXAS	3.81	31-22	53	53	24 6	0	2	356.0	344	229	194	13	88	283	56	7	54	1371	.251	25	30	0	23
Opponents	4.05	22-31	53	53	24 2	1	4	352.2	397	272	204	1	87	264	67	13	45	1423	.279	22	22	3	50
2014 Hitting	Avg.	G-GS	AB	R	H 2	3 3B	HF	R RBI	TB	SLG%	BB	HE	BP	SO	GDP	OB%	SF	SH	SB-ATT	РО	Α	E	FLD%
NORTH TEXAS	.279	53-53	1423	272	397 6	13	45	242	625	.439	187		22	264	1	.370	7	50	60-79	1066	346	48	.967
Opponents	.251	53-53	1371	229	344 5	5 7	54	202	576	.420	188	:	30	283	0	.352	8	23	31-55	1058	376	73	.952



RECORDS→ all-time awards

→ All-Conference Selections

Sun Belt Conference

Sun Belt	Conference	
2004	Stephanie Cranmer, OF, First Team	
	Katy Maxey, DP, Second Team	
2005	Stephanie Cranmer, OF, Second Team	
2006	Susan Waters, 3B, First Team	
2007	Susan Waters, 3B, First Team	
	Katya Muller, SS, First Team	
2008	Mallory Cantler, 1B, First Team	
	Katya Muller, SS, First Team	
2009	Mallory Cantler, 1B, First Team	
	Mariza Martinez, OF, Second Team	
2010	Mallory Cantler, 1B, First Team	
	Mariza Martinez, OF, Second Team	
	Ashley Lail, P, Second Team	
2011	Mallory Cantler, 1B, Second Team	
	Brooke Foster, 3B, Second Team	
2012	Maddelyn Fraley, DP, First Team	
2013	Brooke Foster, SS Second Team At-Large	
	Ashley Kirk, P, Second Team	
	Taylor Schoblocher, DP, Second Team At-	

Conference USA

2014 Brooke Foster, SS, First Team Kat Strunk, OF, Second Team Spencer Ferrell, UT, Second Team Ashley Kirk, P, Second Team

→ All-Region Selections

Newcomer of the Year2014Kat Strunk, OF

Large

→ All-Region Selections

Louisville Slugger/NFCA All-Central Region 2009 Mariza Martinez, OF, First Team

→ All-Conference Tournament Team

2004 2005 2006	Katy Maxey, P/DP Stephanie Cranmer, OF Kristina Fowler, DP/P Katya Muller, SS
2008	Mallory Cantler, 1B
2010	Kayla Lawson, P
2012	Ashley Kirk, P
2013	Brooke Foster, SS
2014	Brooke Foster, SS

└→ Sun Belt Pitcher of the Week

. 0	un Den i nener of the week
2004	Katy Maxey, March 29
2006	Kristina Fowler, March 7
2009	Ashley Lail, April 13
2011	Ashley Kirk, March 7
2012	Ashley Kirk, February 20
2013	Ashley Kirk,
2013	Ashley Kirk,
⊢ s	un Belt Player of the Week
2005	Stephanie Cranmer, February 28
	Susan Waters, March 7
2006	Susan Waters, March 14
2007	Susan Waters, April 2
2008	Rebecca Waters, March 24
2000	

- 2009 Mallory Cantler, March 3 and March 23
- 2010 Mariza Martinez, April 5
- 2012 Caitlin Grimes, March 5 (Co-Player)
- 2012 Maddelyn Fraley, April 16
- 2013 Jordan Terry,2013 Jordan Terry

└→ C-USA Hitter of the Week

- **2014** Brooke Foster, February 17
- 2014 Jackie Miller, March 102014 Brooke Foster, May 5
- 2014 DIOOKE POSter, May 5
- C-USA Pitcher of the Week 2014 Ashley Kirk, February 24
- **2014** Asiney Kirk, February 24 **2014** Lauren Poole, March 24

└→ ESPN The Magazine/Academic All-

District

2006	Susan Waters, First Team
2008	Katya Muller, First Team
2009	Mallory Cantler, Second Team
2010	Mallory Cantler, Second Team

2011 Mallory Cantler, Second Team

→ NFCA All-America Scholar Athletes

2011-12 Ashley Kirk Lauren Poole Madison Thompson Megan Rupp Jessica Shields \rightarrow NCAA Statistical Leaders

TEAM

Batting Average			
2008	72nd in Div. 1 (.277)		
2009	133rd in Div. 1 (.265)		
2010	93rd in Div. 1 (.276)		
2014	126th in Div. 1 (.278)		
Devilier and Come			

Doubles per Game

2008	50th in Div. 1 (1.3)
2011	124th in Div. 1 (1.12)
2013	123rd in Div. 1 (1.17)
2014	100th in Div. 1 (1.26)

Double Plays Per Game

2004	17th in Div. 1 (.38 DP's per game)
2006	28th in Div. 1 (.38 DP's per game)
2007	1st in Div. 1 (.60 per game)
2008	47th in Div. 1 (.33 per game)
2009	101st in Div. 1 (.28 per game)
2011	18th in Div. 1 (.42 per game)

Earned Run Average

2009	151st in Div. 1 (3.25)
2012	121st in Div. 1 (3.07)
Fielding P	ercentage
2011	107th in Div. 1 (.962)
2012	170th in Div. 1 (.956)
2013	40th in Div. 1 (.968)
2014	50th in Div. 1 (.967)
Scoring	
2008	94th in Div. 1 (4.13)
2009	123rd in Div. 1 (3.98)
2012	75th in Div. 1 (4.6)
2014	68th in Div. 1 (5.13)

Slugging Percentage

2008	68th in Div. 1 (.407)
2009	82nd in Div. 1 (.409)
2010	47th in Div. 1 (.448)
2011	133rd in Div. 1 (.397)
2012	106th in Div. 1 (.400)
2013	127th in Div. 1 (401)
2014	79th in Div. 1 (438)

Stolen Bases Per Game

2009	101st in Div. 1 (1.04)
2013	64th in Div. 1 (1.26)
2014	81st in Div. 1 (1.13)

Triples Per Game

- 2005 25th in Div. I (.25 triples per game) 2006 tied for 44 in Div. 1 (.23 triples per game)
- **2011** 102nd in Div. 1 (0.15 triples per game)
- **2014** 35th in Div 1 (0.25)

Home Runs Per Game

2007 80th in Div. 1 (.72 home runs per game) 2008 58th in Div.1 (.72 home runs per game) 2009 34th in Div 1 (.91 home runs per game) 2010 27th in Div 1 (1.06 home runs per game) 2011 82nd in Div 1 (0.75 home runs per game) **2012** 40th in Div. 1 (0.87 home runs per game) 2013 87th in Div. 1 (.75 home runs per game) **2014** 72nd in Div. 1 (0.85 home runs per game)

WL Percentage

2009	144t]	1 in	Div.	1 ((.481)

- **2012** 128th in Div. 1 (.518)
- 2013 116th in Div. 1 (.547)
- 2014 86th in Div. 1 (.585) **INDIVIDUAL Batting Average** 2013 Brooke Foster - 119th in Div. 1 (.377) **Doubles Per Game** 2008 Mallory Cantler - 78th in Div. 1 (0.27) 2013 Danielle Hoff - 138th in Div. 1 (0.25) Earned Run Average **2010** Ashley Lail - 84th in Div. 1 (2.06) **2013** Ashley Kirk - 125th in Div. 1 (2.38) Home Runs 2009 Mariza Martinez -80th in Div. 1 (11) 2010 Lisa Johnson - 131st in Div. 1 (11) **2014** Brooke Foster - 39th in Div. 1 (15) Home Runs Per Game 2006 Susan Waters - tied for 18th in Div. 1 (.30 home runs per game) Susan Waters - 14th in Div. 1 2007 (.30 home runs per game) 2009 Mariza Martinez - 107th in Div. 1 (.20 home runs per game) 2010 Lisa Johnson - 111th in Div. 1 (.22 home runs per game) 2012 Maddelyn Fraley - 78th in Div. 1 (.24 home runs per game) 2013 Taylor Schoblocher - 114th in Div. 1 (0.22 home runs per game) 2014 Brooke Foster - 34th in Div. 1 (0.29 home runs per game) **Runs Batted In Per Game** 2008 Mallory Cantler - 99th in Div. 1 (0.73) 2012 Maddelyn Fraley - 71st in Div. 1 (0.85) **Sacrifice Flies** 2008 Sarah Jones - 20th in Div. 1 (4.0) 2013 Karly Williams - 80th in Div. 1 (3.0) **2013** Brooke Foster - 80th in Div. 1 (3.0) Sacrifice Hits Per Game 2008 Mariza Martinez - 38th in Div. 1 (0.23) Shutouts 2009 Ashley Lail - 97th in Div. 1 (5) **Toughest To Strikeout 2010** Lisa Johnson -97th in Div. 1 (12.9) Triples 2010 Mariza Martinez - 97th (3.0) 2011 Brooke Foster - 92nd in Div. 1 (3.0) 2013 Paige Kisling - 95th (3.0) 2014 Jackie Miller - 14th (5) Sacrifice Hits per Game 2014 Spencer Ferrell - 4th in Div. 1 (0.33) Saves 2013 Brittany Simmons - 33rd in Div. 1 (3) Slugging Percentage 2006 Susan Waters - 29th in Div. 1 (.720) 2007 Susan Waters - 43rd in Div. 1 (.707) 2010 Lisa Johnson - 133rd in Div. 1 (634) Strikeouts 2011 Ashley Kirk - 109th in Div. 1 (158.0) **2013** Ashley Kirk - 85th in Div. 1 (177) 2014 Ashley Kirk - 43rd in Div. 1 (214)

ECORDS ncaa statistical leaders



Strikeouts Per Seven Innings

2011	Ashley Kirk - 39th in Div. 1 (8.5
2012	Ashley Kirk - 67th in Div. 1 (7.4
2013	Ashley Kirk - 37th in Div 1. (8.1
2014	Ashley Kirk - 36th in Div 1. (8.0

Victories

2010	Ashley	Lail -	181st in Di	v. 1 (13)

2013 Ashley Kirk - 135th in Div. 1 (15)

```
Walks
```

- 2010 Lisa Johnson 74th in Div. 1 (.59)
- 2012 Lisa Johnson 52nd in Div. 1 (0.65)



RECORDS → all-time letterwinners

→ A Paige Kis	g 2013 Susan Waters 2004, 05, 06, 07
Marquita Adams 2005	Kelei Walker 2004, 05, 06
$\vdash L$	Jonna Williams 2005, 06, 07, 08
$\rightarrow \mathbf{B}$ Ashley La	2007, 09, 10 Karly Williams 2013, 14
Anna Barren 2009, 10, 11 Mallory I	
Jennifer Beardsley 2012, 2013, 14 Kayla Law	
Lauren Bergstrom 2007, 08 Jennifer I	
Tori Bice 2013 Jessica Ly	2009
Darian Blake 2011, 12 → M	
Heather Bostic 2004, 05, 06, 08	
Courtney Bradshaw 2008, 09, 10, 11 Mariza M	
Renae Bromley2008, 09, 10, 11Katy Max	
Raci Burnett 2004 Sarah Mc	
→ C Amber M Jackie Mi	
) (
Kyleigh Callender 2007, 08 Morgan M Morgan M Anne Mo	
Mallory Cantler 2008, 09, 10, 11	
Brittiny Chapman 2004, 05 Katya Mu	r 2005, 06, 07, 08
Stephanie Cranmer2004, 05 \rightarrowtail P	
\mapsto D Angie Pal	ios 2006, 07
Cristina DeLaRosa 2005 Katie Pau	2005
Kadie Pla	2006, 07, 08, 09
\rightarrow F	e 2011, 12, 13, 14
Spencer Ferrell 2014 \mapsto R	
Brooke Foster 2011, 12, 13, 14 Krighting Fourier 2005, 06, 07, 08	iguez 2004, 05
Kristina Fowler 2005, 00, 07, 08	•
Maddelyn Fraley 2011, 12 Megan Ru	
\hookrightarrow G \hookrightarrow S	
Monica Garcia 2004, 05, 06, 07	
Caitlin Grimes 2009, 10, 11, 12 Lyndi Sar	
Kenzie Grimes 2014 Taylor Sc	
Sierra Sco Jessica Sh	2007, 08
→ H Jessica Sh Hayley Si	
Mandy Hacker 2004, 05	
Lesley Hirsch 2010, 11, 12, 13 Monica Hirsch 2010, 11 Jennifer S	
Dani Hoff 2012, 13, 14 Shelbie Sh	
Kat Strun	2014
l → J	
Lisa Johnson 2009, 10, 11, 12	
Taylor Johnston2005, 06, 07, 08Jordan TeMadian	
Sarah Jones 2006, 07. 08, 09 Madison Madison	
Christen Jonse 2004, 05, 06, 07	• • • •
ightarrow ightarro	2004
Maureen Kelley 2004, 05	2007
Ashley Kirk 2011, 12, 13, 14 → W	
McKinna Kinsey 2013	D 2012 14
Bryana W Babacca J	
Rebecca	ters 2007, 08, 09, 10

└→ All-Time Series Records

Team	W-L-T	Streak
Abilene Christian	1-0-0	W1
Alabama	0-1-0	L1
Appalachian State	1-0-0	W1
Arkansas	1-1-0	W1
Arizona	0-1-0	L1
Auburn	0-1-0	L1
Austin Peay	2-0-0	W2
Baylor	5-14-0	L2
Bethune-Cookman Coll.	0-1-0	L1
Boston College	1-0-0	W1
Buffalo	0-2-0	L2
Butler	1-0-0	W1
California-Bakersfield	1-0-0	W1
California-Riverside	2-1-0	W1
California State-Northridge	0-2-0	L2
Centenary	5-1-0	W5
Central Arkansas	3-0-0	W3
Chattanooga	0-1-0	L1
Colorado State	1-2-0	L2
Creighton	3-4-0	L2
Dartmouth	0-1-0	L1
Dayton	1-0-0	W1
Detroit Mercy	1-0-0	W1
Drake	0-1-0	L1
Eastern Illinois	0-1-0	L1
Florida Atlantic	14-12-0	W4
FIU	11-27-0	L3
Fresno State	0-1-0	L1
Georgia	0-2-0	L2
Hartford	1-0-0	W1
Harvard	2-2-0	L1
Houston	1-1	W1
Indiana	0-1-0	L1
Indiana State	1-0-0	W1
Iowa	0-1-0	L1
Iowa State	1-2-0	W1
James Madison	1-0-0	W1
Kansas	1-3-0	W1
Kentucky	0-1-0	L1
Lipscomb	0-2-0	L2
Long Beach State	0-1-0	L1
Loyola Chicago	1-0-0	W1
Louisiana-Lafayette	2-34-0	L6
Louisiana-Monroe	19-8-0	W4
Louisiana Tech	6-5-0	L1

Team	W-L-T	Streak
Marshall	3-1-0	W3
McNeese	0-1-0	L1
Memphis	3-1-0	W3
Middle Tennessee	20-16-0	W9
Mississippi	1-0-0	W1
Missouri	1-1-0	W1
Missouri-Kansas City	1-1-0	W1
Missouri State	2-4-0	W1
Nebraska	0-1-0	L1
Nebraska-Omaha	0-1-0	L1
Nevada	0-2-0	L2
New Mexico	4-2-0	L1
New Mexico State	5-5-0	L1
Nicholls	2-3-0	W1
North Dakota State	1-0-0	W1
Northern Colorado	2-0-0	W2
Northern Illinois	1-0-0	W1
Northern Iowa	2-1-0	W2
NW Oklahoma State	1-1-0	L1
Northwestern	0-1-0	L1
Northwestern State	5-1-0	W5
Northwood	2-0-0	W2
Oklahoma	0-23-0	L23
Oklahoma State	5-10-0	L1
Oregon	0-1-0	L1
Oregon State	0-2-0	L2
Pacific	0-1-0	L1
Portland State	0-1-0	L1
Prairie View A&M	3-0-0	W3
Purdue	0-1-0	L1
Saint Mary's College	1-0-0	W1
Sam Houston State	3-7-0	W2
San Diego State	0-2-0	L2
Stanford	0-1-0	L1
Stephen F. Austin	12-5-0	W5
South Alabama	7-10-0	L5
Southern	2-0-0	W2
Temple	0-1-0	L1
Tennessee Tech	1-1-0	W1
Texas	1-12-0	L5
Texas A&M	0-4-0	L4
Texas A&M-Corpus Christi	7-4-0	W3
Texas-Arlington	12-5-0	W2
Texas-El Paso	5-1-0	W4
Texas-Martin	0-1-0	L1
Texas-San Antonio	6-6-0	W1

RECORDS → all-time series Streak Team W-L



Team	W-L-T	Streak
Texas State	11-5-0	W6
Texas Tech	4-5-0	L1
Texas Woman's	1-1-0	W1
Troy	16-14-0	W3
Tulsa	4-7-0	L1
UAB	0-3-0	L3
UCLA	0-1-0	L1
Utah	0-1-0	L1
Utah Valley State	2-0-0	W2
Western Kentucky	16-20-1	L2
Western Michigan	0-1-0	L1
Wichita State	4-11-0	L1
Winthrop	1-1-0	W1
Wisconsin	1-0-0	W1



RECORDS→ annual statistical leaders

→ ANNUAL STATISTICAL LEADERS

, ANNUAL STATISTICAL LEADERS			
•	Average (min. 50 AB)		
2014	Dani Hoff	.355	
2013	Brooke Foster	.377	
2012	Maddelyn Fraley	.322	
2011	Mallory Cantler	.319	
2010	Mallory Cantler	.351 .404	
2009 2008	Mallory Cantler Mallory Cantler	.404 .374	
2003	Susan Waters	.374	
2007	Katya Muller	.341	
2000	Stephanie Cranmer	.332	
2003	Stephanie Cranmer	.287	
	1	.207	
On-Bas 2014	e Percentage (min. 50 AB) Dani Hoff	.434	
2014	Brooke Foster	.434 .407	
2013		.407	
2012	Maddelyn Fraley Mallory Cantler	.406	
	•	.383 .442	
2010	Lisa Johnson Mallory Cantler		
2009	Rebecca Waters	.456	
2008	Susan Waters	.439 .422	
2007 2006	Susan Waters Susan Waters		
2006		.379	
2005 2004	Stephanie Cranmer Stephanie Cranmer	.371 .335	
	*	.555	
	g Percentage (min. 50 AB)		
2014	Brooke Foster	.641	
2013	Taylor Schoblocher	.553	
2012	Maddelyn Fraley	.591	
2011	Caitlin Grimes	.560	
2010	Lisa Johnson	.634	
2009	Mallory Cantler	.649	
2008	Mallory Cantler	.553	
2007	Susan Waters	.707	
2006	Susan Waters	.720	
2005	Stephanie Cranmer	.469	
2004	Susan Waters	.403	
Runs Sc			
2014	Brooke Foster	46	
2013	Brooke Foster	33	
2012	Lisa Johnson	39	
2011	Monica Hirsch	26	
2010	Lisa Johnson	34	
2009	Mariza Martinez	33	
2008	Mariza Martinez	42	
2007	Susan Waters	45	
2006	Susan Waters	36	
2005	Katya Muller	15	
	Stephanie Cranmer	15	
2004	Kelei Walker	30*	
Hits			
2014	Brooke Foster	62	
2013	Brooke Foster	66	
2012	Brooke Foster	60	
2011	Mallory Cantler	51	
2010	Mariza Martinez	56	
2009	Mariza Martinez	56	
2008	Mallory Cantler	71	
2007	Katya Muller	63	
2006	Katya Muller	69	
2005	Stephanie Cranmer	48	
2004	Stephanie Cranmer	66*	
Runs Ba	atted In		
2014	Kat Strunk	42	
2013	Jordan Terry	32	
_			

2012	Taylor Schoblocher
2012	Maddelyn Fraley
2011	Mallory Cantler
2010	Mariza Martinez Mariza Martinez
2009 2008	Mallory Cantler
2008	Susan Waters
2007	Susan Waters
2005	Susan Waters
2003	Stephanie Cranmer
Doubles	•
2014	Dani Hoff
2014	Dani Hoff
2013	Lisa Johnson
2012	Brooke Foster
2011	Maddelyn Fraley
	Lisa Johnson
	Mariza Martinez
2010	Mariza Martinez
2009	Mallory Cantler
2008	Mallory Cantler
2007	Katya Muller
2006	Susan Waters
2005	Susan Waters
2004	Katy Maxey
	Kelei Walker
	Stephanie Cranmer
Triples	
2014	Jackie Miller
2013	Paige Kisling
2012	Megan Rupp
2011	Brooke Foster
2010	Mariza Martinez
2009	Renae Bromley
	Sarah Jones
2008	Kristina Fowler
2007	Katya Muller
2006	Susan Waters
2005 2004	Katya Muller Kelei Walker
Home R	
2014	Brooke Foster
2013	Taylor Schoblocher
2012	Maddelyn Fraley
2011	Mallory Cantler
2010 2009	Lisa Johnson Mariza Martinez
2009	Rebecca Waters
2000	Mariza Martinez
2007	Susan Waters
2006	Susan Waters
2005	Susan Waters
2004	Susan Waters
Walks	
2014	Bryana Wade
2014	Bryana Wade
2013	Lisa Johnson
2012	Mariza Martinez
2011	Lisa Johnson
2009	Lisa Johnson
2008	Rebecca Waters
2007	Susan Waters
2006	Susan Waters
2005	Brittiny Chapman
2004	Kelei Walker

 25^*

 10^*

10* 10*

3*

9*

20*

Stolen	Bases	
2014	Jackie Miller	1
2014	Spencer Ferrell	
2013	Lesley Hirsch	1
2012	Brooke Foster	1
2011	Brooke Foster	1
2010	Mariza Martinez	
	Megan Rupp	
2009	Mariza Martinez	1
2009	Megan Rupp	10
2008	Katya Muller	-
2007	Monica Garcia	
2006	Katya Muller	
2005	Kelei Walker	
2003	Kelei Walker	17
		17
Sacrifi		
2014	Spencer Ferrell	11
2013	Lesley Hirsch	
2012	Lisa Johnson	
2011	Mariza Martinez	
	Brooke Foster	
	Lesley Hirsch	
2010	Rebecca Waters	
2009	Megan Rupp	
2008	Mariza Martinez	1-
2007	Christen Jonse	
	Kadie Platt	
2006	Kadie Platt	
	Monica Garcia	
	Kelei Walker	
	Kristina Fowler	
2005	Kristina Fowler	
2004	Kelei Walker	16
Farned	l Run Average (min. 100 IP)	
2014	Ashley Kirk	3.4
2014	Ashley Kirk	2.3
2013	Ashley Kirk	2.3
2012	Brittany Simmons	3.2
2011	Ashley Lail	2.0
2010	Ashley Lail	2.0
2009	Kristina Fowler	2.4
2008	Ashley Lail	3.1
	Kristina Fowler	
2006		3.9
2005	Kristina Fowler	3.1
2004	Katy Maxey	3.7
Wins		
2014	Ashley Kirk	2
2013	Ashley Kirk	1
2012	Ashley Kirk	1
2011	Ashley Kirk	1
2010	Ashley Lail	1
2009	Ashley Lail	1
2008	Kristina Fowler	1
2007	Ashley Lail	1
2006	Kristina Fowler	1
2005	Kristina Fowler	1
2004	Katy Maxey	16
Appear	rances	
2014	Ashley Kirk	3
2014	Ashley Kirk	31
2013	Brittany Simmons	3
4014		
	Brittany Simmone	1
2011 2010	Brittany Simmons Ashley Lail	3

2009	Ashley Lail	28
2008	Jennifer Smith	34
2007	Ashley Lail	45
2006	Kristina Fowler	51
2005	Kristina Fowler	39
2004	Katy Maxey	62*
	Started (pitching)	
2014	Ashley Kirk	33
2013	Ashley Kirk	23
2012	Brittany Simmons	23
	Ashley Kirk	23
2011	Brittany Simmons	29
2010	Ashley Lail	20 23
2009	Ashley Lail	23 24
2008 2007	Jennifer Smith Ashley Lail	30
2007	Kristina Fowler	31
2000	Kristina Fowler	31
2003	Katy Maxey	43*
2004	Kuty Maxey	45
Comple	eted Games	
2014	Ashley Kirk	16
2013	Ashley Kirk	17
2012	Ashley Kirk	12
2011	Brittany Simmons	16
2010	Ashley Lail	11
2009	Ashley Lail	18
2008	Kristina Fowler	13
2007	Kristina Fowler	16
2006	Kristina Fowler	21
2005	Kristina Fowler	21
2004	Katy Maxey	26*
Innings	Pitched (min. 100)	
2014	Ashley Kirk	187.2
2013	Ashley Kirk	152.2
2012	Brittany Simmons	164.1
2011	Brittany Simmons	187.1
2010	Ashley Lail	135.2
2009	Ashley Lail	160.0
2008	Jennifer Smith	149.0
2007	Ashley Lail	189.1
2006	Kristina Fowler	238.0
2005	Kristina Fowler	196.0
2004	Katy Maxey	306.1*
Strikeo	uts (min. 50)	
2014	Ashley Kirk	214
2013	Ashley Kirk	177
2012	Ashley Kirk	163
2011	Ashley Kirk	158
2010	Ashley Lail	78
2009	Ashley Lail Kristina Fowler	94 92
2008 2007	Ashley Lail	92 118
2007	Kristina Fowler	110
2000	Kristina Fowler	145
2003	Katy Maxey	105*
		105
Putouts		207
2014	Dani Hoff	287
2013	Dani Hoff	288
2012	Caitlin Grimes	307
2011	Mallory Cantler	309
2010	Mallory Cantler	379
2009	Mallory Cantler	304
2008	Mallory Cantler	317
2007	Kristina Fowler Heather Bostic	267 374
2006	Heather Bostic	374

2005	Heather Bostic	258
2004	Heather Bostic	518*
Assists		
2014	Brooke Foster	80
2013	Jordan Terry	80
2012	Brooke Foster	93
2011	Brooke Foster	112
2010	Rebecca Waters	123
2009	Rebecca Waters	118
2008	Katya Muller	149
2007	Katya Muller	115
2006	Susan Waters	124
2005	Katya Muller	100
2004	Brittiny Chapman	165*
* D.A.	6 A	

* - Reflective of a season when North Texas exceeded the NCAA maximum number of games played.

MEAN GREEN MISCELLANEOUS RECORDS

Longest Winning Streak 11 games February 9-23, 2014
Longest Losing Streak 14 games
Feb. 16-March 6, 2007
Largest Margin of Victory
vs. Prairie View A&M, 18-0
Largest Margin of Defeat14 runs
vs. Middle Tennessee (4/18/2004)
Longest Game Played (innings) 13
vs. Troy (5/9/08)
Home Runs In One Inning 3
vs. Middle Tennessee (4/16/05) in the sixth inning
Most Hits In A Doubleheader 31
vs. Northwestern State (4/2/08)
Most Doubles In A Doubleheader 10
vs. Northwestern State (4/2/08)
Back-to-Back Triples In a Single Game Middle Tennessee (4/14/06)
Home Run in First Hit of Season
Susan Waters vs. Texas A&M (2/4/04)
Jessica Lynn vs. UTA (3/17/09)
Caitlin Grimes vs. Sam Houston (2/11/12) Sarah McGann vs. Memphis (2/9/13)
Most Home Runs In A Single Game
4; vs. James Madison; Feb. 7, 2014
4; vs. Austin Peay; March 3, 2012
4; at Western Kentucky; April 19, 2009 4; at Middle Tennessee; Apr 16, 2005
4; vs Louisiana-Monroe; Feb 24, 2006
4; at Florida Atlantic; Mar 25, 2007
4; Northern Colorado; Mar 27, 2004
Lead-off Game with Home Run
Katya Muller vs. New Mexico State (5/1/05)
Katya Muller vs. Middle Tennessee (4/15/06)
Katya Muller vs. Louisiana Monroe (2/24/06)
Katya Muller vs. Louisiana-Lafayette (4/29/07)
Katya Muller vs. Louisiana-Monroe (3/9/08)
Mariza Martinez vs. Texas State (2/10/08)
Mariza Martinez vs. FIU (3/29/09)
Brooke Foster vs. Baylor (2/24/13)
Brooke Foster at Texas Tech (3/28/14)

Inside The Park Home Run Stephanie Cranmer vs. New Mexico State (4/30/05)

Brooke Foster at UTEP (3/30/14)

and vs. Western Kentucky (5/8/05) Both at Denia

Karly Williams vs. Troy (3/17/13) at Lovelace Stadium

Pinch-Hit Home Run

- Christen Jonse vs. Louisiana-Monroe (3/11/07)
- Christen Jonse vs. Central Arkansas (3/21/07)
- Jessica Lynn vs. UTA (3/17/09)
- Caitlin Grimes vs. FIU (3/28/09)
- Taylor Schoblocher vs. Troy (3/16/13)
- Jackie Miller vs. Middle Tennessee (4/20/13)

No Hitter

Kristina Fowler vs. Louisiana Monroe (3/1/06) Ashley Lail vs. South Alabama (3/13/09) Ashley Lail vs. Troy (4/11/09) Ashley Kirk/Lauren Poole vs. Troy (4/11) Ashley Kirk vs. ULM (4/27/13) Ashley Kirk vs. ULM (4/291/13)

Grand Slams

Katya Muller vs. Sam Houston State (2/12/06) Rebecca Waters vs. UTSA (3/19/08) Lisa Johnson vs. Baylor (3/31/09) Rebecca Waters vs. Colorado State (2/20/10) Rebecca Waters vs. Troy (4/17/10) Mallory Cantler vs. Baylor (3/16/11) Lisa Johnson vs. Austin Peay (3/3/12) Dani Hoff vs. Middle Tennessee (3/18/12) Jordan Terry vs. WKU (3/23/13) Brooke Foster vs. Middle Tennessee (4/21/13) **Taylor Schoblocher vs. UTA (4/30/13)** Brooke Foster vs. Tulsa (5/4/14)

Two-Home Runs In A Single Games

Christen Jonse vs. Central Arkansas (3/21/07) Katya Muller, three times Kelei Walker, twice Susan Waters, eight times Jonna Williams vs. St. Mary's College (3/31/06) Jennifer Smith vs. ULL (4/26/09) Mallory Cantler, twice Maddelyn Fraley vs. UTSA (2/25/11) Mariza Martinez vs. FAU (4/9/11) Caitlin Grimes, twice Ashley McCarroll, twice Brooke Foster vs. FIU (3/25/12) **Taylor Schoblocher vs. Troy (3/17/13)** Jordan Terry vs. WKU (3/23/13) **Kat Strunk vs. UTSA (3/15/14)**

Four-Hit Single-Game Performances Stephanie Cranmer, twice

Monica Garcia vs Texas A&M-CC (2/16/07) Katya Muller, four times Mariza Martinez vs. UC Riverside (2/28/10) Lisa Johnson, twice Brooke Foster vs. UTSA (2/25/11) Brooke Foster vs. Troy (4/28/12) **Taylor Schoblocher vs. Abilene Christian (2/20/14)**

RECORDS → annual statistical leaders

Park



RECORDS single-game individual records

4	INI	DIVIDUAL PATTINC	Walk	s	
→ INDIVIDUAL BATTING			1.	4	Ana Vega vs. Auburn, 2/6/04
At-B	ats		2.	3	13 times
1.	6	Brooke Foster vs. Louisiana, 3/10/2012			Most Recent
	6	Ashley McCarroll vs. Louisiana, 3/10/12			Dani Hoff at Marshall, 4/12/2014
	6	Lisa Johnson vs. CSU Bakersfield, 2/10/11	Strik	eouts	
	6	Katya Muller vs. Troy, 5/9/08	1.	4	Mariza Martinez vs. Harvard, 3/1/09
	6	Susan Waters at Western Kentucky, 4/22/07			
_	_		Sacri	fice F	lies
	Scor		1.	2	Sarah Jones vs. Florida Atlantic, 3/21/08
1.	3	50 times, Most Recent		2	Heather Bostic vs. MT, 4/17/04
		Brooke Foster vs. Tulsa, 5/4/2014	3.	1	several times
Hits					
1.	4	Taylor Schoblocher at ABU, 2/20/14		fice I	lits
	4	Brooke Foster vs. Troy, 4/28/12	1.	2	11, Most Recent
	4	Lisa Johnson vs. Louisiana, 3/10/12			Darian Blake vs. Louisiana, 3/10/12
	4	Brooke Foster vs. UTSA, 2/25/11			
	4	Lisa Johnson vs. MT, 4/10/10	L,	IN	DIVIDUAL PITCHING
	4	Mariza Martinez vs. UC Riverside, 2/28/10			
	4	Katya Muller vs. FIU, 3/29/08	T		4 - L - J
	4	Monica Garcia vs. Texas A&M-CC, 2/16/07			itched
	4	Katya Muller at Texas Tech, 3/28/07	1.		Kristina Fowler vs. Troy, 5/9/08
	4	Katya Muller at Troy, 4/28/06	2.	11	Kristina Fowler at Troy, 4/28/06
	4	Katya Muller vs. Western Kentucky, 5/8/05		11	Brittany Simmons vs. CSU Bakersfield, 2/10/11
	4	Stephanie Cranmer vs. Wisconsin, 3/6/05	4.		Brittany Simmons vs. Baylor, 3/14/12
	4	Stephanie Cranmer vs. ULL, 4/25/04	5.	10	Brittany Simmons vs. UL Lafayette, 3/12/11
D	D.44	. 1 T.		10	Ashley Kirk at Florida Atlantic, 5/8/2014
	Batt		Strik	eouts	
1.	5 5	Kat Strunk vs. Prairie View A&M, 2/21/14 Brooke Foster vs. Texas State, 3/1/2013	1.	14	Ashley Kirk vs. Texas A&M CC, 3/1/13
			1.	14	Ashley Kirk vs. Missouri State, 2/17/12
	5	Taylor Schoblocher vs. UTA, 4/30/13		14	Ashley Kirk vs. Wichita State, 3/5/11
	5	Jordan Terry at WKU, 3/23/13	4.	13	Ashley Kirk vs. Winthrop, 2/9/14
	5	Maddelyn Fraley vs. Texas State, 4/11/12	ч. 5.	12	Ashley Kirk vs. UTA, 4/16/14
	5	Ashley McCarroll vs. Austin Peay, 3/3/12	5.	12	Ashley Kirk vs. 61A, 4/10/14 Ashley Kirk vs. FIU, 3/24/12
	5	Mariza Martinez vs. FAU, 4/9/11		12	Asiney Kirk vs. 110, 5/24/12
	5	Maddelyn Fraley vs. UTSA, 2/25/11 Mallory Cantler vs. Baylor, 4/7/10	Most	Hits	Allowed
	5	Caitlin Grimes vs. MT, 4/10/10	1.	15	Katy Maxey vs. Pacific, 2/6/04
	5		2.	13	Lauren Poole vs. UAB, 3/29/14
	5	Rebecca Waters vs. WKU, 4/19/08		13	Jennifer Smith vs. Louisiana Tech, 4/15/09
	5	Katya Muller at Sam Houston State, 2/12/06		13	Kristina Fowler vs. Texas, 2/16/07
Doul	bles			13	Kayla Lawson vs. Nicholls State, 2/21/07
1.	3	Katya Muller vs.Northwestern State, 4/2/08		13	Kristina Fowler vs. St. Mary's Coll., 3/31/06
2.	2	29 times, Most Recent		13	Mandy Hacker vs. Auburn, 2/6/04
		Dani Hoff vs. UTSA, 3/16/14		13	Mandy Hacker vs. Wichita State, 2/7/04
				13	Katy Maxey vs. Indiana, 3/6/04
Tripl			Mod	Dun	s Allowed
1.	2	Jackie Miller vs. Middle Tenn, 3/9/14	1.	14	
Hom	e Rui	26	1. 2.		Jessica Smith at Sam Houston State, 2/12/06
1.	2	23 times	2. 3.	13	Jennifer Smith vs. Texas A&M, 2/23/08
1.	2	Most Recent	5.	12	Kayla Lawson vs. Tulsa, 3/2/07
			F	12	Brittany Simmons vs. Oklahoma, 4/23/13
		Kat Strunk vs. UTSA, 3/15/14	5.	11	Mandy Hacker vs. Wichita State, 2/7/04
Total Bases			11	Katy Maxey at Arizona, 3/5/04	
1. 10 Brooke Foster vs. FIU, 3/25/12		Most	Wall	ks Allowed	
	10	Mallory Cantler vs. UL-Lafayette, 3/13/11	1.	9	Ashley Lail vs. ULM, 3/7/09
	10	Susan Waters at Florida Atlantic, 3/25/07	2.	8	Ashley Kirk at FIU, 4/26/14
4.	9	Caitlin Grimes vs. WKU, 3/31/12		5	,
	9	Ashley McCarroll vs. Austin Peay, 3/3/12			
	9	Katva Muller vs. Middle Tennessee, 4/5/08			

└→ INDIVIDUAL DEFENSE

Putouts

- 16 Mallory Cantler at UTA, 5/5/10 1.
 - 16 Jennifer Smith vs. ULL, 4/25/09
- 15 Bryana Wade vs. Winthrop, 2/9/14 3.
 - Mallory Cantler vs. UTA, 3/24/10 15
 - Mallory Cantler vs. UTA, 4/6/11 15
 - 15 Mallory Cantler vs. ULM, 4/16/11
 - 15 Mallory Cantler vs. ULL, 3/12/11

Assists 1.

- 9 Brooke Foster vs. ULL, 3/12/11
- Susan Waters vs. New Mexico St. 4/30/05 8
 - 8 Susan Waters vs. UMKC, 2/15/04
 - 7 11 times

Errors

1. 3 9 timess

2015 NORTH TEXAS SOFTBALL FACT AND RECORDS BOOK

40

9

Christen Jonse vs. Central Ark. 3/21/07

L,	ТЕ	AM BATTING
At-F		
1.	44	vs. CSU Bakersfield2/10/11
	44	vs. Troy
	44	at Western Kentucky
4.	40	at Florida Atlantic
5.	38	at Western Kentucky 4/18/09
	38	vs. ULM
	38	vs. Louisiana
Run	is Sco	red
1.	18	vs. Prairie View A&M 2/21/14
2.	17	vs. Northwestern State 5/5/12
3.	15	vs. Northwestern State 4/2/08
4.	14	vs. UTSA 2/25/11
5.	13	at Stephen F. Austin 2/22/14
	13	vs. Austin Peay 3/3/12
	13	vs. Western Kentucky 4/19/08
	13	vs. Middle Tennessee 4/5/08
Hits	6	
1.	18	vs. Middle Tennessee 4/5/08
2.	17	vs. UTSA 2/25/11
	17	at Baylor 4/7/10
	17	vs. Northwestern State 4/2/08
5.	16	at Stephen F. Austin 2/22/14
	16	vs. Middle Tennessee 4/10/10
	16	vs. Western Kentucky 4/18/09
	16	vs. Western Kentucky 4/20/08
Run	s Batt	ted In
1.	17	at Stephen F. Austin 2/22/14
2.	14	vs. Northwestern State 5/5/12
	14	vs. UTSA2/25/11
4.	14 12	vs. UTSA
4.		
4.	12	vs. Austin Peay 3/3/12
4.	12 12	vs. Austin Peay
-	12 12 12	vs. Austin Peay
-	12 12 12 12	vs. Austin Peay
Dou	12 12 12 12 12	vs. Austin Peay
Dou 1.	12 12 12 12 12 12 12	vs. Austin Peay
Dou 1. 2.	12 12 12 12 12 12 12 12 12	vs. Austin Peay
Dou 1. 2.	12 12 12 12 12 12 12 12 12 12 12 12 12 1	vs. Austin Peay
Dou 1. 2.	12 12 12 12 12 12 12 12 12 12 12 12 12 5 5	vs. Austin Peay
Dou 1. 2.	12 12 12 12 12 12 12 12 12 12 12 5 5 5 5	vs. Austin Peay
Dou 1. 2. 3.	12 12 12 12 12 12 12 12 12 12 12 5 5 5 5	vs. Austin Peay
Dou 1. 2. 3. Trip	12 12 12 12 12 12 12 12 12 12 12 5 5 5 5	vs. Austin Peay
Dou 1. 2. 3. Trip 1.	12 12 12 12 12 12 12 12 12 12 12 12 12 1	vs. Austin Peay
Dou 1. 2. 3. Trip 1.	12 12 12 12 12 12 12 12 12 12 12 12 5 5 5 5	vs. Austin Peay
Dou 1. 2. 3. Trip 1.	12 12 12 12 12 12 12 12 12 12 12 12 12 1	vs. Austin Peay
Dou 1. 2. 3. Trip 1.	12 12 12 12 12 12 12 12 12 12 12 12 12 1	vs. Austin Peay
Dou 1. 2. 3. Trip 1.	12 12 12 12 12 12 12 12 12 12 12 12 12 1	vs. Austin Peay
Dou 1. 2. 3. Trip 1.	12 12 12 12 12 12 12 12 12 12 12 12 12 1	vs. Austin Peay
Dou 1. 2. 3. Trip 1.	12 12 12 12 12 12 12 12 12 12 12 12 12 1	vs. Austin Peay
Dou 1. 2. 3. Trip 1.	12 12 12 12 12 12 12 12 12 12 12 12 12 1	vs. Austin Peay
Dou 1. 2. 3. Trip 1.	12 12 12 12 12 12 12 12 12 12 12 12 12 1	vs. Austin Peay

Home Runs

1. 2.

1.	5	vs. UC Riverside	
2.	4	vs. James Madison	
	4	vs. Austin Peay	
	4	vs. UTSA	
	4	at Western Kentucky	4/18/09
	4	at Florida Atlantic	
	4	vs. Louisiana Monroe	
	4	at Middle Tennessee	4/16/05
	4	vs. Northern Colorado	
Te	otal Ba	ses	
-	22	TITICA	0/05/11

	30	at Baylor	
	30	Western Kentucky	
4.	28	vs. Middle Tennessee	
5.	27	Prairie View A&M	

27 vs. Middle Tennessee 4/10/10

Walks

1.

1.	10	vs. Austin Peay	
	10	vs. FIU	
3.	9	vs. Middle Tennessee 3/14/06	
	9	vs. Texas A&M CC 2/11/12	
	9	vs. Lousiana	
	9	vs. Texas A&M CC 2/9/13	
	9	vs. Texas A&M CC 3/3/13	

Strikeouts

1.	19	vs. Troy	
2.	18	at Texas	
3.	17	vs. Florida International	
4.	16	at Texas	
	16	at Texas	
	16	vs. UL-Lafayette	
		•	

Sacrifice Hits

1.	5	vs. Creighton	2/15/09
2.	4	at Middle Tennessee	
	4	vs. South Alabama	3/15/08
	4	vs. Tulsa	2/10/08
	4	vs. Nicholls State	2/21/07
	4	vs. Kentucky	2/14/04

Sacrifice Flies

1.	2	at Middle Tennessee
	2	vs. Troy
	2	vs. Centenary 2/20/11
	2	at FIU 4/2/10
	2	vs. Florida Atlantic
	2	vs. Texas A&M CC2/16/07
	2	vs. Middle Tennessee 4/17/04
	2	at Stephen F. Austin 4/19/06

└→ TEAM PITCHING

Innings Pitched

1.	13.0	vs. Troy	5/9/08
2.	11	vs. CSU Bakersfield	
	11	at Troy	4/28/06
4.	10.2	vs. Baylor	3/14/12
5.	10	at Florida Atlantic	5/8/14
	10	vs. South Alabama	4/21/12

ECORDS single-game team records



10	at Western Kentucky	
10	vs. ULM	
10	vs. ULL	

Strikeouts

1.	15	vs. Winthrop 2/9/14	
2.	14	vs. Texas A&M CC 3/1/13	
	14	vs. Missouri State	
	14	vs. Wichita State 3/5/11	
5.	12	at FIU 3/24/12	

Most Hits Allowed

1.	17	Louisiana-Lafayette 4/23/06
2.	16	vs. Middle Tennessee 4/15/06
	16	at Oklahoma3/11/06
4.	15	5 times, Most Recent
		vs. Texas

Most Runs Allowed

1.	21	Louisiana-Lafayette	4/23/06
2.	16	vs. Middle Tennessee	4/15/06
3.	14	at Sam Houston State	2/12/06
	14	vs. Tulsa	3/2/07
5.	13	vs. Texas A&M	2/23/08

Most Walks Allowed

1.	10	at FIU	
	10	vs. Oklahoma State	
	10	Louisiana-Lafayette	
4.	9	vs. ULM	
	9	vs. UTA	

→ TEAM DEFENSE

Putouts

1.	39	vs. Troy	
2.	33	at Troy	
	33	vs. CSU Bakersfield	
4.	32	at Baylor	
5.	30	at Florida Atlantic	
	30	vs. South Alabama	
	30	at Western Kentucky	
	30		
	30	ULL	

Assists 1.

2.

4.

2. 3.

19	vs. Louisiana-Lafayette	
18	vs. Louisiana-Lafayette	
18	vs. ULM	
17	vs. FIU	
17	vs. Baylor	
17	vs. New Mexico	

Errors 1.

7	vs. Texas State	4/11/12
6	at Western Kentucky	4/22/07
5	vs. ULM	3/13/10
5	vs. ULM	3/14/10
5	vs. ULL	5/2/10
5	vs. Kansas	3/3/07
5	vs. Middle Tennessee	4/18/04
5	vs. Sam Houston State	2/12/06

Batti	ng Average (min. 50 AB)			
1.	Mallory Cantler	.404	2009	Hon
2.	Brooke Foster	.377	2013	1.
3.	Mallory Cantler	.374	2008	2.
4.	Dani Hoff	.355	2014	3.
5.	Mallory Cantler	.351	2010	4. 5.
Game	es Played			5.
1.	Susan Waters	79*	2004	
2.	five tied at 78			
				Mul
	es Started		2004	1.
1.	Susan Waters	78*	2004	2.
2.	Heather Bostic	77*	2004	3.
4	Stephanie Cranmer	77*	2004	4.
4. 5.	Kelei Walker Pritting Chanman	76* 74*	2004	
5.	Brittiny Chapman	74*	2004	
At-Ba	its			Mul
1.	Stephanie Cranmer	230*	2004	1
2.	Katy Maxey	227*	2004	2.
3.	Heather Bostic	215*	2004	
4.	Susan Waters	211*	2004	4.
5.	Kelei Walker	210*	2004	On-
				1.
Runs	Scored			2.
1.	Brooke Foster	46	2014	3.
2.	Susan Waters	45	2007	4.
3.	Mariza Martinez	42	2008	5.
4.	Katya Muller	40	2008	C 1
5.	Lisa Johnson	39	2012	Slug
Hits				1. 2.
1.	Mallory Cantler	71	2008	2. 3.
2.	Katya Muller	69	2006	3. 4.
3.	Brooke Foster	66	2013	ч. 5.
	Stephanie Cranmer	66*	2004	
5.	Katya Muller	63	2007	Tota
				1.
	Batted In	50	2004	2.
1.	Susan Waters	53	2006	2
2.	Maddelyn Fraley	47	2012 2008	3.
3.	Mallory Cantler	44		4.
4. 5.	Kat Strunk Susan Waters	42 41	2014 2007	Wal
5.	Susali waters	41	2007	1.
Doub	les			2.
1.	Mallory Cantler	16	2008	3.
2.	Susan Waters	14	2006	4.
3.	Dani Hoff	13	2014	5.
	Dani Hoff	13	2013	Stol
	Mallory Cantler	13	2009	1.
	Katya Muller	13	2007	
				3.
Tripl				
1.	Jackie Miller	5	2014	5.
2.	Susan Waters	4	2006	c: -
3.	Jordan Terry	3	2014	Stol
	Paige Kisling	3	2013	1.
	Brooke Foster	3	2011	2.
	Mariza Martinez	3	2010	4
	Katya Muller	3	2006	4.
42	2015 Month	TEVAC	SOFTRATT	FAC
-+ 4	2015 North	ILAAS	JOF I BALL	. rac

		Katya Muller	3	2005
		Kelei Walker	3*	2004
	Ham	e Runs		
)		Susan Waters	10	2006
;	1.		18	2006
3	2.	Susan Waters	17	2007
ł	3.	Brooke Foster	15	2014
)	4.	Maddelyn Fraley	13	2012
	5.	Taylor Schoblocher	11	2013
Į.		Lisa Johnson	11	2010
		Mariza Martinez	11	2009
	Mult	iple-Hit Games (2 Hits	2 Uito 4 Uito)	
	1.	Brooke Foster	25 (21-4-0)	2013
Ł	1. 2.	Katya Muller	23 (21-4-0) 23 (18-4-1)	2013
Ł	2. 3.	'	, ,	
Ł		Mallory Cantler	21 (14-7-0)	2008
Ł	4.	Stephanie Cranmer	19 (15-3-1)	2004
Ł		Brooke Foster	19 (12-7-0)	2014
	Multi	iple-RBI Games (2 RB	I, 3 RBI, 4 RBI, 5	RBI)
	1	Susan Waters	16 (6-9-1-0)	2006
ł	2.	Maddelyn Fraley	13 (7-2-3-1)	2012
ł		Mallory Cantler	13 (9-4-0-0)	2008
Ł	4.	Kat Strunk	12 (8-2-1-1)	2014
Ł				
Ł		Base Percentage (min. 5		
	1.	Mallory Cantler	.456	2009
	2.	Lisa Johnson	.442	2010
ł	3.	Rebecca Waters	.439	2008
7	4.	Mallory Cantler	.436	2010
3	5.	Mallory Cantler	.426	2008
3	01			1)
2		ging Percentage (min. 5		
	1.	Susan Waters	.720	2006
3	2.	Susan Waters	.707	2007
5	3.	Mallory Cantler	.649	2009
;	4.	Brooke Foster	.641	2014
Ļ	5.	Lisa Johnson	.634	2010
7	Total	Bases		
	1.	Susan Waters	134	2006
	2.	Brooke Foster	118	2014
5		Susan Waters	118	2007
2	3.	Katya Muller	106	2006
3	4.	Mallory Cantler	105	2008
ŀ	Walk			
7	1.		36	2012
	1. 2.	Lisa Johnson Bryana Wade		2012
	2. 3.	,	32 29	2014
3		Lisa Johnson Taulan Sababla ahan		2010 2014
5	4.	Taylor Schoblocher	26	
Ł	5.	Lesley Hirsch	25	2012
;	Stole	n Bases		
)	1.	Kelei Walker	17*	2004
7		Brittiny Chapman	17*	2004
	3.	Megan Rupp	16	2009
		Mariza Martinez	16	2009
Ł	5.	Lesley Hirsch	15	2013
5				
Ł	Stole	n Base Attempts		
;	1.	Brittiny Chapman	23*	2004
	2.	Kelei Walker	20*	2004
)		Mariza Martinez	20	2009
5	4.	Megan Rupp	18	2009

Katya Muller

3

2005

5.	Lesley Hirsch	16	2013
Sacr	ifice Hits		
1.	Spencer Ferrell	17	2014
2.	Kelei Walker	16*	2004
3.	Mariza Martinez	14	2008
4.	Kadie Platt	13	2007
5.	Monica Garcia	11	2007

* - Reflective of a season when North Texas exceeded the NCAA maximum number of games played.

╘ **INDIVIDUAL BATTING**

Batting Average (min. 50 AB)



└→ INDIVIDUAL PITCHING

ц.	INDIVIDUAL	PITCHIN	IG
Lowes	st Earned Run Average	e (min. 50 IP)	
1.	Ashley Lail	2.06	2010
2.	Kayla Lawson	2.21	2010
3.	Brittany Simmons	2.28	2010
4.	Ashley Kirk	2.38	2013
5.	Ashley Kirk	2.39	2012
	,		
Wins			
1.	Ashley Kirk	22	2014
2.	Kristina Fowler	19	2006
3.	Katy Maxey	16*	2004
4.	Ashley Kirk	15	2013
5.	Ashley Kirk	13	2012
	Ashley Lail	13	2010
Anne	arances		
лрреа 1.	Katy Maxey	62*	2004
2.	Kristina Fowler	51	2004
3.	Kristina Fowler	45	2000
4.	Mandy Hacker	44	2007
5.	Kristina Fowler	39	2001
	Brittany Simmons	39	2012
	Diritianiy chimicile	0,5	2012
Game	es Started		
1.	Katy Maxey	43*	2004
2.	Ashley Kirk	33	2014
3.	Mandy Hacker	32*	2004
4.	Kristina Fowler	31	2005
	Kristina Fowler	31	2006
Com	olete Games		
1.	Katy Maxey	26*	2004
2.	Kristina Fowler	21	2005
	Kristina Fowler	21	2006
4.	Ashley Lail	19	2007
5.	Ashley Lail	18	2009
Saves	D :// C:	2	2012
1.	Brittany Simmons	3 2	2013
2.	Lauren Poole Lauren Poole		2014 2013
	Brittany Simmons	2 2	2013
	Ashley Lail	2	2012
	Asine y Lan	2	2010
Innin	gs Pitched (min. 100)		
1.	Katy Maxey	306.1*	2004
2.	Kristina Fowler	238.0	2006
3.	Kristina Fowler	196.0	2005
4.	Ashley Lail	189.1	2007
5.	Ashley Kirk	187.2	2014
Strike	couts (min. 50)		
1.	Ashley Kirk	214	2014
2.	Ashley Kirk	177	2013
3.	Ashley Kirk	163	2012
4.	Ashley Kirk	158	2011
5.	Kristina Fowler	145	2006

Mos	t Strkeouts Per 7 Inning	s Pitched (50]	(P)
1.	Ashley Kirk	8.46	2011
2.	Ashley Kirk	8.12	2013
3.	Ashley Kirk	7.98	2014
4.	Ashley Kirk	7.36	2012
5.	Kayla Lawson	4.90	2008
	est Walks Per 7 Innings		
1.	Katy Maxey	1.61	2005
2.	Katy Maxey	1.76*	2004
3.	Mandy Hacker	1.92	2005
4.	Kristina Fowler	1.98	2008
5.	Kristina Fowler	2.00	2005
Low	est Opponent Batting A	verage (50 IP)	
1.	Ashley Kirk	.198	2012
2.	Ashley Kirk	.203	2013
3.	Ashley Kirk	.212	2014
4.	Kayla Lawson	.213	2010
5.	Ashley Lail	.225	2009
ц	INDIVIDUAL	FIELDIN	G
D (U
Puto 1.	Heather Bostic	E10¥	2004
		518*	2004
2.	Mallory Cantler	379	2010
3.	Heather Bostic	374	2006
4.	Mallory Cantler	317	2008
5.	Mallory Cantler	309	2011
Assi	sts		
1.	Brittiny Chapman	165*	2004
2.	Susan Waters	150*	2004
3.	Katya Muller	149	2008
4.	Susan Waters	124	2006
ч. 5.	Rebecca Waters	124	2000
5.	Rebecca Waters	125	2010
Cha	nces		
1.	Heather Bostic	560*	2004
2.	Mallory Cantler	402	2010
3.	Heather Bostic	396	2006
4.	Caitlin Grimes	349	2012
5.	Brittiny Chapman	337	2004
		omo ()1)	
	own Out Stealing (Catch	-	2014
1.	Bryana Wade	23	2014
2.	Christen Jonse	23	2004
3.	Danielle Rupp	18	2006
4.	Christen Jonse	14	2005
5.	Caitlin Grimes	13	2012
High	nest Fielding Percentage	(min. 100 atte	empts)
1.	Mallory Cantler	.997	2011
2.	Heather Bostic	.996	2005
	Courtney Bradshaw	.996	2008
4.	Bryana Wade	.995	2013
5.	Christen Jonse	.994	2015
	Mallory Cantler	.994	2003
* -			
	eflective of a season when N A maximum number of gai		eaed the

└→ INDIVIDUAL BATTING

RECORDS→ career records

Batti	ng Average (min. 200	AB)	
1.	Mallory Cantler	.359	2008-11
2.	Brooke Foster	.330	2011-14
3.	Mariza Martinez	.313	2008-11
4.	Stephanie Cranmer	.302	2004-05
5.	Dani Hoff	.296	2012-present
Com			
Gam 1.	es Played Susan Waters	247*	2004-07
1. 2.	Katya Muller	247	2004-07
2. 3.	Heather Bostic	218*	2003-08
3. 4.	Kristina Fowler	218	2004-08
ч.	Monica Garcia	216*	2003-08
-			
	es Started		
1.	Susan Waters	245*	2004-07
2.	Katya Muller	230	2005-08
3.	Kristina Fowler	209	2005-08
-	Mariza Martinez	209	2008-11
5.	Monica Garcia	206*	2004-07
At-B	ats		
1.	Katya Muller	755	2005-08
2.	Susan Waters	717*	2004-07
3.	Brooke Foster	681	2011-14
4.	Mariza Martinez	670	2008-11
5.	Kristina Fowler	591	2005-08
Rune	Scored		
1.	Brooke Foster	131	2011-14
2.	Mariza Martinez	125	2008-11
3.	Katya Muller	123	2005-08
3. 4.	Susan Waters	116*	2003-08
5.	Lisa Johnson	110	2009-12
Hits		222	2005.00
1.	Katya Muller	222	2005-08 2008-11
2.	Mallory Cantler	220	
3.	Mariza Martinez	210	2008-11
4.	Susan Waters	196*	2004-07
5.	Brooke Foster	163	2011-present
Runs	Batted In		
1.	Susan Waters	138*	2004-07
2.	Mallory Cantler	128	2008-11
3.	Mariza Martinez	119	2008-11
4.	Brooke Foster	115	2011-14
5.	Lisa Johnson	94	2009-12
Doul	bles		
1.	Mallory Cantler	44	2008-11
2.	Susan Waters	42*	2004-07
3.	Katya Muller	34	2005-08
4.	Mariza Martinez	33	2008-11
	Brooke Foster	33	2011-14
T!1	a 0		
Tripl	es Katya Muller	8	2005-08
1. 2.	Brooke Foster	8 6	2005-08 2011-14
۷.			
3	Jackie Miller	6 4	2011-14
3.	Megan Rupp Kristina Fowler	4	2009-12 2005-08
	Kristina Fowler	4	2005-08

	0 117	14	2004.05
	Susan Waters	4*	2004-07
	Kelei Walker	4*	2004-06
	Mariza Martinez	4	2008-11
Uom	e Runs		
пот 1.	Susan Waters	40*	2004.07
		49*	2004-07
2.	Mariza Martinez		2008-11
3.	Brooke Foster	30	2011-14
4.	Lisa Johnson	28	2009-12
5.	Mallory Cantler	27	2008-11
Multi	iple-Hit Games (2	Hite 3 Hite A	Hite)
4.		70 (50-18-2)	2011-14
1.	Mallory Cantler		2008-11
1. 2.	'	61 (46-11-4)	2005-08
2. 3.	Mariza Martinez	· ,	2003-08
5.		44 (36-8-0)	2004-07
5.	Susan waters	44 (30-8-0)	2004-07
Multi	iple-RBI Games (2	2 RBI, 3 RBI. 4	RBI, 5 RBI)
1.	Susan Waters	37 (18-14-5-0)	
2.	Mallory Cantler	35 (26-4-4-1)	2008-11
3.	Brooke Foster	33 (21-9-2-1)	2011-14
4.	Mariza Martinez	, ,	2008-11
5.	Caitlin Grimes	22 (14-6-1-1)	2009-12
5.	Galtini Grinies	22 (14 0 1 1)	2007 12
On-B	ase Percentage (n	nin. 2 years pla	ved)
1.	Mallory Cantler	.423	2008-11
2.	Lisa Johnson	.383	2009-12
3.	Mariza Martinez	.376	2008-11
4.	Dani Hoff	.372	2012-present
	Jordan Terry	.372	2011-14
)oraun torry	1072	2011 11
Slugg	ing Percentage (n	nin. 200 At Bat	s)
Slugg 1.	ing Percentage (n Mallory Cantler	nin. 200 At Bat .564	s) 2008-11
1.	Mallory Cantler	.564 .548	2008-11
1. 2.	Mallory Cantler Susan Waters	.564 .548	2008-11 2004-07
1. 2. 3.	Mallory Cantler Susan Waters Mariza Martinez	.564 .548 .536 .529	2008-11 2004-07 2008-11
1. 2. 3. 4.	Mallory Cantler Susan Waters Mariza Martinez Brooke Foster	.564 .548 .536 .529	2008-11 2004-07 2008-11 2011-14
1. 2. 3. 4. 5.	Mallory Cantler Susan Waters Mariza Martinez Brooke Foster	.564 .548 .536 .529	2008-11 2004-07 2008-11 2011-14
1. 2. 3. 4. 5.	Mallory Cantler Susan Waters Mariza Martinez Brooke Foster Maddelyn Fraley	.564 .548 .536 .529	2008-11 2004-07 2008-11 2011-14
1. 2. 3. 4. 5. Total	Mallory Cantler Susan Waters Mariza Martinez Brooke Foster Maddelyn Fraley Bases	.564 .548 .536 .529 .522	2008-11 2004-07 2008-11 2011-14 2011-12
1. 2. 3. 4. 5. Total 1.	Mallory Cantler Susan Waters Mariza Martinez Brooke Foster Maddelyn Fraley Bases Susan Waters	.564 .548 .536 .529 .522 393* 360	2008-11 2004-07 2008-11 2011-14 2011-12 2004-07
1. 2. 3. 4. 5. Total 1. 2.	Mallory Cantler Susan Waters Mariza Martinez Brooke Foster Maddelyn Fraley Bases Susan Waters Brooke Foster	.564 .548 .536 .529 .522 393* 360	2008-11 2004-07 2008-11 2011-14 2011-12 2004-07 2011-14
1. 2. 3. 4. 5. Total 1. 2. 3.	Mallory Cantler Susan Waters Mariza Martinez Brooke Foster Maddelyn Fraley Bases Susan Waters Brooke Foster Mariza Martinez	.564 .548 .536 .529 .522 .522 .393* .360 .359	2008-11 2004-07 2008-11 2011-14 2011-12 2004-07 2011-14 2008-11
1. 2. 3. 4. 5. Total 1. 2. 3. 4.	Mallory Cantler Susan Waters Mariza Martinez Brooke Foster Maddelyn Fraley Bases Susan Waters Brooke Foster Mariza Martinez Mallory Cantler	.564 .548 .536 .529 .522 .522 .522 .522 .522 .522 .522	2008-11 2004-07 2008-11 2011-14 2011-12 2004-07 2011-14 2008-11 2008-11
1. 2. 3. 4. 5. Total 1. 2. 3. 4. 5. Walk	Mallory Cantler Susan Waters Mariza Martinez Brooke Foster Maddelyn Fraley Bases Susan Waters Brooke Foster Mariza Martinez Mallory Cantler Katya Muller	.564 .548 .536 .529 .522 393* 360 359 345 344	2008-11 2004-07 2008-11 2011-14 2011-12 2004-07 2011-14 2008-11 2008-11 2005-08
1. 2. 3. 4. 5. Total 1. 2. 3. 4. 5. Walk 1.	Mallory Cantler Susan Waters Mariza Martinez Brooke Foster Maddelyn Fraley Bases Susan Waters Brooke Foster Mariza Martinez Mallory Cantler Katya Muller s Lisa Johnson	.564 .548 .536 .529 .522 .522 .522 .522 .522 .522 .522	2008-11 2004-07 2008-11 2011-14 2011-12 2004-07 2011-14 2008-11 2008-11
1. 2. 3. 4. 5. Total 1. 2. 3. 4. 5. Walk	Mallory Cantler Susan Waters Mariza Martinez Brooke Foster Maddelyn Fraley Bases Susan Waters Brooke Foster Mariza Martinez Mallory Cantler Katya Muller	.564 .548 .536 .529 .522 393* 360 359 345 344	2008-11 2004-07 2008-11 2011-14 2011-12 2004-07 2011-14 2008-11 2008-11 2005-08
1. 2. 3. 4. 5. Total 1. 2. 3. 4. 5. Walk 1.	Mallory Cantler Susan Waters Mariza Martinez Brooke Foster Maddelyn Fraley Bases Susan Waters Brooke Foster Mariza Martinez Mallory Cantler Katya Muller s Lisa Johnson Lesley Hirsch Mallory Cantler	.564 .548 .529 .522 393* 360 359 345 344 104 64 61	2008-11 2004-07 2008-11 2011-14 2011-12 2004-07 2011-14 2008-11 2008-11 2005-08 2009-12
1. 2. 3. 4. 5. Total 1. 2. 3. 4. 5. Walk 1. 2.	Mallory Cantler Susan Waters Mariza Martinez Brooke Foster Maddelyn Fraley Bases Susan Waters Brooke Foster Mariza Martinez Mallory Cantler Katya Muller s Lisa Johnson Lesley Hirsch	.564 .548 .529 .522 393* 360 359 345 344 104 64	2008-11 2004-07 2008-11 2011-14 2011-12 2004-07 2011-14 2008-11 2008-11 2008-11 2005-08 2009-12 2010-13
1. 2. 3. 4. 5. Total 1. 2. 3. 4. 5. Walk 1. 2.	Mallory Cantler Susan Waters Mariza Martinez Brooke Foster Maddelyn Fraley Bases Susan Waters Brooke Foster Mariza Martinez Mallory Cantler Katya Muller s Lisa Johnson Lesley Hirsch Mallory Cantler	.564 .548 .536 .529 .522 393* 360 359 345 344 104 64 61 61*	2008-11 2004-07 2008-11 2011-14 2011-12 2004-07 2011-14 2008-11 2008-11 2005-08 2009-12 2010-13 2008-11
 1. 2. 3. 4. 5. Total 1. 2. 3. 4. 5. Walk 1. 2. 3. 5. 	Mallory Cantler Susan Waters Mariza Martinez Brooke Foster Maddelyn Fraley Bases Susan Waters Brooke Foster Mariza Martinez Mallory Cantler Katya Muller s Lisa Johnson Lesley Hirsch Mallory Cantler Susan Waters Mariza Martinez	.564 .548 .536 .529 .522 393* 360 359 345 344 104 64 61 61*	2008-11 2004-07 2008-11 2011-14 2011-12 2004-07 2011-14 2008-11 2008-11 2005-08 2009-12 2010-13 2008-11 2008-11 2008-11 2008-11
1. 2. 3. 4. 5. Total 1. 2. 3. 4. 5. Walk 1. 2. 3. 5. Stole	Mallory Cantler Susan Waters Mariza Martinez Brooke Foster Maddelyn Fraley Bases Susan Waters Brooke Foster Mariza Martinez Mallory Cantler Katya Muller s Lisa Johnson Lesley Hirsch Mallory Cantler Susan Waters Mariza Martinez Mariza Martinez	.564 .548 .529 .522 393* 360 359 345 344 104 64 61 61* 60	2008-11 2004-07 2008-11 2011-14 2011-12 2004-07 2011-14 2008-11 2008-11 2005-08 2009-12 2010-13 2008-11 2004-07 2008-11
1. 2. 3. 4. 5. Total 1. 2. 3. 4. 5. Walk 1. 2. 3. 5. Stole : 1.	Mallory Cantler Susan Waters Mariza Martinez Brooke Foster Maddelyn Fraley Bases Susan Waters Brooke Foster Mariza Martinez Mallory Cantler Katya Muller s Lisa Johnson Lesley Hirsch Mallory Cantler Susan Waters Mariza Martinez Mariza Martinez Mariza Martinez	.564 .548 .529 .522 393* 360 359 345 344 104 64 61 61* 60 41	2008-11 2004-07 2008-11 2011-14 2011-12 2004-07 2011-14 2008-11 2008-11 2009-12 2010-13 2008-11 2004-07 2008-11 2004-17
1. 2. 3. 4. 5. Total 1. 2. 3. 4. 5. Walk 1. 2. 3. 5. Stole : 1. 2.	Mallory Cantler Susan Waters Mariza Martinez Brooke Foster Maddelyn Fraley Bases Susan Waters Brooke Foster Mariza Martinez Mallory Cantler Katya Muller s Lisa Johnson Lesley Hirsch Mallory Cantler Susan Waters Mariza Martinez Mariza Martinez Mariza Martinez	.564 .548 .536 .529 .522 393* 360 359 345 344 104 64 61 61* 60 41 38	2008-11 2004-07 2008-11 2011-14 2011-12 2004-07 2011-14 2008-11 2008-11 2005-08 2009-12 2010-13 2008-11 2004-07 2008-11 2004-07 2008-11
1. 2. 3. 4. 5. Total 1. 2. 3. 4. 5. Walk 1. 2. 3. 5. Stole : 1. 2. 3. 3.	Mallory Cantler Susan Waters Mariza Martinez Brooke Foster Maddelyn Fraley Bases Susan Waters Brooke Foster Mariza Martinez Mallory Cantler Katya Muller s Lisa Johnson Lesley Hirsch Mallory Cantler Susan Waters Mariza Martinez Mariza Martinez	.564 .548 .536 .529 .522 393* 360 359 345 344 104 64 61 61* 60 41 38 33	2008-11 2004-07 2008-11 2011-14 2011-12 2004-07 2011-14 2008-11 2008-11 2005-08 2009-12 2010-13 2008-11 2004-07 2008-11 2011-14 2009-12 2008-11
1. 2. 3. 4. 5. Total 1. 2. 3. 4. 5. Walk 1. 2. 3. 5. Stole : 1. 2. 3. 4.	Mallory Cantler Susan Waters Mariza Martinez Brooke Foster Maddelyn Fraley Bases Susan Waters Brooke Foster Mariza Martinez Mallory Cantler Katya Muller s Lisa Johnson Lesley Hirsch Mallory Cantler Susan Waters Mariza Martinez Mariza Martinez Brooke Foster Megan Rupp Mariza Martinez Lesley Hirsch	.564 .548 .529 .522 393* 360 359 345 344 104 64 61 61* 60 41 38 33 27	2008-11 2004-07 2008-11 2011-14 2011-12 2004-07 2011-14 2008-11 2008-11 2008-11 2009-12 2010-13 2008-11 2004-07 2008-11 2011-14 2009-12 2008-11 2010-13
1. 2. 3. 4. 5. Total 1. 2. 3. 4. 5. Walk 1. 2. 3. 5. Stole : 1. 2. 3. 3.	Mallory Cantler Susan Waters Mariza Martinez Brooke Foster Maddelyn Fraley Bases Susan Waters Brooke Foster Mariza Martinez Mallory Cantler Katya Muller s Lisa Johnson Lesley Hirsch Mallory Cantler Susan Waters Mariza Martinez Mariza Martinez	.564 .548 .536 .529 .522 393* 360 359 345 344 104 64 61 61* 60 41 38 33	2008-11 2004-07 2008-11 2011-14 2011-12 2004-07 2011-14 2008-11 2008-11 2005-08 2009-12 2010-13 2008-11 2004-07 2008-11 2011-14 2009-12 2008-11
1. 2. 3. 4. 5. Total 1. 2. 3. 4. 5. Walk 1. 2. 3. 5. Stole: 1. 2. 3. 4. 5.	Mallory Cantler Susan Waters Mariza Martinez Brooke Foster Maddelyn Fraley Bases Susan Waters Brooke Foster Mariza Martinez Mallory Cantler Katya Muller s Lisa Johnson Lesley Hirsch Mallory Cantler Susan Waters Mariza Martinez Mariza Martinez Brooke Foster Megan Rupp Mariza Martinez Lesley Hirsch	.564 .548 .529 .522 393* 360 359 345 344 104 64 61 61* 60 41 38 33 27	2008-11 2004-07 2008-11 2011-14 2011-12 2004-07 2011-14 2008-11 2008-11 2008-11 2009-12 2010-13 2008-11 2004-07 2008-11 2011-14 2009-12 2008-11 2010-13
1. 2. 3. 4. 5. Total 1. 2. 3. 4. 5. Walk 1. 2. 3. 5. Stole: 1. 2. 3. 4. 5.	Mallory Cantler Susan Waters Mariza Martinez Brooke Foster Maddelyn Fraley Bases Susan Waters Brooke Foster Mariza Martinez Mallory Cantler Katya Muller s Lisa Johnson Lesley Hirsch Mallory Cantler Susan Waters Mariza Martinez Mariza Martinez Brooke Foster Megan Rupp Mariza Martinez Lesley Hirsch Kelei Walker	.564 .548 .529 .522 393* 360 359 345 344 104 64 61 61* 60 41 38 33 27	2008-11 2004-07 2008-11 2011-14 2011-12 2004-07 2011-14 2008-11 2008-11 2008-11 2009-12 2010-13 2008-11 2004-07 2008-11 2011-14 2009-12 2008-11 2010-13
1. 2. 3. 4. 5. Total 1. 2. 3. 4. 5. Walk 1. 2. 3. 5. Stole: 1. 2. 3. 4. 5. Stole: 5.	Mallory Cantler Susan Waters Mariza Martinez Brooke Foster Maddelyn Fraley Bases Susan Waters Brooke Foster Mariza Martinez Mallory Cantler Katya Muller s Lisa Johnson Lesley Hirsch Mallory Cantler Susan Waters Mariza Martinez Mariza Martinez n Bases Brooke Foster Megan Rupp Mariza Martinez Lesley Hirsch Kelei Walker n Base Attempts	.564 .548 .536 .529 .522 393* 360 359 345 344 104 61 61 * 60 41 38 33 27 25*	2008-11 2004-07 2008-11 2011-14 2011-12 2004-07 2011-14 2008-11 2008-11 2005-08 2009-12 2010-13 2008-11 2004-07 2008-11 2011-14 2009-12 2008-11 2010-13 2004-05
1. 2. 3. 4. 5. Total 1. 2. 3. 4. 5. Walk 1. 2. 3. 5. Stole: 1. 2. 3. 4. 5. Stole: 1. 2. 3. 4. 5.	Mallory Cantler Susan Waters Mariza Martinez Brooke Foster Maddelyn Fraley Bases Susan Waters Brooke Foster Mariza Martinez Mallory Cantler Katya Muller s Lisa Johnson Lesley Hirsch Mallory Cantler Susan Waters Mariza Martinez Mariza Martinez n Bases Brooke Foster Megan Rupp Mariza Martinez Lesley Hirsch Kelei Walker n Base Attempts Brooke Foster	.564 .548 .536 .529 .522 393* 360 359 345 344 104 61 61 * 60 41 38 33 27 25* 50 44	2008-11 2004-07 2008-11 2011-14 2011-12 2004-07 2011-14 2008-11 2008-11 2005-08 2009-12 2010-13 2008-11 2004-07 2008-11 2004-07 2008-11 2011-14 2009-12 2008-11 2010-13 2004-05

4.	Anna Barren	31	2009-11
5.	Kelei Walker	30*	2004-06
Sacr	ifice Hits		
1.	Monica Garcia	25*	2004-07
2.	Kelei Walker	24*	2004-06
	Kadie Platt	24	2006-09
4.	Sarah Jones	22	2006-09
5.	Mariza Martinez	21	2008-11

ceeded the NCAA maximum number of games played.

R	ECORDS
└→	career records



Ц	INDIVIDUA	L PITC	HING	
Earn	ed Run Average (min	. 100 IP)		
1.	Ashley Lail	2.61	2007-10	
2.	Ashley Kirk	3.04	2011-14	
3.	Brittany Simmons	3.14	2010-13	
4.	Kristina Fowler	3.54	2005-08	
5.	Katy Maxey	3.83	2004-05	
Wins	5			
1.	Ashley Kirk	61	2011-14	
2.	Kristina Fowler	48	2005-08	
3.	Brittany Simmons	35	2010-13	
	Ashley Lail	35	2007-10	
5.	Kayla Lawson	28	2007-10	
Appearances				
1.	Kristina Fowler	156	2005-08	
2.	Ashley Kirk	129	2011-14	
3.	Brittany Simmons	127	2010-13	
4.	Ashley Lail	101	2007-10	
5.	Kayla Lawson	94	2007-10	
Gam	es Started			
1.	Ashley Kirk	100	2011-14	
2.	Kristina Fowler	94	2005-08	
3.	Brittany Simmons	89	2010-13	
4.	Ashley Lail	73	2007-10	
5.	Kayla Lawson	60	2007-10	
Com	plete Games			
1.	Kristina Fowler	55	2005-08	
2.	Ashley Kirk	53	2011-14	
3.	Ashley Lail	48	2007-10	
4.	Brittany Simmons	37	2010-13	
5.	Katy Maxey	31*	2004-05	
Save	S			
1.	Brittany Simmons	6	2010-13	
2.	Kristina Fowler	3	2005-08	
	Ashley Lail	3	2007-10	
4.	Lauren Poole	2	2011-14	
	Ashley Kirk	2	2011-14	
	Kenzie Grimes	2	2014-present	
	Mandy Hacker	2	2004-05	
	Katy Maxey	2*	2004-05	
	ngs Pitched (min. 100))		
1.	Kristina Fowler	703.0	2005-08	
2.	Ashley Kirk	626.0	2011-14	
3.	Brittany Simmons	541.1	2010-13	
4.	Ashley Lail	485.0	2007-10	
5.	Katy Maxey	393.1*	2004-05	
Strik	eouts (min. 50)			
1.	Ashley Kirk	712	2011-14	
2.	Kristina Fowler	447	2005-08	
3.	Ashley Lail	290	2007-10	
5.	Brittany Simmons	270	2010-13	
4	Kavla Lawson	243	2007-10	

4.

Kayla Lawson

243

2007-10

Most	Strikeouts Per 7 Inni	ngs Pitch	ed (100 IP)
1.	Ashley Kirk	7.96	2011-14
2.	Jennifer Smith	4.75	2008-10
3.	Kayla Lawson	4.55	2007-10
4.	Kristina Fowler	4.45	2005-08
5.	Ashley Lail	4.19	2007-10
	,		
Fewe	st Walks Per 7 Inning	s Pitched	(100 IP)
1.	Katy Maxey	1.73*	2004-05
2.	Mandy Hacker	2.30*	2004-05
3.	Kristina Fowler	2.51	2005-08
4.	Brittany Simmons	2.75	2010-13
5.	Lauren Poole	3.03	2011-14
Lowe	st Opponent Batting	Average (100 IP)
1.	Ashley Kirk	.213	2011-14
2.	Ashley Lail	.243	2007-10
3.	Brittany Simmons	.269	2010-13
4.	Kayla Lawson	.275	2007-10
1.	Kristina Fowler	.275	2005-08
		.275	2003 00
L,	INDIVIDUAI	EIEI	DINC
		, L'IL'L	DING
Putou			
1.	Mallory Cantler	1309	2008-11
2.	Heather Bostic	1228*	2004-08
3.	Dani Hoff	786	2012-present
4.	Caitlin Grimes	639	2009-12
5.	Courtney Bradshaw	592	2008-11
Assist			
1.	Katya Muller	472	2005-08
1. 2.	Katya Muller Susan Waters	466*	2004-07
1. 2. 3.	Katya Muller Susan Waters Brooke Foster	466* 363	2004-07 2011-14
1. 2. 3. 4.	Katya Muller Susan Waters Brooke Foster Sarah Jones	466* 363 343	2004-07 2011-14 2006-09
1. 2. 3.	Katya Muller Susan Waters Brooke Foster	466* 363	2004-07 2011-14
1. 2. 3. 4.	Katya Muller Susan Waters Brooke Foster Sarah Jones Rebecca Waters	466* 363 343	2004-07 2011-14 2006-09
1. 2. 3. 4. 5.	Katya Muller Susan Waters Brooke Foster Sarah Jones Rebecca Waters	466* 363 343	2004-07 2011-14 2006-09
1. 2. 3. 4. 5. Chan	Katya Muller Susan Waters Brooke Foster Sarah Jones Rebecca Waters ces	466* 363 343 315	2004-07 2011-14 2006-09 2007-10
1. 2. 3. 4. 5. Chan 1.	Katya Muller Susan Waters Brooke Foster Sarah Jones Rebecca Waters ces Mallory Cantler	466* 363 343 315 1383	2004-07 2011-14 2006-09 2007-10 2008-11
 1. 2. 3. 4. 5. Chan 1. 2. 	Katya Muller Susan Waters Brooke Foster Sarah Jones Rebecca Waters ces Mallory Cantler Heather Bostic	466* 363 343 315 1383 1308*	2004-07 2011-14 2006-09 2007-10 2008-11 2004-08
1. 2. 3. 4. 5. Chan 1. 2. 3.	Katya Muller Susan Waters Brooke Foster Sarah Jones Rebecca Waters ces Mallory Cantler Heather Bostic Katya Muller	466* 363 343 315 1383 1308* 906	2004-07 2011-14 2006-09 2007-10 2008-11 2008-11 2004-08 2005-08
 1. 2. 3. 4. 5. Chan 1. 2. 3. 4. 5. 	Katya Muller Susan Waters Brooke Foster Sarah Jones Rebecca Waters ces Mallory Cantler Heather Bostic Katya Muller Dani Hoff Lisa Johnson	466* 363 343 315 1383 1308* 906 834 805	2004-07 2011-14 2006-09 2007-10 2008-11 2004-08 2005-08 2012-present 2009-12
 1. 2. 3. 4. 5. Chan 1. 2. 3. 4. 5. Throw 	Katya Muller Susan Waters Brooke Foster Sarah Jones Rebecca Waters Ces Mallory Cantler Heather Bostic Katya Muller Dani Hoff Lisa Johnson vn Out Stealing (Cate	466* 363 343 315 1383 1308* 906 834 805	2004-07 2011-14 2006-09 2007-10 2008-11 2004-08 2005-08 2012-present 2009-12 y)
1. 2. 3. 4. 5. Chan 1. 2. 3. 4. 5. Throv 1.	Katya Muller Susan Waters Brooke Foster Sarah Jones Rebecca Waters ces Mallory Cantler Heather Bostic Katya Muller Dani Hoff Lisa Johnson vn Out Stealing (Cato Christen Jonse	466* 363 343 315 1383 1308* 906 834 805 chers Onl 42	2004-07 2011-14 2006-09 2007-10 2008-11 2004-08 2005-08 2012-present 2009-12 y) 2004-07
1. 2. 3. 4. 5. Chan 1. 2. 3. 4. 5. Throv 1. 2.	Katya Muller Susan Waters Brooke Foster Sarah Jones Rebecca Waters ces Mallory Cantler Heather Bostic Katya Muller Dani Hoff Lisa Johnson vn Out Stealing (Cate Christen Jonse Bryana Wade	466* 363 343 315 1383 1308* 906 834 805 chers Onl 42 33	2004-07 2011-14 2006-09 2007-10 2008-11 2004-08 2005-08 2012-present 2009-12 y) 2004-07 2013-present
1. 2. 3. 4. 5. Chan 1. 2. 3. 4. 5. Throv 1. 2. 3.	Katya Muller Susan Waters Brooke Foster Sarah Jones Rebecca Waters ces Mallory Cantler Heather Bostic Katya Muller Dani Hoff Lisa Johnson vn Out Stealing (Cato Christen Jonse Bryana Wade Caitlin Grimes	466* 363 343 315 1383 1308* 906 834 805 :hers Onl 42 33 29	2004-07 2011-14 2006-09 2007-10 2008-11 2004-08 2005-08 2012-present 2009-12 y) 2004-07 2013-present 2009-12
1. 2. 3. 4. 5. Chan 1. 2. 3. 4. 5. Throv 1. 2. 3. 4.	Katya Muller Susan Waters Brooke Foster Sarah Jones Rebecca Waters ces Mallory Cantler Heather Bostic Katya Muller Dani Hoff Lisa Johnson vn Out Stealing (Cato Christen Jonse Bryana Wade Caitlin Grimes Danielle Rupp	466* 363 343 315 1383 1308* 906 834 805 834 805 Chers Onl 42 33 29 23	2004-07 2011-14 2006-09 2007-10 2008-11 2004-08 2005-08 2012-present 2009-12 2004-07 2013-present 2009-12 2009-12 2004-07
1. 2. 3. 4. 5. Chan 1. 2. 3. 4. 5. Throv 1. 2. 3.	Katya Muller Susan Waters Brooke Foster Sarah Jones Rebecca Waters ces Mallory Cantler Heather Bostic Katya Muller Dani Hoff Lisa Johnson vn Out Stealing (Cato Christen Jonse Bryana Wade Caitlin Grimes	466* 363 343 315 1383 1308* 906 834 805 :hers Onl 42 33 29	2004-07 2011-14 2006-09 2007-10 2008-11 2004-08 2005-08 2012-present 2009-12 y) 2004-07 2013-present 2009-12
1. 2. 3. 4. 5. Chan 1. 2. 3. 4. 5. Throv 1. 2. 3. 4. 5.	Katya Muller Susan Waters Brooke Foster Sarah Jones Rebecca Waters ces Mallory Cantler Heather Bostic Katya Muller Dani Hoff Lisa Johnson vn Out Stealing (Cato Christen Jonse Bryana Wade Caitlin Grimes Danielle Rupp	466* 363 343 315 1383 1308* 906 834 805 834 805 Chers Onl 42 33 29 23 20	2004-07 2011-14 2006-09 2007-10 2008-11 2004-08 2005-08 2012-present 2009-12 2004-07 2013-present 2009-12 2004-07 2004-07 2008-11
1. 2. 3. 4. 5. Chan 1. 2. 3. 4. 5. Throv 1. 2. 3. 4. 5.	Katya Muller Susan Waters Brooke Foster Sarah Jones Rebecca Waters ces Mallory Cantler Heather Bostic Katya Muller Dani Hoff Lisa Johnson vn Out Stealing (Cato Christen Jonse Bryana Wade Caitlin Grimes Danielle Rupp Courtney Bradshaw	466* 363 343 315 1383 1308* 906 834 805 834 805 Chers Onl 42 33 29 23 20	2004-07 2011-14 2006-09 2007-10 2008-11 2004-08 2005-08 2012-present 2009-12 2004-07 2013-present 2009-12 2004-07 2004-07 2008-11
 1. 2. 3. 4. 5. Chan 1. 2. 3. 4. 5. Throw 1. 2. 3. 4. 5. High 	Katya Muller Susan Waters Brooke Foster Sarah Jones Rebecca Waters ces Mallory Cantler Heather Bostic Katya Muller Dani Hoff Lisa Johnson vn Out Stealing (Cato Christen Jonse Bryana Wade Caitlin Grimes Danielle Rupp Courtney Bradshaw est Fielding Percentag	466* 363 343 315 1383 1308* 906 834 805 ethers Onl 42 33 29 23 20 ge (min. 1	2004-07 2011-14 2006-09 2007-10 2008-11 2004-08 2005-08 2012-present 2009-12 2004-07 2013-present 2009-12 2004-07 2013-present 2009-12 2004-07 2013-present 2009-12 2004-07 2008-11
1. 2. 3. 4. 5. Chan 1. 2. 3. 4. 5. Throv 1. 2. 3. 4. 5. High (1.	Katya Muller Susan Waters Brooke Foster Sarah Jones Rebecca Waters ces Mallory Cantler Heather Bostic Katya Muller Dani Hoff Lisa Johnson vn Out Stealing (Cate Christen Jonse Bryana Wade Caitlin Grimes Danielle Rupp Courtney Bradshaw est Fielding Percentag Maddelyn Fraley	466* 363 343 315 1383 1308* 906 834 805 chers Onl 42 33 29 23 20 ge (min. 1 .995	2004-07 2011-14 2006-09 2007-10 2008-11 2004-08 2005-08 2012-present 2009-12 2004-07 2013-present 2009-12 2004-07 2013-12 2004-07 2008-11
 1. 2. 3. 4. 5. Chan 1. 2. 3. 4. 5. Throw 1. 2. 3. 4. 5. Highe 1. 2. 	Katya Muller Susan Waters Brooke Foster Sarah Jones Rebecca Waters ces Mallory Cantler Heather Bostic Katya Muller Dani Hoff Lisa Johnson vn Out Stealing (Cato Christen Jonse Bryana Wade Caitlin Grimes Danielle Rupp Courtney Bradshaw est Fielding Percentag Maddelyn Fraley Bryana Wade	466* 363 343 315 1383 1308* 906 834 805 chers Onl 42 33 29 23 20 ge (min. 1 .995 .994	2004-07 2011-14 2006-09 2007-10 2008-11 2004-08 2005-08 2012-present 2009-12 2004-07 2013-present 2009-12 2004-07 2008-11 00 chances) 2011-12 2013-present
1. 2. 3. 4. 5. Chan 1. 2. 3. 4. 5. Throw 1. 2. 3. 4. 5. High 1. 2. 3. 3. 4. 5.	Katya Muller Susan Waters Brooke Foster Sarah Jones Rebecca Waters Ces Mallory Cantler Heather Bostic Katya Muller Dani Hoff Lisa Johnson Vn Out Stealing (Cate Christen Jonse Bryana Wade Caitlin Grimes Danielle Rupp Courtney Bradshaw est Fielding Percentag Maddelyn Fraley Bryana Wade Mallory Cantler	466* 363 343 315 1383 1308* 906 834 805 chers Onl 42 33 29 23 20 ce (min. 1 .995 .994 .993	2004-07 2011-14 2006-09 2007-10 2008-11 2004-08 2005-08 2012-present 2009-12 2004-07 2013-present 2004-07 2008-11 00 chances) 2011-12 2013-present 2001-12 2013-present 2001-12
1. 2. 3. 4. 5. Chan 1. 2. 3. 4. 5. Throw 1. 2. 3. 4. 5. High 1. 2. 3. 4. 5. 4. 5.	Katya Muller Susan Waters Brooke Foster Sarah Jones Rebecca Waters Ces Mallory Cantler Heather Bostic Katya Muller Dani Hoff Lisa Johnson Vn Out Stealing (Cate Christen Jonse Bryana Wade Caitlin Grimes Danielle Rupp Courtney Bradshaw est Fielding Percentag Maddelyn Fraley Bryana Wade Mallory Cantler Taylor Schoblocher	466* 363 343 315 1383 1308* 906 834 805 chers Onl 42 33 29 23 20 ge (min. 1 .995 .994 .993 .991	2004-07 2011-14 2006-09 2007-10 2008-11 2004-08 2005-08 2012-present 2009-12 2004-07 2013-present 2004-07 2008-11 00 chances) 2011-12 2013-present 2008-11 2013-present

 * - Includes the 2004 season when North Texas exceeded the NCAA maximum number of games played.

45

→ TEAM BESTS

RECORDS → team bests

Wins	
1.	2014
2.	201329
	2010
Datti	ng Average
Баци 1.	2014
2.	2008
3.	2010
At-Ba	ıts
1.	20041,956*
2.	20081,623
3.	20061,562
Runs	
1.	2014
2.	2012
3.	2008
Base	Hits
1.	2008
2.	2004
3.	2012
Doub	les
1.	2008
2.	200471*
3.	2006
Triple	
1.	2006
2.	201413
	2005
	e Runs
1.	2010
2.	2009
3.	2012
RBI	
1.	2014
2.	2012
3.	2008
Stole	1 Bases
1.	200472*
2.	2013
3.	2014
	2013 Percentage
1. 2.	2013
2. 3.	2012
э.	2011
Total	Bases
1.	2008
2.	2006

3.	2012
	ase Percentage
1.	2014
2.	2012
3.	2010
Slugg	ing Percentage
1.	2010
2.	2014
3.	2009
Walks	
1.	2012
2.	2014
3.	2013
	s (fewest)
1.	2013
2.	2014
3.	2005
Fieldi	ng Percentage
1.	2013
2.	2014
3.	2005
Doub	le Plays
1.	2007
2.	200427*
3.	2006
Lowes	st Earned Run Average
1.	2010
2.	2012
3.	2009
Lowes	st Opponent Batting Average
1.	2010
2.	2012
3.	2014
Earway	t Runs Allowed
1.	2010
1. 2.	2010
2. 3.	2003
Shuto	
1.	2014
1.	2010
	2009
Strike	
1.	2012
2.	2014
3.	2013
	ludes the 2004 season when North Texas exceeded CAA maximum number of games played.



2015 North Texas Softball Schedule

NORTH TEXAS	TOURNAMENT		
2/6	Seton Hall	Denton, TX	12:00 pm
2/6	Texas Southern	Denton, TX	4:30 pm
2/7	Boise State	Denton, TX	2:30 pm
2/7	Seton Hall	Denton, TX	4:30 pm
2/8	Boise State	Denton, TX	11:30 am
LITTLEWOOD	CLASSIC @ Arizona State		
2/13	Illinois State	Tempe, AZ	4:45 pm
2/13	Arizona State	Tempe, AZ	7:00 pm
2/14	Washington	Tempe, AZ	10:00 am
2/14	Boston University	Tempe, AZ	2:30 pm
2/15	Washington	Tempe, AZ	12:00 pm
BAYLOR INVITA	TIONAL TOURNAMENT		
2/20	Abilene Christian	Waco, TX	9:30 am
2/20	Baylor	Waco, TX	4:15 pm
2/21	Oregon	Waco, TX	9:30 am
2/21	Tulsa	Waco, TX	11:45 am
2/22	Abilene Christian	Waco, TX	10:00 am
TULSA SOFTBA			
2/27	Northern Iowa	Tulsa, OK	10:00 am
2/27	Creighton	Tulsa, OK	12:15 pm
2/28	Nebraska	Tulsa, OK	10:00 am
2/28	Northern Iowa	Tulsa, OK	4:45 pm
3/1	Tulsa	Tulsa, OK	1:00 pm
3/4	Stephen F. Austin	Nacogdoches, TX	3:00 pm
		-	-
3/7 3/8	UAB* (DH) UAB*	Birmingham, AL Birmingham, AL	1:00 pm
3/0 3/11	Houston (DH)	Denton, TX	12:00 pm 4:00 pm
		·	•
3/14	Southern Miss* (DH)	Denton, TX	1:00 pm
3/15	Southern Miss*	Denton, TX	12:00 pm
3/15 3/17	Southern Miss* Tulsa	Denton, TX Denton, TX	
	Tulsa	·	12:00 pm 2:00 pm
3/17		Denton, TX	12:00 pm
3/17 3/21	Tulsa FIU* (DH)	Denton, TX Miami, FL	12:00 pm 2:00 pm 12:00 pm
3/17 3/21 3/22 3/25 3/28	Tulsa FIU* (DH) FIU* Baylor WKU* (DH)	Denton, TX Miami, FL Miami, FL Denton, TX Denton, TX	12:00 pm 2:00 pm 12:00 pm 11:00 am 6:00 pm 1:00 pm
3/17 3/21 3/22 3/25 3/28 3/29	Tulsa FIU* (DH) FIU* Baylor WKU* (DH) WKU*	Denton, TX Miami, FL Miami, FL Denton, TX	12:00 pm 2:00 pm 12:00 pm 11:00 am 6:00 pm
3/17 3/21 3/22 3/25 3/28 3/29 4/1	Tulsa FIU* (DH) FIU* Baylor WKU* (DH)	Denton, TX Miami, FL Miami, FL Denton, TX Denton, TX	12:00 pm 2:00 pm 12:00 pm 11:00 am 6:00 pm 1:00 pm
3/17 3/21 3/22 3/25 3/28 3/29 4/1 4/3	Tulsa FIU* (DH) FIU* Baylor WKU* (DH) WKU* UTA Marshall* (DH)	Denton, TX Miami, FL Miami, FL Denton, TX Denton, TX Denton, TX Arlington, TX Huntington, WV	12:00 pm 2:00 pm 12:00 pm 11:00 am 6:00 pm 11:00 am 6:00 pm 12:00 pm
3/17 3/21 3/22 3/25 3/28 3/29 4/1	Tulsa FIU* (DH) FIU* Baylor WKU* (DH) WKU* UTA	Denton, TX Miami, FL Miami, FL Denton, TX Denton, TX Denton, TX Arlington, TX	12:00 pm 2:00 pm 12:00 pm 11:00 am 6:00 pm 11:00 am 6:00 pm
3/17 3/21 3/22 3/25 3/28 3/29 4/1 4/3	Tulsa FIU* (DH) FIU* Baylor WKU* (DH) WKU* UTA Marshall* (DH) Marshall* Texas A&M	Denton, TX Miami, FL Miami, FL Denton, TX Denton, TX Denton, TX Arlington, TX Huntington, WV	12:00 pm 2:00 pm 12:00 pm 11:00 am 6:00 pm 11:00 am 6:00 pm 12:00 pm
3/17 3/21 3/22 3/25 3/28 3/29 4/1 4/3 4/4 4/8 4/1	Tulsa FIU* (DH) FIU* Baylor WKU* (DH) WKU* UTA Marshall* (DH) Marshall* Texas A&M UTSA* (DH)	Denton, TX Miami, FL Miami, FL Denton, TX Denton, TX Denton, TX Arlington, TX Huntington, WV Huntington, WV College Station, TX Denton, TX	12:00 pm 2:00 pm 12:00 pm 11:00 am 6:00 pm 11:00 am 12:00 pm 12:00 pm 12:00 pm 12:00 pm 11:00 am 6:30 pm 1:00 pm
3/17 3/21 3/22 3/25 3/28 3/29 4/1 4/3 4/4 4/8 4/11 4/12	Tulsa FIU* (DH) FIU* Baylor WKU* (DH) WKU* UTA Marshall* (DH) Marshall* Texas A&M UTSA* (DH) UTSA* (DH)	Denton, TX Miami, FL Miami, FL Denton, TX Denton, TX Denton, TX Arlington, TX Huntington, WV Huntington, WV College Station, TX Denton, TX Denton, TX	12:00 pm 2:00 pm 12:00 pm 11:00 am 6:00 pm 11:00 am 6:00 pm 12:00 pm 12:00 pm 12:00 pm 12:00 pm 12:00 pm 12:00 pm 12:00 pm 12:00 pm
3/17 3/21 3/22 3/25 3/28 3/29 4/1 4/3 4/4 4/8 4/11 4/12 4/14	Tulsa FIU* (DH) FIU* Baylor WKU* (DH) WKU* UTA Marshall* (DH) Marshall* Texas A&M UTSA* (DH) UTSA*	Denton, TX Miami, FL Miami, FL Denton, TX Denton, TX Denton, TX Arlington, TX Huntington, WV Huntington, WV College Station, TX Denton, TX Denton, TX	12:00 pm 2:00 pm 12:00 pm 11:00 am 6:00 pm 11:00 am 12:00 pm 12:00 pm 12:00 pm 12:00 pm 12:00 pm 12:00 pm 1:00 pm 6:30 pm 1:00 pm 1:00 pm
3/17 3/21 3/22 3/25 3/28 3/29 4/1 4/3 4/4 4/8 4/11 4/12 4/14 4/22	Tulsa FIU* (DH) FIU* Baylor WKU* (DH) WKU* UTA Marshall* (DH) Marshall* Texas A&M UTSA* (DH) UTSA* Oklahoma Stephen F. Austin	Denton, TX Miami, FL Miami, FL Denton, TX Denton, TX Denton, TX Arlington, TX Huntington, WV Huntington, WV College Station, TX Denton, TX Denton, TX Denton, TX	12:00 pm 2:00 pm 12:00 pm 11:00 am 6:00 pm 11:00 am 6:00 pm 12:00 pm 12:00 pm 12:00 pm 12:00 pm 12:00 pm 6:30 pm 6:00 pm 6:00 pm 6:00 pm
3/17 3/21 3/22 3/25 3/28 3/29 4/1 4/3 4/4 4/8 4/11 4/12 4/14	Tulsa FIU* (DH) FIU* Baylor WKU* (DH) WKU* UTA Marshall* (DH) Marshall* Texas A&M UTSA* (DH) UTSA*	Denton, TX Miami, FL Miami, FL Denton, TX Denton, TX Denton, TX Arlington, TX Huntington, WV Huntington, WV College Station, TX Denton, TX Denton, TX Denton, TX Denton, TX Ruston, LA	12:00 pm 2:00 pm 12:00 pm 11:00 am 6:00 pm 11:00 am 6:00 pm 12:00 pm 12:00 pm 12:00 pm 12:00 pm 6:30 pm 1:00 pm 6:00 pm 6:00 pm 1:00 pm
3/17 3/21 3/22 3/25 3/28 3/29 4/1 4/3 4/4 4/8 4/11 4/12 4/14 4/22 4/25	Tulsa FIU* (DH) FIU* Baylor WKU* (DH) WKU* UTA Marshall* (DH) Marshall* Texas A&M UTSA* (DH) UTSA* Oklahoma Stephen F. Austin Louisiana Tech* (DH)	Denton, TX Miami, FL Miami, FL Denton, TX Denton, TX Denton, TX Arlington, TX Huntington, WV Huntington, WV College Station, TX Denton, TX Denton, TX Denton, TX	12:00 pm 2:00 pm 12:00 pm 11:00 am 6:00 pm 11:00 am 6:00 pm 12:00 pm 12:00 pm 12:00 pm 12:00 pm 12:00 pm 6:30 pm 6:00 pm 6:00 pm 6:00 pm
3/17 3/21 3/22 3/25 3/28 3/29 4/1 4/3 4/4 4/3 4/4 4/8 4/11 4/12 4/14 4/22 4/14 4/22 4/25 4/29	TulsaFIU* (DH)FIU*BaylorWKU* (DH)WKU*UTAMarshall* (DH)Marshall*Texas A&MUTSA* (DH)UTSA*OklahomaStephen F. AustinLouisiana Tech* (DH)Louisiana Tech *Oklahoma State	Denton, TX Miami, FL Miami, FL Denton, TX Denton, TX Denton, TX Arlington, TX Huntington, WV Huntington, WV College Station, TX Denton, TX Denton, TX Denton, TX Denton, TX Stillwater, OK	12:00 pm 2:00 pm 12:00 pm 11:00 am 6:00 pm 1:00 pm 11:00 am 6:00 pm 12:00 pm 12:00 pm 1:00 pm 1:00 pm 6:00 pm 1:00 pm 1:00 pm 1:00 pm 1:00 pm 1:00 pm 1:00 pm 1:00 pm 1:00 pm
3/17 3/21 3/22 3/25 3/28 3/29 4/1 4/3 4/4 4/8 4/11 4/12 4/14 4/22 4/25 4/26	Tulsa FIU* (DH) FIU* Baylor WKU* (DH) WKU* UTA Marshall* (DH) Marshall* Texas A&M UTSA* (DH) UTSA* Oklahoma Stephen F. Austin Louisiana Tech* (DH) Louisiana Tech * (DH)	Denton, TX Miami, FL Miami, FL Denton, TX Denton, TX Denton, TX Arlington, TX Huntington, WV Huntington, WV College Station, TX Denton, TX Denton, TX Denton, TX Ruston, LA Ruston, LA	12:00 pm 2:00 pm 12:00 pm 11:00 am 6:00 pm 1:00 am 1:00 pm 12:00 pm 12:00 pm 1:00 pm 1:00 pm 1:00 pm 1:00 pm 1:00 pm 1:00 pm 1:00 pm 1:00 pm