

# 2013 NORTH TEXAS SOFTBALL

# FACT AND RECORDS BOOK





# 2013 NORTH TEXAS SOFTBALL

# FACT AND RECORDS BOOK



# North Texas Athletics Department

1301 S. Bonnie Brae Denton, TX 76207 Office: (940) 565-2662

Shipping Address - Use this for overnight - FED EX / UPS 1251 South Bonnie Brae Shipping Dock Denton, TX 76207

> Mailing Address - US Postal Service ONLY 1155 Union Circle #311397 Denton, TX 76203

> > www.meangreensports.com

# **Credits:** the North Texas Media Relations Department **Photography:** Rick Yeatts

### **Mean Green Mission Statement**

\* To Promote and monitor the educational achievement and personal growth of student-athletes, emphasizing that their educational growth and development is the primary purpose of intercollegiate athletics

\* To conduct an athletics program that protects and enhances the physical and educational welfare of student-athletes

\* To provide fair and equitable opportunity for all student-athletes and staff participating in intercollegiate sport activities, regardless of gender or ethnicity

\* To promote the principles of good sportsmanship and honesty in compliance with the University of North Texas, state, NCAA and conference regulations

\* To conduct a competitive athletics program that promotes faculty, staff, student and community affiliation with the University of North Texas

\* To serve the community through public service and outreach activities which positively reflect on the University of North Texas and promote good will in the community.

TABLE OF CONTENTS



# 2 **PROFILES**

Following The Mean Green	. 2
Head Coach	. 3
Assistant Coaches	. 5
2013 Roster	. 6
Player Profiles	. 7
Newcomer Profiles	18

# 21 2012 IN REVIEW

2012 Statistics
2012 Results
Game Bests

# 24 RECORDS

History
All-Time Results
Year-By-Year Statistics
All-Time Awards 31
NCAA Statistical Leaders
All-Time Letterwinners
All-Time Series
Annual Statistical Leaders
Single-Game Individual Records
Single-Game Team Records
Season Records 40
Career Records 42
Team Bests 44

# North Texas Softball Quick Facts

### Founded: 1890

Location: Denton, Texas Enrollment: 35, 754 President: V. Lane Rawlings Nickname: Mean Green Colors: Green and White Conference: Sun Belt Athletic Director: Rick Villarreal

### Softball Staff

Head Coach: TJ Hubbard (Oklahoma Wesleyan '02) Year at North Texas: Fifth Record at North Texas: 132-137-1 (five seasons) Overall Record: 132-137-1 (five seasons) Assistant Coach: Erin Glasco Year at North Texas: First Assistant Coach: Rone Robinson Year at North Texas: First Softball Office Phone Number: 940.369.7958

## **Facility Information**

Home Field: Lovelace Stadium Capacity: 300 Pressbox Phone: 940.369.7777 Field Dimensions: 200 ft. from home plate on the foul lines and 220 ft. in center field Outfield Fence Height: 6 ft Record at Lovelace Stadium: 67-57 (five years)

## Softball History

First Era of Softball: 1985-88 Record: 37-136 First Year in New Era: 2004 Record in New Era: 113-306-1 All-Time Record: 250-442-1

## 2013 Preview

2012 Record: 28-26-1 2011 Sun Belt Record: 13-10 (fourth place in regular season) Conference Tournament Finish: Tied for third Letterwinners Returning/Lost: 11/7 Starters Returning/Lost: 5/5 Pitchers Returning/Lost: 4/0 Newcomers: 8

## **Media Relations Office**

SID: Amy Ruggini Office phone: 940.369.7980 Cell phone: 908.938.0810 Email: amy.ruggini@unt.edu Web Site: www.meangreensports.com Mailing Address: North Texas Athletic Department 1155 Union Circle #311397 Denton, TX 76203 Delivery Address: 1251 South Bonnie Brae Shipping Dock - Denton, TX 76207



**PROFILES** → covering the Mean Green

The North Texas Athletic Media Relations Department welcomes your interest in Mean Green athletics. We will make every effort to aid your press coverage of our programs. For information on softball student-athletes or coaches, to set up interviews or photo shoots, please contact Amy Ruggini at 940.369.7980.

#### **Media Credentials**

All requests for media credentials must be requested from Amy Ruggini at 940.369.7980 at least 24 hours before a game.

#### Interviews

All athlete and coach interviews must be coordinated with the media relations department. We ask that all interview requests be made at least 24 hours in advance. No interviews are conducted on game days. Players' cell phone numbers will not be given out. Generally, players and coaches are available for interviews after practice at Lovelace Stadium.

#### Photographers

Credentials will only be issued to accredited photographers and should be requested in the same manner as regular media passes. Please make sure you read the guidelines about shooting a softball game at Lovelace Stadium, which are located in the softball pressbox.

Wireless: Wireless internet is available in the North Texas press area for all members of the working media.

Statistics: Complete box scores will be available to the media following each game. Complete media packets, including game programs, game notes and updated releases will be available prior to each game.

#### Mean Green on the Web

Statistics and news releases on North Texas softball and all 16 Mean Green athletic programs are available 24 hours a day, seven days a week at www.MeanGreenSports. com, the official website of North Texas Athletics.

#### Live Stats

Live stats will be available for every home game. Visit meangreensports.com to access the live stats page.

	<b>- -</b>			•
Opponent	SID Contact	Phone	Website	E-mail Address
Memphis	Brandon Kolditz	901.678.2444	www.GoTigersGo.com	b.barington@memphis.edu
Texas	Sarah Fetters	512.232.1539	www.TexasSports.com	sarah.fetters@athletics.utexas.edu
Texas A&M-Corpus Christi	Amber Sleek	361.825.2831	www.goislanders.com	amber.sleek@tamucc.edu
Oklahoma State	Mike Noteware	405.744.7756	www.okstate.com	mike.noteware@okstate.edu
Nebraska-Omaha	Nate Pohlen	402.554.2140	www.omavs.com	npohlen@unomaha.edu
Iowa	James Allan	319.335.9411	www.hawkeyesports.com	james-allan@hawkeyesports.com
Dayton	Ross Bagienski	937.229.4431	www.daytonflyers.com	rbagienski1@udayton.edu
UTSA	Jordan Korphage	210.458.4930	www.goustsa.com	jordan.korphage@utsa.edu
Texas State	Denise Thompson	512.245.2988	www.txstatebobcats.com	dt24@txstate.edu
Texas Tech	Matt Dowdy	806.742.2770	www.texastech.com	matthew.dowdy@ttu.edu
Baylor	Kyle Cornish	254.710.3065	www.baylorbears.com	kyle_cornish@baylor.edu
UTA	Melissa Cebold	817.272.7168	www.utamavs.com	mcebold@uta.edu
Purdue	Wendy Mayer	765.494.3919	www.purduesports.com	wbroker@purdue.edu
Oklahoma	Karl Anderson	405.325.8571	www.SoonerSports.com	karl.anderson@ou.edu
FIU	Paul Dodson	305.348.3164	www.fiusports.com	pdodson@fiu.edu
Louisiana-Lafayette	Brian McCann	337.482.6331	www.ragincajuns.com	bjm5269@louisiana.edu
Middle Tennessee	Andrew Sogn	615.898.2378	www.goblueraiders.com	sogn@goblueraiders.com
WKU	Whitney Tarpy	270.745.4363	www.wkusports.com	whitney.tarpy@wku.edu
Florida Atlantic	Justin Johnson	561.297.3513	www.fausports.com	jjohn218@fau.edu
ULM	Tom Ritter	318.342.5461	www.ulmathletics.com	rittertf@warhawks.ulm.edu
South Alabama	Zac Kennedy	251.414.8022	www.usajaguars.com	zkennedy@usouthal.edu
Troy	Tyler Pigg	334.607-5665	www.troytrojans.com	tpigg65179@troy.edu
Stephen F. Austin	Kenny Bybee	936.468.5800	www.sfajacks.com	bybeeka@sfasu.edu

# **Opponent Media Relations Directory**







# T.J. Hubbard

# Head Coach

#### Sixth Year 🕨 Oklahoma Wesleyan

T.J. Hubbard enters his sixth season as head coach of the

North Texas softball team after serving as an assistant coach for the Mean Green from 2003-07.

In each of his five years at the helm, Hubbard has led the Mean Green to greater success and 2012 was no different.

The 2012 team won eight of its last 10 games to secure the program's second winning season at 28-26-1. Faced with one of its toughest schedules, North Texas struggled against the nationally-ranked teams but won the majority of its games at home and set a program best in conference play.

North Texas entered the conference tournament in Boca Raton, Florida on a six-game winning streak as the No. 4 seed. After dropping the opening game against WKU, North Texas responded with two wins and lost in the semi-finals to top-seeded Louisiana-Lafayette. The third-place finish tied a program best.

The 28 wins were the second-most victories compiled in a single-season in school history and the 26 losses the second fewest. Only the 2010 team accomplished more than the 2012 squad. In conference play, North Texas set a program record with 13 wins.

The Mean Green continued its great play at home at Lovelace Stadium in 2012. North Texas posted a 15-5-1 record in Denton and a 14-4-1 mark at Lovelace Stadium. The five losses are the fewest at home in program history and the 14-4-1 is the best winning percentage at its home stadium.

In 2011, North Texas set a school record for home wins with 17 and won the Courtyard Classic at Lovelace Stadium. The Mean Green also defeated three nationally-ranked teams (Baylor, Missouri and Louisiana-Lafayette) at home.

Since the Mean Green started playing at Lovelace Stadium in 2007, North Texas has posted an 81-61 record at home.

Hubbard picked up his 100th career win in 2011, becoming the first softball coach at North Texas to accomplish that feat.

One of Hubbard's first recruiting classes as head coach finished their collegiate careers in 2011 and left their mark as one of the most impressive classes in school history. Mallory Cantler set the career doubles and multiplehit records in 2011. She left North Texas holding five career batting records and four batting season records. Cantler is listed in the top 3 of 11 career records. Mariza Martinez set the career runs record in 2011. She left North Texas holding two career batting records. Martinez is listed in the top 3 of 14 career records.

Under Hubbard's tutelage as both a head and assistant coach, 13 North Texas players have been named allconference, seven have been selected to the Sun Belt All-Tournament Team and 15 players were named conference player of the week in the last nine years.

Cantler became the first North Texas softball player to be named to the all-conference team all four years. She was a three-time first-team performer and was named to the second team in 2011.

For the first time, the Mean Green had three players named to the All-Sun Belt team in 2010. Cantler was named to the first team, while Martinez was named to the second team a second straight time. Ashley Lail became the first North Texas pitcher to receive allconference honors after being named to the second team.

The 2010 season was one of the best in school history.

North Texas recorded many firsts in 2010: its first winning season (29-20), the most wins in school history (29), a school-record 52 home runs. The Mean Green also picked up big wins against nationallyranked opponents: No. 15 Texas and No. 24 Baylor. North Texas posted its highest finish in the Sun Belt (third) and tied its best finish in the conference tournament (2-2, third).

Under Hubbard, North Texas has continued its emphasis on offensive production and stellar defense. North Texas has hit 42 or more home runs in six of the nine years of the program. The Mean Green set a team record in 2010 with 52 total home runs.

In 2009, North Texas became the fastest team to reach the 20-win mark, posted the second-most wins and the best winning percentage in school history.

The Mean Green has also become a force on the base paths. In 2009, NT stole the second-most bases in school history with 56. Mariza Martinez and Megan Rupp stole the second-most bases in individual school history with 16. Martinez left the program as the school's all-time stolen base leader.

## The Hubbard File

#### Age: 33

Hometown: Bartlesville, Oklahoma High School: Dewey H.S. Alma Mater Oklahoma Wesleyan University BS in exercise science and sports management

#### **Coaching Career**

Overall Record: 132-137-1 (Five Years) Record At North Texas: 132-137-1 (Five Years)

#### Coaching Experience

2007-present: University of North Texas, Head Coach 2003-07: University of North Texas, Assistant Coach 2002-03: Seminole State College, Assistant Coach

#### Collegiate Experience

**1999-2002**: Oklahoma Wesleyan Three-year letterwinner

Also in 2009, Martinez became the first North Texas player to be named to the Louisville Slugger/NFCA All-Central Region First Team.

In his first season at the helm of North Texas in 2008, Hubbard led the Mean Green to a then school-record 27 wins and its best finish at the Sun Belt Conference Tournament.

Susan Waters was one of the Mean Green's most decorated players. As a senior in 2007, she was one of the nation's home run leaders, finishing 14th in home runs per game (.30). Her 17 home runs was one shy of tying her single-season school record. The twotime first-team All-Sun Belt honoree left the program holding 13 single-season and 15 career records, including the career home run record.

Katya Muller was a two-time first-team All-Sun Belt honoree at shortstop. She left North Texas in 2008 as the program's leading hit leader.

Hubbard has been a part of Mean Green softball from the very beginning. Hired as an assistant coach in August of 2003, Hubbard helped field the very first North Texas team in 2004.

As an assistant, Hubbard worked primarily with the hitters and the infield. In 2007, the Mean Green was ranked No. 1 in the NCAA in double plays per game (0.60). NT finished tied for first nationally in total double plays with a school-record 35 turns.



From the start in 2004, Hubbard and North Texas has taken pride in its defense. In 2004, North Texas was ranked second in the NCAA with 30 double plays while averaging 0.38 double plays per game, which was tied for 10th in the nation. The Mean Green in 2006 finished first in the Sun Belt Conference with 23 double plays, while its 0.38 per game average was ranked 28th in the NCAA. In 2008, North Texas finished 47th in the NCAA with a 0.33 per game average.

Prior to his arrival at North Texas, Hubbard was the assistant softball coach at Seminole State College in Seminole, Oklahoma. In 2003, Hubbard helped lead the Lady Trojans to a 64-16 record, a National Junior College Athletic Association (NJCAA) Region II championship, and a third-place finish at the National Junior College Athletic Association National Championship.

Hubbard has coached six NJCAA All-Americans and had three players named to the NJCAA All-Tournament team. In addition, the Seminole State College coaching staff was the 2003 NJCAA Coaching Staff of the Year Runner-Up.

Hubbard is a 2002 graduate of Oklahoma Wesleyan University in Bartlesville, Okla., where he received his bachelor's degree in exercise science and sports management.

He was a three-year letterman for the Eagles baseball team as a second baseman. He transferred to OWU from Northeastern Oklahoma A&M College. While at Oklahoma Wesleyan, he competed on OWU's inaugural team in 1999. In 2000, Hubbard helped lead the Eagles to a post-season bid where they finished second in the Midlands Collegiate Athletic Conference.

HUBI	BARD YEAR-BY	-YEAR					
<b>Year</b> 2008	<b>Coach</b> T.J. Hubbard	Overall 27-33	<b>WP</b> .450	Sun Belt 9-15	<b>WP</b> .375	<b>Conference Tournament</b> Sun Belt Tournament (2-2)	<b>Highlights</b> Won school-record games, wins against Oklahoma State, Texas Tech and Creighton
2009	T.J. Hubbard	26-28	.481	11-12	.478	Sun Belt Tournament (0-2)	Fastest team to reach the 20-win mark, posted the second-most wins, best winning percent age in school history.
2010	T.J. Hubbard	29-20	.591	12-9	.571	Sun Belt Tournament (2-2)	First winning season, most wins in school history, school-record home runs. Wins against No. 15 Texas and No. 24 Baylor.
2011	T.J. Hubbard	22-30	.423	7-16	.304	Sun Belt Tournament (N/A)	Mallory Cantler became the first softball player at North Texas to earn all-Sun Belt honors four consecutive years.
2012	T.J. Hubbard	28-26-1	.518	13-10-1	.565	Sun Belt Tournament (2-2)	Second winning season, second-most wins in school history, set a program record with 13 conference wins.
Total (5	years):	132-137-1	.491	52-62-1	.398		





# Erin Glasco Assistant Coach

#### First Year ► Texas A&M

Erin Glasco begins her first year with the North Texas softball program as an assistant coach. The former Texas A&M catcher spent

the previous two years working at Southern Illinois.

"We are excited to add Erin to our staff," said head coach T.J. Hubbard. "As a player, she reached the pinnacle of college softball by playing in the national championship game in 2008, and she brings that experience with her to North Texas. She will be in charge of developing the pitchers and catchers as well as assisting with the offense. Erin will also assist with a large part of our recruiting."

Glasco spent the last two years as an assistant coach at Southern Illinois. The Salukis lost in the Missouri Valley Conference championship game in 2012 after posting a 36-20 record. The Salukis won 30-plus games each of the last two seasons.

Glasco had a successful collegiate career at Notre Dame and Texas A&M. She helped lead the Aggies to a national runner-up finish at the Women's College World Series in 2008 and was named to the Big 12 All-Tournament team after Texas A&M swept the league's regular season and tournament titles.

Glasco started nearly every game behind the plate as a junior and senior at A&M, posting a .278 career batting average with 88 hits, 21 doubles, six home runs and 58 RBIs. She worked with All-American pitchers Amanda Scarborough and Megan Gibson, calling all the pitches in the 2008 and 2009 seasons, including four no-hitters in 2008. Glasco and Gibson were an impressive team in 2008 when Gibson posted a 41-4 record.

One of two senior co-captains for the Aggies in 2009, Glasco led the team with a .479 on-base percentage. She was a steady force in Big 12 play with a team-best .316 batting average, which earned her All-Big 12 first team honors. Glasco was also named to the Louisville Slugger/NFCA Central All-Region team in 2009.

She earned a degree in business management in May 2010 from Texas A&M.

Before Texas A&M, Glasco spent two seasons at Notre Dame where she helped them to the NCAA Tournament in 2006 as a designated player and started in 39 games as catcher during the 2007 season.

Following her collegiate career, Glasco played professionally for the USSA Pride of the National Pro Fastpitch and the Dornbirn Sharx in Dornbirn, Austria.

At Johnston City High School in Johnston City, Ill., Glasco earned all-state and allconference honors in each of her seasons (2002-05) while leading her team to four consecutive Black Diamond Conference championships and two regional titles (2003, 2005). She also holds school records in career batting average and career hits. Glasco's older sister, Tara, played softball at Southern Illinois from 2001-03.



PROFILES

assistant coaches

# Rone Robinson

# Assistant Coach

#### First Year > Louisiana-Lafayette

Rone Robinson begins his first season as an assistant coach for North Texas softball after spending the previous year with UT-Arlington.

Robinson returns to the Mean Green after serving as a volunteer assistant during the 2008-09 season. He moved on locally to work two seasons at UT-Dallas as an assistant coach and then spent this past year at UT-Arlington.

"We welcome back Rone to our staff after several years," said Hubbard. "He was a big part of our success in 2009 and returns to help us reach that same level again. Rone will assist with the hitters and will be in charge of developing the infielders as well as coordinating the majority of our recruiting efforts."

As the hitting coach at UTD, Robinson helped the Comets bat .318 in 2010 and .308 in 2011. He also led the team to sharp spikes in home runs, on-base percentage and slugging percentage as UTD broke nine offensive categories. At UTA, Robinson served as the Mavericks hitting coach and worked with the infield and outfielders.

"I'm excited to help coach at such an established program that is coming off another great year and has great things going for it," said Robinson. "The Mean Green's history of softball success and the opportunity to work with T.J. Hubbard was a motivating factor for me to come here, and I have no doubt that through the hard work of this current coaching staff and our student-athletes, we can continue the success and take this program to the next level."

Robinson was a two-year letterwinner for the Louisiana-Lafayette baseball team as a shortstop and centerfielder from 1993-94. He was a two-sport star, also lettering with the football team from 1989-93. He served as captain during his senior season in 1993, helping lead his team to a co-conference championship. The wide receiver was named second-team all-conference in the Big West. He earned his degree from ULL in applied science in 1995.

He continued his baseball career with the Carson Crawdads, a semi-professional team in Los Angeles, Calif. He also served as an assistant coach with the team, where he oversaw and ran infield and outfield practices and recruiting functions. Robinson was voted Newcomer of the Year and named to two All-Star games.

Robinson is married to his wife, Kimberly, who is a native of The Colony, Texas. The couple have two sons, Devin and Roman.



# PROFILES

→ 2013 roster

## → ALPHABETICAL ROSTER

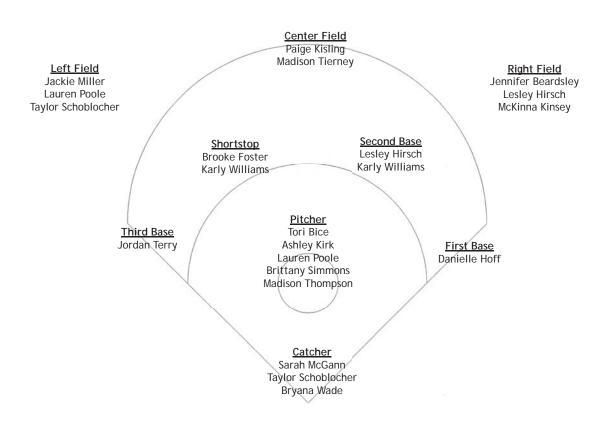
No.	Player	Ht.	Cl.	Pos.	B/T	Hometown (Last School)
2	Jennifer Beardsley	5-3	So.	OF	L/R	Flower Mound, TX (Marcus H.S.)
88	Tori Bice	5-10	Fr.	P/Utility	R/R	Mesquite, TX (Mesquite H.S.)
12	Brooke Foster	5-3	Jr.	IF	R/R	Wylie, TX (Houston Baptist)
3	Lesley Hirsch	5-6	Sr.	Utility	L/R	Montgomery, TX (Montgomery H.S.)
00	Danielle Hoff	5-4	So.	IF	L/L	Garland, TX (Garland H.S.)
14	Jesika Jobe	5-2	Fr.	C/Utility	L/R	Arlington, TX (Arlington H.S.)
22	Ashley Kirk	5-9	Jr.	Р	R/R	Round Rock, TX (Stony Point H.S.)
6	McKinna Kinsey	5-7	Fr.	OF	L/L	Buda, TX (Jack C. Hays H.S.)
72	Paige Kisling	5-3	Fr.	OF	L/R	Torrance, CA (South Torrance H.S.)
17	Sarah McGann	5-4	Jr.	С	R/R	Rowlett, TX (Rowlett H.S.)
8	Jackie Miller	5-6	Jr.	OF	L/R	Woodstock, GA (Sequoyah H.S.)
10	Lauren Poole	5-5	Jr.	LHP/OF	L/L	Oklahoma City, OK (Putnam City North H.S.)
16	Taylor Schoblocher	5-9	Fr.	C/Utility	R/R	Forney, TX (North Forney H.S.)
18	Brittany Simmons	5-9	Sr.	Р	R/R	Deer Park, TX (Deer Park H.S.)
9	Jordan Terry	5-6	So.	IF	R/R	Rowlett, TX (Rowlett H.S.)
19	Madison Thompson	5-9	So.	Р	R/R	Sand Springs, OK (Charles Page H.S.)
7	Madison Tierney	5-4	Fr.	OF	L/R	Austin, TX (Vandegrift H.S.)
23	Bryana Wade	5-8	Fr.	С	R/R	Choctaw, OK (Mount St. Mary H.S.)
11	Karly Williams	5-7	Fr.	IF	R/R	Castroville, TX (Medina Valley H.S.)

Head Coach: T.J. Hubbard

6


Assistant Coaches: Erin Glasco, Rone Robinson

# → MEAN GREEN BY POSITION









3 Lesley Hirsch Utility Sr. → 5-6 → L/R Montgomery, TX → (Montgomery HS)

#### North Texas 2012

Started all 55 games at either third base or the outfield ... Tied for third on the team with 29 runs scored and second with 25 walks ... Fourth on team with .304 batting average and 51 hits ... Tied for second on team with eight stolen bases ... Went 2-for-3 with three runs scored against Sam Houston State ... Went 2-for-4 with three runs scored against Wichita State ... Drew three walks against Texas A&M Corpus Christi ... Batted .313 at the Tulsa Tournament with five hits and two RBI ... Went 2-for-4 with two RBI against Loyola Chicago ... Went 3-for-4 with one run scored in third game against ULL ... Went 2-for-4 against Hartford with a double and a stolen base ... Sealed the 7-3 win against Middle Tennessee with three-RBI triple in sixth inning ... Went 2-for-4 in the win against FIU with an RBI ... Drew three walks in series against WKU, including a bases-loaded walk in the third game ... Went 2-for-3 against FAU with an RBI and a stolen base ... Went 2-for-3 against ULM with a double ... Led Mean Green with five hits in series against Troy ... Posted two multi-hit games against Troy ... Went 3-for-3 against SFA ... Scored the game-winning run against SFA ... Went 2-for-2 with one run scored and one RBI against Northwestern State ... Was the Mean Green's hottest hitting down the stretch ... Batted .500 the last 10 games of season ... Named to the Sun Belt Academic Honor Roll... Named to the Athletic Director's Honor Roll.

#### 2011

Started 46 games at shortstop ... Third on team with .302 batting average and 38 hits ... Tied for third on the team with 19 runs scored ... Went 3-for-4 in the opening game against CSU Bakersfield ... Led the Mean Green at the Kajikawa Classic with a .375 batting average ... Tied for the team lead with six hits ... Went 2-for-4 against Northwestern State with an RBI double ... Posted four hits, scored three runs and knocked in two runs at the Sleep Inn Classic ... Posted an RBI double in the team's seven-run sixth inning against UTSA ... Hit .455 in the five-game Courtyard Classic ... Ended the Wichita State game on a run-rule with a two-RBI double in the fifth inning ... Knocked in a career-high four RBI against Wichita State ... Went 2-for-2 against Missouri State with her first career triple ... Went 2-for-2 in the 8-5 win against No. 17 ULL ... Went 2-for-3 with one run scored against Middle Tennessee ... Posted four hits in the series against ULM ... Went 2-for-3 with an RBI double in the 2-1 win against ULM ... Went 2-for-3 in loss to South Alabama ... Named to the Athletic Director's Honor Roll.

#### 2010

Started 41 games at shortstop ... Posted a hit against UC Riverside ... Posted the team's only hit against No. 25 Oklahoma State ... Went 2-for-4 with two runs scored, including first career double in 10-2 win against FIU ... Went 2-for-4 with first career RBI in 10-9 loss to FIU... Posted a two-RBI double in win against Middle Tennessee... Posted three hits in doubleheader against Baylor ... Added insurance run with RBI double in 4-2 win against WKU ... Went 2-for-3 against

### Season Highs

- AB: 5 (two times)
- Runs: 3 (two times)
- Hits: 3 (two times)
- RBI: 3 vs. Middle Tennessee (3/17/12)
- 2B: 1 (four times)
- SB: 1 (eight times)
- TB: 3 (four times)
- BB: 3 vs. Texas A&M CC (2/11/12)
- Hitting Streak: 4 games

## Career Highs

AB: 5 vs. Baylor (3/14/12)
Runs: 3 (three times)
Hits: 3 (two times)
RBI: 4 vs. Wichita State (3/6/11)
2B: 1 (15 times)
SB: 1 (12 times)
TB: 4 vs. Missouri State (3/9/11)
BB: 3 vs. Texas A&M CC (2/11/12)
Hitting Streak: 4 games

intening our outer in games

UTA with an RBI ... Led the Mean Green in the conference tournament with three RBI ... Knocked in first run against FAU in the conference tournament.

#### High School

Was a two-time all-district player ... Helped lead the Montgomery High School softball team to the regional semi-finals in 2008 ... Lettered all four years in softball ... Also lettered in soccer and was a second-team all-district honoree in soccer ... Played travel ball for MC Elite Gold, hitting .333 in the summer of 2008.

#### Personal

Daughter of Les and Anna Hirsch ... Father played basketball at TCU ... Has four sisters: Erica, Monica, Lauren and Tessa ... Sister, Monica, was a member of the North Texas softball team from 2010-11.

CH'S (	CAREE	R ST	ATS																			
										OV	<b>ERA</b>	LL										
Avg.	G-GS	AB	R	Н	2B	3B	HR	RBI	TB	SLG%	BB	HBP	SO	GDP	OB%	SF	SH	SB-ATT	PO	Α	E	FLD%
.253	41-41	87	18	22	5	0	0	7	27	.310	13	0	29	0	.350	0	4	3-5	53	87	16	.897
.302	48-46	126	19	38	6	1	0	13	46	.365	10	0	27	0	.353	0	5	1-2	53	85	12	.920
.304	55-55	168	29	51	4	1	0	14	57	.339	25	2	31	0	.400	0	4	8-9	43	34	11	.875
.291	144-142	381	66	111	15	2	0	34	130	.341	48	2	87	0	.374	0	13	12-16	149	206	39	.901
	Avg. .253 .302 .304	Avg.         G-GS           .253         41-41           .302         48-46           .304         55-55	Avg.         G-GS         AB           .253         41-41         87           .302         48-46         126           .304         55-55         168	Avg.         G-GS         AB         R           .253         41-41         87         18           .302         48-46         126         19           .304         55-55         168         29	.25341-41871822.30248-461261938.30455-551682951	Avg.         G-GS         AB         R         H         2B           .253         41-41         87         18         22         5           .302         48-46         126         19         38         6           .304         55-55         168         29         51         4	Avg.         G-GS         AB         R         H         2B         3B           .253         41-41         87         18         22         5         0           .302         48-46         126         19         38         6         1           .304         55-55         168         29         51         4         1	Avg.         G-GS         AB         R         H         2B         3B         HR           .253         41-41         87         18         22         5         0         0           .302         48-46         126         19         38         6         1         0           .304         55-55         168         29         51         4         1         0	Avg.         G-GS         AB         R         H         2B         3B         HR         RBI           .253         41-41         87         18         22         5         0         0         7           .302         48-46         126         19         38         6         1         0         13           .304         55-55         168         29         51         4         1         0         14	Avg.         G-GS         AB         R         H         2B         3B         HR         RBI         TB           .253         41-41         87         18         22         5         0         0         7         27           .302         48-46         126         19         38         6         1         0         13         46           .304         55-55         168         29         51         4         1         0         14         57	Avg.         G-GS         AB         R         H         2B         3B         HR         RBI         TB         SLG%           .253         41-41         87         18         22         5         0         0         7         27         .310           .302         48-46         126         19         38         6         1         0         13         46         .365           .304         55-55         168         29         51         4         1         0         14         57         .339	Avg.         G-GS         AB         R         H         2B         3B         HR         RBI         TB         SLG%         BB           .253         41-41         87         18         22         5         0         0         7         27         .310         13           .302         48-46         126         19         38         6         1         0         13         46         .365         10           .304         55-55         168         29         51         4         1         0         14         57         .339         25	Avg.         G-GS         AB         R         H         2B         3B         HR         RBI         TB         SLG%         BB         HBP           .253         41-41         87         18         22         5         0         0         7         27         .310         13         0           .302         48-46         126         19         38         6         1         0         13         46         .365         10         0           .304         55-55         168         29         51         4         1         0         14         57         .339         25         2	Avg.         G-GS         AB         R         H         2B         3B         HR         RBI         TB         SLG%         BB         HBP         SO           .253         41-41         87         18         22         5         0         0         7         27         .310         13         0         29           .302         48-46         126         19         38         6         1         0         13         46         .365         10         0         27           .304         55-55         168         29         51         4         1         0         14         57         .339         25         2         31	Avg.         G-GS         AB         R         H         2B         3B         HR         RBI         TB         SLG%         BB         HBP         SO         GDP           .253         41-41         87         18         22         5         0         0         7         27         .310         13         0         29         0           .302         48-46         126         19         38         6         1         0         13         46         .365         10         0         27         0           .304         55-55         168         29         51         4         1         0         14         57         .339         25         2         31         0	Avg.         G-GS         AB         R         H         2B         3B         HR         RBI         TB         SLG%         BB         HBP         SO         GDP         OB%           .253         41-41         87         18         22         5         0         0         7         27         .310         13         0         29         0         .350           .302         48-46         126         19         38         6         1         0         13         46         .365         10         0         27         0         .353           .304         55-55         168         29         51         4         1         0         14         57         .339         25         2         31         0         .400	Avg.       G-GS       AB       R       H       2B       3B       HR       RBI       TB       SLG%       BB       HBP       SO       GDP       OB%       SF         .253       41-41       87       18       22       5       0       0       7       27       .310       13       0       29       0       .350       0         .302       48-46       126       19       38       6       1       0       13       46       .365       10       0       27       0       .353       0         .304       55-55       168       29       51       4       1       0       14       57       .339       25       2       31       0       .400       0	Avg.         G-GS         AB         R         H         2B         3B         HR         RBI         TB         SLG%         BB         HBP         SO         GDP         OB%         SF         SH           .253         41-41         87         18         22         5         0         0         7         27         .310         13         0         29         0         .350         0         4           .302         48-46         126         19         38         6         1         0         13         46         .365         10         0         27         0         .353         0         5           .304         55-55         168         29         51         4         1         0         14         57         .339         25         2         31         0         .400         0         4	Avg.         G-GS         AB         R         H         2B         3B         HR         RBI         TB         SUE %         BB         HBP         SO         GDP         OB%         SF         SH         SB-ATT           .253         41-41         87         18         22         5         0         0         7         27         .310         13         0         29         0         .350         0         4         .3-5           .302         48-46         126         19         38         6         1         0         13         46         .365         10         0         27         0         .353         0         5         1-2           .304         55-55         168         29         51         4         1         0         14         57         .339         25         2         31         0         400         0         4         8-9	Avg.       G-GS       AB       R       H       2B       3B       HR       RBI       TB       SUPERALL         2.53       41-41       87       18       22       5       0       0       7       27       .310       13       0       29       0       .350       0       4       3-5       53         .302       48-46       126       19       38       6       1       0       13       46       .365       10       0       27       0       .353       0       5       1-2       53         .304       55-55       168       29       51       4       1       0       14       57       .339       25       2       31       0       400       0       4       8-9       43	OVERALL         Avg.       G-GS       AB       R       H       2B       3B       HR       RBI       TB       SLG%       BB       HBP       SO       GDP       OB%       SF       SH       SB-ATT       PO       A         .253       41-41       87       18       22       5       0       0       7       27       .310       13       0       29       0       .350       0       4       3-5       53       87         .302       48-46       126       19       38       6       1       0       13       46       .365       10       0       27       0       .353       0       5       1-2       53       85         .304       55-55       168       29       51       4       1       0       14       57       .339       25       2       31       0       400       0       4       8-9       43       34	OVERALL         Avg.       G-GS       AB       R       H       2B       3B       HR       RBI       TB       SLG%       BB       HBP       SO       GDP       OB%       SF       SH       SB-ATT       PO       A       E         .253       41-41       87       18       22       5       0       0       7       27       .310       13       0       29       0       .350       0       4       3-5       53       87       16         .302       48-46       126       19       38       6       1       0       13       46       .365       10       0       27       0       .353       0       5       1-2       53       85       12         .304       55-55       168       29       51       4       1       0       14       57       .339       25       2       31       0       400       0       4       8-9       43       34       11



# PROFILES → player profiles



#### Career

Ranks second in career earned run average (2.90), third in career games started (68) and appearances (98), fourth in wins (26) and complete games (29) and third in innings pitched (428.1) ... Ranks third in lowest opponent batting average (.264) and fifth in career strikeouts (208) ... Tied for first in career saves (3).

#### North Texas 2012

Led pitching staff with 12 complete games, innings pitched (164.1), two saves and 39 appearances ... Second on squad with 11 wins and 94 strikeouts ... Set personal best with 11 wins ... The 11 wins ties for the fourth-most wins in school history ... First pitcher in school history to start 3-0 ... Allowed just one earned run in 19.1 innings of work at the Texas Shootout ... Recorded an ERA of 0.36 at the Baylor tournament ... Tied a career high with seven strikeouts against Stephen F. Austin

... Allowed just two runs in 10.2 innings of work against No. 15 Baylor ... Picked up two wins in three appearances against Middle Tennessee ... Struck out a careerhigh eight batters in eight innings of work in loss to FAU ... Did not give up an earned run in 11 innings and three appearances against South Alabama ... Picked up first save of season and second of career against South Alabama ... Picked up a win and a save in two appearances against Troy... Named to the Athletic Director's Honor Roll.

#### 2011

Led pitching staff with 38 appearances, 29 games started and 16 complete games ... Second on team with 10 wins and 83 strikeouts ... Led Mean Green with 187 innings pitched ... Picked up first win in circle in season-opening game against CSU Bakersfield ... Pitched a career-high 11 innings, tying for the second-most innings pitched by a Mean Green pitcher ... Struck out a career-high six batters ... Went 2-1 at the Sleep Inn Classic ... Allowed just one run in seven innings of work against Northwestern State ... Went 2-0 and posted a 1.06 ERA in the Courtyard Classic ... Struck out a career-high seven batters in loss to Missouri ... Pitched 18.1 of a possible 24 innings in the three-game series against No. 17 ULL ... Pitched 10 innings in loss to ULL ... Tied a career high with seven strikeouts ... Allowed five runs off five hits in 8-5 win against No. 17 ULL ... Allowed one run off four hits in four innings of work against No. 18 Oklahoma State ... Picked up seventh win of season against FIU, pitching a complete game ... Pitched a complete game against No. 11 Missouri, picking up eighth win of season ... Allowed two runs off eight hits ... Pitched a five-hit shutout against UTA ... Picked up 10th win of season against ULM, allowing just one run off five hits in seven innings of work ... Named to the Athletic Director's Honor Roll.

#### 2010

Finished 10th in the Sun Belt with a 2.28 ERA ... Lowest ERA in school history for a North Texas freshman pitcher ... Made her first career start against Drake ... Gave up three runs off five hits in four innings of work ... Had best outing against UTSA ... Gave up three hits in six innings of work ... Posted her first career win against Centenary ... Pitched five shutout innings, giving up just four hits ...

# Season Highs

- IP: 10.2 vs. Baylor (3/14/12)
- K: 8 vs. Florida Atlantic (4/6/12)

#### Career Highs

IP: 11 vs. CSU Bakersfield (2/10/11)
 K: 8 vs. Florida Atlantic (4/6/12)

Pitched five shutout innings against UTSA, picking up second win of season ... Picked up first career save against FAU ... Won first conference game against FIU, allowed one earned run off four hits in 5-1 win ... Won fourth game of season against Middle Tennessee ... Allowed four unearned runs off seven hits ... Won fifth game of season against UTA ... Allowed two runs off four hits in seven innings of work.

#### High School

Was a three-time first-team all-district player ... Advanced to the high school playoffs all three years ... Helped lead the Deer Park High School softball team to its third straight bi-district championship and a trip to the regional quarterfinals in 2008 ... Pitched two no-hitters, seven shutouts and recorded a 13-6 record in the circle as a junior ... Posted an ERA of .67 with 123 strikeouts as a junior ... Pitched two no hitters, 11 shutouts and recorded a 14-7 record as a sophomore ... Was named team MVP and district newcomer of the year after posting a 19-8 record in the circle with an ERA of .809 as a freshman ... Pitched one no-hitter and nine shutouts as a freshman ... Helped lead the Deer to a District 22-5A Championship, a bi-district championship and a berth in the regional quarterfinals. ... Was a three-time academic achievement honoree ... Inducted into the National Honors Society ... Played travel ball for Houston Power Gold.

#### Personal

Daughter of Harvey and Juanita Simmons ... Born on February 14, 1991 ... Has a sister, Brandi.

SIMM	ONS'	CARE	ER ST	ATS																		
										1	PITCHI	NG										
Year	ERA	W-L	APP	GS	CG	SH	SV	IP	H	R	ER	BB	SO	2B	3B	HR	AB	B/AVG	WP	HBP	BK	SHA
2010	2.28	5-4	21	16	4	0/1	1	76.2	73	46	25	34	31	11	0	8	353	.247	2	7	0	16
2011	3.29	10-15	38	29	16	1/0	0	187.1	207	119	88	62	83	24	5	13	841	.281	5	12	0	29
2012	2.81	11-11	39	23	9	0/2	2	164.1	158	90	66	61	94	19	0	11	737	.248	4	15	0	20
TOTAL	2.93	26-30	98	68	29	1/3	3	428.1	438	255	179	157	208	54	5	32	1931	.262	11	34	0	65

#### 2013 NORTH TEXAS SOFTBALL FACT AND RECORDS BOOK







# **11** Brooke Foster

Infield

Jr. ► 5-3 ► R/R Wylie, TX ► (Houston Baptist)

#### North Texas 2012

Started all 55 games at shortstop ... Led team with 60 hits, one shy of the top five ... Second

on the team with .319 batting average and 33 runs scored ... Led team with 10 stolen bases ... Tied for the team lead with nine doubles ... Went 3-for-4 against Sam Houston State with two RBI and a run scored ... Knocked in two runs against Wichita State ... Hit her first home run of season against Wichita State ... Led the Mean Green with four hits at the Texas Shootout ... Went 3-for-5 with two RBI against Loyola Chicago. ... Went 3-for-6 with two runs scored and two RBI in first game against ULL ... Posted a two-run homer in her second at-bat to give North Texas a 6-2 lead ... Went 3-for-3 with three RBI in the first game against Middle Tennessee ... Posted a two-run homer in the game ... Went 2-for-3 with two RBI against Hartford, including game-winning hit ... Posted six hits in three games against FIU ... Posted two home runs in 6-5 loss ... Tied game in seventh inning with solo home run ... Went 3-for-4 in third game against FIU with two home runs and a double ... Went 2-for-4 with a double in opening win against WKU ... Went 2-for-4 with two runs scored and two RBI in second game against FAU ... Ended game in fifth inning with a two-RBI triple for a run-rule victory ... Went 4-for-4 with one run scored, two RBI and two doubles against Troy ... Second time in her career that she has posted four hits in a single game ... Went 3-for-4 against SFA ... Posted two-RBI double against Northwestern State ... Went 2-for-3 against FAU in the conference tournament with a home run and two runs scored.

#### 2011

Named second-team All-Sun Belt at third base ... One of only three freshman to be named All-Sun Belt in North Texas history ... Started 49 games at third base and shortstop ... Led team with three triples and 10 stolen bases ... Tied for second for most triples in a season ... Fifth on the team with .276 batting average and fourth with 37 hits ... Posted first career hit against Stanford ... Went 2-for-3 against Tennessee Tech, including a triple ... Stole a base against Tennessee Tech ... Went 4-for-4 with two RBI against UTSA ... Posted a triple, double and two singles in win ... Sixth Mean Green player to post four hits in a single game ... Went 1-for-1 with a hit and a walk against No. 10 Oklahoma ... Posted .375 hitting percentage in five-game Courtyard Classic with six hits and seven RBI ... Posted bases-clearing triple against UTEP ... Posted four hits and two RBI in two games against Wichita State ... Posted four hits, including a double and an RBI in the three-game series against No. 17 ULL ... Went 2-for-3 against Middle Tennessee ... Posted first career home run in victory against No. 11 Missouri ... Posted twomulti-hit games against WKU ... Posted two-run homer in win against WKU ... Went 3-for-3 in third game against FAU ... Went 2-for-4 in 8-1 win against ULM with two runs scored and a double.

#### High School

Lettered all four years in softball at Wylie High School ... Named to the Texas Sportswriters Association 5A All-State Shortstop Second Team as a senior ... Was a three-time Dallas Morning News All-Area Team honoree ... Was a two-time selection to the Texas High School Girls Association All-State Team ... Was the District 9-5A First Team Offensive Player as a senior... Named team MVP and offensive MVP as a senior and sophomore ... Holds record at Wylie HS for home

# Season Highs

- AB: 6 vs. Louisiana-Lafayette (3/10/12)
- Runs: 2 (nine times)
- Hits: 4 vs. Troy (4/28/12)
- RBI: 3 vs. Middle Tennessee (3/17/12)
- **2B**: 2 vs. Troy (4/28/12)
- 3B: 1 vs. Florida Atlantic (4/6/12)
- HR: 2 vs. FIU (3/25/12)
- SB: 2 vs. Stephen F. Austin (5/2/12)
- TB: 10 vs. FIU (3/25/12)
- BB: 1 (three times)

Hitting Streak: 5 games

### **Career Highs**

AB: 6 vs. Louisiana-Lafayette (3/10/12) Runs: 2 (11 times) Hits: 4 (two times) **RBI:** 3 (three times) 2B: 2 vs. Troy (4/28/12) 3B: 1 (four times) HR: 2 vs. FIU (3/25/12) SB: 2 (two times) TB: 10 vs. FIU (3/25/12) BB: 1 (nine times) Hitting Streak: 5 games

runs in a single season (nine) ... Named to the Texas Sportswriters Association 5A All-State Shortstop Third Team as a junior ... Named a District 9-5A Infielder as a junior ... Named team MVP and team defensive MVP as a junior ... Named District 11-4A Co-MVP Offensive Player of the Year as a freshman and sophomore ... Received team defensive player as a freshman ... Lettered three years in vollleyball ... Was a three-time all-district selection ... Named team co-MVP as a junior and senior.

#### Personal

Daughter of Gary and Sandee Foster ... Born March 13, 1990 ... Has one brother, Chase ... Has a son, Layton (2).

FOST	ER'S C	CAREEI	R ST.	ATS																			
											OV	ERA	LL										
Year	Avg.	G-GS	AB	R	Н	2B	3B	HR	RBI	TB	SLG%	BB	HBP	SO	GDP	OB%	SF	SH	SB-ATT	PO	Α	E	FLD%
2011	.276	49-49	134	19	37	5	3	2	18	54	.403	6	1	23	2	.310	1	5	10-13	51	112	16	.911
2012	.319	55-55	188	33	60	9	1	7	28	92	.489	6	3	16	1	.348	1	8	10-12	89	93	11	.943
TOTAL	.301	104-104	322	52	97	14	4	9	46	146	.453	12	4	39	3	.332	2	13	20-25	140	205	27	.927

#### 2013 NORTH TEXAS SOFTBALL FACT AND RECORDS BOOK



# **PROFILES** → player profiles



2 Ashley Kirk

Pitcher

Jr. ► 5-9 ► R/R Round Rock, TX ► (Stony Point HS)

#### Career

Holds singe-game and single-season school records for strikeouts ... Second in career

#### strikeouts (321).

#### North Texas 2012

Led pitchers with 13 wins, 2.39 ERA and 163 strikeouts ... Broke her own record for strikeouts in a single season ... Named to the Sun Belt Conference All-Tournament Team ... Named tournament MVP of Fairfield Inn and Suites Classic ... Named Sun Belt Conference Pitcher of the Week (2/20/12) ... Tied for tourney-low with ERA of 0.00 ... Picked up first win of season against Missouri State ... Tied her own school record with 14 strikeouts ... Picked up first career save against Wichita State ... Picked up second win of season against Middle Tennessee ... Pitched 1.2 innings and gave up three hits in win... Struck out 12 in loss to FIU in six innings of work ... 12 strikeouts is second-most in a single game at North Texas ... Picked up third win of season against WKU ... Allowed two earned runs off three hits in seven innings of work ... Picked up two wins against FAU ... Allowed just one run in 10 innings of work ... Struck out 13 batters and did not allow a walk in 10 innings ... Pitched two one-hitters against ULM ... Was one out away from a no-hitter before giving up a double in the bottom of the seventh inning ... Won her eighth game against South Alabama ... Pitched six innings and gave up one earned run ... Struck out seven batters ... Picked up two wins in the series against Troy ... Struck out eight in win against SFA ... Picked up 11th win against SFA ... Went 2-1 in the conference tournament, making appearances in all four games of the conference championship ... Picked up the wins against No. 8 FAU and No. 2 FIU ... Recorded a three-hit shutout in the 3-0 win against the Owls and then combined with Brittany Simmons to shutout the Panthers, 8-0 ... Named to the President's List and the Sun Belt Commissioner's List.

#### 2011

Led pitching staff with 11 wins and 158 strikeouts ... Tied for fourth for most wins in season ... Set NT's single-season strikeout record against Troy (158) ... One of only four Mean Green pitchers to record 100 strikeouts in a single season ... Named tournament MVP at Courtyard Classic ... Named Sun Belt Pitcher of the Week (3/7/11) ... Pitched a five-inning shutout in first appearance of career in 6-0 win against Appalachian State ... Struck out eight batters ... Struck out six batters against Tennessee Tech ... Picked up second win in relief against UTSA ... Struck out six in win ... Struck out eight Sooners in 3-0 loss to OU ... Went 3-0 in Courtyard Classic with two complete games and one win in relief ... Struck out a school-record 14 batters against Wichita State ... Struck out nine batters in loss to No. 17 ULL ... Struck out eight batters in loss to Middle Tennessee ... Struck out nine batters in loss to FAU ... Allowed just one run off two hits in win against ULM ... Struck out eight in win ... Pitched a complete-game victory against South Alabama ... Combined with Lauren Poole to no-hit Troy ... Pitched three hitless innings ... Struck out 11 in win against UTA ... Named to the President's List and the Sun Belt Commissioner's List.

#### 2010

Was a redshirt ... Named to the President's List and the Sun Belt Commissioner's

## Season Highs

IP: 7.1 innings vs. Texas Tech (2/24/12)

K: 14 vs. Missouri State (2/17/12)

## **Career Highs**

IP: 7.1 innings vs. Texas Tech (2/24/12)K: 14 (two times)

#### List.

#### High School/Personal

Was named District 16-5A MVP in 2009 and District 14-5A MVP in 2008 while playing for Stony Point High School ... Named first-team All-Centex for 2009 as a senior ... Was the Austin Area All-Star Game MVP of the North Team in 2009 ... Was on the Texas Girls Coaches Association (TGCA) All-Star Team in 2009 ... Picked up team MVP honors as well as first-team All-Centex honors for her junior year ... Was the Williamson County's Player of the Year in 2008 ... Holds the school record in most innings played and strikeouts in a single game: 21 innings with 39 strikeouts ... Received honorable all-district honors as a sophomore and was named the team's newcomer of the year as a freshman ... Was named first-team all-district and honorable mention All-Centex as a freshman ... Was a four-time academic all-district honoree ... Played travel ball for Round Rock Blaze Gold.

#### Personal

Daughter of Jeff and Lisa Kirk ... Born on February 6, 1991 ... Has two sisters, Ginger and Emily, and a brother, Chris.

KIRK'	S CAF	REERS	STATS	5																		
										I	PITCHI	NG										
Year	ERA	W-L	APP	GS	CG	SH	SV	IP	Н	R	ER	BB	SO	2B	3B	HR	AB	B/AVG	WP	HBP	BK	SHA
2011	4.02	11-14	30	21	8	2/1	0	130.2	119	89	75	84	158	21	3	16	602	.241	28	5	0	16
2012	2.39	13-12	33	23	12	3/2	1	155.0	110	62	53	92	163	16	3	10	678	.198	6	8	1	18
TOTAL	3.14	24-26	63	44	20	5/3	1	285.2	229	151	128	176	321	37	6	26	1280	.218	34	13	1	34









# Catcher

Jr. ▶ 5-4 ▶ R/R Rowlett, TX ▶ (Rowlett HS)

#### North Texas 2012

Made first appearance in Mean Green uniform against Austin Peay ... Posted a hit in her first

career at-bat in a pinch-hitting opportunity ... Saw action at catcher against Texas State ... Had pinch-hitting opportunity against ULM ... Scored a run against Northwestern State ... Named to the Sun Belt Academic Honor Roll ... Named to the Athletic Director's Honor Roll.

#### High School/Personal

Was named honorable mention all-district ... Lettered two years in school at Rowlett High School ... Member of the National Honor Society.

#### Personal

Daughter of Joe and Barbara McGann ... Born on August 11, 1992 ... Has one brother, Matt.

# Season Highs

AB: 2 vs. Austin Peay (3/3/12) Runs: 1 vs. Northwestern State (5/5/12) Hits: 1 vs. Austin Peay (3/3/12) RBI: 2B: SB: TB: 1 vs. Austin Peay (3/3/12) BB: Hitting Streak: 1 game

													L	ERAI	OV											
E F	E	A	i	PO	T	SB-ATT	SH	SF	OB%	2	GDI	SO	HBP	BB	SLG%	TB	RBI	HR	3B	2B	H	R	AB	G-GS	Avg.	Year
0	0	0	1	0	-0	0-0	0	0	.400	)	(	1	0	1	.250	1	0	0	0	0	1	1	4	4-0	.250	2012
0	0	0	1	0	-0	0-0	0	0	.400	)	(	1	0	1	.250	1	0	0	0	0	1	1	4	4-0	.250	TOTAL
		0 0	j.	0 0			0 0	-		) )	(	1 1	0 0	1 1		1 1	0 0	0 0	0 0	0 0	1 1	1 1	4 4			



# **PROFILES** → player profiles



# Jackie Miller

# Outfield

Jr. ► 5-6 ► L/R Woodstock, GA ► (Sequoyah HS)

#### North Texas 2012

Started 13 games as designated player ... Saw action as a pinch hitter ... Posted a RBI pinchhit single in the win against Wichita State ...

Went 1-for-3 with an RBI double against Stephen F. Austin ... Drew three walks against Austin Peay ... Knocked in a run in pinch-hitting opportunity against Austin Peay ... Went 2-for-4 in start against Dartmouth with one run scored ... Went 1-for-2 against WKU with a walk ... Tied game against Florida Atlantic with first career home run in seventh inning ... Knocked in a career-high three RBI ... Knocked in the game-winning run with an RBI single in the third game against Troy ... Named to the Athletic Director's Honor Roll.

#### 2011

Started seven games at right field or designated player ... Made two appearances in the circle for the Mean Green ... Went 1-for-1 with an RBI and two walks in her start against Centenary ... Posted a two-RBI double against Wichita State ... Posted a hit against Missouri State ... Went 2-for-3 in start against Middle Tennessee ... Posted a pinch-hit RBI double against FAU ... Saw first action in the circle against No. 3 Texas ... Allowed one run off two hits in 1.1 innings of work.

#### High School

Named the Cherokee Ledger and Cherokee Tribune Player of the Year in 2009 ... Also picked up team MVP honors as well as all-county honors for her senior year ... Led the county in all offensive categories, including batting average (.517), runs (34), RBI (33), home runs (six) and slugging percentage (.836) ... Finished her career with a .445 batting average and 53 RBI ... As a freshman, she led the team in batting with a .418 average ... Helped her team win the 2006 5AAAA State title as a freshman ... Was named the best offensive player in 2006 and received all-county recognition ... Earned two academic letters and was a two-time scholar-athlete ... Played travel ball with the Georgia Knockouts.

#### Personal

Daughter of Steve and Maureen Miller ... Born on March 26,1992 ... Has one brother, Alex (15).

# Season Highs

AB: 4 vs. Dartmouth (3/22/12)

Runs: 1 (six times)

- Hits: 2 vs. Dartmouth (3/22/12)
- RBI: 3 vs. Florida Atlantic (4/6/12)
- 2B: 1 vs. Stephen F. Austin (3/25/12)
- TB: 4 vs. Florida Atlantic (4/6/12)

**BB:** 3 vs. Austin Peay (3/3/12)

Hitting Streak: 2 games

## Career Highs

SB:

- AB: 4 vs. Dartmouth (3/22/12)
- Runs: 1 (six times)
- Hits: 2 (two times)
- RBI: 3 vs. Florida Atlantic (4/6/12)
- 2B: 1 (three times)
- SB:
- TB: 4 vs. Florida Atlantic (4/6/12)

BB: 3 vs. Austin Peay (3/3/12)

Hitting Streak: 2 games

MILLE	ER'S C	AREE	R ST.	ATS																			
											OV	<b>ERA</b>	LL										
Year	Avg.	G-GS	AB	R	Н	2B	3B	HR	RBI	ТВ	SLG%	BB	HBP	SO	GDP	OB%	SF	SH	SB-ATT	РО	Α	Е	FLD%
2011	.207	24-7	29	0	6	2	0	0	4	8	.276	4	0	7	0	.303	0	0	0-0	4	1	0	1.000
2012	.196	37-13	46	6	9	1	0	1	8	13	.283	13	0	17	0	.367	1	0	0-1	2	1	1	.750
TOTAL	.200	61-20	75	6	15	3	0	1	12	21	.280	17	0	24	0	.344	1	0	0-1	6	2	1	.889
Į																							







# **10** Lauren Poole

# Pitcher/Outfield

Jr. → 5-5 → L/L Oklahoma City, OK → (Putnam City North HS)

#### North Texas 2012

Struck out a career-high five batters against Wichita State ... Picked up two wins at Tulsa

Tournament ... Led team with four appearances in tournament ... Pitched a career-high seven innings in win against Loyola Chicago ... Picked up third win of season in relief work against WKU ... Pitched .2 innings and allowed one hit ... Allowed one unearned run on five hits in four innings of relief work against Texas State ... Picked up her fourth win of the season against Northwestern State ... Allowed one run off three hits ... Named to the Dean's List and the Sun Belt Commissioner's List.

#### 2011

Made first collegiate appearance against Oregon, pitching in relief ... Picked up first win in the circle against Centenary ... Pitched five innings and allowed two runs on six hits ... Combined with Ashley Kirk to no-hit Troy in five innings ... Pitched two perfect innings ... Named to the Athletic Director's Honor Roll and the Sun Belt Commissioner's List.

#### **High School**

Was a three-year letterwinner for the Putnam City North softball team ... Named top high school pitcher from 2007-09 ... Was a three-time Metro All-Conference Player ... Was named All-State Alternate ... Named all-region in 2009 ... Was a four-time Bethany Tribune Player of the Week ... Named player of the week for OKC Friday ... Named Player of the Month by Putnam City North ... Was inducted into the National Honor Society.

#### Personal

Daughter of Donna Poole and the late Gary Poole ... Born May 14, 1992 ... Has one sister, Corinne.

# Season Highs

- IP: 7 vs. Loyola Chicago (3/2/12)
- K: 5 vs. Wichita State (2/19/12)

### Career Highs

- IP: 7 vs. Loyola Chicago (3/2/12)
- K: 5 vs. Wichita State (2/19/12)

POOL	E'S C	AREE	R STA	TS																		
										I	ITCHI	NG										
Year	ERA	W-L	APP	GS	CG	SH	SV	IP	Н	R	ER	BB	SO	2B	3B	HR	AB	B/AVG	WP	HBP	BK	SHA
2011	5.65	1-0	8	1	1	0/0	0	17.1	25	15	14	5	7	6	0	1	84	.352	1	4	0	2
2012	4.56	4-3	16	8	3	0/0	0	50.2	64	46	33	29	32	6	2	10	255	.303	4	9	0	3
TOTAL	4.84	5-3	24	9	4	0/0	0	68.0	89	61	47	34	39	12	2	11	339	.316	5	13	0	5



# **PROFILES**→ player profiles



7	Jennifer
2	Beardsley
С	utfield

So. ► 5-3 ► L/R Flower Mound, TX ► (Marcus HS)

### North Texas 2012

Saw action as a pinch runner in 33 games ... Scored 16 runs ... Saw action in the outfield

and recorded an at-bat against Texas State.

#### High School

Was a Wendy's Heisman All-American as a senior ... Voted team captain her senior year ... Named second-team all-district as a senior ... Was a DFW All-Star ...Posted a .444 batting average during the 2010 playoffs when Marcus High School advanced to the 6-5A regional quarterfinals ... Was a two-time all-district team honorable mention in 2009 and 2010 ... In 2009, her high school team was 6-5A District champions and regional finalists. ... Stole 46 consecutive bases over two seasons before being thrown out.

#### Personal

Daughter of Rick and Lauren Beardsley ... Born March 27, 1993 ... Has one brother, Danny.

# Season Highs

AB:	1	(tw	o times)	
Runs:	1	(14	times)	
Hits:				
RBI:				
2B:				
SB:				
ГВ:				
BB:				
Hittin	3	Stre	ak:	

BEAR	DSLE	Y'S CA	REE	R ST	TATS	5																	
											OV	<b>ERA</b>	LL										
Year	Avg.	G-GS	AB	R	Н	2B	3B	HR	RBI	TB	SLG%	BB	HBP	SO	GDP	OB%	SF	SH	SB-ATT	РО	Α	Е	FLD%
2012	.000	33-0	2	16	0	0	0	0	0	0	.000	1	0	1	0	.333	0	0	0-1	0	0	0	.000
TOTAL	.000	33-0	2	16	0	0	0	0	0	0	.000	1	0	1	0	.333	0	0	0-1	0	0	0	.000







# **OO** Danielle Hoff

Infield

So. ► 5-4 ► L/L Garland, TX ► (Garland HS)

#### North Texas 2012

Started 37 of the 55 games at first base or designated player ... Posted first career hit

against Sam Houston ... Went 2-for-3 with one run scored against the Bearkats ... Went 2-for-3 against Houston ... Knocked in two runs against Northern Illinois ... Went 2-for-3 with two runs scored in first game against ULL ... Recorded first extra-base hit and home run in grand fashion ... Hit a walk-off grand slam in 8-4 victory against Middle Tennessee ... Drew a bases-loaded walk against Hartford ... Drew two walks against Hartford ... Scored winning run against Hartford ... Drew bases-loaded walk in seventh inning of 9-8 win against WKU ... Scored gamewinning run ... Went 2-for-3 with an RBI against FIU in the conference tournament ... Knocked in a run against Louisiana-Lafayette ... Named to the Athletic Director's Honor Roll.

#### **High School**

Named Dallas Morning News First Team All-District as a senior ... Hoff and the Garland softball team finished with an 18-13-2 record in 2011, falling in the Class 5A Region II area playoffs ... Hit .488 as a senior with 30 RBI ... Was named the district defensive MVP in 2010 ... Lettered all four years in softball at Garland High School ... Hit .474 as a junior and was named all-district in 2009 and 2010 ... Named academic all-district in 2008 and 2009... Played travel ball with the Texas Glory.

#### Personal

Daughter of Tim and Kim Hoff ... Born June 1, 1993.


# Season Highs

AB:	4 (two times)
Runs:	2 vs. Louisiana-Lafayette (3/10/12)
Hits:	2 (four times)
RBI:	4 vs. Middle Tennessee (3/17/12)
HR:	1 vs. Middle Tennessee (3/17/12)
SB:	
TB:	4 vs. Middle Tennessee (3/17/12)
BB:	2 vs. South Alabama (4/21/12)
Hittin	g Streak: 3 games

HOFF	'S CA	REER	STAT	'S																			
Year	Avg.	G-GS	AB	R	н	2B	3B	HR	RBI	ТВ	OV SLG%	ERA BB	LL HBP	so	GDP	OB%	SF	SH	SB-ATT	РО	А	Е	FLD%
2012	.198	40-37	96	9	19	1	0	1	10	23	.240	13	0	10	0	.294	0	2	0-0	211	7	7	.969
TOTAL	.198	40-37	96	9	19	1	0	1	10	23	.240	13	0	10	0	.294	0	2	0-0	211	7	7	.969



# **PROFILES** → player profiles



#### North Texas 2012

Started 33 games at third base or designated player ... Posted first hit of season against Loyola Chicago ... Brought home a run with a bases-loaded walk as a pinch-hitter against No. 15 Baylor ... Knocked in a run with a pinch-hit single against FIU ... Hit a pinch-hit walk-off double to win the game against WKU, 9-8 ... Started two of three games against WKU ... Went 2-for-3 with an RBI and a run scored against Florida Atlantic ... Drew bases-loaded walk against ULM ... Hit her first home run of season against No. 6 OU in pinch-hitting situation ... Went 2-for-3 with a run scored and a double in the third win against Troy ... Went 3-for-4 against Northwestern State with three RBI, two runs scored and a home run ... Named to the Dean's List and the Sun Belt Academic Honor Roll.

#### 2011

Took a medical redshirt ... Started six games at third or second base ... Scored two runs against Centenary ... Knocked in a run against Centenary ... Started four games at second base at Courtyard Classic ... Batted .556 in tournament with five hits and three RBI ... Posted game-winning home run against Louisiana Tech ... Home run was first of career and tied for the fifth fastest in school history ... Named to the Athletic Director's Honor Roll and the Sun Belt Academic Honor Roll.

#### **High School**

Lettered all four years in softball at Rowlett High School ... Named District 10 5A All-District Shortstop in 2008 and 2009 ... Played travel ball with the Texas Heat ... Was a four-year letterwinner in volleyball ... Received Garland ISD Academic Excellence all four years of high school ... Was inducted into the National Honor Society.

#### Personal

Daughter of Brian and Caprice Terry ... Born May 14, 1992 ... Has one brother, Jake (12) and one sister, Jolie (9).

## Season Highs

- **AB:** 5 vs. South Alabama (4/21/12)
- Runs: 2 (two times)
- Hits: 3 vs. Northwestern State (5/5/12)
- RBI: 3 vs. Northwestern State (5/5/12)
- HR: 1 (two times)
- SB:
- TB: 4 vs. Oklahoma (4/17/12)
- **BB**: 1 (12 times)
- Hitting Streak: 2 games

## **Career Highs**

AB: 5 vs. South Alabama (4/21/12)
Runs: 2 (three games)
Hits: 3 vs. Northwestern State (5/5/12)
RBI: 3 vs. Northwestern State (5/5/12)
HR: 1 (three times)
SB:
TB: 5 vs. Louisiana Tech (3/4/11)
BB: 2 vs. Centenary (2/20/11)

Hitting Streak: 5 games

TERR	Y'S CA	AREER	STA	TS																			
											OV	ERA	LL										
Year	Avg.	G-GS	AB	R	Н	2B	3B	HR	RBI	TB	SLG%	BB	HBP	SO	GDP	OB%	SF	SH	SB-ATT	РО	Α	Е	FLD%
2011	.500	7-6	12	5	6	0	0	1	4	9	.750	5	1	2	0	.667	0	1	0-0	9	15	1	.960
2012	.198	45-33	96	11	19	4	0	2	13	29	.302	13	3	17	1	.313	0	0	1-1	45	51	9	.914
TOTAL	.231	52-39	108	16	25	4	0	3	17	38	.352	18	4	19	1	.362	0	1	1-1	54	66	10	.923
l																							









Pitcher

So. ► 5-9 ► R/R Sand Springs, OK ► (Charles Page HS)

#### North Texas 2012

Made four appearances in the circle ... Started first game of career against Austin Peay ...

Pitched four innings and gave up two runs off five hits ... Struck out two batters in two innings of work against Northern Illinois ... Scored two runs as pinch runner in series against WKU ... Scored game-tying run in 9-8 victory ... Named to the Sun Belt Commissioner's List and the Dean's List.

#### **High School**

Was named an Oklahoma Large East All-State pitcher as a senior in 2010 ... In her career, she pitched 20 shutouts, posted a 1.1 earned run average, recorded five nohitters and struck out 526 batters ... Received all-region and first-team all-conference honors as a senior ... Was a three-time All-Centennial Conference pitcher and a two-time Tulsa World All-Metro Honorable Mention ... Was a Tulsa World All-Metro Second Team honoree and a ESPN Rise Magazine Southwest Female Athlete of the Week in 2009 ... Was No. 1 in her class at Charles Page High School and was named a Wendy's High School Heisman School winner in 2010 ... Earned Oklahoma High School Fastpitch Coaches Association Academic All-State honors and academic all-conference honors in 2010 ... Played travel ball for Tulsa Elite.

#### Personal

Daughter of Kevin and Janet Thompson ... Born May 31, 1993 ... Has one brother, Mackenzie.

# Season Highs

- IP: 4 vs. Austin Peay (3/3/12)
- K: 2 vs. Northern Illinois (2/17/12)

ТНОМ	IPSOI	<b>N'S C</b>	AREEI	R STA	ATS																	
										I	PITCHI	NG										
Year	ERA	W-L	APP	GS	CG	SH	SV	IP	Н	R	ER	BB	so	2B	3B	HR	AB	B/AVG	WP	HBP	BK	SHA
2012	11.31	0-0	4	1	0	0/0	0	8.2	12	14	14	11	3	2	0	2	52	.364	0	3	2	4
TOTAL	11.31	0-0	4	1	0	0/0	0	8.2	12	14	14	11	3	2	0	2	52	.364	0	3	2	4



# **PROFILES** → newcomer profiles





# Pitcher/Utility

Fr. ► 5-10 ► R/R Mesquite, TX ► (Mesquite HS)

#### North Texas 2013

Enrolled in the University of North Texas in January of 2013, a semster early.

High School Named District 11-5A Defensive Player of the Year as a junior ... Was named firstteam all-state after leading her team to the bi-district championships during her junior year ... Was a three-time first-team all-district player out of Mesquite, Texas ... Led the Mesquite High School softball team to regionals as a freshman and junior ... As a sophomore, she was named honorable mention all-state and District 11-5A MVP ... Was the area strikeout leader that year as well ... Was the district newcomer of the year and Dallas Morning News Honorary Player of the Week as a freshman.

#### Personal

Daughter of Robbie and Melissa Bice; stepmom Misty Bice; stepdad Chad Gagne ... Born on July 10, 1995 ... Has one brother, Robbie ... Graduated high school in 3.5 years.



14 Jesika Jobe

# Catcher/Utility

Fr.  $\blacktriangleright$  5-2  $\vdash$  L/R Forney, TX  $\rightarrow$  (UTA HS)

#### High School

Was a four-year letterwinner at Arlington High School ... Graduated Cum Laude ... Was a

member of the National Honor Society.

#### Personal

Daughter of John Jobe ... Born on February 18, 1994 ... Has one sister, Jeorja.



# McKinna Kinsey

# Outfield

Fr. ▶ 5-7 ▶ L/L Buda, TX ▶ (Jack C. Hays HS)

#### High School

Helped lead her team to the third round of the playoffs as a senior ... Was named second-team

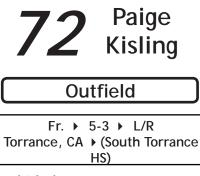
all-district the last three years ... A three-year starter, she recorded a .391 batting average in her first three seasons at Jack C. Hays High School ... The outfielder led the team in runs scored as a junior and helped her team advanced to the district play-offs in 2008 and 2009 ... Earned academic all-district honors during her sophomore season and was inducted into the National Honor Society ... played travel ball for Texas Platinum Gold.

#### Personal

Daughter of James and Sandy Kinsey ... Born June 22, 1994 ... Has one brother, Cameron, and one sister, Kassidy.







#### **High School**

Was a three-time all-league and all-area player out of South Torrance High School in Tor-

rance, Calif ... Was a two-time team captain ... Was named her team's best defensive player in 2012 ... Was named her team's best offensive player in 2009 and 2011 ... Was named the top defensive player in 2010 ... Played travel ball for Lakewood Firecrackers Gold.

#### Personal

Daughter of Rob and Georgeanne Kisling ... Born August 9, 1994 ... Has one brother, Jaeger, and one sister, Sommer.



PROFILES

newcomer profiles

# 16 Taylor Schoblocher

# Catcher/Utility

Fr. ▶ 5-9 ▶ R/R Forney, TX → (North Forney HS)

#### High School

Was named to the Texas Sports Writers All-State Softball Team in 2011 ... Posted a .556

batting average and was named District 13-3A Offensive Player of the Year ... Batted .484 and hit 17 home runs as a junior and repeated as offensive player of the year ... Was named to the Dallas Morning News All-Area Team in 2010 and 2011.

#### Personal

Daughter of Ted and Kristi Schoblocher ... Born May 23, 1994 ... Has three sisters, Kayla, Sarah and Emma.



Madison Tierney

## Outfield

Fr. ▶ 5-4 ▶ L/R Austin, TX 

 (Vandergrift HS)

Was a two-time first-team all-district player at Vandegrift High School in Austin, Texas ...

Batted .468 as a junior, stole 44 bases and was named team MVP as a sophomore and junior ... Was named academic all-district as a junior ... Played travel ball for Texas Blaze Gold and batted .300 in 2011.

#### Personal

Daughter of Peter and Cynthia Tierney ... Born Oct. 22, 1993 ... Has one sister, Sarah.



# PROFILES → newcomer profiles



# **11** Karly Williams

# Infield

Fr. → 5-7 → R/R Castroville, TX → (Medina Valley HS)

#### High School

Played in Texas Girls Coaches Association All-Star game as a senior ... Hit .530 with

six home runs as a senior ... Was named a 2011 Texas Girls Coaches Association All-State player after leading the Medina Valley High School softball team in triples and home runs ... Batted .417 as a junior and went error-free in district play ... Received first-team all-district honors as a sophomore, junior and senior ... Named honorable mention as a freshman ... In 2010, she led the team in steals, hits and triples and was named the offensive MVP ... Was a two-time Medina Valley Athlete of the Year ... Lettered in basketball and volleyball ... Was a two-time all-area and all-district in basketball ... Named Texas Girls Coaches Association All-Region and All-State as a senior in basketball ... Holds the career scoring record at Medina Valley ... Named MVP as senior ... Named team's offensive MVP in basketball as a junior ... Named academic all-district ... Played travel ball with the Texas Bombers Gold.

#### Personal

Daughter of Stephanie Williams ... Born Aug. 15, 1994 ... Has one sister, Alexandra.



# **23** Bryana Wade

## Catcher

Fr. ► 5-8 ► R/R Choctaw, OK ► (Mount St. Mary HS)

#### High School

Was a finalist for the 2011 Gatorade Player of the Year after a standout career at Mount St.

Mary High School ... Over her four-year career, she recorded a batting average of .462, knocked in 91 RBI and hit 20 home runs ... Was named a 2011 Middle West All-State Catcher and was a four-time all-conference player ... Named to the Oklahoman Little All-City First Team roster in 2012 ... Was also named to the 2011 All-Region Team and led her team to the 2010 3A state championship ... Was a three-time first-team All-City Catcher and a two-time offensive player of the year. ... Was a four-year letterwinner in basketball and was named second-team Central All-Conference in 2010 ... Played travel ball for Oklahoma Twisters Gold.

#### Personal

Daughter of William Wade; and Jamie and Steve Utterback ... Born July 23, 1994.





### → 2012 Overall Batting Statistics

			0																				
Player	AVG	GP-GS	AB	R	Н	2B	3B	HR	RBI	TB	SLG%	BB	HBP	SO	GDP	OB%	SF	SH	SB-ATT	PO	Α	Е	FLD%
Fraley, Maddelyn	.322	55-55	171	23	55	7	0	13	47	101	.591	24	1	24	0	.406	1	0	0-0	139	4	1	.993
Foster, Brooke	.319	55-55	188	33	60	9	1	7	28	92	.489	6	3	16	1	.348	1	8	10-12	89	93	11	.943
Grimes, Caitlin	.317	55-55	164	17	52	2	0	10	32	84	.512	21	0	26	0	.392	1	1	0-0	307	37	5	.986
Hirsch, Lesley	.304	55-55	168	29	51	4	1	0	14	57	.339	25	2	31	0	.400	0	4	8-9	43	34	11	.875
Johnson, Lisa	.273	55-55	165	39	45	9	1	5	28	71	.430	36	2	18	1	.405	2	0	0-0	106	81	9	.954
Rupp, Megan	.267	55-55	180	29	48	5	2	1	12	60	.333	14	1	30	0	.323	0	5	8-8	96	2	1	.990
Shields, Jessica	.208	37-6	24	11	5	0	1	0	6	7	.292	2	0	6	0	.269	0	1	0-1	5	0	1	.833
Terry, Jordan	.198	45-33	96	11	19	4	0	2	13	29	.302	13	3	17	1	.313	0	0	1-1	45	51	9	.914
Hoff, Danielle	.198	40-37	96	9	19	1	0	1	10	23	.240	13	0	10	0	.294	0	2	0-0	211	7	7	.969
McCarroll, Ashley	.197	54-52	157	19	31	4	0	8	21	59	.376	16	0	48	2	.272	0	2	2-2	56	4	6	.909
Miller, Jackie	.196	37-13	46	6	9	1	0	1	8	13	.283	13	0	17	0	.367	1	0	0-1	2	1	1	.750
Blake, Darian	.120	36-24	50	8	6	2	0	0	2	8	.160	7	0	16	0	.228	0	3	0-1	20	2	2	.917
McGann, Sarah	.250	4-0	4	1	1	0	0	0	0	1	.250	1	0	1	0	.400	0	0	0-0	0	0	0	.000
Beardsley, Jennifer	.000	33-0	2	16	0	0	0	0	0	0	.000	1	0	1	0	.333	0	0	0-1	0	0	0	.000
Thompson, Madison	.000	3-0	0	2	0	0	0	0	0	0	.000	0	0	0	0	.000	0	0	0-0	0	4	1	.800
Totals	.265	55-55	1511	253	401	48	6	48	221	605	.400	192	12	261	5	.352	6	26	29-36	1135	403	71	.956
Opponents	.239	55-55	1438	212	344	43	5	33	179	496	.345	193	35	292	0	.341	11	45	73-86	1132	475	56	.966 2
	(200) 55				(4.0) T			(a) E I			DI 1 1	r											
LOB - Team (368), Opp	(380). DP	s turned -	Team (7	), Opp	(19). 1	BB - T	eam	(3), Fral	ey 2, Gr	imes 1.	Picked of	t - Grii	mes 1, B	lake 1.									
$\rightarrow 2012 \text{ Over}$		it als in	~ 6+	4:04																			
→ 2012 Ove	rall P	IICHIN	ig Sta	uist	ics																		

Player W-L CG SHO/CBO SV IP ER BB SO WP HBP BK SFA SHA ERA APP GS Η R 2B 3B HR AB B/Avg. Kirk, Ashley 2.39 13-12 33 23 12 3/2 1 155.0 110 62 53 92 163 16 3 10 556 .198 6 8 1 4 18 Simmons, Brittany 2.81 11-11 9 0/2 164.1 158 90 0 11 638 39 23 2 66 61 94 19 .248 4 15 0 3 20 33 29 .303 9 0 Poole, Lauren 4.56 4-3 16 8 3 0/0 0 50.2 64 46 32 6 2 10 211 4 3 3 Thompson, Madison 11.31 0-0 4 0 0/0 0 8.2 12 14 14 11 3 2 0 2 33 .364 0 3 2 1 4 1 Totals 3.07 28-26 55 55 24 5/2 3 378.2 344 212 166 193 292 43 5 33 1438 .239 14 35 3 11 45 Opponents 3.77 26-28 55 55 26 5/0 377.1 401 253 203 192 261 48 48 1511 .265 12 11 6 26 1 6 29

PB - Team (12), Grimes 12, Opp (10). Pickoffs - Team (2), Grimes 2, Opp (2). SBA/ATT - Grimes (70-83), Kirk (34-37), Simmons (23-32), Poole (15-16), McGann (3-3), Thompson (1-1).

## └→ Sun Belt Conference Batting Statistics

Player	AVG	GP-GS	AB	R	Н	2B	3B	HR	RBI	ТВ	SLG%	BB	HBP	so	GDP	OB%	SF	SH	SB-ATT	РО	Α	Е	FLD%
Fraley, Maddelyn	.349	24-24	83	9	29	3	0	5	25	47	.566	7	1	8	0	.407	0	0	0-0	48	1	0	1.000
Hirsch, Lesley	.319	24-24	72	13	23	2	1	0	10	27	.375	10	1	14	0	.410	0	2	3-4	20	18	5	.884
Foster, Brooke	.315	24-24	89	16	28	6	1	5	13	51	.573	1	3	6	1	.344	0	3	5-6	40	32	9	.889
Rupp, Megan	.308	24-24	78	10	24	4	1	0	8	30	.385	6	1	8	0	.365	0	2	4-4	37	1	0	1.000
Grimes, Caitlin	.282	24-24	71	7	20	0	0	4	8	32	.451	13	0	12	0	.393	0	0	0-0	145	15	1	.994
Johnson, Lisa	.253	24-24	75	16	19	5	0	1	10	27	.360	18	1	7	1	.400	1	0	0-0	46	37	3	.965
Terry, Jordan	.239	22-14	46	4	11	2	0	0	6	13	.283	6	1	8	1	.340	0	0	0-0	17	23	2	.952
McCarroll, Ashley	.205	24-24	73	9	15	1	0	4	9	28	.384	7	0	19	1	.275	0	2	2-2	30	2	4	.889
Miller, Jackie	.200	18-5	20	3	4	0	0	1	5	7	.350	6	0	4	0	.370	1	0	0-0	0	0	0	.000
Hoff, Danielle	.191	18-18	47	6	9	0	0	1	5	12	.255	5	0	3	0	.269	0	1	0-0	99	3	5	.953
Blake, Darian	.143	13-11	21	5	3	1	0	0	1	4	.190	5	0	7	0	.308	0	2	0-0	10	1	0	1.000
Shields, Jessica	.000	17-0	2	5	0	0	0	0	0	0	.000	0	0	2	0	.000	0	0	0-1	0	0	0	.000
McGann, Sarah	.000	1-0	1	0	0	0	0	0	0	0	.000	0	0	0	0	.000	0	0	0-0	0	0	0	.000
Thompson, Madison	.000	2-0	0	2	0	0	0	0	0	0	.000	0	0	0	0	.000	0	0	0-0	0	0	0	.000
Beardsley, Jennifer	.000	17-0	0	8	0	0	0	0	0	0	.000	1	0	0	0	1.000	0	0	0-0	0	0	0	.000
Totals	.273	24-24	678	113	185	24	3	21	100	278	.410	85	8	98	4	.360	2	12	14-17	499	168	33	.953
Opponents	.238	24-24	631	85	150	21	2	14	70	217	.344	81	15	138	0	.336	5	21	35-42	499	207	26	.964

LOB - Team (148), Opp (139). DPs turned - Team (7), Opp (13). IBB - Team (1), Grimes 1, Opp (1).

## └→ Sun Belt Conference Pitching Statistics

Player	ERA	W-L	APP	GS	CG	SHO/CBO	SV	IP	н	R	ER	BB	so	2B	3B	HR	AB	B/Avg.	WP	HBP	BK	SFA	SHA
Kirk, Ashley	2.73	8-7	17	12	7	1/1	0	82.0	59	35	32	50	87	9	1	7	300	.197	2	3	0	1	8
Simmons, Brittany	2.86	4-3	17	11	4	0/1	2	80.2	84	43	33	27	49	11	0	5	317	.265	0	7	0	2	12
Poole, Lauren	9.55	1-0	4	1	0	0/0	0	3.2	7	7	5	4	2	1	1	2	14	.500	0	5	0	2	1
Totals	2.95	13-10	24	24	11	2/1	2	166.1	150	85	70	81	138	21	2	14	631	.238	2	15	0	5	21
Opponents	3.70	10-13	24	24	13	1/0	0	166.1	185	113	88	85	98	24	3	21	678	.273	14	8	2	2	12

PB - Team (8), Grimes 6, Bradshaw 2, Opp (2). Pickoffs - Team (1), Grimes 1. SBA/ATT - Grimes (16-22), Kirk (12-16), Simmons (10-14), Bradshaw (9-11), Poole (2-2), Cantler (1-1).



# IN REVIEW → results

Game date	<b>Opposing team</b> vs #11 Oklahoma State	Score 0-2 L	<b>r h e/ r h e</b>	Innings	Overall 0-0-0	Conference 0-0-		Attend	Time
Feb 10, 2012	vs Sam Houston State	0-2 L W 9-1	0-0-1 / 2-6-1	7 0-1-0 5	1-1-0	0-0-0	Kirk (L 0-1) Simmons (W 0-1	333 ) 287	1:50 1:52
Feb 11, 2012	vs Texas A&M CC	5-7 L	9-13-1 / 1-4-1 5-6-0 / 7-9-2	5	1-1-0	0-0-0		198	2:35
Feb 11, 2012	at #20 Houston	2-10 L	2-6-1 / 10-9-0	7	1-2-0	0-0-0	Poole (L)	198	2:55
Feb 12, 2012 Feb 17, 2012	NORTHERN ILLINOIS	W 8-3	8-8-1 / 3-3-2	7	2-3-0	0-0-0	Kirk (L 0-2) Simmons (W 2-0		2:07
Feb 17, 2012 Feb 17, 2012	MISSOURI STATE	W 5-0	5-9-0 / 0-3-1	7	3-3-0	0-0-0	Kirk (W 1-2)	100	2:07
Feb 19, 2012 Feb 19, 2012	WICHITA STATE	W 5-0 W 12-9	5-9-0 / 0-5-1 12-14-3 / 9-9-3		4-3-0	0-0-0	Simmons (W 3-0		2:00
Feb 24, 2012	vs Texas State	0-1 L	0-3-1 / 1-5-0	(9)	4-3-0	0-0-0	Simmons (L 3-1)	,	2:50 2 hr
Feb 24, 2012	vs Texas Tech	0-10 L	0-4-1 / 10-9-0	(8)	4-4-0	0-0-0	Kirk (L 1-3)	65	2:04
Feb 25, 2012	vs Stephen F. Austin	W 3-1	3-6-0 / 1-5-0	(8)	5-5-0	0-0-0	Simmons (W 4-1		2.04 2 hr
Feb 25, 2012	at Baylor	2-3 L	2-6-1 / 3-5-0	7	5-6-0	0-0-0	Kirk (L 1-4)	0	1:50
Feb 26, 2012	at #9 Baylor	1-2 L	1-2-2 / 2-5-3	7	5-7-0	0-0-0	Simmons (L 4-1)		1:50
Feb 29, 2012	#8 OKLAHOMA	1-2 L 1-4 L	1-2-2 / 2-3-3	7	5-8-0	0-0-0	Simmons (L 4-1)		1:50
Mar 02, 2012	vs Loyola Chicago	W 12-9	12-14-3 / 9-9-1		6-8-0	0-0-0	Poole (W 1-1)	0	2:13
Mar 02, 2012	at Tulsa	2-7 L	2-5-2 / 7-10-1	7	6-9-0	0-0-0	Simmons (L 4-4)		2:03
Mar 03, 2012	vs Austin Peay	W 13-2	13-10-0 / 2-2-0		7-9-0	0-0-0	Poole (W 1-1)	220	1:22
Mar 03, 2012	vs Austin Peay	W 4-3	4-5-4 / 3-6-0	(8)	8-9-0	0-0-0	Simmons (W 5-4		2:13
Mar 04, 2012	at Tulsa	1-6 L	1-4-1 / 6-9-2	(0)	8-10-0	0-0-0	Poole (L 2-3)	290	1:49
*Mar 10, 2012	at #11 Louisiana-1	6-7 L	6-10-0 / 7-9-1	(10)	8-11-0	0-0-0	Kirk (L 1-5)	- 270	3:26
* Mar 10, 2012	at #11 Louisiana-2	4-5 L	4-9-2 / 5-9-2	(10)	8-12-0	0-2-0	Kirk (L 1-6)	841	2:35
* Mar 11, 2012	at #11 Louisiana	4-11 L	4-8-1 / 11-11-1		8-13-0	0-3-0	Kirk (L 1-7)	1040	2:29
Mar 14, 2012	at #15 Baylor	1-2 L	1-3-1 / 2-10-0	(11)	8-14-0	0-3-0	Simmons (L 5-5)		2:40
* Mar 17, 2012	MIDDLE TENNESSEE-1		10-13-4 / 2-7-0	• •	9-14-0	1-3-0	Simmons (W 6-5		1:45
* Mar 17, 2012	MIDDLE TENNESSEE-2		8-11-2 / 4-11-1		10-14-0	2-3-0	Simmons (W 7-5	,	2:05
* Mar 18, 2012	MIDDLE TENNESSEE	W 7-3	7-7-2 / 3-9-1	7	11-14-0	3-3-0	Kirk (W 2-7)	200	2:05
Mar 21, 2012	vs Hartford	W 4-3	4-6-1 / 3-6-1	(9)	12-14-0	3-3-0	Simmons (W 8-5		2:20
Mar 22, 2012	vs Dartmouth	6-7 L	6-10-1 / 7-9-2	(8)	12-15-0	3-3-0	Poole (L 2-3)	50	2:35
* Mar 24, 2012	at FIU-1	W 9-4	9-8-2 / 4-5-5	7	13-15-0	4-3-0	Simmons (W 9-5		2:20
* Mar 24, 2012	at FIU-2	1-5 L	1-5-2 / 5-5-2	7	13-16-0	4-4-0	Kirk (L 2-8)	241	2:05
* Mar 25, 2012	at FIU	5-6 L	5-8-1 / 6-10-0	(8)	13-17-0	4-5-0	Simmons (L 9-6)	0	2:45
* Mar 31, 2012	WKU-1	W 9-8	9-9-2 / 8-8-1	7	14-17-0	5-5-0	Poole (W 3-3)	205	2:25
* Mar 31, 2012	WKU-2	W 4-3	4-7-2 / 3-3-2	7	15-17-0	6-5-0	Kirk (W 3-8)	205	2:00
* Apr 01, 2012	WKU	6-6 T	6-7-3 / 6-9-0	7	15-17-1	6-5-1	None	210	2:20
* Apr 06, 2012	FLORIDA ATLANTIC-1	3-5 L	3-2-0 / 5-11-0	(8)	15-18-1	6-6-1	Simmons (L 9-7)	155	2:00
* Apr 06, 2012	FLORIDA ATLANTIC-2	W 8-0	8-13-0 / 0-2-3	5	16-18-1	7-6-1	Kirk (W 4-8)	155	1:22
* Apr 07, 2012	FLORIDA ATLANTIC	W 9-1	9-7-0 / 1-4-1	5	17-18-1	8-6-1	Kirk (W 5-8)	110	1:13
Apr 11, 2012	TEXAS STATE-1	0-6 L	0-5-7 / 6-10-1	7	17-19-1	8-6-1	Simmons (L 9-8)	120	1:55
Apr 11, 2012	TEXAS STATE-2	W 7-1	7-11-0 / 1-7-0	7	18-19-1	8-6-1	Kirk (W 6-8)	120	2:00
* Apr 14, 2012	at ULM-1	1-2 L	1-5-1 / 2-1-1	7	18-20-1	8-7-1	Kirk (L 6-9)	-	1:52
* Apr 14, 2012	at ULM-2	1-2 L	1-9-3 / 2-6-0	7	18-21-1	8-8-1	Simmons (L 9-9)	364	1:52
* Apr 15, 2012	at ULM	W 4-1	4-7-1 / 1-1-0	7	19-21-1	9-8-1	Kirk (W 7-9)	133	2:03
Apr 18, 2012	at #6 Oklahoma	4-9 L	4-5-1 / 9-10-1	7	19-22-1	9-8-1	Simmons (L 9-10	) 558	2:08
* Apr 21, 2012	SOUTH ALABAMA-1	W 2-1	2-4-0 / 1-6-1	7	20-22-1	10-8-1	Kirk (W 8-9)	212	2:10
* Apr 21, 2012	SOUTH ALABAMA-2	1-3 L	1-7-3 / 3-5-0	(10)	20-23-1	10-9-1	Kirk (L 8-10)	210	3:05
* Apr 22, 2012	SOUTH ALABAMA	0-2 L	0-4-1 / 2-6-0	7	20-24-1	10-10-1	Kirk (L 8-11)	210	2:04
* Apr 28, 2012	at Troy-1	W 3-0	3-9-0 / 0-2-1	7	21-24-1	11-10-1	Kirk (W 9-11)	-	1:50
* Apr 28, 2012	at Troy-2	W 4-1	4-8-1 / 1-6-1	7	22-24-1	12-10-1	Simmons (W 10-	10) 348	1:50
* Apr 29, 2012	at Troy	W 4-3	4-8-0 / 3-4-2	7	23-24-1	13-10-1	Kirk (W 10-11)	279	1:58
May 02, 2012	STEPHEN F. AUSTIN	W 3-2	3-9-1 / 2-2-0	7	24-24-1	13-10-1	Kirk (W 11-11)	250	2:00
May 05, 2012	NW STATE-1	W 17-8	17-13-1 / 8-7-3	3 5	25-24-1	13-10-1	Simmons (W 11-	10) -	1:50
May 05, 2012	NW STATE-2	W 5-1	5-12-0 / 1-3-1	7	26-24-1	13-10-1	Poole (W 4-3)	310	1:45
\$ May 09, 2012	vs Western Kentucky	1-3 L	1-3-1 / 3-6-0	7	26-25-1	13-10-1	Kirk (L 11-12)	634	2:00
•	vs Florida Atlantic	W 3-0	3-5-0 / 0-3-2	7	27-25-1	13-10-1	Kirk (W 12-12)	592	1:39
\$ May 11, 2012		W 8-0	8-12-0 / 0-1-1		28-25-1	13-10-1	Kirk (W 13-12)	549	1:50
\$ May 11, 2012	vs Louisiana	1-5 L	1-6-0 / 5-5-0	7	28-26-1	13-10-1	Simmons (L 11-1	1) 549	2:05



IN REVIEW → game bests

→ Individual Batting	,
At-Bats Ashley McCarroll at Louisiana (3/10/12 Brooke Foster at Louisiana (3/10/12	2)
Runs Scored(10 time	
Hits	<i>,</i>
Lisa Johnson at Louisiana (3/10/12 Brooke Foster at Troy (4/28/12	
RBIs	
Ashley McCarroll vs. Austin Peay (3/10/12 Maddelyn Fraley vs. Texas State (4/11/12	2)
Doubles Lisa Johnson at Louisiana (3/10/12 Maddelyn Fraley vs. Texas State (4/11/12	2)
Triples	
Home Runs	
Total Bases	
Walks	
Sacrifice Hits Darian Blake at Louisiana (3/10/12	
Sacrifice Flies	
Stolen Bases Brooke Foster vs. Stephen F. Austin (5/2/12	
Hit By Pitch	
Caught Stealing	
Runners LOB Maddelyn Fraley at FIU (3/24/12	
→ Individual Fielding	
Putouts	
Assists	
Errors Brooke Foster vs. Middle Tennessee (3/17/12 Jordan Terry vs. Texas State (4/11/12	2)
Passed Balls Caitlin Grimes vs. Houston (2/12/12	
→ Individual Pitching	
Innings Pitched	
Strikeouts14 Ashley Kirk vs. Missouri State (2/17/12	

# └→ Team Fielding

Putouts	
	at Baylor (3/14/12)
Assists	
	vs. Houston (2/12/12)
Errors	7
	vs. Texas State (4/11/12)
Passed Balls	2
	vs. Houston (2/12/12)
Double Plays Turned	1
	(seven times)

# └→ Team Pitching

Innings Pitched	
0	vs. Baylor (3/14/12
Strikeouts	
V	s. Missouri State (2/17/12

→ Team Batting
At-Bats
at Louisiana (3/10/12)
Runs Scored17
vs. Northwestern State (5/2/12)
Hits
vs. Wichita State (2/19/12)
vs. Loyola Chicago (3/10/12)
RBIs
vs. Northwestern State (5/2/12)
Doubles4
vs. Texas State (4/11/12)
Triples
vs. Wichita State (2/19/12)
Home Runs
vs. Austin Peay (3/3/12)
Total Bases25
vs. Loyola Chicago (3/10/12)
Walks10
Austin Peay (3/3/12)
Sacrifice Hits
at Louisiana (3/10/12))
Sacrifice Flies
(six times)
Stolen Bases
vs. Northern Illiniois (2/17/12)
Hit By Pitch
at ULM (4/15/12)
Caught Stealing1
(seven times)
Strikeouts14
vs. Oklahoma (2/29/12)

RECORDS

In May of 2002, North Texas athletic director Rick Villarreal announced that the Mean Green would field a Div. I softball team for the first time in 16 years. The team would assemble in the fall of 2003 with the spring of 2004 being the team's first season. Denia Park in Denton was selected as the team's home field and was the site of North Texas' first win of the 2004 season.

When North Texas opened its season against Texas A&M in 2004, it marked the second time in school history that North Texas has sponsored softball. For four years from 1985-88, NT sanctioned a team while it was a member of the Southland Conference. The program struggled with limited scholarships and four head coaches in as many seasons, compiling an overall record of 37-136 and going 11-38 in conference play.

Highlights from that era are few and far between, although the Lady Eagles, as they were called then, left a few marks worth remembering. In 1985, Jearlynn Johnson shared the conference lead in home runs. That same season, pitcher Gayle Edwards shared the league record for most complete games in a tournament. In 1988, Kris Fletcher led the Southland in doubles.

#### 2004

The Mean Green swept a doubleheader against Northwood on Feb. 10 at Denia Park, snapping a six-game losing streak. Freshman pitcher Katy Maxey won the first game, 3-1, while junior lefthander Mandy Hacker shutout Northwood in the nightcap, 5-0. The friendly confines of Denia Park proved to be just that for the Mean Green; NT went 13-13 at home.

On the road, North Texas managed only nine wins with seven of them coming down the stretch. The Mean Green's schedule proved to be a daunting task. The NT squad faced nine teams ranked in the NFCA/USA Today Top 25 Poll, including No.1 UCLA and No. 2 Arizona.

#### 2005

North Texas returned all its starters for the Mean Green's second season and a new head coach, Kelly Burns. Highlights from the 2005 season include the capturing of the Tulsa Invite championship, six conference victories and two wins in the Sun Belt Conference Tournament.

Senior Stephanie Cranmer was named All-Sun Belt both of her years at North Texas and left the program as the team's leader in batting average, hits, multiple-hit games and on-base percentage.

#### 2006

In its third year, the Mean Green softball team continued to take steps towards becoming a top program. Its largest steps came on the offensive side, where North Texas set a number of individual and team records. In 2006, the Mean Green set or tied eight individual batting game records and four team batting game records. Almost all the players saw their offensive numbers jump dramatically from the previous year.

Susan Waters became the most decorated player in the young history of the program. She set the single-season home run record at North Texas in 2006 with 18 long balls and is the career record holder with 49. She set 10 single-season marks in 2006 and currently holds 11 career records at North Texas. She was named first-team All-Sun Belt two years in a row and became the first softball student-athlete at North Texas to be named ESPN The Magazine Academic All-District in 2006.

As a team, the Mean Green hit 44 home runs in 60 games in 2006, almost doubling last year's total of 23. Sophomore Kristina Fowler hit the team's 44th home run during the tournament. The three-run home run helped defeat Western Kentucky for the second time. Fowler proved to be a thorn in the Hilltoppers' side; she posted the game-winning hit in both wins against Western Kentucky. She also picked up both of the wins in the circle in those games. She finished the tournament with a 2-1 record and was named to the all-tournament team. She led the team with five runs batted in during the tournament and batted .400 in the four games.

Classmate Katya Muller joined her on the all-tournament team. She finished the season on a 13-game hitting streak, setting a school record. She posted three two-hit games and led the team with seven hits in the tournament. The shortstop batted .538 in the tournament and finished her sophomore season hitting with a .332 average. The .332 average is a single-season best. Her 69 hits during the season is also a single-season record, surpassing Stephanie Cranmer's 66 hits set in 2004.

#### 2007

In 2007, the Mean Green played in its brand new softball complex; Lovelace Stadium. Located in Mean Green Village next to the soccer field, Lovelace Stadium provided a true home-field advantage for the Mean Green. The team also had a locker room and training facilities near the field.

Also in 2007, North Texas picked up two historic wins. The Mean Green defeated Texas Tech, 4-2, on the road. In the Sun Belt Tournament, NT upset top-seeded Louisiana-Lafayette. The victory against the Ragin' Cajuns was the first in the series for the Mean Green and handed ULL its first loss in Sun Belt tournament history.

#### Notable Firsts In 2004

▶ The Mean Green's first hit of the 2004 inaugural season was a big one - a home run by freshman Susan Waters that tied the game against No. 18 Texas A&M by the score of 1-1 on Feb. 4. With the home run Waters also posted the team's first run scored and RBI. Other firsts during NT's opening game: At-Bat: Katy Maxey

Single: Stephanie Cranmer Walk: Katy Maxey Stolen Base: Ana Vega Putout: Heather Bostic First Pitch: Mandy Hacker First Strikeout: Mandy Hacker

▶ The Mean Green's first double of the 2004 season came against Pacific on Feb. 6. Junior **Ana Vega** posted her first hit in a Mean Green uniform with the tally.

▶ North Texas held its first lead in its fifth game against Northwestern State on Feb. 7. The Mean Green held a 2-0 lead after two innings of play. Northwestern State came back to defeat NT, 7-2.

▶ North Texas won its first game in the new era of Mean Green softball on Tuesday, Feb. 10 against Northwood. **Katy Maxey** secured the first victory for NT.

• Kelei Walker posted NT's first triple in the new program on Feb. 15 against UMKC.

• Susan Waters became the first Mean Green player to hit two home runs in a single game on Saturday, March 20 against NW OSU.

▶ The Mean Green won its first conference game as the newest member of the Sun Belt Conference, defeating Middle Tennessee State, 7-2, on April 17.

• Stephanie Cranmer became the first Mean Green player to post four hits in a single game against Louisiana-Lafayette on Sunday, April 25. North Texas placed two players on the All-Sun Belt First Team. For the first time in the history of the program, two players were named all-conference. Susan Waters was named to the first-team All-Sun Belt for the second year in a row, while Katya Muller received All-Sun Belt honors for the first time.

Waters and Muller led the Mean Green in most offensive categories. In her final season, Waters set four single-season season records. The third baseman finished the season batting a school-record .341. She also set records with 45 run scored, 23 walks and an on-base percentage of .422. In total, she holds 13 single-season records.

Muller had another stellar season for the Mean Green. She led the team with 63 hits, 13 doubles and two triples. She finished just behind Waters with a .332 hitting percentage, matching her sophomore year mark. She posted seven home runs, three of which were hit against Louisiana-Lafayette during the regular season.

The Mean Green also continued to be a national leader in double plays. Throughout the season, North Texas was ranked first or second in double plays per game.

#### 2008

TJ Hubbard, an assistant for the Mean Green through its entire existance, started his first year at the helm of North Texas for the 2007-08 season. The 2008 team won a school record 27 games and picked up wins against Oklahoma State, Texas Tech and Creighton. Lovelace Stadium proved to be a home-field advantage with the Mean Green going 14-9 in its home venue.

Katya Muller and Mallory Cantler were named firstteam all-conference with Muller earning the nod for the second straight year. Muller left the program as the school's all-time hit leader. Cantler was also named to the Sun Belt Conference All-Tournament Team, and finished her freshman campaign by setting single-season records in batting average, hits and doubles.

As a team, North Texas set team bests in wins, batting average, runs scored, hits, doubles, total bases, slugging percentage and RBI.

#### 2009

In 2009, North Texas became the fastest team to reach the 20-win mark, posted the second-most wins and the best winning percentage in school history.

For the third straight year, the Mean Green had two players named to the All-Sun Belt team. Mallory Cantler was named to the first team for the second straight year, while Mariza Martinez was named to the second team. Martinez also became the first North Texas player to be named to the Louisville Slugger/NFCA All-Central Region First Team.

#### 2010

North Texas recorded many firsts in 2010: its first winning season (29-20), the most wins in school history (29), a school-record 52 home runs. The Mean Green also picked up big wins against nationallyranked opponents: No. 15 Texas and No. 24 Baylor. North Texas posted its highest finish in the Sun Belt (third) and tied its best finish in the conference tournament (2-2, third).

For the first time, the Mean Green had three players named to the All-Sun Belt team. Mallory Cantler was named to the first team for the third straight year, while Mariza Martinez was named to the second team a second straight time. Ashley Lail became the first North Texas pitcher to receive all-conference honors after being named to the second team.

Fellow senior pitcher Kayla Lawson was named to the Sun Belt Conference All-Tournament Team after picking up the win against Florida Atlantic in the tournament. Lawson had her best year, posting a 2.21 ERA and an 8-4 record.

Head coach TJ Hubbard picked up his 60th career win in 2010, becoming the winningest softball coach at North Texas. He finished the season with a winloss record of 82-81 after three years as head coach.

#### 2011

The 2011 softball season was a roller-coaster ride for the Mean Green, full of ups and downs and twists and turns. A senior-heavy team was full of experience and the early part of the season showcased that potential. A tournament title and big home wins propelled the Mean Green up, but tough losses on the road and shaky play against conference opponents brought the season to an early halt with a miss of the conference tournament.

The Mean Green continued to set team and individual records under head coach T.J. Hubbard. North Texas set two single-game individual records and tied six, and recorded five single-game team records. Seven career records were set in 2011.

Cantler and Martinez went on to leave North Texas as two of the most decorated North Texas softball players in school history. Cantler became the first softball player at North Texas to earn all-Sun Belt honors four consecutive years. She earned first-team honors her first three years and capped her senior season with second-team accolades.

Cantler set the career doubles record in 2011 and came up two hits shy of tying the career hit record at North Texas. She finished second in career hits and RBI and left North Texas holding five career batting records and four season batting records. The senior led the Mean Green in 2011 with a .319 batting average, 51 hits, 32 RBI and nine home runs.

Martinez set the career runs record in 2011 against South Alabama. She also holds the career stolen base record and is second in career home runs with 36. She finished second on the team in 2011 with eight. She left North Texas with her name in the top 3 of 14 career school records.

#### 2012

The 2012 Mean Green softball team won eight of its last 10 games to record its second winning season in school history at 28-26-1. Faced with one of its toughest schedules, North Texas struggled against the nationally-ranked teams but won the majority of its games at home and set a program best in conference play.

North Texas entered the conference tournament in Florida on a six-game winning streak as the No. 4





seed. After dropping the opening game against WKU, North Texas responded with two wins and lost in the semi-finals to top-seeded Louisiana-Lafayette. The third-place finish tied a program best.

The 28 wins were the second-most victories compiled in a single-season in school history and the 26 losses the second fewest. Only the 2010 team accomplished more than the 2012 squad. In conference play, North Texas set a program record with 13 wins.

The Mean Green set four team records in 2012: runs scored, RBI, walks and strikeouts. The records epitomized the team's season. Head coach T.J. Hubbard emphasized patience at the plate in 2012, and the result was a lot of walks and more at-bats, which led to more runs and RBI.

The pitching squad had one of its best seasons, recording the most strikeouts in a single-season and the second-lowest ERA. Ashley Kirk was named to the all-tournament team at the Sun Belt Conference Tournament, leading the Mean Green to its two wins.

Maddelyn Fraley produced one of the top singleseason performances at North Texas. She capped her season by receiving first-team All-Sun Belt honors at designated player. She finished her senior season by leading the team with a .322 batting average, 13 home runs and 47 RBI. Fraley knocked in the second-most RBI in school history and third most home runs.

#### $\rightarrow$ **ALL-TIME RESULTS**

**RECORDS** → all-time results

2004 (Overall: 22-57, 6-14 Sun Belt)	
2/4	at Texas A&ML, 6-1 (6)
2/6	vs. University of Pacific!L, 10-2 (5)
2/6	vs. Auburn !L, 7-2
2/7	vs. Wichita State!L, 11-2
2/7	vs. Northwestern State!L, 7-2
2/8	at Baylor!L, 3-0
2/10	NORTHWOOD
2/14	vs. Bethune Cookman=L, 4-0
2/14	vs. Kansas=L, 8-1
2/14	vs. KentuckyL, 6-3 (8)
2/15	vs. UMKC=L, 3-1
2/18	at #4 OklahomaL, 7-2; L, 5-4
2/19	SAM HOUSTON STATE L, 6-3
2/20	CREIGHTON% W, 8-0
2/20	SW MISSOURI STATE% W, 5-4
2/21	#21 OKLAHOMA STATE% L, 8-2
2/21	NEW MEXICO%L, 3-1
2/22	WICHITA STATE%L, 4-0
2/22	UT-ARLINTON%
2/27	vs. Marshall^ L, 4-0
2/27	at Chattanooga^L, 5-1
2/28	vs. #9 Alabama^L, 8-0 (5)
2/28	vs. UT-Martin^ L, 5-1
2/29	vs. Buffalo^ L, 2-1
2/29	vs. Tennessee Tech^L, 1-0
3/2	at Oklahoma StateW, 4-2
3/5	at No. 2 Arizona@L, 11-0 (5)
33/6	vs. UTEP@W. 9-1
3/6	vs. Indiana@L, 8-3
3/7	vs. Northern Iowa@L, 6-0
3/11	vs. No. 23Oregon State University+ L, 9-0 (5)
3/12	vs. No. 1 UCLA+L, 6-0
3/12	at No. 15 Fresno State+L, 8-0 (6)
3/13	vs. San Diego State+L, 1-0
3/13	vs. Long Beach State+L, 1-0
3/14	vs. Utah+L, 4-0 (8)
3/16	at Cal State Northridge L, 9-0 (6)/L, 3-1
3/20	NW OKLA STATE W, 9-1 (5)/L, 2-1 (8)
3/23	UT-ARLINGTON L, 10-2
3/26	HARVARD# L, 8-0
3/26	NORTHERN COLORADO#W, 8-7 (8)
3/27	NEW MEXICO# W, 7-1
3/27	NORTHERN COLORADO#W, 11-3 (5)
3/28	HARVARD#W, 4-3 (8)
3/28	NEW MEXICO#W, 7-6
3/30	PRAIRIE VIEW A&M
4/6	at Wichita State L, 3-0/L, 5-0
4/10	at Florida International* L, 2-0/L, 7-2 at Florida International* L, 8-4/L, 3-2 (8)
4/11	at Florida International <sup>*</sup> L, 8-4/L, 5-2 (8) MIDDLE TENNESSEE <sup>*</sup> W, 7-2/L, 2-0
4/17	
4/18	MIDDLE TENNESSEE* L, 16-2 (5)/L, 11-1
4/21 <b>4/24</b>	at UT-ArlingtonL, 2-1 UL-LAFAYETTE*L, 3-0/L, 3-1
	UL-LAFAYETTE*L, 1-0 (8)/L, 9-3
<b>4/25</b> 4/28	at Baylor L, 4-0/L, 8-3
4/28 5/1	at New Mexico State*L, 6-4/W, 4-2
5/1	at New Mexico State*
5/2	at Western Kentucky* W, 3-1/L, 1-0
5/9	at Western Kentucky
5/9	vs. Western Kentucky <sup>\$</sup> W, 2-0
5/13	vs. western Kentuckys
5/14	vs. New Mexico State\$L, 4-2
	· · · · · · · · · · · · · · · · · · ·

Bold indicates home game
* - Sun Belt Conference game
! (Baylor Tournament)
= (UT-San Antonio Tournament)
% (North Texas/Betlin Round-Up)
^ (Frost Cutlery Classic)
@ (Hillenbrand Classic) -
+ (Hedrick's Hallowell Chevrolet Classic)
# (Mean Green / Wells Fargo Classic)
\$ Sun Belt Conference Tournament
2005 (Overall: 15-38, 6-14 Sun Belt)

2005 (	Overall: 15-56, 0-14 Sull Delt)
2/4	at No. 23 Texas A&ML, 8-0 (5)
2/11	vs. Centenary!L, 3-0
2/12	at UTSA!L, 9-0 (5)
2/13	vs. UTEP!L, 1-0 (8)
2/13	vs. Texas A&M Corpus Christi! L, 1-0
2/15	at Texas StateW, 2-1
2/19	vs. Lipscomb#L, 5-1
2/19	vs. Creighton# L, 7-1
2/19	vs. Lipscomb#L, 6-5
2/20	vs. Creighton#L, 1-0 (8)
2/20	at No.14 Oklahoma#L, 5-1
2/22	at Stephen F. AustinW, 8-5
2/25	NEW MEXICO\$ W, 8-6
2/25	SOUTHWEST MISSOURI\$L, 1-0 (9)
2/26	TEXAS A&M-CORPUS CHRISTI\$ L, 4-2
2/28	vs. Western Michigan L, 1-0
3/4	vs. Wichita State%L, 5-1
3/4	vs. Oklahoma State%W, 4-3
3/5	vs. Louisiana-Monroe%W, 4-3 (9)
3/5	at Tulsa%W, 4-2
5/5	at 1 u13a /0 vv, +-2
3/6	vs. Wisconsin%W, 3-1
	vs. Wisconsin%W, 3-1 STEPHEN F. AUSTINL, 10-8
3/6	vs. Wisconsin%W, 3-1 STEPHEN F. AUSTINL, 10-8 at Oklahoma StateL, 2-0
3/6 <b>3/15</b>	vs. Wisconsin%W, 3-1 <b>STEPHEN F. AUSTINL, 10-8</b> at Oklahoma StateL, 2-0 at No. 6 TexasL, 4-1/L, 2-0
3/6 <b>3/15</b> 3/18	vs. Wisconsin%W, 3-1 <b>STEPHEN F. AUSTINL, 10-8</b> at Oklahoma StateL, 2-0 at No. 6 TexasL, 4-1/L, 2-0 <b>No. 8 OKLAHOMA</b> L, 9-1 (5)
3/6 3/15 3/18 3/23	vs. Wisconsin%W, 3-1 <b>STEPHEN F. AUSTINL, 10-8</b> at Oklahoma StateL, 2-0 at No. 6 TexasL, 4-1/L, 2-0
3/6 3/15 3/18 3/23 3/30	vs. Wisconsin%W, 3-1 <b>STEPHEN F. AUSTINL, 10-8</b> at Oklahoma StateL, 2-0 at No. 6 TexasL, 4-1/L, 2-0 <b>No. 8 OKLAHOMA</b> L, 9-1 (5)
3/6 3/15 3/18 3/23 3/30 4/5	vs. Wisconsin%W, 3-1 <b>STEPHEN F. AUSTINL, 10-8</b> at Oklahoma StateL, 2-0 at No. 6 TexasL, 4-1/L, 2-0 <b>No. 8 OKLAHOMA</b> L, 9-1 (5) at Wichita StateL, 5-2 <b>FIU*</b> L, 5-3/L, 5-0 <b>FIU*</b> L, 9-2/L, 4-1
3/6 3/15 3/18 3/23 3/30 4/5 4/9	vs. Wisconsin%W, 3-1 <b>STEPHEN F. AUSTINL, 10-8</b> at Oklahoma StateL, 2-0 at No. 6 TexasL, 4-1/L, 2-0 <b>No. 8 OKLAHOMA</b> L, 9-1 (5) at Wichita StateL, 5-2 <b>FIU*</b> L, 5-3/L, 5-0 <b>FIU*</b> L, 9-2/L, 4-1 at Middle Tennessee*W, 10-6,/W, 2-0
3/6 3/15 3/18 3/23 3/30 4/5 4/9 4/10	vs. Wisconsin%W, 3-1 <b>STEPHEN F. AUSTINL, 10-8</b> at Oklahoma StateL, 2-0 at No. 6 TexasL, 4-1/L, 2-0 <b>No. 8 OKLAHOMA</b> L, 9-1 (5) at Wichita StateL, 5-2 <b>FIU*</b> L, 5-3/L, 5-0 <b>FIU*</b> L, 9-2/L, 4-1 at Middle Tennessee*W, 10-6,/W, 2-0 at Middle Tennessee*W, 3-1/L, 1-0
3/6 3/15 3/18 3/23 3/30 4/5 4/9 4/10 4/16	vs. Wisconsin%W, 3-1 <b>STEPHEN F. AUSTINL, 10-8</b> at Oklahoma StateL, 2-0 at No. 6 TexasL, 4-1/L, 2-0 <b>No. 8 OKLAHOMA</b> L, 9-1 (5) at Wichita StateL, 5-2 <b>FIU*L</b> , 5-3/L, 5-0 <b>FIU*L</b> , 9-2/L, 4-1 at Middle Tennessee*W, 10-6,/W, 2-0 at Middle Tennessee*W, 3-1/L, 1-0 at Louisiana-Lafayette*L, 1-0/L, 12-1 (5)
3/6 3/15 3/18 3/23 3/30 4/5 4/9 4/10 4/16 4/17	vs. Wisconsin%W, 3-1 <b>STEPHEN F. AUSTINL, 10-8</b> at Oklahoma StateL, 2-0 at No. 6 TexasL, 4-1/L, 2-0 <b>No. 8 OKLAHOMA</b> L, 9-1 (5) at Wichita StateL, 5-2 <b>FIU*</b> L, 5-3/L, 5-0 <b>FIU*</b> L, 9-2/L, 4-1 at Middle Tennessee*W, 10-6,/W, 2-0 at Middle Tennessee*W, 3-1/L, 1-0
3/6 3/15 3/18 3/23 3/30 4/5 4/9 4/10 4/16 4/17 4/23	vs. Wisconsin%W, 3-1 <b>STEPHEN F. AUSTINL, 10-8</b> at Oklahoma StateL, 2-0 at No. 6 TexasL, 4-1/L, 2-0 <b>No. 8 OKLAHOMA</b> L, 9-1 (5) at Wichita StateL, 5-2 <b>FIU*</b> L, 5-3/L, 5-0 <b>FIU*</b> L, 9-2/L, 4-1 at Middle Tennessee*W, 10-6,/W, 2-0 at Middle Tennessee*W, 10-6,/W, 2-0 at Louisiana-Lafayette*L, 1-0/L, 12-1 (5) at Louisiana-Lafayette*L, 4-2/L, 12-1 (5) <b>BAYLOR</b> L, 9-7
3/6 3/15 3/18 3/23 3/30 4/5 4/9 4/10 4/16 4/17 4/23 4/24	vs. Wisconsin%W, 3-1 <b>STEPHEN F. AUSTIN</b> L, <b>10-8</b> at Oklahoma StateL, 2-0 at No. 6 TexasL, 4-1/L, 2-0 <b>No. 8 OKLAHOMA</b> L, 9-1 (5) at Wichita StateL, 5-2 <b>FIU*</b> L, 5-3/L, 5-0 <b>FIU*</b> L, 5-3/L, 5-0 <b>FIU*</b> L, 9-2/L, 4-1 at Middle Tennessee*W, 10-6,/W, 2-0 at Middle Tennessee*L, 1-0/L, 12-1 (5) at Louisiana-Lafayette*L, 1-0/L, 12-1 (5) <b>BAYLOR</b> L, 9-7 <b>NEW MEXICO STATE*</b> L, 1-0/W, 3-2
3/6 3/15 3/18 3/23 3/30 4/5 4/9 4/10 4/16 4/17 4/23 4/24 4/27	vs. Wisconsin%W, 3-1 <b>STEPHEN F. AUSTINL, 10-8</b> at Oklahoma StateL, 2-0 at No. 6 TexasL, 4-1/L, 2-0 <b>No. 8 OKLAHOMA</b> L, 9-1 (5) at Wichita StateL, 5-2 <b>FIU*</b> L, 5-3/L, 5-0 <b>FIU*</b> L, 5-3/L, 5-0 <b>FIU*</b> L, 9-2/L, 4-1 at Middle Tennessee*W, 10-6,/W, 2-0 at Middle Tennessee*W, 10-6,/W, 2-0 at Louisiana-Lafayette*L, 1-0/L, 12-1 (5) <b>BAYLOR</b> L, 9-7 <b>NEW MEXICO STATE*</b> L, 1-0/W, 3-2 <b>NEW MEXICO STATE*</b> L, 3-1/W, 5-2
3/6 3/15 3/18 3/23 3/30 4/5 4/9 4/10 4/16 4/17 4/23 4/24 4/27 4/20	vs. Wisconsin%W, 3-1 <b>STEPHEN F. AUSTINL, 10-8</b> at Oklahoma StateL, 2-0 at No. 6 TexasL, 4-1/L, 2-0 <b>No. 8 OKLAHOMA</b> L, 9-1 (5) at Wichita StateL, 5-2 <b>FIU*</b> L, 5-3/L, 5-0 <b>FIU*</b> L, 5-3/L, 5-0 <b>FIU*</b> L, 9-2/L, 4-1 at Middle Tennessee*W, 10-6,/W, 2-0 at Middle Tennessee*W, 10-6,/W, 2-0 at Louisiana-Lafayette*L, 1-0/L, 12-1 (5) at Louisiana-Lafayette*L, 4-2/L, 12-1 (5) <b>BAYLOR</b> L, 9-7 <b>NEW MEXICO STATE*</b> L, 1-0/W, 3-2 <b>NEW MEXICO STATE*</b> L, 3-1/W, 5-2 at No. 10 OklahomaL, 11-3 (5)
3/6 3/15 3/18 3/23 3/30 4/5 4/9 4/10 4/16 4/17 4/23 4/24 4/27 4/20 5/1	vs. Wisconsin%W, 3-1 <b>STEPHEN F. AUSTINL, 10-8</b> at Oklahoma StateL, 2-0 at No. 6 TexasL, 4-1/L, 2-0 <b>No. 8 OKLAHOMA</b> L, 9-1 (5) at Wichita StateL, 5-2 <b>FIU*</b> L, 5-3/L, 5-0 <b>FIU*</b> L, 5-3/L, 5-0 <b>FIU*</b> L, 9-2/L, 4-1 at Middle Tennessee*W, 10-6,/W, 2-0 at Middle Tennessee*W, 10-6,/W, 2-0 at Louisiana-Lafayette*L, 1-0/L, 12-1 (5) <b>BAYLOR</b> L, 9-7 <b>NEW MEXICO STATE*</b> L, 1-0/W, 3-2 <b>NEW MEXICO STATE*</b> L, 3-1/W, 5-2
3/6 3/15 3/18 3/23 3/30 4/5 4/9 4/10 4/16 4/17 4/23 4/24 4/27 4/20 5/1 5/4	vs. Wisconsin%W, 3-1 <b>STEPHEN F. AUSTINL, 10-8</b> at Oklahoma StateL, 2-0 at No. 6 TexasL, 4-1/L, 2-0 <b>No. 8 OKLAHOMA</b> L, 9-1 (5) at Wichita StateL, 5-2 <b>FIU*</b> L, 5-3/L, 5-0 <b>FIU*</b> L, 5-3/L, 5-0 <b>FIU*</b> L, 9-2/L, 4-1 at Middle Tennessee*W, 10-6,/W, 2-0 at Middle Tennessee*W, 10-6,/W, 2-0 at Louisiana-Lafayette*L, 1-0/L, 12-1 (5) at Louisiana-Lafayette*L, 1-0/L, 12-1 (5) <b>BAYLOR</b> L, 9-7 <b>NEW MEXICO STATE*</b> L, 1-0/W, 3-2 <b>NEW MEXICO STATE*</b> L, 1-0/W, 3-2 <b>NEW MEXICO STATE*</b> L, 3-1/W, 5-2 at No. 10 OklahomaL, 11-3 (5) <b>WESTERN KENTUCKY*L, 2-0/L, 9-6</b> <b>WESTERN KENTUCKY*L, 8-3/W, 11-4</b>
3/6 3/15 3/18 3/23 3/30 4/5 4/9 4/10 4/16 4/17 4/23 4/24 4/27 4/20 5/1 5/4 5/7	vs. Wisconsin%W, 3-1 <b>STEPHEN F. AUSTINL, 10-8</b> at Oklahoma StateL, 2-0 at No. 6 TexasL, 4-1/L, 2-0 <b>No. 8 OKLAHOMA</b> L, 9-1 (5) at Wichita StateL, 5-2 <b>FIU*</b> L, 5-3/L, 5-0 <b>FIU*</b> L, 5-3/L, 5-0 <b>FIU*</b> L, 9-2/L, 4-1 at Middle Tennessee*W, 10-6,/W, 2-0 at Middle Tennessee*W, 10-6,/W, 2-0 at Louisiana-Lafayette*L, 1-0/L, 12-1 (5) at Louisiana-Lafayette*L, 1-0/L, 12-1 (5) <b>BAYLOR</b> L, 9-7 <b>NEW MEXICO STATE*</b> L, 1-0/W, 3-2 <b>NEW MEXICO STATE*</b> L, 3-1/W, 5-2 at No. 10 OklahomaL, 11-3 (5) <b>WESTERN KENTUCKY*</b> L, 8-3/W, 11-4 <b>New Mexico State^</b> W, 2-0
3/6 3/15 3/18 3/23 3/30 4/5 4/9 4/10 4/16 4/17 4/23 4/24 4/27 4/20 5/1 5/4 5/7 5/8	vs. Wisconsin%W, 3-1 <b>STEPHEN F. AUSTINL, 10-8</b> at Oklahoma StateL, 2-0 at No. 6 TexasL, 4-1/L, 2-0 <b>No. 8 OKLAHOMA</b> L, 9-1 (5) at Wichita StateL, 5-2 <b>FIU*</b> L, 5-3/L, 5-0 <b>FIU*</b> L, 5-3/L, 5-0 <b>FIU*</b> L, 9-2/L, 4-1 at Middle Tennessee*W, 10-6,/W, 2-0 at Middle Tennessee*W, 10-6,/W, 2-0 at Louisiana-Lafayette*L, 1-0/L, 12-1 (5) <b>BAYLOR</b> L, 9-7 <b>NEW MEXICO STATE*</b> L, 1-0/W, 3-2 <b>NEW MEXICO STATE*</b> L, 3-1/W, 5-2 at No. 10 OklahomaL, 11-3 (5) <b>WESTERN KENTUCKY*</b> L, 8-3/W, 11-4 <b>New Mexico State^</b> W, 2-0 Louisiana-Lafayette^L, 4-2
3/6 3/15 3/18 3/23 3/30 4/5 4/9 4/10 4/16 4/17 4/23 4/24 4/27 4/20 5/1 5/4 5/7 5/8 5/12	vs. Wisconsin%W, 3-1 <b>STEPHEN F. AUSTINL, 10-8</b> at Oklahoma StateL, 2-0 at No. 6 TexasL, 4-1/L, 2-0 <b>No. 8 OKLAHOMA</b> L, 9-1 (5) at Wichita StateL, 5-2 <b>FIU*</b> L, 5-3/L, 5-0 <b>FIU*</b> L, 5-3/L, 5-0 <b>FIU*</b> L, 9-2/L, 4-1 at Middle Tennessee*W, 10-6,/W, 2-0 at Middle Tennessee*W, 10-6,/W, 2-0 at Louisiana-Lafayette*L, 1-0/L, 12-1 (5) at Louisiana-Lafayette*L, 1-0/L, 12-1 (5) <b>BAYLOR</b> L, 9-7 <b>NEW MEXICO STATE*</b> L, 1-0/W, 3-2 <b>NEW MEXICO STATE*</b> L, 3-1/W, 5-2 at No. 10 OklahomaL, 11-3 (5) <b>WESTERN KENTUCKY*</b> L, 8-3/W, 11-4 <b>New Mexico State^</b> W, 2-0

Bold indicates home game

\* - Sun Belt Conference game ! UTSA Fastpitch Express Classic

# Oklahoma Nike Tournament

- \$ North Texas Mean Green Classic
- % Embassy Suites-Tulsa Invite

^ Sun Belt Conference Tournament

2006 (	Overall: 22-38, 3-12 Sun Belt)
2/11	vs. Louisiana Tech!W, 7-4
2/11	at Sam Houston State!L, 9-1 (6)
2/12	vs. Louisiana Tech!W, 9-6
2/12	at Sam Houston State!L, 14-7
2/15	TEXAS STATE L, 2-0/W, 2-0
2/16	WICHITA STATEL, 7-3/L, 5-0
2/20	at Nicholls W, 5-3/L, 6-4
2/24	vs. Louisiana Monroe#W, 6-1
2/24	vs. Boston College#W, 6-4 (8)
2/25	vs. Eastern Illinois#L, 7-1
2/25	vs. Eastern minors#
2/25	6
	at Tulsa#L, 7-2
3/1	LOUISIANA MONROE W, 8-0 (5)/W, 4-3
3/8	at No. 2 Texas L, 5-0/L, 9-1 (5)
3/11	vs. Utah Valley State%W, 8-5 (8)
3/11	at No. 14 Oklahoma%L, 10-1 (6)
3/12	vs. Utah Valley State%W, 7-0
3/12	at No. 14 Oklahoma%L, 10-5
3/14	at Wichita State L, 7-5/L, 8-0 (5)
3/22	No. 15 OKLAHOMA L, 7-0
3/28	at Louisiana Monroe W, 6-2/L, 6-1
3/31	vs. Portland State\$L, 11-3 (5)
3/31	vs. Saint Mary's College\$W, 10-5
4/1	vs. North Dakota State\$W, 5-4 (8)
4/1	at Nevada\$ L, 6-5
4/2	at Nevada\$L, 6-4
4/5	TEXAS A&M-CC
4/8	at FIU*L, 4-1/L, 3-0
4/9	at FIU*L, 3-1
4/13	TEXAS TECHL, 8-2/L, 3-1
4/14	MIDDLE TENNESSEE*
4/14	MIDDLE TENNESSEE
4/19	at Stephen F. Austin W, 8-1/L, 3-2
4/22	No. 13 Louisiana-Lafayette*L, 2-0/L, 5-0
4/23	No. 13 Louisiana-Lafayette*L, 21-9 (5)
4/27	at No. 18 Baylor L, 7-3
4/29	at Troy*W, 1-0 (11)/L, 5-4 (10)
4/30	at Troy*W, 4-3
5/3	at No. 21 OklahomaL, 4-0
5/6	at Western Kentucky*L, 7-6/L, 4-0
5/7	Western Kentucky*L, 6-5
5/11	vs. Western Kentucky^W, 4-2
5/11	vs. FIU^L, 4-2
5/12	vs. Western Kentucky^W, 4-3
5/12	vs. Troy^L, 9-0 (5)
Bold in	dicates home game

\* - Sun Belt Conference game

- ! Sam Houston Invitational Tournament
- # Holiday Inn Select Tulsa Festival

% OU Worth Invitational

\$ University of Nevada Tournament

^ Sun Belt Conference Tournament

2007 (	Overall: 22-36, 10-14 Sun Belt)
2/9	vs. Colorado State!W, 6-3
2/9	at New Mexico State! L, 7-6
2/10	vs. Sam Houston State!W, 5-1
2/10!	vs. Colorado State!L, 8-7
2/11	vs. Sam Houston State!W, 3-1
2/16	vs. Texas A&M-Corpus Christ#W, 10-1
2/16	at No. 10 Texas#L, 10-2 (6)
2/17	vs. San Diego State#L, 4-0
2/17	at No. 10 Texas#L, 7-1
2/17	vs. Texas A&M-Corpus Christ#L, 8-4
2/18	at Oklahoma StateL, 9-0 (5)
2/20	NICHOLLS STATEL, 10-3/L, 4-3
	· · · · · · · · · · · · · · · · · · ·
3/1	at No. 6 Oklahoma%L, 4-1
3/2	vs. Iowa State%L, 9-1
3/2	vs. Tulsa%L, 14-1 (5)
3/3	vs. Kansas%L, 7-4
3/3	vs. Kansas% L, 10-0 (5)
3/4	vs. Iowa State% L, 4-2 (9)
3/6	at ArkansasL, 7-3
3/10	LOUISIANA MONROE*W, 4-3/W, 7-6
3/11	LOUISIANA MONROE* W, 6-5
3/15	LOUISIANA TECHW, 3-1/L, 8-4
3/17	at South Alabama*L, 1-0/L, 4-3
3/18	at South Alabama*W, 1-0
3/21	CENTRAL ARKANSAS W, 5-2/W, 9-1 (6)
3/24	at Florida Atlantic*L, 8-1 (5)
3/25	at Florida Atlantic* W, 5-0/L, 10-2 (6)
3/27	UMKC W, 8-3
3/28	at Texas TechW, 4-1
3/31	FIU*W, 8-2/L, 6-4
4/1	FIU* W, 6-5
4/4	UT ARLINGTONL, 1-0 (8)
4/7	at Middle Tennessee* L,3-1/L, 3-0
4/8	at Middle Tennessee*W. 3-2
4/11	No. 2 OKLAHOMA L, 9-2
4/14	TROY*L, 9-2/W, 10-4
4/15	TROY*L. 2-1
4/21	at Western Kentucky*L, 5-2/L, 2-0
4/22	at Western Kentucky*
4/25	at UT-Arlington
4/23	No. 22 LOUISIANA-LAFAYETTE L, 6-5/L, 12-3
4/28	No. 22 LOUISIANA-LAFATETTE L, 0-5/L, 12-5 No. 22 LOUISIANA-LAFAYETTE L, 4-2
4/29 5/2	NO. 22 LOUISIANA-LAFATET TE L, 4-2 STEPHEN F. AUSTIN
5/2 5/9	vs. No. 23 Louisiana-Lafayette^
5/10	vs. Troy^L, 7-2
5/10	vs. Western Kentucky^L, 5-0
Bold in	dicates home games

Bold indicates home games

\* - Sun Belt Conference game

! NMSU Hotel Encanto de Las Cruces Invite

# University of Texas Tournament

% Tulsa Tournament

^ Sun Belt Conference Tournament

2008 (	Overall: 27-33, 9-15 Sun Belt)
2/9	CREIGHTON!
2/9	TULSA!
2/10	TULSA!L, 6-4 (10)
2/10	TEXAS STATE! L, 5-2
2/10	at Louisiana Tech W, 1-0/L, 8-6
2/15	at Sam Houston StateL, 2-0/L, 3-2
2/10	OKLAHOMA STATEW. 5-2
2/20	vs. Sam Houston State#L, 1-0
2/22	vs. Temple# L, 4-3
2/22	vs. Sam Houston State#W, 4-3
2/23	at No. 3 Texas A&M#L, 13-1 (5)
2/24	at No. 3 Texas A&M#L, 13-1 (3) at No. 3 Texas A&M#L, 9-1 (6)
3/1	vs. Memphis\$L, 4-0
5/1	at No. 10 Oklahoma\$L, 9-0 (5)
3/2	vs. Memphis\$W, 5-4
3/2	at No. 10 Oklahoma\$L, 8-0 (6)
3/5	at Stephen F. Austin L, 5-2/W, 3-2
3/8	at Louisiana Monroe*L, 4-1/W, 11-1
3/9	at Louisiana Monroe*
3/12	TEXAS WOMAN'S L, 5-4
3/12	SOUTH ALABAMA* W, 6-5 (9)/W, 9-6
3/15	SOUTH ALABAMA*
3/18	TEXAS TECH
3/19	UTSA W, 9-4
3/21	FLORIDA ATLANTIC*L, 1-0 (8)
3/22	FLORIDA ATLANTIC*W, 9-1 (6)/W, 5-0
3/26	at UTA
3/29	at FIU*
3/30	at FIU*L, 7-4
4/1	at Oklahoma StateL, 5-0
4/2	NORTHWESTERN STATEW, 15-0 (5) /W, 11-4
4/5	MIDDLE TENNESSEE* . L, 8-4/W, 13-4 (5)
4/6	MIDDLE TENNESSEE* L, 4-3
4/9	at Centenary CollegeW, 4-2/W, 6-4
4/12	at Troy* L, 8-4
4/13	at Troy*L, 4-0/L, 10-2 (6)
4/16	at Texas Woman's
4/19	WESTERN KENTUCKY*L, 1-0/W, 13-7
4/20	WESTERN KENTUCKY*L, 1-0/ W, 15-7
4/23	at Louisiana-Lafayette* L, 8-0 (6)/L, 8-0 (5)
	at Louisiana-Lafayette*L, 8-0 (6)/L, 8-0 (5) at Louisiana-Lafayette*L, 3-2
4/24	
4/30	UTA
5/7	at Troy^L, 4-3
5/8	vs. Florida Atlantic^W, 4-3
5/9	at TroyW, 4-2 (13)
5/9	vs. ULML, 5-1

Caps indicates home game

- \* Sun Belt Conference game
- ! Quality Inn North Texas Tournament

# Texas A&M Invitational

\$ Residence Inn Oklahoma Invitational ^ Sun Belt Conference Tournament, Troy Ala.

# **RECORDS** → all-time results



2009 (	Overall: 26-28, 11-12 Sun Belt)
2/13	at Texas A&M-Corpus Christi!W, 4-3
2/14	vs. Detroit Mercy!W, 6-0
2/14	vs. Creighton! L, 5-1
2/15	vs. Creighton! L, 4-3 (9)
2/15	vs. Indiana State!W, 2-1
2/17	at UTSAW, 8-3/L, 8-0
2/20	IOWA STATE# W, 7-4
2/20	MISSOURI STATE#L, 2-1 (8)
2/21	CENTRAL ARKANSAS# W, 5-0
2/21	BUTLER# W, 2-0
2/22	WICHITA STATE# W, 7-6
2/25	OKLAHOMA STATEL, 8-6/L, 4-2
2/28	KANSAS\$ W, 5-2
2/28	HARVARD\$ W, 10-6
3/1	HARVARD\$ L, 3-2
3/4	STEPHEN F. AUSTIN (2) W, 3-1/L, 9-5
3/7	ULM* (2)L, 9-3/W, 4-2
3/7	ULM* L, 5-4
3/13	at South Alabama*W, 7-2
3/14	at South Alabama*W, 6-4 (8)
3/15	at South Alabama*canceled
3/17	UTA W, 8-1
3/19	at TexasL, 5-3
3/21	at Florida Atlantic* (2)W, 10-2/W, 5-4 (8)
3/22	at Florida Atlantic <sup>*</sup> L, 4-3 (10)
3/25	at No. 8 OklahomaL, 8-1
3/28	FIU * L, 5-3
3/29	FIU* (2)W, 7-2/L, 6-2
3/31	BAYLOR (2)W, 7-5/L, 2-1
4/4	at Middle Tennessee* (2)L, 1-0/L, 3-2
4/5	at Middle Tennessee*W, 3-1
4/8	at Texas TechW, 6-1
4/10	TROY* (2)W, 3-0/W, 7-3
4/11	TROY* W, 6-0
4/15	LOUISIANA TECH (2)L, 10-2/L, 7-4
4/17	at Western Kentucky* (2)L, 4-1
4/19	at Western Kentucky <sup>*</sup> L, 6-4/W, 11-6
4/22	No. 13 OKLAHOMA L, 7-3
4/25	LOUISIANA-LAFAYETTE*.L, 10-0/L, 11-2
4/26	LOUISIANA-LAFAYETTE*L, 12-3
4/30	at Texas StateW, 2-0
5/6	vs. FIU^L, 8-0
5/7	vs. No. 22 Louisiana-Lafayette^L, 8-3
Cans in	dicates home game

Caps indicates home game \* - Sun Belt Conference game

! Texas A&M- Corpus Christi Tournament # Sleep Inn Classic

\$ Quality Inn & Suites Invitational

^ Sun Belt Conference Tournament

	<b>RECC</b> → all-tim	DRDS
2010 (	(Overall: 29-20, 12-9 Sun Belt)	
2/11	at Mississippi Valley State	canceled
2/12	vs. Stephen F. Austin!	canceled
2/13	vs. Alabama-Birmingham!	canceled
2/13	at Mississippi Statel	canceled

2/13	vs. Alabama-Birmingham	! canceled
2/13	at Mississippi State!	canceled
2/17	at Stephen F. Austin	W, 7-0 (8)/L, 5-2.
2/19	DRAKE#	L, 6-2
2/19	ARKANSAS#	W, 10-2
2/20	COLORADO STATE#	L, 8-7
2/20	BUFFALO#	L, 5-3
2/26	vs. California-Riverside\$	W, 9-1
2/27	at UTSA\$	W, 5-4
2/27	vs. California-Riverside\$	L, 8-5
2/28	vs. California-Riverside\$	W, 7-2
2/28	at UTSA\$	L, 2-1
3/3	at No. 25 Oklahoma State	L, 7-0
3/5	at Centenary College	W, 5-0/W, 5-2
3/10	at No. 12 Oklahoma	L, 6-4
3/13	at ULM* W, 1	7-6 (8) /L, 8-0 (6)
3/14	at ULM*	W, 3-2
3/16	NO. 15 TEXAS	W, 1-0
3/20	SOUTH ALABAMA*	canceled
3/21	SOUTH ALABAMA*	canceled
3/24	UTA	W, 2-0
3/25	UTSA	W, 4-3
3/27	FLORIDA ATLANTIC*	W, 7-4/L, 4-1
3/28	FLORIDA ATLANTIC*	L, 7-3
4/2	at FIU*	W, 10-2/W, 5-1
4/3	at FIU*	L, 10-9
4/7		, 11-3 (5) /W, 5-3
4/10	MIDDLE TENNESSEE*V	
4/11	MIDDLE TENNESSEE*	L, 4-2
4/14		W, 3-1/W, 9-1 (6)
4/16	at Troy*	L, 2-1
4/17	at Troy*	W, 7-1/W, 3-0
4/24		, 10-2 (6) /W, 5-1
4/25	WKU*	W, 4-2
5/1	at Louisiana-Lafayette*	L, 2-0/L, 2-1
5/2	at Louisiana-Lafayette*	L, 9-0 (5)
5/5	at UTA	W, 3-2 (8)
5/6	No. 10 OKLAHOMA	L, 6-1
5/12	No. 6 Troy^	L, 8-0 (6)
5/13	No. 2 FIU^	W, 2-1
5/14	No. 4 FAU^	W, 5-1
5/14	No. 6 Troy^	L, 2-1

Caps indicates home game

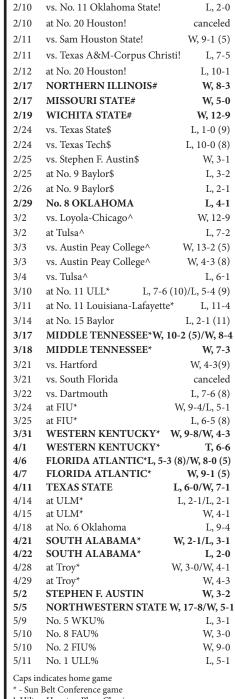
- + Sun Belt Conference game ! Mississippi State Tournament
- # Sleep Inn Classic
- \$ UTSA Tournament
- ^ Sun Belt Conference Tournament

2011	(Overall: 22-30, 7-16 Sun B	selt)
2/10	vs. Cal State Bakersfield!	W, 8-4 (11)
2/11	vs. Appalachian State!	W, 6-0
2/11	vs. No. 18 Stanford!	L, 5-2
2/12	vs. Oregon State!	L, 3-2
2/12	vs. No. 14 Oregon!	L, 12-4
2/13	vs. Northwestern!	L, 8-4
2/18	No. 21 NEBRASKA#	L, 5-2
2/19	<b>TENNESSEE TECH#</b>	W, 5-4
2/20	NORTHWESTERN STAT	ГЕ# W, 5-1
2/20	CENTENARY (5)#	W, 11-2
2/25	UTSA	W, 14-10
3/2	No. 10 OKLAHOMA	L, 3-0
3/4	UTEP\$	W, 7-0
3/4	LOUISIANA TECH\$	W, 3-2
3/5	MISSISSIPPI\$	W, 4-3
3/5	WICHITA STATE\$	W, 9-0
3/6	WICHITA STATE\$	W, 9-1
3/9	MISSOURI STATE	L, 1-0/L, 8-5
3/12	No. 17 LOUISIANA-LAFAY	ETTE* L, 5-2/L, 7-3
3/13	No. 17 LOUISIANA-LAH	FAYETTE*W, 8-5
3/16	No. 18 BAYLOR	L, 6-1/W, 9-8
3/18	at Middle Tennessee*	L, 5-4/L, 6-4
3/19	at Middle Tennessee*	L, 4-1
3/23	at No. 18 Oklahoma State	L, 9-5
3/26	FIU*	W, 3-2/L, 12-3
3/27	FIU*	L, 8-3
3/30	No. 11 MISSOURI	L, 4-1/W, 9-2
4/2	at WKU*	L, 5-3/L, 2-1
4/3	at WKU*	W, 11-7
4/6	at UTA	W, 1-0
4/9	at Florida Atlantic*	L, 3-0/L, 7-6
4/10	at Florida Atlantic*	L, 5-4
4/14	at No. 5 Texas	L, 8-0 (5)
4/16	ULM*	L, 7-2/W, 8-1
4/17	ULM*	W, 2-1
4/19	at Texas State	L, 2-1
4/21	at South Alabama*	L, 5-0
4/22	at South Alabama*	W, 5-3/L, 4-2
4/27	STEPHEN F. AUSTIN	canceled
4/30	TROY*	L, 8-2/W, 9-1 (5)
5/1	TROY*	canceled
5/4	UTA	W, 3-2
5/4	at No. 15 Oklahoma	L, 9-1
C		
	indicates home game n Belt Conference game	
	rawa Classic (Arizona State)	

- ! Kajikawa Classic (Arizona State)
- # Sleep Inn Classic \$ Courtyard Classic

- ! Hilton Houston Plaza Classic
  - # Fairfield Inn and Suites Classic
  - \$ Texas Shootout
  - ^ University of Tulsa Tournament
  - % Conference Tournament

2012 (Overall: 28-26-1, 13-10 Sun Belt) 2/10 2/102/11





# └→ YEAR-BY-YEAR RESULTS

Year	Head Coach	Overall	Pct.	Conf.	Pct.	<b>Postseason Tournaments</b>
2004	Stacey Segal	22-57	.278	6-14	.300	Sun Belt Tournament (1-2)
2005	Kelly Burns	15-38	.283	6-14	.300	Sun Belt Tournament (2-2)
2006	Kelly Burns	22-38	.366	3-12	.200	Sun Belt Tournament (2-2)
2007	Kelly Burns	22-36	.379	10-14	.416	Sun Belt Tournament (1-2)
2008	T.J. Hubbard	27-33	.450	9-15	.375	Sun Belt Tournament (2-2)
2009	T.J. Hubbard	26-28	.481	11-12	.478	Sun Belt Tournament (0-2)
2010	T.J. Hubbard	29-20	.591	12-9	.571	Sun Belt Tournament (2-2)
2011	T.J. Hubbard	22-30	.423	7-16	.304	Sun Belt Tournament (N/A)
2012	T.J. Hubbard	28-26-1	.518	13-10-1	.562	Sun Belt Tournament (2-2)
Total (9	years):	213-306-1	.410	77-116	.399	

# $\mapsto$ HEAD COACHING HISTORY

Head Coach	Years	Record	Pct.		
Stacey Segal	1	16-46*	.258		
Kelly Burns	3	59-112	.345		
TJ Hubbard	5	132-137-1	.491		
* resigned before the end of the season					

# **RECORDS** → year-by-year statistics

# $\mapsto$ YEAR-BY-YEAR NORTH TEXAS STATISTICS

2004 Pitching	ERA	W-L	APP	GS	CG	SH	SV	IP	н	R	ER	BB	so	2B	3B	HR	AB	B/AVG	WP	HBP	BK	SHA
NORTH TEXAS	3.89	22-56	79	79	38	3/0	2	513.0	648	365	285	149	210	99	18	47	2397	.305	22	45	0	67
Opponent	1.63	56-22	79	79	37	26/8	7	532.2	428	181	124	138	369	71	4	19	1956	.219	18	28	3	68
2004 Hitting	Avg.	G-GS	AB	R H	2B	3B	HR	RBI TB	SLG	%	BB	HBP	so	GDP	OB%	SF	SH	SB-ATT	РО	A	Εl	FLD%
NORTH TEXAS	.219	79-79	1956	181 42	28 71	4	19	152 564	.2	88	138	28	369	7	.279	7	68	72-99	1539	748	121	.950
Opponents	.305	79-79	2122	365 64	18 99	18	47	317 924	.4	35	149	45	210	4	.361	14	67	113-140	1598	719	105	.957
2005 Pitching	ERA	W-L	APP	GS	CG	SH	SV	IP	Н	R	ER	BB	so	2B	3B	HR	AB	B/AVG	WP	HBP	BK	SHA
NORTH TEXAS	3.80	15-38	53	53	30	2/0	3	349.2	389	227	190	99	191	88	14	43	1595	.280	15	59	0	38
Opponent	1.98	38-14	53	53	30	17/5	3	360.0	273	128	102	76	388	52	13	23	1327	.206	17	23	0	17
2005 Hitting	Avg.	G-GS	AB	R H	2B	3B	HR	RBI TB	SLG	%	BB	HBP	SO	GDP	OB%	SF	SH	SB-ATT	РО	Α	Εl	FLD%
NORTH TEXAS	.206	53-53	1327	128 27	73 52	13	23	115 420	.3	17	76	23	388	5	.259	8	17	17-25	1049	402	54	.964
Opponents	.280	53-53	1389	227 38	89 88	14	43	207 634	.4	56	99	59	191	2	.352	19	38	75-90	1080	333	47	.968
2006 Pitching	ERA	W-L	APP	GS	CG	SH	SV	IP	Н	R	ER	BB	so	2B	3B	HR	AB	B/AVG	WP	HBP	BK	SHA
NORTH TEXAS	4.48	22-38	60	60	27	4/1	3	393.1	488	315	252	181	185	81	14	54	1864	.307	23	31	0	46
Opponent	3.02	38-22	60	60	31	11/1	3	403.2	377	216	174	123	353	69	14	44	1562	.241	15	17	1	35
2006 Hitting	Avg.	G-GS	AB	R H	2B	3B	HR	RBI TB			BB	HBP	so	GDP	OB%		SH	SB-ATT	РО	Α		FLD%
NORTH TEXAS	.241	60-60	1562	216 37		14	44	198 606			123	17	353	0	.302		35	22-29	1177	497	71	.959
Opponents	.307	60-60	1587	315 48	38 81	14	54	284 759	.4	78	181	31	185	4	.385	19	46	55-79	1211	403	74	.956
2007 Pitching	ERA	W-L	APP	GS	CG	SH	SV	IP	н	R	ER	BB	so	2B	3B	HR	AB	B/AVG	WP	HBP	BK	SHA
NORTH TEXAS	4.28	22-36	58	58	24	2/0	2	385.2	453	292	236	194	221	73	1	43	1849	.288	23	32	11	38
Opponent	2.75	36-22	58	58	28	8/2	2	389.2	356	206	153	126	312	64	3	42	1509	.236	21	27	1	47
2007 Hitting	Avg.	G-GS	AB	R H	2B	3B	HR	RBI TB	SLG		BB	HBP	SO	GDP	OB%		SH	SB-ATT	РО	Α		FLD%
NORTH TEXAS	.236	58-58	1509	206 35		3	42	180 552			126	27	312	4	.305		47	18-24	1157	474	90	.948
Opponents	.288	58-58	1574	292 45	53 73	1	43	264 657	.4	17	194	32	221	6	.375	11	38	68-85	1169	444	78	.954
2008 Pitching	ERA	W-L	APP	GS	CG	SH	SV	IP	Н	R	ER	BB	SO	2B	3B	HR	AB	B/AVG	WP	HBP	BK	SHA
NORTH TEXAS	3.53	27-33	60	60	27	4/0	1	399.0	416	267	201	167	264	69	14	32	1856	.264	35	52	13	46
Opponent	3.03	33-27	60	60	31	11/3	6	406.2	449	248	176	136	377	78	2	43	1623	.277	25	28	1	57
2008 Hitting	Avg.	G-GS	AB	R H	2B	3B	HR	RBI TB	SLG	%	BB	HBP	SO	GDP	OB%	SF	SH	SB-ATT	РО	Α	Εl	FLD%
NORTH TEXAS	.277	60-60	1623	248 44		2	43	213 660			136	28	377	1	.341		57	25-35	1197	519	76	.958
Opponents	.264	60-60	1578	267 41	6 69	14	32	230 609	.3	86	167	52	264	1	.351	13	46	64-78	1220	456	75	.957
2009 Pitching	ERA	W-L	APP	GS	CG	SH	SV	IP	Н	R	ER	BB	SO	2B	3B	HR	AB	B/AVG	WP	HBP	BK	SHA
NORTH TEXAS	3.27	26-28	54	54	34	6/0	1	366.1	380	233	171	168	227	37	2	39		.263	19	43	0	54
Opponent	3.28	28-26	54	54	24	4/1	3	363.1	379	215	170	111	337	54	2	49		.265	16	23	1	50
2009 Hitting	Avg.	G-GS	AB	R H	2B	3B	HR	RBI TB			BB	HBP	SO	GDP	OB%	SF	SH	SB-ATT	РО	Α		FLD%
NORTH TEXAS	.265	54-54	1429	215 37		2	49	193 584	.40		111	23	337	0	.327		50	56-77	1097	543	79	.954
Opponents	.263	54-54	1445	233 38	30 37	2	39	202 538	.3	72	168	43	227	1	.355	8	54	60-72	1090	423	59	.962
2010 Pitching	ERA	W-L	APP	GS	CG	SH	SV	IP	Н	R	ER	BB	SO	2B	3B	HR	AB	B/AVG	WP	HBP	BK	SHA
NORTH TEXAS	2.35	29-20	49	49	22	6/3	3	322.0	292	162	108	135	200	39	4	22	1225	.238	15	30	0	47
Opponents	3.51	20-29	49	4	26	5/1	0	321.0	359	211	161		295	57	6	52	1303	.276	26	7	4	27
2010 Hitting	Avg.	G-GS	AB	R H		3B		RBI TB			BB	HBP	SO	GDP	OB%			SB-ATT	PO	A		FLD%
NORTH TEXAS	.276	49-49	1303		59 57	6	52	191 584			145	7	295	2	.350			33-45	966	460	72	.952
Opponent	.238	49-49	1225	162 29	92 39	4	22	131 405	.3	31	135	30	200	2	.328	2	47	43-52	963	383	56	.960
2011Pitching	ERA	W-L	APP	GS	CG	SH	SV		H	R	ER	BB	SO	2B	3B	HR	AB	B/AVG	WP	HBP	BK	
NORTH TEXAS	3.76	22-30	52	52	25	4/1	0	348.1	367	234	187	161	253	55	8	31	1595	.272	36	24	2	50
Opponents	3.17	30-22	52	52	28	5/0	4	349.0	357	217	158	133	290	58	8	39	. 259	33	15	3	11	31
2011 Hitting	Avg.	G-GS	AB	R H	2B	3B	HR	RBI TB	SLG	%	BB	HBP	SO	GDP	OB%	SF	SH	SB-ATT	РО	Α	EJ	FLD%
NORTH TEXAS	.259	52-52	1379	217 35	57 58	8	39	194 548	.3	97	133	15	290	5	.328	11	31	40-52	1045	442	60	.961
Opponent	.272	52-52	1351	234 36	57 55	8	31	202 531	. 3	93	161	24	253	2	. 357	9	50	65-76	1047	408	73	. 952
2012 Pitching	ERA	W-L	APP	GS	CG	SH	SV	IP	н	R	ER	BB	so	2B	3B	HR	AB	B/AVG	WP	HBP	BK	SHA
NORTH TEXAS	3.07	28-26	55-55	24	5/2	3	378		212	166	193	292	43	5		438	.239	14	35	3	11	45
Opponents	3.77	26-28	55-55	26	5/0	1	377	7.1 401	253	203	192	261	48	6	48 1	511	.265	29	12	11	6	26
2012 Hitting	Avg.	G-GS	AB	R H	2B	3B	HR	RBI TB	SLG	%	BB	HBP	so	GDP	OB%	SF	SH	SB-ATT	РО	A	Εl	FLD%
NORTH TEXAS	.265	55-55	1511	253 40	01 48	6	48	221 605	.4	00	192	12	261	5	.352	6	26	29-36	1135	403	71	.956
Opponents	.239	55-55	1438	212 34	4 43	5	33	179 496	.34	45	193	35	292	0	.341	11	45	73-86	1132	475	56	.966

#### 2013 NORTH TEXAS SOFTBALL FACT AND RECORDS BOOK

#### ╘ **All-Conference Selections**

#### Sun Belt Conference

2004	Stephanie Cranmer, OF, First Team
	Katy Maxey, DP, Second Team
2005	Stephanie Cranmer, OF, Second Team
2006	Susan Waters, 3B, First Team
2007	Susan Waters, 3B, First Team
	Katya Muller, SS, First Team
2008	Mallory Cantler, 1B, First Team
	Katya Muller, SS, First Team
2009	Mallory Cantler, 1B, First Team
	Mariza Martinez, OF, Second Team
2010	Mallory Cantler, 1B, First Team
	Mariza Martinez, OF, Second Team
	Ashley Lail, P, Second Team
2011	Mallory Cantler, 1B, Second Team
	Brooke Foster, 3B, Second Team
2012	Maddelyn Fraley, DP, First Team
<b>L</b>	All Degion Selections
,	All-Region Selections

Louisville Slugger/NFCA All-Central Region 2009 Mariza Martinez, OF, First Team

#### $\hookrightarrow$ **All-Conference Tournament Team**

2004	Katy Maxey, P/DP
2005	Stephanie Cranmer, OF
2006	Kristina Fowler, DP/P
	Katya Muller, SS
2008	Mallory Cantler, 1B
2010	Kayla Lawson, P
2012	Ashley Kirk, P

#### $\rightarrow$ Sun Belt Pitcher of the Week

2004	Katy Maxey, March 29
2006	Kristina Fowler, March 7
2009	Ashley Lail, April 13
2011	Ashley Kirk, March 7
2012	Ashley Kirk, February 20

#### $\rightarrow$ Sun Belt Player of the Week

2005	Stephanie Cranmer, February 28
	Susan Waters, March 7
2006	Susan Waters, March 14
2007	Susan Waters, April 2
2008	Rebecca Waters, March 24
2009	Mallory Cantler, March 3 and March 23
2010	Mariza Martinez, April 5
2012	Caitlin Grimes, March 5 (Co-Player)
2012	Maddelyn Fraley, April 16

### └→ ESPN The Magazine/Academic All-District

#### $\rightarrow$ NFCA All-America Scholar Athletes

2011-12 Ashley Kirk Lauren Poole Madison Thompson Megan Rupp Jessica Shields

RECORDS all-time awards

Danielle Rupp

Jessica Smith

Kelei Walker Susan Waters

⊢ Su	In Belt Academic Honors
Commis 2003-04	<b>sioner's List (3.5-4.0 GPA)</b> Mandy Hacker Danielle Rupp Kelei Walker Susan Waters
2004-05	Brittiny Chapman Mandy Hacker Kristina Fowler Katya Muller Danielle Rupp Kelei Walker Susan Waters
2005-06	Kristina Fowler
2006-07	Heather Bostic Kyleigh Callender Kristina Fowler Katya Muller Danielle Rupp Susan Waters
2007-08	Courtney Bradshaw Kyleigh Callender Mallory Cantler Kristina Fowler Kayla Lawson Angie Palacios
2008-09	Anna Barren Courtney Bradshaw Darrah Hastings Lisa Johnson Jennifer Lynn Jessica Lynn Mariza Martinez Megan Rupp Lyndi Samuelson Jessica Shields
2009-10	Courtney Bradshaw Ashley Kirk Kayla Lawson Megan Rupp Lyndi Samuelson Brittany Taylor Rebecca Waters
2010-11	Anna Barren Courtney Bradshaw Mallory Cantler Ashley Kirk Kayla Lawson Lauren Poole Jessica Shields
2011-12	Anna Barren Darian Blake Ashley Kirk Lauren Poole Megan Rupp Jessica Shields Madison Thompson
Honor R 2003-04	<b>oll (3.0-3.49 GPA)</b> Brittiny Chapman Christen Jonse Monica Garcia
2004-05	Heather Bostic Monica Garcia Maureen Kelley Katy Maxey
2005-06	Taylor Johnston Christen Jonse Katya Muller

	Suburi Waters
2006-07 2007-08	Taylor Johnston Christen Jonse Maureen Kelley Ashley Lail Kayla Lawson Sydney McIver Bethany Rose Sally Windle Lauren Bergstrom Taylor Johnston Sarah Jones
	Mariza Martinez Katya Muller Bethany Rose
2008-09	Mallory Cantler Sarah Jones Kayla Lawson Amber Miller Kadie Platt Rebecca Waters
2009-10	Anna Barren Renae Bromley Mallory Cantler Lisa Johnson Ashley Lail Amber Miller Jessica Shields
2010-11	Renae Bromley Caitlin Grimes Monica Hirsch Lisa Johnson Megan Rupp Hayley Siebman Jordan Terry
2011-12	Lesley Hirsch Lisa Johnson Sarah McGann Jordan Terry
$\rightarrow$ No	orth Texas Academic Honors
Presiden 2004	<b>t's List (4.0 GPA)</b> Mandy Hacker Katya Muller
2005	Mandy Hacker Kristina Fowler
2006	Heather Bostic Kristina Fowler
2007	Courtney Bradshaw Kyleigh Callender Mallory Cantler Kristina Fowler Kayla Lawson Angie Palacios Danielle Rupp
2008	Kristina Fowler
2009	Courtney Bradshaw Ashley Kirk Brittany Taylor
2010	Anna Barren Mallory Cantler Ashley Kirk

Kayla Lawson Jessica Shields

**RECORDS** → all-time awards

2011 Anna Barren Ashley Kirk Jessica Shields

#### Dean's List (3.5-3.99 GPA)

- 2003 Brittiny Chapman Mandy Hacker Christen Jonse Kelei Walker Susan Waters
- 2004 Brittiny Chapman Kristina Fowler Danielle Rupp Kelei Walker Susan Waters
- 2005 Katya Muller Danielle Rupp Kelei Walker Susan Waters
- 2006 Ashley Lail Kayla Lawson Katya Muller Danielle Rupp Susan Waters
- 2007 Lauren Bergstrom Heather Bostic Taylor Johnston Katya Muller Susan Waters
- 2008 Anna Barren Courtney Bradshaw Kyleigh Callender Mallory Cantler Darrah Hastings Lisa Johnson Sarah Jones Kayla Lawson Jennifer Lynn Jessica Lynn Mariza Martinez Katya Muller Lyndi Samuelson Jessica Shields
- 2009 Anna Barren Mallory Cantler Darrah Hastings Lisa Johnson Jennifer Lynn Jessica Lynn Mariza Martinez Amber Miller Kadie Platt Megan Rupp Lyndi Samuelson Jessica Shields
- 2010 Courtney Bradshaw Caitlin Grimes Megan Rupp Rebecca Waters
- 2011 Darian Blake Mallory Cantler Amber Miller Lauren Poole Jordan Terry Madison Thompson

#### Athletic Director's Honor Roll (3.0-3.49 GPA) 2003 Monica Garcia Danielle Rupp Heather Bostic 2004 Monica Garcia Maureen Kelley Katy Maxey Marquita Adams 2005 Monica Garcia Maureen Kelley 2006 Kyleigh Callender Christen Jonse Taylor Johnston Maureen Kelley Angie Palacios Sally Windle Renae Bromley 2007 Monica Garcia Christen Jonse Maureen Kelley Ashley Lail Kayla Lawson Mariza Martinez Kadie Platt Bethany Rose Sierra Scott Jennifer Smith Rebecca Waters Lauren Bergstrom 2008 Christie Cuadra Taylor Johnson Kadie Platt Megan Rupp Rebecca Waters Jonna Williams 2009 Renae Bromley Ashley Lail Kayla Lawson Rebecca Waters 2010 Renae Bromley Lesley Hirsch Lisa Johnson Ashley Lail Lauren Poole Hayley Siebman Brittany Simmons Jordan Terry Renae Bromley 2011

11 Renae Bromley Caitlin Grimes Lesley Hirsch Monica Hirsch Danielle Hoff Lisa Johnson Mariza Martinez Sarah McGann Jackie Miller Megan Rupp Hayley Siebman Brittany Simmons



 $\rightarrow$ NCAA Statistical Leaders TEAM **Batting Average** 2008 72nd in Div. 1 (.277) 2009 133rd in Div. 1 (.265) 2010 93rd in Div. 1 (.276) Doubles per Game **2008** 50th in Div. 1 (1.3) **2011** 124th in Div. 1 (1.12) **Double Plays Per Game 2004** 17th in Div. 1 (.38 DP's per game) 2006 28th in Div. 1 (.38 DP's per game) **2007** 1st in Div. 1 (.60 per game) **2008** 47th in Div. 1 (.33 per game) 2009 101st in Div. 1 (.28 per game) **2011** 18th in Div. 1 (.42 per game) Earned Run Average 2009 151st in Div. 1 (3.25) 2012 121st in Div. 1 (3.07) **Fielding Percentage** 2009 169th in Div. 1 (.954) 2011 107th in Div. 1 (.962) 2012 170th in Div. 1 (.956) Scoring 2008 94th in Div. 1 (4.13) 2009 123rd in Div. 1 (3.98) 2011 138th in Div. 1 (4.17) **2012** 75th in Div. 1 (4.6) **Slugging Percentage 2008** 68th in Div. 1 (.407) 2009 82nd in Div. 1 (.409) **2010** 47th in Div. 1 (.448) 2011 133rd in Div. 1 (.397) **2012** 106th in Div. 1 (.400) Stolen Bases Per Game 2009 101st in Div. 1 (1.04) **Triples Per Game** 2005 25th in Div. I (.25 triples per game) 2006 tied for 44 in Div. 1 (.23 triples per game) **2011** 102nd in Div. 1 (0.15 triples per game) Home Runs Per Game 2007 80th in Div. 1 (.72 home runs per game) 2008 58th in Div.1 (.72 home runs per game) **2009** 34th in Div 1 (.91 home runs per game) **2010** 27th in Div 1 (1.06 home runs per game) 2011 82nd in Div 1 (0.75 home runs per game) **2012** 40th in Div. 1 (0.87 home runs per game) WL Percentage 2009 144th in Div. 1 (.481) **2012** 128th in Div. 1 (.518) INDIVIDUAL **Doubles Per Game** 2008 Mallory Cantler - 78th in Div. 1 (0.27) Earned Run Average 2009 Ashley Lail - 155th in Div. 1 (2.41) **2010** Ashley Lail - 84th in Div. 1 (2.06)

	fiome, ban of an in bin 1 (2	
2012	Ashley Kirk - 152nd in Div 1	(2.39)

#### Home Runs

**2009** Mariza Martinez -80th in Div. 1 (11)

**2010** Lisa Johnson - 131st in Div. 1 (11)

Home Runs Per Game

2006 2007	Susan Waters - tied for 18th in Div. 1 (.30 home runs per game) Susan Waters - 14th in Div. 1
2009	(.30 home runs per game) Mariza Martinez - 107th in Div. 1 (.20 home runs per game)
2010	Lisa Johnson - 111th in Div. 1 (.22 home runs per game)
2012	Maddelyn Fraley - 78th in Div. 1 (.24 home runs per game)
Runs Batte	ed In Per Game
<b>2008</b> 2012	Mallory Cantler - 99th in Div. 1 (0.73) Maddelyn Fraley - 71st in Div. 1 (0.85)
Sacrifice F	<b>lies</b> Sarah Jones - 20th in Div. 1 (4.0)
Sacrifice H 2008	i <b>its Per Game</b> Mariza Martinez - 38th in Div. 1 (0.23)
Shutouts 2009	Ashley Lail - 97th in Div. 1 (5)
2010	<b>'o Strikeout</b> Lisa Johnson -97th in Div. 1 (12.9)
Triples 2010	Mariza Martinez - 97th (3.0)
Victories 2010	Ashley Lail - 181st in Div. 1 (13)
Slugging P	
2006	Susan Waters - 29th in Div. 1 (.720)
2007 2010	Susan Waters - 43rd in Div. 1 (.707) Lisa Johnson - 133rd in Div. 1 (634)
Strikeouts 2011	Ashley Kirk - 109th in Div. 1 (158.0)
	Per Seven Innings
2011 2012	Ashley Kirk - 39th in Div. 1 (8.5) Ashley Kirk - 67th in Div. 1 (7.4)
Triples 2011	Brooke Foster - 92nd in Div. 1 (3.0)
Walks 2010 2012	Lisa Johnson - 74th in Div. 1 (.59) Lisa Johnson - 52nd in Div. 1 (0.65)



# **RECORDS** → all-time letterwinners

ALL-TIME LETT	ERWINNERS	Jessica Lynn
⊢ A		$\mapsto$ M
Marquita Adams → B	2005	Mariza Martinez Katy Maxey Sarah McGann
Anna Barren Jennifer Beardsley Lauren Bergstrom Darian Blake Heather Bostic Courtney Bradshaw Renae Bromley Raci Burnett → C Kyleigh Callender Mallory Cantler Brittiny Chapman	2009, 10, 11 2012 2007, 08 2011, 12 2004, 05, 06, 08 2008, 09, 10, 11 2008, 09, 10, 11 2004 2007, 08 2007, 08 2008, 09, 10, 11 2004, 05	Amber Miller Jackie Miller Morgan Monte Anne Morton Katya Muller → P Angie Palacios Katie Pauley Kadie Platt Lauren Poole → R
Brittiny Chapman Stephanie Cranmer → D	2004, 05	Nicole Rodriguez Danielle Rupp Megan Rupp
Cristina DeLaRosa	2005	⊔ s
<b>└→ F</b> Brooke Foster Kristina Fowler Maddelyn Fraley	2011, 12 2005, 06, 07, 08 2011, 12	Lyndi Samuelson Sierra Scott Jessica Shields Hayley Siebman Brittany Simmons Jennifer Smith
<b>→ G</b> Monica Garcia Caitlin Grimes	2004, 05, 06, 07 2009, 10, 11, 12	<b>→ T</b> Jordan Terry
<ul> <li>→ H</li> <li>Mandy Hacker</li> <li>Lesley Hirsch</li> <li>Monica Hirsch</li> <li>Dani Hoff</li> <li>→ J</li> </ul>	2004, 05 2010, 11, 12 2010, 11 2012	<ul> <li>↓ V</li> <li>Ana Vega</li> <li>↓ W</li> <li>Rebecca Waters</li> <li>Susan Waters</li> <li>Kelei Walker</li> </ul>
Lisa Johnson Taylor Johnston Sarah Jones Christen Jonse	2009, 10, 11, 12 2005, 06, 07, 08 2006, 07. 08, 09 2004, 05, 06, 07	Jonna Williams
⊢ K		
Maureen Kelley Ashley Kirk	2004, 05 2011, 12	
⊢ L		
Ashley Lail Kayla Lawson Jennifer Lynn	2007, 09, 10 2007, 08, 09, 10 2009	

# 2008, 09, 10, 11 2004, 05 2012 2009, 10 2011, 12 2005 2006 2005, 06, 07, 08 2006,07 2005 2006, 07, 08, 09 2011, 12 2004, 05 2004, 05, 06, 07 2009, 10, 11, 12 2009 2007, 08 2009, 10, 11, 12 2011 2010, 11, 12 2008, 09 2011, 12 2004 2007, 08, 09, 10 2004, 05, 06, 07 2004, 05, 06 2005, 06, 07, 08

2009

34

# └→ All-Time Series Records

Team	W-L-T	Streak
Alabama	0-1-0	L1
Appalachian State	1-0-0	W1
Arkansas	1-1-0	W1
Arizona	0-1-0	L1
Auburn	0-1-0	L1
Austin Peay	2-0-0	W2
Baylor	4-10-0	L3
Bethune-Cookman Coll.	0-1-0	L1
Boston College	1-0-0	W1
Buffalo	0-2-0	L2
Butler	1-0-0	W1
California-Bakersfield	1-0-0	W1
California-Riverside	2-1-0	W1
California State-Northridge	0-2-0	L2
Centenary	5-1-0	W5
Central Arkansas	3-0-0	W3
Chattanooga	0-1-0	L1
Colorado State	1-2-0	L2
Creighton	3-4-0	L2
Dartmouth	0-1-0	L1
Detroit Mercy	1-0-0	W1
Drake	0-1-0	L1
Eastern Illinois	0-1-0	L1
Florida Atlantic	10-11-0	W2
FIU	10-23-0	W1
Fresno State	0-1-0	L1
Hartford	1-0-0	W1
Harvard	2-2-0	L1
Houston	0-1	L1
Indiana	0-1-0	L1
Indiana State	1-0-0	W1
Iowa State	1-2-0	W1
Kansas	1-3-0	W1
Kentucky	0-1-0	L1
Lipscomb	0-2-0	L2
Long Beach State	0-1-0	L1
Loyola Chicago	1-0-0	W1
Louisiana-Lafayette	2-31-0	L3
Louisiana-Monroe	16-8-0	W1
Louisiana Tech	5-4-0	W1
Marshall	0-1-0	L1
Memphis	1-1-0	W1
Middle Tennessee	14-16-0	W3
Mississippi	1-0-0	W1
Missouri	1-1-0	W1

Team	W-L-T	Streak
Missouri-Kansas City	1-1-0	W1
Missouri State	2-4-0	W1
Nebraska	0-1-0	L1
Nevada	0-2-0	L2
New Mexico	4-2-0	L1
New Mexico State	5-5-0	L1
Nicholls	1-3-0	L3
North Dakota State	1-0-0	W1
Northern Colorado	2-0-0	W2
Northern Illinois	1-0-0	W1
Northern Iowa	0-1-0	L1
NW Oklahoma State	1-1-0	L1
Northwestern	0-1-0	L1
Northwestern State	5-1-0	W5
Northwood	2-0-0	W2
Oklahoma	0-21-0	L21
Oklahoma State	3-8-0	L6
Oregon	0-1-0	L1
Oregon State	0-2-0	L2
Pacific	0-1-0	L1
Portland State	0-1-0	L1
Prairie View A&M	2-0-0	W2
Saint Mary's College	1-0-0	W1
Sam Houston State	3-7-0	W2
San Diego State	0-2-0	L2
Stanford	0-1-0	L1
Stephen F. Austin	9-5-0	W2
South Alabama	7-7-0	L2
Temple	0-1-0	L1
Tennessee Tech	1-1-0	W1
Texas	1-8-0	L1
Texas A&M	0-4-0	L4
Texas A&M-Corpus Christi	4-4-0	L1
Texas-Arlington	9-4-0	W6
Texas-El Paso	2-1-0	W1
Texas-Martin	0-1-0	L1
Texas-San Antonio	4-3-0	W1
Texas State	6-5-0	W1
Texas Tech	3-3-0	L1
Texas Woman's	1-1-0	W1
Troy	13-13-0	W4
Tulsa	2-5-0	L3
UCLA	0-1-0	L1
Utah	0-1-0	L1
Utah Valley State	2-0-0	W2
Western Kentucky	15-18-1	L1

# **RECORDS**→ all-time series



Western Michigan	0-1-0	L1
Wichita State	4-10-0	W4
Wisconsin	1-0-0	W1

# **RECORDS** → annual statistical leaders

→ ANNUAL STATISTICAL LEADERS			
0	Average (min. 50 AB)		
2012	Maddelyn Fraley	.322	
2011	Mallory Cantler	.319	
2010	Mallory Cantler	.351	
2009	Mallory Cantler	.404	
2008	Mallory Cantler	.374	
2007 2006	Susan Waters Katya Muller	.341 .332	
2006	Stephanie Cranmer	.332	
2003	Stephanie Cranmer	.327	
On-Bas	e Percentage (min. 50 AB)		
2012	Maddelyn Fraley	.406	
2011	Mallory Cantler	.383	
2010	Lisa Johnson	.442	
2009	Mallory Cantler	.456	
2008	Rebecca Waters	.439	
2007	Susan Waters	.422	
2006	Susan Waters	.379	
2005	Stephanie Cranmer	.371	
2004	Stephanie Cranmer	.335	
Sluggin	g Percentage (min. 50 AB)		
2012	Maddelyn Fraley	.591	
2011	Caitlin Grimes	.560	
2010	Lisa Johnson	.634	
2009	Mallory Cantler	.649	
2008	Mallory Cantler	.553	
2007	Susan Waters	.707	
2006	Susan Waters	.720	
2005	Stephanie Cranmer	.469	
2004	Susan Waters	.403	
Runs Sc 2012		20	
2012	Lisa Johnson Monica Hirsch	39 26	
2011	Lisa Johnson	20 34	
2010	Mariza Martinez	33	
2009	Mariza Martinez	42	
2007	Susan Waters	45	
2006	Susan Waters	36	
2005	Katya Muller	15	
	Stephanie Cranmer	15	
2004	Kelei Walker	30*	
Hits			
2012	Brooke Foster	60	
2011	Mallory Cantler	51	
2010	Mariza Martinez	56	
2009	Mariza Martinez	56	
2008	Mallory Cantler	71	
2007	Katya Muller	63	
2006	Katya Muller	69	
2005 2004	Stephanie Cranmer Stephanie Cranmer	48 66*	
		00	
<b>Runs Ba</b> 2012	Maddelyn Fraley	47	
2012	Mallory Cantler	47 32	
2011	Mariza Martinez	35	
2010	Mariza Martinez	34	
2009	Mallory Cantler	44	
2007	Susan Waters	41	
2006	Susan Waters	53	
2005	Susan Waters	20	
2004	Stephanie Cranmer	25*	

Doubles	
2012	Lisa Johnson
	Brooke Foster
2011	Maddelyn Fraley
	Lisa Johnson Marina Martinan
2010	Mariza Martinez
2010 2009	Mariza Martinez Mallory Cantler
2009	Mallory Cantler
2000	Katya Muller
2006	Susan Waters
2005	Susan Waters
2004	Katy Maxey
	Kelei Walker
	Stephanie Cranmer
Triples	
2012	Megan Rupp
2011	Brooke Foster
2010	Mariza Martinez
2009	Renae Bromley
	Sarah Jones
2008	Kristina Fowler
2007	Katya Muller
2006	Susan Waters
2005	Katya Muller
2004	Kelei Walker
Home R	uns
2012	Maddelyn Fraley
2011	Mallory Cantler
2010	Lisa Johnson
2009	Mariza Martinez
2008	Rebecca Waters
2007	Mariza Martinez
2007 2006	Susan Waters Susan Waters
2005	Susan Waters
2003	Susan Waters
<b>TA7</b> ,11,0	
Walks 2012	Liss Johnson
2012	Lisa Johnson Mariza Martinez
2011	Lisa Johnson
2009	Lisa Johnson
2008	Rebecca Waters
2007	Susan Waters
2006	Susan Waters
2005	Brittiny Chapman
2004	Kelei Walker
Stolen B	ases
2012	Brooke Foster
2011	Brooke Foster
2010	Mariza Martinez
	Megan Rupp
2009	Mariza Martinez
	Megan Rupp
2008	Katya Muller
2007	Monica Garcia
2006	Katya Muller Kelei Walker
2005 2004	Kelei Walker
Sacrifice	
2012	Lisa Johnson Marina Martinan
2011	Mariza Martinez Brooke Foster
	Lesley Hirsch
2010	Rebecca Waters

10\* 10\*

 $10^*$ 

3\*

9\*

20\*

 $17^{*}$ 

2009	Megan Rupp	8
2008	Mariza Martinez	14
2007	Christen Jonse	2
	Kadie Platt	2
2006	Kadie Platt	5
	Monica Garcia	5
	Kelei Walker	5
	Kristina Fowler	5
2005	Kristina Fowler	6
2004	Kelei Walker	16*
Earned	l Run Average (min. 100 IP)	
2012	Ashley Kirk	2.39
2011	Brittany Simmons	3.29
2010	Ashley Lail	2.06
2009	Ashley Lail	2.41
2008	Kristina Fowler	2.71
2007	Ashley Lail	3.18
2006	Kristina Fowler	3.96
2005	Kristina Fowler	3.18
2004	Katy Maxey	3.70
TA7:mo		
Wins	A ablass Virls	12
2012 2011	Ashley Kirk Ashley Kirk	13 11
2011		11
2010	Ashley Lail Ashley Lail	13
2009	Kristina Fowler	10
2008	Ashley Lail	10
2007	Kristina Fowler	11
2000	Kristina Fowler	19
2003	Katy Maxey	16*
2001	Raty Maxey	10
Appear		
2012	Brittany Simmons	39
2011	Brittany Simmons	38
2010	Ashley Lail	28
2009	Ashley Lail	28
2008	Jennifer Smith	34
2007	Ashley Lail	45
2006	Kristina Fowler	51
2005	Kristina Fowler	39
2004	Katy Maxey	62*
Camas	Started (pitching)	
		23
2012	Brittany Simmons Ashley Kirk	23 23
2011	Brittany Simmons	23 29
2011	Ashley Lail	29 20
2010	Ashley Lail	20
2009	Jennifer Smith	23
2000	Ashley Lail	30
2006	Kristina Fowler	31
2005	Kristina Fowler	31
2003	Katy Maxey	43*
2001	fully makey	15
Compl	eted Games	
2012	Ashley Kirk	12
2011	Brittany Simmons	16
2010	Ashley Lail	11
2009	Ashley Lail	18
2008	Kristina Fowler	13
2007	Kristina Fowler	16
2006	Kristina Fowler	21
2005	Kristina Fowler	21
2004	Katy Maxey	26*

Innings	Pitched (min. 100)	
2012	Brittany Simmons	164.1
2011	Brittany Simmons	187.1
2010	Ashley Lail	135.2
2009	Ashley Lail	160.0
2008	Jennifer Smith	149.0
2007	Ashley Lail	189.1
2006	Kristina Fowler	238.0
2005	Kristina Fowler	196.0
2004	Katy Maxey	306.1*
Strikeo	uts (min. 50)	
2012	Ashley Kirk	163
2011	Ashley Kirk	158
2010	Ashley Lail	78
2009	Ashley Lail	94
2008	Kristina Fowler	92
2007	Ashley Lail	118
2006	Kristina Fowler	145
2005	Kristina Fowler	136
2004	Katy Maxey	105*
Putouts	5	
2012	Caitlin Grimes	307
2012 2011	Caitlin Grimes Mallory Cantler	307 309
-		
2011	Mallory Cantler	309
2011 2010	Mallory Cantler Mallory Cantler	309 379
2011 2010 2009	Mallory Cantler Mallory Cantler Mallory Cantler	309 379 304
2011 2010 2009 2008	Mallory Cantler Mallory Cantler Mallory Cantler Mallory Cantler	309 379 304 317
2011 2010 2009 2008 2007	Mallory Cantler Mallory Cantler Mallory Cantler Mallory Cantler Kristina Fowler	309 379 304 317 267
2011 2010 2009 2008 2007 2006	Mallory Cantler Mallory Cantler Mallory Cantler Mallory Cantler Kristina Fowler Heather Bostic	309 379 304 317 267 374
2011 2010 2009 2008 2007 2006 2005	Mallory Cantler Mallory Cantler Mallory Cantler Mallory Cantler Kristina Fowler Heather Bostic Heather Bostic	309 379 304 317 267 374 258
2011 2010 2009 2008 2007 2006 2005 2004	Mallory Cantler Mallory Cantler Mallory Cantler Mallory Cantler Kristina Fowler Heather Bostic Heather Bostic	309 379 304 317 267 374 258
2011 2010 2009 2008 2007 2006 2005 2004 <b>Assists</b>	Mallory Cantler Mallory Cantler Mallory Cantler Mallory Cantler Kristina Fowler Heather Bostic Heather Bostic Heather Bostic	309 379 304 317 267 374 258 518*
2011 2010 2009 2008 2007 2006 2005 2004 <b>Assists</b> 2012	Mallory Cantler Mallory Cantler Mallory Cantler Kristina Fowler Heather Bostic Heather Bostic Heather Bostic Brooke Foster	309 379 304 317 267 374 258 518* 93
2011 2010 2009 2008 2007 2006 2005 2004 <b>Assists</b> 2012 2011	Mallory Cantler Mallory Cantler Mallory Cantler Kristina Fowler Heather Bostic Heather Bostic Brooke Foster Brooke Foster	309 379 304 317 267 374 258 518* 93 112
2011 2010 2009 2008 2007 2006 2005 2004 <b>Assists</b> 2012 2011 2010	Mallory Cantler Mallory Cantler Mallory Cantler Kristina Fowler Heather Bostic Heather Bostic Brooke Foster Brooke Foster Rebecca Waters	309 379 304 317 267 374 258 518* 93 112 123
2011 2010 2009 2008 2007 2006 2005 2004 <b>Assists</b> 2012 2011 2010 2009	Mallory Cantler Mallory Cantler Mallory Cantler Mallory Cantler Kristina Fowler Heather Bostic Heather Bostic Heather Bostic Brooke Foster Brooke Foster Rebecca Waters Rebecca Waters Katya Muller	309 379 304 317 267 374 258 518* 93 112 123 118
2011 2010 2009 2008 2007 2006 2005 2004 <b>Assists</b> 2012 2011 2010 2009 2008	Mallory Cantler Mallory Cantler Mallory Cantler Kristina Fowler Heather Bostic Heather Bostic Brooke Foster Brooke Foster Rebecca Waters Rebecca Waters	309 379 304 317 267 374 258 518* 93 112 123 118 149
2011 2010 2009 2008 2007 2006 2005 2004 <b>Assists</b> 2012 2011 2010 2009 2008 2008	Mallory Cantler Mallory Cantler Mallory Cantler Kristina Fowler Heather Bostic Heather Bostic Brooke Foster Brooke Foster Rebecca Waters Rebecca Waters Katya Muller Katya Muller	309 379 304 317 267 374 258 518* 93 112 123 118 149 115
2011 2010 2009 2008 2007 2006 2005 2004 <b>Assists</b> 2012 2011 2010 2009 2008 2007 2006	Mallory Cantler Mallory Cantler Mallory Cantler Kristina Fowler Heather Bostic Heather Bostic Brooke Foster Brooke Foster Rebecca Waters Rebecca Waters Katya Muller Katya Muller Susan Waters	$\begin{array}{c} 309\\ 379\\ 304\\ 317\\ 267\\ 374\\ 258\\ 518^{*}\\ 93\\ 112\\ 123\\ 118\\ 149\\ 115\\ 124\\ \end{array}$

\* - Reflective of a season when North Texas exceeded the NCAA maximum number of games played.





# **RECORDS** → single-game individual records

╘	IN	DIVIDUAL BATTING		3	Mariza Martinez vs. FAU, 4/10/11	3.	15	Mallory Cantler vs. UTA, 3/24/10
At-B				3	Lisa Johnson at Troy, 4/16/10		15	Mallory Cantler vs. UTA, 4/6/11
1.	6	Brooke Foster vs. Louisiana, 3/10/2012		3	Mariza Martinez at Troy, 4/17/10		15	Mallory Cantler vs. ULM, 4/16/11
	6	Ashley McCarroll vs. Louisiana, 3/10/12		3	Mariza Martinez vs. TWU, 4/16/08		15	Mallory Cantler vs. ULL, 3/12/11
	6	Lisa Johnson vs. CSU Bakersfield, 2/10/11		3 3	Susan Waters at WKU, 5/6/06	Assi	ete	
	6	Katya Muller vs. Troy, 5/9/08		3	Susan Waters vs. New Mexico State, 2/9/07	1.	9	Brooke Foster vs. ULL, 3/12/11
	6	Susan Waters at Western Kentucky, 4/22/07	Stril	ceout		1.	8	Susan Waters vs. New Mexico St. 4/30/05
			1.	4	Mariza Martinez vs. Harvard, 3/1/09		8	Susan Waters vs. UMKC, 2/15/04
Run	s Sco	red		-			7	11 times
1.	3	34 times, Most Recent	Sacr	ifice I	Flies			
		Lesley Hirsch vs. MT, 3/17/12	1.	2	Sarah Jones vs. Florida Atlantic, 3/21/08	Erro	rs	
Hits				2	Heather Bostic vs. MT, 4/17/04	1.	3	8 timess
1.	4	Brooke Foster vs. Troy, 4/28/12	3.	1	several times			
	4	Lisa Johnson vs. Louisiana, 3/10/12						
	4	Brooke Foster vs. UTSA, 2/25/11		ifice I				
	4	Lisa Johnson vs. MT, 4/10/10	1.	2	11, Most Recent			
	4	Mariza Martinez vs. UC Riverside, 2/28/10			Darian Blake vs. Louisiana, 3/10/12			
	4	Katya Muller vs. FIU, 3/29/08						
	4	Monica Garcia vs. Texas A&M-CC, 2/16/07	L.	IN	DIVIDUAL PITCHING			
	4	Katya Muller at Texas Tech, 3/28/07						
	4	Katya Muller at Troy, 4/28/06	Inni	nac D	itched			
	4	Katya Muller vs. Western Kentucky, 5/8/05	1.		Kristina Fowler vs. Troy, 5/9/08			
	4	Stephanie Cranmer vs. Wisconsin, 3/6/05	2.	11.2	Kristina Fowler at Troy, 4/28/06			
	4	Stephanie Cranmer vs. ULL, 4/25/04	2.	11	Brittany Simmons vs. CSU Bakersfield, 2/10/11			
Run	Rati	ted In	4.	10.2				
1.	5 Dati	Maddelyn Fraley vs. Texas State, 4/11/12	5.	10.2	Brittany Simmons vs. UL Lafayette, 3/12/11			
1.	5	Ashley McCarroll vs. Austin Peay, 3/3/12	0.	10				
	5	Mariza Martinez vs. FAU, 4/9/11	Stril	ceout	5			
	5	Maddelyn Fraley vs. UTSA, 2/25/11	1.	14	Ashley Kirk vs. Missouri State, 2/17/12			
	5	Mallory Cantler vs. Baylor, 4/7/10		14	Ashley Kirk vs. Wichita State, 3/5/11			
	5	Caitlin Grimes vs. MT, 4/10/10	3.	12	Ashley Kirk vs. FIU, 3/24/12			
	5	Rebecca Waters vs. WKU, 4/19/08	4.	11	Ashley Kirk vs. UTA, 5/4/11			
	5	Katya Muller at Sam Houston State, 2/12/06		11	Jennifer Smith vs. Stephen F. Austin, 3/5/08			
-				11	Kristina Fowler vs. Creighton, 2/20/05			
Dou								
1.	3	Katya Muller vs.Northwestern State, 4/2/08			Allowed			
2.	2	23 times, Most Recent	1.	15	Katy Maxey vs. Pacific, 2/6/04			
		Lisa Johnson vs. FAU, 4/10/11	2.	13	Jennifer Smith vs. Louisiana Tech, 4/15/09			
Trip	les			13	Kristina Fowler vs. Texas, 2/16/07			
1.	1	several times		13	Kayla Lawson vs. Nicholls State, 2/21/07			
				13	Kristina Fowler vs. St. Mary's Coll., 3/31/06			
Hon	ne Ru	ns		13	Mandy Hacker vs. Auburn, 2/6/04			
1.	2	20 times		13 13	Mandy Hacker vs. Wichita State, 2/7/04 Katy Maxey vs. Indiana, 3/6/04			
		Most Recent		15	Katy Maxey VS. Indiana, 5/0/04			
		Mariza Martinez vs. FAU, 4/9/11	Mos	t Run	s Allowed			
			1.	14	Jessica Smith at Sam Houston State, 2/12/06			
	l Bas		2.	13	Jennifer Smith vs. Texas A&M, 2/23/08			
1.	10	Brooke Foster vs. FIU, 3/25/12	3.	12	Kayla Lawson vs. Tulsa, 3/2/07			
	10	Mallory Cantler vs. UL-Lafayette, 3/13/11	4.	11	Mandy Hacker vs. Wichita State, 2/7/04			
	10	Susan Waters at Florida Atlantic, 3/25/07		11	Katy Maxey at Arizona, 3/5/04			
4.	9	Caitlin Grimes vs. WKU, 3/31/12						
	9	Ashley McCarroll vs. Austin Peay, 3/3/12	Mos	t Wal	ks Allowed			
	9	Katya Muller vs. Middle Tennessee, 4/5/08	1.	9	Ashley Lail vs. ULM, 3/7/09			
	9	Christen Jonse vs. Central Ark. 3/21/07	5.	7	7 times			
Wall	<b>7S</b>							
1.	4	Ana Vega vs. Auburn, 2/6/04	L,	IN	DIVIDUAL DEFENSE			
1. 2.	4	Lesley Hirsch vs. Texas A&M CC, 2/11/12						
<i>-</i> .	3	Lisa Johnson vs. Austin Peay, 3/3/12	Puto	outs				
	3	Lisa Johnson vs. Dartmouth, 3/22/12	1.	16	Mallory Cantler at UTA, 5/5/10			
	5	jourison to Durthouth, 5/22/12		16	Jennifer Smith vs. ULL, 4/25/09	l		
			,			-		

38

4	TE	AM BATTING
A # 1	Bats	
1.	44	vs. CSU Bakersfield
1.	44	vs. Troy
	44	at Western Kentucky
4.	38	at Western Kentucky 4/18/09
	38	vs. ULM 4/16/11
	38	vs. Louisiana
Rur	is Scoi	red
1.	17	vs. Northwestern State
2.	15	vs. Northwestern State 4/2/08
3.	14	vs. UTSA
4.	13	vs. Austin Peay 3/3/12
	13	vs. Western Kentucky 4/19/08
	13	vs. Middle Tennessee 4/5/08
Hit		
1.	• 18	vs. Middle Tennessee 4/5/08
2.	17	vs. UTSA
	17	at Baylor
	17	vs. Northwestern State 4/2/08
5.	16	vs. Middle Tennessee 4/10/10
	16	vs. Western Kentucky 4/18/09
	16	vs. Western Kentucky 4/20/08
Rur	ns Batt	ted In
1.	1 <b>5 Da</b> ti 14	vs. Northwestern State
	14	vs. UTSA
3.	12	vs. Austin Peay
	12	vs. Middle Tennessee 4/10/10
	12	vs. Western Kentucky 4/19/08
	12	vs. Middle Tennessee 4/5/08
Doi	ıbles	
1.	8	vs. Northwestern State 4/2/08
2.	6	vs. Middle Tennessee
3.	5	at Baylor 4/7/10
	5	vs. Tulsa 2/9/08
	5	at Northern Colorado3/26/04
	5	vs. New Mexico State 5/2/04
Trip	lac	
1.	2	vs. Wichita State
1.	2	vs. Middle Tennessee
	2	vs. Texas A&M-CC 4/5/06
	2	vs. Utah Valley State
	2	vs. Stephen F. Austin
	2	at Stephen F. Austin
Un	no Dr-	
H01	ne Ru 5	ns vs. UC Riverside
1. 2.	4	vs. OC Riverside
<u>-</u> .	4	vs. UTSA
	4	at Western Kentucky
	4	at Florida Atlantic
	4	vs. Louisiana Monroe 2/24/06
	4	at Middle Tennessee 4/16/05
	4	vs. Northern Colorado 3/27/04

# **Total Bases**

1.	33	vs. UTSA	2/25/11
	30	at Baylor	4/7/10
	30	Western Kentucky	4/18/09
4.	28	vs. Middle Tennessee	4/5/08
5.	27	vs. Middle Tennessee	4/10/10
Wal	ks		
1	10	vs Austin Peav	3/3/12

# Wa

1.	10	vs. Austin Peay	
	10	vs. FIU	
3.	9	vs. Middle Tennessee	
	9	vs. Texas A&M CC	
	9	vs. Lousiana	3/10/12

# Strikeouts

1.	19	vs. Troy	5/9/08
2.	18	at Texas	. 3/23/05
3.	17	vs. Florida International	5/9/05
4.	16	at Texas	3/8/06
	16	at Texas	. 3/23/05

## Sacrifice Hits

1.	5	vs. Creighton
2.	4	vs. South Alabama3/15/08
	4	vs. Tulsa 2/10/08
	4	vs. Nicholls State 2/21/07
	4	vs. Kentucky 2/14/04

# Sacrifice Flies

1.

2	vs. Centenary 2/20/11
2	at FIU 4/2/10
2	vs. Florida Atlantic
2	vs. Texas A&M CC 2/16/07
2	vs. Middle Tennessee 4/17/04
2	at Stephen F. Austin 4/19/06

# └→ TEAM PITCHING

# **Innings** Pitched

1.	13.0	vs. Troy
2.	11	vs. CSU Bakersfield 2/10/11
	11	at Troy 4/28/06
4.	10.2	vs. Baylor 3/14/12
5.	10	vs. South Alabama 4/21/12
	10	at Western Kentucky 4/22/07
	10	vs. ULM 4/16/11
	10	vs. ULL

# Strikeouts

1.	14	vs. Missouri State2/17/12		
	14	vs. Wichita State 3/5/11		
3.	12	at FIU		
4.	11	vs. Wichita State 2/9/12		
	11	vs. Stephen F. Austin		
	11	vs. Creighton		
	11	vs. UTA		
Most Hits Allowed				
1.	17	Louisiana-Lafayette 4/23/06		

1.	17	Louisiana-Lafayette 4/23/06
2.	16	vs. Middle Tennessee 4/15/06
	16	at Oklahoma3/11/06

	10	at OKialioilla
4.	15	4 times, Most Recent

# 15 vs. Oregon ...... 2/12/11

# Most Runs Allowed

21	Louisiana-Lafayette 4/23/06
16	vs. Middle Tennessee 4/15/06
14	at Sam Houston State 2/12/06
14	vs. Tulsa
13	vs. Texas A&M 2/23/08
	16 14 14

# Most Walks Allowed

1.	10	Louisiana-Lafayette	4/23/06
2.	9	vs. ULM	3/7/09
	9	vs. UTA	3/26/08
4.	8	vs. Florida Atlantic	5/8/08
	8	vs. Louisiana-Lafayette	4/28/07
	8	vs. Louisiana-Lafayette	5/9/07
	8	vs. Missouri State	

# └→ TEAM DEFENSE

# Putouts

1.	39	vs. Troy
2.	33	at Troy
	33	vs. CSU Bakersfield 2/10/11
4.	32	at Baylor
5.	30	vs. South Alabama 4/21/12
	30	at Western Kentucky 4/22/07
	30	ULM
	30	ULL
Assis	sts	
1.	19	vs. Louisiana-Lafayette 3/12/11
2.	18	vs. Louisiana-Lafayette 5/7/09
	18	vs. ULM 4/16/11
4.	17	vs. Baylor 3/31/09
	17	vs. New Mexico

### Errors

1.	7	vs. Texas State	
2.	6	at Western Kentucky vs. ULM	
3.	5	vs. ULM	
	5	vs. ULM	
	5	vs. ULL	
	5	vs. Kansas	
	5	vs. Middle Tennessee	
	5	vs. Sam Houston State	

# **RECORDS** → single-game team records

5.

Brooke Foster

Brooke Foster

10

10

2012

2011

2006

2011

2010

4

3

3

	→ →	ECOR season re
4	INDIVIDUAL	BATTING
Batt	ing Average (min. 50 A)	B)
1.	Mallory Cantler	.404
2.	Mallory Cantler	.374
3.	Mallory Cantler	.351
4.	Susan Waters	.341
5.	Katya Muller	.332
	Katya Muller	.332
Gam	es Played	
1.	Susan Waters	79*
2.	five tied at 78	
Gam	es Started	
1.	Susan Waters	78*
2.	Heather Bostic	77*
	Stephanie Cranmer	77*
4.	Kelei Walker	76*
5.	Brittiny Chapman	74*
At-B	ats	
1.	Stephanie Cranmer	230*
2.	Katy Maxey	227*
3.	Heather Bostic	215*
4.	Susan Waters	211*
5.	Kelei Walker	210*

INDIVIDUAL F	BATTIN	G	Katya Muller
ng Average (min. 50 AB)	1		Katya Muller
Mallory Cantler	.404	2009	Kelei Walker
Mallory Cantler	.374	2008	Home Runs
Mallory Cantler	.351	2010	1. Susan Waters
Susan Waters	.341	2007	2. Susan Waters
Katya Muller	.332	2007	3. Maddelyn Fraley
Katya Muller	.332	2007	4. Lisa Johnson
itatija intalior	1002	2000	Mariza Martinez
es Played			
Susan Waters	79*	2004	Multiple-Hit Games (2 Hi
five tied at 78			1. Katya Muller
			2. Mallory Cantler
es Started	- 0.4		3. Stephanie Cranmer
Susan Waters	78*	2004	4. Mariza Martinez
Heather Bostic	77*	2004	5. Mariza Martinez
Stephanie Cranmer	77*	2004	Heather Bostic
Kelei Walker	76*	2004	Multiple-RBI Games (2 R
Brittiny Chapman	74*	2004	1 Susan Waters
- 4 -			
stanhania Cranman	220*	2004	, ,
Stephanie Cranmer	230* 227*	2004	Mallory Cantler
Katy Maxey	227*	2004	4. Brooke Foster
Heather Bostic	215*	2004	Mallory Cantler
Susan Waters	211*	2004	Mariza Martinez
Kelei Walker	210*	2004	Susan Waters
Scored			On-Base Percentage (min.
Susan Waters	45	2007	1. Mallory Cantler
Mariza Martinez	42	2008	2. Lisa Johnson
Katya Muller	40	2008	3. Rebecca Waters
Lisa Johnson	39	2012	4. Mallory Cantler
Susan Waters	36	2006	5. Mallory Cantler
			Slugging Percentage (min
Mallory Cantler	71	2008	1. Susan Waters
Katya Muller	69	2006	2. Susan Waters
Stephanie Cranmer	66*	2004	3. Mallory Cantler
Katya Muller	63	2007	4. Lisa Johnson
Katya Muller	61	2008	5. Mariza Martinez
_			
Batted In	50	2007	Total Bases
Susan Waters	53	2006	1. Susan Waters
Maddelyn Fraley	47	2012	2. Susan Waters
Mallory Cantler	44	2008	3. Katya Muller
Susan Waters	41	2007	4. Mallory Cantler
Mariza Martinez	35	2010	5. Maddelyn Fraley Katya Muller
oles			Ratya Wuller
Mallory Cantler	16	2008	Walks
Susan Waters	14	2006	1. Lisa Johnson
Mallory Cantler	13	2009	2. Lisa Johnson
Katya Muller	13	2007	3. Lesley Hirsch
Mariza Martinez	11	2010	4. Maddelyn Fraley
Rebecca Waters	11	2009	5. Susan Waters
Kelei Walker	11	2006	
Katya Muller	11	2008	Stolen Bases
Sarah Jones	11	2008	1. Kelei Walker Brittiny Chapman

cords

#### ╘ INI

	Veter Meller	2	2006
	Katya Muller	3	2006
	Katya Muller	3	2005
	Kelei Walker	3*	2004
Hom	e Runs		
1.	Susan Waters	18	2006
2.	Susan Waters	17	2007
3.	Maddelyn Fraley	13	2012
<i>4</i> .	Lisa Johnson	11	2012
т.	Mariza Martinez	11	2010
	Waliza Waluncz	11	2009
Mult	iple-Hit Games (2 Hits	3 Hits, 4 Hits)	
1.	Katya Muller	23 (18-4-1)	2006
2.	Mallory Cantler	21 (14-7-0)	2008
3.	Stephanie Cranmer	19 (15-3-1)	2000
3. 4.	Mariza Martinez	18 (16-2-0)	2004
4. 5.	Mariza Martinez	17 (13-3-1)	2008
э.			
	Heather Bostic	17 (16-1-0)	2004
Mult	iple-RBI Games (2 RBI	3 DRI A DRI 4	DRI)
1	Susan Waters	16 (6-9-1-0)	2006
1 2.		, ,	
2.	Maddelyn Fraley	13 (7-2-3-1)	2012
	Mallory Cantler	13 (9-4-0-0)	2008
4.	Brooke Foster	11 (10-1-0)	2012
	Mallory Cantler	11 (8-0-3-0)	2011
	Mariza Martinez	11 (6-5-0-0)	2009
	Susan Waters	11 (6-2-3-0)	2007
On-E	Base Percentage (min. 5	0% games plave	d)
1.	Mallory Cantler	.456	2009
2.	Lisa Johnson	.442	2010
3.	Rebecca Waters	.439	2010
3. 4.	Mallory Cantler	.436	2000
4. 5.	•	.430	2010
5.	Mallory Cantler	.420	2008
Shiro	ging Percentage (min. 5	0% games playe	d)
1.	Susan Waters	.720	2006
2.	Susan Waters	.707	2000
2. 3.	Mallory Cantler	.649	
		.634	2009
4.	Lisa Johnson		2010
5.	Mariza Martinez	.592	2010
Tatal	Dagaa		
	Bases	124	2006
1.	Susan Waters	134	2006
2.	Susan Waters	118	2007
3.	Katya Muller	106	2006
4.	Mallory Cantler	105	2008
5.	Maddelyn Fraley	101	2012
	Katya Muller	101	2007
¥ 4 7 11			
Walk			
1.	Lisa Johnson	36	2012
2.	Lisa Johnson	29	2010
3.	Lesley Hirsch	25	2012
4.	Maddelyn Fraley	24	2012
5.	Susan Waters	23	2007
0. 1	D		
	n Bases		
1.	Kelei Walker	17*	2004
	Brittiny Chapman	17*	2004
3.	Megan Rupp	16	2009
	Mariza Martinez	16	2009

Stol	en Base Attempts		
1.	Brittiny Chapman	23*	2004
2.	Kelei Walker	20*	2004
	Mariza Martinez	20	2009
4.	Megan Rupp	18	2009
5.	Anna Barren	15	2009
Sacı	fice Hits		
Sacı			
1.	Kelei Walker	16*	2004
2.	Mariza Martinez	14	2008
3.	Kadie Platt	13	2007
4.	Monica Garcia	11	2007
5.	Monica Garcia	9*	2004
	Sarah Jones	9	2008

\* - Reflective of a season when North Texas exceeded the NCAA maximum number of games played.

1. 2.

3.

4.

5.

Hits

1. 2.

3.

4.

5.

1. 2.

3.

4. 5.

1. 2.

3.

5.

Triples

1.

2.

Doubles

**Runs Scored** 

Susan Waters

Brooke Foster

Mariza Martinez

**Runs Batted In** 

# **RECORDS** → season records



# └→ INDIVIDUAL PITCHING

$\rightarrow$ INDIVIDUAL PITCHING			
Low	vest Earned Run Average	e (min. 50 IP)	
1.	Ashley Lail	2.06	2010
2.	Kayla Lawson	2.21	2010
3.	Brittany Simmons	2.28	2010
4.	Ashley Kirk	2.39	2012
5.	Ashley Lail	2.41	2009
	,		
Wir			
1.	Kristina Fowler	19	2006
2.	Katy Maxey	16*	2004
3.	Ashley Kirk	13	2012
	Ashley Lail	13	2010
5.	Brittany Simmons	11	2012
	Ashley Lail	11	2009
	Ashley Lail	11	2007
	Kristina Fowler	11	2005
	Ashley Kirk	11	2011
App	earances		
1.	Katy Maxey	62*	2004
2.	Kristina Fowler	51	2006
3.	Kristina Fowler	45	2007
4.	Mandy Hacker	44	2004
5.	Kristina Fowler	39	2005
	Brittany Simmons	39	2012
	····· /		
Gan	nes Started		
1.	Katy Maxey	43*	2004
2.	Mandy Hacker	32*	2004
3.	Kristina Fowler	31	2005
	Kristina Fowler	31	2006
5.	Ashley Lail	30	2007
Cor	nplete Games		
1.	Katy Maxey	26*	2004
2.	Kristina Fowler	20	2004
2.	Kristina Fowler	21	2005
4.	Ashley Lail	19	2000
-1. 5.	Ashley Lail	19	2007
5.	Tomey Lun	10	2009
Save	es		
1.	Brittany Simmons	2	2012
	Ashley Lail	2	2010
3.	Ashley Kirk	1	2012
	Brittany Simmons	1	2010
	Kayla Lawson	1	2009
	Jennifer Smith	1	2008
	Ashley Lail	1	2007
	Kristina Fowler	1	2007
	Kristina Fowler	1	2006
	Anne Morton	1	2006
	Jessica Smith	1	2006
	Kristina Fowler	1	2005
	Katy Maxey	1	2005
	Mandy Hacker	1	2005
	Katy Maxey	1*	2004
	Mandy Hacker	1*	2004

Inni	ngo Ditchod (min 100)		
1.	ngs Pitched (min. 100) Katy Maxey	306.1*	2004
2.	Kristina Fowler	238.0	2004
2. 3.	Kristina Fowler	238.0 196.0	2000
3. 4.	Ashley Lail	190.0	2003
ч. 5.	Mandy Hacker	170.1	2007
5.	Manuy Hackel	170.1	2004
Strik	ceouts (min. 50)		
1.	Ashley Kirk	163	2012
2.	Ashley Kirk	158	2011
3.	Kristina Fowler	145	2006
4.	Kristina Fowler	136	2005
5.	Ashley Lail	118	2007
	t Strkeouts Per 7 Inning		-
1.	Ashley Kirk	8.46	2011
2.	Ashley Kirk	7.36	2012
3.	Kayla Lawson	4.90	2008
4. 5.	Kristina Fowler Kristina Fowler	4.86	2005
5.	Kristina Fowler	4.79	2008
Fewe	est Walks Per 7 Innings	Pitched (50 IP	')
1.	Katy Maxey	1.61	2005
2.	Katy Maxey	1.76*	2004
3.	Mandy Hacker	1.92	2005
4.	Kristina Fowler	1.98	2008
5.	Kristina Fowler	2.00	2005
Low	est Opponent Batting Av	verage (50 IP)	
1.	Ashley Kirk	.198	2012
2.	Kayla Lawson	.213	2010
3.	Ashley Lail	.225	2009
4.	Ashley Lail	.239	2010
5.	Ashley Kirk	.241	2011
ц,			
-	INDIVIDUAL	FIELDIN	G
Puto	outs		
1.	Heather Bostic	518*	2004
2.	Mallory Cantler	379	2010
3.	, Heather Bostic	374	2006
4.	Mallory Cantler	317	2008
5.	Mallory Cantler	309	2000
5.	Manory Cantler	509	2011
Assis	sts		
1.	Brittiny Chapman	165*	2004
2.	Susan Waters	150*	2004
3.	Katya Muller	149	2004
3. 4.	Susan Waters	149	2008
4. 5.	Rebecca Waters	124	2008
5.	Redecca waters	123	2010
Chai	nces		
1.	Heather Bostic	560*	2004
2.	Mallory Cantler	402	2010
3.	Heather Bostic	396	2010
3. 4.	Caitlin Grimes	349	2000
5.	Brittiny Chapman	337	2004
Hjgh	est Fielding Percentage	(min. 100 atta	empts)
1.	Mallory Cantler	.997	2011
1.			
2	Heather Bostic		
2.	Heather Bostic Courtnev Bradshaw	.996 .996	2005 2008

4.	Christen Jonse	.994	2005
	Mallory Cantler	.994	2008

\* - Reflective of a season when North Texas exceeded the NCAA maximum number of games played.

R	ECORDS
L,	career records

# └→ INDIVIDUAL BATTING

# Batting Average (min. 200 AB)

Batti	ng Average (min. 200	AB)		
1.	Mallory Cantler	.359	2008-11	
2.	Mariza Martinez	.313	2008-11	
3.	Stephanie Cranmer	.302	2004-05	
4.	Brooke Foster	.301	2011-present	
4.	Katya Muller	.294	2005-08	
	es Played			
1.	Susan Waters	247*	2004-07	
2.	Katya Muller	230	2005-08	
3.	Heather Bostic	218*	2004-08	
4.	Kristina Fowler	216	2005-08	
	Monica Garcia	216*	2004-07	
Game	es Started			
1.	Susan Waters	245*	2004-07	
2.	Katya Muller	230	2005-08	
3.	, Kristina Fowler	209	2005-08	
	Mariza Martinez	209	2008-11	
5.	Monica Garcia	205*	2004-07	
5.	Sureiu	200	2001 07	
At-Ba	ats			
1.	Katya Muller	755	2005-08	
2.	Susan Waters	717*	2004-07	
3.	Mariza Martinez	670	2008-11	
4.	Kristina Fowler	591	2005-08	
5.	Heather Bostic	576*	2004-08	
	Scored			
1.	Mariza Martinez	125	2008-11	
2.	Katya Muller	122	2005-08	
3.	Susan Waters	116*	2004-07	
4.	Lisa Johnson	110	2009-12	
5.	Megan Rupp	93	2009-12	
Hits				
1.	Katya Muller	222	2005-08	
2.	Mallory Cantler	220	2008-11	
3.	Mariza Martinez	210	2008-11	
4.	Susan Waters	196*	2003-11	
ч. 5.	Lisa Johnson	156	2004-07	
5.	2150 JOIII15011	150	2009-12	
Runs	Batted In			
1.	Susan Waters	138*	2004-07	
2.	Mallory Cantler	128	2008-11	
3.	Mariza Martinez	119	2008-11	
4.	Lisa Johnson	94	2009-12	
5.	Katya Muller	89	2005-08	
Doub			2000 15	
1.	Mallory Cantler	44	2008-11	
2.	Susan Waters	42*	2004-07	
3.	Katya Muller	34	2005-08	
4.	Mariza Martinez	33	2008-11	
5.	Lisa Johnson	30	2009-12	
Triple	25			
1.	Katya Muller	8	2005-08	
2.	Megan Rupp	4	2009-12	
Ľ	Brooke Foster	4	2011-present	
	Kristina Fowler	4	2011 present 2005-08	
	Susan Waters	4*	2003-08	
	Subuli Hullio	Ţ	2001-07	'

			1
	Kelei Walker	4*	2004-06
	Mariza Martinez	4	2008-11
Uam	e Runs		
1.	Susan Waters	49*	2004-07
1. 2.	Mariza Martinez		2004-07
2. 3.	Lisa Johnson	28	2008-11
3. 4.	Mallory Cantler	20	2009-12
ч. 5.	Katya Muller	24	2005-08
5.	Ratya Wuller	24	2005 00
Mult	iple-Hit Games (2	Hits, 3 Hits, 4	Hits)
1.	Mallory Cantler	63 (45-18-0)	2008-11
2.	Katya Muller	61 (46-11-4)	2005-08
3.	Mariza Martinez	58 (48-9-1-0)	2008-11
4.	Susan Waters	44 (36-8-0)	2004-07
5.	Lisa Johnson	36 (28-6-2)	2009-12
	iple-RBI Games (2		
1.	Susan Waters	37 (18-14-5-0)	2004-07
2.	Mallory Cantler	35 (26-4-4-1)	2008-11
3.	Mariza Martinez		2008-11
4.	Caitlin Grimes	22 (14-6-1-1)	2009-12
5.	Katya Muller	21 (16-4-0-1)	2005-08
On-F	ase Percentage (n	in. 2 vears play	ved)
1.	Mallory Cantler	.423	2008-11
2.	Lisa Johnson	.383	2009-12
3.	Mariza Martinez		2008-11
4.	Lesley Hirsch	.374	2010-present
5.	Maddelyn Fraley		2011-12
Slugg	;ing Percentage (n	nin. 200 At Bats	s)
1.	Mallory Cantler	.564	2008-11
2.	Susan Waters	.548	2004-07
3.	Mariza Martinez	.536	2008-11
4.	Maddelyn Fraley	.522	2011-12
5.	Lisa Johnson	.473	2009-12
Tatal	Bases		
10tai 1.	Susan Waters	393*	2004-07
1. 2.	Mariza Martinez		2004-07
2. 3.		345	2008-11
3. 4.	Mallory Cantler Katya Muller	343 344	2008-11
4. 5.	Lisa Johnson	274	2003-08
5.	Lisa joinison	274	2009-12
Walk	\$		
1.	Lisa Johnson	104	2009-12
2.	Mallory Cantler	61	2008-11
	Susan Waters	61*	2004-07
4.	Mariza Martinez	60	2008-11
5.	Rebecca Waters	55	2007-10
	Megan Rupp	55	2009-12
<b>C</b> . <b>T</b>	 -		
	n Bases	20	2000 12
1. 2.	Megan Rupp Mariza Martinez	38 33	2009-12 2008-11
2. 3.	Kelei Walker	33 25*	2008-11 2004-05
3. 4.	Anna Barren	23	2004-05
5.	Brooke Foster	20	2011-present
			-
	n Base Attempts		
1.	Megan Rupp	44	2009-12
2. 3.	Mariza Martinez Anna Barren	40 31	2008-11
5.	Anna Darren	31	2009-11

4.	Kelei Walker	30*	2004-06
5.	Brooke Foster	25	2011-present
Sacr	ifice Hits		
1.	Monica Garcia	25*	2004-07
2.	Kelei Walker	24*	2004-06
	Kadie Platt	24	2006-09
4.	Sarah Jones	22	2006-09
5.	Mariza Martinez	21	2008-11

\* - Reflective of the 2004 season when North Texas exceeded the NCAA maximum number of games played.

↦	INDIVIDUA	L PITC	HING	5.	Ashley Lail
Earr	ned Run Average (min	. 100 IP)		Few	est Walks Per 7 Innin
1.	Ashley Lail	2.61	2007-10	1.	Katy Maxey
2.	Brittany Simmons	2.93	2010-present	2.	Mandy Hacker
3.	Ashley Kirk	3.14	2011-present	3.	Kristina Fowler
4.	Kristina Fowler	3.54	2005-08	4.	Brittany Simmons
5.	Katy Maxey	3.83	2004-05	4.	Ashley Lail
Win	¢			Low	root Oppopont Pottin
1.	Kristina Fowler	48	2005-08	1.	vest Opponent Batting Ashley Kirk
2.	Ashley Lail	35	2007-10	2.	Ashley Lail
3.	Kayla Lawson	28	2007-10	3.	Brittany Simmons
4.	Brittany Simmons	26	2010-present	4.	Kayla Lawson
5.	Ashley Kirk	24	2011-present		Kristina Fowler
	,		1		
	earances	154	2005.00	I	
1.	Kristina Fowler	156	2005-08		INDIVIDUA
2.	Ashley Lail	101	2007-10	Put	outs
3.	Brittany Simmons	98	2010-present	1.	Mallory Cantler
3. 4.	Kayla Lawson Katu Maway	94 80*	2007-10 2004-05	2.	Heather Bostic
4.	Katy Maxey	80*	2004-05	3.	Caitlin Grimes
Gan	nes Started			4.	Courtney Bradshav
1.	Kristina Fowler	94	2005-08	5.	Lisa Johnson
2.	Ashley Lail	73	2007-10		
3.	Brittany Simmons	68	2010-present	Assi	
3.	Kayla Lawson	60	2007-10	1.	Katya Muller
4.	Katy Maxey	55*	2004-05	2.	Susan Waters
				3.	Sarah Jones
Con	nplete Games			4.	Rebecca Waters
1.	Kristina Fowler	55	2005-08	5.	Lisa Johnson
2.	Ashley Lail	48	2007-10	Cha	nces
3.	Katy Maxey	31*	2004-05	1.	Mallory Cantler
5.	Brittany Simmons	29	2010-present	1. 2.	Heather Bostic
4.	Kayla Lawson	26	2007-10	3.	Katya Muller
6				4.	Lisa Johnson
Save		2	2010 massant	5.	Susan Waters
1.	Brittany Simmons Kristina Fowler	3	2010-present 2005-08		
	Ashlev Lail	3	2003-08	Hig	hest Fielding Percent
3.	Mandy Hacker	2	2007-10	1.	Maddelyn Fraley
5.	Katy Maxey	2* 2*	2004-05	2.	Mallory Cantler
	Raty Maxey	2	2004-05	3.	Heather Bostic
Inni	ngs Pitched (min. 100	))			Kyleigh Callender
1.	Kristina Fowler	703.0	2005-08	5.	Danielle Rupp
2.	Ashley Lail	485.0	2007-10	* T-	cludes the 2004 season v
3.	Brittany Simmons	428.1	2010-present		NCAA maximum numbe
4.	Katy Maxey	393.1*	2004-05		
5.	Kayla Lawson	374.0	2007-10		
C4:1	recents (min 50)				
5trii 1.	keouts (min. 50) Kristina Fowler	447	2005-08		
1. 2.	Ashley Kirk	321	2003-08 2011-present		
2. 3.	Ashley Lail	290	2011-present 2007-10		
<i>4</i> .	Kayla Lawson	243	2007-10		
4. 5.	Brittany Simmons	243	2007-10 2010-present		
5.	Distancy on minoris	200	2010 present		
Mos	t Strikeouts Per 7 Inn	ings Pitche	ed (100 IP)		
1.	Ashley Kirk	7.87	2011-present		
2.	Jennifer Smith	4.75	2008-10		
3.	Kayla Lawson	4.55	2007-10		
4	Vricting Fourler	4 4 5	2005 00		

Kristina Fowler

4.45

2005-08

#### 2007-10 4.19 ngs Pitched (100 IP) $1.73^{*}$ 2004-05 $2.30^{*}$ 2004-05 2.51 2005-08 2.57 2010-present 3.25 2007-10 ng Average (100 IP) .218 2011-present .243 2007-10 .262 2010-present .275 2007-10 2005-08 .275 **AL FIELDING** 1309 2008-11 1228\* 2004-08 639 2009-12 2008-11 592 ιw 2009-12 456 472 2005-08 466\* 2004-07 2006-09 343 315 2007-10 314 2009-12 1383 2008-11 1308\* 2004-08 906 2005-08 805 2009-12 792\* 2004-07 tage (min. 100 chances) .995 2011-12 2008-11 .993 2004-08 .988 2007-08 .988 .982 2004-07 when North Texas exceeded per of games played.



CORDS career records

#### ╘ **TEAM BESTS**

RECORDS team bests

# Wins

1.	2010
2.	2008
3.	2009
	g Average
1.	2008
2.	2010
3.	2012
At-Ba	ts
1.	2004
2.	2008
3.	2006
Runs	
1.	2012
2.	2008
3.	2011
Base H	Hits
1.	2008
2.	2004
3.	2012
Doubl	es
1.	2008
2.	200471*
3.	2006
Triple	
1.	2006
2.	2005
3.	2011
Home	Runs
1.	2010
2.	2009
3.	2012
DDI	
RBI	2012 221
1. 2.	2012
2. 3.	2008
5.	2006
Stolen	Bases
1.	200472*
2.	2009
3.	2011
Total 1	Bases
1.	2008
2.	2006
3.	2012
Show	ng Percentage
l.	2010
1. 2.	2010
2. 3.	2009
э.	2000

## Walks

1.	2012	
2.	2010	
3.	2004	
Erro	ors (fewest)	
1.	2005	54
2.	2011	
3.	2006	
	2012	71

# **Fielding Percentage**

1.	2005	.964
2.	2011	.961
3.	2006	.959

# **Double Plays**

	•	
1.	2007	35
2.	2004	27*
3.	2006	23

# Lowest Earned Run Average

1.	2010	2.35
2.	2012	3.07
3.	2009	.3.27

# Lowest Opponent Batting Average

1.	2010	238
2.	2012	239
3.	2009	263

# Fewest Runs Allowed

Shutouts		
3.	2011	
2.	2005	
1.	2010	

### 2010

1.	2010	6
	2009	6
3.	2012	
Stri	keouts	
1.	2012	
2.	2008	

* - Includes the 2004 season when North Texas exceeded			
3.	2011		
2.	2008		

- Includes the 2004 season when North Texas exceeded the NCAA maximum number of games played.

# MISCELLANEOUS RECORDS

Longest Winning Streak7 March 26-30, 2004
Longest Losing Streak
Largest Margin of Victory
Largest Margin of Defeat
Longest Game Played (innings) 13 vs. Troy (5/9/08)
Home Runs In One Inning
Most Hits In A Doubleheader
Most Doubles In A Doubleheader 10 vs. Northwestern State (4/2/08)
Home Run in First Hit of Season Susan Waters vs. Texas A&M (2/4/04) Jessica Lynn vs. UTA (3/17/09)
Most Home Runs In A Single Game 5; vs. UC Riverside; Feb. 26, 2010
Lead-off Game with Home Run Katya Muller vs. New Mexico State (5/1/05) Katya Muller vs. Middle Tennessee (4/15/06) Katya Muller vs. Louisiana Monroe (2/24/06) Katya Muller vs. Louisiana-Lafayette (4/29/07) Katya Muller vs. Louisiana-Monroe (3/9/08) Mariza Martinez vs. Texas State (2/10/08) Mariza Martinez vs. FIU (3/29/09) Mariza Martinez vs. ULL (5/1/10)
<b>Pinch-Hit Home Run</b> Christen Jonse vs. Louisiana-Monroe (3/11/07) Christen Jonse vs. Central Arkansas (3/21/07) Jessica Lynn vs. UTA (3/17/09) Caitlin Grimes vs. FIU (3/28/09)
<b>No Hitter</b> Kristina Fowler vs. Louisiana Monroe (3/1/06)

# No

Kr Ashley Lail vs. South Alabama (3/13/09) Ashley Lail vs. Troy (4/11/09) Ashley Kirk/Lauren Poole vs. Troy (4/30/11)

# **Grand Slams**

Katya Muller vs. Sam Houston State (2/12/06) Rebecca Waters vs. UTSA (3/19/08) Lisa Johnson vs. Baylor (3/31/09) Rebecca Waters vs. Colorado State (2/20/10) Rebecca Waters vs. Troy (4/17/10) Mallory Cantler vs. Baylor (3/16/11)

### **Two-Home Runs In A Single Games**

Christen Jonse vs. Central Arkansas (3/21/07) Katya Muller, three times Kelei Walker, twice Susan Waters, eight times Jonna Williams vs. St. Mary's College (3/31/06) Jennifer Smith vs. ULL (4/26/09) Mallory Cantler vs. FIU (4/3/10) & vs. ULL (3/12/11) Maddelyn Fraley vs. UTSA (2/25/11) Mariza Martinez vs. FAU (4/9/11)

### Four-Hit Single-Game Performances

Stephanie Cranmer, twice Monica Garcia vs Texas A&M-CC (2/16/07) Katya Muller, four times Mariza Martinez vs. UC Riverside (2/28/10) Lisa Johnson vs. Middle Tennessee (4/10/10) Brooke Foster vs. UTSA (2/25/11)

# 2013 North Texas Softball Schedule

UNIVERSITY O	F TEXAS TOURNAMENT		
2/8	Texas	Austin, TX	12:30 p.m.
2/8	Memphis	Austin, TX	6:00 p.m.
2/9	Texas A & M-Corpus Christi	Austin, TX	10 a.m.
2/9	ТВА	Austin, TX	4 or 6:30 p.m.
2/10	ТВА	Austin, TX	9 a.m. or 12 p.m.
LOVELACE INV	_		
2/15	OKLAHOMA STATE	DENTON, TX	4:30 P.M.
2/15	NEBRASKA-OMAHA	DENTON, TX	7:00 P.M.
2/16	IOWA	DENTON, TX	4:30 P.M.
2/16	DAYTON	DENTON, TX	7:00 P.M.
2/20	Texas-San Antonio	San Antonio, TX	5:00/7:00 p.m.
	OUT (SAN MARCOS, TX)		
2/21	Texas State	San Marcos, TX	5:00 p.m.
2/21	Texas Tech	San Marcos, TX	5:30 p.m.
2/22	Baylor	San Marcos, TX	9:30 a.m.
2/23	Texas-Arlington	San Marcos, TX	9.30 a.m. 11:30 a.m.
2/23	TBA		TBD
2/24	IBA	San Marcos, TX	IBD
CENTURYLINK	CLASSIC (SAN MARCOS, TX)		
3/1	Texas A & M-Corpus Christi	San Marcos, TX	10:00 a.m.
3/1	Texas State	San Marcos, TX	3:00 p.m.
3/2	Purdue	San Marcos, TX	10:00 a.m.
3/2	Texas State	San Marcos, TX	3:00 p.m.
3/3	Texas A & M-Corpus Christi	San Marcos, TX	12:30 p.m.
2/0	EUL	DENTON TY	4.00/2.00 DM
3/9 3/10	FIU	DENTON, TX	1:00/3:00 P.M.
	FIU	DENTON, TX	12:00 P.M.
3/16	TROY	DENTON, TX	1:00/3:00 P.M.
<b>3/17</b> 3/20	TROY	<b>DENTON, TX</b> Stillwater, OK	12:00 P.M.
	Oklahoma State	,	6:00 p.m.
3/23 3/24	WKU WKU	Bowling Green, KY	1:00/3:00 p.m.
3/24 3/26	Florida Atlantic	Bowling Green, KY	12:00 p.m.
3/20	Florida Atlantic	Boca Raton, FL	6:00 p.m.
3/27 <b>4/6</b>		Boca Raton, FL	5:00/7:00 p.m. <b>2:00/4:00 P.M.</b>
4/6 4/7	LOUISIANA-LAFAYETTE	DENTON, TX DENTON, TX	2.00/4.00 P.M. 11:00 A.M.
4/10	Oklahoma	Norman, OK	
4/13	South Alabama	Mobile, AL	6:30 p.m.
4/13	South Alabama	Mobile, AL	1:00/3:00 p.m. 11:00 a.m.
4/14 4/17	BAYLOR		4:00/6:00 P.M.
4/17 4/20	Middle Tennessee	<b>DENTON, TX</b> Murfreesboro, TN	
4/20 4/21	Middle Tennessee	Murfreesboro, TN	1:00/3:00 p.m. 11:00 a.m.
4/21	Texas-Arlington	Arlington, TX	6:00 p.m.
4/24 <b>4/27</b>		DENTON, TX	0.00 p.m. 1:00/3:00 P.M.
4/27 4/28	LOUISIANA-MONROE	DENTON, TX DENTON, TX	11:00 A.M.
4/28 4/30	TEXAS-ARLINGTON	DENTON, TX DENTON, TX	6:00 P.M.
<b>4/30</b> <b>5</b> /1	Stephen F. Austin State	Nacogdoches, TX	4:30 p.m.
5/8-11	Sun Belt Conference Championship	Troy, AL	ч.50 р.m.
5/0-11		noy, AL	