

# 2013 NORTH TEXAS SOCCER

# FACT AND RECORDS BOOK





# 2013 NORTH TEXAS SOCCER

# FACT AND RECORDS BOOK



# North Texas Athletics Department

1301 S. Bonnie Brae Denton, TX 76207 Office: (940) 565-2662

Shipping Address - Use this for overnight - FED EX / UPS 1301 S. Bonnie Brae Denton, TX 76207

> Mailing Address - US Postal Service ONLY 1155 Union Circle #311397 Denton, TX 76203

> > www.meangreensports.com

# **Credits:** the North Texas Media Relations Department **Photography:** Rick Yeatts

## Mean Green Mission Statement

\* To promote and monitor the educational achievement and personal growth of student-athletes, emphasizing that their educational growth and development is the primary purpose of intercollegiate athletics.

\* To conduct an athletics program that protects and enhances the physical and educational welfare of student-athletes.

\* To provide fair and equitable opportunity for all student-athletes and staff participating in intercollegiate sport activities, regardless of gender or ethnicity.

\* To promote the principles of good sportsmanship and honesty in compliance with the University of North Texas, state, NCAA and conference regulations.

\* To conduct a competitive athletics program that promotes faculty, staff, student and community affiliation with the University of North Texas.

\* To serve the community through public service and outreach activities which positively reflect on the University of North Texas and promote good will in the community.



# 2 **PROFILES**

2013 Roster	
Head Coach	3
Assistant Coaches	
Player Profiles	6
Newcomer Profiles	. 16

# **18** 2012 IN REVIEW

2012 Results and Statistics	18
2012 Sun Belt in Review	19
All-Time Series	20

# 21 RECORDS

Individual Scoring
Individual Records 22
Goalkeeping Records 23
Year-By-Year Leaders
All-Time Appearances
Team Records
Program Records
Miscellaneous & Coaching Records
North Texas Hall of Fame
Year-By-Year Results
2012 Season Results
Mean Green Soccer Complex Records
Letterwinners
All-Time Awards
Academic Awards
Memorable Moments
Program Notes 40

# Soccer Quick Facts

# **University Information**

Location: Denton, Texas Founded: 1890 Enrollment: 35,778 Nickname: Mean Green Colors: Green and White Conference: Sun Belt President: V. Lane Rawlins Athletic Director: Rick Villarreal Home Facility: Mean Green Soccer Complex Main Athletics Phone: 940.565.2662 School Website: MeanGreenSports.com

# Staff Information

Head Coach: John Hedlund Alma Mater: Midwestern State ('85) Overall Record: 250-99-23 (18 years) Record at NT: Same Office Phone: 940.565.3669 E-Mail: john.hedlund@unt.edu Assistant Coach: Matt Montayne Office Phone: 940.565.3652 Assistant Coach: Daniel Dobson Office Phone: 940.565.3652

# Soccer Information

First Year of Program: 1995 Starters R/L: 9/2 Letterwinners R/L: 19/5 Newcomers: 5 2012 Overall Record: 16-5-2 2012 Sun Belt Record (Finish): 8-1-1 (1st), Tournament Champions

# Media Information

Soccer Media Contact: Stephen Howard Office Phone: 940.369.8548 Cell Phone: 817.793.5199 E-Mail: Stephen.Howard@unt.edu



# PROFILES → 2013 roster

# └→ Numerical Roster

No.	Name	Ht.	Yr.	Pos.	Hometown	Last School
0	Jackie Kerestine	GK	6-1	Jr.	Euless, Texas	Colleyville Heritage HS
1	Haley Riley	K	5-9	So.	Allen, Texas	Allen HS
2	Shelly Holt	D	5-5	Sr.	Richland Hills, Texas	Birdville HS
3	Gabi Ortiz	MF	5-5	So.	Austin, Texas	McNeil HS
4	Vanessa Ibewuike	F	5-5	Sr.	Plano, Texas	Texas
5	Jackie Moreau	MF	5-8	So.	Coppell, Texas	Coppell HS
6	Molly Grisham	D	5-7	So.	Longview, Texas	Longview HS
7	Tess Graham	D	5-7	So.	Denton, Texas	Guyer HS
8	Leah Cox	MF	5-7	Jr.	Colleyville, Texas	Liberty Christian HS
9	Karla Pineda	MF	5-5	So.	Houston, Texas	Aldine HS
10	Lindsey Hulstein	MF	5-9	So.	Denton, Texas	Guyer HS
11	Paige Bucklew	D	5-6	So.	Denton, Texas	Guyer HS
12	Amber Haggerty	F	5-4	So.	Mesquite, Texas	Dallas Christian School
13	Allison Guderian	D	5-6	Sr.	Coppell, Texas	Coppell HS
14	Anna Flobeck	F	5-10	Fr.	Euless, Texas	Trinity HS
15	Kelsey Hodges	D	5-7	Sr.	Denton, Texas	Guyer HS
16	Rachel Holden	F	5-7	Fr.	Lancaster, Texas	Maranatha Christian
17	Brooke Oxentine	MF	5-6	R-So.	Euless, Texas	Memphis
19	Alyson Stallcup	MF	5-10	Jr.	Keller, Texas	Keller HS
20	Allison Harper	MF	5-11	Fr.	Keller, Texas	Keller HS
21	Lynda Hercules	F	5-7	Sr.	Plano, Texas	BYU
22	Tori Adamé	D	5-4	Sr.	Midlothian, Texas	Houston Baptist
24	Madden Mengwasser	MF	5-5	So.	Bedford, Texas	Euless Trinity HS

# → Alphabetical Roster

2

No.	Name	Pos	Ht	Class	Hometown	Last School
22	Tori Adamé	D	5-4	Sr.	Midlothian, Texas	Houston Baptist
11	Paige Bucklew	D	5-6	So.	Denton, Texas	Guyer HS
8	Leah Cox	MF	5-7	Jr.	Colleyville, Texas	Liberty Christian HS
14	Anna Flobeck	F	5-10	Fr.	Euless, Texas	Trinity HS
7	Tess Graham	D	5-7	So.	Denton, Texas	Guyer HS
6	Molly Grisham	D	5-7	So.	Longview, Texas	Longview HS
13	Allison Guderian	D	5-6	Sr.	Coppell, Texas	Coppell HS
12	Amber Haggerty	F	5-4	So.	Mesquite, Texas	Dallas Christian School
20	Allison Harper	MF	5-11	Fr.	Keller, Texas	Keller HS
16	Rachel Holden	F	5-7	Fr.	Lancaster, Texas	Maranatha Christian
21	Lynda Hercules	F	5-7	Sr.	Plano, Texas	BYU
15	Kelsey Hodges	D	5-7	Sr.	Denton, Texas	Guyer HS
2	Shelly Holt	D	5-5	Sr.	Richland Hills, Texas	Birdville HS
10	Lindsey Hulstein	MF	5-9	So.	Denton, Texas	Guyer HS
4	Vanessa Ibewuike	F	5-5	Sr.	Plano, Texas	Texas
0	Jackie Kerestine	GK	6-1	Jr.	Euless, Texas	Colleyville Heritage HS
24	Madden Mengwasser	MF	5-5	So.	Bedford, Texas	Euless Trinity HS
5	Jackie Moreau	MF	5-8	So.	Coppell, Texas	Coppell HS
3	Gabi Ortiz	MF	5-5	So.	Austin, Texas	McNeil HS
17	Brooke Oxentine	MF	5-6	R-So.	Euless, Texas	Memphis
9	Karla Pineda	MF	5-5	So.	Houston, Texas	Aldine HS
1	Haley Riley	Κ	5-9	So.	Allen, Texas	Allen HS
19	Alyson Stallcup	MF	5-10	Jr.	Keller, Texas	Keller HS

HEAD COACH: John Hedlund, Midwestern State '85 (19th season)

ASSISTANT COACHES: Matt Montayne, Midwestern State '11 (3rd season), Daniel Dobson, Memphis '04 (2nd season) STRENGTH AND CONDITIONING COACH: David Trevino, North Texas '07 (3rd season) ATHLETIC TRAINER: Megan Burki, Kansas State '08 (4th season)





# John Hedlund

# Head Coach

## 19th Year Midwestern State '84

Having established himself as one of the most prominent coaches in the Central Region, John Hedlund has molded the Mean Green soccer program into one of the nation's elite.

Hedlund has had a winning season all 18 years at North Texas; only Anson Dorrance (North Carolina, 31 years) and John Daly (William & Mary, 26 years)

have active streaks of more winning seasons at one school. Since 1995, Hedlund has led North Texas to a 250-99-23 record, the 9th-best winning percentage among all active coaches nationally at just one school.

Heading into his 19th year with the Mean Green, Hedlund and NT have won each of the last two Sun Belt Conference regular season titles and the 2012 SBC Tournament championship. In all, Hedlund has led North Texas to eight conference championships, including five regular season titles, and three trips to the NCAA Tournament (2004, 2005, 2012).

In fact, with the win in the 2012 Sun Belt title game Hedlund became just the 25th coach in NCAA Division I history to reach the 250 win plateau.

Hedlund now leads NT into Conference USA having coached 61 all-conference players since 1999, including three Sun Belt Player of the Year awards and four Sun Belt Freshmen of the Year. He has won three Sun Belt Coach of the Year awards, the latest in 2011. He has been recognized as the North Texas Coach of the Year by the Dallas Morning News and the Dallas All Sports Association, and the Greater Denton Sports Commission two years in a row

Hedlund's 250 wins rank him 21st among Division I women's soccer active coaches with a winning percentage of .705. All-time, he is the 69th-winningest coach in women's collegiate soccer history. Hedlund is also ranked 21st in victories among active coaches in Division I women's soccer.

Hedlund started the program from scratch in 1995 by implementing a game plan that emphasizes recruiting from the surplus of talent available in the Lone Star State. In his 18 years, the Mean Green has vaulted itself into one of the premier programs in the state of Texas.

In 2007, Hedlund led North Texas to its best start in school history with a 13-2 record through the first 15 games. Within the first 15 games the Mean Green had two six-game winning streaks for the first time in school history. North Texas reached the conference tournament championship game for the eighth straight season, a feat that has been unmatched by any other in the Sun Belt Conference.

Hedlund led the Mean Green to its first-ever appearance in the NCAA Tournament and a school-record 16 wins in 2004. Hedlund equaled that performance by winning 16 games and leading the Mean Green to back-to-back SBC titles in 2005 and a second straight trip to the NCAA Tournament. Hedlund was also named the 2005 Sun Belt Conference Coach of the Year. In 2005, North Texas set numerous school records and had the nation's third longest unbeaten streak at 15 games.

At home, North Texas has established a record of dominance with a record of 102-10-9 since the 2000 season, including a 56-7-5 mark in seven seasons at the Mean Green Soccer Complex.

Individually Hedlund brought out the best in forward Marilyn Marin as she turned in the best individual season in North Texas history in 2002. Marin led the nation in goals, points, and points per game. She ended her career with 214 career points, tied for 10th in NCAA history, 88 goals, eight in NCAA history, 2.70 points per game, tied for seventh in NCAA history, and 1.11 goals per game, tied for eighth in NCAA history.

His standard for success began in 2001 when he guided the Mean Green to the Sun Belt Conference's regular-season championship -- the program's first-ever soccer title -- and a 13-5 overall record.

In 11 years in the Sun Belt Conference, the Mean Green has also earned the respect of the league's coaches. 42 different players have been selected all-conference and 31 have been named first-team all-conference since joining the SBC.

Marin and Kendall Juett are the only four-time all-conference selections in North Texas soccer history. Heather Hutyra became the second player at North Texas to the named Sun Belt Conference Player of the Year. Under Hedlund's guidance, four of his players have also been chosen Freshman All-America, including Marin as a first team pick in 2000. Freshman Janaye Woods joined that list she was named the Sun Belt Conference Freshman of the Year and named to the Freshman All-Region team in 2007.

# The Hedlund File

## **Coaching Career**

PROFILES
→ head coach

1995-present: Head Women's Coach, North Texas

- 3rd longest streak of consecutive winning seasons at one school
- 19th best career winning percentage among coaches all-time
- 24th most victories among active Division I coaches
- 18 consecutive winning seasons with a 70.3 winning percentage
- 10 seasons ranked in the top 10 of the Central Region by Soccer Buzz
- 8 Conference Titles and 6 Runner-Up 2012 Sun Belt Tournament 2012 Sun Belt Regular Season 2011 Sun Belt Regular Season 2005 Sun Belt Regular Season 2005 Sun Belt Tournament 2004 Sun Belt Regular Season 2004 Sun Belt Tournament 2001 Sun Belt Regular Season
- 6-Time Coach of the Year 2011 Sun Belt Conference 2005 Sun Belt Conference 2004 Sun Belt Conference 2004, 2005 Greater Denton Sports Commission 2001 Dallas Morning News
- 2-Time All-Academic Team Honors in 1998 and 1999

#### **Playing Career**

1986-1995: Dallas Sidekicks

- \* 1987 MISL Champions
- \* 1993 CISL Champions

**1988-91: Dallas Rockets** \* 1989 SISL Defensive Player of the Year

**1984-85: New York Express** \* Signed with first professional team at age 23

1983-84 US National Team

\* Played with the US National Team in several tournaments, which included Sweden, Finland, South Korea and Canada

1980-84 Midwestern State Univer.

- \* 1984 All-American, Team Captain
- \* 1983, All-American, MVP National Tournament, All-Tournament Team, tied National Tournament record, scoring four goals in one game





Four women's soccer players have been inducted to the North Texas Athletic Hall of Fame. Krista Davey became the first soccer player to be inducted in 2005, followed by Christy Johnson in 2007 and Marilyn Marin in 2008. Melinda Pina was voted into the Hall of Fame in 2011.

Under Hedlund, the Mean Green have also succeeded in the classroom, boasting an overall 3.4 team GPA in 2000 and twice being named the school's All-Academic Team in 1998 and 1999.

The team was recognized for its off-field accomplishments by the National Soccer Coaches Association of America as one of the recipients for the 2010 NSCAA Team Academic Award. The NSCAA annually hands out the academic honor to Division I schools whose team grade point average is a 3.0 or higher and the most recent accolade is for the 2009-10 academic year. The Mean Green, who posted a 3.30 team GPA in the spring of 2010 have now earned at least a 3.0 team GPA three years in a row. Additionally, the women's soccer team's APR (Academic Progress Report) has been ranked in the top 10% nationally three out of the last four years.

Hedlund's association with North Texas began in 1990 as an assistant men's soccer coach. He served briefly as the head coach of the men's program in 1994 before the university discontinued the sport.

In 1995, Hedlund concluded a 12-year professional playing career, in which he played defender for the United States Men's Olympic qualifying team (1983-84), the New York Express (1984-85), the Dallas Sidekicks (1986-87 and 1992-95) and the Dallas Rockets (1988-91).

In four seasons with the Sidekicks, he scored 15 goals in 78 games over four seasons, and ranks 19th in team history in shots blocked and 33rd in games played. He was a member of the 1986-87 and 1993 Sidekicks championship teams, blocking a total of 20 shots during his playoff career, the 12th-most in Sidekicks history. He scored five goals in the 1994 CISL playoffs for the Sidekicks, and ranks 20th in club history in playoff goals.

In the outdoor game, Hedlund played with the Richardson Rockets, who won the 1991 SISL Championship and reached the 1991 Lamar Hunt U.S. Open Cup Final. Hedlund helped the Rockets reach new heights in American soccer by reaching the fourth round of the 1992 CONCACAF Champions Cup. The Dallas Rockets were one of only three United States teams to reach the fourth round of the Champions Cup in the pre-Major League Soccer era (1969-1994), but fell in the fourth round to Club America in Estadio Azteca in Mexico City. He played with the United States Olympic team under Manfred Schellscheidt in the lead up to the 1984 Summer Olympics, but missed the Olympic Tournament due to injury. With the United States, Hedlund played tournaments in South Korea, Sweden, Finland and Malaysia.

A four-year letterwinner at Midwestern State University, Hedlund was twice voted to the NAIA All-America team in college. He scored 26 goals and added 12 assists, playing several different positions on the pitch. He was named the Most Valuable Player in the 1983 NAIA National Tournament, as he led the Mustangs to the championship game. He is a member of Midwestern State's Athletic Hall of Honor.

The Plano native holds a bachelor's degree in criminal justice from Midwestern State and resides in Argyle with his wife, Julie, and sons Chad, who plays football for Wake Forest, and Cole, who set the national high school football record in field goals made for Argyle High School in 2011.

YEAR	SCHOOL	RECORD	HIGHLIGHTS
1991	North Texas (Asst. Men's Coach)	9-9-0	Beat nationally-ranked St. Louis
1992	North Texas (Asst. Men's Coach)	9-6-2	Won seven of last nine games
1993	North Texas (Asst. Men's Coach)	8-8-1	Went 6-2-1 in last nine games
1994	No North Texas team		5
1995	North Texas (Head Women's Coach)	11-6-1	Winning record in program's inaugural season
1996	North Texas (Head Women's Coach)	11-8	Missed Big West Tournament by one win
1997	North Texas (Head Women's Coach)	13-6	Led country in scoring for five weeks
1998	North Texas (Head Women's Coach)	13-4-2	First win over nationally-ranked opponent
1999	North Texas (Head Women's Coach)	14-4-1	First-ever win over Texas
2000	North Texas (Head Women's Coach)	15-5-2	Advanced to Sun Belt Tournament Finals
2001	North Texas (Head Women's Coach)	13-5	Sun Belt Conference Champions
2002	North Texas (Head Women's Coach)	14-5-1	Advanced to Sun Belt Tournament Finals
2003	North Texas (Head Women's Coach)	15-6-1	Advanced to Sun Belt Tournament Finals
2004	North Texas (Head Women's Coach)	16-6-1	Sun Belt Conference Champions
			Advanced to NCAA Tournament
2005	North Texas (Head Women's Coach)	16-4-2	Sun Belt Conference Champions
			Advanced to NCAA Tournament
2006	North Texas (Head Women's Coach)	15-5-2	Advanced to Sun Belt Tournament Finals
2007	North Texas (Head Women's Coach)	15-8-0	Advanced to Sun Belt Tournament Finals
2008	North Texas (Head Women's Coach)	15-4-1	Advanced to Sun Belt Tournament Semifinals
2009	North Texas (Head Women's Coach)	12-7-2	Advanced to Sun Belt Tournament Semifinals
2010	North Texas (Head Women's Coach)	12-7-2	Eight game unbeaten streak
2011	North Texas (Head Women's Coach)	14-4-3	Sun Belt Conference Champions
2012	North Texas (Head Women's Coach)	16-5-2	Sun Belt Conference Champions
			Advanced To NCAA Tournament
Totals	18 Seasons as women's head coach	250-99-23	Eight Conference Championships

# John Hedlund's Coaching Career





# Matt Montayne Assistant Coach

## Third Year ➤ Midwestern State '11

Matt Montayne brings a wealth of experience as North Texas' goalkeeper coach, which helped the Mean Green capture back-to-back

Sun Belt Conference titles and a trip to the 2012 NCAA Tournament .

Entering his third year with NT, two of the top five single-season goals against averages in North Texas history have occurred under his guidance – including the school record of 0.71 set by Jackie Kerestine in 2011.

Kerestine was just as good in 2012, and sophomore currently owns the North Texas record for career GAA (0.82) and save percentage (.825). She owns 16 career shutouts, which already ranks second in the history of the program. Kerestine didn't allow a goal in the Sun Belt Tournament for a second straight season in 2012, which paved the way for NT to advance to its third NCAA Tournament.

In 2011, Montayne helped North Texas goalkeepers tie a single-season school record with 11 shutouts, which were instrumental to winning the Sun Belt Conference title. As a team, North Texas posted the second-best goals against average in school history, and ranked 23rd in the nation in GAA.

Montayne has been a goalkeeper instructor since 2007, giving private lessons through Dobsonsoccer.com since 2008. Additionally, Montayne has coached Midwestern State University keepers, and coached keepers at prestigious youth clubs such as Dallas Cosmos SC, Andromeda, Texas Lone Stars and Mustangs FC. He has earned NSCAA Goalkeeping level I, II and III diplomas.

As a player, Montayne was a standout keeper, helping lead Richland College to the 2003 NJCAA National Championship. He played one year in the PASL (Indoor Soccer) for the Rockwall Raptors. Montayne was a member of the ODP pool, and was a two-time All-District selection at Naaman Forest High School. He won a gold medal for Flame United in the junior championships Prague, Czech Republic.

Montayne is a 2011 graduate of Midwestern State University.



PROFILES

assistant coaches

# Daniel Dobson

# Assistant Coach

#### Second Year ► Memphis

Daniel Dobson has one year of experience under his belt as a North Texas volunteer assistant coach, following a successful run

in major league and collegiate soccer.

In 2012, Dobson helped North Texas notch its second straight Sun Belt Conference regular season title and a trip to the NCAA Tournament.

Dobson has over six years of coaching experience, leading Select and Academy teams in the DFW area. He has been the head JV coach at the Episcopal School of Dallas since 2010.

As a player, Dobson saw time as a midfielder and defender for the University of Memphis from 2001-04. He was the Tigers' team captain in 2004, helping lead the team to a Conference-USA regular-season title and C-USA tournament championship.

Following his collegiate playing days, he became the first Memphis product to sign a Major League Soccer contract, gaining time with the Kansas City Wizards and Chivas USA.

Dobson is a graduate of Naaman Forest High School in Garland, Texas.







in the opening-round game of the Sun Belt Tournament against Florida Atlantic ... Tallied a pair of assists and one shot on goal on the

year ... Started 17 games, including the NCAA Tournament opening-round game at Texas Tech ... Part of the veteran defense that helped NT rank 63rd in the nation with a goals against average of 0.92 (fifth best in school history) ... Now has 60 collegiate games under her belt, including 39 for the Mean Green ... Including her time at Houston Baptist, she has been apart of a conference title in each of her three collegiate years.

**2011:** Played in 18 games, including six starts at left back from Aug. 28 to Sept. 16 ... Attempted two shots ... Played 77 minutes against SMU (Sept. 2) and vs. UC Riverside (Sept. 16) ... Helped hold opponents to a 0.99 GAA in games she started on the back line.

**2010** (**HBU**): Played in all 22 matches with 13 starts ... Came off the bench to score a goal in 32 minutes at South Dakota (10/22) ... Assisted on a goal and played a season-high 102 minutes against Lamar (9/29) ... Played 1,166 minutes for the Huskies in the midfield ... Helped HBU win the Great West Championship on penalty kicks by converting her attempt in the penalty shootout against North Dakota (11/8) ... Scored one goal and added an assist for three points on the season ... Took 15 shots, three on goal.

High School/Personal: Participated in cross country, track and soccer for two years at Ovilla Christian School ... Was 2006 TAPPS 4A Individual Cross Country State Champion and led cross country team to a state championship ... Led track team to the district championship ... Placed third in the state meet in the 4x4 relay and 800m ... Earned first-team all-state honors in the 4x400 and 800m in 2008 ... Placed third in the district in the 800m and the 4x400 relay. ... Earned first-team all-district honors in the 4x400 and 800m ... Was the starting midfielder as a freshman on the soccer team, starting every game ... Transferred to Midlothian High School junior year ... Team was district champions and regional qualifiers ... Earned Honorable Mention junior year ... Named team captain ... Team was district champions and regional semifinalists ... Earned first team all-district, first team all-region, academic all-state and TASCO Senior Showcase All-Star Team participant ... Led the team with 20 goals and nine assists senior year ... Played club for Dallas Sting Black 92 from 2006-07 ... Team captain who led the team in goals ... team was the finalist in the 2007 Orange Classic Tournament and finalist in 2007 Texas Cup ... Moved to Sting Dallas Royal 92 from 2007-10 ... CASL Tournament finalists in 2007, Champion in 2008 and Texas Cup semifinalist in 2009 ... Daughter of Alvino and Vanessa Adame ... Born on January 21, 1992 ... Has one brother, Paul, and one sister, Leslie.

ADAME'S CAREER STATS											
Year	GP-GS	G	Α	Pts	Shots	GW	РК				
2010 (HBU)	22-13	1	1	3	15	0	0-0				
2011 (NT)	18-6	0	0	0	2	0	0-0				
2012 (NT)	21-17	0	2	2	5	0	0-0				
TOTAL	61-36	1	3	5	22	0	0-0				



► player profiles

# 11 Paige Bucklew

# Defense

## So. ► 5-6 Denton, Texas ► (Guyer)

**2012:** Saw action in 16 games, and earned one start (vs. Houston) as a freshman for the Mean Green ... Saw 380 minutes on the field in 2012

... Helped the NT defense post a goals against average of 0.92, which ranked 63rd in the NCAA ... Key member of NT's Sun Belt regular season and tournament titles.

**Guyer High School:** Nominated as Team Captain and Most Valuable Player in 2011 at John H. Guyer High School ... Named First Team All-District 11-4A in 2010 and 2011 ... Voted Utility Player of the Year in 2010 ... Played club for ECNL Sting '94 ... Was a 2009 Second Team All-District 11-4A selection ... Named Academic All-District.

**Personal:** Born September 21, 1993 ... Daughter of Jerry and Teresa Bucklew ... Has one sister, Peyton, who was a member of Guyer High School's 2012 UIL State Title team.

BUCKLEW'S CAREER STATS										
Year	GP-GS	G	Α	Pts	Shots	GW	РК			
2012	16-1	0	0	0	0	0	0-0			
TOTAL	16-1	0	0	0	0	0	0-0			



# PROFILES → player profiles





**2012:** Notched the game-winning goal (the first of her career) at Sun Belt rival Arkansas State... Sixth at North Texas with three goals

on the year... Scored all three goals in a four-game span in October... Posted three starts and played in all 23 games for North Texas in 2012... Assisted on a pair of goals... Notched two assists and a goal in NT's 8-2 win at UALR... 16 of her 29 shots in 2012 were on goal, good for an on-goal percentage of .552 - tops among all NT players with at least 15 shots... Reached 1,000-minute plateau (1,002 total) ... Scored her first collegiate goal against Florida Atlantic on Oct. 5, 2012.

2011: Played in 19 games, including one start ... Registered one assist on the season ... Assisted on the game's only goal at Houston (Sept. 4) ... Started at Texas Southern (Aug. 26) ... Played a season-high 63 minutes vs. Oral Roberts (Aug. 21) ... Took four shots vs. Cal State Fullerton (Sept. 18) ... Ranked second among North Texas freshmen with 464 minutes played.

High School/Personal: Named to first team all-state for TAPPS 4A in 2008-09 & 2009-10 ... Helped Liberty Christian win the 2009-10 TAPPS 4A State Championship ... Named district offensive MVP during Liberty Christian's championship run ... Named to the All-State Tournament team in 2008-09 ... Received Newcomer of the Year honors in her district in 2008-09 ... Named first team All-district in 2008-09, 2009-10 and 2010-11 ... Played club for Sting West '93 ... Born April 11, 1993 in Irving, Texas ... Daughter of Dennis and Joan Cox ... Has one brother, Matthew and one sister, Amy.

#### Career Goals:

10/5/12 vs. Florida Atlantic (5') 10/12/12 at Arkansas State (82') 10/14/12 at UALR (59')



# ' Tess Graham

# Defense

## So. ► 5-7 Denton, Texas ► (Guyer)

**2012:** Started 21 of North Texas' 23 games on the back line, and was a key cog in NT's Sun Belt regular season and tournament cham-

pionships... Ranked 4th at NT with 1,629 minutes played (only Kelsey Hodges played more minutes among NT defenders)... Helped the Mean Green allow just 0.92 goals per game, which ranked 63rd in the NCAA... Main part of the defensive unit that posteda .391 shutout percentage and a .815 save percentage, which ranked 85th and 79th nationally ... Tallied 1 shot on goal.

**Guyer High School:** Was a three-year varsity starter at John. H. Guyer High School ... Named 2011 First Team All-District 11-4A ... Nominated as ECNL Sting'94 team captain ... Was a two-time State Cup Finalist ... Was a 2010 National Quarterfinalist ... Named 2010 Lake Highlands Grand Champion ... Named Academic All-District three times ... Graduated in the top 10 percent of class.

**Personal:** Born December 10, 1993 ... Daughter of John Graham ... Has one brother, Dylan.

COX'S CAREER STATS										
Year	GP-GS	G	Α	Pts	Shots	GW	РК			
2011	19-1	0	1	1	11	0	0-0			
2012	23-3	3	2	8	29	1	0-0			
TOTAL	42-4	3	3	9	40	1	0-0			

GRAHAM'S CAREER STATS										
Year	GP-GS	G	Α	Pts	Shots	GW	РК			
2012	23-21	0	0	0	1	0	0-0			
TOTAL	23-21	0	0	0	1	0	0-0			







**2012:** Scored her first career collegiate goal one day before her 19th birthday against Texas Southern on Aug. 31 ... Saw action in

19 games as a freshman, and earned starts in two games, including the win over Houston ... Tallied 502 minutes of action in 2012 ... Registered five shots and all were on goal, which made her 1 of 5 NT players with a 100 percent shots on goal percentage.

Longview High School: Was a four-year starter at midfielder at Longview High School and played club for ECNL Sting '94 ... Named 2012 Lady Lobo Invitational All-Tournament ... Named 2011 Team Captain of high school team ... Voted First Team All-District 32-4A in 2009, 2010, and 2011 ... Given the United States Marine Corps Distinguished Athlete Award as a senior ... Won the 2011 Lady Lobo Field Leadership Award ... Named First Team All-Region in 2010 ... Nominated First Team All-East Texas in 2010 ... Was a member of the Olympic Development Program '93 State Team from 2008-2010 ... Graduated in the top 10 percent of high school class ... Was a member and class representative of the National Honor Society.

**Personal:** Born September 1, 1993 ... Daughter of Michael and Karen Grisham ... Has one brother, Kevin.

#### Career Goals:

8/31/12 vs. Texas Southern (41')



PROFILES

# **13** Allison Guderian

# Defense

## Sr. ▶ 5-6 Coppell, Texas ▶ (Coppell)

**2012:** Posted four assists on the season, which tied for the second most by any NT player in 2012 ... Earned 10 starts on the back line, and

played in all 23 games ... Racked up 1,125 minutes in helping NT rank 63rd in the country with a 0.92 goals against average ... Took just seven shots, but four were on goal (.571 percent on goal) ... Assisted on the game-winning goal against MTSU on Oct. 18 and at Louisiana-Lafayette on Sept. 21.

**2011:** Started the first 13 games of the season at right back before missing the rest of the season due to injury ... Scored her first-career goal from 40 yards out against Oral Roberts on Aug. 21 ... Played a season-high 74 minutes against the Golden Eagles ... North Texas led the Sun Belt in goals allowed at the time of her injury at Oct. 2 ... Took four corner kicks and three shots on the season.

**2010:** Played in all 21 games, and made two starts ... Assisted on a goal vs. Prairie View A&M on 8/27 ... Took nine corner kicks over the course of the season.

High School/Personal: Won three letters for coach Chris Stricker at Coppell High School ... Holds eight years of experience on the club level ... Played for Inter 92 Blue, FC Texas 92 and FC Dallas 92 from 2002 through 2007 ... A member of Solar 92 from 2007 to 2010 ... Attended the Olympic Development Program's Region III camp in 2008 ... Also earned three letters in track and field ... Born February 19, 1992 in Dallas, Texas ... Daughter of Karl and Nancy Guderian ... Has one younger brother, Chad, and one younger sister, Madeline.

#### Career Goals:

8/21/2011 Oral Roberts (10')

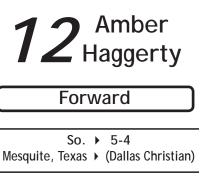
GRISHAM'S CAREER STATS										
Year	GP-GS	G	Α	Pts	Shots	GW	РК			
2012	19-2	1	0	2	5	0	0-0			
TOTAL	19-2	1	0	2	5	0	0-0			

GUDERIAN'S CAREER STATS										
Year	GP-GS	G	Α	Pts	Shots	GW	РК			
2010	21-2	0	1	1	13	0	0-0			
2011	13-13	1	0	2	3	0	0-0			
2012	23-10	0	4	4	7	0	0-0			
TOTAL	57-25	1	5	7	23	0	0-0			



# **PROFILES** → player profiles





**2012:** With a pair of game-winning goals in the tournament, Haggerty earned All-Sun Belt Tournament honors ... Game-winner in the

62nd minute against FIU in the SBC Final sent NT to the NCAA Tournament ... Second at NT with eight goals, which ranked ninth in the Sun Belt and 138th in the NCAA ... Took 70 total shots, which were the third most by any player in the SBC ... One of just two players on the roster to start all 23 games in 2012 (Kelsey Hodges) ... Third at NT with 18 points ... Among the squad's most accurate shooters with an on-goal shooting percentage of .457 ... Third amongst NT freshman with 1,436 minutes played in 2012.

**Dallas Christian School:** Voted 2012 Co-Offensive Most Valuable Player at Dallas Christian School ... Named All-State Honorable Mention in 2012 ... Named 2012 First Team All-District 2-4A (TAPPS) ... Joined the Academic All-State team in 2012 ... An All-State Second Team performer as a sophomore in 2010 ... Has been a member of the Olympic Development Program pool for the North Texas region ... Named MVP of high school's track team as a sprinter ... Was a member of the National Honor Society from 2009-2011.

**Personal:** Born August 30, 1994 ... Daughter of Kenneth and Glenda Haggerty ... Has two brothers.

#### **Career Goals:**

8/31/12 vs. Texas Southern (17')
8/31/12 vs. Texas Southern (66')
9/14/12 at No. 7 Oklahoma State (50')
9/30/12 vs. Troy (48')
10/14/12 at UALR (62')
10/18/12 vs. Middle Tennessee (15')
11/2/12 vs. Western Kentucky (21')
11/4/12 vs. FIU (62')



# 21 Lynda Hercules

# Forward

## Sr. ► 5-6 Plano, Texas ► (BYU)

**2012 North Texas:** Saw action in 23 games for North Texas in 2012, and played 437 total minutes ... Netted her first goal at NT in the

82nd minute in the 8-2 win over UALR ... Tallied 14 shots in 2012, 5 of which were on goal (.357 on goal percentage) ... Part of the NT offense that ranked 31st in the NCAA with a scoring average of 2.09 goals per game.

**2011 (BYU):** Played in one game, seeing seven minutes of action against Idaho (Sep. 20)

**2010 (BYU):** Played in 20 games ... netted two goals in back-to-back games against Marquette (Sept. 11) and Rice (Sept. 18) ... both goals were game-winners ... named Mountain West Conference Player of the Week on Sept. 20 for her efforts against Rice ... recorded a season-high three shots at Rice ... took eight total shots on the season.

**Plano West High School:** Named Offensive Player of the Year in 2008 at Plano West High School ... Named 2008 District 9-5A Newcomer of the Year and First Team All District ... Played club for Polaris Soccer Club Division 1 in 2009 ... Played club in 2008 for Sting Royal, who were US Southern Regional Champions, Nationals participants, and North Texas State Cup Finalists ... Was a member of the Sting Royal team which were US Southern Regional Champions in 2007 and North Texas State Cup Champions three times ... Played from 2002-2006 on the Olympic Development Program Region III Team.

#### Honors & Awards

**2010** *Mountain West Player of the Week (Sept. 20)* 

#### Career Goals:

<u>BYU</u> 9/11/2010 Marquette (35') 9/18/2010 at Rice (44') <u>North Texas</u> 10/14/12 at UALR (82')

HAGGE	RTY'S CA	REER	STATS	5			
Year	GP-GS	G	Α	Pts	Shots	GW	РК
2012	23-23	8	2	18	70	2	0-0
TOTAL	23-23	8	2	18	70	2	0-0

HERCULI	ES' CARE	EER ST	TATS				
Year	GP-GS	G	Α	Pts	Shots	GW	РК
2010 (BYU)	20-0	2	0	4	8	2	0-0
<u>2011 (BYU)</u>	1-0	0	0	0	0	0	0-0
<u>2012 (NT)</u>	21-0	1	0	2	14	0	0-0
TOTAL	42-0	3	0	6	22	2	0-0



# PROFILES → player profiles



# 15 Kelsey Hodges

# Defense

## Sr. ► 5-7 Denton, Texas ► (Guyer)

**Career:** Already ranks 10th in NT history in career minutes (since 2004) among position players with 5,267 ... 68 career shots on goal

rank ninth in school history ... 23 career goals are only three shy of 10th place in program history ... Owns six career game-winning goals, which is only one shy of 10th place in North Texas history.

**2012:** Was named National Soccer Coaches Association of America (NSCAA) Second Team All-South Region ... Was a First-Team All-Sun Belt Conference selection for a second straight season ... Named to the All-Sun Belt Tournament team ... Named Sun Belt Defensive Player of the Week on Aug. 21, 2012 after helping NT post a pair of wins at Oral Roberts and Missouri State ... 23 career goals just three shy of the North Texas top 10 list ... Led North Texas with 2,019 minutes played, which ranks second in NT history ... Already ranks 8th in program history with 5,267 career minutes ... One of just two players on the team to start all 23 games in 2012 (Amber Haggerty) ... Converted both of North Texas' penalty kick attempts in 2012 ... Assisted on the NCAA Tournament clinching goal in the SBC Tournament finals ... Key member of NT defense that ranked 63rd in the nation with a 0.92 goals against average.

2011: Named First Team All-Sun Belt ... Led all Sun Belt defenders with seven goals and added four assists on the season ... Scored the game-winning goal on a free kick from beyond midfield and blocked a potential game-tying goal with her face in North Texas' Sun Belt title-clinching game against Denver (Oct. 28) ... Named Sun Belt Player of the Week and a national Prime Time Performer by CollegeSoccer360 for her efforts against Denver ... North Texas had a 0.40 goals against average while she was on the field in league play ... Assisted on Nikki Crocco's first goal against SMU (Sept. 2), finding her in the box off a free kick from just in front of the midfield stripe ... Played a team-leading 1,842 minutes, the 7thmost in a single season at North Texas ... Scored a goal and assisted on two others against Grambling (Aug. 28) ... Played the entire duration of 16 games ... Played in all 21 games and started 20, primarily playing center back ... Named Preseason All-Sun Belt ... Scored in back-to-back games twice; at Texas Southern (Aug. 26) and Grambling (Aug. 28); at Arkansas State (Oct. 23) and Denver (Oct. 28) ... Converted her penalty kick attempt in the shootout against Western Kentucky at the Sun Belt Tournament (Nov. 3).

**2010:** Started and played in 20 games ... Led the team with nine goals ... Ranked 113th in the nation in goals per game ... Opened her career with a hat trick against Texas Southern on 8/20, becoming the first North Texas player to record a hat trick in her debut since Christy Johnson scored 5 goals against McNeese State on 8/30/1997 ... Scored a hat trick vs. Prairie View A&M on 8/27, making her the first North Texas player to have two hat tricks in the same season since Heather Hutyra in 2005 ... Scored in the fourth minute at South Alabama (10/10) ... Scored in the 21st minute against FIU (10/15) ... Notched the game-winner against FAU (10/17), scoring in her third straight game ... Assisted on a goal against Arkansas State, her first career assist (10/24).

**High School/Personal:** A four-time letter winner for coach Kristin Wilhelmson at Guyer High School ... Helped lead the Wildcats to the Class 4A Region I Finals in 2010 and an area championship in 2009 ... Selected to the TASCO All-Region First Team and All-State Second Team in 2010 ... Earned District 5-4A First Team honors all four years ... Tabbed District 5-4A's Midfielder of the Year as a senior and Newcomer of the Year as a freshman ... Named Guyer's Defensive MVP in 2010 ... Set Guyer's freshman record for goals and points scored ... A four-time academic all-district honoree and a TASCO Academic All-State selection in 2010

... A five-year member of Sting '92, where her highlights include four North Texas State Cup titles, four USYS Region III Semifinals, one USYS National Semifinals, and two Red Bull National Leage Semifinals ... Also lettered in track and basketball ... Holds the school record for long jump ... Born Nov. 5, 1991 in Denton ... Daughter of Kevin and Ann Hodges ... Has one younger brother, Kyle ... Father played football at Rice ... Member of GHS Leadership Program, Junior National Honor Society and Renaissance Program.

#### Honors & Awards:

2012: All-Sun Belt First Team
All-Sun Belt Conference Tournament Team
Sun Belt Defensive Player of the Week (8/21/12)
2011: All-Sun Belt First Team
Sun Belt Player of the Week (11/1/2011)
CollegeSoccer360 National Prime Time Performer (11/1/2011)
Preseason All-Sun Belt

#### Career Goals:

8/20/2010 Texas Southern (23') 8/20/2010 Texas Southern (50') 8/20/2010 Texas Southern (67') 8/27/2010 vs. Prairie View A&M (13') 8/27/2010 vs. Prairie View A&M (49') 8/27/2010 vs. Prairie View A&M (62') 10/10/2010 at South Alabama (4') 10/15/2010 FIU (21') 10/17/2010 FAU (10') 8/26/2011 at Texas Southern (83') 8/28/2011 Grambling (65') 9/9/2011 Sam Houston State (3') 9/18/11 vs. Cal State Fullerton (72') 10/2/11 at Louisiana-Lafayette (14') 10/23/11 at Arkansas State (63') 10/28/11 Denver (5') 8/17/12 at Oral Roberts (20') 8/19/12 at Missouri State (82') 8/26/12 vs. Houston (11') 8/31/12 vs. Texas Souther (33') 9/9/12 at No. 16 Long Beach State (35') 9/14/12 at No. 7 Oklahoma State (47') 9/23/12 at ULM (19')

HODGE	S' CAREEI	R STAT	<u>'</u> S				
Year	GP-GS	G	Α	Pts	Shots	GW	РК
2010	20-20	9	1	19	53	3	0-0
2011	21-20	7	4	18	29	2	0-0
2012	23-23	7	2	16	42	1	2-2
TOTAL	64-63	23	7	53	124	6	2-2







Sr. → 5-5 Richland Hills, Texas → (Birdville)

**2012:** Started 17 of NT's 23 games in 2012, and upped her playing time to 1,345 total minutes ... Helped the Mean Green defense rank 63rd

in the nation with a 0.92 goals against average ... Attempted 2 shots in 2012, and 1 was on goal ... Helped NT goalkeepers post a .391 shutout percentage, which ranked 85th nationally.

**2011:** Saw playing time in all 21 games and played a total of 1,247 minutes ... Started the last eight games of the season and played at least 90 minutes in each game ... Led North Texas defenders with two assists in conference games; vs Middle Tennessee (Sept. 25) and at Florida Atlantic (Oct. 16) ... Assisted at Texas Southern (Aug. 26) ... Took a shot against Troy on Nov. 2 in the Sun Belt Tournament.

**2010:** Saw playing time in 12 games and a total of 306 minutes on the pitch ... Played a season-high 69 minutes at Sam Houston State ... Took three shots.

High School/Personal: Played for coach Eddie Brown at Birdville High School ... A four-year letterman for the Hawks ... Holds the Birdville H.S. record for career assists ... A three-time all-district performer ... Named to the District 6-4A First Team and Co-Midfielder of the Year as a senior ... Also earned a spot on the TASCO All-Region team in 2009 ... An All-District 6-4A first team performer in 2008 ... Garnered a spot on the TASCO All-Region team as a junior ... Named to the District 6-4A Second Team as a sophomore in 2007 ... Born Sept. 18, 1991 in Hurst, Texas ... Is the daughter of Lance and Starla Holt ... Has one older sister, Holly, and one younger sister, Allison.



PROFILES
→ player profiles

# **10** Lindsey Hulstein

# Midfield

# So. ► 5-9 Denton, Texas ► (Guyer)

**2012:** Scored her first career goal on a corner kick in NT's 8-2 win at UALR on Oct. 14 (game winner) ... Started 17 games for NT,

including the NCAA Tournament game at Texas Tech, and played in all 23 games ... Helped NT's defense rank 63rd in the NCAA with a 0.92 goals against average ... One of 5 NT freshmen to play at least 1,000 minutes in 2012 (1,063) ... Took 17 shots on the year, and 7 were on goal (.412 on goal percentage).

**Guyer High School:** Played as a defender for John H. Guyer High School and club for ECNL Sting '94 ... Helped lead high school team to the Region I finals in 2010 ... Named First Team All-District 11-4A and All-State Honorable Mention in 2010 ... Made the 2010 Centex All-Tournament team ... Was been a member of the state pool for the Olympic Development Program from 2005-2009 ... Was Academic All-District in 2010 ... Was a member of the National Junior Honor Society and Duke Scholar Taks Commended Performance.

**Personal:** Born January 19, 1994 ... Daughter of Ken and Janet Hulstein ... Has one brother, Justin.

**Career Goals:** 10/14/12 at UALR (43')

HOLT'S	CAREER S	STATS					
Year	GP-GS	G	Α	Pts	Shots	GW	РК
2010	12-0	0	0	0	3	0	0-0
2011	21-8	0	3	3	1	0	0-0
2012	23-17	0	0	0	2	0	0-0
TOTAL	56-25	0	3	3	6	0	0-0

HULSTE	EIN'S CAR	EER S'	TATS				
Year	GP-GS	G	Α	Pts	Shots	GW	РК
2012	23-17	1	0	2	17	1	0-0
TOTAL	23-17	1	0	2	17	1	0-0



# PROFILES → player profiles



# 0 Jackie Kerestine

# Goalkeeper

## Jr. ► 6-1 Euless, Texas ► (Colleyville Heritage)

**Career:** Finished 2012 (sophomore campaign) as the NT career leader in goals against average (0.82) and save percentage (.825) ...

Ranks 18th among all goalkeepers nationwide over the last two seasons (min. 1000 minutes per season) with a combined goals against average of 0.82 ... Still has never allowed a single goal in conference tournament action (5 career games) ... Tied with Adria Costanza (1998-99) for 6th in NT history with 160 career saves ... 30 career wins ties with Briana Buchanan (2002-05) for 3rd in school history ... Career 3,740 minutes ranks fourth by an NT keeper ... Owns 16 career shutouts, which ties Buchanan for 2nd in school history.

**2012:** Sun Belt Conference Tournament Most Oustanding Player ... Broke the school record for wins by a goal-keeper with 16 on the year ... 0.92 goals against average in 2012 ranks fifth in school history, third in the Sun Belt and 68th in the NCAA ... 88 saves ranked 6th in NT history and ranked 88th nationally ... Preseason All-Sun Belt team ... Earned the Sun Belt Defensive Player of the Week on Aug. 27 ... Save percentage of .815 is the 7th best in NT history ... Played the third-most minutes ever by a North Texas keeper (1,955:03), which ranked 24th in the country ... Once again, posted a shutout in all three games of the Sun Belt Tournament ... Thanks to Kerestine, NT won 10 one-goal games in 2012 ... As a defensive unit, NT ranked 63rd in the NCAA with 0.92 goals against.

2011: Set a North Texas single-season record with a goals against average of 0.71 ... Ranked second on North Texas single-season list with 9 shutouts ... Ranked fourth on North Texas' single-season save percentage list (.837) ... Posted seven shutouts in the last 10 games of the year, and did not allow two goals in a single game after Sept. 18 ... Led the Sun Belt Conference in goals against average, shutouts and save percentage in league games ... Ranked 27th nationally in goals against average ... Named to the All-Sun Belt Tournament team, after not conceding a goal in the tournament ... Tied for second in a single season with 14 wins on the year ... Named SoccerSavings.com/Dallas Soccer News Player of the Week on Oct. 3 for making six saves and posting two consecutive shutouts at ULM (Sept. 30) and at Louisiana-Lafayette (Oct. 2) ... Named the 13th-best player in the Sun Belt Conference by Top Drawer Soccer ... Saved a penalty kick against Middle Tennessee (Sept. 25) ... Posted a scoreless streak of 378:59 from Sept. 23 to Oct. 7 ... Finished the season with a scoreless streak of 314:18 spanning from Oct. 23 to the end of the season ... Saved 10 shots at Arkansas State (Oct. 23) and vs. Western Kentucky (Nov. 3), both of which tie for seventh-most in a single game at North Texas ... Picked up her first career shutout by making seven saves in a 1-0 victory at Houston (Sept. 2).

**Colleyville Heritage High School:** Named Fort Worth Star-Telegram Player of the Year in 2011 ... Allowed only four goals in 26 games for a 0.15 GAA her senior season ... Did not allow a goal from Jan. 25 until overtime of the state title game on Apr. 16, a span of 19 straight shutouts ... Shut out the oponnent in all 22 of Hertiage's wins in 2011 ... Named to the Fort Worth Star-Telegram Super Team in 2010 and 2011 ... Named District Goalkeeper of the Year in 2010 and 2011 ... Led

Colleyville Heritage to the 5A State Title game in 2011, before falling in overtime ... Helped Colleyville Heritage win the District 5-5A championship in 2009 and the Bi-District championship in 2010 ... Holds the Colleyville Heritage school record and qualified for regionals in the shot put ... Played club for Sting West '93.

**Personal:** Born July 2, 1993 in Irving, Texas ... Father, Paul, lettered for the Mean Green football team in 1978 and 1979 ... Mother, Diane, is a teacher ... Has one brother, Phillip, and one sister, Kerilyn.

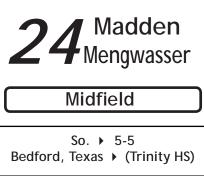
# Honors & Awards: 2012

Sun Belt Conference Tournament Most Outstanding Player Preseason All-Sun Belt Conference Sun Belt Defensive Player of the Week (8/27/12) **2011** All-Sun Belt Tournament Team SoccerSavings.com/Dallas Soccer News Player of the Week (Oct. 3) No. 13 Player Sun Belt (Top Drawer Soccer)

KERESTI	NE'S CA	REER S	ГАТЅ				
Year	GP-GS	Min.	GAA	Saves	SHO	Record	
2011	21-20	1785:30	0.71	72	9	14-4-3	
2012	23-22	1955:03	0.92	88	7	16-4-2	
TOTAL	44-42	3740:33	0.82	160	16	30-8-5	








**2012:** Saw nine minutes of action in 2012, all in North Texas' 6-0 win over Texas Southern ... Helped the Mean Green win the Sun Belt

regular season and tournament championships ... Member of the NT offense that averaged 2.09 goals per game, which ranked 31st nationally.

Trinity High School: Was a varsity midfielder at Trinity High School for four years ... Voted First Team All-District 5-5A in 2009 and 2011 ... Named to the Second Team All-District 5-5A in 2010 ... Won the Trojan Award in 2010 and 2011 ... Was captain of the varsity soccer team ... Nominated for the Davey O'Brian Scholarship Award ... Graduated in the top 10 percent of her class ... Was a member member of the International Baccalaureate Program, National Honor Society, Spanish Honor Society, Science Honor Society, and Mu Alpha Theta.

**Personal:** Born October 13, 1993 ... Daughter of Brad and Doreen Mengwasser ... Has one brother, Reeder, and one sister, Berkeley.



PROFILES

# Jackie Moreau

# Midfield

So. ► 5-8 Coppell, Texas ► (Coppell)

**2012:** Assisted on the Sun Belt Tournament championship-clinching goal against FIU in the 62nd minute ... Started 21 games, including

the NCAA Tournament game against Texas Tech ... Tallied a pair of goals and an assist in 2012 ... 1,567 minutes were the second most by any NT freshman in 2012 ... Played a season-high 86 minutes against Baylor ... Scored first collegiate goal in a 5-1 win over Troy ... Also scored against UALR ... 15 of her 36 shots were on goal (.417) ... Key member of the NT offense that ranked 31st in the NCAA with a scoring average of 2.09.

**Coppell High School:** Was a midfielder at Coppell High School and played club for ECNL Sting '94 ... Named District 7-5A Newcomer of the Year in 2011 ... Named club team MVP in 2006 and 2009 ... Was a member of the Sting '94 team that was a Region III Quarterfinalist in 2010.

#### Career Goals: 9/30/12 vs. Troy (73') 10/14/12 at UALR (24')

**MENGWASSER'S CAREER STATS** GP-GS Year G Pts Shots GW PK Α 2012 1-0 0 0 0 0 0 0-0 TOTAL 1-00 0 0 0 0 0-0

MOREAU'S CAREER STATS           Year         GP-GS         G         A         Pts         Shots         GW         PK           2012         23-21         2         1         5         36         0         0-0										
Year	GP-GS	G	Α	Pts	Shots	GW	РК			
2012	23-21	2	1	5	36	0	0-0			
TOTAL	23-21	2	1	5	36	0	0-0			



# **PROFILES** → player profiles





**2012:** Saw action in eight games in the North Texas midfield ... Played 58 minutes, including a season-high 12 minutes in the 2-1 win over

Houston ... Helped North Texas win the Sun Belt regular season and Tournament titles ... Member of the Mean Green offense that ranked 31st nationally with a 2.09 goals per game average.

**McNeil High School:** Was a midfielder at McNeil High School and played club for Lonestar SC ... Named Second Team All-District 16-5A as a junior in 2011 ... Member of the Olympic Development Program South Texas team in 2009 and 2010 ... Participated in the ODP Region III Camp ... Helped McNeil to a district championship in 2010 ... A member of National Honor Society and Mu Alpha Theta.

**Personal:** Daughter of Jaime Ortiz and Aurora Flores-Ortiz ... Has a brother, Nicolas, and a sister, Alex.



# Karla Pineda

# Midfield

## So. ▶ 5-5 Houston, Texas ▶ (Aldine)

**2012:** Was named First-Team All-Sun Belt Conference ... Named to the All-Sun Belt Tournament team ... Led the Mean Green

and ranked 88th in the NCAA with seven assists ... Ranked second at NT with 21 points, which was 139th nationally ... Third at NT with seven goals, including three game winners ... First career goal came in extra time of the season opener at Oral Roberts ... Named Sun Belt Offensive Player of the Week on Oct. 9 after netting game-winner against Florida Atlantic and the game-tying goal against FIU ... Posted 10 shots against Texas Southen, which tied for the ninth most in North Texas history ... Started 19 games as a freshman, incluing the season opener and the NCAA Tournament game against Texas Tech ... Key part of the NT offense that ranked 31st in the nation with a scoring average of 2.09 per game.

Aldine High School: Was a forward at Aldine High School and played club for Houston Pride ... Garnered a spot on the All-Region first team in as a junior ... Was a First Team All-District 19-5A member from 2009-2011 ... Named District 19-5A Offensive MVP as a freshman in 2009 ... Also lettered in cross country for two seasons ... Was a National Honor Society member her junior and senior year ... Won the English and Math medal for Excellence as a sophomore.

**Personal:** Born August 31, 1994 ... Daughter of Joaquin Pineda and Marla Duran ... Has one brother, Martin, and one sister, Odalis.

#### Honors & Awards:

**2012** All-Sun Belt Conference First Team Sun Belt Conference All-Tournament Team Sun Belt Conference Offensive Player of the Week (Oct. 9)

#### Career Goals:

8/17/12 at Oral Roberts (102') 8/31/12 vs. Texas Southern (29') 9/9/12 vs. No. 16 Long Beach State (65') 9/30/12 vs. Troy (3') 10/5/12 vs. Florida Atlantic (78') 10/7/12 vs. FIU (62') 10/18/12 vs. Middle Tennessee (28')

ORTIZ'S	CAREER	STATS	5					PINEDA	'S CAREE	R STA	ГS				
Year	GP-GS	G	Α	Pts	Shots	GW	РК	Year	GP-GS	G	Α	Pts	Shots	GW	РК
2012	8-0	0	0	0	0	0	0-0	2012	22-19	7	7	21	60	3	0-0
TOTAL	8-0	0	0	0	0	0	0-0	TOTAL	22-19	7	7	21	60	3	0-0







**2012:** Saw 191 minutes of action in six games as NT's reserve goalkeeper ... Allowed just two goals, and posted a 0.94 goals against average

... Recorded six saves and a .750 save percentage ... Helped NT rank 79th in the country with a .815 team save percentage ... Key member of the defense that allowed just 0.92 goals per game, which ranked 63rd in the NCAA ... Started her first career game in NT's 2-1 win over Florida Atlantic on Oct. 5.

Allen High School: Played club for Texas Spirit '94 ... Was coached by renowned SMU and North Texas Olympic Development Program goalkeeper coach Joe Waggoner ... Maintained a 4.0 GPA at Allen High School.

**Personal:** Born April 11, 1994 ... Daughter of Dean Riley, Tom Kienzlen, and Mary Kienzlen ... Has one brother, Ryan, and one sister, Chelsea.



**PROFILES** → player profiles

# **19** Alyson Stallcup

# Midfield

## Jr. ► 5-10 Keller, Texas ► (Keller)

**2012:** Scored her first collegiate goal against Troy in a 5-1 NT win on Sept. 30 ... Played in 22 games for NT as a sophomore, including

one start ... One of three players with a 100 percent shots on goal percentage (3-3) .. Part of the NT defense that ranked 63rd in the NCAA with a 0.92 goals against average and posted 9 shutouts.

**2011:** Played in 11 games, including a start vs. Cal State Fullerton (Sept. 18) ... Played 30 or more minutes in four games and a season-high 39 versus Grambling on Aug. 28 ... Took four shots on the season ... Played 215 minutes on the season.

Keller High School: Three-year varsity starting midfielder at Keller High School ... Nominated as team captain her senior year ... Voted Co-Newcomer of the Year and named Midfield MVP in 2009 ... Named First Team All-District 5-5A in 2009 and 2010 ... Member of the National Honor Society in 2010 and 2011.

**Personal:** Born May 17, 1993 ... Daughter of Frank and Theresa Stallcup ... Has one brother, Aaron ... Played club for Sting Blue '93.

Career Goals: 9/30/12 vs. Troy (33')

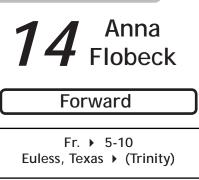
RILEY'S	CAREER	STATS					
Year	GP-GS	Min.	GAA	Saves	SHO	Record	
<b>Year</b> 2012	6-1	190:51	0.94	6	0	0-0-0	
TOTAL	6-1	190:51	0.94	6	0	0-0-0	

STALLC	UP'S CARI	EER ST	FATS				
Year	GP-GS	G	Α	Pts	Shots	GW	РК
2011	11-1	0	0	0	4	0	0-0
2012	22-1	1	2	2	3	0	0-0
TOTAL	33-2	1	2	2	7	0	0-0



# PROFILES → newcomer profiles





**Trinity High School:** First-team All-District selection at Trinity High School ... Helped Trinity post a 10-4 mark and a second-place

finish in District 6-5A ... Played club with fellow North Texas signee Allie Harper on the American Eagles '94 ... At 5 foot 10 inches, Flobeck will be a large speedy target for the Mean Green on the front line.



# 16 Rachel Holden

# Forward

## Fr. ► 5-7 Lancaster, Texas ► (Maranatha Christian)

**High School:** Rated a four-star player and the No. 31 ranked player in the state by Top Drawer Soccer ... Played under former Side-

kicks star Tatu with Sting 96, finishing second last year in the Elite Clubs National League (ECNL) title game ... Earned U17 ECNL All-Event Team honors last summer ... Helped Sting win the 2011 State Cup and US Soccer Regional III titles ... Member of the ODP '95 North Texas State team and US Soccer Region III team since 2010 ... National Society of High School Scholars.

Personal: Born on Dec., 7 1995 to Joseph and Shalundria Holden.



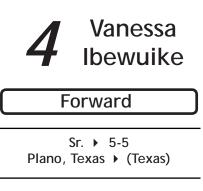
20 Allison Harper Midfield Fr. > 5-11 Keller, Texas > (Keller)

**Keller High School:** Helped Keller finish No. 9 in the Dallas Morning News final area rankings ... Led the Indians to the Class 5A Region

I semifinal and a 19-6-3 record ... Played club with fellow North Texas signee Anna Flobeck on the American Eagles '94 ... Tallest member of the Mean Green signing class, and will be the second tallest player on the NT roster in 2013.







**Texas:** Started eight games for Texas in 2011, and tallied three goals and five assists for 11 points, which ranked third on the team ...

Scored the game-winning goal in second overtime to give UT a 2-1 victory over USC.

**Purdue:** Spent her freshman year at Purdue, where she was named to the Big-Ten All-Freshman Team ... As a freshman, she led the Boilermakers in assists (five) and led all newcomers in minutes played ... Ranked third on the team in shots (49), fourth in points (11) and tied for fifth in goals three ... Sat out the 2012 season with an injury ... Apart of the FC Dallas 91 club squad that won the 2008 U.S. ODP National Championship.

**Personal:** Born Vanessa Ibewuike on March 26, 1991 ... daughter of Victor and Mabel Ibewuike.



PROFILES

newcomer profiles

# 17<sup>Brooke</sup> Oxentine

# Midfield

## R-So. ► 5-6 Euless, Texas ► (Memphis)

**Memphis:** Saw action in 10 games for Memphis in 2012 after redshirting in 2011 ... Played 193 minutes for a Tigers squad that

spent much of the season in the national rankings ... Registered a shot in Memphis' 5-0 win over Southeast Missouri.

Trinity High School: Earned defensive MVP honors at Trinity High in 2009 and 2010 ... Led the Trojans to the Texas State Cup Championship in 2008 ... On the club level, competed with fellow Memphis transfer Becca Brown for the D'Feeters 93 under the direction of Coach David Pfeil ... The D'Feeters earned the USYS Region III Championship in 2008 and 2010 ... The squad claimed the USYS '92 ODP National Championship in 2009 and placed third in the USYS National Championship in 2010.

Personal: Daughter of Lisa and Marshall Oxentine.



# → 2012 Results/Statistics

## Overall: 16-5-2 / Sun Belt: 8-1-1 / Home: 6-1-2 / Away: 7-3-0 / Netural 3-1-0 / Overtime 2-1-2

Date	Opponent	W/L S	core	Att.	North Texas Goals (Assist)
8/17/12	at Oral Roberts	W O2	2-1	806	Hodges (Adame), Karla (Young)
8/19/12	at Missouri State	W	1-0	-	Kelsey (UA)
8/24/12	at Sam Houston State	W O2	1-0	121	McDowell (Young)
8/26/12	HOUSTON	W	2-1	370	Hodges (UA), Young (McDowell)
8/31/12	TEXAS SOUTHERN	W	6-0	540	Haggerty (Pineda), Young (Haggerty, Pineda), Pineda (UA), Hodges (PK), Grisham (Guderian),
0,01,12			0 0	010	Haggerty (unassisted)
9/7/12	BAYLOR	T O2	0-0	1097	-
9/9/12	vs #16 Long Beach State	LOT	2-3	-	Hodges (UA), Pineda (Young)
9/14/12	at #7 Oklahoma State	L	2-3	622	Hodges (UA), Haggerty (UA)
9/16/12	TCU	L	0-1	913	-
9/21/12	at Louisiana-Lafayette*	W	2-0	289	McDowell (Guderian), McDowell (Pineda)
9/23/12	at ULM*	W	2-1	216	Hodges (PK), Young (Pineda)
9/23/12	SOUTH ALABAMA*	W	4-0	275	Young (UA), Young (Pineda), McDowell (UA), Ross (UA)
9/30/12	TROY*	W	5-1	225	Pineda (Hodges), Young (UA), Stallcup (Pantoja), Haggerty (Pineda), Moreau (Guderian)
10/5/12	Florida Atlantic*	W	2-1	305	Cox (Pantoja), Pineda (UA)
10/7/12	FIU*	T O2	1-1	224	Pineda (UA)
10/12/12	at Arkansas State*	W	2-1	119	Young (UA), Cox (UA)
10/14/12	at UALR*	W	8-2	174	Young (UA), Moreau (Cox), Hulstein (UA), Young (Haggerty), Cox (Young), Haggerty (UA),
					Hercules (UA), Burgardt (Cox)
10/18/12	MIDDLE TENNESSEE*	W	3-2	1084	Young (Pineda), Haggerty (UA), Pineda (Guderian)
10/21/12	at Western Kentucky*	L	0-2	308	· · · · · · · · · · · · · · · · · · ·
10/31/12	vs. [8] Florida Atlantic#	W	1-0	111	McDowell (Adame)
11/2/12	vs. [4]Western Kentucky#	W	1-0	212	Haggerty (McDowell)
11/4/12	vs. [3] FIU#	W	1-0	173	Haggerty (Moreau, Hodges)
11/10/12	at Texas Tech\$	L	0-2	1738	
* Sun Belt Co	nference Match # Sun Belt	Tournam	ent	\$ NCAA	Tournament

# → 2012 Player Statistics

18

<u>No.</u>	Player	GP	G	А	Pts	Sh	Shot%	SOG	SOG%	GW	PK-AT	
16	Young, Michelle	23	10	4	24	82	.122	38	.463	4	0-0	
9	Pineda, Karla	22	7	7	21	60	.117	20	.333	3	0-0	
12	Haggerty, Amber	23	8	2	18	70	.114	32	.457	2	0-0	
15	Hodges, Kelsey	23	7	2	16	42	.167	22	.524	1	2-2	
4	McDowell, Carly	23	5	2	12	41	.122	20	.488	3	0-0	
8	Cox, Leah	23	3	2	8	29	.103	16	.552	1	0-0	
5	Moreau, Jackie	23	2	1	5	36	.056	15	.417	0	0-0	
13	Guderian, Allison	23	0	4	4	7	.000	4	.571	0	0-0	
10	Hulstein, Lindsey	23	1	0	2	17	.059	7	.412	1	0-0	
21	Hercules, Lynda	21	1	0	2	14	.071	5	.357	0	0-0	
23	Burgardt, Amanda	12	1	0	2	10	.100	7	.700	0	0-0	
20	Ross, Katelyn	21	1	0	2	7	.143	3	.429	0	0-0	
6	Grisham, Molly	19	1	0	2	5	.200	5	1.000	0	0-0	
19	Stallcup, Alyson	22	1	0	2	3	.333	3	1.000	0	0-0	
18	Pantoja, Marissa	14	0	2	2	7	.000	4	.571	0	0-0	
22	Adame, Tori	21	0	2	2	5	.000	1	.200	0	0-0	
14	Brooks, Kara	23	0	0	0	10	.000	1	.100	0	0-0	
2	Holt, Shelly	23	0	0	0	2	.000	1	.500	0	0-0	
7	Graham, Tess	23	0	0	0	1	.000	1	1.000	0	0-0	
24	Mengwasser, Madden	1	0	0	0	0	.000	0	.000	0	0-0	
11	Bucklew, Paige	16	0	0	0	0	.000	0	.000	0	0-0	
3	Ortiz, Gabi	8	0	0	0	0	.000	0	.000	0	0-0	
1	Riley, Haley	7	0	0	0	0	.000	0	.000	0	0-0	
0	Kerestine, Jackie	23	0	0	0	0	.000	0	.000	0	0-0	
	Total	23	48	28	124	448	.107	205	.458	15	2-2	
	Opponents	23	22	20	64	221	.100	119	.538	5	0-0	
GOA	ALKEEPERS											
<u>No.</u>	Player	GP	Mi	nutes	GA	Avg	Save	Pct	W	L	Т	9
0	Kerestine, Jackie	23	19	55:03	20	0.92	88	.815	16	4	2	
1	Dilar Halar	6	1	00.51	2	0.04	6	750	0	0	0	

ſ	

### 2012 Final Sun Belt Conference Women's Soccer Standings

	Sun Belt Matches				All Matches			
	W-L-T	Pct.	GF	GA	W-L-T	Pct.	GF	GA.
North Texas *^	8-1-1	.850	29	11	16-4-2	.739	48	22
Middle Tennessee	8-1-1	.850	26	11	14-5-1	.725	57	25
FIU	8-1-1	.850	25	8	13-6-2	.667	41	20
Western Kentucky	6-1-3	.750	21	5	12-5-3	.675	35	17
Arkansas State	5-4-1	.550	18	15	11-8-1	.575	41	28
Troy	4-5-1	.450	15	16	9-10-2	.476	30	36
South Alabama	3-5-2	.400	17	12	8-10-3	.452	28	32
Florida Atlantic	3-7-0	.300	14	18	5-13-0	.278	23	40
Louisiana-Lafayette	2-6-2	.300	7	14	8-10-2	.450	29	28
Louisiana-Monroe	1-9-0	.100	5	29	4-15-0	.211	15	48
UALR	1-9-0	.100	6	44	2-16-0	.111	13	73

\* - Regular Season Champion ^ - Tournament Champion

#### → Team Statistics

SHOTS $IP$ Team       GP       No.       Avg/G         1.       North Texas       23       448       19.48         2.       Middle Tennessee       20       379       18.95         3.       Western Kentucky       20       345       17.25         4.       Arkansas State       20       338       16.90         5.       South Alabama       21       321       15.29         7.       Louisiana-Lafayette       20       294       14.70         8.       Troy       21       247       11.76         9.       Florida Atlantic       18       196       10.89         11.       Louisiana-Monroe       19       170       8.95         POINTS       ##       Team       GP       No.       Avg/G         1.       Middle Tennessee       20       152       7.60         2.       North Texas       23       123       5.35         3.       FIU       21       122       5.81         4.       Arkansas State       20       173       3.85         7.       South Alabama       21       81       3.86         8.	SUO	UTC			
1.       North Texas       23       448       19.48         2.       Middle Tennessee       20       379       18.95         3.       Western Kentucky       20       345       17.25         4.       Arkansas State       20       338       16.90         5.       South Alabama       21       334       15.90         6.       FIU       21       321       15.29         7.       Louisiana-Lafayette       20       294       14.70         8.       Troy       21       247       11.76         9.       Florida Atlantic       18       196       10.89         11.       Louisiana-Monroe       19       170       8.95         POINTS       ##       Team       GP       No.       Avg/G         1.       Middle Tennessee       20       152       7.60         2.       North Texas       23       123       5.35         3.       FIU       21       122       5.81         4.       Arkansas State       20       13       3.66         5.       Western Kentucky       20       77       3.85         9.       Florida Atlan			GP	No.	Avg/G
2.       Middle Tennessee       20       379       18.95         3.       Western Kentucky       20       345       17.25         4.       Arkansas State       20       338       16.90         5.       South Alabama       21       321       15.29         7.       Louisiana-Lafayette       20       294       14.70         8.       Troy       21       247       11.76         9.       Florida Atlantic       18       196       10.89         11.       Louisiana-Monroe       19       170       8.95         POINTS       ##       Team       GP       No.       Avg/G         1.       Middle Tennessee       20       152       7.60         2.       North Texas       23       123       5.35         3.       FIU       21       122       5.81         4.       Arkansas State       20       113       5.65         5.       Western Kentucky       20       94       4.70         6.       Troy       21       83       3.95         7.       South Alabama       21       81       3.86         8.       Louisiana-Laf					
4.       Arkansas State       20       338       16.90         5.       South Alabama       21       334       15.90         6.       FIU       21       321       15.29         7.       Louisiana-Lafayette       20       294       14.70         8.       Troy       21       247       11.76         9.       Florida Atlantic       18       228       12.67         10.       UALR       18       196       10.89         11.       Louisiana-Monroe       19       170       8.95         POINTS       ##       Team       GP       No.       Avg/G         1.       Middle Tennessee       20       152       7.60         2.       North Texas       23       123       5.35         3.       FIU       21       122       5.81         4.       Arkansas State       20       113       5.65         South Alabama       21       81       3.86         8.       Louisiana-Lafayette       20       77       3.85         9.       Florida Atlantic       18       60       3.33         10.       Louisiana-Monroe       19			20	379	
4.       Arkansas State       20       338       16.90         5.       South Alabama       21       334       15.90         6.       FIU       21       321       15.29         7.       Louisiana-Lafayette       20       294       14.70         8.       Troy       21       247       11.76         9.       Florida Atlantic       18       228       12.67         10.       UALR       18       196       10.89         11.       Louisiana-Monroe       19       170       8.95         POINTS       ##       Team       GP       No.       Avg/G         1.       Middle Tennessee       20       152       7.60         2.       North Texas       23       123       5.35         3.       FIU       21       122       5.81         4.       Arkansas State       20       113       5.65         South Alabama       21       81       3.86         8.       Louisiana-Lafayette       20       77       3.85         9.       Florida Atlantic       18       60       3.33         10.       Louisiana-Monroe       19	3.	Western Kentucky	20	345	17.25
5.       South Alabama       21 $334$ 15.90         6.       FIU       21 $321$ 15.29         7.       Louisiana-Lafayette       20       294       14.70         8.       Troy       21       247       11.76         9.       Florida Atlantic       18       228       12.67         10.       UALR       18       196       10.89         11.       Louisiana-Monroe       19       170       8.95         POINTS       ##       Team       GP       No.       Avg/G         1.       Middle Tennessee       20       152       7.60         2.       North Texas       23       123       5.35         3.       FIU       21       122       5.81         4.       Arkansas State       20       113       5.65         South Alabama       21       83       3.95         7.       South Alabama       21       81       3.86         8.       Louisiana-Lafayette       20       77       3.85         9.       Florida Atlantic       18       37       2.06         GOALS       ##       Team <t< td=""><td>4.</td><td></td><td>20</td><td>338</td><td>16.90</td></t<>	4.		20	338	16.90
7.       Louisiana-Lafayette       20       294       14.70         8.       Troy       21       247       11.76         9.       Florida Atlantic       18       228       12.67         10.       UALR       18       196       10.89         POINTS       ##       Team       GP       No.       Avg/G         1.       Middle Tennessee       20       152       7.60         2.       North Texas       23       123       5.35         3.       FIU       21       122       5.81         4.       Arkansas State       20       113       5.65         5.       Western Kentucky       20       94       4.70         6.       Troy       21       83       3.95         7.       South Alabama       21       81       3.86         8.       Louisiana-Lafayette       20       77       3.85         9.       Florida Atlantic       18       60       3.33         10.       Louisiana-Monroe       19       52       2.74         11.       UALR       18       37       2.06         GOALS       ##       Team	5.	South Alabama	21	334	
8.       Troy       21       247       11.76         9.       Florida Atlantic       18       228       12.67         10.       UALR       18       196       10.89         11.       Louisiana-Monroe       19       170       8.95         POINTS       ##       Team       GP       No.       Avg/G         1.       Middle Tennessee       20       152       7.60         2.       North Texas       23       123       5.35         3.       FIU       21       122       5.81         4.       Arkansas State       20       113       5.65         5.       Western Kentucky       20       94       4.70         6.       Troy       21       83       3.95         7.       South Alabama       21       81       3.86         8.       Louisiana-Monroe       19       52       2.74         11.       UALR       18       37       2.06         GOALS       ##       Team       GP       No.       Avg/G         1.       Middle Tennessee       20       57       2.85       2.         2.       North Texas<	6.	FIU	21	321	15.29
9.       Florida Atlantic       18       228       12.67         10.       UALR       18       196       10.89         11.       Louisiana-Monroe       19       170       8.95         POINTS       ##       Team       GP       No.       Avg/G         1.       Middle Tennessee       20       152       7.60         2.       North Texas       23       123       5.35         3.       FIU       21       122       5.81         4.       Arkansas State       20       113       5.65         Western Kentucky       20       94       4.70         6.       Troy       21       83       3.95         7.       South Alabama       21       81       3.86         8.       Louisiana-Lafayette       20       77       3.85         9.       Florida Atlantic       18       37       2.06         GOALS       ##       Team       GP       No.       Avg/G         1.       Middle Tennessee       20       57       2.85       2.         2.       North Texas       23       48       2.09         3.       Arkansas St	7.	Louisiana-Lafayette	20	294	14.70
10.       UALR       18       196       10.89         11.       Louisiana-Monroe       19       170       8.95         POINTS $\#\#$ Team       GP       No.       Avg/G         1.       Middle Tennessee       20       152       7.60         2.       North Texas       23       123       5.35         3.       FIU       21       122       5.81         4.       Arkansas State       20       113       5.65         5.       Western Kentucky       20       94       4.70         6.       Troy       21       83       3.95         7.       South Alabama       21       81       3.86         8.       Louisiana-Lafayette       20       77       3.85         9.       Florida Atlantic       18       60       3.33         10.       Louisiana-Monroe       19       52       2.74         11.       UALR       18       37       2.06         GOALS       ##       Team       GP       No.       Avg/G         1.       Middle Tennessee       20       57       2.85         2.<	8.	Troy	21	247	11.76
11.       Louisiana-Monroe       19       170       8.95         POINTS       ##       Team       GP       No.       Avg/G         1.       Middle Tennessee       20       152       7.60         2.       North Texas       23       123       5.35         3.       FIU       21       122       5.81         4.       Arkansas State       20       113       5.65         5.       Western Kentucky       20       94       4.70         6.       Troy       21       83       3.95         7.       South Alabama       21       81       3.86         8.       Louisiana-Lafayette       20       77       3.85         9.       Florida Atlantic       18       37       2.06         GOALS       ##       Team       GP       No.       Avg/G         1.       UALR       18       37       2.06         GOALS       ##       Team       GP       No.       Avg/G         1.       Middle Tennessee       20       57       2.85         2.       North Texas       23       48       2.09         3.       Arkans	9.	Florida Atlantic	18	228	12.67
POINTS         ##       Team       GP       No.       Avg/G         1.       Middle Tennessee       20       152       7.60         2.       North Texas       23       123       5.35         3.       FIU       21       122       5.81         4.       Arkansas State       20       113       5.65         5.       Western Kentucky       20       94       4.70         6.       Troy       21       83       3.95         7.       South Alabama       21       81       3.86         8.       Louisiana-Lafayette       20       77       3.85         9.       Florida Atlantic       18       60       3.33         10.       Louisiana-Monroe       19       52       2.74         11.       UALR       18       37       2.06         GOALS       ##       Team       GP       No.       Avg/G         1.       Middle Tennessee       20       57       2.85         2.       North Texas       23       48       2.09         3.       Arkansas State       20       41       2.05         4. <td>10.</td> <td>UALR</td> <td>18</td> <td>196</td> <td>10.89</td>	10.	UALR	18	196	10.89
##         Team         GP         No.         Avg/G           1.         Middle Tennessee         20         152         7.60           2.         North Texas         23         123         5.35           3.         FIU         21         122         5.81           4.         Arkansas State         20         113         5.65           5.         Western Kentucky         20         94         4.70           6.         Troy         21         83         3.95           7.         South Alabama         21         81         3.86           8.         Louisiana-Lafayette         20         77         3.85           9.         Florida Atlantic         18         37         2.06           GOALS         ##         Team         GP         No.         Avg/G           1.         UALR         18         37         2.06           GOALS         ##         Team         GP         No.         Avg/G           1.         Middle Tennessee         20         57         2.85           2.         North Texas         23         48         2.09           3.         Arkansa	11.	Louisiana-Monroe	19	170	8.95
1.       Middle Tennessee       20       152       7.60         2.       North Texas       23       123       5.35         3.       FIU       21       122       5.81         4.       Arkansas State       20       113       5.65         5.       Western Kentucky       20       94       4.70         6.       Troy       21       83       3.95         7.       South Alabama       21       81       3.86         8.       Louisiana-Lafayette       20       77       3.85         9.       Florida Atlantic       18       60       3.33         10.       Louisiana-Monroe       19       52       2.74         11.       UALR       18       37       2.06         GOALS       ##       Team       GP       No.       Avg/G         1.       Middle Tennessee       20       57       2.85         2.       North Texas       23       48       2.09         3.       Arkansas State       20       41       2.05         4.       FIU       21       41       1.95         5.       Western Kentucky       20	POI	NTS			
2.         North Texas         23         123         5.35           3.         FIU         21         122         5.81           4.         Arkansas State         20         113         5.65           5.         Western Kentucky         20         94         4.70           6.         Troy         21         83         3.95           7.         South Alabama         21         81         3.86           8.         Louisiana-Lafayette         20         77         3.85           9.         Florida Atlantic         18         60         3.33           10.         Louisiana-Monroe         19         52         2.74           11.         UALR         18         37         2.06           GOALS         ##         Team         GP         No.         Avg/G           1.         Middle Tennessee         20         57         2.85           2.         North Texas         23         48         2.09           3.         Arkansas State         20         41         2.05           4.         FIU         21         30         1.43           7.         Louisiana-Lafayette <td>##</td> <td>Team</td> <td>GP</td> <td>No.</td> <td>Avg/G</td>	##	Team	GP	No.	Avg/G
3. FIU       21       122       5.81         4. Arkansas State       20       113       5.65         5. Western Kentucky       20       94       4.70         6. Troy       21       83       3.95         7. South Alabama       21       81       3.86         8. Louisiana-Lafayette       20       77       3.85         9. Florida Atlantic       18       60       3.33         10. Louisiana-Monroe       19       52       2.74         11. UALR       18       37       2.06         GOALS       ##       Team       GP       No. Avg/G         1. Middle Tennessee       20       57       2.85         2. North Texas       23       48       2.09         3. Arkansas State       20       41       2.05         4. FIU       21       41       1.95         5. Wotstern Kentucky       20       35       1.75         6. Troy       21       30       1.43         7. Louisiana-Lafayette       20       29       1.45         8. South Alabama       21       28       1.33         9. Florida Atlantic       18       23       1.28 <td>1.</td> <td>Middle Tennessee</td> <td></td> <td>152</td> <td></td>	1.	Middle Tennessee		152	
4.       Arkansas State       20       113       5.65         5.       Western Kentucky       20       94       4.70         6.       Troy       21       83       3.95         7.       South Alabama       21       81       3.86         8.       Louisiana-Lafayette       20       77       3.85         9.       Florida Atlantic       18       60       3.33         10.       Louisiana-Monroe       19       52       2.74         11.       UALR       18       37       2.06         GOALS       ##       Team       GP       No.       Avg/G         1.       Middle Tennessee       20       57       2.85         2.       North Texas       23       48       2.09         3.       Arkansas State       20       41       2.05         4.       FIU       21       41       1.95         5.       Western Kentucky       20       35       1.75         6.       Troy       21       30       1.43         7.       Louisiana-Lafayette       20       29       1.45         8.       South Alabama       21	2.	North Texas	23	123	5.35
5.       Western Kentucky       20       94       4.70         6.       Troy       21       83       3.95         7.       South Alabama       21       81       3.86         8.       Louisiana-Lafayette       20       77       3.85         9.       Florida Atlantic       18       60       3.33         10.       Louisiana-Monroe       19       52       2.74         11.       UALR       18       37       2.06         GOALS       ##       Team       GP       No.       Avg/G         1.       Middle Tennessee       20       57       2.85         2.       North Texas       23       48       2.09         3.       Arkansas State       20       41       2.05         4.       FIU       21       41       1.95         5.       Western Kentucky       20       35       1.75         6.       Troy       21       30       1.43         7.       Louisiana-Lafayette       20       29       1.45         8.       South Alabama       21       28       1.33         9.       Florida Atlantic       18	3.	FIU	21	122	5.81
6.       Troy       21       83       3.95         7.       South Alabama       21       81       3.86         8.       Louisiana-Lafayette       20       77       3.85         9.       Florida Atlantic       18       60       3.33         10.       Louisiana-Monroe       19       52       2.74         11.       UALR       18       37       2.06         GOALS       ##       Team       GP       No.       Avg/G         1.       Middle Tennessee       20       57       2.85         2.       North Texas       23       48       2.09         3.       Arkansas State       20       41       2.05         4.       FIU       21       41       1.95         5.       Western Kentucky       20       35       1.75         6.       Troy       21       30       1.43         7.       Louisiana-Lafayette       20       29       1.45         8.       South Alabama       21       28       1.33         9.       Florida Atlantic       18       13       0.72         ASSISTS       ##       Team       <	4.	Arkansas State	20	113	5.65
6.       Troy       21       83       3.95         7.       South Alabama       21       81       3.86         8.       Louisiana-Lafayette       20       77       3.85         9.       Florida Atlantic       18       60       3.33         10.       Louisiana-Monroe       19       52       2.74         11.       UALR       18       37       2.06         GOALS       ##       Team       GP       No.       Avg/G         1.       Middle Tennessee       20       57       2.85         2.       North Texas       23       48       2.09         3.       Arkansas State       20       41       2.05         4.       FIU       21       41       1.95         5.       Western Kentucky       20       35       1.75         6.       Troy       21       30       1.43         7.       Louisiana-Lafayette       20       29       1.45         8.       South Alabama       21       28       1.33         9.       Florida Atlantic       18       13       0.72         ASSISTS       ##       Team	5.	Western Kentucky	20	94	4.70
8.       Louisiana-Lafayette       20       77       3.85         9.       Florida Atlantic       18       60       3.33         10.       Louisiana-Monroe       19       52       2.74         11.       UALR       18       37       2.06         GOALS       ##       Team       GP       No.       Avg/G         1.       Middle Tennessee       20       57       2.85         2.       North Texas       23       48       2.09         3.       Arkansas State       20       41       2.05         4.       FIU       21       41       1.95         5.       Western Kentucky       20       35       1.75         6.       Troy       21       30       1.43         7.       Louisiana-Lafayette       20       29       1.45         8.       South Alabama       21       28       1.33         9.       Florida Atlantic       18       23       1.28         10.       Louisiana-Monroe       19       15       0.79         11.       UALR       18       13       0.72         Arkansas State       20       31 </td <td>6.</td> <td>Troy</td> <td>21</td> <td>83</td> <td>3.95</td>	6.	Troy	21	83	3.95
9.       Florida Atlantic       18       60 $3.33$ 10.       Louisiana-Monroe       19       52 $2.74$ 11.       UALR       18       37 $2.06$ GOALS       ##       Team       GP       No.       Avg/G         11.       Middle Tennessee       20       57 $2.85$ 2.       North Texas       23       48 $2.09$ 3.       Arkansas State       20       41 $2.05$ 4.       FIU       21       41 $1.95$ 5.       Western Kentucky       20       35 $1.75$ 6.       Troy       21       30 $1.43$ 7.       Louisiana-Lafayette       20       29 $1.45$ 8.       South Alabama       21       28 $1.33$ 9.       Florida Atlantic       18       23 $1.28$ 10.       Louisiana-Monroe       19       15 $0.79$ 11.       UALR       18       13 $0.72$ AsSISTS       ###       Team       GP       No.       Avg/G         1.	7.	South Alabama	21	81	3.86
10.       Louisiana-Monroe       19       52       2.74         11.       UALR       18       37       2.06         GOALS       ##       Team       GP       No.       Avg/G         1.       Middle Tennessee       20       57       2.85         2.       North Texas       23       48       2.09         3.       Arkansas State       20       41       2.05         4.       FIU       21       41       1.95         5.       Western Kentucky       20       35       1.75         6.       Troy       21       30       1.43         7.       Louisiana-Lafayette       20       29       1.45         8.       South Alabama       21       28       1.33         9.       Florida Atlantic       18       23       1.28         10.       Louisiana-Monroe       19       15       0.79         11.       UALR       18       13       0.72         ASSISTS       ##       Team       GP       No.       Avg/G         11.       UALR       18       13       0.72         Astansas State       20       31 <td>8.</td> <td>Louisiana-Lafayette</td> <td>20</td> <td>77</td> <td>3.85</td>	8.	Louisiana-Lafayette	20	77	3.85
11.       UALR       18       37       2.06         GOALS       ##       Team       GP       No.       Avg/G         1.       Middle Tennessee       20       57       2.85         2.       North Texas       23       48       2.09         3.       Arkansas State       20       41       2.05         4.       FIU       21       41       1.95         5.       Western Kentucky       20       35       1.75         6.       Troy       21       30       1.43         7.       Louisiana-Lafayette       20       29       1.45         8.       South Alabama       21       28       1.33         9.       Florida Atlantic       18       13       0.72         ASSISTS       ##       Team       GP       No.       Avg/G         1.       UALR       18       13       0.72         ASSISTS       ##       Team       GP       No.       Avg/G         1.       FIU       21       40       1.90         2.       Middle Tennessee       20       38       1.90         3.       Arkansas State <t< td=""><td>9.</td><td>Florida Atlantic</td><td>18</td><td>60</td><td>3.33</td></t<>	9.	Florida Atlantic	18	60	3.33
GOALS         ##       Team       GP       No.       Avg/G         1.       Middle Tennessee       20       57       2.85         2.       North Texas       23       48       2.09         3.       Arkansas State       20       41       2.05         4.       FIU       21       41       1.95         5.       Western Kentucky       20       35       1.75         6.       Troy       21       30       1.43         7.       Louisiana-Lafayette       20       29       1.45         8.       South Alabama       21       28       1.33         9.       Florida Atlantic       18       23       1.28         10.       Louisiana-Monroe       19       15       0.79         11.       UALR       18       13       0.72         ASSISTS       ##       Team       GP       No.       Avg/G         1.       FIU       21       40       1.90         2.       Middle Tennessee       20       31       1.55         4.       North Texas       23       27       1.17         5.       So	10.	Louisiana-Monroe	19	52	2.74
##         Team         GP         No.         Avg/G           1.         Middle Tennessee         20         57         2.85           2.         North Texas         23         48         2.09           3.         Arkansas State         20         41         2.05           4.         FIU         21         41         1.95           5.         Western Kentucky         20         35         1.75           6.         Troy         21         30         1.43           7.         Louisiana-Lafayette         20         29         1.45           8.         South Alabama         21         28         1.33           9.         Florida Atlantic         18         23         1.28           10.         Louisiana-Monroe         19         15         0.79           11.         UALR         18         13         0.72           ASSISTS         ##         Team         GP         No.         Avg/G           1.         UALR         18         13         0.72           ASSISTS         ##         Team         GP         No.         Avg/G           1.         VHLR	11.	UALR	18	37	2.06
1.       Middle Tennessee       20       57       2.85         2.       North Texas       23       48       2.09         3.       Arkansas State       20       41       2.05         4.       FIU       21       41       1.95         5.       Western Kentucky       20       35       1.75         6.       Troy       21       30       1.43         7.       Louisiana-Lafayette       20       29       1.45         8.       South Alabama       21       28       1.33         9.       Florida Atlantic       18       23       1.28         10.       Louisiana-Monroe       19       15       0.79         11.       UALR       18       13       0.72         ASSISTS       ##       Team       GP       No.       Avg/G         1.       FIU       21       40       1.90         2.       Middle Tennessee       20       38       1.90         3.       Arkansas State       20       31       1.55         4.       North Texas       23       27       1.17         5.       South Alabama       21 <t< td=""><td>GOA</td><td>ALS</td><td></td><td></td><td></td></t<>	GOA	ALS			
1.       Middle Tennessee       20       57 $\overline{2}$ .85         2.       North Texas       23       48 $2.09$ 3.       Arkansas State       20       41 $2.05$ 4.       FIU       21       41 $1.95$ 5.       Western Kentucky       20       35 $1.75$ 6.       Troy       21       30 $1.43$ 7.       Louisiana-Lafayette       20       29 $1.45$ 8.       South Alabama       21       28 $1.33$ 9.       Florida Atlantic       18       23 $1.28$ 10.       Louisiana-Monroe       19       15 $0.79$ 11.       UALR       18       13 $0.72$ ASSISTS       ##       Team       GP       No.       Avg/G         1.       FIU       21       40 $1.90$ 2.       Middle Tennessee       20       38 $1.90$ 3.       Arkansas State       20       31 $1.55$ 4.       North Texas       23       27 $1.17$ 5.       South Alabam	##	Team	GP	No.	Avg/G
3.       Arkansas State       20       41       2.05         4.       FIU       21       41       1.95         5.       Western Kentucky       20       35       1.75         6.       Troy       21       30       1.43         7.       Louisiana-Lafayette       20       29       1.45         8.       South Alabama       21       28       1.33         9.       Florida Atlantic       18       23       1.28         10.       Louisiana-Monroe       19       15       0.79         11.       UALR       18       13       0.72         ASSISTS       ##       Team       GP       No.       Avg/G         1.       FIU       21       40       1.90         2.       Middle Tennessee       20       38       1.90         3.       Arkansas State       20       31       1.55         4.       North Texas       23       27       1.17         5.       South Alabama       21       25       1.19         6.       Western Kentucky       20       24       1.20         7.       Troy       21       23 <td>1.</td> <td></td> <td>20</td> <td></td> <td></td>	1.		20		
4.       FIU       21       41       1.95         5.       Western Kentucky       20       35       1.75         6.       Troy       21       30       1.43         7.       Louisiana-Lafayette       20       29       1.45         8.       South Alabama       21       28       1.33         9.       Florida Atlantic       18       23       1.28         10.       Louisiana-Monroe       19       15       0.79         11.       UALR       18       13       0.72         ASSISTS       ##       Team       GP       No.       Avg/G         1.       FIU       21       40       1.90         2.       Middle Tennessee       20       38       1.90         3.       Arkansas State       20       31       1.55         4.       North Texas       23       27       1.17         5.       South Alabama       21       25       1.19         6.       Western Kentucky       20       24       1.20         7.       Troy       21       23       1.10         8.       Louisiana-Monroe       19       2.9	2.	North Texas	23	48	2.09
5.       Western Kentucky       20       35       1.75         6.       Troy       21       30       1.43         7.       Louisiana-Lafayette       20       29       1.45         8.       South Alabama       21       28       1.33         9.       Florida Atlantic       18       23       1.28         10.       Louisiana-Monroe       19       15       0.79         11.       UALR       18       13       0.72         ASSISTS       ##       Team       GP       No.       Avg/G         1.       FIU       21       40       1.90         2.       Middle Tennessee       20       38       1.90         3.       Arkansas State       20       31       1.55         4.       North Texas       23       27       1.17         5.       South Alabama       21       25       1.19         6.       Western Kentucky       20       24       1.20         7.       Troy       21       23       1.10         8.       Louisiana-Monroe       19       2.95       10.         10.       Florida Atlantic       18 <td>3.</td> <td>Arkansas State</td> <td>20</td> <td>41</td> <td>2.05</td>	3.	Arkansas State	20	41	2.05
A. North Function         21         30         1.43           6.         Troy         21         30         1.43           7.         Louisiana-Lafayette         20         29         1.45           8.         South Alabama         21         28         1.33           9.         Florida Atlantic         18         23         1.28           10.         Louisiana-Monroe         19         15         0.79           11.         UALR         18         13         0.72           ASSISTS         ##         Team         GP         No.         Avg/G           1.         FIU         21         40         1.90           2.         Middle Tennessee         20         38         1.90           3.         Arkansas State         20         31         1.55           4.         North Texas         23         27         1.17           5.         South Alabama         21         25         1.19           6.         Western Kentucky         20         24         1.20           7.         Troy         21         23         1.10           8.         Louisiana-Monroe         19 <td>4.</td> <td>FIU</td> <td>21</td> <td>41</td> <td>1.95</td>	4.	FIU	21	41	1.95
7.       Louisiana-Lafayette       20       29       1.45         8.       South Alabama       21       28       1.33         9.       Florida Atlantic       18       23       1.28         10.       Louisiana-Monroe       19       15       0.79         11.       UALR       18       13       0.72         ASSISTS       ##       Team       GP       No.       Avg/G         1.       IU       21       40       1.90         2.       Middle Tennessee       20       38       1.90         3.       Arkansas State       20       31       1.55         4.       North Texas       23       27       1.17         5.       South Alabama       21       25       1.19         6.       Western Kentucky       20       24       1.20         7.       Troy       21       23       1.10         8.       Louisiana-Monroe       19       22       1.16         9.       Louisiana-Lafayette       20       19       0.95         10.       Florida Atlantic       18       14       0.78         11.       UALR       18 <td>5.</td> <td>Western Kentucky</td> <td>20</td> <td>35</td> <td>1.75</td>	5.	Western Kentucky	20	35	1.75
8.       South Alabama       21       28       1.33         9.       Florida Atlantic       18       23       1.28         10.       Louisiana-Monroe       19       15       0.79         11.       UALR       18       13       0.72         ASSISTS       ##       Team       GP       No.       Avg/G         1.       FIU       21       40       1.90         2.       Middle Tennessee       20       38       1.90         3.       Arkansas State       20       31       1.55         4.       North Texas       23       27       1.17         5.       South Alabama       21       25       1.19         6.       Western Kentucky       20       24       1.20         7.       Troy       21       23       1.10         8.       Louisiana-Monroe       19       22       1.16         9.       Louisiana-Lafayette       20       19       0.95         10.       Florida Atlantic       18       14       0.78         11.       UALR       18       11       0.61         GOALS ALLOWED       ##       Team	6.	Troy	21	30	1.43
9.       Florida Atlantic       18       23       1.28         10.       Louisiana-Monroe       19       15       0.79         11.       UALR       18       13       0.72         ASSISTS       ##       Team       GP       No.       Avg/G         1.       FIU       21       40       1.90         2.       Middle Tennessee       20       38       1.90         3.       Arkansas State       20       31       1.55         4.       North Texas       23       27       1.17         5.       South Alabama       21       25       1.19         6.       Western Kentucky       20       24       1.20         7.       Troy       21       23       1.10         8.       Louisiana-Monroe       19       2.95       10.         9.       Louisiana-Lafayette       20       19       0.95         10.       Florida Atlantic       18       14       0.78         11.       UALR       18       11       0.61         GOALS ALLOWED       ##       Team       GP       No.       Avg/G         1.       Middle Tennessee	7.	Louisiana-Lafayette	20	29	1.45
10.       Louisiana-Monroe       19       15       0.79         11.       UALR       18       13       0.72         ASSISTS       ##       Team       GP       No.       Avg/G         1.       FIU       21       40       1.90         2.       Middle Tennessee       20       38       1.90         3.       Arkansas State       20       31       1.55         4.       North Texas       23       27       1.17         5.       South Alabama       21       25       1.19         6.       Western Kentucky       20       24       1.20         7.       Troy       21       23       1.10         8.       Louisiana-Monroe       19       2.2       1.16         9.       Louisiana-Lafayette       20       19       0.95         10.       Florida Atlantic       18       14       0.78         11.       UALR       18       11       0.61         GOALS ALLOWED       ##       Team       GP       No.       Avg/G         1.       Middle Tennessee       20       57       2.85       2.         2. <t< td=""><td>8.</td><td>South Alabama</td><td>21</td><td>28</td><td>1.33</td></t<>	8.	South Alabama	21	28	1.33
11.     UALR     18     13     0.72       ASSISTS     ##     Team     GP     No.     Avg/G       1.     FIU     21     40     1.90       2.     Middle Tennessee     20     38     1.90       3.     Arkansas State     20     31     1.55       4.     North Texas     23     27     1.17       5.     South Alabama     21     25     1.19       6.     Western Kentucky     20     24     1.20       7.     Troy     21     23     1.10       8.     Louisiana-Monroe     19     22     1.16       9.     Louisiana-Lafayette     20     19     0.95       10.     Florida Atlantic     18     14     0.78       11.     UALR     18     11     0.61       GOALS ALLOWED     ##     Team     GP     No.     Avg/G       1.     Middle Tennessee     20     57     2.85       2.     North Texas     23     48     2.09	9.	Florida Atlantic	18	23	1.28
ASSISTS           ##         Team         GP         No.         Avg/G           1.         FIU         21         40         1.90           2.         Middle Tennessee         20         38         1.90           3.         Arkansas State         20         31         1.55           4.         North Texas         23         27         1.17           5.         South Alabama         21         25         1.19           6.         Western Kentucky         20         24         1.20           7.         Troy         21         23         1.10           8.         Louisiana-Monroe         19         22         1.16           9.         Louisiana-Lafayette         20         19         0.95           10.         Florida Atlantic         18         14         0.78           11.         UALR         18         11         0.61           GOALS ALLOWED         E##         Team         GP         No.         Avg/G           1.         Middle Tennessee         20         57         2.85         2.         North Texas         23         48         2.09	10.	Louisiana-Monroe	19	15	0.79
##         Team         GP         No.         Avg/G           1.         FIU         21         40         1.90           2.         Middle Tennessee         20         38         1.90           3.         Arkansas State         20         31         1.55           4.         North Texas         23         27         1.17           5.         South Alabama         21         25         1.19           6.         Western Kentucky         20         24         1.20           7.         Troy         21         23         1.10           8.         Louisiana-Monroe         19         22         1.16           9.         Louisiana-Lafayette         20         19         0.95           10.         Florida Atlantic         18         14         0.78           11.         UALR         18         11         0.61           GOALS ALLOWED         ##         Team         GP         No.         Avg/G           1.         Middle Tennessee         20         57         2.85         2.         North Texas         23         48         2.09	11.	UALR	18	13	0.72
I.         FIU         21         40         1.90           2.         Middle Tennessee         20         38         1.90           3.         Arkansas State         20         31         1.55           4.         North Texas         23         27         1.17           5.         South Alabama         21         25         1.19           6.         Western Kentucky         20         24         1.20           7.         Troy         21         23         1.10           8.         Louisiana-Monroe         19         22         1.16           9.         Louisiana-Lafayette         20         19         0.95           10.         Florida Atlantic         18         14         0.78           11.         UALR         18         11         0.61           GOALS ALLOWED         ##         Team         GP         No.         Avg/G           1.         Middle Tennessee         20         57         2.85         2.         North Texas         23         48         2.09	ASSI	STS			
2.       Middle Tennessee       20       38       1.90         3.       Arkansas State       20       31       1.55         4.       North Texas       23       27       1.17         5.       South Alabama       21       25       1.19         6.       Western Kentucky       20       24       1.20         7.       Troy       21       23       1.10         8.       Louisiana-Monroe       19       22       1.16         9.       Louisiana-Lafayette       20       19       0.95         10.       Florida Atlantic       18       14       0.78         11.       UALR       18       11       0.61         GOALS ALLOWED       ##       Team       GP       No.       Avg/G         1.       Middle Tennessee       20       57       2.85       2.         2.       North Texas       23       48       2.09	##	Team	GP	No.	Avg/G
3.       Arkansas State       20       31       1.55         4.       North Texas       23       27       1.17         5.       South Alabama       21       25       1.19         6.       Western Kentucky       20       24       1.20         7.       Troy       21       23       1.10         8.       Louisiana-Monroe       19       22       1.16         9.       Louisiana-Lafayette       20       19       0.95         10.       Florida Atlantic       18       14       0.78         11.       UALR       18       11       0.61         GOALS ALLOWED       ##       Team       GP       No.       Avg/G         1.       Middle Tennessee       20       57       2.85       2.         2.       North Texas       23       48       2.09	1.	FIU	21	40	
3.       Arkansas State       20       31       1.55         4.       North Texas       23       27       1.17         5.       South Alabama       21       25       1.19         6.       Western Kentucky       20       24       1.20         7.       Troy       21       23       1.10         8.       Louisiana-Monroe       19       22       1.16         9.       Louisiana-Lafayette       20       19       0.95         10.       Florida Atlantic       18       14       0.78         11.       UALR       18       11       0.61         GOALS ALLOWED       ##       Team       GP       No.       Avg/G         1.       Middle Tennessee       20       57       2.85       2.         2.       North Texas       23       48       2.09	2.	Middle Tennessee	20	38	1.90
5.       South Alabama       21       25       1.19         6.       Western Kentucky       20       24       1.20         7.       Troy       21       23       1.10         8.       Louisiana-Monroe       19       22       1.16         9.       Louisiana-Lafayette       20       19       0.95         10.       Florida Atlantic       18       14       0.78         11.       UALR       18       11       0.61         GOALS ALLOWED       ##       Team       GP       No.       Avg/G         1.       Middle Tennessee       20       57       2.85       2.         2.       North Texas       23       48       2.09	3.		20	31	
6.       Western Kentucky       20       24       1.20         7.       Troy       21       23       1.10         8.       Louisiana-Monroe       19       22       1.16         9.       Louisiana-Lafayette       20       19       0.95         10.       Florida Atlantic       18       14       0.78         11.       UALR       18       11       0.61         GOALS ALLOWED       ##       Team       GP       No.       Avg/G         1.       Middle Tennessee       20       57       2.85       2.       North Texas       23       48       2.09	4.	North Texas	23	27	1.17
7.     Troy     21     23     1.10       8.     Louisiana-Monroe     19     22     1.16       9.     Louisiana-Lafayette     20     19     0.95       10.     Florida Atlantic     18     14     0.78       11.     UALR     18     11     0.61       GOALS ALLOWED     ##     Team     GP     No.     Avg/G       1.     Middle Tennessee     20     57     2.85       2.     North Texas     23     48     2.09	5.	South Alabama	21	25	1.19
8.         Louisiana-Monroe         19         22         1.16           9.         Louisiana-Lafayette         20         19         0.95           10.         Florida Atlantic         18         14         0.78           11.         UALR         18         11         0.61           GOALS ALLOWED         ##         Team         GP         No.         Avg/G           1.         Middle Tennessee         20         57         2.85         2.         North Texas         23         48         2.09	6.	Western Kentucky	20	24	1.20
9.         Louisiana-Lafayette         20         19         0.95           10.         Florida Atlantic         18         14         0.78           11.         UALR         18         11         0.61           GOALS ALLOWED         ##         Team         GP         No.         Avg/G           1.         Middle Tennessee         20         57         2.85           2.         North Texas         23         48         2.09	7.	Troy	21	23	1.10
10.       Florida Atlantic       18       14       0.78         11.       UALR       18       11       0.61         GOALS ALLOWED       ##       Team       GP       No.       Avg/G         1.       Middle Tennessee       20       57       2.85         2.       North Texas       23       48       2.09	8.	Louisiana-Monroe	19	22	1.16
11.     UALR     18     11     0.61       GOALS ALLOWED     ##     Team     GP     No.     Avg/G       1.     Middle Tennessee     20     57     2.85       2.     North Texas     23     48     2.09	9.	Louisiana-Lafayette	20	19	0.95
GOALS ALLOWED           ##         Team         GP         No.         Avg/G           1.         Middle Tennessee         20         57         2.85           2.         North Texas         23         48         2.09	10.	Florida Atlantic	18	14	0.78
##         Team         GP         No.         Avg/G           1.         Middle Tennessee         20         57         2.85           2.         North Texas         23         48         2.09	11.	UALR	18	11	0.61
1.         Middle Tennessee         20         57         2.85           2.         North Texas         23         48         2.09	GO	ALS ALLOWED			
1.         Middle Tennessee         20         57         2.85           2.         North Texas         23         48         2.09	##	Team	GP	No.	Avg/G
	1.		20	57	
3.         Arkansas State         20         41         2.05	2.	North Texas	23	48	2.09
	3.	Arkansas State	20	41	2.05

4.	FIU	21	41	1.95
5.	Western Kentucky	20	35	1.75
6.	Louisiana-Lafayette	20	29	1.45
7.	Troy	21	30	1.43
8.	South Alabama	21	28	1.33
9.	Florida Atlantic	18	23	1.28
10.	Louisiana-Monroe	19	15	0.79
11.	UALR	18	13	0.72

#### → Individual Statistics

#### POINTS A Pts. PPG ## Plaver-Team GP G Paige Goeglein-MT 1 20 14 4 32 1.60 2 Chelsea Leiva-FIU 21 11 7 29 1.38 7 3. Whitney Jorgenson-MT 20 9 25 1.25 FINK, CHRISTINA-ASU 20 9 7 25 1.25 5. Buechel, Amanda-WKU 20 10 24 4 1.20 Scarlett Montoya-FIU 21 9 6 24 1.14 7. Michelle Young-NT 23 10 3 23 1.00 Emslie, Claire-FAU 16 10 2 22 1.38 8. Karla Pineda-NT 7 21 0.95 22 7 7 9. 10. 17 Kate Love-MT 6 20 1.18 Chelsey Williams-TROY 8 21 20 0.95 4 GOALS Player-Team GP No. Avg/G ## Paige Goeglein-MT 1 20 14 0.70 Chelsea Leiva-FIU 21 11 0.52 2 3. Emslie, Claire-FAU 10 0.62 16 Buechel, Amanda-WKU 0.50 20 10 Michelle Young-NT 23 10 0.43 6. FINK, CHRISTINA-ASU 20 9 0.45 Whitney Jorgenson-MT 20 9 0.45 Scarlett Montova-FIU 9 21 0.43 Chelsey Williams-TROY 9 21 8 0.38 Amber Haggerty-NT 23 8 0.35 ASSISTS Player-Team Avg/G GP ## No. Weinhardt, Madlen-FIU 1 21 9 043 Cecilia Thorngren-TROY 21 9 0.43 3. Whitney Jorgenson-MT 20 7 0.35 FINK, CHRISTINA-ASU 20 7 0.35 MCMURTRY, ASHLEY-ASU 7 20 0.35 Chelsea Leiva-FIU 21 7 0.33 Karla Pineda-NT 7 0.32 2.2 8. Kate Love-MT 17 6 0.35 Regina Thomas-MT 0.30 20 6 Scarlett Montoya-FIU 0.29 21 6 GOALS AGAINST AVERAGE GP GA GAA ## Player-Team Min Hall, Nikki-WKU 1. 20 17 1839:11 0.83 Kaitlyn Savage-FIU 21 19 1911:53 0.89 2. 3. **Jackie Kerestine-NT** 23 20 1967:09 0.92 Melissa Drish-USA 11 10 874:02 1.03 4. 5. Kelsey Brouwer-MT 11 11 901:29 1.10 6. AGUIRRE, AIA-ASU 16 16 1213:58 1.19 7. Jessica Gilchrist-MT 11 14 940:20 1.34 Moorefield, Amanda-ULL 1725:39 20 27 8. 1.41 9. Katie Comeno-Lewis-TROY 16 1043:27 17 1.47 10. Lauren Arnold-USA 14 22 1104:59 1.79

#### → SBC Tournament

Wednesday, Oct 31, 2012 - Quarterfinals No. 1 North Texas 1, No. 8 Florida Atlantic 0 No. 4 WKU 1, No. 5 Arkansas State 0 No. 3 FIU 2, No. 6 Troy 0 No. 2 MTSU 2, No. 7 South Alabama 1

Friday, November 2, 2012 - Semifinals No. 1 North Texas 1, No. 4 WKU 0 No. 3 FIU 2, No. 2 MTSU 1 (OT)

**Sunday, November 4, 2011 - Championship** No. 1 North Texas 1, No. 3 FIU 0

#### → All-Conference Team

#### First Team

IN REVIEW → sun belt in review

> Chelsea Leiva (FIU, Junior, Forward) Regina Thomas (MTSU, Senior, Forward) **Michelle Young (North Texas, Senior, Forward)** Paige Goeglein (MTSU, Senior, Midfielder) Kate Loye (MTSU, Freshman, Midfielder) **Karla Pineda (North Texas, Freshman, Midfielder)** Chrissy Tchoula (WKU, Junior, Midfielder) **Kelsey Hodges (North Texas, Junior, Defender)** Ali Stahlke (WKU, Senior, Defender) Allison Stallard (MTSU, Senior, Defender) Kaitlyn Savage (FIU, RS-Junior, Goalkeeper)

#### Second Team

Amanda Buechel (WKU, Senior, Forward) Claire Emslie (Florida Atlantic, Freshman, Forward) Whitney Jorgenson (MTSU, Senior, Forward) **Carly McDowell (North Texas, Senior, Midfielder)** Courtney Rymer (WKU, Senior, Midfielder) Johanna Volz (FIU, Sophomore, Midfielder) Charity Blair (MTSU, Senior, Defender) Marie Egan (FIU, Sophomore, Defender) Ashley McMurtry (Arkansas State, Senior, Defender) Nikki Rios (FIU, Sophomore, Defender) Nikki Hall (WKU, Freshman, Goalkeeper)

2012 SBC Offensive Player of the Year Paige Goeglein (MTSU, Senior, Midfielder)

2012 SBC Defensive Player of the Year Ali Stahlke (WKU, Senior, Defender)

<u>2012 SBC Freshman of the Year</u> Kate Loye (MTSU, Freshman, Midfielder)

2012 SBC Coach of the Year

Aston Rhoden, Middle Tennessee



# IN REVIEW → all-time series records

ecord	LS		Last	South Alabama	15	1	1	2012
	L		Last					
		т		Southwestern (Texas)	1	0	0	1995
0	1	<u> </u>	<u>Mtg.</u>	Stephen F. Austin	8	1	0	2003
1			1998	Syracuse	0	1	0	1999
1	0	0	1997	TCU	0	3	0	2012
15	0	1	2012	Texas	1	2	0	2004
3	5	1	2012	Texas A&M	0	3	0	2004
				Texas State	8	0	0	2007
				Texas Southern	3	0	0	2012
				Texas Tech	4	4	1	2012
				Texas Woman's	4	0	0	2007
				Troy	10	0	0	2012
				Tulsa	3	1	0	2002
				UALR	12	2	1	2012
1	0	0		UC Irvine	1	2	1	1999
0	1	0		UC Riverside	0	1	0	2011
5	12	1		UC Santa Barbara	4	0	0	1999
3	0	0	2004	ULM	6	1	0	2012
1	0	0	2002		0	1	0	2006
1	0	0	2008		2	0	0	1995
1	1	0	2005					2007
8	0	0	2012					2008
11	3	2	2012					1999
4	0	1	2011					2004
8	1	1	2012	-				2001
2	0	0	1999		-			1997
2	0	0	2010		-			2012
1	1	1	2001					2012
3	0	0	2010					2002
2	0	0	1998		1	1	0	2009
1	3	0	2012	$\rightarrow$ Conference Set	ries			
16	0	0	2012	Opponent	W	L	Т	
1	0	0		Atlantic 10	2	1	0	
2	0	0	1997	Atlantic Sun	6	0	0	
10	5	2	2012	Big 12	15	19	2	
1					0	2	0	
					1	1	0	
				0				
				-				
				e e				
-		-						
2	1	0					1	
1	0	0	1996			8	1	
5	1	0		-	5	0	0	
5	8	2	2011		14	0	-	
	5 3 1 1 1 1 8 1 4 8 2 2 1 3 2 1 6 1 2 0 1 0 2 0 0 1 2 0 1 0 2 1 0 1 2 1 0 2 1 0 2 1 0 2 1 0 2 1 0 2 1 0 2 1 0 1 2 1 0 2 1 0 1 2 1 0 1 2 1 0 2 1 0 1 2 1 0 1 2 1 0 1 2 1 0 1 2 1 0 1 2 1 0 1 2 1 0 1 2 1 0 1 2 1 0 1 2 1 2 1 1 2 1 2 1 2 2 1 2 1 2 1 2 1 2 1 2 2 2 1 2 2 2 2 2 2 2 2	$\begin{array}{cccccccccccccccccccccccccccccccccccc$	$\begin{array}{cccccccccccccccccccccccccccccccccccc$	200101999010199619960311999223020113002000200199810019955121201130020021002002100200210020058002012132201240120118112012200199920020101112001300201020019981302012100200820019970522012100200820019950102006010200310020031002003100200701020031002007010200310020070102003 <trr>10020070<t< td=""><td>1       0       0       1999       Texas State         2       0       0       1999       Texas Southern         3       1       1999       Texas Woman's       Troy         3       0       0       2000       Tulsa       UALR         0       0       1998       UALR       UC rivine       UC rivine         0       1       0       1995       UC Riverside       UC Scanta Barbara         1       0       0       2005       UT-Dallas       UT-Dallas         1       0       0       2005       UTFP       Utah State         1       0       0       2010       Valagraiso       Valagraiso         2       0       0       2010       Weber State       Weber State         4       0       1       2011       Varier       Image: Conference Se         2       0       0       1998       Varier       Image: Conference Se         1       1       1       2010       Varier       Image: Conference Se         2       0       0       1997       Atlantic 10       10         2       0       0       1997       Atlantic 10</td><td>1       0       0       1999       Texas State       8         2       0       0       1999       Texas Southern       3         0       3       1       1999       Texas Woman's       4         2       3       0       2011       Troy       10         3       0       0       1988       UALR       12         1       0       0       1998       UC Irvine       1         0       1       0       1995       UC Riverside       0         1       0       0       2002       USC       0         1       0       0       2005       UTEP       2         1       0       0       2012       UTSA       0         1       0       2012       UTSA       0       1         2       0       0       2012       UTSA       0         1       1       2011       Valparaiso       1       1         2       0       0       2010       Wostern Kentucky       10         1       1       1       2011       Valparaiso       1         2       0       0</td><td>1       0       0       1999       Texas State       8       0         2       0       0       1999       Texas Southern       3       0         0       3       1       1999       Texas Woman's       4       0         2       3       0       2011       Troy       10       0       0         3       0       0       2000       1198       UALR       12       2       2         1       0       0       1998       UC Irvine       1       2       2       2         0       1       0       1995       UC Riverside       0       1       2       0         1       0       0       2002       USC       0       1       1       0       2       0         1       1       0       2002       UTSA       0       1       1       0         1       1       0       2002       UTSA       0       1       0         2       0       0       2010       Valaraiso       1       0       0       1         2       0       0       2010       Valaraiso       1       &lt;</td><td>1       0       0       1999       Texas State       8       0       0         2       0       0       1999       Texas Southerm       3       0       0         0       3       1       1999       Texas Southerm       3       0       0         2       3       0       200       10       0       0       0         2       0       0       1998       UALR       12       2       1         0       1       0       1998       UC Ivine       1       2       1         0       1       0       1998       UC Ivineside       0       1       0         3       0       0       2004       ULM       6       1       0         1       0       0       2004       ULM       6       1       0         1       0       0       200       1       0       0       1       0       0         2       0       0       2010       1       1       0       0       0       1       0       0         2       0       0       2010       1       0       0</td></t<></trr>	1       0       0       1999       Texas State         2       0       0       1999       Texas Southern         3       1       1999       Texas Woman's       Troy         3       0       0       2000       Tulsa       UALR         0       0       1998       UALR       UC rivine       UC rivine         0       1       0       1995       UC Riverside       UC Scanta Barbara         1       0       0       2005       UT-Dallas       UT-Dallas         1       0       0       2005       UTFP       Utah State         1       0       0       2010       Valagraiso       Valagraiso         2       0       0       2010       Weber State       Weber State         4       0       1       2011       Varier       Image: Conference Se         2       0       0       1998       Varier       Image: Conference Se         1       1       1       2010       Varier       Image: Conference Se         2       0       0       1997       Atlantic 10       10         2       0       0       1997       Atlantic 10	1       0       0       1999       Texas State       8         2       0       0       1999       Texas Southern       3         0       3       1       1999       Texas Woman's       4         2       3       0       2011       Troy       10         3       0       0       1988       UALR       12         1       0       0       1998       UC Irvine       1         0       1       0       1995       UC Riverside       0         1       0       0       2002       USC       0         1       0       0       2005       UTEP       2         1       0       0       2012       UTSA       0         1       0       2012       UTSA       0       1         2       0       0       2012       UTSA       0         1       1       2011       Valparaiso       1       1         2       0       0       2010       Wostern Kentucky       10         1       1       1       2011       Valparaiso       1         2       0       0	1       0       0       1999       Texas State       8       0         2       0       0       1999       Texas Southern       3       0         0       3       1       1999       Texas Woman's       4       0         2       3       0       2011       Troy       10       0       0         3       0       0       2000       1198       UALR       12       2       2         1       0       0       1998       UC Irvine       1       2       2       2         0       1       0       1995       UC Riverside       0       1       2       0         1       0       0       2002       USC       0       1       1       0       2       0         1       1       0       2002       UTSA       0       1       1       0         1       1       0       2002       UTSA       0       1       0         2       0       0       2010       Valaraiso       1       0       0       1         2       0       0       2010       Valaraiso       1       <	1       0       0       1999       Texas State       8       0       0         2       0       0       1999       Texas Southerm       3       0       0         0       3       1       1999       Texas Southerm       3       0       0         2       3       0       200       10       0       0       0         2       0       0       1998       UALR       12       2       1         0       1       0       1998       UC Ivine       1       2       1         0       1       0       1998       UC Ivineside       0       1       0         3       0       0       2004       ULM       6       1       0         1       0       0       2004       ULM       6       1       0         1       0       0       200       1       0       0       1       0       0         2       0       0       2010       1       1       0       0       0       1       0       0         2       0       0       2010       1       0       0

CAT		COME	
CAF		GOALS	
_	G	Player	Year
1.	88	Marilyn Marin	2000-03
2.	51	Melinda Pina	2001-04
	51	Heather Hutyra	2004-07
4.	45	Christy Johnson	1997-00
5.	30	Michelle Young	2009-12
6.	38	Krista Davey	1996-99
7.	33	Teresa Vise	1997-00
8.	30	Kendall Juett	2006-09
9.	28	April Bonilla	1996-98
10.	26	Brittany Cleveland	2005-08
	26	Michelle Pratz	1995-96
SE A	SON	GOALS	
JLA	G	Player	Year
1.	26	Marilyn Marin	2002
2.	20 24	Marilyn Marin	2002
2. 3.	24	Marilyn Marin	2000
3. 4.	23		
4. 5.	22 21	Christy Johnson Melinda Pina	1997 2003
5. 6.			
	20	Heather Hutyra	2005
7.	19	Teresa Vise Michelle Pratz	2000
8.	15		1995
9.	15	Marilyn Marin	2001
10.	14	April Bonilla	1996
	14	Krista Davey	1998
GAN	AE G	OALS	
	G	Player	Year
1.	5	April Bonilla, Northwestern S	t. 9/21/1996
	5	Christy Johnson, McNeese St.	
	5	Christy Johnson, Troy	8/31/1997
4.	4	Lynette Osborne, Troy	8/31/1997
	4	Krista Davey, UC Irvine	10/26/1998
	4	Marilyn Marin, Middle Tenn.	9/21/2000
	4	Teresa Vise, Arkansas St.	8/8/2000
	4	Marilyn Marin. UALR	9/30/2001
	4	Marilyn Marin, Duquesne	9/1/2002
	4	Marilyn Marin, Grambling	9/26/2003
	4	Brittany Cleveland, Lamar	9/7/2007
CAF	REER	GAME-WINNING GOAL	LS
	#	Player	Year
1.	23	Marilyn Marin	2000-03
2.	16	Melinda Pina	2001-04
	16	Heather Hutyra	2004-07
4.	15	Michelle Young	2009-12
5.	13	Teresa Vise	1997-00
6.	10	Kendall Juett	2006-09
	10	Brittany Cleveland	2005-08
8.	9	Christy Johnson	1997-00
9.	8	Krista Davey	1996-98
10.	7	Kristen Campbell	2003-06
	7	Carrie Kveton	1998-01
	7	Carly McDowell	2009-12
	7	Kelsey Perlman	2008-11
	7	Lisa Whitfield	1995-96
SEA	SON	GAME-WINNING GOAI	S
	#	Player	Year
1.	7	Marilyn Marin	2000
	7	Melinda Pina	2003
3.	6	Heather Hutyra	2005
	6	Christy Johnson	1997
	6	Marilyn Marin	2002
6.	5	Teresa Vise	2000
	5	Marilyn Marin	2001

5 5

5

Marilyn Marin

Brittany Cleveland

Kendall Juett

		Ľ	→ scorir
CAL	DEED	ASSISTS	
CAI	A	Player	Year
1.	38	Marilyn Marin	2000-03
2.	29	Kendall Juett	2006-09
3.	25	Heather Hutyra	2000-07
4.	24	Krista Davey	1996-99
	23	Carrie Kveton	1998-01
6.	22	Kristen Campbell	2003-06
	22	Christy Johnson	1997-00
8.	20	Kelli Lunsford	2005-09
	20	Melinda Pina	2001-04
	20	Lisa Whitfield	1995-96
	20	Ellen Scarfone	2009-11
SEA	SON	ASSISTS	
	Α	Player	Year
1.	15	Marilyn Marin	2002
2.	14	Lisa Whitfield	1996
	14	Marilyn Marin	2003
4.	12	Kendall Juett	2007
5.	10	Janaye Woods	2007
6.	9	Kim Brunette	2000
	9	Kristen Campbell	2005
	9	Carrie Kveton	2000
	9	Ellen Scarfone	2010
	9	Teresa Vise	1998
GAI	ME A	SSISTS	
	G	Player	Year
1.	5	Lisa Whitfield, Northwestern St.	9/21/1996
2.	3	Meredith Klemm, Northwestern S	t. 9/21/1996
	3	Krista Davey, Troy	8/21/1996
	3	April Bonilla, College of the S	
	3	Teresa Vise, Colorado College	10/23/1998
	3	Teresa Vise, Centenary	8/25/2000
	3	Kim Brunette, Arkansas State	10/8/2000
	3	Marilyn Marin, Denver	10/13/2003
	3	Heather Hutyra, Valparaiso	10/3/2004
	3	Kendall Juett, Arkansas State	10/13/2006
CAI	REER	POINTS	
	Pts	Player	Year
1.	212	Marilyn Marin	2000-03
2.	127	Heather Hutyra	2004-07
3.	122	Melinda Pina	2001-04
4.	112	Christy Johnson	1997-00
5.	101	Krista Davey	1996-99
6.	93	Michelle Young	2009-12
7.	89	Kendall Juett	2006-09
8.	85	Teresa Vise	1997-00
9.	73	Carrie Kveton	1998-01
10.	69	April Bonilla	1996-98
SEA	SON Pts	POINTS Player	Year
1.	67	Marilyn Marin	2002
2.	60	Marilyn Marin	2002
2. 3.	54	Marilyn Marin	2003
3. 4.	54 51	Christy Johnson	2000 1997
4. 5.	47	Heather Hutyra	2005
5.	47	Melinda Pina	2003
7.	47	Teresa Vise	2003
8.	37	Michelle Pratz	1995
o. 9.	36	Krista Davey	1995
9. 10.	30 34	Krista Davey	1998
10.	34	Kendall Juett	2006
	34	Janaye Woods	2000

2003

2006

2007



21



# **RECORDS** → shooting & participation

-			
CAI	REER	SHOTS	
	S	Player	Year
1.	413	Marilyn Marin	2000-03
2.	380	1	2004-07
3.	287	Christy Johnson	1997-00
4.	280	Michelle Young	2009-12
5.	267	Kendall Juett	2006-09
6.	228	Teresa Vise	1997-99
7.	215	Melinda Pina	2001-04
8.	196	Kelli Lunsford	2005-09
9.	189	Kelsey Perlman	2008-
10.	180	Krista Davey	1996-99
SEA		SHOTS	
	S	Player	Year
1.	126	Marilyn Marin	2002
2.	125	Marilyn Marin	2003
3.	113	Heather Hutyra	2006
4.	102	Teresa Vice	2000
5.	94	Heather Hutyra	2007
6.	90 92	Heather Hutyra	2005
7.	83	Heather Hutyra	2004
8.	82	Michelle Young	2012
9.	81	Christy Johnson	1999
	81	Marilyn Marin Marilyn Marin	2000
	81	Marilyn Marin	2001
GAN	ME S	нотѕ	
	G	Player	Year
1.	16	Teresa Vise, Arkansas St.	10/8/000
2.	12	Heather Hutyra, Arkansas St.	10/13/2006
	12	Marilyn Marin, South Alabama	10/20/2002
	12	Marilyn Marin, Louisiana-Lafayett	e 10/24/2003
	12	Michelle Young, Texas Southern	8/31/12
6.	11	Heather Hutyra, Northwestern St.	9/15/2006
	11	Christy Johnson, Troy	8/31/1997
	11	Marilyn Marin, Texas Woman'	
9.	10	Christy Johnson, Utah State	10/25/1998
	10	Karla Pineda, Texas Southern	n 8/31/12
CAF	R EEI	R SHOTS ON GOAL (Since	e 2003)
	SOC	G Player	Year
1.	197	Heather Hutyra (51 goals)	2004-07
2.	137	Kendall Juett (30 goals)	2006-09
3.	129	Michelle Young (40 goals)	2009-12
4.	108	Kelsey Perlman (20 goals)	2008-11
5.	91*	Marilyn Marin (88 goals)	2000-03
6.	84	Kelli Lunsford (19 goals)	2005-09
7.	81	Brittany Cleveland (26 goals	
8.	75	Kristen Campbell (18 goals)	
9.	68	Kelsey Hodges (23 goals)	2010-Pr
10.	66*	Melinda Pina (51 goals)	2001-04
*- 20	00-01	Stats N/A, 2002 Stats incomple	ete
SEA		SHOTS ON GOAL (Since	
	SOC	G Player	Year
1.	58	Marilyn Marin (23 goals)	2003
2.	57	Heather Hutyra (13 goals)	2006
3.	53 46	Heather Hutyra (20 goals)	2005
4. 5.	46 42	Heather Hutyra (12 goals) Janaye Woods (12 goals)	2007 2007
5. 6.	42 41	Heather Hutyra (6 goals)	2007
7.	40	Kendall Juett (8 goals)	2004
8.	38	Michelle Young (10 goals)	2012
9.	37	Kendall Juett (13 goals)	2006
10.	35	Kelsey Perlman (11 goals)	2008

#### (Since 2004, Non-GK) Min Player Year 7235 Dani Slavonic 2004-07 1. 2. 6702 Kendall Juett 2006-09 3. 6574 Kara Brooks 2008-12 2008-11 4. 6198 Hannah Crawford 5. 6064 Shannon Gorrie 2008-11 5990 Michelle Young 2009-12 6. 7. 5784 Kelsey Perlman 2008-11 Kelli Lunsford 2005-09 8. 5689 9. 5499 2009-12 Carly McDowell 10. 5267 Kelsey Hodges 2010-SEASON MINUTES PLAYED (Since 2004, Non-GK) Min Player Year 1. 2056 Kendall Juett 2007 2. 2019 Kelsey Hodges 2012 3. 2004 Angela Hawkins 2005 4. 1992 Dani Slavonic 2007 5. Kara Brooks 1938 2010 1898 K.D. Waters 2006 6. 7. 1880 Dani Slavonic 2004 8. 1842 Kelsey Hodges 2011 9. Kara Brooks 2011 1822 10. 1821 Hannah Crawford 2011 **CAREER GAMES PLAYED** GP Player Year 1. 90 Kara Brooks 2008-12 90 Dani Slavonic 2004-07 2. 3. 89 Heather Hutyra 2004-07 4. 88 Kristen Campbell 2003-06 86 Kendall Juett 2006-09 5 85 Brittany Cleveland 2005-08 6. Misty Cordon 2002-05 85 8. 84 Kelli Lunsford 2005-09 84 Carly McDowell 2009-12 84 Michelle Young 2009-12 CAREER GAMES STARTED GS Player Year 90 Dani Slavonic 2004-07 1. 2. 88 Kendall Juett 2006-09 3. 87 Heather Hutrya 2004-07 4 86 Kristen Campbell 2003-06 5. 84 Kelli Lunsford 2005-09 6. 82 Michelle Young 2009-12 80 Kelsey Perlman 2008-11 7. 8. 78 Christy Johnson 1997-00 78 Teresa Vise 1997-00 78 Marilyn Marin 2000-03

CAREER MINUTES PLAYED

CAI	REER	PENALTY KICKS MADE	
	PK	Player	Year
1.	11	Carrie Kveton	1998-01
2.	8	Kelli Lunsford	2005-09
3.	5	Ellen Scarfone	2009-11
4.	3	Kendall Juett	2006-09
	3	Marilyn Marin	2000-03
6.	2	Kelsey Hodges	2010-
7.	1	Jennifer Blume	1995
	1	Caree Ridenour	2001-04
	1	Richelle Magalhaes	2002-04
	1	Krista Davey	1996-99
	1	Monica Pryor	2003
	1	Nikki Crocco	2009-11
SEA	SON	PENALTY KICKS MADE	
	РК	Player	Year
1.	4	Carrie Kveton	2000
	4	Kelli Lunsford	2008
3.	3	Kelli Lunsford	2005
	3	Carrie Kveton	2001
	3	Ellen Scarfone	2010
	3	Carrie Kveton	1999
7.	2	Kelsey Hodges	2012
	2	Kendall Juett	2007
	2	Ellen Scarfone	2011
10.	1	10 players, 12 times	

R	ECORDS
╘	goalkeeping records



_								
4	Goa	alkeeping Records	i					
CAI	CAREER GOALS AGAINST AVG. (min. 2500 MP)							
	GAA	Player (GA/Minutes)	Year					
1.	0.82	Jackie Kerestine (34/3740						
2.	0.98	Mandy Hall (69/6334)	2007-10					
3.	1.13	Kandice Ellis (61/4861)	2004-07					
4.	1.17	Adria Costanzo (37/2840)						
5.	1.27	Briana Buchanan (59/4193	3) 2002-05					
6.	1.31	Monica Housden (49/3373	3) 2000-01					
7.	1.36	Amy Smyser (44/2922)	1995-97					
SEA		OALS AGAINST AVG. (m						
_	GAA	Player (GA/Minutes)	Year					
1.	0.71	Jackie Kerestine (14/1786	,					
2.	0.72	Mandy Hall (14/1754)	2009					
3.	0.81	Mandy Hall (15/1663)	2010					
4.	0.90	Kandice Ellis (16/1608)	2 005					
5.	0.96	Briana Buchanan (19/1787	7) 2004					
6.	0.96	Amy Chandler (15/1410)	1997					
7.	0.92	Jackie Kerestine (20/1955	i) 2012					
8.	1.01	Adria Costanzo (16/1419)	,					
9.	1.09	Kandice Ellis (12/987)	2007					
10.	1.10	Kandice Ellis (12/367) Kandice Ellis (24/1964)	2007					
CA	REER	SAVES						
	SV	Player	Year					
1.	256	Mandy Hall	2007-10					
2.	216	Kandice Ellis	2004-07					
3.	205	Briana Buchanan	2003-05					
4.	202	Monica Housden	2000-01					
5.	200	Amy Smyser	1995-97					
6.	160	Adria Costanza	1998-99					
0.	160	Jackie Kerestine	<b>2011-</b>					
0		,						
8.	107	Erin Johnson	2002					
9. 10.	78 36	Amy Chandler JoDee Campbell	1997-98 1996					
		· •	1770					
SEA	ASON S							
	SV	Player	Year					
1.	118	Briana Buchanan	2003					
2.	116	Amy Smyser	1995					
3.	112	Monica Housden	2000					
4.	107	Erin John son	2002					
5.	90	Monica Housden	2001					
6.	88	Jackie Kerestine	2012					
7.	85	Kandice Ellis	2005					
8.	81	Mandy Hall	2009					
	81	Adria Costanzo	1999					
	81	Kandice Ellis	2006					
C^	ME SA	VES						
GA	ME SA SV	Player	Vera					
		'	Year					
1.		ny Smyser, Texas Tech	9/24/1995					
2.		lria Costanzo, Pacific	10/9/1998					
		indice Ellis, SMU	9/3/2006					
4.	12 Bri	iana Buchanan, at Notre Dame	9/28/2003					
5.	11 Ka	ndice Ellis, at SMU	9/4/2005					
	11 Ar	ny Smyser, Tulsa	10/8/1995					
7.		iana Buchanan, Drury	9/19/2003					
		indice Ellis, at Denver	10/27/2006					
		andy Hall, at Middle Tennessee						
		kie Kerestine, at Arkansas St.						
		kie Kerestine, vs. WKU	11/3/2011					
	10 Jac	kie Kerestine, vs. Texas Tech	11/10/12					

CAI		SAVE PERCENTAGE (r	nin.	50 sv) Year
	SV%	Player		
1.	.825	Jackie Kerestine (34 G, 16		
2.	.820	Amy Smyser (44 G, 200 sv	r)	1995-97
3.	.812	Adria Costanzo (37 G, 160	) sv)	1998-99
4.	.805	Monica Housden (49 G, 2		
5.	.788	Amy Chandler (21 G, 78 s		1997-98
6.	.788	Mandy Hall (69 G, 256 sv)		2007-10
7.	.780	Kandice Ellis (61 G, 216 sv	·	2004-07
8.	.777	Briana Buchanan (59 G, 2		
9.	.775	Erin Johnson (31 G, 107 s	v)	2002
SE A	SONS	AVE PERCENTAGE (n	ain	25 ev)
<b>UL</b> I	SV%	•		,
		Player	`	Year
1.	.903	Brianna Morris (3 G, 28 sv	7)	2002
2.	.853	Mandy Hall (14 G, 81 sv)		2009
3.	.842	Kandice Ellis (16 G, 85 sv)		2005
4.	.837	Jackie Kerestine (14 G, 72	2 sv)	2011
5.	.832	Adria Costanzo (16 G, 79	sv)	1998
6.	.829	Amy Smyser (14 G, 68 sv)	)	1996
7.	.826	Monica Housden (19 G, 9		2001
8.	.815	Jackie Kerestine (20 G, 88		2012
9.	.805	Amy Chandler (15 G, 62 s		1997
			v)	
10.	.803	Mandy Hall (15 G, 61 sv)		2010
CAI		SHUTOUTS		
	SHO	Player	Year	
1.	22	Mandy Hall	2007	7_
2.	16	Jackie Kerestine	201	l-
3.	16	Briana Buchanan	2003	8-05
4.	15	Kandice Ellis	2004	I-07
5.	12	Monica Housden	2000	
6.	9	Amy Smyser	1995	
0.	9	Adria Costanzo		
0			1998	
8.	5	Amy Chandler	1997	
9.	3	Brianna Morris	1999	
10.	3	JoDee Campbell	1996	5
SEA		<b>HUTOUTS</b>		
	SHO	Player	Year	•
1.	10	Briana Buchanan	2004	ł
2.	9	Jackie Kerestine	201	l
3.	8	Monica Housden	2000	)
	8	Mandy Hall	2009	)
5.	7	Jackie Kerestine	2012	
6.	, 7	Kandice Ellis	2005	
7.	6	Briana Buchanan	2003	
7.				
	6	Mandy Hall	2008	
	6	Mandy Hall	2010	
10.	5	Adria Costanzo	1999	
	5	Kandice Ellis	2006	5
CAI	REERV	WINS		
	W	Player		Year
1.	43	Mandy Hall (43-20-5)		2007-10
2.	37	Kandice Ellis (37-11-2)		2004-07
3.	30	Briana Buchanan (30-8-2)		2002-05
_	30	Jackie Kerestine (30-8-5)		2011
5.	25	Monica Housden (25-10-2	2)	2000-01
6.	20	Adria Costanzo (20-5-2)		1998-99
7.	13	Amy Smyser (13-6-1)		1995-97
	13	Amy Chandler (13-7-0)		1997-98
9.	9	Erin Johnson (9-5-1)		2002
10.	5	Lindsey Deal (5-2-1)		1998-99

SEASON WINS								
0211	W	Player	Year					
1.		Jackie Kerestine (16-4-2)	2012					
2.		Briana Buchanan (15-3-1)	2004					
2.		Kandice Ellis (14-1-1)	2004					
2.		Mandy Hall (14-4-1)	2003					
		Jackie Kerestine (14-4-3)	2000					
		Kandice Ellis (14-5-1)	2006					
		Monica Housden (14-5-2)	2000					
8.		Briana Buchanan (13-4-1)	2000					
9.		Mandy Hall (12-6-2)	2009					
). 10.		Monica Housden (11-5-0)	2005					
10.		Mandy Hall (11-5-2)	2001					
		Amy Chandler (11-6-0)	1997					
	11	Amy Smyser (11-6-1)	1995					
CAT	DEED T	IEC						
CAF	REER T							
		Player	Year					
1.		Mandy Hall (43-20-5)	2007-10					
		Jackie Kerestine (30-8-5)	2011-					
3.		Kandice Ellis (37-11-2)	2004-07					
		Briana Buchanan (30-8-2)	2002-05					
		Adria Costanzo (20-5-2)	1998-99					
	2	Monica Housden (25-10-2)	2000-01					
SEA	SON T							
		Player	Year					
1.		Jackie Kerestine (14-4-3)	2011					
2.		Mandy Hall (12-6-2)	2009					
		Adria Costanzo (10-2-2)	1998					
		Monica Housden (14-5-2)	2000					
		Mandy Hall (11-5-2)	2010					
	2	Jackie Kerestine (16-4-2)	2012					
CAREER OF MINUMER REASON								
CAREER GK MINUTES PLAYED								
	MIN	Player	Year					
1.	6333:36	1	2007-10					
2.	4861:11		2004-07					
3.	4192:34		2002-05					
4.	3740:33	•	2011-					
5.	3372:55		2000-01					
6.	2922:00		1995-97					
7.	2839:52		1998-99					
8.	1659:22	1	1997-98					
9.	1244:52	,	2002					
10.	586:50	Brianna Morris	1999-02					
SEA		INUTES PLAYED						
	MIN	Player	Year					
1.	2016:20		2003					
2.	1973:36		2006					
3.	1955:03	· ·	2012					
4.	1943:02		2000					
4.	1831:14		2008					
6.	1791:36		2009					
7.	1787:07		2004					
8.	1785:30	-	2011					
9.	1677:55		2010					
10.	1606:00	) Kandice Ellis	2005					



# └→ Year-By-Year Records

Year	Rec.	Goals	Assists	Points	Shots	Game Winning Goals	Multi-Goal Games
1995	11-6-1	Michelle Pratz 15	Michelle Pratz7	Michelle Pratz37	Lisa Whitfield67	Lisa Whitfield4	Hendrickson & Pratz1
1996	11-8-0	April Bonilla 14	Lisa Whitfield14	April Bonilla 32	Lisa Whitfield 53	Lisa Whitfield3	April Bonilla3
1997	13-6-0	Christy Johnson 22	Krista Davey8	Krista Davey34	Christy Johnson 81	Christy Johnson6	Johnson & Davey2
1998	13-4-0	Krista Davey 14	Teresa Vise9	Krista Davey36	Christy Johnson 72	Teresa Vise4	Davey & Turner1
1999	14-4-1	Kveton & Brophy7	Kveton & Davey5	Carrie Kveton 19	Christy Johnson 73	Kveton, Brunette, Turner3	Krista Davey2
2000	15-5-2	Marilyn Marin 24	Kveton & Brunette9	Marilyn Marin 54	Teresa Vise 102	Marilyn Marin7	Marilyn Marin7
2001	13-5-0	Marilyn Marin 15	Melinda Pina7	Marilyn Marin 33	Marilyn Marin81	Marilyn Marin 5	Marilyn Marin5
2002	14-5-1	Marilyn Marin 26	Marilyn Marin15	Marilyn Marin 67	Marilyn Marin126	Marilyn Marin6	Marilyn Marin8
2003	15-6-1	Marilyn Marin 23	Marilyn Marin14	Marilyn Marin 60	Marilyn Marin 125	Melinda Pina7	Marilyn Marin6
2004	16-6-1	Melinda Pina 10	Heather Hutyra5	Melinda Pina21	Heather Hutyra 83	Carrier & Hutyra 3	Pina, Carrier & Hutyra.1
2005	16-4-2	Heather Hutyra 20	Kristen Campbell9	Heather Hutyra 47	Heather Hutyra 90	Heather Hutyra6	Heather Hutyra5
2006	15-5-2	Hutyra & Juett 13	Juett & Lunsford8	Kendall Juett 34	Heather Hutyra 113	Kendall Juett5	Heather Hutyra3
2007	15-8-0	Hutyra & Woods 12	Kendall Juett12	Janaye Woods 34	Heather Hutyra 94	Brittany Cleveland5	Hutyra & Woods3
2008	15-4-1	Kelsey Perlman 11	Cleveland, Juett, Lunsford4	Kelsey Perlman 26	Kendall Juett65	Kelli Lunsford 4	Kelli Lunsford2
2009	12-7-2	Michelle Young9	Kendall Juett6	Michelle Young 19	Kelsey Perlman 60	Michelle Young4	Michelle Young3
2010	12-7-2	Kelsey Hodges9	Ellen Scarfone9	Ellen Scarfone23	Michelle Young 62	Hodges & Young 3	Hodges & Lackey2
2011	13-4-3	Michelle Young 13	Scarfone & Perlman .8	Michelle Young 29	Michelle Young 89	Michelle Young4	Michelle Young3
2012	16-5-2	Michelle Young 10	Karla Pineda7	Michelle Young 24	Michelle Young 82	Michelle Young4	Michelle Young2

Year	Rec.	Saves	GK Minutes Played	Shutouts
1995	11-6-1	Amy Smyser 116	Amy Smyser 1508:00	Amy Smyser 3
1996	11-8-0	Amy Smyser 68	Amy Smyser 1084:00	Amy Smyser 4
1997	13-6-0	Amy Chandler 62	Amy Chandler 1410:00	Amy Chandler 3
1998	13-4-0	Adria Costanzo 79	Adria Costanzo 1419:25	Adria Costanzo4
1999	14-4-1	Adria Costanzo 81	Adria Costanzo 1420:27	Adria Costanzo 5
2000	15-5-2	Monica Housden 112	Monica Housden 1943:02	Monica Housden 8
2001	13-5-0	Monica Housden 90	Monica Housden 1429:53	Monica Housden4
2002	14-5-1	Erin Johnson 107	Erin Johnson 1289:52	Brianna Morris 3
2003	15-6-1	Briana Buchanan 118	Briana Buchanan 2016:20	Briana Buchanan 7
2004	16-6-1	Briana Buchanan 75	Briana Buchanan 1787:07	Briana Buchanan 10
2005	16-4-2	Kandice Ellis 85	Kandice Ellis 1606:00	Kandice Ellis7
2006	15-5-2	Kandice Ellis 81	Kandice Ellis 1973:36	Kandice Ellis 5
2007	15-8-0	Mandy Hall 49	Mandy Hall 1093:47	Kandice Ellis 3
2008	15-4-1	Mandy Hall 65	Mandy Hall 1823:18	Mandy Hall6
2009	12-7-2	Mandy Hall 81	Mandy Hall 1798:36	Mandy Hall9
2010	12-7-2	Mandy Hall 61	Mandy Hall 1663:55	Mandy Hall6
2011	13-4-3	Jackie Kerestine 72	Jackie Kerestine 1785:30	Jackie Kerestine9
2012	16-5-2	Jackie Kerestine 88	Jackie Kerestine 1955:03	Jackie Kerestine7

Player	Years	Арр	G
Adame, Adriana	2000-01	39	3
Adame, Tori	2011-12	39	0
Adams, Tiffany	2006	21	4
Adkins, Kelly	2003-04	32	2
Allison, Ashleigh	2002	3	0
Ayala, Veronica	2002	60	11
Bacchus, Elaine	2000-00	76	8
	2001-04 1996	3	0
Baetz, Stephanie	1990	3 7	3
Beahm, Cindy			
Bellinham, Robin	2002	3	0
Benatar, Fleur	1996-97	36	7
Bibb, Lindsay	1999-02	54	2
Blume, Jennifer	1995	18	4
Bonilla, April	1996-98	50	28
Booth, Katy	2007-08	37	0
Boyer, Jillyan	2000	3	0
Brannon, Mary	2007	3	0
Brimberry, Kim	2001	17	0
Brooks, Kara	2008-12	90	1
Brophy, Michelle	1999-00	33	9
Brunette, Kim	1997-00	79	20
Buchanan, Briana	2002-05	53	0
Bucklew, Paige	2002 03	16	0
Burgardt, Amanda	2012	10	1
e			
Bustamante, Crystal	2011	1	0
Caballero, Adriana	1999	19	0
Caballero, Marlen	1999	8	0
Callahan, Brittany	2003	2	0
Campbell, Kristen	2003-06	88	18
Carrier, Alyssa	2001-04	70	15
Carter, Angela	2000-03	74	0
Carter, Nikki	2000	5	1
Chapman, Melissa	2003-06	47	7
Chisenhall, Mary	1995-96	37	1
Cleveland, Brittany	2005-08	85	26
Cooley, Leslie	2001-03	49	0
Cordon, Misty	2002-05	85	4
Costanzo, Adria	1998-99	36	1
Cox, Leah	2011-12	42	3
Crawford, Hannah	2008-11	78	1
Crocco, Nikki	2008-11	49	11
Csillagi, Sarah			
	1997	18	0
Cudd, Michelle	1995	2	1
Davey, Krista	1996-99	74	38
Deal, Lindsey	1998-99	7	0
Demchuk, Stefanie	1995	17	1
Dockray, Haley	2011	8	0
Donnert, Natalie	2002	8	0
Eckert, Stephanie	2007	13	0
Ellis, Kandice	2004-07	66	0
Garcia-Velez, Diana	1998	13	2
Gardipee, Erin	1998	6	0
Gaylon, Amy	1995	10	2
Georgas, Krista	2001-04	71	4
Gorrie, Shannon	2008-11	79	3
Graham, Tess	2012	23	0
Granado, Melissa	1998	1	0
Granado, Rita	1996-99	42	2
		42 6	
Graves, Tara	2000		0
Grisham, Molly	2012	19	1
Guderian, Allison	2010-12	57	1
Guilliod, Danielle	2009-10	21	0
Haggerty, Amber	2012	23	8
Hall, Mandy	2007-10	76	0

Player
Hancock, Kerri
Hanna, Juju
Harmon, Taffy
Hash, Leslie
Hawkins, Angela
Heasty, Nicole
Heimann, Chelsea
Hendrickson, Christi
Hennessey, Jessica
Hercules, Lynda
Hernandez, Damaris
Hernandez, Mari
Herron, Danielle
Hill, Marri
Hodges, Kelsey
Hoge, Leanne
Holt, Shelly
Hosek, Emily
Housden, Monica
Howell, Jordan
Hulstein, Lindsey
Hurst, Gennifer
Hutyra, Heather
Jackson, Jessica
Jacque, Ingrid
Johnson, Amanda
Johnson, Christy
Johnson, Erin
Jones, Amanda
Joyce, Jamie
Juett, Kendall Kerestine, Jackie
Klemm, Meredith
Koschmann, Jessica Kuwamura, Keri
Kveton, Carrie
Lackey, Julie
Lackore, Lindsey
Lackore, Elliusey Lara, Denise
Lerond, Casey
Lovato, Melanie
Lunsford, Kelli
Magalhaes, Richelle
Mahaffey, Summer
Manning, Lauren
Marak, Andrea
Marin, Marilyn
McDowell, Carly
McNeal, Keri
Melendez, Angela
Mendoza, Carrie
Mengwasser, Madden
Mitchell, Amanda
Mitchell, Natalie
Mora, Patty
Moreau, Jackie
Morgan, Ali
Morris, Brianna
Neary, Marion
Newsom, Haley
Ortiz, Gabi
Osborne, Lynette
Palmacci, Erika
Pantoja, Marissa

2005-08

1997-00

2005-06

2006-09

2011-12

1996-98

2002-03

1998-01

2008-11

2007-09

2005-09

2002-04

2003-05

2000-03

2009-12

2009-10

1999-02

2009-11

2005-08

#### RECORDS all-time app/goals G Years App 1995-96 2003-05 1995-96 1998-99 2007-09 2010-12 2010-12 2000-01 2005-08 2004-07

Player	Years	App	G
Partain, Michelle	2002-03	28	4
Perlman, Kelsey	2008-11	83	20
Peterson, Melanie	2006-07	4	0
Petty, Kelsey	2011	19	1
Pina, Melinda	2001-04	77	51
Pineda, Karla	2012	22	7
Pratz, Michelle	1995-96	37	26
Pryor, Monica Radford, Julie	2003 2005-06	4 43	1 7
Ramsey, Loreli	2003-00	43 21	1
Reich, Monica	1997	9	0
Reyes, Alicia	2010-11	17	1
Richards, Micheele	1995	18	2
Ridenour, Caree	2001-04	68	5
Rieke, Angela	1995-96	32	2
Riley, Haley	2012	7	0
Riley, Megan	2010	1	0
Robb, Tiffany	1996	10	0
Ross, Katelyn	2011-12	35	4
Scarfone, Ellen	2009-11	63	16
Schmidt, Heather	1995-96,98-99	61	3
Shank, Amy	2000	9	0
Shockey, Lauren	2006-09	70	2
Simmons, Marnie	1995-96	28	0
Simpson, Lacey	2010	13	0
Skaggs, Katherine	2006	8	0
Slavonic, Dani	2004-07	90	12
Smetzer, Nikki	1997-00	56	7
Smith, Danielle	2002-03	16	2
Smith, Hayley	2006	4	0
Smith, Jennifer Sparks, Kim	2001-04 1995-98	60 73	0 1
Stallcup, Alyson	2011-12	33	1
Standeven, Emily	2001	5	1
Steele, Kristen	2001	4	0
Stevens, Emily	1997-00	78	2
Stewart, Christie	2007	7	2
Swilley, Rebecca	2005	22	0
Threlkeld, Rene	1998-99	15	0
Turner, Gina	1998-01	74	10
Turpin, Rachel	2008-09	35	1
Uselton, Michelle	1999-02	74	10
Vise, Teresa	1997-00	78	33
Waters, K.D.	2006	22	0
Watson, Dani	2009-10	41	2
Watts, Jill	2005	10	0
Weinkauf, Rebecca	2002	3	0
Weller, Lauren	2004-07	56	1
Welsch, Corinna	1995,97	32	2
Welsch, Kim	1996-97	19	4
Wendling, Katie	2008-09	29	0
Whitfield, Lisa	1995-96	35	18
Wicker, Jacy Williams, Lindson	2007-08	15	0
Williams, Lindsay Winchester, Kelly	2002 1996	15 1	0 0
Wolfe, Jessie	2005-07	1 39	0
Woods, Janaye	2003-07	23	12
Wright, Jillian	2007	23 1	12
Yates, Jamie	2008-05	64	7
Young, Melaine	2004 00	4	0
Young, Michelle	2009-12	84	40
Zetlau, Jessica	2005 12	4	0



# **RECORDS** → team records

			<b>)</b>	Course		SAV	VES
	Single Game		\	Season			
SHO			SH	OTS		Seas	on 2002
	Opponent	Total	Sea		Total	1. 2.	1995
1.	Troy (8/31/97)	56	1.	2012	448	2. 3.	2003
2.	Texas Southern (8/31/12)	53	2.	2000	433	4.	2000
3.	College of the Southwest $(9/11/98)$	46	3.	2006	414	5.	2001
4.	Grambling State (9/26/03)	39 39	4. 5.	2007	413	6.	1996
6.	Grambling State (9/17/06) Arkansas State (10/13/06)	39 37	5. 6.	2005 2003	408 376	7.	1998
0.	Texas Southern (8/20/10)	37	7.	2003	367	8.	2005
8.	Southwestern (10/11/95)	36	8.	2002	358	9.	2012
	College of the Southwest (9/16/95)	36	9.	1998	355	10.	1999
	Lamar (9/7/07)	36	10.	1997	351		
	Grambling (8/28/11)	36		2010	351	SHU	JTOUTS
							Season
GO	ALS		GO	ALS		1.	2004
	Opponent	Total		Season	Total	2	2011
1.	Troy (8/31/97)	22	1.	1997	76	3.	<b>2012</b> 2010
2.	Northwestern State (9/21/96)	14	2.	2000	74		2009
3.	Arkansas State (10/8/00)	11	3.	2003	72		2007
1	Grambling (8/28/11)	11	4.	2002	64		2000
5.	College of the Southwest (9/11/98)	10	5.	2007	59	8.	1999
	Arkansas State (11/5/03)	10	6.	1998	58		1997
7.	Northwestern State (9/14/97)	9	7.	2006	57		2003
0	Grambling State (9/26/03)	9	8. 9.	1995	55		2005
9.	UT-Dallas (10/5/95) Arkansas State (10/13/06)	8 8	9.	1996 2005	53 53		
	Lamar (9/7/07)	8		2005	55		
	Texas Southern (8/20/10)	8	AS	SISTS			
	UALR (10/14/12)	8	110.				
				Season	Total		
ASS	ISTS		1.	1998	60 52		
	Opponent	Total	2. 3.	2007 1996	52 47		
1.	College of the Southwest (9/11/98)	15	5.	1990	47		
2.	Northwestern State (9/21/96)	12		2003	47		
3.	Arkansas State (10/8/00)	9	6.	2000	45		
	Arkansas State (10/13/06)	9	7.	2011	43		
	Grambling (8/28/11)	9	8.	2005	42		
6.	Troy $(8/31/97)$	8 8	9.	2006	41		
	Stephen F. Austin (9/16/98) Colorado College (10/23/98)	8	10.	2002	40		
9.	Arkansas State (11/5/03)	7					
<i>.</i>	Troy (10/7/11)	, 7	PO	INTS			
				Season	Total		
SAV	<b>TES</b>		1.	1997	199		
1	Opponent	Total	2.	2000	193	I	
1.	Texas Tech (9/24/95)	19	3.	2003	191	I	
2.	Middle Tennessee (11/6/02)	17	4.	1998	176	I	
3.	Baylor (9/3/00)	14	5.	2007	170	I	
<b>_</b>	Missouri (9/2/01)	14	6. 7.	2002 2006	168 155		
5.	Pacific (10/9/98)	13	7. 8.	2006 1996	155		
7.	SMU (9/3/06) Kansas (10/20/00)	13 12	o. 9.	2005	133		
/.	Tulsa (10/17/01)	12	10.		144		
1	Notre Dame (9/28/03)	12					
1	Texas Tech (11/10/12)	12	GO	ALS AGAINS	T AVERAGE		
1	······································		Sea				
1			1.	2009	<b>Average</b> 0.70		
1			1. 2.	2009	0.70		
1			3.	1997	0.74		
1				2010	0.78		
1			5.	2012	0.92		
1			6.	2005	0.98		
1			7.	2006	1.11		
1			8.	2001	1.14		
1			9.	1998	1.15		
1			10.	1999	1.16		
1			I			I	
			J				

26

# └→ North Texas Hat Trick Club

Player	Goals	Opponent
1995		
Michelle Pratz	3	Stephen F. Austin (10/15/95)
1996		
Krista Davey	3	McNeese St. (9/8/96)
April Bonilla	5	Northwestern St. (9/21/96)
Michelle Pratz	3	Northwestern St. (9/21/96)
Michelle Pratz	3	Stephen F. Austin (9/22/96)
1997		
Christy Johnson	5	McNeese St. (8/30/97)
Christy Johnson	5	Troy St. (8/31/97)
Krista Davey	3	Troy St. (8/31/97)
Nikki Smetzer	3	Troy St. (8/31/97)
Lynette Osborne	4	Troy St. (8/31/97)
Kim Brunette	3	Troy St. (8/31/97)
April Bonilla	3	Jacksonville St. (9/26/97)
Krista Davey	3	UC Irvine (10/10/97)
1998		
Krista Davey	4	Colorado College (10/23/98)
ŕ		
<b>2000</b> Marylin Marin	3	Houston (9/8/00)
Marilyn Marin	3 4	Middle Tennessee (9/21/00)
Teresa Vise	4 3	Louisiana-Lafayette (9/29/00)
Teresa Vise	4	Arkansas St. (10/8/00)
Marilyn Marin	3	Arkansas St. (10/8/00) Arkansas St. (11/2/00)
	5	Mikalisas St. (11/2/00)
2001		
Marilyn Marin	4	Arkansas-Little Rock (9/30/01)
2002		
Marilyn Marin	4	Duquesne (9/1/01)
Marilyn Marin	3	Texas Woman's (9/8/02)
Marilyn Marin	3	Arkansas-Little Rock (9/29/02)
Marilyn Marin	3	Middle Tennessee (10/13/02)
Melinda Pina	3	Middle Tennessee (10/13/02)
Marilyn Marin	3	South Alabama (10/20/03)
2003		
Melinda Pina	3	Drury (9/19/03)
Melinda Pina	3	Nicholls St. (9/21/03)
Marylin Marin	4	Grambling St. (9/26/03)
Marylin Marin	3	Arkansas St. (11/5/03)
Melissa Chapman	3	Middle Tennessee (11/7/03)
2004		
2004 Melinda Pina	3	Valparaiso (10/3/04)
	5	valparaiso (10/5/04)
2005		
Heather Hutyra	3	Southern Methodist (9/4/05)
Heather Hutyra	3	Grambling St. (9/7/05)
Brittany Cleveland	3	Sam Houston St. (9/11/05)
2006		
Kendall Juett	3	Lousiana-Monroe (9/22/06)
2007		
Brittany Cleveland	4	Lamar (9/7/07)
Kendall Juett	3	Louisiana-Monroe (9/28/07)
	5	2000000 (120107)
2010		
Kelsey Hodges	3	Texas Southern (8/20/10)
Kelsey Hodges	3	vs. Prairie View A&M (8/27/10)
2011		
Michelle Young	3	at Texas Southern (8/26/11)
Nikki Crocco	3	Grambling (8/28/11)
		-

**RECORDS** → program records

# └→ All-Time Career Goals

		Jouro			
PLAYER	CAREER	G	PLAYER	CAREER	G
Marilyn Marin	2000-03	88	Cindy Beahm	1995	3
Melinda Pina	2001-04	51	Heather Schmidt	1998	3
Heather Hutyra	2004-07	51	Adriana Adame	2000-01	3
Christy Johnson	1997-00	45	Jessica Koschmann	2002-03	3
Michelle Young	2009-12	40	Shannon Gorrie	2008-11	3
Kristi Davey	1996-99	38	Leah Cox	2011-Pr.	3
Teresa Vise	1997-00	33	Amy Gaylon	1995	2
Kendall Juett	2006-09	30	Michelle Richards	1995	2
April Bonilla	1996-98	28	Angela Rieke	1995-96	2
Michelle Pratz	1995-96	26	Corinna Welsch	1995-97	2
Brittany Cleveland	2005-08	26	Rita Granado	1996-97	2
Carrie Kveton	1998-01	25	Emily Stevens	1997-00	2
Kelsey Hodges	2010-Pr.	23	Diana Garcia-Velez	1998	2
Kim Brunette	1997-00	20	Lindsay Bibb	1999-02	2
Kelsey Perlman	2008-11	20	Danielle Smith	2002-03	2
Kelli Lunsford	2005-09	19	Taffy Harmon	2003	2
Lisa Whitfield	1995-96	18	Kelly Adkins	2003-04	2
Kristen Campbell	2003-06	18	Andrea Marak	2003-05	2
Ellen Scarfone	2009-11	16	Lauren Weller	2005-07	2
Alyssa Carrier	2001-04	15	Christie Stewart	2007	2
Julie Lackey	2008-11	15	Dani Watson	2009-10	2
Carly McDowell	2009-12	15	Moreau, Jackie	2012-Pr.	2
Dani Slavonic	2004-07	12	Michelle Cudd	1995	1
Janaye Woods	2007	12	Mary Chisenhall	1995	1
Veronica Ayala	2006-08	11	Stefanie Demchuk	1995	1
Nikki Crocco	2009-11	11	Kim Sparks	1995	1
Gina Turner	1998-01	10	Marion Neary	1995	1
Michelle Uselton	1999-2002	10	Jamie Joyce	1995	1
Christi Hendrickson	1995-96	9	Adria Costanzo	1998	1
Lynette Osborn	1997	9	Summer Mahaffey	1998	1
Michelle Brophy	1999-00	9	Nikki Carter	2000	1
Elaine Bacchus	2001-04	8	Keri Kuwamura	2001	1
Haggerty, Amber	2012-Pr.	8	Emily Standeven	2001	1
Fleur Benatar	1995-96	7	Monica Pryor	2003	1
Nikki Smetzer	1997-00	7	Jessie Wolfe	2005-07	1
Jessica Hennessey	2002-03	7	, Amanda Johnson	2005-08	1
Melissa Chapman	2003-06	7	Lauren Shockey	2006-08	1
Jamie Yates	2004-06	7	Danielle Herron	2007-09	1
Pineda, Karla	2012-Pr.	7	Lindsay Lackore	2007-09	1
Natalie Mitchell	2001	6	Rachel Turpin	2008-09	1
Julie Radford	2005-06	6	Hannah Crawford	2008-11	1
Kerri Hancock	1995-96	5	Kara Brooks	2008-12	1
Tiffany Adams	2006	4	Loreli Ramsey	2010	1
Jennifer Blume	1995	4	Alicia Reyes	2010-11	1
Melanie Lovato	1995	4	Jordan Howell	2010 11	1
Michelle Partain	2002-03	4	Kelsey Petty	2010 2011-Pr.	1
Kim Welsch	1995	4	Allison Guderian	2011 Pr.	1
Richelle Magalhaes	2003-04	4	Burgardt, Amanda	2010 I I. 2012-Pr.	1
Krista Georgas	2003-04	4	Grisham, Molly	2012-F1. 2012-Pr.	1
Caree Ridenour	2001-04	4	Hercules, Lynda	2012-F1. 2012-Pr.	1
Misty Cordon	2001-04	4	Hulstein, Lindsey	2012-F1. 2012-Pr.	1
Angela Hawkins	2002-05	4 4	Stallcup, Alyson	2012-Pr. 2011-Pr.	1
Gennifer Hurst	2003-03	4	Stancup, Alyson	2011-11.	1
Katelyn Ross	2003-08	4			
Kateryn 1055	2011-12	-1			

# **RECORDS** → miscellaneous & coaching

# └→ All-Time Records

Overall Record	
Overall Home Record	
Overall Road Record	79-54-11 (587)
Overall Neutral Record	
Overall Big West Conference Record	
Overall Sun Belt Conference Record	
Overall Sun Belt Tournament Record Overall NCAA Tournament Record	
Overall NCAA Tournament Record	
Total Goals Scored	
Total Goals Allowed	

# → Miscellaneous Records

Longest Winning Streak	
Longest Losing Streak	
Most Wins at the Start of a Season	
Most Consecutive Home Wins	
Longest Home Unbeaten Streak	
Most Consecutive Road Wins	
Most Consecutive Home Losses	
Most Consecutive Road Losses	
Most Ties in a Season	
Largest Margin of Victory	
Largest Margin of Defeat	
Most OT Games in a Season	
Last Scoreless Tie	vs. FIU, 1-1 (10-7-12)
Most Consecutive Shutout Wins	
Most Consecutive Shutout Losses	
Most Consecutive Ties	
Most Corner Kicks in a Game	
Most Goals Allowed in a Game	
Most Combined Goals in a Game	
Most Goals Allowed in a Season	
Fewest Goals Allowed in a Season	
Biggest Halftime Lead	
Biggest Halftime Deficit	
Fewest Shots in a Game	1 (vs. Denver, 11-9-02)

└→ Co	oaching Records		
Year	Head Coach	Overall	Conference
1995	John Hedlund	11-6-1	N/A
		<b>BIG WEST CONFERENCE</b>	
1996	John Hedlund	11-8	2-4
1997	John Hedlund	13-6	3-3
1998	John Hedlund	13-4-2	5-2-2
1999	John Hedlund	14-4-1	7-1-1
		SUN BELT CONFERENCE	
2000	John Hedlund	15-5-2	5-1-1
2001	John Hedlund	13-5	7-1
2002	John Hedlund	13-5-1	6-2
2003	John Hedlund	15-6-1	6-1-1
2004	John Hedlund	16-6-1	6-1-1
2005	John Hedlund	16-4-2	8-1
2006	John Hedlund	15-5-2	9-2
2007	John Hedlund	15-8	7-4
2008	John Hedlund	15-4-1	8-2-1
2009	John Hedlund	12-7-2	7-2-2
2010	John Hedlund	12-7-2	7-3-1
2011	John Hedlund	14-4-3	8-1-1
2012	John Hedlund	16-5-2	8-1-1

# → North Texas Soccer Firsts

FIRST GAME September 2, 1995 (3-2 loss at Texas Tech)

FIRST GOAL September 2, 1995 (Lisa Whitfield [Christi Hendrickson assist]) vs. Texas Tech, 21:00)

FIRST OPPONENT GOAL September 2, 1995 (Amy Rutstein, Texas Tech, 58:00)

**FIRST HOME GAME** September 3, 1995 (4-2 win vs. LSU)

FIRST HOME GAME AT MEAN GREEN SOCCER COMPLEX August 31, 2006 (2-1 win in overtime vs. Houston)

FIRST WIN September 3, 1995 (3-2 vs. LSU)

**FIRST SHUTOUT** September 21, 1995 (3-0 vs. Oral Roberts)

FIRST OPPONENT SHUTOUT October 1, 1995 (5-0 vs. Creighton)

**FIRST BIG WEST CONFERENCE GAME** October 6, 1996 (2-0 win vs. Utah St. in Denton)

**FIRST SUN BELT CONFERENCE GAME** September 21, 2000 (7-1 win at Middle Tennesse)

FIRST CONFERENCE CHAMPIONSHIP November 6, 2004 (1-0 win vs. FIU)

FIRST NCAA TOURNAMENT GAME November 12, 2004 (3-0 loss to Texas)

# → North Texas vs. Ranked Teams

Date	Opponent	Result			
10/4/96	#13 BYU	L, 3-4 (ot)			
9/5/97	at #16 SMU	L, 0-1			
9/18/98	at #24 SMU	W, 2-1 (ot)			
9/1/00	vs. #9 SMU	W, 3-2 (ot)			
9/15/00	at #13Texas A&M	L, 3-4			
10/4/02	at #22 Denver	L,1-6			
11/9/02	vs. #13 Denver	L, 0-3			
9/28/03	at #2 Notre Dame	L, 1-8			
10/10/03	#21 Denver	W, 3-2 (2ot)			
9/24/04	#21 SMU	L, 0-3			
10/29/04	at #9 Texas A&M	L, 2-8			
11/12/04	at #12 Texas	L, 0-3			
9/10/06	vs #22 USC	L, 0-2			
9/18/09	at #25 Ohio State	L, 0-2			
10/29/10	at #22 Denver	L, 0-1			
9/9/12	vs. #16 Long Beach State	L, 2-3 (ot)			
9/14/12	at #7 Oklahoma State	L, 2-3			



The North Texas Athletic Hall of Fame was established in 1981 to acknowledge former athletes, coaches and administrators whose accomplishments have brought credit to the University of North Texas and had a special impact on Mean Green athletics.

The current North Texas Athletic Hall of Fame is located in the North Texas Coliseum, also known as the Super Pit, and features plaques that highlight the accomplishments of those inducted. There are also plans in place for a second location in the new North Texas Athletic Department Building that will provide another place for former Mean Green athletes to socialize and come together.

Inductees are honored at the annual Hall of Fame Breakfast the morning of North Texas' homecoming game, and again on the field at the game. The North Texas Athletic Hall of Fame stands for many things, foremost being sportsmanship, character and integrity. Since the Hall of Fame's creation, 154 people have been inducted.

Four women's soccer players have been inducted to the North Texas Athletic Hall of Fame. Krista Davey became the first soccer player to be inducted in 2005, followed by Christy Johnson in 2007 and Marilyn Marin in 2008. Melinda Pina was voted into the Hall of Fame in 2011.

#### └→ Women's Soccer Inductees

#### **KRISTA DAVEY (2005)**

Krista Davey became the first women's soccer played to be inducted in the North Texas Hall of Fame. Davey was one of six former Mean Green student-athletes inducted into the 2005 class. Davey was a four-year letterwinner with the women's soccer team (1996-99), joining the program one year after its inaugural campaign. The three-time First Team All-Big West Conference selection led the Mean Green to a 51-22-3 record during her career and helped build the foundation for a program that has never had a losing season. Davey was named to the Soccer Buzz First Team All-Central Region Team in 1997 and 1998 and still ranks among the top five players in every major statistical category.

#### **CHRISTY JOHNSON (2007)**

Christy Johnson, a four-year letterwinner, was one of the pillars during the early years of North Texas women's soccer. Johnson left North Texas in 2000 as the all-time leader in goals, points, shots, and games started in her four-year career. She was a freshman All-American in 1997 and first-team all-central region player that year. In 1997, Johnson exploded for 22 goals during the season, which ranked sixth nationally. She was a four-time, first-team all-conference player at North Texas and was the first player in school history to be a four-time all-conference selection. She is third all-time at North Texas with 45 career goals and third in points with 112.

#### MARILYN MARIN (2008)

Marilyn Marin ended her fabulous career with every offensive record in school history while leaving her mark on the NCAA. Marin had 214 career points, tied for 10th in NCAA history, 88 goals, eighth in NCAA history, 2.70 points per game, tied for seventh in NCAA history, and 1.11 goals per game, tied for eight in NCAA history. In 2002 Marin turned in the best season in North Texas soccer history. She led the nation in points (67), goals (26), and points per game (3.53). She was the Sun Belt Conference Player of the Year in 2002 and 2003 along with being named the Freshman of the Year in 2000. Marin was a four-time, first-team all-conference selection and a four-time all-central region selection. Marin is the first player in league history to be named to the first-team all-conference four straight years and capture back-to-back Player of the Year honors. In 2000, she was named to the Freshman All-America first-team after pouring in 24 goals, six assists, and 54 points on the season. In 2003, she had her third 20-goal season with 23 goals, 14 assists, and 60 points. She had 11 hat tricks for her career along with 23 games where she scored two goals or more.

#### MELINDA PINA (2011)

Pina was a three-time first-team all-conference selection and a four-time all-tournament pick. She finished her career with 51 goals, which ranks second all-time and 122 career points, which still ranks third all-time. Pina ranks in the top 10 in seven different offensive categories for her career. She scored 21 goals in 2003 which was ranked sixth in the nation. Pina also averaged 2.13 points per game in 2003, which was tied for 15th in the nation that season. She led the team in goals in 2004 and led the Mean Green to the school's first ever Sun Belt Conference Championship and NCAA Tournament berth. Pina had four hat tricks in her four seasons.



# **RECORDS** → year-by-year results

1995 (11-6-1)				
9/2	L	at Texas Tech	2-3	
9/3	W	vs. LSU	4-2	
9/11	W	UT-DALLAS	7-1	
9/16	W	COLLEGE OF THE SW	3-1	
9/17	W	MISSISSIPPI STATE	2-1	
9/21	W	ORAL ROBERTS	3-0	
9/24	Т	TEXAS TECH	3-3	
10/1	L	vs. Creighton !	0-5	
10/5	W	at UT-Dallas	8-0	
10/6	L	NEW MEXICO	0-1	
10/8	L	TULSA	1-3	
10/12	W	at Southwestern	6-1	
10/15	W	STEPHEN F. AUSTIN	4-0	
10/21	L	at SMU	0-4	
10/26	L	at TCU	2-3	
10/28	W	vs. Eastern Illinois	4-1	
10/30	W	at Kansas	2-1	
11/4	W	at Stephen F. Austin	4-1	
! - Post Oa	k Mal	l Classic (College Station, T	exas)	
1996 (1)	1-8, 2	2-4 Big West)		
9/7	W	MCNEESE STATE	7-0	
9/14	W	OKLAHOMA	2-0	
9/21	W	vs. Northwestern State	14-1	
9/22	W	at Stephen F. Austin	6-0	
9/25	L	TCU	2-3 (ot)	
9/27	W	at Oral Roberts	1-0	
9/28	L	vs. Missouri State	0-1	
10/4	L	[13] BYU	3-4 (ot)	
10/6	W	UTAH STATE *	2-0	
10/11	L	at UC Irvine *	0-2	
10/13	L	at Cal State Fullerton *	0-6	
10/18	L	CAL POLY *	0-2	
10/20	W	UC SANTA BARBARA *	1-0	
10/23	W	STEPHEN F. AUSTIN	5-1	
10/25	W	vs. Sacramento State	4-1	
10/27	L	at Pacific *	2-3, OT	
10/31	W	TEXAS TECH	2-0	
11/1	W	UTEP	2-1	
11/3	L	BAYLOR	0-2	
* - Big We	st Con	ference game		

### 1997 (13-6, 3-3 Big West)

		0 ,	
8/30	W	at McNeese State !	6-1
8/31	W	vs. Troy !	22-0
9/5	L	at [16] SMU	0-1
9/7	W	ARKANSAS	5-1
9/12	W	at Oklahoma	1-0
9/14	W	NORTHWESTERN STATE	9-0
9/17	W	UALR	5-0
9/21	W	DRURY COLLEGE	4-0
9/26	W	JACKSONVILLE STATE	7-0
9/28	W	at Stephen F. Austin	2-0
10/3	L	at Weber State	0-1
10/5	W	at Utah State *	3-1
10/10	W	UC IRVINE *	5-1
10/12	L	CS FULLERTON *	0-2
10/17	L	at Cal Poly *	1-2
10/19	W	at UC Santa Barbara* 2-	1 (ot)
10/26	L	PACIFIC *	1-2
11/1	W	vs. Tulsa	2-0
11/2	L	BAYLOR	1-2
!- McNe	ese State W	omen's Invitational (Lake Charles	s, La.)

\* - Big West Conference game

### 1998 (13-4-2, 5-2-2 Big West)

9/1	L	at Texas A&M	1-5		
9/3	W	CENTENARY	3-1		
9/6	W	vs. Oklahoma !	3-1		
9/11	W	COLLEGE OF THE SW	10-0		
9/13	W	OKLAHOMA STATE	3-1		
9/16	W	STEPHEN F. AUSTIN	4-0		
9/18	W	at [24] SMU	2-1 (ot)		
9/25	W	CAL STATE FULLERTON*	2-1 (ot)		
9/27	L	UC IRVINE *	1-2		
10/2	W	at UC Santa Barbara *	2-0		
10/4	Т	at Cal Poly *	1-1 (ot)		
10/9	Т	PACIFIC *	1-1 (ot)		
10/11	L	LONG BEACH STATE *	3-4 (ot)		
10/16	W	at Boise State *	2-1		
10/18	W	at Idaho *	5-0		
10/23	W	vs. Colorado College ^	7-0		
10/25	W	UTAH STATE *	4-2		
10/31	L	vs. Alabama #	1-2		
11/1	W	at LSU	3-0		
! - Plano Labor Day Tournament (Plano, Texas)					
∧ Abilana	Tova				

^- Abilene, Texas

#- Baton Rouge, La.

\* - Big West Conference game

# 1999 (14-4-1, 7-1-1 Big West)

8/27	L	at SMU	0-3
9/3	W	HOUSTON	4-0
9/5	W	BERRY COLLEGE	4-0
9/11	W	at Oklahoma State	4-2
9/17	L	vs. Syracuse	0-3
9/18	L	at Texas Tech	0-3
9/21	W	TEXAS STATE	2-0
9/24	Т	at UC Irvine *	1-1 (ot)
9/26	W	at Cal State Fullerton *	3-2
10/1	L	CAL POLY *	0-2
10/3	W	UC SANTA BARBARA *	1-0 (ot)
<b>10/3</b> 10/8	W W	UC SANTA BARBARA * at Long Beach State *	<b>1-0 (ot)</b> 1-0
			` '
10/8	W	at Long Beach State *	1-0
10/8 10/10	W W	at Long Beach State * at Pacific *	1-0 3-2
10/8 10/10 <b>10/15</b>	W W W	at Long Beach State * at Pacific * IDAHO *	1-0 3-2 <b>3-2</b>
10/8 10/10 <b>10/15</b> <b>10/17</b>	W W W	at Long Beach State * at Pacific * IDAHO * BOISE STATE *	1-0 3-2 3-2 1-0
10/8 10/10 <b>10/15</b> <b>10/17</b> 10/21	W W W W	at Long Beach State * at Pacific * <b>IDAHO *</b> <b>BOISE STATE *</b> at Centenary	1-0 3-2 3-2 1-0 4-0
10/8 10/10 <b>10/15</b> <b>10/17</b> 10/21 10/24	W W W W W	at Long Beach State * at Pacific * <b>IDAHO *</b> <b>BOISE STATE *</b> at Centenary at Utah State*	1-0 3-2 <b>3-2</b> <b>1-0</b> 4-0 3-2

#### 2000 (15-5-2, 5-1-1 Sun Belt)

8/25	W	CENTENARY	3-0			
8/27	W	TEXAS TECH	1-0			
9/1	W	vs. [9] SMU ^	3-2 (ot)			
9/3	L	at Baylor ^	0-1			
9/8	W	at Houston	5-4			
9/10	L	at Texas	1-6			
9/13	W	STEPHEN F. AUSTIN	4-0			
9/15	L	at [13] Texas A&M	3-4			
9/21	W	at Middle Tennessee *	7-1			
9/22	W	at Vanderbilt	3-0			
9/29	W	at Louisiana-Lafayette *	4-0			
10/1	L	at South Alabama *	0-1			
10/4	W	ORAL ROBERTS	3-1			
10/6	W	at Texas State	5-0			
10/8	W	ARKANSAS STATE *	11-0			
10/13	Т	DENVER *	0-0 (ot)			
10/20	Т	KANSAS	2-2 (ot)			
10/22	W	UALR *	6-1			
10/28	W	at FIU *	5-3			
11/2	W	vs. Arkansas State #	6-0			
11/3	W	at South Alabama #	2-1			
11/4	L	vs. FIU#	1-3			
^ - Baylo	^ - Baylor Tournament (Waco, Texas)					
	1.0.	•				

\* - Sun Belt Conference game

# - Sun Belt Tournament game (Mobile, Ala.)

10/29	L	at [9] Texas A&M	2-8	10/27	L at Denver *
10/31	W	FIU*	1-0	11/1	W at Louisiana-Lafayette #
11/3	W	vs. South Alabama#	2-1	11/2	W vs. Middle Tennessee #
11/4	W	vs. Denver#	3-0	11/4	L vs. Denver #
11/6	W	at FIU#	1-0	! - Nebra	ska adidas Invitational (Lincoln, Neb.)
11/12	L	at [12] Texas+	0-3	*-Sun Be	lt Conference game
! - Game p	olayed	in Lake Charles, La.		#-Sun Be	lt Tournament game (Lafayette, La.)
*-Sun Belt	Confe	erence game			
#-Sun Bel	t Touri	nament game (Miami, Fla.)			
+-NCAA	Tourna	ament game (Austin, Texas)			
				l	
•					
		2013 NORTH TEXAS	Socci	FR FACT	AND RECORDS BOOK

Sun Belt Champions 8/31 L at Kansas 2-49/2L at Missouri 0-1 w 9/5 TEXAS STATE 2 - 19/9 w HOUSTON 3-0 9/21 W **DENVER**\* 2-1 9/28 w ARKANSAS STATE \* 7-1 9/30 W UALR \* 7-0 1-2 (ot) 10/6at Oral Roberts L 10/7W vs. Northeastern State 6-1 10/12W at Western Kentucky \* 3-1 10/14W at Middle Tennessee \* 4-3 (ot) 10/17 W at Tulsa 2-1 LOUISIANA-LAFAYETTE \* 2-0 10/19W 10/21 W SOUTH ALABAMA \* 1-0 10/27 L at FIU \* 1-2 10/31 W vs. Arkansas State # 2-0 W 11/1vs. Western Kentucky# 2-1 (2ot) 11/3L vs. Denver # 1 - 2\*- Sun Belt Conference game #-Sun Belt Tournament game (Miami, Fla.) 2002 (14-5-1, 6-2 Sun Belt) NICHOLLS STATE 8/31 w 7-1 DUQUESNE 9/1 W 6-0 9/3 W **STEPHEN F. AUSTIN** 1-0 9/8 W **TEXAS WOMAN'S** 6-1 9/13 L at Houston 1-4 9/18 W at Texas State 4-2 9/22 W TULSA 3-0 9/27 W at Arkansas State\* 2-0 9/29 W at UALR\* 6-3 10/4L at [22] Denver\* 1-6 10/6 at Wyoming L 1 - 310/11 L WESTERN KENTUCKY\* 2-3 10/13 W MIDDLE TENNESSEE\* 6-0 W 10/18at Louisiana-Lafayette\* 3-1 10/20 W at South Alabama\* 4-2 10/23 Т at SMU 1-1 10/27 W FIU\* 4-2 11/6 W vs. Middle Tennessee# 4-1 W 11/7at South Alabama# 2 - 111/9L vs. [13] Denver# 0 - 3

\*-Sun Belt Conference game

#-Sun Belt Tournament game (Mobile, Ala.)

2001 (13-5, 7-1 Sun Belt)

#### 9/3 w TEXAS STATE 2-0 9/7 W RICE 1-0 9/10L at Stephen F. Austin 2-4 **TEXAS TECH** 9/14 W 1-0 DRURY 9/19 W 5-1 9/21 W NICHOLLS STATE 7-0 9/26 W GRAMBLING STATE 9-0 9/28L. at [2] Notre Dame 1 - 810/3 W **ARKANSAS STATE\*** 6-1 10/5 W UALR\* 3-1 10/10 W [21] DENVER\* 3-2 (2ot) 10/17Т at Western Kentucky\* 1-1 (ot) 10/19at Middle Tennessee\* L 3-4 (ot) 10/22L at SMU 1-4 10/24W LOUISIANA-LAFAYETTE\* 3-1 10/26 W SOUTH ALABAMA\* 3-0 at FIU\* W 11/22 - 1W 11/5vs. Arkansas State# 10 - 111/6 W vs. Middle Tennessee# 4-0 11/8 L vs. Denver# 0-1 (ot) ! - Baylor Labor Day Classic (Waco, Texas) \*-Sun Belt Conference game #-Sun Belt Tournament game (Bowling Green, Ky.) 2004 (16-6-1, 6-1-1 Sun Belt) Sun Belt Champions Sun Belt Tournament Champions NCAA Tournament 8/29 w HOUSTON 5-1 9/3 W at Sam Houston State 1-0 9/5 **TEXAS WOMAN'S** w 5-0 9/10 W at Drurv 4-1 at Missouri State 9/12 L 0-1 9/17 w BAYLOR 2 - 19/24 [21] SMU L 0-3 9/26 L at Rice 0-4at UALR\* 9/29 W 2-0at Arkansas State\* 10/1W 1 - 010/3w VALPARAISO 7-1 10/8 W at Northern Colorado 2-0 10/10 L at Denver\* 0-3 w WESTERN KENTUCKY\* 10/154-0 10/17Т MIDDLE TENNESSEE\* 0-0 (2ot) 10/22 W at Louisiana-Lafayette ! \* 2-1 10/24W at South Alabama\* 1 - 010/29 L at [9] Texas A&M 2-8

2003 (15-6-1, 6-1-1 Sun Belt)

vs. Houston !

at Baylor !

W

L

8/29

8/31

CORDS ear-by-year results

2-0

3-4 (ot)

2005 (16-4-2, 8-1 Sun Belt)

Sun Belt Champions



Sun Belt Tournament Champions						
NCAA Tournament						
8/26	L	vs. Eastern Illinois !	0-2			
8/27	L	at UTEP !	1-2			
8/31	W	TEXAS STATE	3-0			
9/4	W	at SMU	3-1			
9/7	W	GRAMBLING	6-0			
9/9	Т	MISSOURI STATE	1-1 (2ot)			
9/11	W	SAM HOUSTON STATE				
9/16	W	RICE	1-0			
9/18	Т	at Houston	2-2 (2ot)			
9/30	W	TROY *	4-0			
10/2	W	SOUTH ALABAMA *	2-1 (ot)			
10/7	W	at Louisiana-Lafayette *	1-0			
10/9	W	at FIU *	1-0			
10/14	W	ARKANSAS STATE *	4-1			
10/16	W	UALR *	6-1			
10/21	W	DENVER *	1-0			
10/28	W	at Western Kentucky *	4-1			
10/30	L	at Middle Tennessee *	0-3			
11/2	W	vs. Louisiana-Lafayette #	3-2			
11/3	W	vs. Western Kentucky #	2-1			
11/5	W	at South Alabama #	2-0			
11/11	L	vs. SMU +	0-3			
*-Sun Belt	Confe	erence game				
#-Sun Bel	t Touri	nament game (Mobile, Ala.)				
+-NCAA	Tourna	ament game (College Station	n, Texas)			
2006 (1)						
2006 (1		, 9-2 Sun Belt)				
8/27	W	at Texas State	2-1			
8/31	W	HOUSTON	2-1 (ot)			
9/3	Т	SMU	0-0 (O2)			
9/8	L	at Nebraska !	2-3			
9/10	L	vs. [22] USC !	0-2			
9/13	W	TEXAS WOMAN'S	6-0			
9/15	W	NORTHWESTERN STA				
9/17	Т	at Grambling	1-1 (O2)			
9/22	W	at ULM *	4-2			
9/24	W	at Louisiana-Lafayette*	2-0			
9/29	W	FIU *	5-1			
10/1	W	FLORIDA ATLANTIC *	4-0			
10/6	W	at Troy *	2-1			
10/8	W	at South Alabama *	1-0			
10/13	W	ARKANSAS STATE *	8-0			
10/15	W	UALR *	4-1			
10/20	W	WESTERN KENTUCKY				
10/22	L	MIDDLE TENNESSEE *	2-3			
10/27	L	at Denver *	0-2			
11/1	W	at Louisiana-Lafayette #	5-1			
11/2	W	vs Middle Tennessee #	3-1			

0-4

# **RECORDS** → year-by-year results

2007 (15	-8, 7	-4 Sun Belt)	
8/31	W	TEXAS WOMAN'S	2-0
9/2	W	UTEP	4-3
9/7	W	vs. Lamar !	8-0
9/9	W	at Northwestern State !	2-1
9/14	W	TEXAS STATE	5-0
9/16	W	GRAMBLING STATE	4-0
9/21	L	at Oklahoma ^	0-1
9/23	L	vs. Long Beach State ^	0-5
9/28	W	ULM *	7-0
9/30	W	LOUISIANA-LAFAYETTE *	4-0
10/5	W	at FIU *	4-2
10/7	W	at Florida Atlantic *	1-0
10/12	W	TROY *	3-0
10/14	W	SOUTH ALABAMA *	2-0
10/19	W	at Arkansas State *	2-1
10/21	L	at UALR *	1-3
10/26	L		(ot)
10/28	Ĺ		(ot)
11/2	L		(ot)
11/2	L	at SMU	1-2
11/7	W	vs. Louisiana-Lafayette #	3-1
11/7	W	vs. Western Kentucky #	3-1
11/10	L	vs. Denver #	0-2
		press Classic (Natchitoches, La.)	
		onal (Norman, Okla)	)
*Sun Belt C			
		U	
# Sun Deit	Tourna	ament game (Mobile, Ala.)	
2008 (15	-4-1.	8-2-1 Sun Belt)	
8/29	w	LOUISIANA TECH	2-1
8/31	W	XAVIER	1-0
9/5	w		(ot)
9/7	L	UTSA J 2	0-1
9/12	w	EAST TENNESSEE STATE	4-1
9/12 9/14	w	LAMAR	2-0
9/19	W	at Baylor	2-0
9/26	W	at Louisiana-Lafayette *	3-1
9/28	L	at ULM *	2-3
10/3	W	FLORIDA ATLANTIC *	3-2
10/5	w	FIU*	1-0
10/5	T	at South Alabama * 3-3 (	
	W		
10/12			(ot)
10/17	W	UALR * ARKANSAS STATE *	1-0 2-0
10/19	W		
10/24	W	MIDDLE TENNESSEE *	2-1
10/26	W	WESTERN KENTUCKY *	4-3
10/31	L	DENVER *	0-3
11/5	W	SOUTH ALBAMA #	2-1
11/6	L	WESTERN KENTUCKY#	1-0
		rence game	
#-Sun Belt	Tourn	ament game (Denton, Texas)	

2009 (12-	-7-2,	7-2-2 Sun Belt)			
8/28	w	SAM HOUSTON STATI	E 1-0		
8/30	W	NEW MEXICO STATE	1-0		
9/4	L	at SMU	0-1		
9/6	w	TEXAS TECH	2-1 (ot)		
9/11	w	BAYLOR	2-1		
9/11 9/12	L	PRAIRIE VIEW A&M	0-1		
9/18	L	at [25] Ohio State	0-2		
9/20	L	at Xavier	0-1		
9/25	W	LOUISIANA-LAFAYET			
9/27	W	ULM *	4-0		
10/2	W	at Florida Atlantic *	2-0		
10/4	Т	at FIU *	2-2 (2ot)		
10/9	W	SOUTH ALABAMA *	3-0		
10/11	W	TROY *	2-0		
10/16	W	at UALR *	2-1		
10/18	W	at Arkansas State *	2-0		
10/23	Т	at Middle Tennessee *	0-0 (2ot)		
10/25	L	at Western Kentucky *	0-0 (201)		
10/23	L	,	0-2		
		at Denver *			
11/4	W	vs. Middle Tennessee #	2-1		
11/5	L	vs. UALR #	0-1		
*-Sun Belt (		U			
#-Sun Belt	Fourna	ament game (Boca Raton,	Fla.)		
2010 (12		7.2.1.C D.(L)			
		7-3-1 Sun Belt)			
8/20	W	TEXAS SOUTHERN	8-0		
8/22	W	MISSOURI STATE	2-1		
8/27	W	vs. Prairie View A&M !	6-0		
8/29	W	vs. Jacksonville State !	2-0		
9/3	L	at Sam Houston State	0-1 (2ot)		
9/5	Т	NEW MEXICO	1-1 (2ot)		
9/10	L	at Texas Tech ^	0-1		
9/12	W	vs. Lamar ^	3-0		
9/12 9/17	L	SMU	2-3 (ot)		
9/24	L	at Western Kentucky *	2-3 (01) 0-1		
		'			
9/26	L	at Middle Tennessee *	1-2 (2ot)		
10/1	W	ULM *	4-0		
10/3	W	LOUISIANA-LAFAYET			
10/8	W	at Troy *	3-1		
10/10	W	at South Alabama *	2-0		
10/15	W	FIU *	2-1		
10/17	W	FLORIDA ATLANTIC	÷ 5-0		
10/21	Т	at UALR *	1-1 (2ot)		
10/24	W	ARKANSAS STATE *	2-0		
10/29	L	at [22] Denver *	0-1		
11/3		at Western Kentucky #	0-3		
*-Sun Belt (		,	0.5		
		ament game (Bowling Gre	on Vy		
		Aggie Classic (Las Cruces,	IN.M.)		
^- Red Raic	ier Cla	assic (Lubbock, Texas)			

		8-1-1 Sun Belt)					
Sun Be	lt Cha	mpions					
8/21	Т	ORAL ROBERTS	2-2 (2ot)				
8/26	W	at Texas Southern	5-0				
8/28	W	GRAMBLING	11-0				
9/2	W	SMU	2-1				
9/4	W	at Houston	1-0				
9/9	W	SAM HOUSTON STATI					
9/11	L	at Baylor	0-2				
9/16	Ĺ	vs UC Riverside !	1-2 (ot)				
9/18	Ĺ	vs Cal State Fullerton !	1-4				
9/23	w	WESTERN KENTUCKY					
9/25	w	MIDDLE TENNESSEE					
9/30	W	at ULM *	1-0				
9/30 10/2	W		4-0				
	W	at Louisiana-Lafayette *					
10/7		TROY *	4-1				
10/14	L	at FIU *	0-1				
10/16	W	at Florida Atlantic *	2-0				
10/20	W	UALR *	2-0				
10/23	Т	at Arkansas State *	1-1 (2ot)				
10/28	W	DENVER *	1-0				
11/2	W	vs Troy #	2-0				
11/3	Т	vs Western Kentucky #	0-0				
		itucky advances on Penaltie	es 4-3				
*-Sun Be	lt Confe	rence game					
#-Sun Be	lt Tourn	ament game (Murfreesbor	o, Tenn.)				
!- Nike C	lassic (A	lbuquerque, N.M.)					
2012 (16-5-2, 8-1-1 Sun Belt)							
Sun Belt Champions							
	Sun Belt Tournament Champions						
NCAA Tournament							
8/17	W	at Oral Roberts	2-1 (2ot)				
8/19	W	at Missouri State	1-0				
8/24	W	at Sam Houston State	1-0 (2ot)				
8/26	w	HOUSTON	W 2-1				
8/31	w	TEXAS SOUTHERN	W 6-0				
9/7	Т	BAYLOR	0-0 (2ot)				
9/9	L	vs. [16] Long Beach State					
	L	e e					
9/14		at [7] Oklahoma State	2-3				
9/16	L	TCU	L 0-1				
9/21	W	at Louisiana-Lafayette*	2-0				
9/23	W	at ULM*	2-1				
9/28	W	SOUTH ALABAMA*	4-0				
9/30	W	TROY*	5-1				
10/5	W	FLORIDA ATLANTIC*	2-1				
10/7	Т	FIU*	1-1 (2ot)				
10/12	W	at Arkansas State*	2-1				
10/14	W	at UALR*	8-2				
10/18	W	MIDDLE TENNESSEE*	3-2				
10/21	L	at Western Kentucky*	0-2				
10/31	W	vs. Florida Atlantic#	1-0				
11/2	W	vs. Western Kentucky#	1-0				
11/4	347	The FILL#	1 0				

 11/2
 W
 vs. Western Kentucky#

 11/4
 W
 vs. FIU#

 11/10
 L
 at Texas Tech+

\*-Sun Belt Conference game

#-Sun Belt Tournament game (Mobile, Ala.)

+-NCAA Tournament game (Lubbock, Texas)

1-0

0-2

## → 2012 Season In Review

#### North Texas 2, at Oral Roberts 1 (2OT)

August 17, 2012 Case Soccer Complex - Attendance: 806 SCORING SUMMARY: ORU 8:04 Lousch, Shelbi (1) (Giles, Parks) NT 20:00 Hodges, Kelsey (1) (Adamé) NT 102:37 Pineda, Karla (1) (Young)

#### North Texas 1, at Missouri State 0

August 19, 2012 Plaster Sports Complex - Attendance: 0 SCORING SUMMARY: NT 82:35 Hodges, Kelsey (2)

#### North Texas 1, at Sam Houston State 0

August 24, 2012 Intramural Field 3 - Attendance: 0 SCORING SUMMARY: NT 107:50 McDowell, Carly (1) (Young)

#### at North Texas 2, Houston 1

August 26, 2012 Mean Green Soccer Complex - Attendance: 370 SCORING SUMMARY: NT 11:27 Hodges, Kelsey (3) HOU 68:28 Martinez, Jasmine (2) (Sackos) NT 81:15 Young, Michelle (1) (McDowell)

#### at North Texas 6, Texas Southern 0

August 31, 2012 Mean Green Soccer Complex - Attendance: 540 SCORING SUMMARY: NT 17:05 Haggerty, Amber (1) (Pineda) NT 27:31 Young, Michelle (2) (Haggerty, Pineda) NT 29:46 Pineda, Karla (2) NT 33:08 Hodges, Kelsey (4) (Penalty Kick) NT 41:23 Grisham, Molly (1) (Guderian) NT 66:09 Haggerty, Amber (2)

#### at North Texas 0, Baylor 0

September 7, 2012 Mean Green Soccer Complex - Attendance: 1,097 SCORING SUMMARY: NONE

#### (16) Long Beach State 3, North Texas 2

September 9, 2012 Ellis Field - Attendance: 503 SCORING SUMMARY: LBSU 11:32 Link, Nadia (2) (Wilson) LBSU 23:30 Link, Nadia (3) (Wilson) NT 35:06 Hodges, Kelsey (5) NT 65:19 Pineda, Karla (3) LBSU 96:06 Link, Nadia (4) (Maes)

### at (7) Oklahoma St. 3, North Texas 2

September 14, 2012 Cowgirl Stadium - Attendance: 622 SCORING SUMMARY: OSU 2:13 Boydstun, Kendra (2) (Rhinehart) OSU 29:08 Mercado, Madison (4) (Stephenson) NT 47:16 Hodges, Kelsey (6) NT 50:19 Haggerty, Amber (3) OSU 87:40 Stephenson, Allie (2)

#### TCU 1, at North Texas 0

September 16, 2012 Mean Green Soccer Complex - Attendance: 913 SCORING SUMMARY: TCU 31:27 Johnson, Kelly (2) (Slyman)

#### North Texas 2, at Louisiana-Lafayette 0

September 21, 2012 UL Soccer Facility - Attendance: 289 SCORING SUMMARY: NT 16:59 McDowell, Carly (2) (Guderian) NT 46:01 McDowell, Carly (3) (Pineda)

#### North Texas 2, at ULM 1

September 23, 2012 ULM Soccer Complex - Attendance: 216 SCORING SUMMARY: NT 19:46 Hodges, Kelsey (7) (Penalty Kick) NT 21:03 Young, Michelle (3) (Pineda) ULM 25:00 Fehr, Karlea (3) (Arsenault, Mitchell)

#### at North Texas 4, South Alabama 0

September 28, 2012 Mean Green Soccer Complex - Attendance: 275 SCORING SUMMARY: NT 51:17 Young, Michelle (4) NT 56:26 Young, Michelle (5) (Pineda) NT 58:52 McDowell, Carly (4) NT 89:21 Ross Katelyn (1)

#### <u>at North Texas 5, Troy 1</u>

September 30, 2012 Mean Green Soccer Complex - Attendance: 225 SCORING SUMMARY: NT 3:27 Pineda, Karla (4) (Hodges) NT 7:50 Young, Michelle (6) TROY 17:55 Williams, Chelsey (1) (Thorngren) NT 33:24 Stallcup, Alyson (1) (Pantoja) NT 48:10 Haggerty, Amber (4) (Pineda) NT 73:57 Moreau, Jackie (1) (Guderian)

#### at North Texas 2, Florida Atlantic 1

October 5, 2012 Mean Green Soccer Complex - Attendance: 305 SCORING SUMMARY: NT 5:03 Cox, Leah (1) (Pantoja) FAU 50:48 Emslie, Claire (8) (Nash) NT 78:42 Pineda, Karla

#### at North Texas 1, FIU 1

October 7, 2012 Mean Green Soccer Complex - Attendance: 224 SCORING SUMMARY: FAU 62:10 Montoya, Scarlett (5) (Leiva) NT 62:34 Pineda, Karla

#### North Texas 2, at Arkansas State 1

October 12, 2012 ASU Soccer Complex - Attendance: 119 SCORING SUMMARY: NT 17:40 Young, Michelle (7) ASU 18:48 Mitchell, Loren (Fink) NT 82:06 Cox, Leah (2)

# **RECORDS** → 2012 Season Results



#### North Texas 8, at UALR 2

October 14, 2012 Coleman Complex - Attendance: 174 SCORING SUMMARY: NT 16:57 Young, Michelle (8) NT 24:22 Moreau, Jackie (2) (Cox) NT 43:40 Hulstein, Lindsey (1) (corner kick) NT 50:55 Young, Michelle (9) (Haggerty) NT 59:35 Cox, Leah (3) (Young) NT 62:36 Haggerty, Amber (5) NT 82:38 Herclues, Lynda UALR 84:59 Queen, Adrianna (1) UALR 86:46 Queen, Adrianna (2) NT 89:15 Burgardt, Amanda (1) (Cox)

#### at North Texas 3, Middle Tennessee 2

October 18, 2012 Mean Green Soccer Complex - Attendance: 1084 SCORING SUMMARY: NT 12:40 Young, Michelle (10)(Pineda) NT 15:09 Haggerty, Amber (6) NT 28:11 Pineda, Karla (2)(Guderian) MT 31:43 Thomas, Regina (?) MT 36:39 Loye, Kate (?)

#### North Texas 0, at Western Kentucky 2

October 21, 2012 WKU Soccer Complex - Attendance: 308 SCORING SUMMARY: WKU 21:25 Stahlke, Ali (3) WKU 41:55 Moats, Lauren (7)

#### North Texas 1, vs Florida Atlantic 0

October 31, 2012 Sun Belt Tournament quarterfinal The Cage - Attendance: 111 SCORING SUMMARY: NT 9:08 McDowell, Carly (5) (Adame)

#### North Texas 1, vs Western Kentucky 0

November 2, 2012 Sun Belt Tournament semifinal The Cage - Attendance: 212 SCORING SUMMARY: NT 21:16 Haggerty, Amber (7) (McDowell)

#### North Texas 1, vs FIU 0

November 4, 2012 Sun Belt Tournament final The Cage - Attendance: 173 SCORING SUMMARY: NT 62:41 Haggerty, Amber (8) (Moreau/Hodges)

#### North Texas 0, at Texas Tech 2

November 10, 2012 NCAA Tournament first round John Walker Stadium - Attendance: 1,738 scoring summary: TTU 50:09 Ward, Dawn (4) (Beckie) TTU 58:02 Ward, Dawn (5) (Devine)



# **RECORDS** → mg soccer complex records

# └→ Mean Green Soccer Complex – Individual Records

Goals scored	3	Kendall Juett	Louisiana-Monroe	9/28/07
	3	Kelsey Hodges	Texas Southern	8/20/10
	3	Nikki Crocco	Grambling	8/28/11
Points	7	Kendall Juett	Louisiana-Monroe	9/28/07
	6	Heather Hutyra	Arkansas State	10/13/06
	6	Kelsey Hodges	Texas Southern	8/20/10
	6	Nikki Crocco	Grambling	8/28/11
Shots on Goal	12	Heather Hutyra	Arkansas State	10/13/06
	11	Heather Hutyra	Northwestern State	9/15/06
	9	Kendall Juett	Grambling State	9/16/07
Saves	13	Kandice Ellis	SMU	9/3/06
	8	Kandice Ellis	Louisiana-Lafayette	9/30/07
	7	Mandy Hall	SMU	9/17/10
	7	Mandy Hall	South Alabama	10/14/07
	7	Kandice Ellis	SMU	9/29/06

## └→ North Texas -Team Records

11	Grambling	8/28/11
8	Arkansas State	10/13/06
	Texas Southern	8/20/10
31	Grambling	8/28/11
25	Arkansas State	10/13/06
37	Arkansas State	10/13/06
9	Grambling	8/28/11
	Arkansas State	10/13/06
13	SMU	9/3/06
14	FIU	10/7/12
	South Alabama	9/28/12
2	Kendall Juett vs. UTEP	9/2/07
	Kelli Lunsford vs. Middle Tennessee	10/22/06
17	SMU	9/3/06
	Baylor	9/7/12
1-0	Grambling	8/28/11
8-0	Arkansas State	10/13/06
8-0	Texas Southern	8/20/10
	8 31 25 37 9 13 14 2 17 1-0 8-0	Texas Southern         31       Grambling         25       Arkansas State         37       Arkansas State         39       Grambling         Arkansas State       Arkansas State         13       SMU         14       FIU         South Alabama       Kendall Juett vs. UTEP         Kelli Lunsford vs. Middle Tennessee         17       SMU         Baylor       1-0         Grambling         8-0       Arkansas State

# → Opponents- Individual

Goals scored	2	Kellie Walker	Western Kentucky	10/26/08
Points	3	Holly Grogan, Kala Morgan	Middle Tennessee	10/18/06
	3	Maria Grados	Oral Roberts	8/21/11
Shots on Goal	6	Sophia Mundy	Houston	8/31/06
Assists	2	Courtney Smith	SMU	9/17/10
Saves	21	Kelly Goodman	Arkansas State	10/13/06

# └→ Opponents Team

Goals scored	3	Five Times (Most Recent: SMU, 9/17/10)	
Shots on goal	27	SMU 9/3/06	
Assists	3	UTEP	9/2/07
		SMU	9/17/10
Saves	21	Arkansas State	10/13/06
Corner Kicks	9	SMU	9/3/06
Fouls	24	Northwestern State	9/15/06

# └→ Attendance

1,283	SMU	9/2/11
1,246	SMU	9/17/10
1,173	Oklahoma	9/5/08
1,097	Baylor	9/7/12
1,084	Middle Tennessee	10/8/12
913	TCU	9/16/12
820	Denver	10/21/05
785	Denver	9/2/07
774	Texas Women's	8/31/07

# └→ Mean Green Soccer Complex Overall Record

57-8-5 (.850) - 70 total games (7 seasons)

### └→ Mean Green Soccer Complex Firsts

MATCH vs. Houston (8/31/06)

SUN BELT MATCH vs. Florida International (9/29/06)

WIN 2-1 OT vs. Houston (8/31/06)

LOSS vs. Middle Tennessee (10/22/06) GOAL Kendall Juett vs. Houston (8/31/06)

**OPP. GOAL** Jordan Godbolt Houston (8/31/06)

**SHUTOUT** vs. SMU (9/3/06)

OPP SHUTOUT SMU (9/3/06)

## └→ Conference Tournament Results

# Sun Belt Conference 2000 (Mobile, Ala.)

2000 (Mobile, Ala.)	
1st Round	
Semifinals Finals	
	10st to F10, 1-3
2001 (Miami, Fla.)	
1st Round	def. Arkansas State, 2-0
Semifinals	lef. Western Kentucky, 2-1 (20t)
Finals	lost to Denver, 1-2
2002 (Mobile, Ala.)	
1st Round	
Semifinals	
Finals	lost to Denver, 0-3
2003 (Bowling Green, Ky.)	
1st Round	def. Arkansas State, 10-1
Semifinals	
Finals	lost to Denver, 0-1 (ot)
2004 (Miami, Fla.)	
1st Round	
Semifinals	
Finals	def. at Florida International, 1-0
2005 (Mobile, Ala.)	
1st Round	def. Louisiana-Lafayette, 3-2
Semifinals	
Finals	def. at South Alabama, 2-0
2006 (Lafayette, La.)	
1st Round	def. at Lousiana-Lafavette, 5-1
Semifinals	def. Middle Tennessee, 3-1
Finals	lost to Denver, 4-0
2007 (Mobile, Ala.)	
1st Round	def. Louisiana-Lafavette, 3-1
Semifinals	
Finals	lost to Denver, 2-0
2008 (Denton, Texas)	
1st Round	def. South Alabama, 2-1
Semifinals	
2009 (Boca Raton, Fla.)	
1st Round	def Middle Tennessee 2-1
Semifinals	
Ochimitato	
2010 (Bowling Green, Ky.)	last at Mastern Vantaslas 2.0
1st Round	lost at Western Kentucky, 3-0
1st Round	
1st Round 2011 (Murfreesboro, Tenn.) 1st Round	def. Troy, 2-0
1st Round 2011 (Murfreesboro, Tenn.) 1st Round	
1st Round <b>2011 (Murfreesboro, Tenn.)</b> 1st Rounddr Semifinalsdr <i>Western Kentucky advances on</i>	
1st Round 2011 (Murfreesboro, Tenn.) 1st Rounddr Semifinalsdr Western Kentucky advances on 2012 (Mobile, Ala.)	def. Troy, 2-0 ew Western Kentucky, 0-0 (20t) penalty kicks 4-3
1st Round 2011 (Murfreesboro, Tenn.) 1st Rounddr Western Kentucky advances on 2012 (Mobile, Ala.) 1st Round.	def. Troy, 2-0 ew Western Kentucky, 0-0 (20t) <i>penalty kicks 4-3</i> 
1st Round 2011 (Murfreesboro, Tenn.) 1st Rounddr Semifinalsdr Western Kentucky advances on 2012 (Mobile, Ala.)	def. Troy, 2-0 ew Western Kentucky, 0-0 (2ot) <i>penalty kicks 4-3</i> def. Florida Atlantic, 1-0 def. Western Kentucky, 1-0

#### ╘ Α

Adrina Adame '00, '01 Tori Adame '11, '12 Tiffany Adams '06 Kelly Adkins '03, '04 Ashleigh Allison '02 Veronica Ayala '06, '07, '08

#### ⊢ B

Elaine Bacchus '01, '02, '03, '04 Stephanie Baetz '96 Cindy Beahm '95 Robin Bellingham '02 Fleur Benatar '96, '97 Lindsay Bibb '99, '00, '01, '02 Jennifer Blume '95 April Bonilla '96, '97, '98 Katy Booth '07, '08 Mary Brannon '07 Kim Brimberry '01 Kara Brooks '08, '10, '11, '12 Michelle Brophy '99, '00 Heather Brown '95 Kim Brunette '97, '98, '99, '00 Briana Buchanan '03, '04, '05 Paige Bucklew '12 Amanda Burgardt '12

## ⊢ C

Adriana Caballero '99 Marlen Caballero '99 JoDee Campbell '96 Kristen Campbell '03, '04, '05, '06 Alyssa Carrier '01, '02, '03, '04 Angela Carter '00, '01, '02, '03 Nikki Carter '00 Amy Chandler '97, '98 Melissa Chapman '03, '04, '05, '06 Mary Chisenhall '95, '96 Brittany Cleveland '05, '06, '07, '08 Leslie Cooley '01, '02, '03 Misty Cordon '02, '03, '04, '05 Adria Costanzo '98, '99 Leah Cox '11, '12 Hannah Crawford '08, '09, '10, '11 Nikki Crocco '09, '10, '11 Jennifer Crow '96 Sarah Csillagi '97 Michelle Cudd '95

### Ь D

Krista Davey '96, '97, '98, '99 Lindsay Deal '99 Stephanie Demchuk '95 Haley Dockray '11 Natalie Donnert '02

#### ⊢ E

Kandice Ellis '04, '05, '06, '07 Stephanie Eckert '07

#### ⊢G

Diana Garcia-Valez '98 Erin Gardipee '98 Amy Gaylon '95 Krista Georgas '01, '02, '03, '04 Shannon Gorrie '08, '09, '10, '11 Tess Graham '12 Rita Granado '96, '97, '99 Molly Grisham '12 Allison Guderian '10, '11, '12 Danielle Guilliod '09

#### ⊢ H

Amber Haggerty '12 Amanda Hall '07, '08, '09, '10 Kerri Hancock '95, '96 Jou Jou Hanna '99 Taffy Harmon '03 Leslie Hash '95 Angela Hawkins '03, '04, '05 Nicole Heasty '95 Chelsea Heimann '09 Cristi Hendrickson '95, '96 Jessica Hennessey '02 Lynda Hercules '12 Mari Hernandez '98, '99 Danielle Herron '07, '08 Mari Hill '98 Kelsey Hodges '10, '11, '12 Leanne Hoge '03 Shelly Holt '10, '11, '12 Emily Hosek '03 Monica Housden '00, '01 Iordan Howell '10 Lindsey Hulstein '12 Gennifer Hurst '05, '06, '07, '08 Heather Hutyra '04, '05, 06, '07 ⊢ I

Ingrid Jacques '99 Amanda Johnson '05, '06, '07, '08 Amanda Jones '05, '06 Christy Johnson '97, '98, '99, '00 Erin Johnson '02 Jamie Joyce '95 Kendall Juett '06, '07, '08, '09  $\mapsto$  K

# Jackie Kerestine, '11, '12

Meredith Klemm '96, '97, '98 Jessica Kloschmann '02, '03 Keri Kuwamura '01 Carrie Kveton '98, 99, '00, '01

## ⊢ L

Julie Lackey '08, '09, '10, '11 Lindsay Lackore '07, '08, '09 Casey Lerond '08 Melanie Lovato '95 Kelli Lunsford '05, '06, '08, '09 ⊢ M

#### Richelle Magalhaes '02, '03, '04 Summer Mahaffey '98 Andrea Marak '03, '04, '05 Marilyn Marin '00, '01, '02, '03 Carly McDowell '09, '10, '11, '12 Carrie Mendoza '10 Madden Mengwasser '12 Amanda Mitchell '05, '06, '07, '08 Natalie Mitchell '01 Erin Montgomery '08 Patty Mora '98 Jackie Moreau '12 Brianna Morris '99, '00, '01, '02 $\rightarrow$ N

Marion Neary '95 Haley Newsom '09, '10, '11  $\rightarrow 0$ 

Gabi Ortiz '12 Lynette Osborne '97 ь р

Marissa Pantoja '12

# RECORDS letterwinners

Michelle Partain '02, '03 Kelsey Perlman '08, '09, '10, '11 Melanie Peterson '06, '07 Kelsey Petty '11 Karla Pineda '12 Melinda Pina '01, '02, '03, '04 Michelle Pratz '95, '96

#### $\rightarrow R$

Julie Radford '05, '06 Loreli Ramsey '10 Monica Reich '97 Alicia Reyes '10, '11 Michelle Richards '95 Caree Ridenour '01, '02, '03, '04 Angela Rieke '95, '96 Haley Riley '12 Tiffany Robb '96 Katelyn Ross '12  $\rightarrow$  S

Ellen Scarfone '09, '10, '11 Heather Schmidt '95, '96, '97, '98 Lauren Shockey '06, '07, '08, '09 Sarah Simpson '10 Marnie Simmons '95, '96 Katherine Skaggs '06 Dani Slavonic '04, '05, '06, '07 Nikki Smetzer '97, '98, '99, '00 Danielle Smith '02, '03 Hayley Smith '06 Jennifer Smith '01, '02, '03, '04 Amy Smyser '95, '96, '97 Kim Sparks '95, '96, '97, '98 Alyson Stallcup '11, '12 Emily Standeven '01 Emily Stevens '97, '98, '99, '00 ⊢ T

Chantel Terrell '98 Rene Threlkeld '98, '99 Gina Turner '98, '99, '00, '01 Rachel Turpin '08, '09

### $\rightarrow$ U

Michelle Uselton '99, '00, '01, '02  $\rightarrow$  V

Teresa Vise '97, '98, '99, '00  $\mapsto \mathbf{W}$ 

K.D. Waters '06 Dani Watson '09, '10 Rebecca Weinkauf '02 Lauren Weller '04, '05, '06, '07 Corinna Welsch '95, '97 Kim Welsch '96 Katie Wendling '08, '09 Lisa Whitfield '95, '96 Jacy Wicker '07, '08 Lindsay Williams '02 Kelly Winchester '96 Jessie Wolfe '05, '06, '07 Janaye Woods '07 Jillian Wright '08 **L** Y

Jamie Yates '04, '05, '06 Michelle Young '09, '10, '11, '12  $\rightarrow$  Z

Jessica Zetlau '01

#### RECORDS **All-Conference Selections** Sun Belt Conference 2000 Kim Brunette, First Team Christy Johnson, First Team Marilyn Marin, First Team Teresa Vise, First Team Emily Stevens, Second Team Gina Turner, Second Team 2001 Carrie Kveton, First Team Marilyn Marin, First Team Gina Turner, First Team Monica Housden, Second Team Michelle Uselton, Second Team 2002 Marilyn Marin, First Team Melinda Pina, First Team 2003 Marilyn Marin, First Team Melinda Pina, First Team Angela Carter, Second Team Krista Georgas, Second Team 2004 Melinda Pina, First Team Heather Hutyra, First Team Caree Ridenour, First Team Krista Georgas, Second Team 2005 Kandice Ellis, First Team Angela Hawkins, First Team Heather Hutyra, First Team Kelli Lunsford, First Team 2006 Heather Hutyra, First Team Kendall Juett, First Team Gennifer Hurst, Second Team Kandice Ellis, Second Team 2007 Kendall Juett, First Team Dani Slavonic, First Team Janaye Woods, First Team 2008 Veronica Ayala, Second Team Kendall Juett, First Team Kelli Lunsford, First Team Kelsey Perlman, First Team 2009 Kendall Juett, First Team

## Big West Conference

2010

2011

2012

1996	April Bonilla, Second Team
	Lisa Whitfield, Second Team
1997	Amy Chandler, First Team
	Krista Davey, First Team
	Christy Johnson, First Team
	Meredith Klemm, Honorable Mention
1998	Krista Davey, First Team
	Christy Johnson, First Team
	Gina Turner, Second Team
1999	Krista Davey, First Team
	Christy Johnson, First Team
	Adriana Costanzo, Second Team
	Gina Turner, Second Team
	Teresa Vise, Honorable Mention

Kelli Lunsford, First Team

Ellen Scarfone, First Team

Kelsey Hodges, First Team

Ellen Scarfone, First Team

Michelle Young, First Team

Michelle Young, First Team

Karla Pineda, First Team

Kelsey Hodges, First Team

Carly McDowell, Second Team

Michelle Young, Second Team

#### Player of the Year 2002 Marilyn Marin, Sun Belt 2003 Marilyn Marin, Sun Belt 2005 Heather Hutyra, Sun Belt Freshman of the Year Marilyn Marin, Sun Belt 2000 Heather Hutyra, Sun Belt 2004 2005 Kelli Lunsford, Sun Belt 2007 Janaye Woods, Sun Belt Coach of the Year John Hedlund, Sun Belt 2004 2005 John Hedlund, Sun Belt 2011 John Hedlund, Sun Belt Player of the Week (Since 2008) 9/9/08 Kelli Lunsford (2g, 0a), Sun Belt Kendall Juett (1g, 0a), Sun Belt 9/8/09 8/24/10 Julie Lackey (3g, 1a), Sun Belt Michelle Young (3g, 2a), Sun Belt 10/19/10 9/6/11 Nikki Crocco (2g, 0a), Sun Belt 9/27/11 Michelle Young (3g 0a), Sun Belt Kelsey Hodges (Defensive POW), Sun Belt 8/21/12 Jackie Kerestine (Defensive POW), Sun Belt 8/28/12 10/9/12 Karla Pineda (2g, 0a), Sun Belt ╘ **Greater Denton Sports Commission** North Texas Coach of the Year John Hedlund, Sun Belt 2004 John Hedlund, Sun Belt 2005 → NSCAA All-Region 1997 Christy Johnson, First Team Krista Davey, Second Team 1998 Christy Johnson, Third Team 1999 Gina Turner, Second Team Christy Johnson, Third Team 2000 Marilyn Marin, First Team 2001 Marilyn Marin, Third Team

**Conference Award Winners** 

#### 2002 Marilyn Marin, Second Team 2003 Marilyn Marin, Second Team Caree Ridenour, Third Team 2004 Heather Hutyra, Second Team 2005 2006 Heather Hutvra, Third Team 2008 Kelli Lunsford, Third Team Ellen Scarfone, Second Team (South) 2010 2012 Kelsey Hodges, Second Team Michelle Young, Second Team

# → Soccer Buzz

All-Freshman Team			
2005	Kelli Lunsford		
2006	Kendall Juett		
2007	Janaye Woods		
2008	Kelsey Perlman		

## Freshman All-America

1997	Christy Johnson, Third Team
1998	Gina Turner, Honorable Mention
2000	Marilyn Marin, First Team

# └→ All-Conference Tournament Team

2000	Christy Johnson
	Teresa Vise
	Marilyn Marin

2001	Angela Carter
	Marilyn Marin
	Melinda Pina
2002	Lindsay Bibb
	Jessica Hennessey
	Melinda Pina
2003	Marilyn Marin
	Melinda Pina
	Caree Ridenour
2004	Briana Buchanan
	Alyssa Carrier (MOP)
	Melinda Pina
	Dani Slavonic
2005	Heather Hutyra (MOP)
	Kelli Lunsford
	Angela Hawkins
	Kandice Ellis
	Julie Radford
2006	Brittany Cleveland
	Kendall Juett
	Dani Slavonic
2007	Heather Hutyra
	Kendall Juett
	Dani Slavonic
2008	Kelli Lunsford
	Veronica Ayala
2009	Ellen Scarfone
2011	Jackie Kerestine
2012	Jackie Kerestine (MOP)
	Amber Haggerty
	Kelsey Hodges
	Karla Pineda
	Michelle Young

# └→ North Texas Team Honors

## **Final Regional Rankings**

1996	ARV (Central, SoccerBuzz.com)
1997	10th (Central, SoccerBuzz.com)
1998	7th (Central, SoccerBuzz.com)
1999	6th (Central, SoccerBuzz.com)
2000	6th (Central, SoccerBuzz.com)
2001	ARV (Central, SoccerBuzz.com)
2005	14th (Central, SoccerBuzz.com)
2006	t-15th (Central, SoccerBuzz.com)
2008	15th (Central, SoccerBuzz.com)
2012	8th (South, NSCAA Regional Poll

## Sun Belt Regular Season Championship

- 2001 2004
- 2004 2005
- 2003
  - 2012

# → Professional Players

#### Only Professional First Division Leagues Listed Krista (Davey) Bobo

New York Power (WUSA) 2001 Washington Freedom (WUSA) 2002-03 Atlanta Silverbacks (W-League) 2006 Sky Blue FC (WPS) 2009

## Carrie Kveton

Charlotte Lady Eagles (W-League) 2004 Atlanta Silverbacks (W-League) 2005 Bristol Rovers WFC (England) 2004-06 Ottawa Fury (W-League) 2006 Sønderjyske (Denmark) 2007-11

#### ╘ Sun Belt Academic Honors Commissioner's List (3.5-4.0 GPA) Briana Buchanan 2005-06 Lauren Weller Jamie Yates 2006-07 Melissa Chapman Gennifer Hurst Dani Slavonic Jamie Yates Katie Booth 2007-08 Amanda Hall Danielle Herron Gennifer Hurst Dani Slavonic Lauren Weller Janaye Wood 2008-09 Katie Booth Amanda Hall Jessica Jackson Amanda Johnson Julie Lackey Amanda Mitchell Kelsey Perlman Katie Wendling 2009-10 Kara Brooks Hannah Crawford Shannon Gorrie Amanda Hall Chelsea Heimann Julie Lackey Lindsey Lackore Carly McDowell Kelsev Perlman Rachel Turpin Katie Wendling 2010-11 Kara Brooks Shannon Gorrie Amanda Hall Jordan Howell Julie Lackey Lauren Manning Haley Newsom Kelsey Perlman Loreli Ramsey Allison Guderian 2011-12 Haley Newsom Kelsey Perlman Katelyn Ross 2012-13 Miki Funamoto Tess Graham Molly Grisham Allison Guderian Lynda Hercules Madden Mengwasser Haley Riley Katelyn Ross Alyson Stallcup

#### Academic Honor Roll (3.0-3.49 GPA)

- 2005-06 Melissa Chapman Misty Cordon Gennifer Hurst Andrea Marak Dani Slavonic Jessie Wolfe
- 2006-07 Amanda Mitchell Lauren Weller Jessie Wolfe

2007-08	Veronica Ayala Amanda Johnson Kendall Juett Lindsey Lackore Kelli Lunsford Amanda Mitchell
2008-09	Kara Brooks Gennifer Hurst Kendall Juett Lindsey Lackore Kelli Lunsford Rachel Turpin Jacy Wicker Jillian Wright
2009-10	Danielle Herron Kendall Juett Kelli Lunsford Haley Newsom Erika Palmacci Jillian Wright
2010-11	Hannah Crawford Nicole Crocco Alison Guderian Kelsey Hodges Shelly Holt Carly McDowell Alicia Reyes Megan Riley Sarah Simpson
2011-12	Kara Brooks Leah Cox Shannon Gorrie Kelsey Hodges Shelly Holt Julie Lackey Kelsey Petty Alica Reyes Alyson Stallcup
2012-13	Kara Brooks Paige Bucklew Kesley Hodges Shelly Holt Lindsey Hulstein Carly McDowell Gabi Ortiz Karla Pineda
⊶ Noi Acaden	rth Texas nic Honors
President 2005	<b>I's List (4.0 GPA)</b> Lauren Weller Jamie Yates
2007	Gennifer Hurst Lauren Weller Janaye Woods Jamie Yates
2008	Katie Booth Amanda Hall Gennifer Hurst Kelsey Perlman Dani Slavonic Katie Wendling
2009	Amanda Hall Julie Lackey Kelsey Perlman Katie Wendling

10	Kara Brooks				
	Amanda Hall				
	Lauren Manning				

20

R	ECORDS
L,	academic awards



	Carly McDowell Haley Newsom	Athletic	Director's Honor Roll (3.0-3.49 GPA)
	Kelsey Perlman Rachel Turpin	2005	Melissa Chapman Misty Cordon
2011	Kara Brooks Kelsey Perlman		Angela Hawkins Andrea Marak Julie Radford
2012	Tess Graham Lynda Hercules		Jesse Wolfe
Doop's Li	Madden Mengwasser	2006	Misty Cordon
Dean's Li 2005	<b>ist (3.5-3.99 GPA)</b> Elaine Bacchus Caree Brown Briana Buchanan		Gennifer Hurst Heather Hutyra Kellis Lunsford Andrea Marak
	Krista Georgas Gennifer Hurst Heather Hutyra Jessica Koschmann Richelle Magalhaes Dani Slavonic Jennifer Smith	2007	Amanda Mitchell Jesse Wolfe Veronica Ayala Kristen Campbell Brittany Cleveland Courtney Dinwiddie Kandice Ellis
2006	Melissa Chapman Katherine Skaggs Dani Slavonic Lauren Weller Jamie Yates		Amanda Johnson Kendall Juett Lindsey Lackore Julie Radford Jacy Wicker Jesse Wolfe
2007	Katie Booth Melissa Chapman Amanda Hall Danielle Herron Amanda Mitchell Dani Slavonic	2008	Kara Brooks Stephanie Eckert Julie Lackore Lindsey Lackore Amanda Mitchell Lauren Shockey
2008	Veronica Ayala Shannon Gorrie Danielle Herron Jessica Jackson Amanda Johnson Kendall Juett	2009	Christie Stewart Rachel Turpin Lauren Weller Jacy Wicker Jillian Wright Brittany Cleveland
2009	Kelli Lunsford Katie Booth Kara Brooks Hannah Crawford Shannon Gorrie Danielle Herron Gennifer Hurst Amanda Johnson		Chelsea Heimann Kendall Juett Kelli Lunsford Allyne Morgan Carly McDowell Haley Newsom Erika Palmacci
	Amanda Johnson Lindsey Lackore Amanda Mitchell Rachel Turpin	2010	Hannah Crawford Nicole Crocco Allison Guderian Kelsey Hodges
2010	Shannon Gorrie Chelsea Heimann Shelly Holt Jordan Howell Julie Lackey Loreli Ramsey		Kendall Juett Megan Riley Ellen Scarfone Dani Watson Michelle Young
2011	Sarah Simpson Shannon Gorrie Julie Lackey Haley Newsom Katelyn Ross	2011	Leah Cox Hannah Crawford Nicole Crocco Allison Guderian Kelsey Hodges Shelly Holt
2012	Paige Bucklew Molly Grisham Allison Guderian	2012	Kelsey Petty Alyson Stallcup Tori Adame
	Lindsey Hulstein Haley Riley Katelyn Ross Alyson Stallcup	2012	Leah Cox Kesley Hodges Shelly Holt Jackie Kerestine Gabi Ortiz

Kelsey Petty

Karla Pineda

# **RECORDS** → memorable moments

#### → Program Starts With Lubbock Loss

September 2, 1995 - Texas Tech 3, North Texas 2

LUBBOCK, Texas- North Texas began its women's soccer history at Texas Tech, but relinquished 1-0 and 2-1 leads before falling 3-2 to the Lady Raiders.

Lisa Whitfield scored the first goal in program history in the 23rd minute, scoring from the lower-right part of the box, giving North Texas its first ever lead over its Southwest Conference foe.

Angela Reike scored in the 76th minute from the top of the 18-yard box to give North Texas a 2-1 edge, but could not hold onto the lead. The Red Raiders equalized in the 80th minute and scored the game-winner in the 87th.

#### └→ North Texas Finds Troy In A Catch-22

#### August 31, 1997 - North Texas 22, Troy 0

LAKE CHARLES, La.- North Texas found itself completely outclassing Troy, and walked away with the biggest win in program history, a 22-0 thumping of the Trojans.

By the 20th minute, Christy Johnson had a hat trick and was well on her way to her five-goal total, and the Mean Green were up 5-0. Johnson had scored five the previous day against McNeese State, giving her a remarkable 10 goals in two days. Both of her five-goal games are tied for the North Texas single-game record.

In all, four North Texas players scored hat tricks; Krista Davey, the future WUSA player who had three assists as well, Lynette Osbourne, who scored four goals, Nikki Smetzer, who had two assists, and Johnson.

North Texas outshot Troy 57-0. The Mean Green were up 9-0 by the 28th minute and 13-0 by halftime. Official scoresheets in 1997, before computer scoring was standard, had spaces for only nine goals in a game, therefore the official box score for the game spans three pages.

#### └→ Orange Burnt on Halloween

October 31, 1999 - North Texas 2, Texas 1 (OT)

DENTON, Texas- North Texas brought in heavily favored, and regional giant Texas to Denton for the penultimate game of the 1999 season.

The Mean Green got the first breakthrough in the 16th mintue when Carrie Kveton put a strike in to give North Texas a lead it would hold for almost forty minutes. The Longhorns tied the game in the 55th minute, which helped send the match to extra time at 1-1.

With 19 seconds left in the first overtime, Michelle Brophy scored on an assist from Adriana Caballero and sending the Mean Green into a delirous dogpile as 2-1 victors.

#### Kveton's PK Topples No. 9 SMU

38

September 1, 2000 - North Texas 3, #9 SMU 2 (OT)

WACO, Texas- After fighting for 62 minutes, North Texas found itself down 2-0 to SMU in the 65th minute in a neutral site match in Waco, and set the stage for a Mean Green upset and comeback.

Teresa Vise scored for the Mean Green just a minute after falling down 2-0 on a 66th minute goal with an assist from Marylin Marin. With a scant 1:46 remaining in regulation, and the Mean Green down a goal, North Texas got its break. SMU keeper Becca Leif was sent off, and Carrie Kveton sent home the ensuing penalty to send the match into overtime.

North Texas was able to take advantage of the 11-on-10 just 5:48 into overtime, as Kveton was sent to the spot again. She converted for her second goal of the game, and North Texas' only victory over an opponent ranked in the top 10.

#### Double Overtime Upset Over No. 21 Denver

October 10, 2003 - North Texas 3, #21 Denver 2 (2OT)

DENTON, Texas- Just 24 seconds away from a draw, Kristen Campbell knocked in a loose ball in front of the net and gave the Mean Green the golden goal they needed to defeat Denver 3-2 in double overtime.

North Texas, looking for its first victory over a ranked team since 2000, opened up a 2-0 lead over the Pioneers by the 56th minute. Richelle Magahlaes scored in the 15th minute, and Melinda Pina doubled the lead in the 56th. However, the lead was fleeting, and Denver equalized with two more goals by the 62nd minute.

As the second overtime was ending, NT's Marilyn Marin dribbled into the left corner before centering the ball towards the Denver net. Campbell somehow got control of the loose ball just a couple of yards from the goal line and was able to kick it into the net.

Marin had assists on all three goals for the Mean Green.

#### └→ North Texas Wins Sun Belt Tourney

November 6, 2004 - North Texas 1, FIU 0

MIAMI, Fla.- Alyssa Carrier headed in a free kick from Andrea Marak with only eight seconds remaining in the Sun Belt Championship game to give North Texas a 1-0 win at FIU, with the specter of extra time or penalties looming in front of a road crowd.

The win gave North Texas its first Sun Belt Tournament Championship and first bid to the NCAA Tournament.

#### → Mean Green Repeat As Champs

November 5, 2005 - North Texas 2, South Alabama 0

MOBILE, Ala.- Again playing in hostile territory, the Mean Green won its second straight Sun Belt Championship and returned to the NCAA Tournament with a 2-0 win at South Alabama.

North Texas got its first goal in the 43rd minute, as Tournament Most Outstanding Player Heather Hutyra scored her 20th goal of the season.

The Mean Green anchored back, and allowed just one shot in the second half, holding on to the slim lead. Julie Radford ended the tension by scoring her first goal of the season in the 75th minute, giving North Texas a two-goal lead which it would not relinquish.

#### └→ Mean Green Soccer Complex Opens

August 31, 2006 - North Texas 2, Houston 1 (OT)

DENTON, Texas- North Texas opened up Mean Green Soccer Complex with some late heroics, defeating Houston 2-1 in overtime to christen the new field.

Kristen Campbell took a feed from Kelli Lunsford 91 seconds into overtime and fired a laser past Houston keeper Shelby Scott to win the first game in the new complex. The victory also extended the home unbeaten streak to 15 games -- a streak that eventually reached 23 games.

Houston started the scoring in the 37th minute, but North Texas got an equalizer from Kendall Juett in the 68th minute.

#### └→ North Texas downs Oklahoma

September 5, 2008 - North Texas 3, Oklahoma 2 (OT)

DENTON, Texas- Kelli Lunsford, who missed most of 2007 due to injury, scored the game-tying and winning goals in a 3-2 overtime victory. She tied the game 2-2 in the 83rd minute, when she blasted a kick from about 35 yards out that sailed over the outstretched arms of Oklahoma goalkeeper Lisa Jett.

In overtime, the Sooners tried to clear the ball but it went right to Lunsford, who took a shot from over 20-yards out and nailed it for the game winner.

North Texas scored the first goal of the contest, before Oklahoma came roaring back, scoring two goals within a 10-minute span at the end of the first half.

#### └→ Crocco's Game-winning Goal Downs SMU

#### September 2, 2011 - North Texas 2, SMU 1

DENTON, Texas- Nikki Crocco scored the game-winning goal in the 86th minute to give North Texas a 2-1 win over SMU. The victory over SMU was the program's first since 2005.

Crocco started the scoring in the 53rd minute with a header off a free kick taken by Kelsey Hodges from beyond midfield. North Texas' celebrations were short-lived, as its backline could not cope with an SMU cross and knocked it into their own net to tie the score.

With extra time looming, Nikki Crocco stole the ball from SMU keeper Courtney Webb with 3:07 remaining and knocked the ball into the open net which sent the record crowd of 1,287 into a frenzy, and gave the Mean Green the victory.

#### → Hodges' Goal, Block, Gives North Texas Regular Season Title

#### October 28, 2011 - North Texas 1, Denver 0

DENTON, Texas- Kelsey Hodges scored on a free kick from beyond midfield to give North Texas a 1-0 win over Denver, and clinch the 2011 Sun Belt regular season title. Hodges scored in the fifth minute -- her seventh goal of the season -- on a free kick from beyond midfield. Hodges has now scored in two straight games despite playing as the defensive anchor.

With the Mean Green hanging on to a 1-0 lead in the 63rd minute, Hodges made what was possibly the play of the game by blocking a Nichollette DiGiacamo shot with her face. Hodges left the game for a short time before returning to finish the contest and help North Texas win the Sun Belt title.

#### └→ Freshman Haggerty Punches NT's Third NCAA Tourney Ticket

#### November 4, 2012 - North Texas 1, FIU 0

MOBILE, Ala. - Freshman Amber Haggerty punched NT's ticket to another NCAA Tournament when her 63rd minute goal downed FIU in the Sun Belt Tournament final. The game was the final to be played by North Texas in the Sun Belt Conference, a league it has been a member of for 13 years.

The victory also marked the 250th win in the program's history and the coaching career of head coach John Hedlund.

North Texas would go on to face Texas Tech in its third trip to the NCAA Tournament since 2004.

# **RECORDS** → memorable moments





# MEAN GREEN SOCCER - CHAMPIONSHIP TRADITION

→ Since the program's birth in 1995, the Mean
 Green has never had a losing season. North Texas'
 18-year combined record stands at 250-99-23 - a .703
 winning percentage.

→ John Hedlund has been at the helm of the Mean Green soccer program since its inception. Only Anson Dorrance (North Carolina, 31 years) and John Daly (William & Mary, 26 years) have active streaks of more winning seasons at one school nationwide.

→ John Hedlund ranks 18th among active Division I coaches nationwide with a .703 win percentage, and his 250 wins rank 24th.

→ The ultimate goal of the program, North Texas has advnaced to the NCAA Tournament three times - 2004, 2005 and 2012. Only five Division I schools in the state of Texas (of 20) have more NCAA Tournament appearances. In CUSA, only Charlotte and Colorado College have more tourney bids.

→ North Texas won its second straight and fifth overall regular season Sun Belt title in 2012.

→ In 13 years in the Sun Belt, North Texas advanced to at least the semifinals of the league tournament 12 times, and made nine finals appearances. NT won three SBC Tournament championships.

→ Since the Mean Green Soccer Complex opened in 2006, North Texas is a gaudy 57-8-5 (85.0 percent) at home.

→ In all, John Hedlund has led North Texas to eight conference championships, including five regular season titles, and three trips to the NCAA Tournament (2004, 2005, 2012).

→ With the win in the 2012 Sun Belt Tournament final, John Hedlund became just the 25th coach in NCAA Division I history to reach the 250 win plataeu.

→ John Hedlund has produced 61 all-conference players since 1999, including three Sun Belt Player of the Year awards and four Sun Belt Freshmen of the Year. He has won three Sun Belt Coach of the Year awards, the latest in 2011.

 → Junior Jackie Kerestine is the latest great North Texas goalkeeper. If you take every Division I goalkeeper in the country that played at least 1,000 minutes in each of the last two years, Kerestine ranks 18th with a 0.82 goals against average over that span.
 If you isolate just the Division I players in her class (Fr. in 2011 & So. in 2012), only three of those players have a better career goals against average: Katelyn Rowland, UCLA (0.59), Eva Badana, Drexel (0.73) and Rachel Boaz, San Diego St. (0.74).

40

➡ North Texas boasts three players who have been named freshman All-Americans. - Christy Johnson (Third Team, 1997), Gina Turner (HM, 1998), Marilyn Marin (First Team, 2000).

→ The 2012 squad (16-5-2) finished just behind the 2005 team (16-4-2) for the best record in the program's 18-year history.

→ Mean Green players have accounted for 16 All-Central Region team selections.

➡ North Texas has eight 15-win seasons in school history, including a stretch of six straight from 2003-2008.

→ NT has had three conference players of the year, four freshmen of the year, and John Hedlund is a three-time league coach of the year.

Conference\_Players\_of\_the\_Year 2002 Sun Belt POY - Marilyn Marin 2003 Sun Belt POY - Marilyn Marin 2005 Sun Belt POY - Heather Hutyra

→ Heather Hutyra became the youngest player in the Sun Belt Conference to earn Player of the Year honors as a sophomore in 2005.

→ North Texas has been awarded conference freshman of the year honors four times. Janaye Woods won in 2007, Kelli Lunsford received the award in 2005, Heather Hutyra was named freshman of the year in 2004, and Marilyn Marin received the honor in 2000.

→ The 2007 team had the best start in school history with a 13-2 mark through 15 games, and had two separate six-game winning streaks - a first in school history.

→ In 2007, North Texas advanced to its eighth straight SBC Tournament final. At the time, NT was the only school in league history to play in the championship game each year.

→ The 2004 squad set a school record with 16 wins and its first-ever appearance in the NCAA Tournament after capturing the program's first Sun Belt Conference Tournament Championship.

→ The 2003 squad tied a then school record with 15 wins and went a perfect 11-0 at home. The undefeated season at home was the first since 2001 and the third in the program's history. → Marilyn Marin became the first North Texas player to win back-to-back Player of the Year honors in the Sun Belt Conference. She was also named to the first-team all-conference squad for a fourth straight year.

→ In 2002, North Texas was second in the nation in goals per game and forward Marilyn Marin, who led the nation in goals, points, and points per game, was named the Sun Belt Conference Player of the Year.

 In 2001, the Mean Green captured its first Sun Belt Conference regular-season championship in just the second year of the league sponsoring women's soccer. North Texas went a perfect 5-0 at home against Sun Belt opponents en route to a unblemished 7-0 home record for the season.

→ Kendall Juett (2006-09) became the second player in school history to be named first-team allconference all four years, joining two-time Sun Belt Player of the Year Marilyn Marin.

# 2013 North Texas Soccer Schedule

Fri.	Aug. 23	at Texas Southern	Houston, Texas	7:00 PM
Sun.	Aug. 25	Houston Baptist	Denton, Texas	1:00 PM
Fri.	Aug. 30	at Wake Forest	Winston Salem, North Carolina	1:00 PM
Sun.	Sept. 1	vs. Virginia Tech	Winston Salem, North Carolina	1:00 PM
Fri.	Sept. 6	Sam Houston	Denton, Texas	7:00 PM
Sun.	Sept. 8	at TCU	Fort Worth, Texas	12:00 PM
Fri.	Sept.13	McNeese State	Denton, Texas	7:00 PM
Sun.	Sept. 15	at Oklahoma	Norman, Oklahoma	1:00 PM
Fri.	Sept. 20	at Baylor	Waco, Texas	7:00 PM
Sun.	Sept. 22	Oklahoma State	Denton, Texas	1:00 PM
Fri.	Sept. 27	Southern Miss*	Denton, Texas	7:00 PM
Sun.	Sept. 29	Louisiana Tech*	Denton, Texas	1:00 PM
Fri.	Oct. 4	at Rice*	Houston, Texas	7:00 PM
Sun.	Oct. 6	at Colorado College*	Colorado Springs, Colorado	1:00 PM
Fri.	Oct. 11	at UTSA*	Denton, Texas	7:00 PM
Sun.	Oct. 13	at Charlotte*	Denton, Texas	1:00 PM
Fri.	Oct. 18	at Tulsa*	Tulsa, Oklahoma	7:00 PM
Fri.	Oct. 25	at Middle Tennessee*	Murfreesboro, Tennessee	7:00 PM
Sun.	Oct. 27	at UAB*	Birmingham, Alabama	1:00 PM
Thurs.	Oct. 31	UTEP*	Denton, Texas	1:00 PM
Nov.	6-10 Confere	ence USA Tournament	at Houston, Texas	

All Times Central Complex All Home Games Played at the Mean Green Soccer