



2015-16 UAB WOMEN'S BASKETBALL

CONTACT: KYLIEMURPHY | (C): (732) 513-3087 | (W): (205) 936-2576 | E-MAIL: KNMURPHY@UAB.EDU

OPENING TIP

Date: January 23, 2016
Tipoff: 2 p.m. CT
Location: Denton, Texas
Arena: The Super Pit
Series: UNT leads 3-1
Last meeting: 2/12/15, W, H, 74-40
TV: n/a
Talent: n/a
Radio: n/a
Talent: n/a

GAME 18



**UAB
BLAZERS**
(10-7, 3-3 C-USA)



**NORTH TEXAS
MEAN GREEN**
(7-9, 2-4 C-USA)



Coach: Randy Norton
Record at UAB: 45-35 (3)
Career Record: same
SID: Kylie Murphy

Stat Leaders:
Points: Black, 13.6
Rebounds: Winborne, 9.5
Assists: Black, 2.6
Blocks: Winborne, 1.6
Steals: Dufelmeier, 1.1

Coach: Jalie Mitchell
Record at school: 7-9 (1)
Career Record: same
SID: T.C. Green

Stat Leaders:
Points:
Rebounds:
Assists:
Blocks:
Steals:

TIP OFF

» UAB (9-7, 2-3) is coming off a 2-0 weekend that saw the Blazers extend their regular season home winning streak to 14, which began last January when UAB defeated Southern Miss 62-49.

» UAB defeated conference foes Old Dominion and Charlotte, 58-55 and 75-57, respectively in its latest outings. In the pair of games last week, freshman guard Deanna Kuzmanic paced the Blazers, pouring in 18.5 points per contest in that span. Senior forward Brittany Winborne earned her eighth career double-double against Charlotte, on her way to averaging 14.5 points and 9.0 boards in the victories.

» Senior guard Chelsea Black, who was honored for becoming UAB's 27th 1,000-point scorer, averaged 11.0 points per game over last week and is the Blazers' leading scorer this season. Kuzmanic has been hot from the floor, especially in conference play. She is averaging 2.6 treys per game, the third-most by any freshman in the nation. Against Old Dominion and Charlotte, she shot 7-of-13 from beyond the arc. Meanwhile, Winborne is shooting 57.7 percent (60-of-104) from the floor this season, a Conference USA-high.

» The Blazers will look for the trio of Kuzmanic, Black and Winborne on the road. In its contests away from Bartow Arena, Kuzmanic and Black lead UAB with 11.7 and 11.0 points, respectively. Winborne dominates the glass, securing 10.4 rebounds a night.

» Meanwhile, Rice (3-13, 2-3) is looking to bounce back after a tough road weekend, dropping back-to-back contests at Western Kentucky and Marshall. Prior to the road trip, the Owls defended their home court in two-straight overtime games, including their 100-97 win in triple overtime over North Texas. In the game prior, Rice edged UTSA, 49-48, at Tudor Fieldhouse.

» Rice had a rough start to the season, as it began 0-7 with losses at powerhouses Kentucky, Texas, Harvard, Baylor, Houston, Stephen F. Austin, and others. Shani Rainey, who tallies 11.3 points per game, leads the Owls. Maya Hawkins is also a threat on offense, chipping in 10.7 points per contest. On the glass, Rainey secures 6.1 boards a night.

» The Blazers hold a 6-5 advantage over the Owls in program history. In its latest meeting, UAB defeated Rice 75-59 at Bartow Arena. The Blazers have secured three wins out of their last five meetings with the Owls.

2015-16 SCHEDULE

OCTOBER		
31	+Mississippi College	W, 75-36
NOVEMBER		
5	+Miles	W, 76-44
13	at Auburn	L, 71-85
15	at Belmont	L, 62-63
20	South Carolina State	W, 71-38
22	at Florida State	L, 44-84
26	! vs. High Point	W, 56-46
27	! vs. NC State	L, 56-67
DECEMBER		
3	Arkansas-Pine Bluff	W, 82-32
5	Mississippi Valley State	W, 80-33
13	at South Alabama	W, 53-39
18	Troy	W, 89-67
21	Samford	W, 61-41
JANUARY		
3	*at Middle Tennessee	L, 40-68
7	*at UTSA	L, 52-54
10	*at UTEP (FoxSports)	L, 54-62
14	*Old Dominion	W, 58-55
16	*Charlotte	W, 75-57
21	*at Rice	W, 64-55
23	*at North Texas	2 p.m.
28	*WKU	7 p.m.
30	*Marshall	2 p.m.
FEBRUARY		
4	*at FIU	6 p.m.
6	*at Florida Atlantic	4 p.m.
11	*Southern Miss	7 p.m.
13	*Louisiana Tech	2 p.m.
21	*Middle Tennessee	12 p.m.
25	*at Marshall	10:30 a.m.
27	*at WKU	2 p.m.
MARCH		
3	*FIU	7 p.m.
5	*Florida Atlantic	2 p.m.
8	\$ Conference USA Tourn.	TBA

All times are Central | Home games are **bold**
 + Indicates exhibition | * Conference USA
 Game 1! Cancun Challenge | \$ Conference
 USA Tournament in Birmingham, Ala.

PROBABLE STARTERS * BASED ON PREVIOUS GAME

UAB	Ht.	Yr	Hometown	PPG	RPG	Notes
G • 14 • T'erra Lewis	5-6	So.	Montgomery, Ala.	4.1	1.4	first career start vs ODU
F • 15 • Brittany Winborne	6-0	Sr.	Baltimore, Md.	9.4	9.5	career-high 21 pts vs. Charlotte
G • 20 • Deanna Kuzmanic	5-9	Fr.	Wheeling, Ill.	13.2	3.3	2nd among NCAA freshman in 3/game
G • 21 • Chelsea Black	5-6	Sr.	Bessemer, Ala.	13.6	1.8	5-of-9 3FG at Rice
F • 23 • Kayla Anderson	6-1	Sr.	Hoover, Ala.	3.1	2.6	All-Time UAB Blocks leader

KEY RESERVES

UAB	Ht.	Yr.	Hometown	PPG	RPG	Notes
G • 4 • Bianca Dufelmeier	5-6	R-Sr.	Canberra, Australia	5.0	3.8	Started first 14 games
F • 12 • Keonna Farmer	6-0	R-So.	Birmingham, Ala.	8.3	5.6	Auburn transfer, sat out 2014-15
G/F • 24 • Kara Rawls	6-1	Sr.	Hoover, Ala.	2.7	2.9	6 pts, 4 rebs vs. Charlotte
F • 41 • Dyman Webb	6-1	Sr.	Flint, Mich.	2.3	2.7	Did not play at Rice

BLAZER BITES

- UAB is in its 38th season of basketball. The Blazers are led by third year head coach Randy Norton. The Blazers own a 580-530 (.532) overall record. UAB has been a member of Conference USA for 21 years, beginning in 1995-96, and currently has a post a 147-175 mark in league play.
- UAB returns three starters from last season's squad which posted a top-four finish in C-USA. The Blazers return senior Chelsea Black, who leads the squad with 13.5 points per game, Kayla Anderson, who broke UAB's all-time blocks record this season, as well as Janeka Williams, a junior guard.
- The squad also returns seven letterwinners: guards Bianca Dufelmeier, Whitney Singleton, T'erra Lewis, and Maya Garland, and forwards, Brittany Winborne and Dyman Webb.
- Joining the team this season are Keonna Farmer, a transfer from Auburn, Deanna Kuzmanic, the team's No. 2 leading scorer, Kara Rawls and Bailee Wolfe.
- Freshman guard Deanna Kuzmanic ranks second amongst all NCAA freshmen, averaging 2.7 treys per contest. She ranks 11th in 3-point field goal percentage, shooting 39 percent (46-of-118) from long range.
- Senior forward Brittany Winborne ranks fourth in Conference USA in field goal percentage and second in the league in rebounds per contest. She is shooting 56.6 percent (64-of-113) from the floor, and is reeling in a team-high 9.5 boards per game; The Maryland native notched her eighth career double-double against Charlotte.
- The Blazers are in the midst of a 14 home win streak at Bartow, dating back to January 17, 2015, when the Blazers took down Southern Miss for the first time in program history. In games since then, the Blazers have out-scored their opponents by 27.6 points per contest. UAB is averaging 73.7 points per game, while holding its foes to 46.1.



.com



@UABathletics
@UAB_WBB



@UABathletics
@UAB_WBBALL



UAB Athletics

2015-16 UAB WOMEN'S BASKETBALL



Left to Right: Top row: Lauren McGraw, Khorina Newman, Dy'man Webb, Brittany Winborne, Bailee Wolfe, Kayla Anderson, Kara Rawls, Keonna Farmer, Bianca Dufelmeier. Bottom Row: Deanna Kuzmanic, Janeka Williams, Maya Garland, Chelsee Black, Whytney Singleton, T'erra Lewis

► QUICK FACTS

THE BASICS

Location: Birmingham, Ala.
 Founded: 1969
 Conference: Conference USA
 Affiliation: NCAA Division I
 Enrollment: 18,698
 Colors: Forest Green & Old Gold
 Nickname: Blazers

COURT FACTS: Bartow Arena

Opened: December 3, 1988
 Capacity: 8,500
 Largest Crowd: 5,588 vs. Marshall, 2/20/09

► MEDIA INFORMATION

CREDENTIALS

All requests for working media, radio, television or photo credentials should be made in writing by sports editors or sports directors of accredited media outlets to women's basketball contact Kylie Murphy. All requests should be made as early as possible and should be limited to working media only. Requests made within 24 hours of the game may not be considered. All credential requests should be sent via e-mail to Kylie Murphy, UAB women's basketball contact, at knmurphy@uab.edu. Credentials can be picked up prior to game day in the media relations offices, and will be available for day-of-game pickup at the will call window at the main entrance to Bartow Arena.

POST-GAME INTERVIEWS

UAB is committed to a policy of equal access for both male and female reporters and photographers, therefore, the UAB locker room is closed to the media. Interviews with head coach Randy Norton and players will be conducted following the NCAA-mandated 10-minute cooling-off period. Media are asked to submit a list of player interview requests to Kylie Murphy prior to the under-four media timeout in the second half.

SOCIAL MEDIA

In addition to following the most up-to-date information on UAB's Official Athletics Sites, UABSports.com, you can get additional coverage during the UAB Blazers' women's basketball season through various social media. Follow along on Twitter at @UAB_WBB and @UABAthletics. Follow on Instagram at @UABAthletics and @UAB_WBBALL. UAB Athletics and UAB women's hoops can also be found on Facebook by searching 'UAB Athletics' and 'UAB Women's Basketball'.

ROSTER

#	Name	Pos.	Ht.	Yr.-Exp.	Hometown (Previous School)
2	Whytney Singleton	G	5-6	So.-1L	Mobile, Ala./Blount HS
4	Bianca Dufelmeier	G	5-6	R-Sr.-	Canberra, Australia/Kirkwood CC
11	Janeka Williams	G	5-6	Jr.	Memphis, Tenn./Memphis East
12	Keonna Farmer	F	6-0	R-So.	Birmingham, Ala./Auburn
14	T'erra Lewis	G	5-6	So.	Montgomery, Ala./ Robert E. Lee HS
15	Brittany Winborne	F	6-0	Sr.	Baltimore, Md./Catholic HS
20	Deanna Kuzmanic	G	5-9	Fr.	Wheeling, Ind./Wheeling HS
21	Chelsee Black	G	5-6	Sr.	Bessemer, Ala./Bessemer City HS
22	Maya Garland	G	5-6	So.	River Forest, Ill./Fenwick HS
23	Kayla Anderson	F	6-1	Sr.	Hoover, Ala./Hoover HS
24	Kara Rawls	G/F	6-0	R-Jr.	Hoover, Ala./Lawson State CC
40	Bailee Wolfe	F	6-3	Fr.	Lakeland, Fla./Bartow HS
41	Dy'man Webb	F	6-1	Sr.	Flint, Mich./Flint Hamady HS

STAFF

Head Coach

Randy Norton (3)

Associate Head Coach

Taren Martin (3)

Recruiting Coordinator/Assistant Coach

Ashleen Bracey (3)

Assistant Coach

Emily Hanley (2)

Director of Operations

Amanda Schreck

Graduate Assistant

Victoria White (1)

Athletic Trainer

Maria White (2)

Strength and Conditioning Coach

Joe Gurley (1)

Manager

Kayla Bryant (3)

PRONUNCIATION GUIDE

Bianca Dufelmeier // doo-fell-meyer

Janeka Williams // Ja-knee-kaWilliams

T'erra Lewis // TEE-era Lewis

Deanna Kuzmanic // Dee-ANNA Kooz-MAN-ic

Kara Rawls // CAR-uh Rawls

Dy'man Webb // DIE-man Webb

► STAFF



RANDY NORTON

Head Coach • Iowa, 1986

- Enters his third season as UAB's head basketball coach. Norton, a 30-year coaching veteran, was named the sixth head coach in UAB history on April 22, 2013 after serving as the associate head coach at the University of Missouri.
- UAB saw one of its best seasons in recent years during the 2014-15 campaign. The Blazers finished 18-13, marking the fifth consecutive winning season for the program. UAB finished with an 11-7 record in Conference USA play, which was the best since the 2006-07 season and just the second time since 1993-94 the Blazers have won 11 or more conference games.
- After being picked to finish eight in the C-USA preseason poll, UAB finished tied for fourth as the team closed out the season 11-5 in the last 16 games.
- Norton has coached at multiple levels throughout his career, including 13 seasons in NCAA Division I. With stops at Missouri and Illinois State, his teams have garnered two NCAA Tournament appearances, four WNIT berths, three Missouri Valley Conference Championships and two MVC tournament titles
- In three years at Missouri -- two as the lead assistant and one as the associate head coach -- Norton helped revive the Tigers' women's basketball program with a WNIT bid in 2013 -- the school's first postseason berth in six years.
- Norton played both basketball and baseball for the Hawkeyes.

ON THE BENCH



TAREN MARTIN

Associate Head Coach • Illinois State, 2004

- Martin, a former player under Norton, coach Norton after three years as the head coach at Eureka College (DIII) from 2010-13. During her time in Eureka, Ill., Martin turned the Red Devils into one of the top programs in the St. Louis Intercollegiate Athletic Conference.
- Martin guided Eureka to 21 wins in 2011-12, marking just the fourth time in program history that the Red Devils have posted 20-plus victories. She garnered SLIAC Coach of the Year honors, while mentoring 2012 SLIAC Player of the Year Katy Eeten. In addition to her coaching duties, Martin was



ASHLEEN BRACEY

Assistant Coach/Recruiting Coord. • Illinois State, 2010

- Played for Norton at Illinois State and comes to the Blazers from Ball State, where she was the assistant coach on a team that went 18-15 overall and made it to the WNIT Final 16 in 2012-13. Previous to her stop in Muncie, Ind., Bracey was a graduate assistant at Missouri during the 2011-12 season and was an assistant coach for Eureka College in 2011.
- Played professional basketball in Athens, Greece in 2010.



EMILY HANLEY

Assistant Coach • Illinois State, 2011

- Joined Norton's staff in 2014 after serving as the JV girls head coach and varsity assistant coach for two years at Bloomington High School.
- During her time with Bloomington, the team had an overall record of 34-14. Last season, she helped lead them to a 21-3 finish to improve from a 13-11 record in 2012-13.
- Hanley played for Norton from 2008-11, after transferring from Eastern Michigan after one season. She was a three-time letterwinner with ISU and was named team captain as a senior. Hanley earned WNIT All-Tournament Team honors in 2011 and was also named to the Missouri Valley All-Conference First Team that year.



AMANDA SCHREK

Director of Operations • Eureka College, 2014

-



VICTORIA WHITE

Graduate Assistant • Eureka College, 2014

-



UAB QUICK FACTS

General information

Location..... Birmingham, Ala.
 Founded.....1969
 Enrollment.....18,698
 Chancellor.....Dr. Ray Watts
 Athletics Director.....Mark Ingram
 Affiliation.....NCAA Division I
 Conference.....Conference USA
 Nickname.....Blazers
 Colors.....Forest Green and Old Gold
 Arena (capacity).....Bartow Arena (8,500)

Basketball History

First Season.....1978-79
 All-Time Record.....577-528 (.522)
 NCAA Tournament Appearances.....2
 Last NCAA Appearance.....2000
Sweet 16
 WNIT Appearances.....5
 Last WNIT Appearance.....2013
First round
 Regular Season Conference Titles.....11
 WBI Appearances.....1
 Last.....2011, Champions

Coaching Staff

Head Coach (Seasons).....Randy Norton (3)
 Alma Mater.....Iowa, 1986
 Record at UAB (Career).....45-35 (same)
 Associate Head Coach (Season).....Taren Martin (3)
 Alma Mater.....Illinois State, 2004
 Assistant Coach (Season).....Ashleen Bracey (3)
 Alma Mater.....Illinois State, 2010
 Assistant Coach (Season).....Emily Hanley (2)
 Alma Mater.....Illinois State, 2011
 Director of Operations (Season).....Amanda Schreck (1)
 Graduate Assistant (Season).....Victoria White (1)

2014-15 Review

Overall Record.....18-13
 Conference Record (Finish).....11-7 (T-4th)
 Conference USA Tournament.....Quarterfinals
 Postseason.....n/a

2015-16 Preview

Starters Returning/Lost.....3/2
 Letter winners Returning/Lost.....10/2
 Newcomers.....4

Media Relations

Office Phone.....(205) 936-2576
 Cell Phone.....(732) 513-3087
 E-mail.....knmurphy@uab.edu
 Website.....UABSports.com

BARTOW ARENA



■ Bartow Arena is in its 28th season as the home court for the women's basketball, men's basketball and volleyball teams.

■ Bartow Arena has afforded the Blazers a solid home court advantage, as UAB posts a 249-139 (.637) record in the building.

■ The arena was dedicated on December 3, 1988. The first win for the Blazers came on December 6, 1988, against Southern University, 66-64. The facility was renamed Bartow Arena on January 25, 1997.

■ Bartow is a spacious 18,000-square foot floor space with lower level seats retracted, enough room for three full courts (basketball or volleyball).

■ With a maximum capacity of 9,000, Bartow Arena has 6,500 permanent seats, and 2,000 retractable.

■ Over the years, improvements have been made, such as a state-of-the-art video boards, administrative towers annex, a new locker room for football, a new paint scheme for both the permanent and portable floors, and major renovations to the Green and Gold room.

■ Bartow Arena was the site of the 1991 Sun Belt Women's Tournament and the 1996 Conference USA Women's Championship. The Conference USA Tournament will return to Birmingham this year, as UAB will host the Conference USA Tournament at Bartow.

TRACKING OPPONENTS

Team	Result	Record
at Auburn	L, 71-85	12-6
at Belmont	L, 62-63	11-7
South Carolina State	W, 71-38	7-9
at Florida State	L, 44-84	14-4
vs. High Point	W, 56-46	5-11
vs. NC State	L, 56-67	13-6
Arkansas-Pine Bluff	W, 82-32	4-12
Mississippi Valley State	W, 80-33	3-12
at South Alabama	W, 53-39	6-9
Troy	W, 89-67	10-5
Samford	W, 61-41	10-8
* at Middle Tennessee	L, 40-68	9-7
* at UTSA	L, 54-52	5-10
* at UTEP	L, 62-54	14-1
*Old Dominion	W, 58-55	7-10
* Charlotte	W, 75-57	9-7
* at Rice	W, 64-55	3-14

Most practices are open to the media. Times subject to change.

WEEKLY PLANNER

WEDNESDAY	THURSDAY	FRIDAY	SATURDAY	SUNDAY
January 20	January 21	January 22	January 23	January 24
Practice 10am-Noon, Bartow	Shootaround 12:30 Tudor Fieldhouse at Rice 7 p.m.	Practice 10-12:30 Tudor Fieldhouse Travel to Denton	Shootaround 8 am The Super Put at North Texas 2 p.m.	OFF
Interviews by request	Interview post-game	Interviews by request	Interview post-game	No interviews



▶ BLAZERS vs. MEAN GREEN



CATEGORY

Overall Record	10-7	7-9
Conf Record	3-3	2-4
Streak	3W	2L
Scoring	62.8	61.5
Scoring Defense	55.6	64.2
Scoring Margin	+7.2	-2.7
Field Goal Pct	.424	.420
Field Goal Pct Defense	.375	.395
3-Pt FG per Game	6.2	4.8
3-Pt Field Goal Pct	.344	.347
3-Pt Field Goal Pct Defense	.286	.303
Free Throw Pct	.632	.688
Rebounds per game	40.0	37.0
Opp. Rebounds per game	32.9	33.8
Rebounding Margin	+7.1	+3.3
Assists	230	194
Assists per game	13.5	12.1
Turnovers	274	332
Turnovers per game	16.1	20.8
Opp. Turnovers per game	13.4	17.1
Turnover margin	-2.7	-3.7
Assist/Turnover Ratio	0.8	0.6
Steals	98	91
Steals per game	5.8	5.7
Blocks	67	23
Blocks per game	3.9	1.4

PREVIEWING NORTH TEXAS

GENERAL INFORMATION

Location: Denton, Texas
Conference: Conference USA

COACHING INFORMATION

Head Coach: Jalie Mitchell
School Record: 7-9 (1)
Career Record: same

REVIEW

2014-15 Record: 5-24
Conference Record/Finish: 4-14, (13)
Postseason - n/a

PREVIEW

Lettermen Returning/lost: 7/5
Starters Returning/Lost: 3/2
Newcomers: 8
Series Record: North Texas leads 3-1, UAB won latest meeting

CONTACT INFORMATION

SID Contact: T.C. Greene
E-mail: Thomas.Greene@UNT.edu
Website: MeanGreenSports.com

SCOUTING THE MEAN GREEN:

- The Mean Green is led by a quarter of players that averages double figures. Kelsey Criner leads the squad with 12.4 points per game, while Candice Adams (11.7), Terra Ellison (10.4) and Achell Tac (10.1) all add double-digit points.
- North Texas returned home this weekend swing, after three-straight road contests. The Mean Green fell to C-USA preseason favorite Middle Tennessee on Thursday, 76-52.

LAST TIME OUT FOR UAB vs. RICE

January 21, 2016

**UAB's Fiery First Half Staves off Rice Comeback
Blazers earn C-USA road win**

HOUSTON, Texas – First-half magic enabled the UAB women's basketball team to earn a 64-55 road win at Rice on Thursday night. The Blazers' top-scoring duo of senior guard Chelsea Black and freshman guard Deanna Kuzmanic led UAB in the attack pouring in 17 points apiece.

Kuzmanic and Black combined for a 9-of-17 (53 percent) showing from long range, pushing the Blazers past the Owls. Kuzmanic, who earned her third-straight game with 17 or more points, ranks third in the nation in triples per game (2.6) and it showed, as she went 4-of-8 from long range. Black became UAB's 20th all-time leading scorer as she totals 1,181 points in her career.

UAB (10-7, 3-3) spurred out to an early lead, thanks to a 15-2 run to close out the first quarter, enabling it to take a 21-11 lead. The Blazers extended their lead as they went on a 9-2 run to open the second quarter and more than doubled the Owls' total, owning a 30-13 lead. UAB was on fire as it was 12-of-22 from the field, including 5-of-7 from beyond the arc, with just 4:16 remaining in the second quarter.

However, Rice hit some key buckets as it closed out the first half on an 11-2 run, but the Blazers held a distinctive advantage, leading 32-21.

The third quarter put pressure on UAB as Rice cut into the Blazer lead, in part to a 19-9 Owl-run, to give UAB a one point lead, 41-40, with 3:19 to play. The Owls were shooting 64 percent as they were 6-of-8 from the floor, including 3-of-4 from beyond the arc.

The Blazers would not go down without a fight as they never relinquished their lead. Heading into the fourth and final quarter, UAB held on to its lead, 46-42.

After Rice cut the lead back down to four on the opening possession, the Blazers bounced back on a 9-0 run to give some cushion to their lead, 55-44, at the 6:30 mark. The Owls would not go quietly as their press allowed them to respond with a 9-0 run of their own, holding the Blazers scoreless for four minutes, to make it a two-point game, 55-53, with 4:32 on the clock.

Kuzmanic would not allow it. She halted the run with a triple to make it a two-possession game. From there, Kuzmanic and Black went into cruise control as they scored the remaining six points to earn the road victory.

In the game, UAB shot an even 50 percent (25-of-50) from the floor and an impressive 47.4 percent (9-of-19) from 3-point range. Conference USA's top-ranked defense held the Owls to just 55 points as they shot 4-of-14 (28.6 percent) from deep and 50 percent overall.

Brittany Winborne reeled in a game-high eight boards and chipped in eight points on the night. Kuzmanic dished out a game-best four assists.

Rice was led by a trio of owls as Jasmine Goodwine (16), Wendy Knight (12) and Maya Hawkins (11) scored in double figures. Goodwine reeled in a team-high seven boards.

Official Basketball Box Score -- Game Totals -- Final Statistics UAB vs Rice

1/21/16 7 p.m. at Houston, Texas (Tudor Fieldhouse)

UAB 64 • 10-7,3-3

#	Player	Total	3-Ptr			Rebounds			PF	TP	A	TO	Blk	Stl	Min
			FG-FGA	FG-FGA	FT-FTA	Off	Def	Tot							
15	WINBORNE, Brittany	f	4-9	0-0	0-0	2	6	8	1	8	0	4	0	1	32
23	ANDERSON, Kayla	f	1-5	0-0	1-2	1	2	3	4	3	2	1	2	0	26
14	LEWIS, Terra	g	3-6	0-2	1-4	1	3	4	1	7	0	2	0	0	30
20	KUZMANIC, Deanna	g	6-10	4-8	1-2	0	3	3	0	17	4	0	0	2	34
21	BLACK, Chelsea	g	5-9	5-9	2-2	0	1	1	1	17	2	1	1	0	34
04	DUFELMEIER, Bianca	g	2-2	0-0	0-0	0	1	1	0	4	1	2	0	2	10
12	FARMER, Keonna	g	1-2	0-0	0-0	0	1	1	0	2	0	2	0	0	7
22	GARLAND, Maya	g	0-1	0-0	0-0	1	1	2	0	0	0	1	0	0	11
24	RAWLS, Kara	g	3-6	0-0	0-0	0	1	1	1	6	0	0	0	0	16
Team						0	3	3							
Totals			25-50	9-19	5-10	5	22	27	8	64	9	14	3	7	200

FG % 1st Half:	13-26	50.0%	2nd half:	12-24	50.0%	Game:	25-50	50.0%	Deadball
3FG % 1st Half:	5-9	55.6%	2nd half:	4-10	40.0%	Game:	9-19	47.4%	Rebounds
FT % 1st Half:	1-2	50.0%	2nd half:	4-8	50.0%	Game:	5-10	50.0%	3

Rice 55 • 3-14, 2-4

#	Player	Total	3-Ptr			Rebounds			PF	TP	A	TO	Blk	Stl	Min
			FG-FGA	FG-FGA	FT-FTA	Off	Def	Tot							
32	LANG, Alyssa	f	3-4	0-0	3-4	0	5	5	2	9	0	0	0	0	28
33	GOODWINE, Jasmine	f	7-13	0-1	2-3	2	5	7	2	16	1	2	0	1	32
03	HAWKINS, Maya	g	5-9	1-5	0-0	1	1	2	2	11	3	4	0	0	38
10	KNIGHT, Wendy	g	5-7	2-4	0-0	0	3	3	2	12	3	3	1	1	35
20	RAINEY, Shani	g	2-7	0-2	0-2	0	0	0	3	4	2	3	0	0	32
05	GRIGSBY, Lauren	g	1-3	1-2	0-0	0	0	0	1	3	1	1	0	1	10
11	DUCAT, Lexie	g	0-3	0-0	0-0	1	5	6	1	0	0	3	0	0	20
21	STANTON, Gabrielle	g	0-0	0-0	0-0	0	0	0	0	0	1	1	0	0	3
44	OBINNAH, Adaeze	g	0-0	0-0	0-0	0	1	1	0	0	0	1	0	0	2
Team						0	2	2							
Totals			23-46	4-14	5-9	4	22	26	13	55	11	18	1	3	200

FG % 1st Half:	10-19	52.6%	2nd half:	13-27	48.1%	Game:	23-46	50.0%	Deadball
3FG % 1st Half:	0-4	0.0%	2nd half:	4-10	40.0%	Game:	4-14	28.6%	Rebounds
FT % 1st Half:	1-4	25.0%	2nd half:	4-5	80.0%	Game:	5-9	55.6%	1

Officials: Chaney Muench, Bill Larence, Travis Jones
Technical fouls: UAB-None. Rice-None.
Attendance: 305

Score by periods	1st	2nd	3rd	4th	Total
UAB	21	11	14	18	64
Rice	11	10	21	13	55

In	Off	2nd	Fast
Points	T/O	Chance	Break
UAB	28	22	4
RICE	22	20	6
			0
			3

Last FG - UAB 4th-01:15, RICE 4th-01:54.
Largest lead - UAB by 17 2nd-04:16, RICE by 3 1st-04:13.

Score tied - 2 times.
Lead changed - 3 times.



LAST TIME OUT FOR UAB vs. NORTH TEXAS

February 12, 2015 // UAB's Balanced Attack Tops North Texas, 74-40 // Blazers had 11 players score in the win BIRMINGHAM, Ala. - A balanced scoring night along with another strong defensive effort propelled the UAB women's basketball team past North Texas, 74-40, on Thursday night. The Blazers held their second-straight opponent to under 45 points.

"This was a real good win for us," head coach Randy Norton said. "One thing that sticks out right now is that we had 24 assists. I felt like we were really unselfish and we moved the basketball. We really took advantage of them trapping our posts, Janae (Smith) and Kayla (Anderson) and all of our posts did a great job of finding people and we made them pay. We challenged them at halftime to step up defensively and we held them to 17 points in the second half. I felt like we played much better on the defensive end."

It was a true team effort as all 13 players eligible to play appeared in the game for UAB (13-10, 7-5 C-USA). The team shot 50.9 percent from the field and dished out a season-high 24 assists on 28 field goals. The Blazers also continued to play solid on the defensive end, holding North Texas (3-19, 2-9 C-USA) to just 29.5 percent shooting.

Of the 13 players, 11 of those scored on the night. Seniors Janae Smith and Miranda Burroughs led the charge with 18 and 12 points, respectively. Smith recorded her sixth double-double of the season with 11 rebounds and junior Kayla Anderson added eight as the Blazers outrebounded North Texas 46-36. All put one player picked up a rebound. Anderson along with sophomore Janeka Williams led the Blazers with six assists each.

UAB took control of the game early with a 7-0 lead, holding North Texas scoreless until the 17:38 mark. The Mean Green used a 7-0 run to take its first lead of the game, 11-9. The Blazers responded with five-straight points after layups from Smith and junior Lauren McGraw to retake the lead, 14-11 with 9:16 to play in the first half.

The teams traded points back-and-forth until an 11-0 run for the Blazers, which included three 3-pointers, put UAB out front, 25-16, with 4:49 on the clock. UAB then closed out the half with a 10-2 run to head into halftime up, 35-23. Burroughs had three of her four 3-pointers in the opening period.

UAB burst out of the gates in the second half with a 10-0 run to take its largest lead of the game at the time, 42-23. Tough defense by the Blazers held North Texas with just one basket in the first six minutes of the second half.

The team also found its rhythm from beyond the arc with three of its first six baskets coming from 3-point range as Black, Burroughs and freshman Whytney Singleton netted a three. Anderson put in a layup to stretch the lead out to 52-29, with 11:32 remaining in the game.

Anderson used one of her assists to find Smith down low as the senior converted the layup to continue to hold UAB's lead to 23 points, 58-35, with 7:43 left in the game. Shortly after, junior Bianca Dufelmeier hit her second 3-pointer of the night as the Blazers led North Texas, 61-35.

Once again UAB proved its defensive power, holding the Mean Green scoreless for five minutes until a layup with a minute remaining. With a 70-40 lead, freshman Maya Garland came off the bench to hit a 3-pointer for her first career-points as a Blazer as UAB closed out the 74-40 win.

"It was just a good win for us and we're just taking it one game at a time and now we're going to get ready for the next one," Norton added.

Official Basketball Box Score - Game Totals - Final Statistics																				
North Texas vs UAB																				
2/12/15 7 p.m. at Birmingham, Ala.																				
North Texas 40 • 3-19, 2-9 C-USA																				
#	Player	Total			3-Ptr			Rebounds				PF	TP	A	TO	Blk	Stl	Min		
		FG	FGA	PCT	FG	FGA	PCT	Off	Def	Total										
06	JETER, Ebonyey	f	0-7	0-1	0-0	4	1	5	3	0	1	4	1	0	0	17				
28	TAL, Arshell	f	2-3	0-0	0-3	1	6	7	3	4	0	1	0	0	0	23				
30	WILLIAMS, Kasiney	g	1-7	0-2	0-0	1	0	1	1	2	1	0	0	1	32					
14	ADAMS, Candice	g	4-10	2-3	0-0	0	1	1	1	10	1	2	0	2	22					
22	DAWKINS, BreAnna	g	4-11	1-2	0-0	1	2	3	1	9	3	5	0	1	29					
02	JONES, Teadra	g	0-6	0-2	0-0	0	1	1	1	0	1	0	0	0	12					
20	ELIISON, Tierra	g	2-5	0-1	0-0	3	0	3	0	4	0	2	0	1	16					
23	DARRINGTON, JohVonn	g	3-5	0-0	0-4	2	6	8	4	6	0	0	0	0	17					
24	FRIGESON, Briar	g	2-3	0-0	1-2	1	1	2	1	5	0	0	0	0	19					
32	WOMACK, Megan	g	0-0	0-0	0-0	0	0	0	3	0	0	0	0	0	4					
34	DAVIS, Kiara	g	0-4	0-3	0-2	1	0	1	0	0	0	0	0	0	9					
	Team					1	3	4												
Totals			18-61	3-14	1-11	15	21	36	18	40	7	15	1	5	200					
FG % 1st Half: 10-28 35.7%		2nd half: 8-33 24.2%		Games: 18-61 29.5%		3FG % 1st Half: 2-5 40.0%		2nd half: 1-9 11.1%		Games: 3-14 21.4%		Deadball		Rebounds		2				
FT % 1st Half: 1-3 33.3%		2nd half: 0-8 0.0%		Games: 1-11 9.1%																
UAB 74 • 13-10, 7-5 C-USA																				
#	Player	Total			3-Ptr			Rebounds				PF	TP	A	TO	Blk	Stl	Min		
		FG	FGA	PCT	FG	FGA	PCT	Off	Def	Total										
28	ANDERSON, Kayla	f	2-3	0-0	2-4	2	6	8	2	6	2	0	0	0	0	20				
26	SMITH, Janae	f	8-19	0-3	2-2	1	10	11	0	18	2	5	1	1	31					
01	BURROUGHS, Miranda	g	4-8	4-8	0-0	1	0	1	0	12	1	1	0	0	25					
11	WILLIAMS, Janeka	g	1-2	0-0	1-2	0	0	0	1	3	6	1	0	0	20					
23	BLACK, Chelseae	g	3-4	3-4	0-0	1	2	3	0	9	3	1	0	2	27					
02	SINGLETON, Whytney	g	2-4	1-2	0-0	1	2	3	2	5	2	1	0	1	15					
04	DUFELMEIER, Bianca	g	2-3	2-3	0-0	1	1	2	1	6	0	0	0	0	15					
06	MCGRAW, Lauren	g	3-4	0-0	0-0	1	1	2	3	6	2	1	1	0	19					
12	DRAYTON, Kasey	g	0-1	0-1	0-0	0	2	2	1	0	1	0	0	0	3					
34	LEWIS, Terra	g	1-3	0-1	1-2	1	3	4	0	3	1	2	0	0	13					
16	WINBORNE, Brittany	g	0-2	0-0	0-0	1	2	3	3	0	0	0	0	1	6					
22	GARLAND, Maya	g	1-1	1-1	0-0	0	2	2	0	3	0	0	0	0	3					
41	WEBB, Dy'man	g	1-1	0-0	1-4	1	2	3	0	3	0	0	0	0	3					
	Team					0	2	2												
Totals			28-55	11-23	7-14	11	35	46	13	74	24	15	2	5	200					
FG % 1st Half: 14-26 53.8%		2nd half: 14-29 48.3%		Games: 28-55 50.9%		3FG % 1st Half: 6-10 60.0%		2nd half: 1-9 11.1%		Games: 11-23 47.8%		Deadball		Rebounds		2				
FT % 1st Half: 1-2 50.0%		2nd half: 6-12 50.0%		Games: 7-14 50.0%																
Officials: Metta Roberts, Scott Hermann, Kim Thebo																				
Technical fouls: North Texas-None, UAB-None.																				
Attendance: 474																				
Score by periods:																				
North Texas																				
UAB																				
Points in Paint: NT 22, UAB 24																				
2nd Chance Points: NT 6, UAB 10																				
Fast Break Points: NT 2, UAB 2																				
Score tied - 2 times.																				
Lead changed - 4 times.																				

BLAZERS vs. RICE IN 2014-15

Player	G-GS	Min-Avg	FG-A	PCT	3FG-A	PCT	FT-A	PCT	O-D-T	Avg	PF-D	A	TO	Blk	Stl	Pts	Avg
Chelseae Black	1-1	27-27.0	3-4	.750	3-4	.750	0-0	.000	1-2-3	3.0	0-0	3	1	0	2	9	9.0
Kayla Anderson	1-1	20-20.0	2-3	.667	0-0	.000	2-4	.500	2-6-8	8.0	2-0	6	2	0	0	6	6.0
Bianca Dufelmeier	1-0	15-15.0	2-3	.667	2-3	.667	0-0	.000	1-1-2	2.0	1-0	0	0	0	0	6	6.0
Whytney Singleton	1-0	15-15.0	2-4	.500	1-2	.500	0-0	.000	1-2-3	3.0	2-0	2	1	0	1	5	5.0
Maya Garland	1-0	3-3.0	1-1	1.000	1-1	1.000	0-0	.000	0-2-2	2.0	0-0	0	0	0	0	3	3.0
T'erra Lewis	1-0	13-13.0	1-3	.333	0-1	.000	1-2	.500	1-3-4	4.0	0-0	1	2	0	0	3	3.0
Dy'man Webb	1-0	3-3.0	1-1	1.000	0-0	.000	1-4	.250	1-2-3	3.0	0-0	0	0	0	0	3	3.0
Janeka Williams	1-1	20-20.0	1-2	.500	0-0	.000	1-2	.500	0-0-0	0.0	1-0	6	1	0	0	3	3.0
Brittany Winborne	1-0	6-6.0	0-2	.000	0-0	.000	0-0	.000	1-2-3	3.0	3-0	0	0	0	1	0	0.0

BLAZERS IN THE LAST THREE GAMES (vs. OLD DOMINION, vs. CHARLOTTE, AT RICE)

RECORD:	OVERALL	HOME	AWAY	NEUTRAL													
ALL GAMES	3-0	2-0	1-0	--													
CONFERENCE	3-0	2-0	1-0	--													
NON-CONFERENCE	--	--	--	--													
Player	G-GS	Min-Avg	FG-A	PCT	3FG-A	PCT	FT-A	PCT	O-D-T	Avg	PF-D	TO	Blk	Stl	Pts	Avg	
Deanna Kuzmanic	3-3	97-32.3	21-34	.618	11-21	.524	1-2	.500	1-12-13	4.3	5-0	7	3	0	4	54	18.0
Chelseae Black	3-3	105-35.0	13-34	.382	8-20	.400	5-6	.833	0-3-3	1.0	1-0	6	4	1	0	39	13.0
Brittany Winborne	3-3	103-34.3	15-28	.536	0-0	.000	7-9	.778	9-17-26	8.7	3-0	9	8	3	1	37	12.3
T'erra Lewis	3-3	77-25.7	9-18	.500	1-4	.250	1-4	.250	4-5-9	3.0	4-0	7	9	0	0	20	6.7
Kara Rawls	3-0	38-12.7	6-12	.500	0-0	.000	0-0	.000	2-7-9	3.0	5-0	2	0	0	5	12	4.0
Kayla Anderson	3-3	70-23.3	4-10	.400	0-0	.000	3-4	.750	3-6-9	3.0	8-0	6	2	6	2	11	3.7
Keonna Farmer	3-0	26-8.7	5-10	.500	0-0	.000	0-0	.000	0-2-2	0.7	4-0	1	8	0	0	10	3.3
Bianca Dufelmeier	3-0	36-12.0	4-6	.667	0-1	.000	0-0	.000	0-4-4	1.3	3-0	5	3	0	3	8	2.7
Dy'man Webb	1-0	5-5.0	1-1	1.000	0-0	.000	0-0	.000	0-1-1	1.0	2-0	0	1	1	0	2	2.0
Maya Garland	3-0	43-14.3	2-6	.333	0-3	.000	0-0	.000	3-3-6	2.0	3-0	0	2	0	0	4	1.3

▶ UAB NOTES

UAB VS. NORTH TEXAS

» UAB and North Texas are meeting for the fifth time in program history.

» Last time the Blazer and Mean Green faced off, UAB took home its first win over North Texas in convincing fashion with a 74-40 victory at Bartow.

» Chelsea Black led all returners in the win, pouring in nine points. The Bessemer, Ala., native shot 75 percent (3-of-4) from beyond the arc in the win. Brittany Winborne reeled in eight boards to lead the Blazers' returners.

WINBORNE IS WINNING.

» Senior forward Brittany Winborne is at the top of her game, and its shows in the Conference USA.

» She currently ranks second in rebounding in the league, reeling in 9.5 per contest, while shooting the fourth-best percentage from the floor, 56.6 percent (64-of-113).

» Winborne also ranks second in the conference, averaging 1.7 blocks per contest. Breaking down the rebounding stats - she ranks third in offensive (3.8) and is also third in defensive (5.9) boards per game.

» Against Charlotte, Winborne recorded a career-high 21 points while reeling in 12 boards, earning her eighth career double-double. The Baltimore, Md., native shot 7-of-11 from the floor, and 7-of-9 from the charity stripe.

RUNNIN' IT AT HOME.

» UAB has started the 2015-16 home schedule off the same way it finished last season's. The Blazers are 7-0 at home after decisive victories over South Carolina State, Arkansas-Pine Bluff, Mississippi Valley State, Troy, Samford, Old Dominion and Charlotte.

» The Blazers are 26-10 at Bartow Arena under head coach Randy Norton.

» The 2014-15 season was the most home wins since the 2000-01 season and just the fourth time UAB has had 12 or more wins since it began playing inside Bartow Arena.

» The Blazers' home win streak was extended this past weekend with their 58-55 win over Old Dominion for the Blazers' first league win of the season, followed by the 75-57 win over Charlotte. The streak was jump started by a win over Southern Miss, the first in program history, last season, 371 days ago.

DOMINANT DEFENSE

» UAB is holding its opponents to just 55.6 points per contest - the lowest mark in Conference USA, and the 33rd-lowest in the nation.

» The Blazers have held 12 of their opponents to less than 65 points per contest, and a whopping six of their foes to less than 50 points.

REELIN' 'EM IN.

» The Blazers are reelin' in missed shots, and limiting their opponents on second chance opportunities.

» UAB is averaging 40.0 boards per contest, while limiting its opponents to 33.3 boards, for a Conference USA-best 7.5 rebound margin.

» The Blazers' +7.1 margin ranks 39th in the country. Senior forward Brittany Winborne ranks 43rd in the country averaging 9.5 rebounds per contest.

BLACK'S POINTS

» Black surpassed the 1,000-point mark in her career on a triple against SC start in November.

» She is now the 27th Blazer to join the elite club, with her 1,181 points

» At Rice, Black became UAB's 20th all time leading scorer as she poured in 17 points.

Rank	Name	Years	Points
19	Kathy Betz	1982-86	1,248
20	Chelsea Black	2012-pres.	1,181

» Amongst returners, Chelsea Black has led the Blazers for back-to-back years in scoring. In 2014-15, she ended the season averaging 12.7 points per contest. In 2015-16, she leads UAB with 192 points as she is pacing the Blazers with 13.7 per game.

» Over the course of her career, she has scored in double figures 60 times, 10 times through her first 14 games this season (sat out one game). She is one of just three players on the UAB roster to score more than 20 points in a game, a team-best seven times.

» Black scored in double-figures in back-to-back games in Mexico, was named to the 2015 Cancun Challenge Mayan Division All-Tournament Team. The Bessemer, Ala. native, has led the Blazers in scoring in six games this year. During the event she connected on nine field goals, knocked down four shots from beyond the arc and was a perfect 5-of-5 from the free throw line

FRESH-MAN

» Deanna Kuzmanic has made quite the impact, especially for a freshman. She is averaging 13.2 points per contest, the most by any freshman in the league, the second best for the Blazers, totaling 224 points through the first 17 games.

» She is shooting 49.00.0 percent (46-of-118) from beyond the arc, the 11th-best amongst all active NCAA freshmen.

» Her 2.7 treys per game is the second-best in Conference USA and the second-most amongst all freshmen in the country.

» Kuzmanic garnered her first Conference USA Freshman of the Week honor on December 28, following her stellar performance vs. Samford. The 5-9 guard tallied 14 points and eight rebounds at Bartow Arena versus the Bulldogs.

ANDERSON'S HAVIN' A BLOCK PARTY.

» Kayla Anderson, who set the UAB single-season record with 56 blocks as a sophomore, has already recorded 20 blocks on the season to pass Deanna

Jackson for the most blocks in program history with 135 total blocks during her four years.

» The senior forward looks continue her dominant presence in the paint. In the opening Conference USA game, Anderson recorded five blocks in the first half alone - the highest mark of the season for the senior, and the most recorded in conference play by any athlete in the league.

Name	Blocks
1. Kayla Anderson (2012-present)	137
2.. Deanna Jackson (1998-2002)	125
3. Meagan Brown (2008-12)	113
4. Mary Morning (1993-97)	108
5. Karisma Chapman (2010-14)	94

ROSTER BREAKDOWN

» The Trojans' 2015-16 roster features 14 players representing eight states and two countries.

Nations • United States, Australia
States • Alabama, Florida, Indiana, Illinois, Maryland, Michigan, Tennessee, Texas

» Troy's roster has one redshirt senior, five seniors, one redshirt junior, one junior, one redshirt sophomore, three sophomores and two freshmen.

• Redshirt Senior - Bianca Dufelmeier
• Seniors - Brittany Winborne, Chelsea Black, Kayla Anderson, Khorra Newman, and Dy'man Webb

• Redshirt Junior - Kara Rawls
• Junior - Janeka Williams
• Redshirt Sophomore - Keonna Farmer
• Sophomore - Whytney Singleton, T'erra Lewis, Maya Garland

• Freshmen - Deanna Kuzmanic, Bailee Wolfe

» The Blazers' game at Auburn marked the first Division I game for three players

VET SQUAD.

» UAB returns 10 players from last season's team, including three starters. The Blazers will welcome four newcomers, two freshmen and two transfers, all of whom will be eligible to play.

» Senior Chelsea Black has started every game each of the last two seasons. Black is the top returning scorer after averaging 12.7 points per game in 2014-15.

» The Blazers will have a veteran squad with six seniors in 2015-16. Four players will be competing in their fourth season: Black, Kayla Anderson, Dy'Man Webb and Brittany Winborne.

C-USA Goes Digital

Non-televised coverage of C-USA basketball will be available online through the C-USA Digital Network, available exclusively on the league's official website www.ConferenceUSA.com. Conference USA school home games will be offered live and archived for All-Access subscribers, along with weekly highlights and Feature programming.



► UAB BY THE NUMBERS

1

» Kayla Anderson revamped UAB's record books, as she has totaled the most blocks in school history (131)

1

» Freshman Deanna Kuzmanic earned her first C-USA Freshman of the Week honor on December 28

3

» UAB returns three starters from last year's squad, which finished fourth in C-USA play.

2
» Deanna Kuzmanic is scoring 13.2 points per contest, the second most among freshmen in Conference USA.

2
» Deanna Kuzmanic is averaging 2.7 treys per contest which is the second-most amongst any freshman in the country.

» Her 2.7 triples are the second-most in Conference USA and is the most by any freshman in the league.
» In Kuzmanic's last three games, she has shot 11-of-21 (52.4 percent) from long range.

3
» UAB has won three-straight games. The last time the Blazers won three straight in conference play was when it closed out C-USA play last season, with wins at Middle Tennessee, and at home against Florida Atlantic and FIU.

3
» Head coach Randy Norton was named UAB's sixth head coach. Norton boasts an overall record of 41-34, including one of UAB's best seasons in recent years during the 2014-15 campaign. The Blazers finished 18-13, marking the fifth consecutive winning season for the program. UAB finished with an 11-7 record in Conference USA play, which was the best since the 2006-07 season and just the second time since 1993-94 the Blazers have won 11 or more conference games.

7
» The Blazers are 7-0 at home this year, with wins over South Carolina State (71-38), Arkansas-Pine Bluff (82-32), Mississippi Valley State (80-33), Troy (89-67), Samford (61-41), Old Dominion (58-55) and Charlotte (75-57).

» UAB has outscored its opponents by an average of 27.6 points at home this year. The Blazers are holding their opponents to a mere 46.1 points per game in Bartow Arena.

6
» The Blazers are no strangers to moving the ball around. In its first 17 games, six different UAB players have led the team in assists.

11
» Deanna Kuzmanic ranks 11th amongst all

freshmen in the nation, shooting 39.0 percent (46-of-118) from long range.

7.1
» The Blazers have a +7.1 rebounding margin - as they are reeling in 40.0 boards per game, and holding their opponents to 32.9 rebounds per contest.

» The +7.1 margin is a league-best and ranks 39th in the NCAA.

37
» UAB is holding its opponents to a mere 55.6 points per contest, which is the 33rd-least in

the nation, and it ranks first in Conference USA.

» The Blazers have held 12 of their opponents to less than 65 points per contest, and a whopping six of their foes to less than 50 points.

371
» The Blazers have not dropped a regular season game in Bartow in over a year.

» The last loss came versus Louisiana Tech, on January 15. UAB fell to the Bulldogs, 61-55.

NATIONAL POLLS

ASSOCIATED PRESS POLL

Week 11 - January 18

Rank	School	Record	Pts.
1	Connecticut (32)	16-0	800
2	South Carolina	17-0	766
3	Notre Dame	16-1	738
4	Baylor	18-1	700
5	Maryland	16-2	655
6	Texas	16-1	653
7	Ohio State	13-4	568
8	Arizona State	15-3	558
9	Kentucky	14-2	548
10	Mississippi State	16-2	530
11	Oregon State	14-3	493
12	Stanford	14-4	411
13	Texas A&M	13-5	399
14	Florida State	14-4	397
15	South Florida	12-4	326
16	Miami (FL)	17-2	267
17	Louisville	14-5	254
18	Tennessee	11-5	235
19	Oklahoma	12-4	191
20	UCLA	12-5	160
21	Michigan State	13-4	151
22	Florida	15-3	104
23	Missouri	15-3	103
24	DePaul	14-6	82
25	West Virginia	15-4	54

College Insider's Women's Mid-Major Top 25

Updated January 12

Rank	School	Record	Pts.	Prev.
1.	Green Bay (24)	15-2	767	2
2.	Florida Gulf Coast	15-4	679	5
3.	BYU	14-4	678	6
4.	Gonzaga (6)	13-6	663	1
5.	Princeton	11-4	631	4
6.	San Diego	16-2	610	8
7.	Saint Mary's	14-4	601	7
8.	South Dakota State	14-4	567	3
9.	Ohio	13-3	553	9
10.	Chattanooga	12-5	515	10
11.	Wright State	15-3	450	11
12.	Penn	11-2	433	12
13.	Arkansas State	12-3	414	13
14.	Army	14-2	369	14
15.	Albany	14-3	326	15
16.	James Madison	11-5	298	16
17.	New Mexico State	15-3	223	17
18.	Hofstra	13-3	207	18
19.	South Dakota	13-5	198	19
20.	Santa Clara	14-5	185	20
21.	Abilene Christian	14-2	121	21
22.	UL-Lafayette	12-5	92	24
23.	Drake	12-5	65	NR
24.	Bucknell	12-5	62	NR
25.	Montana State	13-4	48	NR

► CONFERENCE USA CONDENSED

■ STATISTICAL RANKINGS

TEAM	NO.	NCAA	CUSA	INDIVIDUAL (C-USA Top 10 only)			
Scoring	62.8	201	9	Brittany Winborne			
Scoring Defense	55.6	33	1	Category	No.	C-USA	NCAA
Scoring Margin	+7.2	97	4	Rebounds	9.5	2	43
FG Percentage	.424	92	4	FG pct.	.566	4	--
FG Percentage Defense	.375	85	3	Blocks	1.6	2	110
3FG Made per Game	6.2	110	6	Offensive rebounds	3.6	3	--
3FG Percentage	.344	54	5	Defensive rebounds	5.9	3	--
FT Percentage	.632	307	12	Chelsea Black			
Rebounds per Game	40.0	115	4	Category	No.	C-USA	NCAA
Rebound Margin	+7.1	39	1	FT pct	.875	2	18
Assists per Game	13.5	140	5	Minutes	33.9	9	--
Assist Turnover Ratio	0.8	151	6	Deanna Kuzmanic			
Blocks per Game	3.9	119	5	Category	No.	C-USA	NCAA
Steals per Game	5.8	322	13	3FG pct.	.390	10	64
Turnovers per Game	13.4	157	1	3FG made	2.7	2	33
Turnover Margin	-2.7	287	12	Kayla Anderson			
				Category	No.	C-USA	NCAA
				Blocks	1.3	4	--

■ CONFERENCE STANDINGS

School	C-USA	Overall
UTEP (RV)	6-0	15-1
WKU (RV)	6-0	15-2
Middle Tennessee	4-2	10-7
Southern Miss	3-2	10-6
Louisiana Tech	3-2	8-8
Charlotte	3-3	10-7
UAB	3-3	10-7
Old Dominion	3-3	7-11
Marshall	2-4	12-5
Florida Atlantic	2-4	10-7
North Texas	2-4	7-9
UTSA	2-4	6-10
Rice	2-4	3-14
FIU	0-6	2-15

■ CONFERENCE SCHEDULE

THURSDAY, JANUARY 21

- » at WKU 68, Old Dominion 51
- » Charlotte 64, at Marshall 61
- » UTEP 78 at Florida Atlantic 66
- » UTSA 63 at FIU 52
- » Middle Tennessee 76, at North Texas 52
- » UAB 64 at Rice 55

SATURDAY, JANUARY 23














- » Old Dominion at Marshall 12 p.m.
- » UTEP at FIU 1 p.m.
- » Charlotte at WKU 2 p.m.
- » Middle Tennessee at Rice 2 p.m.
- » UAB at North Texas 2 p.m.
- » UTSA at Florida Atlantic 4 p.m.

■ AROUND C-USA

» UTEP is in the polls (15-1, 5-0) for the sixth consecutive week

- » WKU is in the midst of a 12-game win streak, receiving votes in USA Today coaches poll
- » Old Dominion hit the 1,000-win mark this season with a 19-point victory over Howard. The Lady Monarchs are just the fourth team in women's basketball history to hit mark, where they join league foe, Louisiana Tech.
- » Louisiana Tech senior Brandi Wingate notched her third C-USA Player of the Week award of the season this week. Meanwhile, Caitlin Jenkins of Southern Miss, who averaged a double-double over the weekend with 15 points and 13.5 rebounds per game, earned her third Freshman of the Week nod.

■ CONFERENCE USA HEAD-TO-HEAD

	CHAR	FAU	FIU	LATECH	MARSH	MTSU	UNT	OD	RICE	SOMISS	UAB	UTEP	UTSA	WKU
	xx	Jan. 30 (CHAR)	Jan. 28 (CHAR)	CHAR, 63-58	Jan. 21 (MARSH) Feb. 18 (CHAR)	MTSU 72-67	Feb. 13 (UNT) Mar. 5 (CHAR)	OD, 71-59 Feb. 6 (OD)	Feb. 11 (RICE) Mar. 3 (CHAR)	CHAR - 80-59	UAB 75-57	Feb. 27 (UTEP)	Feb. 25 (UTSA)	Jan. 23 (WKU) Feb. 20 (CHAR)
	Jan. 30 (CHAR)	xx	FAU, 87-82 Feb. 27 (FIU)	LATECH, 65-62	FAU, 84-73	Feb. 4 (FAU) Mar. 3 (MTSU)	Feb. 20 (FAU)	Jan. 28 (OD)	Feb. 18 (FAU)	USM 89-80	Feb. 6 (FAU) Mar. 5 (UAB)	Jan. 21 (FAU) Feb. 11 (UTEP)	Jan. 23 (FAU) Feb. 11 (UTSA)	WKU 81-62
	Jan. 28 (CHAR)	FAU, 87-82 Feb. 27 (FIU)	xx	LATECH 82-63	Jan. 9 (FIU)	Feb. 6 (FIU) Mar. 5 (MTSU)	Feb. 18 (UNT)	Jan. 30 (OD)	Feb. 20 (FIU)	USM 82-55	Feb. 4 (FIU) Mar. 3 (UAB)	Jan. 23 (FIU) Feb. 11 (UTEP)	Jan. 21 (UTSA) Feb. 13 (FIU)	WKU 71-69
	CHAR, 63-58	LATECH, 65-62	LATECH 82-63	xx	Mar. 3 (LATECH)	Feb. 11 (MTSU)	Feb. 6 (LATECH) Feb. 25 (UNT)	LATECH, 69-51	Feb. 4 (LATECH) Feb. 27 (RICE)	SOMISS, 60-59	Feb. 13 (UAB)	Jan. 30 (UTEP) Feb. 20 (LATECH)	Jan. 28 (UTSA) Feb. 18 (LATECH)	Mar. 5 (LATECH)
	Jan. 21 (MARSH) Feb. 18 (CHAR)	FAU, 84-73	Jan. 9 (FIU)	Mar. 3 (LATECH)	xx	Jan. 28 (MTSU) Feb. 27 (MARSH)	UNT 71-63	Jan. 23 (MARSH) Feb. 20 (OD)	MARSH 81-52	Mar. 5 (SOMISS)	Jan. 30 (UAB) Feb. 25 (MARSH)	Feb. 4 (MARSH)	Feb. 6 (UTSA)	WKU, 81-52 Feb. 14 (MARSH)
	MTSU 72-67	Feb. 4 (FAU) Mar. 5 (MTSU)	Feb. 6 (FIU) Mar. 5 (MTSU)	Feb. 11 (MTSU)	Jan. 28 (MTSU) Feb. 27 (MARSH)	xx	Jan. 21 (UNT)	ODU 61-58	Jan. 23 (RICE)	Feb. 13 (MTSU)	MTSU, 68-40 Feb. 21 (UAB)	UTEP 84-73	MTSU, 74-63	Jan. 30 (MTSU) Feb. 25 (WKU)
	Feb. 13 (UNT) Mar. 5 (CHAR)	Feb. 20 (FAU)	Feb. 18 (UNT)	Feb. 6 (LATECH) Feb. 25 (UNT)	UNT 71-63	Jan. 21 (UNT)	xx	Feb. 11 (UNT) Mar. 3 (OD)	RICE 100-97 Jan. 30 (UNT)	Feb. 4 (SOMISS) Feb. 27 (UNT)	Jan. 23 (UNT)	UTEP 75-67	UNT, 68-58	WKU 65-53
	OD, 71-59 Feb. 6 (OD)	Jan. 28 (OD)	Jan. 30 (OD)	LATECH, 69-51	Jan. 23 (MARSH) Feb. 20 (OD)	ODU 61-58	Feb. 11 (UNT) Mar. 3 (OD)	xx	Feb. 13 (RICE) Mar. 5 (OD)	ODU, 53-45	UAB 58-55	Feb. 29 (UTEP)	Feb. 27 (UTSA)	Jan. 21 (WKU) Feb. 18 (OD)
	Feb. 11 (RICE) Mar. 3 (CHAR)	Feb. 18 (FAU)	Feb. 20 (FIU)	Feb. 4 (LATECH) Feb. 27 (RICE)	MARSH 81-52	Jan. 23 (RICE)	RICE 100-97 Jan. 30 (UNT)	Feb. 13 (RICE) Mar. 5 (OD)	xx	Feb. 6 (SOMISS) Feb. 25 (RICE)	Jan. 21 (Rice)	UTEP, 60-54	RICE, 49-48	WKU 52-49
	CHAR - 80-59	USM 89-80	USM 82-55	SOMISS, 60-59	Mar. 5 (SOMISS)	Feb. 13 (MTSU)	Feb. 4 (SOMISS) Feb. 27 (UNT)	ODU, 53-45	Feb. 6 (SOMISS) Feb. 25 (RICE)	xx	Feb. 11 (UAB)	Jan. 28 (UTEP) Feb. 18 (SOMISS)	Jan. 30 (UTSA) Feb. 20 (SOMISS)	Mar. 3 (SOMISS)
	UAB 75-57	Feb. 6 (FAU) Mar. 5 (UAB)	Feb. 4 (FIU) Mar. 3 (UAB)	Feb. 13 (UAB)	Jan. 30 (UAB) Feb. 25 (MARSH)	MTSU, 68-40 Feb. 21 (UAB)	Jan. 23 (UNT)	UAB 58-55	Jan. 21 (Rice)	Feb. 11 (UAB)	xx	Jan. 10 (UTEP)	UTSA 54-52	Jan. 28 (UAB) Feb. 27 (WKU)
	Feb. 27 (UTEP)	Jan. 21 (FAU) Feb. 13 (UTEP)	Jan. 23 (FIU) Feb. 11 (UTEP)	Jan. 30 (UTEP) Feb. 20 (LATECH)	Feb. 4 (MARSH)	UTEP 84-73	UTEP, 75-67	Feb. 29 (UTEP)	UTEP, 60-54	Jan. 28 (UTEP) Feb. 18 (SOMISS)	Jan. 10 (UTEP)	xx	UTEP 62-55 Mar. 3 (UTSA)	Feb. 6 (WKU)
	Jan. 23 (WKU) Feb. 20 (CHAR)	WKU 81-62	WKU 71-69	Mar. 5 (LATECH)	WKU, 81-52 Feb. 14 (MARSH)	Jan. 30 (MTSU) Feb. 25 (WKU)	WKU 65-53	Jan. 21 (WKU) Feb. 18 (OD)	WKU 52-49	Mar. 3 (SOMISS)	Jan. 28 (UAB) Feb. 27 (WKU)	Feb. 6 (WKU)	Feb. 4 (WKU)	xx



► 2015-16 RESULTS

Record:	Overall	Home	Away	Neutral
All Games	10-7	7-0	2-6	1-1
Conference	3-3	--	1-2	--
Non Conference	7-4	7-0	1-3	1-1

Date	Time	Opponent	Score	Points	Rebounds	Assists
Nov. 13	2 p.m.	at Auburn	L, 75-36	22, Black	10, Winborne	4, Dufelmeier/Black
Nov. 15	4 p.m.	at Belmont	L, 63-62	22, Farmer	11, Winborne	4, Winborne
Nov. 20	11:30 a.m.	South Carolina State	W, 71-38	19, Black	10, Winborne	3, Black
Nov. 22	4 p.m.	at Florida State	L, 84-44	15, Kuzmanic	6, Winborne	3, Black
Nov. 26	3 p.m.	! vs. High Point	W, 56-46	14, Black	9, Winborne	3, Garland
Nov. 27	3 p.m.	! vs. NC State	L, 67-56	13, Black	7, Dufelmeier	3, Kuzmanic
Dec. 3	7 p.m.	Arkansas-Pine Bluff	W, 82-32	13, Dufelmeier	13, Farmer	6, Farmer/Black
Dec. 5	2 p.m.	Mississippi Valley State	W, 80-33	13, Dufelmeier	12, Farmer	5, Dufelmeier/Black
				13, Kuzmanic		
				13, Black		
Dec. 13	2 p.m.	at South Alabama	W, 53-39	20, Kuzmanic	15, Winborne	3, Dufelmeier
Dec. 18	7 p.m.	Troy	W, 89-67	31, Black	10, Winborne	7, Dufelmeier
Dec. 21	1 p.m.	Samford	W, 61-41	16, Black	12, Winborne	4, Dufelmeier
Jan. 3	2 p.m.	* at Middle Tennessee	L, 68-40	9, Black	6, Webb	2, three players
Jan. 7	7 p.m.	* at UTSA	L, 54-52	13, Black/Kuzmanic	11, Winborne	3, Winborne
Jan. 10	6 p.m.	* at UTEP	L, 62-54	16, Black	14, Winborne	2, four players
Jan. 14	7 p.m.	* Old Dominion	W, 58-55	17, Kuzmanic	6, Winborne	4, Winborne
Jan. 16	2 p.m.	* Charlotte	W, 75-57	21, Winborne	12, Winborne	5, Winborne/Lewis
Jan. 21	7 p.m.	* at Rice	W, 64-55	17, Black/Kuzmanic	8, Winborne	4, Kuzmanic

ALL TIMES ARE CENTRAL.

! - 2015 Cancun Challenge

* - Conference USA game

@ - Conference USA Tournament in Birmingham, Ala.



▶ GAME BY GAME REVIEW (at Auburn, at Belmont, vs. South Carolina State, at Florida State)

**Official Basketball Box Score — Game Totals — Final Statistics
UAB vs Auburn**
11/13/15 5:30 pm at Auburn Arena — Auburn, Ala.

UAB 71 • 0-1

#	Player	Total			3-Ptr			Rebounds			PF	TP	A	TO	Blk	Stl	Min
		FG-FGA	FG-FGA	FT-FTA	FG-FGA	FG-FGA	FT-FTA	Off	Def	Tot							
12	FARMER, Keonna	f	2-4	0-0	0-4	1	4	5	1	4	0	3	1	0	0	22	
15	WINBORNE, Brittany	f	3-3	0-0	2-4	4	6	10	5	8	3	2	0	1	27		
04	DUFELMEIER, Bianca	g	3-6	2-4	0-0	1	3	4	1	8	4	4	0	2	30		
20	KUZMANIC, Deanna	g	6-14	5-12	0-0	0	2	2	3	17	2	2	0	2	38		
21	BLACK, Chelsea	g	8-19	4-11	2-2	1	2	1	22	4	2	0	0	0	37		
02	SINGLETON, Whytney	g	1-2	1-1	0-0	0	0	0	0	3	0	0	0	0	1		
13	WILLIAMS, Jameka	g	0-0	0-0	0-0	0	0	0	0	0	0	0	0	0	4		
14	LEWIS, Terra	g	0-0	0-0	2-2	0	0	0	0	2	2	0	0	0	3		
22	GARLAND, Maya	g	0-0	0-0	0-0	0	0	0	0	0	2	0	0	0	6		
23	ANDERSON, Kayla	g	0-0	0-0	0-0	1	0	1	4	0	0	0	0	0	8		
24	RAWLS, Kara	g	1-1	0-0	0-0	0	0	0	1	2	0	0	0	0	6		
41	WEBB, Dyman	g	2-6	0-0	1-2	2	1	3	1	5	1	0	0	0	18		
	Team					0	4	4									
	Totals		26-55	12-28	7-14	10	21	31	17	71	16	17	1	6	200		

FG % 1st Half: 14-28 50.0% 2nd half: 12-27 44.4% Game: 26-55 47.3%
3FG % 1st Half: 7-14 50.0% 2nd half: 3-14 21.4% Game: 12-28 42.9%
FT % 1st Half: 1-4 25.0% 2nd half: 6-10 60.0% Game: 7-14 50.0%

Auburn 85 • 1-0

#	Player	Total			3-Ptr			Rebounds			PF	TP	A	TO	Blk	Stl	Min
		FG-FGA	FG-FGA	FT-FTA	FG-FGA	FG-FGA	FT-FTA	Off	Def	Tot							
35	Jones, Jasmine	f	2-3	0-0	0-0	3	1	4	2	4	4	1	0	0	2	20	
44	Tanner, Tra'Ce	c	8-9	0-0	2-3	4	6	10	4	18	0	1	0	1	25		
00	Montgomery, Brandy	g	10-19	4-12	0-0	1	3	4	1	24	2	2	0	2	31		
13	Freking, Katie	g	4-11	4-11	0-0	0	4	4	2	12	1	1	0	3	33		
40	Dieng, Khady	g	1-2	0-0	0-0	0	0	0	3	2	5	2	1	1	13		
03	Sanders, Erica	g	0-3	0-0	0-0	2	0	2	2	0	2	1	0	0	16		
12	Garvin, Jonika	g	1-4	1-3	0-0	0	1	1	3	0	0	1	0	1	16		
23	Jones, Jessica	g	0-1	0-0	0-2	0	0	1	0	0	0	0	0	0	4		
35	McKay, Janiah	g	7-11	1-4	5-7	0	1	1	2	20	7	1	1	0	29		
35	Capers, Cabriana	g	1-1	0-0	0-0	0	4	4	0	2	0	0	0	0	13		
	Team					1	1	2									
	Totals		34-64	10-30	7-12	11	21	32	18	85	21	9	3	9	200		

FG % 1st Half: 12-28 42.9% 2nd half: 22-36 61.1% Game: 34-64 53.1%
3FG % 1st Half: 6-16 37.5% 2nd half: 4-14 28.6% Game: 10-30 33.3%
FT % 1st Half: 5-6 83.3% 2nd half: 2-6 33.3% Game: 7-12 58.3%

Officials: Tina Napier, Carla Fountain, Greg Small
Technical fouls: UAB-None, Auburn-None.
Attendance: 3130

Score by periods		1st	2nd	3rd	4th	Total
UAB		18	18	17	22	75
Auburn		18	17	21	29	85

Points		In	Off	2nd	Fast	Break	Bench
UAB	22	9	16	30	0	12	0
AU	40	16	25	10	10	25	0

Lost FG - UAB 4th-00:14, AU 4th-00:23.
Largest lead - UAB by 6 1st-02:48, AU by 17 4th-00:52.

Score tied - 8 times.
Lead changed - 6 times.

**Official Basketball Box Score — Game Totals — Final Statistics
UAB vs Belmont**
11/13/15 4:00 at Nashville, Tenn. (Curb Event Center)

UAB 62 • 0-2

#	Player	Total			3-Ptr			Rebounds			PF	TP	A	TO	Blk	Stl	Min
		FG-FGA	FG-FGA	FT-FTA	FG-FGA	FG-FGA	FT-FTA	Off	Def	Tot							
12	FARMER, Keonna	f	11-26	0-0	0-0	3	5	8	4	22	1	5	0	1	27		
15	WINBORNE, Brittany	f	6-9	0-0	2-3	7	4	11	1	14	4	3	2	1	34		
04	DUFELMEIER, Bianca	g	1-4	0-2	0-0	2	3	5	2	2	3	0	0	1	24		
20	KUZMANIC, Deanna	g	2-6	0-2	1-2	0	1	1	4	5	1	1	0	1	28		
21	BLACK, Chelsea	g	1-8	0-3	2-2	0	2	2	1	4	2	1	0	2	35		
14	LEWIS, Terra	g	2-5	0-1	1-1	1	0	1	4	5	0	1	0	1	12		
22	GARLAND, Maya	g	2-2	2-2	0-0	1	2	3	0	6	2	2	0	0	23		
23	ANDERSON, Kayla	g	0-2	0-0	0-0	0	1	1	2	0	0	0	1	1	4		
24	RAWLS, Kara	g	0-0	0-0	0-0	0	0	0	0	0	0	0	0	0	2		
41	WEBB, Dyman	g	2-7	0-0	0-0	1	2	3	0	4	0	0	0	0	11		
	Team					4	3	7									
	Totals		27-69	2-10	6-8	19	23	42	18	62	13	13	3	8	200		

FG % 1st Half: 17-41 41.5% 2nd half: 10-28 35.7% Game: 27-69 39.1%
3FG % 1st Half: 2-6 33.3% 2nd half: 0-2 0.0% Game: 2-10 20.0%
FT % 1st Half: 2-2 100.0 2nd half: 4-6 66.7% Game: 6-8 75.0%

Belmont 63 • 2-0

#	Player	Total			3-Ptr			Rebounds			PF	TP	A	TO	Blk	Stl	Min
		FG-FGA	FG-FGA	FT-FTA	FG-FGA	FG-FGA	FT-FTA	Off	Def	Tot							
14	THOMPSON, Lauren	f	3-5	0-0	1-2	1	5	6	2	7	3	2	0	1	31		
23	SMITH, Kylee	f	2-11	1-6	4-5	2	0	2	1	9	4	0	0	1	29		
80	MCCABE, Sally	c	2-8	1-2	0-0	2	4	6	2	5	0	1	3	0	21		
12	JONES, Sierra	g	6-12	5-8	0-2	0	3	3	2	17	5	4	1	0	32		
30	MAGGARD, Darby	g	2-4	1-3	0-0	0	6	6	2	5	3	2	0	0	31		
03	JOUBRAN, Frankie	g	1-6	0-0	2-4	1	3	4	1	4	0	2	0	1	19		
21	LAWSON, Paris	g	1-1	1-1	0-0	0	0	0	3	0	0	0	0	0	9		
24	ROY, Jenny	g	1-3	0-0	3-3	2	1	3	3	5	0	2	0	1	19		
30	Harmeyer, Ellie	g	3-5	1-1	1-2	3	1	4	0	8	0	0	2	0	9		
	Team					0	2	2									
	Totals		21-55	10-21	11-18	11	25	36	13	63	15	14	8	3	200		

FG % 1st Half: 9-25 36.0% 2nd half: 12-30 40.0% Game: 21-55 38.2%
3FG % 1st Half: 6-13 46.2% 2nd half: 4-8 50.0% Game: 10-21 47.6%
FT % 1st Half: 2-4 50.0% 2nd half: 9-14 64.3% Game: 11-18 61.1%

Officials: Calvin Girth, Josh Loggins, Jeffrey McElchell
Technical fouls: UAB-None, Belmont-None.
Attendance: 457

Score by periods		1st	2nd	3rd	4th	Total
UAB		16	22	14	10	62
Belmont		11	15	20	17	63

Points		In	Off	2nd	Fast	Bench
UAB	62	16	19	33	0	10
Belmont	63	16	20	13	0	15

Lost FG - UAB 4th-01:26, BEL 4th-00:51.
Largest lead - UAB by 14 2nd-07:21, BEL by 5 1st-04:20.

Score tied - 0 times.
Lead changed - 4 times.

**Official Basketball Box Score — Game Totals — Final Statistics
South Carolina State vs UAB**
11/20/15 11:30 a.m. at Bartow Arena

South Carolina State 38 • 1-2

#	Player	Total			3-Ptr			Rebounds			PF	TP	A	TO	Blk	Stl	Min
		FG-FGA	FG-FGA	FT-FTA	FG-FGA	FG-FGA	FT-FTA	Off	Def	Tot							
03	GRIER, Toni	f	1-3	0-1	0-0	1	0	1	3	2	3	1	0	0	14		
20	COLFMAN, Jasmine	f	1-4	0-0	0-0	2	2	4	2	2	0	0	1	1	25		
13	HOWARD, Amber	g	3-8	1-1	1-2	0	1	1	2	8	1	1	0	0	27		
22	DRUMGOOLE, Brittany	g	1-5	0-1	0-0	0	3	3	1	2	2	3	0	2	28		
28	JOHNSON, Jazzmine	g	3-4	0-0	1-2	0	0	0	1	7	1	1	0	2	26		
04	RATLIFF, Bria	g	0-5	0-2	0-0	1	2	3	1	0	0	1	0	0	15		
01	OUTLER, Ashleigh	g	4-10	3-6	0-0	0	3	3	1	11	0	0	0	0	20		
05	MURRAY, JaQuanna	g	0-2	0-0	0	1	2	1	0	2	1	2	0	0	15		
16	BRADLEY, Jahmia	g	1-5	1-3	0-0	0	3	3	1	3	1	1	0	0	12		
25	STONE, Mallory	g	0-0	0-0	1-4	0	0	0	1	1	0	1	0	0	12		
46	PETERSON, Dashanique	g	1-2	0-0	0-0	0	2	2	0	2	0	0	0	0	6		
	Team					0	0	0									
	Totals		15-48	5-14	3-8	5	17	22	14	38	10	11	3	5	200		

FG % 1st Half: 7-24 29.2% 2nd half: 8-24 33.3% Game: 15-48 31.3%
3FG % 1st Half: 5-10 50.0% 2nd half: 0-4 0.0% Game: 5-14

► GAME BY GAME REVIEW (High Point, NC State, Arkansas-Pine Bluff, Mississippi Valley State)

Official Basketball Box Score – Game Totals – Final Statistics
High Point vs UAB
 11/26/15 4:00 pm at Hard Rock Hotel, Riviera Maya, Mexico

High Point 46 = 1-5

#	Player	FG-FGA	3-PT	FT-FTA	Rebounds			PF	TP	A	TO	Blk	Stl	Min
					Off	Def	Tot							
00	Hatfield, Haleigh	f 1-6	0-2	0-0	0	5	5	3	2	1	0	0	1	17
33	Allen, Aariel	c 0-1	0-0	0-0	1	1	2	4	0	1	3	1	1	19
01	Harris, Kat	q 1-2	0-0	0-0	1	1	2	0	2	0	2	0	0	6
03	Keys, Kaylah	g 6-14	1-4	1-2	0	4	4	1	14	0	1	0	2	33
10	Bockroath, Emma	g 5-12	2-4	0-0	3	0	3	12	0	1	0	2	30	
04	Davis, Ambryia	g 0-0	0-0	0-0	0	0	0	1	0	0	0	0	4	
33	Chandler, Kyrie	g 2-4	0-1	0-1	0	0	0	4	4	1	2	0	1	20
14	Morgan, Shea	g 1-5	0-1	3-3	1	3	4	3	5	1	4	0	1	30
21	Edwards, Lindsey	g 3-6	0-0	1-2	0	0	0	1	7	0	3	0	1	26
24	Currie, Kennedy	g 0-2	0-0	0-0	0	2	2	1	0	1	3	1	1	15
	Team				5	3	8							
Totals		19-52	3-12	5-8	11	19	30	21	46	5	19	2	10	200

FG % 1st Half: 12-30 40.0% 2nd half: 7-22 31.8% Game: 19-52 36.5%
 3FG % 1st Half: 0-4 0.0% 2nd half: 3-8 37.5% Game: 3-12 25.0%
 FT % 1st Half: 3-3 66.7% 2nd half: 3-5 60.0% Game: 5-8 62.5%

UAB 56 = 2-3

#	Player	FG-FGA	3-PT	FT-FTA	Rebounds			PF	TP	A	TO	Blk	Stl	Min
					Off	Def	Tot							
16	WINBORNE, Brittany	f 4-7	0-0	2-2	3	6	9	1	10	2	2	2	1	27
12	FARMER, Keonna	c 2-6	0-0	4-8	0	4	4	3	8	1	6	0	0	27
04	DUFELMEIER, Bianca	g 1-1	1-1	2-2	0	2	2	3	5	1	1	0	1	12
20	KUZMANIC, Deanna	g 4-12	2-8	1-1	0	0	0	1	11	0	3	1	4	35
21	BLACK, Chelsea	q 4-13	2-8	4-4	0	2	2	1	14	1	1	0	0	35
11	WILLIAMS, Janeka	g 0-2	0-1	0-0	0	0	0	0	0	0	1	0	0	2
14	LEWIS, Terra	g 1-3	0-0	0-0	1	1	2	2	0	0	0	0	1	9
22	GARLAND, Maya	g 1-4	0-2	0-0	2	0	2	2	2	3	1	0	0	27
23	ANDERSON, Kayla	g 2-2	0-0	0-0	7	1	8	0	4	0	1	2	0	15
24	RAWLS, Kara	g 0-0	0-0	0-0	0	0	0	0	0	0	0	0	0	2
41	WEBB, Dy'man	g 0-2	0-0	0-0	1	6	7	0	0	0	3	0	0	9
	Team				3	2	5							
Totals		19-52	5-18	13-17	17	24	41	13	56	9	19	5	7	200

FG % 1st Half: 13-31 41.9% 2nd half: 6-21 28.6% Game: 19-52 36.5%
 3FG % 1st Half: 5-15 33.3% 2nd half: 0-3 0.0% Game: 5-18 27.8%
 FT % 1st Half: 0-2 0.0% 2nd half: 13-15 86.7% Game: 13-17 76.5%

Officials: Luis Gonzalez, Jamilah Gregory, Israel Silva
 Technical fouls: High Point-None. UAB-None.
 Attendance: 133

Score by periods	1st	2nd	3rd	4th	Total	In Paint	Off TPO	2nd Chance	Fast Break	Bench
High Point	14	12	13	7	46	24	8	15	4	16
UAB	22	9	14	11	56	22	10	15	9	8

Lead FG - HIGHPT 4th-00:03, UAB 4th-05:39,
 Largest lead - HIGHPT by 2 1st-09:53, UAB by 13 4th-00:22.

Score tied - 2 times.
 Lead changed - 1 time.

Official Basketball Box Score – Game Totals – Final Statistics
UAB vs NC State
 11/27/15 4:00 pm at Hard Rock Hotel, Riviera Maya, Mexico

UAB 56 = 2-4

#	Player	FG-FGA	3-PT	FT-FTA	Rebounds			PF	TP	A	TO	Blk	Stl	Min
					Off	Def	Tot							
12	FARMER, Keonna	f 4-8	0-0	2-2	2	4	6	0	10	1	1	0	0	29
15	WINBORNE, Brittany	f 1-4	0-0	1-2	2	4	6	3	3	0	1	5	1	19
04	DUFELMEIER, Bianca	q 3-8	2-5	0-0	0	7	7	4	8	1	3	0	0	22
20	KUZMANIC, Deanna	g 4-13	1-7	0-0	0	6	6	2	9	3	1	0	1	34
21	BLACK, Chelsea	g 5-14	2-8	1-1	0	3	3	0	13	2	1	0	1	37
02	SINGLETON, Whydney	g 0-0	0-0	0-0	0	0	0	0	0	0	0	0	0	1
11	WILLIAMS, Janeka	g 0-2	0-0	0-2	1	0	1	0	0	0	1	0	0	7
14	LEWIS, Terra	g 1-5	0-0	0-0	2	0	2	4	2	2	2	0	0	14
22	GARLAND, Maya	g 0-0	0-0	0-0	0	0	0	0	2	0	1	0	0	5
23	ANDERSON, Kayla	g 5-7	0-0	0-0	0	2	2	2	10	0	0	1	2	21
41	WEBB, Dy'man	g 0-2	0-0	1-2	2	1	3	1	1	1	1	0	0	11
	Team				1	3	4							
Totals		23-63	5-20	5-9	10	30	40	18	56	11	12	6	5	200

FG % 1st Half: 11-31 35.5% 2nd half: 12-32 37.5% Game: 23-63 36.5%
 3FG % 1st Half: 3-11 27.3% 2nd half: 2-9 22.2% Game: 5-20 25.0%
 FT % 1st Half: 1-4 25.0% 2nd half: 4-5 80.0% Game: 5-9 55.6%

NC State 67 = 6-1

#	Player	FG-FGA	3-PT	FT-FTA	Rebounds			PF	TP	A	TO	Blk	Stl	Min
					Off	Def	Tot							
11	Jennifer Mathwin	f 4-12	1-6	2-2	4	3	7	1	11	1	0	0	1	0
25	Carlee Schuhmacher	c 2-8	0-2	0-1	2	4	6	4	4	0	0	0	0	22
03	Miah Spencer	g 2-5	0-1	5-8	2	9	11	1	9	5	0	0	0	4
04	Ashley Williams	g 1-5	1-5	0-0	1	1	2	3	3	1	0	0	0	37
22	Dominique Wilson	g 6-14	3-7	1-2	2	3	5	1	16	0	2	0	0	33
00	Camille Anderson	g 2-3	2-3	1-2	0	2	2	1	7	0	1	0	0	11
10	Ashley Eli	g 0-0	0-0	0-0	0	2	2	0	2	0	1	1	0	10
21	D.D Rogers	g 0-1	0-0	0-0	0	0	0	0	0	0	1	0	0	8
23	Amber Richardson	g 3-6	1-3	0-0	2	2	4	3	7	1	1	0	0	15
32	Akela Maize	g 0-0	0-0	1-2	0	0	0	0	0	1	0	0	0	2
44	Nae Nae Cole	g 4-11	0-0	1-3	1	2	3	2	9	0	1	0	0	17
	Team				1	2	3							
Totals		24-65	8-27	11-20	15	30	45	17	67	11	8	2	4	200

FG % 1st Half: 13-32 40.6% 2nd half: 11-33 33.3% Game: 24-65 36.9%
 3FG % 1st Half: 5-16 31.3% 2nd half: 3-11 27.3% Game: 8-27 29.6%
 FT % 1st Half: 8-13 61.5% 2nd half: 3-7 42.9% Game: 11-20 55.0%

Officials: Luis Gonzalez, Israel Silva, Maria Gearhart
 Technical fouls: UAB-None. NC State-None.
 Attendance: 133

Score by periods	1st	2nd	3rd	4th	Total	In Paint	Off TPO	2nd Chance	Fast Break	Bench
UAB	10	16	10	20	56	22	6	14	2	13
NC State	25	14	11	17	67	28	14	14	2	34

Lead FG - UAB 1st-02:54, NC State 3rd-05:39,
 Largest lead - UAB 2nd-05:39, NC State by 19 3rd-05:39.

Official Basketball Box Score – Game Totals – Final Statistics
Arkansas-Pine Bluff vs UAB
 12/3/15 7:00 pm at Bartow Arena

Arkansas-Pine Bluff 32 = 3-4

#	Player	FG-FGA	3-PT	FT-FTA	Rebounds			PF	TP	A	TO	Blk	Stl	Min
					Off	Def	Tot							
25	HEAD, Myra	f 5-17	0-0	0-0	1	6	7	4	10	0	1	0	0	34
05	HARRIS, Shawntayla	f 0-6	0-0	0-0	1	1	2	3	0	2	1	0	0	15
31	BREWTON, Destiny	q 3-12	0-0	2-3	0	1	1	2	8	0	5	0	0	31
10	RICHARDSON, Ajia	g 0-4	0-1	0-0	0	1	1	0	0	1	0	0	0	20
21	SAPP, Nia	q 0-0	0-0	0-0	0	1	1	1	0	0	0	0	0	12
04	RICHARDSON, Kye	g 0-1	0-0	0-0	0	0	0	0	0	0	0	0	0	9
06	MCCEE, Tyisha	g 0-2	0-0	0-2	2	0	2	2	0	0	0	0	0	9
14	DANIEL, Ashlee	g 0-2	0-0	0-0	0	0	0	3	0	1	0	0	0	12
20	WRIGHT, Cassidy	g 0-4	0-4	1-2	0	1	1	0	1	0	1	0	0	17
24	RICHARDSON, Diamond	g 2-6	1-3	6-7	0	1	1	2	11	0	1	0	1	25
30	MUNIR, Atriah	g 1-6	0-1	0-0	0	3	3	5	2	0	0	0	0	14
31	VELASQUEZ, Ashley	g 0-0	0-0	0-0	0	2	2	0	0	0	0	0	0	2
33	ROBERTS, Hannah	g 0-0	0-0	0-0	0	1	1	1	0	0	0	0	0	6
34	JOHNSON, Jasmine	g 0-0	0-0	0-0	0	0	0	0	0	0	0	0	0	1
	Team				3	4	7							
Totals		11-60	1-9	9-14	7	22	29	32	57	5	10	0	1	200

FG % 1st Half: 6-34 17.6% 2nd half: 3-26 11.5% Game: 11-60 18.3%
 3FG % 1st Half: 0-7 0.0% 2nd half: 1-2 50.0% Game: 1-9 11.1%
 FT % 1st Half: 1-1 100.0% 2nd half: 8-13 61.5% Game: 9-14 64.3%

UAB B2 = 3-4

#	Player
---	--------

▶ GAME BY GAME REVIEW (Troy, Samford, Middle Tennessee, UTSA)

Official Basketball Box Score – Game Totals – Final Statistics

Troy vs UAB
12/18/15 7 p.m. at Birmingham, Ala. (Bartow Arena)

Troy 67 • 4-4

##	Player	Total	3-Ptr		Rebounds			PF	TP	A	TO	Blk	Stl	Min
			FG-FGA	FG-FGA	FT-FTA	Off	Def							
f	Ramirez, Caitlyn	6-8	1-2	0-2	1	4	5	5	13	1	3	0	1	24
f	Fils-Aime, LaTia	4-8	0-0	1-2	1	5	6	2	9	0	1	2	1	24
q	Mendoza, Amanda	1-2	1-2	1-2	0	1	1	1	4	D	1	0	0	11
g	Beverly Kelley, A.	6-18	2-6	2-2	1	3	4	3	16	3	2	0	3	28
q	Reid, Rachel	1-8	0-5	0-0	2	1	3	2	2	D	1	0	0	10
l	Chills, Jayla	1-2	1-2	0-0	1	0	1	0	3	0	1	1	0	14
l	Saunders, Az'Lee'	1-6	0-1	3-5	2	1	3	1	5	3	3	0	2	23
l	Banks, Claressa	2-4	1-1	2-2	0	0	0	3	7	1	0	1	1	13
l	Gibbs, Tai'Kierra	2-8	0-3	0-1	1	0	1	3	4	D	4	1	1	17
l	Upshaw, Amahni	0-1	0-0	0-0	1	0	1	0	0	0	1	0	0	4
l	Emerson, Kristen	1-5	0-1	0-0	4	2	6	0	2	D	1	0	1	11
l	Johnson, Casie	0-0	0-0	0-0	0	3	3	0	0	0	0	0	0	8
l	Williams, Dajia	1-3	0-0	0-0	1	0	1	3	2	D	2	0	0	12
l	Day, Lauren	0-1	0-0	0-0	0	0	0	0	0	0	0	0	0	1
Team						3	3	6						
Totals		26-74	6-23	9-16	18	23	41	23	67	8	20	5	10	200

FG % 1st Half: 11-32 34.4% 2nd half: 15-42 35.7% Game: 26-74 35.1%
 3FG % 1st Half: 3-11 27.3% 2nd half: 3-12 25.0% Game: 6-23 26.1%
 FT % 1st Half: 4-5 80.0% 2nd half: 5-11 45.5% Game: 9-16 56.3%

UAB 89 • 6-4

##	Player	Total	3-Ptr		Rebounds			PF	TP	A	TO	Blk	Stl	Min
			FG-FGA	FG-FGA	FT-FTA	Off	Def							
f	FARMER, Keonna	5-8	0-0	2-6	1	6	7	1	12	3	4	0	3	25
f	WINBORNE, Brittany	6-10	0-0	2-2	2	8	10	2	14	0	1	1	0	32
q	DUFFELMEIER, Bianca	2-6	1-5	0-0	0	3	3	2	5	7	2	0	2	27
g	KUZMANIC, Deanna	7-14	5-8	0-0	0	5	4	15	3	4	0	3	32	
q	BLACK, Chelsea	9-14	5-7	8-8	0	2	2	1	31	5	3	0	0	35
q	SINGLETON, Whitney	0-0	0-0	1-2	0	3	3	1	1	0	2	0	1	7
l	WILLIAMS, Janeka	0-0	0-0	0-0	0	0	0	0	0	0	0	0	0	1
l	LEWIS, Terra	0-0	0-0	1-2	0	0	0	0	1	0	0	0	0	1
l	GARLAND, Maya	0-2	0-2	0-0	0	0	0	3	0	3	1	0	1	17
l	ANDERSON, Kayla	0-1	0-0	0-0	1	2	3	2	0	0	1	0	0	6
l	RAWLS, Kara	3-3	0-0	0-1	1	2	3	1	6	2	2	0	0	12
l	WEBB, Dyan	0-1	0-0	0-0	0	1	1	0	0	1	0	0	1	5
Team						2	2	4						
Totals		32-58	11-22	14-21	7	34	41	17	89	24	20	1	11	200

FG % 1st Half: 20-35 57.1% 2nd half: 12-24 50.0% Game: 32-58 54.2%
 3FG % 1st Half: 9-15 60.0% 2nd half: 2-7 28.6% Game: 11-22 50.0%
 FT % 1st Half: 4-6 66.7% 2nd half: 10-15 66.7% Game: 14-21 66.7%

Officials: Technical fouls: Troy=None. UAB=None.
 Attendance: 258

Score by periods	1st	2nd	3rd	4th	Total
UAB	10	10	16	22	67
Troy	10	10	16	22	67

Official Basketball Box Score – Game Totals – Final Statistics

UAB vs South Alabama
12/13/15 2 p.m. at Mobile, Ala. (Mitchell Center)

UAB 53 • 5-4

##	Player	Total	3-Ptr		Rebounds			PF	TP	A	TO	Blk	Stl	Min
			FG-FGA	FG-FGA	FT-FTA	Off	Def							
f	FARMER, Keonna	3-4	0-0	4-5	0	5	5	2	10	0	2	0	0	27
f	WINBORNE, Brittany	3-7	0-0	6-6	3	12	15	3	12	0	2	0	1	33
q	DUFFELMEIER, Bianca	0-7	0-6	0-0	1	6	7	0	0	3	2	0	2	30
g	LEWIS, Terra	0-2	0-0	0-0	0	0	0	3	0	1	1	0	0	16
g	KUZMANIC, Deanna	8-20	2-8	2-2	1	1	2	1	20	0	1	0	0	34
q	SINGLETON, Whitney	1-3	1-3	0-2	0	1	1	1	3	0	1	0	0	8
l	WILLIAMS, Janeka	0-1	0-1	0-0	0	1	1	1	0	0	1	0	0	5
l	GARLAND, Maya	2-5	0-2	0-2	4	5	9	2	4	2	1	0	1	27
l	ANDERSON, Kayla	1-1	0-0	1-2	1	2	3	2	3	0	2	1	1	7
l	RAWLS, Kara	0-3	0-0	0-0	0	2	2	0	0	0	0	0	1	9
l	WEBB, Dyan	0-0	0-0	1-2	0	0	0	0	1	0	0	0	1	4
Team						1	0	1						
Totals		18-53	3-20	14-21	11	35	46	15	53	6	15	1	7	200

FG % 1st Half: 9-28 32.1% 2nd half: 9-25 36.0% Game: 18-53 34.0%
 3FG % 1st Half: 1-8 12.5% 2nd half: 2-12 16.7% Game: 3-20 15.0%
 FT % 1st Half: 4-10 40.0% 2nd half: 10-11 90.9% Game: 14-21 66.7%

South Alabama 39 • 2-5

##	Player	Total	3-Ptr		Rebounds			PF	TP	A	TO	Blk	Stl	Min
			FG-FGA	FG-FGA	FT-FTA	Off	Def							
f	Giulroy, LaNectra	4-11	0-0	0-0	0	4	4	2	8	0	1	0	0	21
c	Hall, India	0-3	0-0	0-0	0	3	3	1	0	0	1	2	0	15
q	Davis, Colby	2-7	1-4	1-3	0	3	3	3	6	1	2	0	0	25
g	Miller, Juliann	0-3	0-1	1-4	0	3	3	2	1	1	3	0	1	31
g	Perrymon, Genesis	2-7	1-3	0-0	0	3	3	1	5	3	4	4	3	35
g	Towne, Jennifer	1-2	0-0	1-2	0	0	0	2	3	1	1	0	0	13
l	Givens, Alyssa	0-2	0-1	0-2	0	0	0	1	0	0	2	0	0	14
l	Autio, Erin	6-11	4-8	0-0	1	4	5	3	16	0	0	1	0	29
l	Ellis, Chyna	0-0	0-0	0-2	0	3	3	1	0	0	1	0	1	17
Team						0	3	3						
Totals		15-46	6-17	3-13	1	26	27	16	39	6	15	7	5	200

FG % 1st Half: 7-25 28.0% 2nd half: 8-21 38.1% Game: 15-46 32.6%
 3FG % 1st Half: 2-8 25.0% 2nd half: 4-9 44.4% Game: 6-17 35.3%
 FT % 1st Half: 1-4 25.0% 2nd half: 2-9 22.2% Game: 3-13 23.1%

Officials: Mary Day, Darci Doll, Michael Boman
 Technical fouls: UAB=None. South Alabama=None.
 Attendance: 419

Score by periods	1st	2nd	3rd	4th	Total
UAB	13	10	19	11	53
South Alabama	10	7	15	39	

Score tied - 1 time.
 Lead changed - 2 times.

Official Basketball Box Score – Game Totals – Final Statistics

UAB vs Middle Tennessee
01/03/16 2:00 PM at Murfreesboro, Tenn.

UAB 40 • 7-5, 0-1

##	Player	Total	3-Ptr		Rebounds			PF	TP	A	TO	Blk	Stl	Min
			FG-FGA	FG-FGA	FT-FTA	Off	Def							
f	FARMER, Keonna	2-6	0-0	2-2	0	3	3	0	6	1	5	1	0	27
f	WINBORNE, Brittany	1-3	0-0	0-0	3	2	5	2	2	0	4	0	0	19
q	DUFFELMEIER, Bianca	1-3	1-3	0-0	2	0	2	2	3	2	1	0	2	20
g	KUZMANIC, Deanna	2-12	0-6	0-0	0	1	1	1	4	2	2	0	0	35
q	BLACK, Chelsea	2-4	1-1	4-6	0	2	2	0	9	D	1	0	0	31
q	SINGLETON, Whitney	0-0	0-0	2-2	0	0	0	0	2	0	1	0	0	4
l	WILLIAMS, Janeka	0-0	0-0	0-0	0	0	0	0	0	0	2	0	0	4
l	LEWIS, Terra	0-1	0-0	0-8	0	1	1	0	6	2	2	0	0	19
l	GARLAND, Maya	0-1	0-1	0-0	1	0	1	0	1	0	4	0	0	8
l	ANDERSON, Kayla	3-3	0-0	1-2	1	4	5	3	7	0	3	5	0	22
l	RAWLS, Kara	0-0	0-0	0-0	0	0	0	2	0	0	0	0	0	3
l	WEBB, Dyan	0-2	0-0	1-2	2	4	6	4	1	0	0	1	0	7
Team						0	1	1						
Totals		11-35	2-11	16-22	9	18	27	18	40	7	25	7	2	199

FG % 1st Half: 8-17 47.1% 2nd half: 3-18 16.7% Game: 11-35 31.4%
 3FG % 1st Half: 1-5 20.0% 2nd half: 1-6 16.7% Game: 2-11 18.2%
 FT % 1st Half: 8-12 66.7% 2nd half: 8-10 80.0% Game: 16-22 72.7%

Middle Tennessee 68 • 7-5, 1-0

##	Player	Total	3-Ptr		Rebounds			PF	TP	A	TO	Blk	Stl	Min
			FG-FGA	FG-FGA	FT-FTA	Off	Def							
f	JOHNSON, Alex	0-3	0-0	0-2	2	1	3	4	0	0	1	0	0	10
q	LYON, Gabby	2-3	0-0	0-0	2	2	4	4	4	0	2	0	2	36
q	EDWARDS, Brea	3-8	2-5	7-8	3	4	7	4	15	2	1	0	1	27
q	PETTY, Ty	7-10	1-2	0-0	0	0	0	3	15	4	1	0	1	31
g	JONES, Olivia	5-15	2-5	5-7	1	5	6	0	17	5	3	0	2	36
g	GISGOM, Abbey	2-6	1-2	0-0	1	2	3	0	5	1	0	0	3	10
l	LOURO, Jess	0-0	0-0	0-0	0	0	0	0	0	0	0	0	0	1
l	MAJORS, Jordan	0-0	0-0	0-0	0	0	0	0	0	0	0	0	0	1
l	COLLIER, Katie	0-0	0-0	0-0	1	0	1	1	0	0	0	0	0	4
l	SMITH, Alex	0-0	0-0	0-0	0	0	0	0	0	0	1	0	0	0
l	REUTER, Rebecca	2-9	0-1	0-0	2	4	4	4	4	2	2	0	0	20
l	PORTER, Tianna	4-6	0-0	0-0	3	2	5	3	8	0	1	1	0	12
l	WARDEN, Caroline	0-0	0-0	0-0	0	0	0	1	0	0	0	0	0	4
Team						3	0	3						
Totals		25-60	6-15	12-17	18	18	36	24	68	14	13	1	9	200

FG % 1st Half: 14-31 45.2% 2nd half: 11-29 37.9% Game: 25-60 41.7%
 3FG % 1st Half: 3-7 42.9% 2nd half: 3-8 37.5% Game: 6-15 40.0%
 FT % 1

▶ GAME BY GAME REVIEW (UTEP, Old Dominion)

Official Basketball Box Score - Game Totals - Final Statistics UAB vs UTEP 1/10/16 5:02 p.m. at El Paso, Texas (Don Haskins Center)

UAB 54 - 7-7, 0-3 C-USA

#	Player	Total			3-Ptr			Rebounds			PF	TP	A	TO	Bk	Stl	Min
		FG	FGA	FT	FTA	FG	FGA	FT	FTA	Off							
15	WINBORNE, Brittany	f	3-5	0-0	2-2	4	10	14	3	8	2	1	4	0	36		
23	ANDERSON, Kayla	f	0-3	0-0	1-2	1	1	2	3	1	0	3	1	1	17		
04	DUFELMEIER, Bianca	g	1-6	1-3	0-0	4	4	8	1	3	2	5	0	0	24		
20	KUZMANIC, Deanna	g	3-11	2-5	0-0	0	5	3	8	1	6	1	0	35			
21	BLACK, Chelseae	g	6-18	4-8	0-1	0	1	1	2	16	2	6	0	1	40		
14	LEWIS, Terra	g	3-6	1-2	3-4	1	0	1	3	10	2	3	0	3	21		
22	GARLAND, Maya	g	0-0	0-0	0-0	0	0	0	0	0	0	0	0	0	0		
24	RAWLS, Kara	g	2-2	0-0	0-2	0	3	3	2	4	0	1	0	0	6		
41	WEBB, Dy'man	g	2-6	0-0	0-2	1	2	3	4	0	0	0	0	0	21		
Team																	
Totals			20-57	8-18	6-13	13	29	42	20	54	9	25	6	5	200		
1st FG %	6-34	17.6%	2nd FG %	5-14	35.7%	3rd FG %	4-13	30.8%	4th FG %	5-16	31.3%	Game	20-57	35.1%	Deadball Rebounds	8	
1st 3FG %	3-5	60.0%	2nd 3FG %	1-5	20.0%	3rd 3FG %	2-4	50.0%	4th 3FG %	0-8	0.0%	Game	0-18	0.0%			
1st FT %	1-3	33.3%	2nd FT %	1-5	20.0%	3rd FT %	2-4	50.0%	4th FT %	0-2	0.0%	Game	6-13	46.2%			

UTEP 62 - 13-1, 4-0 C-USA

#	Player	Total			3-Ptr			Rebounds			PF	TP	A	TO	Bk	Stl	Min
		FG	FGA	FT	FTA	FG	FGA	FT	FTA	Off							
15	DOBROWOLSKA, Agata	f	0-0	0-0	0-0	0	0	0	2	0	2	0	2	0	1	8	
34	KENNEDY, Lawna	f	0-5	0-0	1-2	1	2	3	0	1	0	1	0	1	15		
03	BREEDLOVE, Starr	g	1-6	0-0	0-0	0	2	2	4	2	0	4	0	1	19		
02	TURNER, Cameasha	g	4-9	0-3	5-6	3	8	11	2	13	1	2	0	8	35		
24	NASH, Jenzel	g	7-17	0-0	0-1	1	5	6	3	14	2	0	0	3	34		
04	MCKINNEY, Lulu	g	1-3	0-2	2-2	0	2	2	3	4	1	1	0	1	22		
10	ZAPART, Wiktoria	g	0-0	0-0	0-0	0	1	1	0	0	0	0	0	3			
12	TAYLOR, Sparkle	g	7-13	0-0	7-10	2	2	4	1	21	2	2	0	1	28		
26	KIRSTEINE, Anete	g	0-0	0-0	0-0	0	0	0	0	0	0	0	0	3			
32	PARKER, Chrishauna	g	0-1	0-0	0-0	0	2	2	2	0	2	0	0	13			
33	MCCANTS, Daeshianna	g	0-0	0-0	0-0	0	1	1	0	0	0	0	0	3			
40	EDUARDO, Rudiane	g	0-1	0-0	0-0	1	0	1	0	0	0	0	0	2			
42	SEDA, Tamara	g	3-7	0-0	1-2	2	2	4	2	7	0	2	0	15			
Team																	
Totals			23-62	0-8	16-23	13	28	41	21	62	8	14	0	16	200		
1st FG %	5-17	29.4%	2nd FG %	2-14	14.3%	3rd FG %	7-18	38.9%	4th FG %	9-13	69.2%	Game	23-62	37.3%	Deadball Rebounds	4	
1st 3FG %	0-0	0.0%	2nd 3FG %	0-0	0.0%	3rd 3FG %	0-0	0.0%	4th 3FG %	0-0	0.0%	Game	0-0	0.0%			
1st FT %	1-3	33.3%	2nd FT %	0-8	0.0%	3rd FT %	1-2	50.0%	4th FT %	6-10	60.0%	Game	16-23	69.6%			

Officials: Scotty Hermann, Teresa Turner, Katie Resnie
Technical fouls: UAB-None. UTEP-None.
Attendance: 1512

Score by periods	1st	2nd	3rd	4th	Total
UAB	15	13	14	12	54
UTEP	11	10	15	26	62

	In	Off	2nd	Fast	Bench
Points	20	11	7	2	16
UAB	22	24	6	10	32
UTEP					

Lead FG - UAB 4th-01:15, UTEP 4th-01:57.
Largest lead - UAB by 7 2nd-04:32, UTEP by 11 4th-00:57.
UAB led for 26:13. UTEP led for 09:15. Game was tied for 02:22.

Score tied - 2 times.
Lead changed - 6 times.

Official Basketball Box Score - Game Totals - Final Statistics Old Dominion vs UAB

1/14/16 7 p.m. at Bartow Arena (Birmingham, Ala.)

Old Dominion 55 - 6-10, 2-2

#	Player	Total			3-Ptr			Rebounds			PF	TP	A	TO	Bk	Stl	Min
		FG	FGA	FT	FTA	FG	FGA	FT	FTA	Off							
40	YOUNG, Destinee	f	5-14	0-0	0-1	6	2	8	2	10	2	0	1	1	34		
23	AJEMBA, Ije	c	3-9	0-0	0-0	3	4	7	0	6	0	2	0	2	21		
03	BERNARDECO, Carolina	g	0-1	0-1	0-0	0	0	0	0	4	4	0	1	25			
28	SIMMS, Jennie	g	9-14	2-4	1-2	4	4	8	3	21	2	6	1	1	36		
30	JACKSON, Ashley	g	1-2	0-0	0-0	1	1	2	1	2	0	2	0	17			
02	TIMMONS, Makayla	g	0-2	0-1	0-0	1	1	2	1	0	2	1	1	1	12		
06	SMITH, Gianna	g	0-1	0-1	0-0	0	1	1	0	0	0	0	0	7			
14	HOLOPAINEN, Annika	g	5-7	0-1	0-0	0	3	3	2	10	0	0	0	1	25		
20	BROWN, Keyana	g	2-7	2-7	0-0	0	0	0	0	6	0	0	0	0	16		
24	YOUNGER, LaQuanda	g	0-2	0-1	0-0	0	0	0	0	0	1	1	0	0	7		
Team																	
Totals			25-59	4-16	1-3	17	20	37	9	55	11	17	3	7	200		
1st FG %	14-31	45.2%	2nd FG %	11-28	39.3%	Game	25-59	42.4%	Deadball Rebounds	8							
1st 3FG %	3-7	42.9%	2nd 3FG %	1-9	11.1%	Game	4-16	25.0%									
1st FT %	0-1	0.0%	2nd FT %	1-2	50.0%	Game	1-3	33.3%									

UAB 58 - 8-7, 1-3

#	Player	Total			3-Ptr			Rebounds			PF	TP	A	TO	Bk	Stl	Min
		FG	FGA	FT	FTA	FG	FGA	FT	FTA	Off							
15	WINBORNE, Brittany	f	4-8	0-0	0-0	4	2	6	0	8	4	1	2	0	35		
23	ANDERSON, Kayla	f	1-1	0-0	0-0	1	2	3	0	2	2	1	1	2	19		
14	LEWIS, Terra	g	3-7	1-2	0-0	0	0	0	3	7	2	5	0	0	22		
20	KUZMANIC, Deanna	g	7-10	3-5	0-0	0	4	3	17	2	2	0	2	29			
21	BLACK, Chelseae	g	6-16	2-7	0-0	0	2	2	0	14	1	2	0	0	37		
04	DUFELMEIER, Bianca	g	1-3	0-1	0-0	0	2	2	2	3	0	0	0	13			
12	FARMER, Keonna	g	4-7	0-0	0-0	0	1	1	1	8	1	3	0	0	17		
22	GARLAND, Maya	g	0-1	0-1	0-0	0	0	0	1	0	0	0	1	0	18		
24	RAWLS, Kara	g	0-1	0-0	0-0	1	3	4	0	0	0	0	0	1	10		
Team																	
Totals			26-54	6-16	0-0	8	19	27	10	58	15	15	3	5	200		
1st FG %	17-34	50.0%	2nd FG %	9-20	45.0%	Game	26-54	48.1%	Deadball Rebounds	0							
1st 3FG %	5-11	45.5%	2nd 3FG %	1-9	11.1%	Game	6-16	37.5%									
1st FT %	0-0	0.0%	2nd FT %	0-0	0.0%	Game	0-0	0.0%									

Officials: Kylie Galloway, Craig Miller, Royce Blevins
Technical fouls: Old Dominion-None. UAB-None.
Attendance: 226

Score by periods	1st	2nd	3rd	4th	Total
Old Dominion	15	16	11	13	55
UAB	20	19	6	13	58

	In	Off	2nd	Fast	Bench
Points	36	13	13	4	16
ODU	26	16	13	2	30
UAB					

Lead FG - ODU 4th-00:36, UAB 4th-01:15.
Largest lead - ODU None, UAB by 9 1st-05:41.
ODU led for 00:00. UAB led for 38:04. Game was tied for 01:56.

Score tied - 8 times.
Lead changed - 13 times.

Official Basketball Box Score - Game Totals - Final Statistics Charlotte vs UAB

1/16/16 2 p.m. at Birmingham, Ala. (Bartow Arena)

Charlotte 57 - 9-7, 2-3

#	Player	Total			3-Ptr			Rebounds			PF	TP	A	TO	Bk	Stl	Min
		FG	FGA	FT	FTA	FG	FGA	FT	FTA	Off							
20	GORDON, Kira	f	5-15	0-5	6-9	4	3	7	1	16	4	1	1	0	40		
32	ALEXANDER, Alexis	f	5-15	0-0	1-2	1	3	4	5	11	0	1	0	1	26		
01	GREGORY, Ciara	g	1-7	1-6	0-0	0	0	1	3	0	2	0	0	24			
21	WEBSTER, Lefty	g	5-12	2-7	2-2	0	1	1	2	14	0	1	1	3	40		
24	HUNTER, Grace	g	3-6	0-0	4-5	7	6	13	0	10	2	1	0	30			
00	RANSOM, Amaya	g	0-2	0-1	0-0	0	0	0	0	0	0	0	0	12			
11	MCKAY, Mintrall	g	0-1	0-0	0-0	0	1	1	3	0	0	0	0	14			
12	DEMPESEY, Griffin	g	1-1	1-1	0-0	0	0	0	2	3	1	3	0	14			
Team																	
Totals			20-59	4-2													

▶ 2015-16 COMBINED STATISTICS

2015-16 UAB Women's Basketball UAB Combined Team Statistics (as of Jan 21, 2016) All games

RECORDS:	OVERALL	HOME	AWAY	NEUTRAL
ALL GAMES	10-7	7-0	2-6	1-1
CONFERENCE	3-3	2-0	1-3	0-0
NON-CONFERENCE	7-4	5-0	1-3	1-1

#	Player	gp-gs	min	pts	Total		3-Point		F-Throws		Rebounds					pts	avg					
					fg-tpa	fg%	3fg-tpa	3fg%	f-th	f%	off	def	tot	avg	pf			blk	stl			
21	BLACK, Chelsea	16-16	542	33.8	72-180	.408	31-85	.365	42-48	.875	3	25	28	1.8	14	8	42	2.6	1	11	217	13.6
20	KUZMANIC, Deanna	17-17	558	32.8	86-206	.417	46-118	.390	6-10	.600	4	52	56	3.3	30	0	30	3.0	8	18	224	13.2
15	WINDORNE, Brittany	17-17	493	29.8	64-118	.546	0-8	.000	32-46	.696	62	108	162	9.5	40	2	38	4.1	27	18	160	9.4
12	FARMER, Keonna	16-13	355	22.2	56-129	.434	0-1	.000	21-43	.488	25	64	89	5.6	29	0	20	4.9	3	10	133	8.3
04	DUFELMEIER, Bianca	17-14	352	20.7	32-87	.368	17-58	.293	4-4	1.000	12	52	64	3.8	26	8	46	2.7	1	19	85	5.0
14	LEWIS, Tierra	17-4	237	13.9	24-53	.453	4-9	.444	18-27	.667	9	15	24	1.4	21	0	20	2.5	1	7	70	4.1
23	ANDERSON, Kayla	17-4	217	12.8	23-42	.548	0-8	.000	6-11	.545	20	25	45	2.6	33	8	7	1.9	22	7	52	3.1
24	RAWLS, Kara	15-0	143	9.5	18-37	.486	0-1	.000	5-10	.500	8	35	43	2.9	16	0	7	5	1	8	41	2.7
41	WEBB, Dyanan	15-8	154	10.3	11-39	.282	0-8	.000	12-21	.571	13	27	40	2.7	20	8	5	1.0	2	2	34	2.3
02	SINGLETON, Whytney	10-0	67	6.7	5-18	.278	4-13	.308	6-13	.462	0	8	8	0.8	4	0	4	5	1	2	20	2.0
22	GARLAND, Maya	16-8	225	14.1	12-32	.375	4-17	.235	2-6	.333	16	19	35	2.2	14	8	16	2.0	0	5	30	1.9
11	WILLIAMS, Janeka	11-0	50	4.5	0-12	.000	0-5	.000	2-6	.333	3	3	6	0.5	3	0	3	9	0	2	2	0.2
05	MCGRAM, Lauren	2-8	6	3.8	0-2	.000	0-1	.000	0-2	.000	0	1	1	0.5	1	8	8	0	0	0	0	0.0
Team											35	44	79				5					
Total.....		17	338		403-950	.424	106-308	.344	156-247	.632	210	478	588	40.0	251	2	238	274	67	98	1068	62.8
Opponents.....		17	340		367-979	.375	80-280	.286	132-220	.600	178	381	559	32.9	281	-	173	228	55	117	946	55.6

TEAM STATISTICS	UAB	OPP	Date	Opponent	Score	Att
SCORING	1888	946	11/03/15	at Auburn	L 71-85	3118
Points per game	62.8	56.6	11/05/15	at Belmont	L 62-63	457
Scoring margin	+7.2	-	11/09/15	SOUTH CAROLINA STATE	W 71-38	8
FIELD GOALS-ATT	403-950	367-979	11/22/15	at Florida State	L 44-84	2294
Field goal pct.	.424	.375	11/26/15	vs High Point	W 56-46	133
3 POINT FG-ATT	106-308	80-280	11/27/15	vs NC State	L 56-67	133
3-point FG pct.	.344	.286	12/01/15	ARKANSAS-PINE BLUFF	W 82-32	366
3-pt FG made per game	6.2	4.7	12/05/15	MISSISSIPPI VALLEY STATE	W 80-33	286
FREE THROWS-ATT	156-247	132-220	12/09/15	at South Alabama	W 53-29	419
Free throw pct.	.632	.600	12/08/15	TROY	W 89-67	258
F-Throws made per game	9.2	7.8	12/11/15	SANFORD	W 61-41	323
REBOUNDS	680	539	- 01/03/16	at Middle Tennessee	L 40-68	3811
Rebounds per game	40.0	32.9	- 1/7/16	at UTSA	L 52-54	387
Rebounding margin	+7.1	-	- 1/10/16	at UTEP	L 54-62	1512
ASSISTS	230	173	- 1/14/16	OLD DOMINION	W 58-55	226
Assists per game	13.5	10.2	- 1/16/16	CHARLOTTE	W 75-57	473
TURNOVERS	274	226	- 1/21/16	at Rice	W 64-55	385
Turnovers per game	16.1	13.4				
Turnover margin	-2.7	-				
Assist/Turnover ratio	0.8	0.8				
STEALS	98	117				
Steals per game	5.8	6.9				
BLOCKS	67	55				
Blocks per game	3.9	3.2				
ATTENDANCE	1932	12681				
Home games-Avg/Game	7-276	8-1562				
Neutral site-Avg/Game	-	2-133				

* - Conference game

Score by Periods	1st	2nd	3rd	4th	Total
UAB	276	281	256	255	1068
Opponents	236	217	242	251	946



► 2015-16 CONFERENCE ONLY STATISTICS

2015-16 UAB Women's Basketball UAB Combined Team Statistics (as of Jan 21, 2016) Conference games

RECORDS:	OVERALL	HOME	AWAY	NEUTRAL
ALL GAMES	9-3	2-0	1-3	0-0
CONFERENCE	9-3	2-0	1-3	0-0
NON-CONFERENCE	0-0	0-0	0-0	0-0

#	Player	gp-gs	min	avg	Total		3-Point		F-Throws		Rebounds					pts	avg					
					fg-pts	fg%	3fg-pts	3fg%	ft-fts	ft%	off	def	tot	avg	pf			dq	e	to	blk	stl
20	KUZMANOV, Desana	6-6	205	34.2	51-70	.443	16-29	.410	1-3	.333	1	19	20	3.3	9	11	12	11	2	5	79	13.2
21	BLACK, Chelsea	6-6	211	35.2	25-65	.385	13-31	.419	14-19	.737	1	6	7	1.2	5	8	12	1	1	77	12.8	
15	WIMBORNE, Brittany	6-6	198	31.7	21-40	.525	0-11	.000	11-15	.733	21	36	57	9.5	13	14	16	9	2	53	8.8	
14	LEWIS, Terra	6-3	137	22.8	15-32	.469	2-6	.333	10-16	.625	5	6	13	2.2	7	11	16	0	4	42	7.0	
12	FARMER, Keonra	5-2	76	15.2	9-26	.346	0-11	.000	2-2	1.000	4	18	14	2.8	6	4	16	2	1	20	4.0	
23	ANDERSON, Kayla	6-4	117	19.5	8-17	.471	0-0	.000	5-8	.625	6	12	18	3.0	15	6	9	12	3	21	3.5	
24	HAMLS, Kasa	5-11	47	9.4	8-14	.571	0-11	.000	0-2	.000	2	18	12	2.4	9	2	1	0	5	16	3.2	
04	DUFELMEIER, Bianca	6-3	103	17.2	8-23	.348	3-13	.231	0-0	.000	7	10	17	2.8	10	11	11	0	6	19	3.2	
41	WEBB, Dyanari	4-11	58	12.5	4-12	.333	0-11	.000	2-6	.333	3	11	14	3.5	13	11	2	2	10	2.5		
02	SINGLETON, Whytney	2-0	6	3.0	0-0	.000	0-0	.000	2-2	1.000	0	0	0	0.0	0	0	2	0	0	2	1.0	
22	GARLAND, Maya	5-11	51	18.2	2-7	.286	0-4	.000	0-0	.000	4	3	7	1.4	4	11	6	0	1	4	0.8	
11	WILLIAMS, Janeka	2-0	6	3.0	0-0	.000	0-0	.000	0-0	.000	0	0	0	0.0	0	0	4	0	0	0	0.0	
Team											9	16	25				1					
Total.....		6	1195		131-306	.428	34-93	.366	47-73	.644	63	141	204	34.0	91	1	68	107	28	27	343	57.2
Opponents.....		6	1208		157-344	.398	20-81	.247	57-83	.687	78	126	284	34.0	95	-	58	82	11	43	351	58.5

TEAM STATISTICS	UAB	OPP	Date	Opponent	Score	Att	
SCORING	343	351	-	11/03/16	at Middle Tennessee	L 40-68	3911
Points per game	57.2	58.5	-	1/7/16	at UTSA	L 52-54	387
Scoring margin	-1.3	-	-	1/10/16	at UTEP	L 54-62	1512
FIELD GOALS-ATT	131-306	157-344	-	1/14/16	OLD DOMINION	W 58-55	226
Field goal pct	.428	.398	-	1/16/16	CHARLOTTE	W 75-57	473
3 POINT FG-ATT	34-93	20-81	-	1/21/16	at Rice	W 64-55	385
3-point FG pct	.366	.247	*-	Conference game			
3-pt FG made per game	5.7	3.3					
FREE THROWS-ATT	47-73	57-83					
Free throw pct	.644	.687					
F-Throws made per game	7.8	9.5					
REBOUNDS	204	284					
Rebounds per game	34.0	34.0					
Rebounding margin	+8.0	-					
ASSISTS	68	59					
Assists per game	11.3	9.8					
TURNOVERS	187	82					
Turnovers per game	17.8	13.7					
Turnover margin	-4.2	-					
Assist/turnover ratio	0.6	0.7					
STEALS	27	43					
Steals per game	4.5	7.2					
BLOCKS	28	11					
Blocks per game	4.7	1.8					
ATTENDANCE	629	6065					
Home games-Avg/Game	2-350	4-1509					
Neutral site-Avg/Game	-	11-0					

Score by Periods	1st	2nd	3rd	4th	Total
UAB	96	89	78	80	343
Opponents	89	70	90	102	351

► 2015-16 AWAY STATISTICS

2015-16 UAB Women's Basketball UAB Combined Team Statistics (as of Jan 21, 2016) Away games

RECORDS:	OVERALL	HOME	AWAY	NEUTRAL
ALL GAMES	2-6	0-0	2-6	0-0
CONFERENCE	1-3	0-0	1-3	0-0
NON-CONFERENCE	1-3	0-0	1-3	0-0

#	Player	gp-gs	min	pts	Total		3-Point		F-Throws		Rebounds											
					fg-pts	fg%	3fg-pts	3fg%	f-th	f%	off	def	tot	avg	pf	sh	a	to	blk	stl	pts	avg
28	KUZMANIC, Deanna	8-8	275	34.4	58-98	.388	19-54	.352	4-7	.571	1	16	17	2.1	13	8	12	13	2	6	99	12.4
21	BLACK, Chelsea	7-7	242	34.6	27-75	.360	14-37	.378	15-19	.789	2	6	10	1.4	9	0	13	15	1	3	83	11.9
12	FRISMER, Keanna	7-6	155	22.1	25-58	.424	0-1	.000	6-13	.462	8	25	33	4.7	13	8	4	26	3	4	56	8.0
15	WINBORNE, Brittany	8-8	236	29.9	23-48	.479	0-0	.000	17-23	.739	31	50	81	10.1	24	2	12	21	11	5	63	7.9
14	LEWIS, Tessa	8-2	131	16.4	11-28	.393	1-5	.200	13-19	.684	3	7	18	2.3	11	8	7	14	0	5	36	4.5
04	DUFELMEIER, Bianca	8-7	179	22.4	12-41	.293	6-27	.222	0-0	.000	11	22	33	4.1	10	0	19	17	0	11	30	3.8
41	WEBB, Dyanan	7-8	96	13.7	7-26	.269	0-8	.000	6-12	.500	6	16	22	3.1	16	8	2	3	1	1	28	2.9
02	SINGLETON, Whytney	5-0	26	5.2	3-8	.375	3-5	.600	4-8	.500	0	1	1	0.2	1	0	0	3	0	1	13	2.6
23	ANDERSON, Kayla	8-2	96	12.8	6-16	.375	0-8	.000	4-8	.500	6	11	17	2.1	19	8	2	10	10	3	16	2.0
24	RAWLS, Kara	7-0	52	7.4	6-14	.429	0-0	.000	0-2	.000	0	6	8	1.1	7	0	0	1	0	3	12	1.7
22	GARLAND, Maya	7-8	98	12.9	4-9	.444	2-5	.400	0-2	.000	7	8	15	2.1	3	8	4	12	0	1	10	1.4
11	WILLIAMS, Janeka	5-0	16	3.6	0-3	.000	0-2	.000	2-2	1.000	0	2	2	0.4	1	0	0	6	0	0	2	0.4
Team												14	18	32				3				
Total.....		8	1595	162-425	.381	45-136	.331	71-115	.617	89	192	281	35.1	127	2	75	144	26	43	440	55.0	
Opponents.....		8	1608	197-453	.435	43-127	.339	73-119	.613	79	193	272	34.0	132	-	101	105	31	58	510	63.8	

TEAM STATISTICS	UAB	OPP	Date	Opponent	Score	Att.
SCORING	440	510	11/13/15	at Auburn	L 71-85	3118
Points per game	55.0	63.8	11/15/15	at Belmont	L 62-63	457
Scoring margin	-8.7	-	11/22/15	at Florida State	L 44-84	2294
FIELD GOALS-ATT	162-425	197-453	12/13/15	at South Alabama	W 53-39	419
Field goal pct.	.381	.435	- 01/03/16	at Middle Tennessee	L 40-68	3911
3 POINT FG-ATT	45-136	43-127	- 1/7/16	at UTSA	L 52-54	387
3-point FG pct.	.331	.339	- 1/10/16	at UTEP	L 54-62	1512
3-pt FG made per game	5.6	5.4	- 1/21/16	at Rice	W 64-55	385
FREE THROWS-ATT	71-115	73-119	* - Conference game			
Free throw pct.	.617	.613				
F-Throws made per game	8.9	9.1				
REBOUNDS	281	272				
Rebounds per game	35.1	34.0				
Rebounding margin	+1.1	-				
ASSISTS	75	101				
Assists per game	9.4	12.6				
TURNOVERS	144	105				
Turnovers per game	18.0	13.1				
Turnover margin	-4.9	-				
Assist/Turnover ratio	0.5	1.0				
STEALS	43	58				
Steals per game	5.4	7.3				
BLOCKS	28	31				
Blocks per game	3.5	3.9				
ATTENDANCE	0	12415				
Home games-Avg/Game	0-0	8-1562				
Neutral site-Avg/Game	-	8-0				

Score by Periods	1st	2nd	3rd	4th	Total
UAB	115	109	108	108	440
Opponents	117	98	140	155	510



► 2015-16 HOME STATISTICS

2015-16 UAB Women's Basketball UAB Combined Team Statistics (as of Jan 16, 2016) Home games

RECORDS:	OVERALL	HOME	AWAY	NEUTRAL
ALL GAMES	7-0	7-0	0-0	0-0
CONFERENCE	2-0	2-0	0-0	0-0
NON-CONFERENCE	5-0	5-0	0-0	0-0

#	Player	gp-gs	min	Total		3-Point		F-Throw		Rebounds												
				fg-pts	fg%	3fg-pts	3fg%	ft-fts	ft%	off	def	tot	avg	pf	sh	a	to	blk	stl	pts	avg	
21	BLACK, Chelsea	7-7	228	32.6	36-78	.462	13-34	.382	22-24	.917	1	12	13	1.9	4	0	26	12	0	4	107	15.3
20	KUZMANIC, Deanna	7-7	214	30.6	40-83	.482	24-49	.490	1-2	.500	3	30	33	4.7	14	0	15	13	5	7	105	15.0
15	WIMBORNE, Brittany	7-7	208	29.7	36-54	.667	0-0	.000	12-19	.632	25	48	66	9.4	12	0	16	17	9	3	84	12.0
12	FARMER, Keonna	7-5	144	20.6	25-56	.446	0-0	.000	9-20	.450	15	31	46	6.6	13	0	14	16	0	6	59	8.4
04	DUFELMEIER, Bianca	7-5	139	19.9	16-37	.432	8-25	.320	2-2	1.000	1	21	22	3.1	9	0	25	6	1	7	42	6.0
14	LEWIS, Terra	7-2	83	11.9	11-17	.647	3-4	.750	5-8	.625	3	7	10	1.4	4	0	11	9	1	1	30	4.3
24	HAMLS, Kasi	7-8	89	12.7	12-23	.522	0-1	.000	5-8	.625	8	27	35	5.0	9	0	7	4	1	5	29	4.1
23	ANDERSON, Kayla	7-2	85	12.1	10-17	.588	0-0	.000	2-3	.667	7	11	18	2.6	12	0	5	8	9	2	22	3.1
22	GARLAND, Maya	7-8	103	14.7	7-19	.368	2-18	.200	2-4	.500	7	11	18	2.6	7	0	0	6	0	4	18	2.6
41	WEBB, Dyan	6-0	36	6.3	4-9	.444	0-0	.000	5-7	.714	4	4	8	1.3	3	0	2	3	1	1	13	2.2
02	SINGLETON, Whitney	4-8	48	18.8	2-10	.200	1-8	.125	2-5	.400	0	7	7	1.8	3	0	4	2	1	1	7	1.8
05	MCGRAW, Lauren	2-0	6	3.0	0-2	.000	0-1	.000	0-2	.000	0	1	1	0.5	1	0	0	0	0	0	0	0.0
11	WILLIAMS, Jamaica	4-8	23	5.8	0-5	.000	0-2	.000	0-2	.000	2	1	3	0.8	2	0	2	2	0	2	0	0.0
Team											17	21	38				1					
Total.....		7	1408		199-410	.485	51-134	.381	67-186	.632	94	224	318	45.4	93	0	135	99	28	43	516	73.7
Opponents.....		7	1400		127-409	.311	26-114	.228	43-73	.589	73	135	212	30.3	111	-	56	95	20	45	323	46.1


TEAM STATISTICS	UAB	OPP	Date	Opponent	Score	Att
SCORING	516	323	11/23/15	SOUTH CAROLINA STATE	W 71-38	0
Points per game	73.7	46.1	12/3/15	ARKANSAS-PINE BLUFF	W 82-32	366
Scoring margin	+27.6	-	12/5/15	MISSISSIPPI VALLEY STATE	W 80-33	286
FIELD GOALS-ATT	199-410	127-409	12/18/15	TROY	W 89-67	258
Field goal pct	.485	.311	12/21/15	SANFORD	W 61-41	323
3 POINT FG-ATT	51-134	26-114	1/14/16	OLD DOMINION	W 58-55	226
3-point FG pct	.381	.228	1/16/16	CHARLOTTE	W 75-57	473
3-pt FG made per game	7.3	3.7	* - Conference game			
FREE THROWS-ATT	67-186	43-73				
Free throw pct	.632	.589				
F-Throws made per game	9.6	6.1				
REBOUNDS	318	212				
Rebounds per game	45.4	30.3				
Rebounding margin	+15.1	-				
ASSISTS	135	56				
Assists per game	19.3	8.0				
TURNOVERS	99	96				
Turnovers per game	14.1	13.7				
Turnover margin	-0.4	-				
Assist/turnover ratio	1.4	0.6				
STEALS	43	45				
Steals per game	6.1	6.4				
BLOCKS	28	20				
Blocks per game	4.0	2.9				
ATTENDANCE	1932	0				
Home games-Avg/Game	7-276	0-0				
Neutral site-Avg/Game	-	0-0				

Score by Periods	1st	2nd	3rd	4th	Total
UAB	129	147	124	116	516
Opponents	80	93	78	72	323

RADIO CHART



#2 Whytney Singleton
5-8, So., Guard




#4 Bianca Dufelmeier
5-6, R-Sr., Guard



#11 Janeka Williams
5-6, Jr, Guard



#12 Keonna Farmer
6-0,R-So,Forward



#14 T'erra Lewis
5-4, So., Guard



#15 Brittany Winborne
6-0, Sr., Forward



#20 Deanna Kuzmanic
5-9,Fr.,Guard



#21 Chelsee Black
5-6, Sr., Guard




#22 Maya Garland
5-6, So., Guard



#23 Kayla Anderson
6-1, Sr., Forward



#24 Kara Rawls
6-0,R-Jr., G/F



#40 Bailee Wolfe
6-3,Fr.,Forward



#41 Dy'Man Webb
6-1, Sr., Forward



Randy Norton
Head Coach (3)



Taren Martin
Associate Head Coach (3)



Ashleen Bracey
Recruiting Coord./Asst Coach (3)



Emily Hanley
Assistant Coach (2)





WHYTNEY SINGLETON

SOPHOMORE

Guard • 5-6
 Mobile, Ala.
 Blount HS

2

THE SINGLETON FILE

Points

Overall 8 vs. Southern Miss, 2/7/15
 C-USA 8 vs. Southern Miss, 2/7/15

Field Goals

Overall 2 (5x) last at Marshall, 2/21/15
 C-USA 2 (5x) last at Marshall, 2/21/15

Field Goal Attempts

Overall 6 at Southern Miss, 2/7/15
 C-USA 6 at Southern Miss, 2/7/15

3-Point Field Goals

Overall 2 (3x) last at WKU, 2/19/15
 C-USA 2 (3x) last at WKU, 2/19/15

3-Point Field Goal Attempts

Overall 6 at Southern Miss, 2/7/15
 C-USA 6 at Southern Miss, 2/7/15

Free Throws

Overall 2 (9x) last at MTSU, 1/3/16
 C-USA 2 (8x) last at MTSU, 1/3/16

Free Throw Attempts

Overall 4 at Florida State, 11/22/15
 C-USA 2 (7x) last at MTSU, 1/3/16

Rebounds

Overall 5 (2x) last at Southern Miss, 2/7/15
 C-USA 5 (2x) last at Southern Miss, 2/7/15

Assists

Overall 4 at La. Tech, 2/5/15
 C-USA 3 vs. UTEP, 3/11/15

Blocks

Overall 1 (2x) last vs. Miss. Valley State, 12/5/15
 C-USA 1 vs. FIU, 3/7/15

Steals

Overall 2 at Southern Miss, 2/7/15
 C-USA 2 at Southern Miss, 2/7/15

Minutes

Overall 27 at Southern Miss, 2/7/15
 C-USA 27 at Southern Miss, 2/7/15

QUICK HITS

2014-15 (Freshman)

- Key player off the bench; averaged 17.8 minutes per game in the final 15 games of the season
- Scored in seven consecutive games during that span
- Reached a career-high eight points, including two 3-pointers, against Southern Miss (2/7)
- Added a career-high five rebounds against the Lady Eagles
- Finished with 44 rebounds on the season, recording at least one board in 21 games
- Averaged 3.67 points per game in the second half of the season
- Had seven-straight games with a 3-pointer and finished 36.8 percent (14-of-38) from beyond the arc.

SINGLETON'S GAME BY GAME

Opponent	Min	FG-A	.Pct	3FG-A	.Pct	FT-FTA	.Pct	O-D-T	Avg.	PF	A	TO	B	S	TP	Avg.
at Auburn	1	1-2	.500	1-1	1.00	0-0	.000	0-0-0	0.0	0	0	0	0	0	3	3.0
South Carolina State	10	1-5	.200	1-4	.250	0-0	.000	0-1-1	0.5	0	0	0	0	0	3	3.0
at Florida State	11	1-3	.333	1-1	1.00	2-4	.500	0-0-0	0.3	0	0	0	0	1	5	3.7
vs. NC State	1	0-0	.000	0-0	.000	0-0	.000	0-0-0	0.3	0	0	0	0	0	0	2.8
Arkansas-Pine Bluff	12	0-1	.000	0-1	.000	0-2	.000	0-2-2	0.6	2	2	0	0	0	0	2.2
Mississippi Valley State	11	1-4	.250	0-3	.000	1-1	1.00	0-1-1	0.7	1	0	1	0	0	3	2.3
at South Alabama	8	1-3	.333	1-3	.333	0-2	.000	0-1-1	0.7	1	0	1	0	0	3	2.4
Troy	7	0-0	.000	0-0	.000	1-2	.500	0-3-3	1.0	1	0	2	0	1	1	2.3
at Middle Tennessee	4	0-0	.000	0-0	.000	2-2	1.00	0-0-0	0.9	0	0	1	0	0	2	2.2
at UTSA	2	0-0	.000	0-0	.000	0-0	.000	0-0-0	0.8	0	0	1	0	0	0	2.0
at UTSA	2	0-0	.000	0-0	.000	0-0	.000	0-0-0	0.8	0	0	1	0	0	0	2.0

Career Stats at UAB

All Games

Year	GP	GS	Min	Avg	FG	FGA	Pct	3FG	FGA	Pct	FT	FTA	Pct	Off	Def	Tot	Avg	PF	FO	A	TO	Blk	Stl	Pts	Avg
2014-15	25	0	316	12.6	17	54	.315	14	38	.368	16	21	.762	8	36	44	1.8	37	0	26	27	1	7	64	2.6
2015-16	10	0	67	6.7	5	18	.278	4	13	.308	6	13	.462	0	8	8	0.8	4	0	4	5	1	2	20	2.0
TOTAL	35	0	383	10.9	22	72	.306	18	51	.353	22	34	.647	8	44	52	1.5	41	0	30	32	2	9	84	2.4

Conference Games

Year	GP	GS	Min	Avg	FG	FGA	Pct	3FG	FGA	Pct	FT	FTA	Pct	Off	Def	Tot	Avg	PF	FO	A	TO	Blk	Stl	Pts	Avg
2014-15	16	0	244	15.3	15	42	.357	13	29	.448	10	12	.833	8	29	37	2.3	28	0	21	19	1	6	53	3.3
2015-16	2	0	6	3.0	0	0	.000	0	0	.000	2	2	1.000	0	0	0	0.0	0	0	0	2	0	0	2	1.0
TOTAL	18	0	250	13.9	15	42	.357	13	29	.448	12	14	.857	8	29	37	2.1	28	0	21	21	1	6	55	3.1





BIANCA DUFELMEIER

REDSHIRT SENIOR

Guard • 5-6
 Canberra, Australia
 Ames (Iowa) HS
 Kirkwood CC



BIANCA // DOO - FELL- MY-ER

THE DUFELMEIER FILE

Points
 Overall 13 (2x) last vs. MVSU, 12/5/15
 C-USA 10 at FIU, 1/11/15

Field Goals
 Overall 5 vs. Arkansas-Pine Bluff, 12/3/15
 C-USA 4 at FIU, 1/11/15

Field Goal Attempts
 Overall 8 (3x) last vs. MVSU, 12/5/15
 C-USA 8 vs. UTEP, 1/29/15

3-Point Field Goals
 Overall 3 (2x) last vs. MVSU, 12/5/15
 C-USA 2 (4x) last vs. North Texas, 2/12/15

3-Point Field Goal Attempts
 Overall 7 vs. MVSU, 12/5/15
 C-USA 5 (2x) last at. So. Miss, 2/7/15

Free Throws
 Overall 4 at Loyola (IL), 11/25/14
 C-USA --

Free Throw Attempts
 Overall 6 at Loyola (IL), 11/25/15
 C-USA --

Rebounds
 Overall 12 vs. Lipscomb, 11/19/14
 C-USA 4 at La Tech, 2/5/15

Assists
 Overall 5 vs. MVSU, 12/5/15
 C-USA 2 (3x) last at MTSU, 1/3/16

Blocks
 Overall 3 at FAU, 1/8/15
 C-USA 3 at FAU, 1/8/15

Steals
 Overall 3 vs. MVSU, 12/5/15
 C-USA 2 at MTSU, 1/3/16

Minutes
 Overall 30 (4x) last vs. Samford, 12/21/15
 C-USA 20 at MTSU, 1/3/16

QUICK HITS

2014-15 (Redshirt Junior)

- Played in 19 games; missed final seven games due to injury
- Averaged 14.5 minutes per game and 4.5 points
- Scored a UAB career-best 10 points in the win over FIU on Jan. 11
- Recorded a career-high 12 rebounds to lead the team and added eight points against Lipscomb
- Finished with a career-best three blocks against Florida Atlantic (1/8)
- Scored in 16 of the 19 games appeared in and had at least one rebound in 18 contests
- Hit two three-pointers in five games and had a streak of six consecutive games with a 3-pointer.

DUFELMEIER'S GAME BY GAME

Opponent	Min	FG-A	.Pct	3FG-A	.Pct	FT-FTA	.Pct	O-D-T	Avg.	PF	A	TO	B	S	TP	Avg.
at Auburn*	30	3-6	.500	2-4	.500	0-0	.000	1-3-4	4.0	1	4	4	0	2	8	8.0
at Belmont*	24	1-4	.250	0-2	.000	0-0	.000	2-3-5	4.5	2	3	0	0	1	2	5.0
at Florida State*	18	2-5	.400	1-3	.333	0-0	.000	0-3-3	4.0	0	2	1	0	1	5	5.0
SC STATE*	15	1-5	.200	0-3	.000	0-0	.000	1-2-3	3.8	0	1	0	0	1	2	4.3
vs High Point *	12	1-1	1.000	1-1	1.000	2-2	1.000	0-2-2	3.4	3	1	1	0	1	5	4.4
vs NC State*	22	3-8	.375	2-5	.400	0-0	.000	0-7-7	4.0	4	1	3	0	0	8	5.0
at South Alabama*	30	0-7	.000	0-6	.000	0-0	.000	1-6-7	4.4	0	3	2	0	2	0	4.3
Miss. Valley State*	21	4-8	.500	3-7	.429	2-2	1.000	0-4-4	4.4	2	5	1	1	3	13	5.4
Arkansas-Pine Bluff*	20	5-7	.714	3-4	.750	0-0	.000	0-2-2	4.1	1	4	1	0	0	13	6.2
TROY*	27	2-6	.333	1-5	.200	0-0	.000	0-3-3	4.0	2	7	2	0	2	5	6.1
SAMFORD*	30	2-7	.286	1-5	.200	0-0	.000	0-7-7	4.3	1	4	1	0	0	5	6.0
at Middle Tennessee*	20	1-3	.333	1-3	.333	0-0	.000	2-0-2	4.1	2	2	1	0	2	3	5.8
at UTSA*	23	2-8	.250	1-6	.167	0-0	.000	1-2-3	4.0	4	2	2	0	1	5	5.7
at UTEP *	24	1-6	.167	1-3	.333	0-0	.000	4-4-8	4.3	1	2	5	0	0	3	5.5
OLD DOMINION	13	1-3	.333	0-1	.000	0-0	.000	0-2-2	2.0	2	3	0	0	0	2	2.0
CHARLOTTE	13	1-1	1.000	0-0	.000	0-0	.000	0-1-1	1.0	1	1	1	0	1	2	2.0
at Rice	10	2-2	1.000	0-0	.000	0-0	.000	0-1-1	1.0	0	1	2	0	2	4	4.0

Career Stats at UAB

All Games

Year	GP	GS	Min	Avg	FG	FGA	Pct	3FG	FGA	Pct	FT	FTA	Pct	Off	Def	Tot	Avg	PF	FO	A	TO	Blk	Stl	Pts	Avg
2014-15	19	0	276	14.5	30	82	.366	16	48	.333	6	9	.667	13	43	56	2.9	27	0	15	25	3	7	82	4.3
2015-16	17	14	352	20.7	32	87	.368	17	58	.293	4	4	1.000	12	52	64	3.8	26	0	46	27	1	19	85	5.0
TOTAL	36	14	628	17.4	62	169	.367	33	106	.311	10	13	.769	25	95	120	3.3	53	0	61	52	4	26	167	4.6

Conference Only

Year	GP	GS	Min	Avg	FG	FGA	Pct	3FG	FGA	Pct	FT	FTA	Pct	Off	Def	Tot	Avg	PF	FO	A	TO	Blk	Stl	Pts	Avg
2014-15	11	0	133	12.1	19	42	.452	12	28	.429	0	0	.000	4	18	22	2.0	15	0	6	14	3	4	50	4.5
2015-16	6	3	103	17.2	8	23	.348	3	13	.231	0	0	.000	7	10	17	2.8	10	0	11	11	0	6	19	3.2
TOTAL	17	3	236	13.9	27	65	.415	15	41	.366	0	0	1.000	11	28	39	2.3	25	0	17	25	3	10	69	4.1





JANEKA WILLIAMS

JUNIOR

Guard • 5-6
 Memphis, Tenn.
 Memphis East

11

JUH - KNEE - KUH // WILLIAMS

THE WILLIAMS FILE

Points

Overall 11 (2x) last at MTSU, 2/28/15
 C-USA 11 at MTSU, 2/28/15

Field Goals

Overall 4 (2x) last vs. MTSU, 1/4/15
 C-USA 4 vs. MTSU, 1/4/15

Field Goal Attempts

Overall 9 (2x) last vs. FAU, 3/5/15
 C-USA 9 (2x) last vs. FAU, 3/5/15

3-Point Field Goals

Overall 2 vs. UTSA, 1/31/15
 C-USA 2 vs. UTSA, 1/31/15

3-Point Field Goal Attempts

Overall 5 vs. Western Illinois, 11/9/13
 C-USA 2 (5x) last vs FAU, 3/5/15

Free Throws

Overall 5 at MTSU, 2/28/15
 C-USA 5 at MTSU, 2/28/15

Free Throw Attempts

Overall 5 at MTSU, 2/28/15
 C-USA 5 at MTSU, 2/28/15

Rebounds

Overall 7 (2x) last vs. FAU, 1/8/15
 C-USA 7 (2x) last vs. FAU, 1/8/15

Assists

Overall 6 vs. North Texas, 2/12/15
 C-USA 6 vs. North Texas, 2/12/15

Blocks

Overall --
 C-USA --

Steals

Overall 5 vs. South Alabama, 12/21/14
 C-USA 3 at Old Dominion, 1/24/15

Minutes

Overall 39 (2x) last vs. Richmond, 12/30/14
 C-USA 37 at FAU, 1/8/15

QUICK HITS

2014-15 (Sophomore)

- Scored double figures three times, including two games with a career-high 11 points (UC Irvine and Middle Tennessee)
- Third on the team with 21.2 minutes per game, improving from 8.7 minutes as a freshman
- Shot over 50 percent from the field in 11 games
- Was 4-of-5 from the field (.800) on her way to 10 points and a career-high seven rebounds against MTSU
- Scored 11 points in thanks to a 3-of-4 showing from the field, and was 5-for-5 from the free throw line against MTSU
- Had a career-best scoring streak of 13-straight games and closed out the season scoring in nine consecutive contests.
- Played in all 31 games and started 26
- Earned first career start against UC Irvine in the Loyola Marymount Tournament

WILLIAMS' GAME BY GAME

Opponent	Min	FG-A	.Pct	3FG-A	.Pct	FT-FTA	.Pct	O-D-T	Avg.	PF	A	TO	B	S	TP	Avg.
at Auburn	4	0-0	.000	0-0	.000	0-0	.000	0-0-0	0.0	0	0	0	0	0	0	0.0
at Florida State	3	0-2	.000	0-1	.000	2-2	1.000	0-1-1	0.5	0	0	1	0	0	2	1.0
SC STATE	5	0-2	.000	0-0	.000	0-0	.000	1-0-1	0.7	0	2	0	0	2	0	0.7
vs High Point	2	0-2	.000	0-1	.000	0-0	.000	0-0-0	0.5	0	1	0	0	0	0	0.5
vs NC State	7	0-2	.000	0-0	.000	0-2	.000	1-0-1	0.6	0	0	1	0	0	0	0.4
at South Alabama	5	0-1	.000	0-1	.000	0-0	.000	0-1-1	0.7	1	0	1	0	0	0	0.3
Miss. Valley State	9	0-1	.000	0-1	.000	0-0	.000	0-1-1	0.7	1	0	1	0	0	0	0.3
Arkansas-Pine Bluff	8	0-2	.000	0-1	.000	0-2	.000	1-0-1	0.8	1	0	1	0	0	0	0.3
TROY	1	0-0	.000	0-0	.000	0-0	.000	0-0-0	0.7	0	0	0	0	0	0	0.2
at Middle Tennessee	4	0-0	.000	0-0	.000	0-0	.000	0-0-0	0.6	0	0	2	0	0	0	0.2
at UTSA	2	0-0	.000	0-0	.000	0-0	.000	0-0-0	0.5	0	0	2	0	0	0	0.2
at UTSA	2	0-0	.000	0-0	.000	0-0	.000	0-0-0	0.5	0	0	2	0	0	0	0.2

Career Stats at UAB

All Games

Year	GP	GS	Min	Avg	FG	FGA	Pct	3FG	FGA	Pct	FT	FTA	Pct	Off	Def	Tot	Avg	PF	FO	A	TO	Blk	Stl	Pts	Avg
2014-15	31	26	656	21.2	52	115	.452	7	24	.292	18	28	.643	20	51	71	2.3	44	0	57	69	0	24	129	4.2
2015-16	11	0	50	4.5	0	12	.000	0	5	.000	2	6	.333	3	3	6	0.5	3	0	3	9	0	2	2	0.2
TOTAL	42	26	706	16.8	52	127	.409	7	29	.241	20	34	.588	23	54	77	1.8	47	0	60	78	0	26	131	3.1

Conference Only

Year	GP	GS	Min	Avg	FG	FGA	Pct	3FG	FGA	Pct	FT	FTA	Pct	Off	Def	Tot	Avg	PF	FO	A	TO	Blk	Stl	Pts	Avg
2014-15	18	18	400	22.2	32	75	.427	3	12	.250	12	18	.667	16	29	45	2.5	26	0	37	42	0	12	79	4.4
2015-16	2	0	6	3.0	0	0	.000	0	0	.000	0	0	.000	0	0	0	0.0	0	0	0	4	0	0	0	0.0
TOTAL	20	18	406	20.3	32	75	.427	3	12	.250	12	18	.667	16	29	45	2.3	26	0	37	46	0	12	79	4.0





KEONNA FARMER

REDSHIRT SOPHOMORE

Forward • 6-0
 Birmingham, Ala.
 Center Point HS
 Auburn

12

KEY-ON-AH // FARMER

THE FARMER FILE

Points
 Overall 22 at Belmont 11/15/15
 C-USA 6 at MTSU, 1/3/16

Field Goals
 Overall 11 at Belmont 11/15/15
 C-USA 2 at MTSU, 1/3/16

Field Goal Attempts
 Overall 26 at Belmont 11/15/15
 C-USA 6 at MTSU, 1/3/16

3-Point Field Goals
 Overall --
 C-USA --

3-Point Field Goal Attempts
 Overall 1 at Florida State, 11/22/15
 C-USA --

Free Throws
 Overall 4 (2x) last at South Alabama, 12/13/15
 C-USA 2 at MTSU, 1/3/16

Free Throw Attempts
 Overall 8 vs. High Point, 11/26/15
 C-USA 2 at MTSU, 1/3/16

Rebounds
 Overall 14 vs. Arkansas - Pine Bluff, 12/3/15
 C-USA 3 at MTSU, 1/3/16

Assists
 Overall 6 vs. Arkansas - Pine Bluff, 12/3/15
 C-USA 1 at MTSU, 1/3/16

Blocks
 Overall 1 (2x) last at MTSU, 1/3/16
 C-USA 1 at MTSU, 1/3/16

Steals
 Overall 3 vs. Troy, 12/18/15
 C-USA --

Minutes
 Overall 30 vs. Samford, 12/21/15
 C-USA 27 at MTSU, 1/3/16

QUICK HITS

- 2014-15
- Sat out due to NCAA transfer regulations
- Auburn
- Named to the SEC First-Year Academic Honor Roll
 - Appeared in eight games and averaged 4.9 minutes per game
 - Recorded a block and a rebound in her first appearance against Jacksonville State
 - Scored her first points as a Tiger at Alabama A&M while also grabbing two rebounds and two steals
 - Notched her season-high four points against Presbyterian

FARMER'S GAME BY GAME

Opponent	Min	FG-A	.Pct	3FG-A	.Pct	FT-FTA	.Pct	O-D-T	Avg.	PF	A	TO	B	S	TP	Avg.
at Auburn*	22	2-4	.500	0-0	.000	0-4	.000	1-4-5	5.0	1	0	3	1	1	4	4.0
at Belmont*	27	11-26	.423	0-0	.000	0-0	.000	3-5-8	6.5	4	1	5	0	1	22	13.0
at Florida State*	22	4-7	.571	0-1	.000	0-2	.000	0-2-2	5.0	4	0	6	0	1	8	11.3
SC STATE*	27	4-8	.500	0-0	.000	0-5	.000	5-4-9	6.0	3	0	2	0	1	8	10.5
vs High Point*	27	2-6	.333	0-0	.000	4-8	.500	0-4-4	5.6	3	1	6	0	0	8	10.0
vs NC State*	29	4-8	.500	0-0	.000	2-2	1.000	2-4-6	5.7	0	1	1	0	0	10	10.0
at South Alabama*	27	3-4	.750	0-0	.000	4-5	.800	0-5-5	5.6	2	0	2	0	0	10	10.0
Miss. Valley State*	23	3-9	.333	0-0	.000	3-4	.750	6-6-12	6.4	2	1	3	0	0	9	9.9
Arkansas-Pine Bluff	20	4-8	.500	0-0	.000	2-3	.667	2-11-13	7.1	2	6	1	0	2	10	9.9
TROY*	25	5-8	.625	0-0	.000	2-6	.333	1-6-7	7.1	1	3	4	0	3	12	10.1
SAMFORD*	30	5-15	.333	0-0	.000	2-2	1.000	1-3-4	6.8	1	3	0	0	0	12	10.3
at Middle Tennessee*	27	2-6	.333	0-0	.000	2-2	1.000	0-3-3	6.5	0	1	5	1	0	6	9.9
at UTSA*	23	2-10	.200	0-0	.000	0-0	.000	4-5-9	6.7	2	2	3	1	1	4	9.5
OLD DOMINION	17	4-7	.571	0-0	.000	0-0	.000	0-1-1	1.0	1	1	3	0	0	8	8.0
CHARLOTTE	2	0-1	.000	0-0	.000	0-0	.000	0-0-0	0.0	3	0	3	0	0	0	0.0
at Rice	7	1-2	.500	0-0	.000	0-0	.000	0-1-1	1.0	0	0	2	0	0	2	2.0

Career Stats at UAB

All Games

Year	GP	GS	Min	Avg	FG	FGA	Pct	3FG	FGA	Pct	FT	FTA	Pct	Off	Def	Tot	Avg	PF	FO	A	TO	Blk	Stl	Pts	Avg
2015-16	16	13	355	22.2	56	129	.434	0	1	.000	21	43	.488	25	64	89	5.6	29	0	20	49	3	10	133	8.3
TOTAL	16	13	355	22.2	56	129	.434	0	1	.000	21	43	.488	25	64	89	5.6	29	0	20	49	3	10	133	8.3

Conference Only

Year	GP	GS	Min	Avg	FG	FGA	Pct	3FG	FGA	Pct	FT	FTA	Pct	Off	Def	Tot	Avg	PF	FO	A	TO	Blk	Stl	Pts	Avg
2015-16	5	2	76	15.2	9	26	.346	0	0	.000	2	2	1.000	4	10	14	2.8	6	0	4	16	2	1	20	4.0
TOTAL	5	2	76	15.2	9	26	.346	0	0	.000	2	2	1.000	4	10	14	2.8	6	0	4	16	2	1	20	4.0





T'ERRA LEWIS

SOPHOMORE

Guard • 5-6
 Montgomery, Ala.
 Robert E. Lee HS

14

TEE-ER-UH // LEWIS

THE LEWIS FILE

Points

Overall 10 at UTEP, 1/10/15
 C-USA 10 at UTEP, 1/10/15

Field Goals

Overall 3 (3x) last at UTEP, 1/10/15
 C-USA 3 (4x) last vs. ODU, 1/14/16

Field Goal Attempts

Overall 8 at Florida State, 11/14/14
 C-USA 7 (2x) last vs. ODU, 1/14/16

3-Point Field Goals

Overall 2 vs. SC State, 11/20/15
 C-USA 1 (4) last vs. ODU, 1/14/16

3-Point Field Goal Attempts

Overall 4 vs. La Tech, 1/15/15
 C-USA 4 vs. La Tech, 1/15/15

Free Throws

Overall 6 at MTSU, 1/3/16
 C-USA 6 at MTSU, 1/3/16

Free Throw Attempts

Overall 8 at MTSU, 1/3/16
 C-USA 8 at MTSU, 1/3/16

Rebounds

Overall 5 (2x) last vs. Charlotte, 1/16/16
 C-USA 5 (2x) last vs. Charlotte, 1/16/16

Assists

Overall 6 vs. Southern Miss, 3/12/15
 C-USA 6 vs. Southern Miss, 3/12/15

Blocks

Overall 1 (3x) last vs. MVSU, 12/5/15
 C-USA --

Steals

Overall 3 at UTEP, 1/10/15
 C-USA 3 at UTEP, 1/10/15

Minutes

Overall 27 at Florida State, 11/14/14
 C-USA 26 vs. Southern Miss, 3/12/15

QUICK HITS

2014-15 (Freshman)

- Scored in 18 contests and finished with multiple rebounds in 13 games
- Averaged 2.3 point per game and 1.7 rebounds per game
- Scored a career-high seven points against Southern Miss (3/12) in the Conference USA Tournament
- Grabbed a career-best five rebounds against FIU on March 7
- Had three or more rebounds in seven games
- Finished with six points and three assists in 27 minutes in first game of career against Florida State (11/14)
- Recorded first career block against Samford (12/6)
- Played in 28 games, including one start

LEWIS' GAME BY GAME

Opponent	Min	FG-A	.Pct	3FG-A	.Pct	FT-FTA	.Pct	O-D-T	Avg.	PF	A	TO	B	S	TP	Avg.
at Auburn	3	0-0	.000	0-0	.000	2-2	1.000	0-0-0	0.0	0	2	2	0	0	2	2.0
at Belmont	12	2-5	.400	0-1	.000	1-1	1.000	1-0-1	0.5	4	0	1	0	1	5	3.5
at Florida State	10	0-1	.000	0-0	.000	0-0	.000	0-1-1	0.7	0	0	1	0	0	0	2.3
SC STATE	15	2-2	1.000	2-2	1.000	2-2	1.000	0-2-2	1.0	0	2	0	0	0	8	3.8
vs High Point	9	1-3	.333	0-0	.000	0-0	.000	1-1-2	1.2	2	0	0	0	1	2	3.4
vs NC State	14	1-5	.200	0-0	.000	0-0	.000	2-0-2	1.3	4	2	2	0	0	2	3.2
at South Alabama*	16	0-2	.000	0-0	.000	0-0	.000	0-0-0	1.1	3	1	1	0	0	0	2.7
Miss. Valley State	7	1-1	1.000	0-0	.000	0-0	.000	0-2-2	1.3	0	1	1	1	1	2	2.6
Arkansas-Pine Bluff	11	2-2	1.000	0-0	.000	2-4	.500	0-1-1	1.2	1	1	1	0	0	6	3.0
TROY	1	0-0	.000	0-0	.000	1-2	.500	0-0-0	1.1	0	0	0	0	0	1	2.8
SAMFORD	2	0-0	.000	0-0	.000	0-0	.000	0-0-0	1.0	0	0	0	0	0	0	2.5
at Middle Tennessee	19	0-1	.000	0-0	.000	6-8	.750	0-1-1	1.0	0	2	2	0	0	6	2.8
at UTSA	20	3-7	.429	0-0	.000	0-0	.000	0-2-2	1.1	0	0	2	0	1	6	3.1
at UTEP	21	3-6	.500	1-2	.500	3-4	.750	1-0-1	1.1	3	2	3	0	3	10	3.6
OLD DOMINION*	22	3-7	.429	1-2	.500	0-0	.000	0-0-0	0.0	3	2	5	0	0	7	7.0
CHARLOTTE*	25	3-5	.600	0-0	.000	0-0	.000	3-2-5	5.0	0	5	2	0	0	6	6.0
at Rice*	30	3-6	.500	0-2	.000	1-4	.250	1-3-4	4.0	1	0	2	0	0	7	7.0

Career Stats at UAB

All Games

Year	GP	GS	Min	Avg	FG	FGA	Pct	3FG	FGA	Pct	FT	FTA	Pct	Off	Def	Tot	Avg	PF	FO	A	TO	Blk	Stl	Pts	Avg
2014-15	28	1	300	10.7	21	71	.296	4	20	.200	18	24	.750	17	30	47	1.7	28	0	29	46	2	7	64	2.3
2015-16	17	4	237	13.9	24	53	.453	4	9	.444	18	27	.667	9	15	24	1.4	21	0	20	25	1	7	70	4.1
TOTAL	45	5	537	11.9	45	124	.363	8	29	.276	36	51	.706	26	45	71	1.6	49	0	49	71	3	14	134	3.0

Conference Only

Year	GP	GS	Min	Avg	FG	FGA	Pct	3FG	FGA	Pct	FT	FTA	Pct	Off	Def	Tot	Avg	PF	FO	A	TO	Blk	Stl	Pts	Avg
2014-15	15	0	148	9.9	11	39	.282	2	10	.200	5	7	.714	9	19	28	1.9	11	0	11	16	0	3	29	1.9
2015-16	6	3	137	22.8	15	32	.469	2	6	.333	10	16	.625	5	8	13	2.2	7	0	11	16	0	4	42	7.0
TOTAL	21	3	285	13.6	26	71	.366	4	16	.250	15	23	.652	14	27	41	2.0	18	0	22	32	0	7	71	3.4





BRITTANY WINBORNE

SENIOR

Forward • 6-0
 Baltimore, Maryland
 Catholic HS

15

THE WINBORNE FILE

Points

Overall 21 vs. Charlotte, 1/16/15
 C-USA 21 vs. Charlotte, 1/16/15

Field Goals

Overall 7(2x) last vs. Charlotte, 1/16/15
 C-USA 7(2x) last vs. Charlotte, 1/16/15

Field Goal Attempts

Overall 11 (3x) last vs. Charlotte, 3/16/16
 C-USA 11 (2x) last vs. Charlotte, 3/16/16

3-Point Field Goals

Overall --
 C-USA --

3-Point Field Goal Attempts

Overall 1 at Loyola Chicago, 11/25/14
 C-USA --

Free Throws

Overall 7 vs. Charlotte, 1/16/15
 C-USA 7 vs. Charlotte, 1/16/15

Free Throw Attempts

Overall 9 vs. Charlotte, 1/16/15
 C-USA 9 vs. Charlotte, 1/16/15

Rebounds

Overall 15 at South Alabama, 12/13/15
 C-USA 14 at UTEP, 1/10/15

Assists

Overall 5 vs. Charlotte, 1/16/15
 C-USA 5 vs. Charlotte, 1/16/15

Blocks

Overall 5 vs. NC State, 11/27/15
 C-USA 2 (3x) last vs. ODU, 1/14/16

Steals

Overall 2 (5x) last vs. Arkansas-PB, 12/3/15
 C-USA 2 (2x) last at Marshall, 2/21/15

Minutes

Overall 36 vs. Charlotte, 1/16/15
 C-USA 36 vs. Charlotte, 1/16/15

QUICK HITS

2015-16 (Senior)

- Ranks third in Conference USA in rebounds per game, reeling in 9.4 boards per contest
- Ranks fourth in the league shooting 57.5 percent (46-of-80) from the floor, also ranks fourth in blocks per contest (1.5).

2014-15 (Junior)

- Second on the team with 4.8 rebounds per game, played in all 31 games; led the team in rebounds in seven games
- Had three games with 10 or more rebounds, including a season-high 12 against Alcorn State (11/22)
- Scored in double figures in three games & recorded a double-double with 10 points and 10 rebounds against Charlotte (1/22)
- Scored a season-best 14 points in the win over UTSA on Jan. 3; finished with 11 points and matched a career-best three assists against Rice (2/14)
- Shot 42.5 percent from the field (37-of-87) and 54.5 percent from the free throw line (12-of-22)

WINBORNE'S GAME BY GAME

Opponent	Min	FG-A	.Pct	3FG-A	.Pct	FT-FTA	.Pct	O-D-T	Avg.	PF	A	TO	B	S	TP	Avg.
at Auburn*	27	3-3	1.000	0-0	.000	2-4	.500	4-6-10	10.0	5	3	2	0	1	8	8.0
at Belmont*	34	6-9	.667	0-0	.000	2-3	.667	7-4-11	10.5	1	4	3	2	1	14	11.0
SC State*	29	4-7	.571	0-0	.000	1-3	.333	8-2-10	10.3	3	2	3	0	0	9	10.3
at Florida State*	26	1-8	.125	0-0	.000	3-4	.750	3-3-6	9.3	4	0	2	3	0	5	9.0
vs High Point*	27	4-7	.571	0-0	.000	2-2	1.000	3-6-9	9.2	1	2	2	2	1	10	9.2
vs NC State*	19	1-4	.250	0-0	.000	1-2	.500	2-4-6	8.7	3	0	1	5	1	3	8.2
ARKANSAS- PB*	24	5-7	.714	0-0	.000	0-0	.000	3-7-10	8.9	0	1	2	1	2	10	8.4
MVSU*	19	4-4	1.000	0-0	.000	2-3	.667	3-3-6	8.5	4	2	4	0	0	10	8.6
at South Alabama*	33	3-7	.429	0-0	.000	6-6	1.000	3-12-15	9.2	3	0	2	0	1	12	9.0
TROY*	32	6-10	.600	0-0	.000	2-2	1.000	2-8-10	9.3	2	0	1	1	0	14	9.5
SAMFORD*	33	6-7	.857	0-0	.000	0-2	.000	3-9-12	9.5	1	2	3	4	1	12	9.7
at Middle Tennessee *	19	1-3	.333	0-0	.000	0-0	.000	3-2-5	9.2	5	0	4	0	0	2	9.1
at UTSA*	32	2-4	.500	0-0	.000	2-4	.500	5-7-12	9.4	2	3	3	2	1	6	8.8
at UTEP*	36	3-5	.600	0-0	.000	2-2	1.000	4-10-14	9.7	3	2	1	4	0	8	8.8
OLD DOMINION*	35	4-8	.500	0-0	.000	0-0	.000	4-2-6	6.0	0	4	1	2	0	8	8.0
CHARLOTTE*	36	7-11	.636	0-0	.000	7-9	.778	3-9-12	12.0	2	5	3	1	0	21	21.0
at Rice*	32	4-9	.444	0-0	.000	0-0	.000	2-6-8	8.0	1	0	4	0	1	8	8.0

Career Stats at UAB

All Games

Year	GP	GS	Min	Avg	FG	FGA	Pct	3FG	FGA	Pct	FT	FTA	Pct	Off	Def	Tot	Avg	PF	FO	A	TO	Blk	Stl	Pts	Avg
2012-13	13	0	156	12.0	10	25	.400	0	0	.000	6	14	.429	12	27	39	3.0	21	0	1	3	3	9	26	2.0
2014-15	31	0	409	13.2	37	87	.425	0	1	.000	12	22	.545	39	110	149	4.8	39	1	23	26	11	12	86	2.8
2015-16	17	17	493	29.0	64	113	.566	0	0	.000	32	46	.696	62	100	162	9.5	40	2	30	41	27	10	160	9.4
TOTAL	61	17	1058	17.3	111	225	.493	0	1	.000	50	82	.610	113	237	350	5.7	100	3	54	70	41	31	272	4.5

Conference Only

Year	GP	GS	Min	Avg	FG	FGA	Pct	3FG	FGA	Pct	FT	FTA	Pct	Off	Def	Tot	Avg	PF	FO	A	TO	Blk	Stl	Pts	Avg
2012-13	5	0	65	13.0	5	11	.455	0	0	.000	1	3	.333	5	11	16	3.2	10	0	0	1	1	2	11	2.2
2014-15	18	0	233	12.9	25	47	.532	0	0	.000	8	13	.615	17	61	78	4.3	26	0	9	12	7	9	58	3.2
2015-16	6	6	190	31.7	21	40	.525	0	0	.000	11	15	.733	21	36	57	9.5	13	1	14	16	9	2	53	8.8
TOTAL	29	6	488	16.8	51	98	.520	0	0	.000	20	31	.645	43	108	151	5.2	49	1	23	29	17	13	122	4.2





DEANNA KUZMANIC

FRESHMAN

Guard • 5-9
 Wheeling, Ill.
 Wheeling HS

20

DEANNA // KOOZ-MAN-IC

THE KUZMANIC FILE

Points

Overall 20 (2x) last vs. Charlotte, 1/16/16
 C-USA 20 vs. Charlotte, 1/16/16

Field Goals

Overall 8 (2x) last vs. Charlotte, 1/16/16
 C-USA 8 vs. Charlotte, 1/16/16

Field Goal Attempts

Overall 20 at South Alabama, 12/13/15
 C-USA 14 vs. Charlotte, 1/16/16

3-Point Field Goals

Overall 5 at Auburn, 11/13/15
 C-USA 4 vs. Charlotte, 1/16/16

3-Point Field Goal Attempts

Overall 12 at Auburn, 11/13/15
 C-USA 8 vs. Charlotte, 1/16/16

Free Throws

Overall 2 at South Alabama, 12/13/15
 C-USA --

Free Throw Attempts

Overall 2 (3x) last vs. Samford, 12/21/15
 C-USA 1 at UTSA, 1/7/15

Rebounds

Overall 8 vs. Samford, 12/21/15
 C-USA 6 vs. Charlotte, 1/16/16

Assists

Overall 4 at Rice, 1/21/16
 C-USA 4 at Rice, 1/21/16

Blocks

Overall 3 vs. Samford, 12/21/15
 C-USA 1 (2x) last vs. UTEP, 1/10/15

Steals

Overall 4 vs. High Point, 11/26/15
 C-USA 2 vs. Old Dominion, 1/14/16

Minutes

Overall 38 (2x) last at UTSA, 1/7/15
 C-USA 38 at UTSA, 1/7/15

QUICK HITS

- Ranks second amongst all NCAA freshmen in 3-pointers per game
- *High School*
- Played all four years at Wheeling High School in Wheeling, Ill.
- Two-time all-conference and all-area selection
- Surpassed the 1,000-point milestone for her high school career during junior season
- Earned a spot on the Illinois Basketball Coaches Associates 2013 Girls All-State Fourth Team
- Three-time all-state selection
- Helped Wheeling make it to a Stevenson super-sectional of the Illinois State Championship as a freshman
- Played AAU for the Illinois Hustle under Derril Kipp and Reggie Dawson

KUZMANIC'S GAME BY GAME

Opponent	Min	FG-A	.Pct	3FG-A	.Pct	FT-FTA	.Pct	O-D-T	Avg.	PF	A	TO	B	S	TP	Avg.
at Auburn*	38	6-14	.429	5-12	.417	0-0	.000	0-2-2	2.0	3	2	2	0	2	17	17.0
at Belmont*	28	2-6	.333	0-2	.000	1-2	.500	0-1-1	1.5	4	1	1	0	1	5	11.0
SC State*	32	4-9	.444	4-8	.500	0-0	.000	0-2-2	1.7	2	2	2	0	1	12	11.3
at Florida State*	33	6-12	.500	3-6	.500	0-0	.000	0-2-2	1.8	1	0	1	0	0	15	12.3
vs High Point*	35	4-12	.333	2-8	.250	1-1	1.000	0-0-0	1.4	1	0	3	1	4	11	12.0
vs NC State*	34	4-13	.308	1-7	.143	0-0	.000	0-6-6	2.2	2	3	1	0	1	9	11.5
ARKANSAS-PB*	24	4-11	.364	2-7	.286	0-0	.000	0-3-3	2.3	2	3	0	0	1	10	11.3
MVSU*	31	5-13	.385	3-8	.375	0-0	.000	1-4-5	2.6	0	3	1	2	0	13	11.5
at South Alabama*	34	8-20	.400	2-8	.250	2-2	1.000	1-1-2	2.6	1	0	1	0	0	20	12.4
TROY*	32	7-14	.500	5-8	.625	0-0	.000	0-5-5	2.8	4	3	4	0	3	19	13.1
SAMFORD*	32	5-12	.417	3-5	.600	1-2	.500	1-7-8	3.3	1	1	3	3	0	14	13.2
at Middle Tennessee*	35	2-12	.167	0-6	.000	0-0	.000	0-1-1	3.1	1	2	2	0	0	4	12.4
at UTSA*	38	5-13	.385	3-7	.429	0-1	.000	0-1-1	2.9	0	2	0	1	1	13	12.5
at UTEP*	35	3-11	.273	2-5	.400	0-0	.000	0-5-5	3.1	3	1	6	1	0	8	12.1
OLD DOMINION*	29	7-10	.700	3-5	.600	0-0	.000	0-4-4	4.0	3	2	2	0	2	17	17.0
CHARLOTTE*	34	8-14	.571	4-8	.500	0-0	.000	1-5-6	6.0	2	1	1	0	0	20	20.0
at Rice*	34	6-10	.600	4-8	.500	1-2	.500	0-3-3	3.0	0	4	0	0	2	17	17.0

Career Stats at UAB

All Games

Year	GP	GS	Min	Avg	FG	FGA	Pct	3FG	FGA	Pct	FT	FTA	Pct	Off	Def	Tot	Avg	PF	FO	A	TO	Blk	Stl	Pts	Avg
2015-16	17	17	558	32.8	86	206	.417	46	118	.390	6	10	.600	4	52	56	3.3	30	0	30	30	8	18	224	13.2
TOTAL	17	17	558	32.8	86	206	.417	46	118	.390	6	10	.600	4	52	56	3.3	30	0	30	30	8	18	224	13.2

Conference Only

Year	GP	GS	Min	Avg	FG	FGA	Pct	3FG	FGA	Pct	FT	FTA	Pct	Off	Def	Tot	Avg	PF	FO	A	TO	Blk	Stl	Pts	Avg
2015-16	6	6	205	34.2	31	70	.443	16	39	.410	1	3	.333	1	19	20	3.3	9	0	12	11	2	5	79	13.2
TOTAL	6	6	205	34.2	31	70	.443	16	39	.410	1	3	.333	1	19	20	3.3	9	0	12	11	2	5	79	13.2



CHELSEE BLACK

SENIOR

Guard • 5-6
 Bessemer, Ala.
 Bessemer City HS

21

THE BLACK FILE

Points

Overall 31 vs. Troy, 12/18/15
 C-USA 22 vs. Middle Tennessee, 1/4/15

Field Goals

Overall 10 vs. Vanderbilt, 12/30/13
 C-USA 8 vs. Middle Tennessee, 1/4/15

Field Goal Attempts

Overall 19 (2x) last at Auburn, 11/13/15
 C-USA 17 vs. UTEP, 3/11/15

3-Point Field Goals

Overall 6 (2x) last vs. Southern Miss, 3/12/15
 C-USA 6 vs. Southern Miss, 3/12/15

3-Point Field Goal Attempts

Overall 12 vs. Vanderbilt, 12/30/13
 C-USA 11 vs. Southern Miss, 3/12/15

Free Throws

Overall 11 at Arizona, 12/5/13
 C-USA 7 vs. UTEP, 1/29/15

Free Throw Attempts

Overall 12 at Arizona, 12/5/13
 C-USA 7 vs. UTEP, 1/29/15

Rebounds

Overall 9 vs. Middle Tennessee, 11/18/14
 C-USA 9 vs. Middle Tennessee, 11/18/14

Assists

Overall 8 vs. Sam Houston State, 11/30/13
 C-USA 6 vs. Rice, 2/14/15

Blocks

Overall 1 vs. Miss. Valley State, 11/17/12
 C-USA --

Steals

Overall 3 (4x) last at Loyola (IL), 11/25/14
 C-USA --

Minutes

Overall 44 vs. Richmond, 12/30/14
 C-USA 40 vs. Middle Tennessee, 1/4/15

QUICK HITS

2015-16

- Ranks 29th amongst all NCAA athletes in free throw percentage per contest, shooting 87.0 percent (40-of-46) from the charity stripe
- Ranks 15th in Conference USA in scoring (12.5 per game)
- Has scored in double figures 59 times in her career and has tallied 20+ points in a game seven times

2014-15

- Reached double figures in 20 games, including two games with 20 or more points
- Second on the team with 12.7 points per game
- Led UAB with 72 assists, recording an assist in 29 contests
- Also ranked second in 3-point percentage (.385) and free throw percentage (.853)
- Had a streak of seven-straight games in double figures

BLACK'S GAME BY GAME

Opponent	Min	FG-A	.Pct	3FG-A	.Pct	FT-FTA	.Pct	O-D-T	Avg.	PF	A	TO	B	S	TP	Avg.
at Auburn*	37	8-19	.421	4-11	.364	2-2	1.000	1-1-2	2.0	1	4	2	0	0	22	22.0
at Belmont*	35	1-8	.125	0-3	.000	2-2	1.000	0-2-2	2.0	1	2	1	0	2	4	13.0
SC State*	31	7-16	.438	3-9	.333	2-2	1.000	0-1-1	1.7	1	3	1	0	0	19	15.0
at Florida State *	30	1-8	.125	0-3	.000	0-0	.000	0-1-1	1.5	2	3	3	0	0	2	11.8
vs High Point *	35	4-13	.308	2-6	.333	4-4	1.000	0-2-2	1.6	1	1	1	0	0	14	12.2
vs NC State *	37	5-14	.357	2-8	.250	1-1	1.000	0-3-3	1.8	0	2	1	0	1	13	12.3
ARKANSAS-PB*	26	2-5	.400	0-1	.000	2-2	1.000	0-2-2	1.9	0	6	1	0	0	6	11.4
MVSU*	30	6-12	.500	1-5	.200	0-0	.000	1-2-3	2.0	1	5	2	0	2	13	11.6
TROY*	35	9-14	.643	5-7	.714	8-8	1.000	0-2-2	2.0	1	5	3	0	0	31	13.8
SAMFORD*	35	4-6	.667	1-1	1.000	7-8	.875	0-3-3	2.1	1	3	2	0	2	16	14.0
at Middle Tennessee*	31	2-4	.500	1-1	1.000	4-6	.667	0-2-2	2.1	0	0	1	0	0	9	13.5
at UTSA*	35	4-9	.444	0-2	.000	5-6	.833	1-0-1	2.0	2	0	1	0	0	13	13.5
at UTEP*	40	6-18	.333	4-8	.500	0-1	.000	0-1-1	1.9	2	2	6	0	1	16	13.7
OLD DOMINION*	37	6-16	.375	2-7	.286	0-0	.000	0-2-2	2.0	0	1	2	0	0	14	14.0
CHARLOTTE*	34	2-9	.222	1-4	.250	3-4	.750	0-0-0	0.0	0	3	1	0	0	8	8.0
at Rice*	34	5-9	.556	5-9	.556	2-2	1.000	0-1-1	1.0	1	2	1	1	0	17	17.0

Career Stats at UAB

All Games

Year	GP	GS	Min	Avg	FG	FGA	Pct	3FG	FGA	Pct	FT	FTA	Pct	Off	Def	Tot	Avg	PF	FO	A	TO	Blk	Stl	Pts	Avg
2012-13	16	1	302	18.9	35	101	.347	12	47	.255	23	30	.767	14	21	35	2.2	17	0	21	16	1	8	105	6.6
2014-15	31	31	1053	34.0	130	338	.385	54	143	.378	81	95	.853	11	82	93	3.0	35	0	72	64	0	23	395	12.7
2015-16	16	16	542	33.9	72	180	.400	31	85	.365	42	48	.875	3	25	28	1.8	14	0	42	29	1	8	217	13.6
TOTAL	63	48	1897	30.1	237	619	.383	97	275	.353	146	173	.844	28	128	156	2.5	66	0	135	109	2	39	717	11.4

Conference Only

Year	GP	GS	Min	Avg	FG	FGA	Pct	3FG	FGA	Pct	FT	FTA	Pct	Off	Def	Tot	Avg	PF	FO	A	TO	Blk	Stl	Pts	Avg
2012-13	7	1	103	14.7	7	29	.241	2	13	.154	10	12	.833	3	6	9	1.3	6	0	8	3	0	0	26	3.7
2014-15	18	18	590	32.8	73	183	.399	34	78	.436	41	51	.804	5	49	54	3.0	19	0	38	36	0	13	221	12.3
2015-16	6	6	211	35.2	25	65	.385	13	31	.419	14	19	.737	1	6	7	1.2	5	0	8	12	1	1	77	12.8
TOTAL	31	25	904	29.2	105	277	.379	49	122	.402	65	82	.793	9	61	70	2.3	30	0	54	51	1	14	324	10.5





MAYA GARLAND

SOPHOMORE

Guard • 5-6
River Forest, Ill.
Fenwick HS

22

THE GARLAND FILE

Points

Overall 6 (2x) last vs. SC State, 11/20/15
C-USA 4 vs. Charlotte, 1/16/16

Field Goals

Overall 3 vs. Western Illinois, 11/9/13
C-USA 2 vs. Charlotte, 1/16/16

Field Goal Attempts

Overall 8 vs. Lipscomb, 11/12/13
C-USA 4 vs. Charlotte, 1/16/16

3-Point Field Goals

Overall 2 (2x) last vs. SC State, 11/20/15
C-USA 1 vs. North Texas, 2/12/15

3-Point Field Goal Attempts

Overall 5 vs. Western Illinois, 11/9/15
C-USA 2 vs. Charlotte, 1/16/16

Free Throws

Overall 2 (5x) last vs. Ark-PB, 12/3/15
C-USA --

Free Throw Attempts

Overall 4 vs. High Point, 12/17/13
C-USA --

Rebounds

Overall 9 at South Alabama, 12/13/15
C-USA 4 vs. Charlotte, 1/16/16

Assists

Overall 5 vs. Eastern Illinois, 11/26/13
C-USA --

Blocks

Overall --
C-USA --

Steals

Overall 2 vs. Samford, 12/21/15
C-USA 1 vs. Rice, 12/14/15

Minutes

Overall 27 at South Alabama, 12/13/15
C-USA 18 vs. Old Dominion, 1/14/16

QUICK HITS

2014-15 (Freshman)

- Appeared in nine games
- Scored first career points with a 3-pointer against North Texas on Feb. 12
- Also added a career-high two rebounds in the game
- Finished with three rebounds on the season
- Had a steal against Rice on Feb. 14

GARLAND'S GAME BY GAME

Opponent	Min	FG-A	.Pct	3FG-A	.Pct	FT-FTA	.Pct	O-D-T	Avg.	PF	A	TO	B	S	TP	Avg.
at Auburn	6	0-0	.000	0-0	.000	0-0	.000	0-0-0	0.0	0	0	2	0	0	0	0.0
at Belmont	23	2-2	1.000	2-2	1.000	0-0	.000	1-2-3	1.5	0	2	2	0	0	6	3.0
SOUTH CAROLINA STATE 12	2-4	.500	2-2	1.000	0-2	.000	0-2-2	1.7	0	1	3	0	0	6	4.0	
at Florida State	15	0-0	.000	0-0	.000	0-0	.000	0-0-0	1.3	0	0	2	0	0	0	3.0
vs High Point	27	1-4	.250	0-2	.000	0-0	.000	2-0-2	1.4	2	3	1	0	0	2	2.8
vs NC State	5	0-0	.000	0-0	.000	0-0	.000	0-0-0	1.2	2	1	1	0	0	0	2.3
ARKANSAS-PINE BLUFF	16	1-2	.500	0-1	.000	2-2	1.000	2-1-3	1.4	1	2	0	0	0	4	2.6
MVSU	6	2-5	.400	0-1	.000	0-0	.000	1-4-5	1.9	0	1	0	0	1	4	2.8
at South Alabama	27	2-5	.400	0-2	.000	0-2	.000	4-5-9	2.7	2	2	1	0	1	4	2.9
TROY	17	0-2	.000	0-2	.000	0-0	.000	0-0-0	2.4	3	3	1	0	1	0	2.6
SAMFORD	20	0-1	.000	0-1	.000	0-0	.000	2-2-4	2.5	0	1	1	0	2	0	2.4
at Middle Tennessee	8	0-1	.000	0-1	.000	0-0	.000	1-0-1	2.4	1	0	4	0	0	0	2.2
OLD DOMINION	18	0-1	.000	0-1	.000	0-0	.000	0-0-0	0.0	1	0	1	0	0	0	0.0
CHARLOTTE	14	2-4	.500	0-2	.000	0-0	.000	2-2-4	4.0	2	0	0	0	0	4	4.0
at Rice	11	0-1	.000	0-0	.000	0-0	.000	1-1-2	2.0	0	0	1	0	0	0	2.0

Career Stats at UAB

All Games

Year	GP	GS	Min	Avg	FG	FGA	Pct	3FG	FGA	Pct	FT	FTA	Pct	Off	Def	Tot	Avg	PF	FO	A	TO	Blk	Stl	Pts	Avg
2014-15	9	0	15	1.7	1	2	.500	1	1	1.000	0	0	.000	0	3	3	0.3	0	0	0	2	0	1	3	0.3
2015-16	16	0	225	14.1	12	32	.375	4	17	.235	2	6	.333	16	19	35	2.2	14	0	16	20	0	5	30	1.9
TOTAL	25	0	240	9.6	13	34	.382	5	18	.278	2	6	.333	16	22	38	1.5	14	0	16	22	0	6	33	1.3

Conference Only

Year	GP	GS	Min	Avg	FG	FGA	Pct	3FG	FGA	Pct	FT	FTA	Pct	Off	Def	Tot	Avg	PF	FO	A	TO	Blk	Stl	Pts	Avg
2014-15	6	0	8	1.3	1	1	1.000	1	1	1.000	0	0	.000	0	3	3	0.5	0	0	0	1	0	1	3	0.5
2015-16	5	0	51	10.2	2	7	.286	0	4	.000	0	0	.000	4	3	7	1.4	4	0	0	6	0	0	4	0.8
TOTAL	11	0	59	5.4	3	8	.375	1	5	.200	0	0	.000	4	6	10	0.9	4	0	0	7	0	1	7	0.6





KAYLA ANDERSON

SENIOR

Forward • 6-1
Hoover, Ala.
Hoover HS

23

THE ANDERSON FILE

Points

Overall 18 vs. South Alabama, 12/21/14
C-USA 7 at Middle Tennessee, 1/3/16

Field Goals

Overall 6 vs. South Alabama, 12/21/14
C-USA 3 at Middle Tennessee, 1/3/16

Field Goal Attempts

Overall 11 vs. George Mason, 12/21/13
C-USA 10 at Florida Atlantic, 1/8/15

3-Point Field Goals

Overall --
C-USA --

3-Point Field Goal Attempts

Overall 1 vs. Alabama State, 11/24/12
C-USA --

Free Throws

Overall 6 vs. South Alabama, 12/21/14
C-USA 5 vs. UTSA, 1/31/15

Free Throw Attempts

Overall 8 vs. South Alabama, 12/21/14
C-USA 6 vs. UTSA, 1/31/15

Rebounds

Overall 11 vs. Southern Miss, 1/31/13
C-USA 11 vs. Southern Miss, 1/31/13

Assists

Overall 6 vs. North Texas, 2/12/15
C-USA 6 vs. North Texas, 2/12/15

Blocks

Overall 6 at FIU, 1/11/15
C-USA 6 at FIU, 1/11/15

Steals

Overall 3 at Old Dominion, 1/22/14
C-USA 3 at Old Dominion, 1/22/14

Minutes

Overall 33 at Old Dominion, 1/24/15
C-USA 33 at Old Dominion, 1/24/15

QUICK HITS

2015-16

- Revamped UAB's record books, as she broke the Blazers' all-time blocks record, which was 125, set by Deanna Jackson. Farmer has 135 blocks throughout her career.

2014-15

- Ranked third on the team with 4.4 rebounds per game and fourth with 4.8 points per game
- Had a career game in the win over South Alabama with 18 points, finishing 6-of-9 from the field (56.7 percent)
- Recorded a career-best six blocks in the win over FIU, just one shy of the school record in a single game; Had three or more blocks in four games
- Finished with a season-high nine rebounds against WKU; Led the team in rebounds twice; Set a school record with 56 blocks in a single season

ANDERSON'S GAME BY GAME

Opponent	Min	FG-A	.Pct	3FG-A	.Pct	FT-FTA	.Pct	O-D-T	Avg.	PF	A	TO	B	S	TP	Avg.
at Auburn	8	0-0	.000	0-0	.000	0-0	.000	1-0-1	1.0	4	0	0	0	0	0	0.0
at Belmont	4	0-2	.000	0-0	.000	0-0	.000	0-1-1	1.0	2	0	0	1	1	0	0.0
SC STATE	2	0-0	.000	0-0	.000	0-0	.000	1-0-1	1.0	0	0	0	0	0	0	0.0
at Florida State	4	0-1	.000	0-0	.000	0-0	.000	0-0-0	0.8	0	0	0	0	0	0	0.0
vs High Point	15	2-2	1.000	0-0	.000	0-0	.000	7-1-8	2.2	0	0	1	2	0	4	0.8
vs NC State	21	5-7	.714	0-0	.000	0-0	.000	0-2-2	2.2	2	0	0	1	2	10	2.3
ARKANSAS-PINE BLUFF	12	4-5	.800	0-0	.000	0-1	.000	0-1-1	2.0	4	0	2	2	0	8	3.1
MVSU	16	3-4	.750	0-0	.000	0-0	.000	2-3-5	2.4	1	1	3	3	0	6	3.5
at South Alabama	7	1-1	1.000	0-0	.000	1-2	.500	1-2-3	2.4	2	0	2	1	1	3	3.4
TROY	6	0-1	.000	0-0	.000	0-0	.000	1-2-3	2.5	2	0	1	0	0	0	3.1
SAMFORD	5	0-2	.000	0-0	.000	0-0	.000	1-1-2	2.5	1	0	1	0	0	0	2.8
at Middle Tennessee	22	3-3	1.000	0-0	.000	1-2	.500	1-4-5	2.7	3	0	3	5	0	7	3.2
at UTSA	8	1-1	1.000	0-0	.000	0-0	.000	1-1-2	2.6	1	0	1	0	0	2	3.1
at UTEP*	17	0-3	.000	0-0	.000	1-2	.500	1-1-2	2.6	3	0	3	1	1	1	2.9
OLD DOMINION*	19	1-1	1.000	0-0	.000	0-0	.000	1-2-3	3.0	0	2	1	1	2	2	2.0
CHARLOTTE*	25	2-4	.500	0-0	.000	2-2	1.000	1-2-3	3.0	4	2	0	3	0	6	6.0
at Rice*	26	1-5	.200	0-0	.000	1-2	.500	1-2-3	3.0	4	2	1	2	0	3	3.0

Career Stats at UAB

All Games

Year	GP	GS	Min	Avg	FG	FGA	Pct	3FG	FGA	Pct	FT	FTA	Pct	Off	Def	Tot	Avg	PF	FO	A	TO	Blk	Stl	Pts	Avg
2012-13	17	6	297	17.5	15	43	.349	0	0	.000	12	18	.667	33	25	58	3.4	33	0	8	21	20	10	42	2.5
2014-15	25	18	525	21.0	43	100	.430	0	0	.000	33	48	.688	37	72	109	4.4	60	1	38	32	31	11	119	4.8
2015-16	17	4	217	12.8	23	42	.548	0	0	.000	6	11	.545	20	25	45	2.6	33	0	7	19	22	7	52	3.1
TOTAL	59	28	1039	17.6	81	185	.438	0	0	.000	51	77	.662	90	122	212	3.6	126	1	53	72	73	28	213	3.6

Conference Only

Year	GP	GS	Min	Avg	FG	FGA	Pct	3FG	FGA	Pct	FT	FTA	Pct	Off	Def	Tot	Avg	PF	FO	A	TO	Blk	Stl	Pts	Avg
2012-13	8	2	158	19.8	4	13	.308	0	0	.000	2	2	1.000	13	14	27	3.4	15	0	3	10	9	5	10	1.3
2014-15	18	16	410	22.8	30	73	.411	0	0	.000	27	38	.711	26	61	87	4.8	48	0	34	22	27	8	87	4.8
2015-16	6	4	117	19.5	8	17	.471	0	0	.000	5	8	.625	6	12	18	3.0	15	0	6	9	12	3	21	3.5
TOTAL	32	22	685	21.4	42	103	.408	0	0	.000	34	48	.708	45	87	132	4.1	78	0	43	41	48	16	118	3.7





KARA RAWLS

REDSHIRT JUNIOR

Guard/Forward • 6-0

Hoover, Ala.

Hoover HS

Lawson State CC // Alabama

24

CAR-UH // RAW-ELS

THE RAWLS FILE

Points

Overall 10 vs. Ark-PB, 12/3/15
C-USA 6 vs. Charlotte, 1/16/16

Field Goals

Overall 3 (3x) last vs. Charlotte, 1/16/16
C-USA 3 vs. Charlotte, 1/16/16

Field Goal Attempts

Overall 5 (3x) last vs. Charlotte, 1/16/16
C-USA 5 vs. Charlotte, 1/16/16

3-Point Field Goals

Overall --
C-USA --

3-Point Field Goal Attempts

Overall 1 vs. Troy, 12/18/15
C-USA --

Free Throws

Overall 4 vs. Ark-PB, 12/3/15
C-USA --

Free Throw Attempts

Overall 4 vs. Ark-PB, 12/3/15
C-USA --

Rebounds

Overall 11 vs. Ark-PB, 12/3/15
C-USA 4 (2x) last vs. Charlotte, 1/16/16

Assists

Overall 2 (3x) last vs. Charlotte, 1/16/16
C-USA 2 vs. Charlotte, 1/16/16

Blocks

Overall 1 vs. MVSU, 12/5/15
C-USA --

Steals

Overall 2 (2x) last at Rice, 1/21/16
C-USA 2 (2x) last at Rice, 1/21/16

Minutes

Overall 18 vs. MVSU, 12/5/15
C-USA 12 vs. Charlotte, 1/16/16

QUICK HITS

2014-15 - Lawson State Community College

- Averaged 11.0 points per game and 12.9 rebounds per contest in 32 games played
- Totaled 190 offensive rebounds to rank second in the NJCAA and was fifth with 412 total rebounds
- Guided Lawson State to the 2014-15 NJCAA Alabama Community College Conference Region 22 Conference Tournament Title, the first conference title in school history
- Shot 40.5 percent from the field and 36 percent from behind the 3-point line

2013-14 - Alabama

- Sat out freshman season due to injury

RAWLS' GAME BY GAME

Opponent	Min	FG-A	.Pct	3FG-A	.Pct	FT-FTA	.Pct	O-D-T	Avg.	PF	A	TO	B	S	TP	Avg.
at Auburn	6	1-1	1.000	0-0	.000	0-0	.000	0-0-0	0.0	1	0	0	0	0	0	2.0
at Belmont	2	0-0	.000	0-0	.000	0-0	.000	0-0-0	0.0	0	0	0	0	0	0	1.0
SOUTH CAROLINA STATE	11	0-2	.000	0-0	.000	0-0	.000	2-5-7	2.3	0	0	1	0	0	0	0.7
at Florida State	10	0-2	.000	0-0	.000	0-0	.000	0-2-2	2.3	1	0	0	0	0	0	0.5
vs High Point	2	0-0	.000	0-0	.000	0-0	.000	0-0-0	1.8	0	0	0	0	0	0	0.4
ARKANSAS-PINE BLUFF	15	3-5	.600	0-0	.000	4-4	1.000	2-9-11	3.3	1	1	0	0	1	10	2.0
MVSU	18	2-5	.400	0-1	.000	1-3	.333	1-4-5	3.6	0	2	1	1	1	5	2.4
at South Alabama	9	0-3	.000	0-0	.000	0-0	.000	0-2-2	3.4	0	0	0	0	0	1	0
TROY	12	3-3	1.000	0-0	.000	0-1	.000	1-2-3	3.3	1	2	2	0	0	6	2.6
SAMFORD	11	1-2	.500	0-0	.000	0-0	.000	0-1-1	3.1	3	0	0	0	0	2	2.5
at Middle Tennessee	3	0-0	.000	0-0	.000	0-0	.000	0-0-0	2.8	2	0	0	0	0	0	0
at UTEP	6	2-2	1.000	0-0	.000	0-2	.000	0-3-3	2.8	2	0	1	0	0	4	2.4
OLD DOMINION	10	0-1	.000	0-0	.000	0-0	.000	1-3-4	4.0	0	0	0	0	1	0	0.0
CHARLOTTE	12	3-5	.600	0-0	.000	0-0	.000	1-3-4	4.0	4	2	0	0	2	6	6.0
at Rice	16	3-6	.500	0-0	.000	0-0	.000	0-1-1	1.0	1	0	0	0	2	6	6.0

Career Stats at UAB

All Games

Year	GP	GS	Min	Avg	FG	FGA	Pct	3FG	FGA	Pct	FT	FTA	Pct	Off	Def	Tot	Avg	PF	FO	A	TO	Blk	Stl	Pts	Avg
2015-16	15	0	143	9.5	18	37	.486	0	1	.000	5	10	.500	8	35	43	2.9	16	0	7	5	1	8	41	2.7
TOTAL	15	0	143	9.5	18	37	.486	0	1	.000	5	10	.500	8	35	43	2.9	16	0	7	5	1	8	41	2.7

Conference Only

Year	GP	GS	Min	Avg	FG	FGA	Pct	3FG	FGA	Pct	FT	FTA	Pct	Off	Def	Tot	Avg	PF	FO	A	TO	Blk	Stl	Pts	Avg
2015-16	5	0	47	9.4	8	14	.571	0	0	.000	0	2	.000	2	10	12	2.4	9	0	2	1	0	5	16	3.2
TOTAL	5	0	47	9.4	8	14	.571	0	0	.000	0	2	.000	2	10	12	2.4	9	0	2	1	0	5	16	3.2



BAILEE WOLFE

FRESHMAN

Forward • 6-3
 Lakeland, Fla.
 Bartow HS // George Jenkins HS

40

THE WOLF FILE

Points	
Overall	--
C-USA	--
Field Goals	
Overall	--
C-USA	--
Field Goal Attempts	
Overall	--
C-USA	--
3-Point Field Goals	
Overall	--
C-USA	--
3-Point Field Goal Attempts	
Overall	--
C-USA	--
Free Throws	
Overall	--
C-USA	--
Free Throw Attempts	
Overall	--
C-USA	--
Rebounds	
Overall	--
C-USA	--
Assists	
Overall	--
C-USA	--
Blocks	
Overall	--
C-USA	--
Steals	
Overall	--
C-USA	--
Minutes	
Overall	--
C-USA	--

QUICK HITS

HIGH SCHOOL

- A three-star athlete, who ranked No. 31 overall and one of the top-10 power forwards in Florida, by Florida Prospects
- Ranked No. 60 by HoopGurlz at her position in 2015 class
- Played three years at Bartow High School before playing senior season at George Jenkins High School
- Led Jenkins in scoring (12.5 ppg), rebounding (8.6 rpg) and blocked shots (91) as a senior
- Was selected as the Most Valuable Player, All-County Second Team and All-State Second Team
- Helped lead Bartow to District 3 runner-up finish, two second round regional appearances and a first round regional appearance
- As a junior, led team in rebounding, blocked shots and was second in scoring while receiving Offensive Player of the Year honors; Graduated Magna Cum Laude with high honors

WOLFE'S GAME BY GAME

Opponent	Min	FG-A	.Pct	3FG-A	.Pct	FT-FTA	.Pct	O-D-T	Avg.	PF	A	TO	B	S	TP	Avg.
----------	-----	------	------	-------	------	--------	------	-------	------	----	---	----	---	---	----	------

Career Stats at UAB

All Games

Year	GP	GS	Min	Avg	FG	FGA	Pct	3FG	FGA	Pct	FT	FTA	Pct	Off	Def	Tot	Avg	PF	FO	A	TO	Blk	Stl	Pts	Avg
------	----	----	-----	-----	----	-----	-----	-----	-----	-----	----	-----	-----	-----	-----	-----	-----	----	----	---	----	-----	-----	-----	-----

Conference Only

Year	GP	GS	Min	Avg	FG	FGA	Pct	3FG	FGA	Pct	FT	FTA	Pct	Off	Def	Tot	Avg	PF	FO	A	TO	Blk	Stl	Pts	Avg
------	----	----	-----	-----	----	-----	-----	-----	-----	-----	----	-----	-----	-----	-----	-----	-----	----	----	---	----	-----	-----	-----	-----





DY'MAN WEBB

SENIOR

Forward • 6-1
 Flint, Michigan
 Flint Hamady HS

41

THE WEBB FILE

Points

Overall 13 at Florida State, 11/14/14
 C-USA 6 vs. Middle Tennessee, 1/4/15

Field Goals

Overall 5 at Loyola Chicago, 11/25/14
 C-USA 1 (5x) last vs. UNT, 2/12/15

Field Goal Attempts

Overall 13 at Loyola Chicago, 11/25/14
 C-USA 4 vs. Middle Tennessee, 1/4/15

3-Point Field Goals

Overall --
 C-USA --

3-Point Field Goal Attempts

Overall --
 C-USA --

Free Throws

Overall 5 at Florida State, 1/14/14
 C-USA 4 vs. Middle Tennessee, 1/4/15

Free Throw Attempts

Overall 7 vs. Lipscomb, 11/19/14
 C-USA 5 vs. Middle Tennessee, 1/4/15

Rebounds

Overall 11 at Loyola Chicago, 11/25/14
 C-USA 6 at MTSU, 1/3/16

Assists

Overall 3 vs. South Alabama, 12/21/14
 C-USA 2 vs. Middle Tennessee, 1/4/15

Blocks

Overall 2 vs. Alcorn State, 11/22/14
 C-USA 1 (4x) last at MTSU, 1/3/16

Steals

Overall 2 at Arizona, 12/14/14
 C-USA 2 at Florida Atlantic, 1/8/15

Minutes

Overall 36 vs. UC Irvine, 11/29/14
 C-USA 21 vs. Middle Tennessee, 1/4/15

QUICK HITS

2014-15 (Junior)

- Led UAB with a career-high 13 points after going 4-of-7 from the field (.571) and a perfect 5-for-5 from the free throw line in the season opener against Florida State (11/14)
- Finished with two double-doubles against Loyola (12 pts/11 rebs) and UC Irvine (12 pts/10 rebs)
- Led the team in rebounds three times including a career-high 11 rebounds against Loyola
- Shot 35.3 percent from the field (24-of-68) and 54.8 percent from the free throw line (23-of-42)
- Had 15 games with multiple rebounds and reach double figure scoring in three games
- Played in 27 games and started 13

WEBB'S GAME BY GAME

Opponent	Min	FG-A	.Pct	3FG-A	.Pct	FT-FTA	.Pct	O-D-T	Avg.	PF	A	TO	B	S	TP	Avg.
at Auburn	18	2-6	.333	0-0	.000	1-2	.500	2-1-3	3.0	1	1	0	0	0	5	5.0
at Belmont	11	2-7	.286	0-0	.000	0-0	.000	1-2-3	3.0	0	0	0	0	0	4	4.5
SOUTH CAROLINA STATE	11	1-3	.333	0-0	.000	2-2	1.000	1-2-3	3.0	0	1	1	0	0	4	4.3
at Florida State	18	0-2	.000	0-0	.000	2-2	1.000	0-3-3	3.0	4	1	2	0	0	2	3.8
vs High Point	9	0-2	.000	0-0	.000	0-0	.000	1-6-7	3.8	0	0	3	0	0	0	3.0
vs NC State	11	0-2	.000	0-0	.000	1-2	.500	2-1-3	3.7	1	1	1	0	0	1	2.7
ARKANSAS-PINE BLUFF	8	2-4	.500	0-0	.000	1-3	.333	2-0-2	3.4	1	0	1	0	0	5	3.0
MISSISSIPPI VALLEY STATE	7	0-0	.000	0-0	.000	2-2	1.000	1-0-1	3.1	0	0	0	0	0	2	2.9
at South Alabama	4	0-0	.000	0-0	.000	1-2	.500	0-0-0	2.8	0	0	0	0	1	1	2.7
TROY	5	0-1	.000	0-0	.000	0-0	.000	0-1-1	2.6	0	1	0	0	1	0	2.4
SAMFORD	2	0-0	.000	0-0	.000	0-0	.000	0-0-0	2.4	0	0	0	0	0	0	2.2
at Middle Tennessee	7	0-2	.000	0-0	.000	1-2	.500	2-4-6	2.7	4	0	0	1	0	1	2.1
at UTSA	17	1-3	.333	0-0	.000	1-2	.500	0-5-5	2.8	4	0	1	0	0	3	2.2
at UTEP	21	2-6	.333	0-0	.000	0-2	.000	1-1-2	2.8	3	0	0	0	0	4	2.3
CHARLOTTE	5	1-1	1.000	0-0	.000	0-0	.000	0-1-1	1.0	2	0	1	1	0	2	2.0

Career Stats at UAB

All Games

Year	GP	GS	Min	Avg	FG	FGA	Pct	3FG	FGA	Pct	FT	FTA	Pct	Off	Def	Tot	Avg	PF	FO	A	TO	Blk	Stl	Pts	Avg
2014-15	27	13	377	14.0	24	68	.353	0	0	.000	23	42	.548	22	61	83	3.1	50	1	13	29	7	7	71	2.6
2015-16	15	0	154	10.3	11	39	.282	0	0	.000	12	21	.571	13	27	40	2.7	20	0	5	10	2	2	34	2.3
TOTAL	42	13	531	12.6	35	107	.327	0	0	.000	35	63	.556	35	88	123	2.9	70	1	18	39	9	9	105	2.5











Conference Only

Year	GP	GS	Min	Avg	FG	FGA	Pct	3FG	FGA	Pct	FT	FTA	Pct	Off	Def	Tot	Avg	PF	FO	A	TO	Blk	Stl	Pts	Avg
2014-15	16	2	102	6.4	5	18	.278	0	0	.000	5	9	.556	3	17	20	1.3	21	1	4	10	3	1	15	0.9
2015-16	4	0	50	12.5	4	12	.333	0	0	.000	2	6	.333	3	11	14	3.5	13	0	0	2	2	0	10	2.5
TOTAL	20	2	152	7.6	9	30	.300	0	0	.000	7	15	.467	6	28	34	1.7	34	1	4	12	5	1	25	1.3



UAB BLAZERS

OVERALL: 10-7, 3-3 HOME: 7-0, 2-0 AWAY: 2-6, 1-3 NEUTRAL: 1-1

2		WHYTNEY SINGLETON - So. • Guard • 5-6 • Mobile, Ala. <table border="1"> <thead> <tr> <th>MIN</th> <th>PTS</th> <th>RBS</th> <th>AST</th> <th>FG%</th> <th>FT%</th> <th>3FG%</th> </tr> </thead> <tbody> <tr> <td>Sea. 6.7</td> <td>2.0</td> <td>0.8</td> <td>0.3</td> <td>.278</td> <td>.462</td> <td>.278</td> </tr> <tr> <td>Car. 10.9</td> <td>2.4</td> <td>1.5</td> <td>0.9</td> <td>.306</td> <td>.647</td> <td>.353</td> </tr> </tbody> </table>	MIN	PTS	RBS	AST	FG%	FT%	3FG%	Sea. 6.7	2.0	0.8	0.3	.278	.462	.278	Car. 10.9	2.4	1.5	0.9	.306	.647	.353	vs. <i>UTSA</i> - 2 min, no shots taken, one TO • In 2014-15 - key player off the bench, averaging 17.8 minutes per game in the final 15 games of the season ... Scored in seven consecutive games during that span ... Reached a career-high eight points vs So Miss (2/7)	Career Highs Points: 8 vs. Southern Miss, 2/7/15 Rebounds: 5 (2x) last at Southern Miss, 2/7/15 Assists: 4 at La. Tech, 2/5/15 Steals: 2 at Southern Miss, 2/7/15
MIN	PTS	RBS	AST	FG%	FT%	3FG%																			
Sea. 6.7	2.0	0.8	0.3	.278	.462	.278																			
Car. 10.9	2.4	1.5	0.9	.306	.647	.353																			
4		BIANCA DUFELMEIER - R-Sr. • G • 5-6 • Canberra, Australia <table border="1"> <thead> <tr> <th>MIN</th> <th>PTS</th> <th>RBS</th> <th>AST</th> <th>FG%</th> <th>FT%</th> <th>3FG%</th> </tr> </thead> <tbody> <tr> <td>Sea. 20.7</td> <td>5.0</td> <td>3.8</td> <td>2.7</td> <td>.368</td> <td>1.00</td> <td>.293</td> </tr> <tr> <td>Car. 17.7</td> <td>4.7</td> <td>3.4</td> <td>1.7</td> <td>.359</td> <td>.769</td> <td>.311</td> </tr> </tbody> </table>	MIN	PTS	RBS	AST	FG%	FT%	3FG%	Sea. 20.7	5.0	3.8	2.7	.368	1.00	.293	Car. 17.7	4.7	3.4	1.7	.359	.769	.311	vs. <i>RICE</i> - 4 pts, 2-of-2 FG, 1 reb, 1 ast, 2 stl, 10 min • In 2014-15 missed final seven games due to injury, saw action in 19 games ... Scored in 16-of-19 games played in ... Scored a then-career best 10 points in UAB's win over FIU ... hit two treys in five games, and scored a triple in six consecutive games	Career Highs Points: 13 (2x) last vs. MVSU, 12/5/15 Rebounds: 12 vs. Lipscomb, 11/19/14 Assists: 5 vs. MVSU, 12/5/15 Steals: 3 vs. MVSU, 12/5/15
MIN	PTS	RBS	AST	FG%	FT%	3FG%																			
Sea. 20.7	5.0	3.8	2.7	.368	1.00	.293																			
Car. 17.7	4.7	3.4	1.7	.359	.769	.311																			
11		JANEKA WILLIAMS - Jr. • Guard • 5-6 • Memphis, Tenn. <table border="1"> <thead> <tr> <th>MIN</th> <th>PTS</th> <th>RBS</th> <th>AST</th> <th>FG%</th> <th>FT%</th> <th>3FG%</th> </tr> </thead> <tbody> <tr> <td>Sea. 4.5</td> <td>0.2</td> <td>0.5</td> <td>0.2</td> <td>.000</td> <td>.333</td> <td>.000</td> </tr> <tr> <td>Car. 16.8</td> <td>3.1</td> <td>1.8</td> <td>1.4</td> <td>.409</td> <td>.588</td> <td>.241</td> </tr> </tbody> </table>	MIN	PTS	RBS	AST	FG%	FT%	3FG%	Sea. 4.5	0.2	0.5	0.2	.000	.333	.000	Car. 16.8	3.1	1.8	1.4	.409	.588	.241	vs. <i>UTSA</i> - 2 min, no shots taken, two TOs • Scored in double figures three times ... third on the team with 21.2 minutes per contest ... shot over 50 percent from the floor 11 times ... Played in all 31 games, earning 26 starts	Career Highs Points: 11 (2x) last at MTSU, 2/28/15 Rebounds: 7 (2x) last vs. FAU, 1/8/15 Assists: 6 vs. North Texas, 2/12/15 Steals: 5 vs. South Alabama, 12/21/14
MIN	PTS	RBS	AST	FG%	FT%	3FG%																			
Sea. 4.5	0.2	0.5	0.2	.000	.333	.000																			
Car. 16.8	3.1	1.8	1.4	.409	.588	.241																			
12		KEONNA FARMER - R-So. • Forward • 6-0 • Birmingham, Ala. <table border="1"> <thead> <tr> <th>MIN</th> <th>PTS</th> <th>RBS</th> <th>AST</th> <th>FG%</th> <th>FT%</th> <th>3FG%</th> </tr> </thead> <tbody> <tr> <td>Sea. 22.2</td> <td>8.3</td> <td>5.6</td> <td>1.2</td> <td>.434</td> <td>.488</td> <td>.000</td> </tr> <tr> <td>Car. 22.2</td> <td>8.3</td> <td>5.6</td> <td>1.2</td> <td>.434</td> <td>.488</td> <td>.000</td> </tr> </tbody> </table>	MIN	PTS	RBS	AST	FG%	FT%	3FG%	Sea. 22.2	8.3	5.6	1.2	.434	.488	.000	Car. 22.2	8.3	5.6	1.2	.434	.488	.000	vs. <i>RICE</i> - 2 pts, 1-of-2 FG, 1 reb, 7 min • Transfer from Auburn ... Sat out 2014-15 due to NCAA transfer rules ... At Auburn was named to SEC Honor Roll ... Appeared in eight games, averaging 4.9 minutes ... Career high four points against Presbyterian	Career Highs Points: 22 at Belmont, 11/15/15 Rebounds: 12 vs. Lipscomb, 11/19/14 Assists: 6 vs. Arkansas-Pine Bluff, 12/3/15 Steals: 3 vs. Troy, 12/18/15
MIN	PTS	RBS	AST	FG%	FT%	3FG%																			
Sea. 22.2	8.3	5.6	1.2	.434	.488	.000																			
Car. 22.2	8.3	5.6	1.2	.434	.488	.000																			
14		T'ERRA LEWIS - So. • Guard • 5-6 • Montgomery, Ala. <table border="1"> <thead> <tr> <th>MIN</th> <th>PTS</th> <th>RBS</th> <th>AST</th> <th>FG%</th> <th>FT%</th> <th>3FG%</th> </tr> </thead> <tbody> <tr> <td>Sea. 13.9</td> <td>4.1</td> <td>2.6</td> <td>1.2</td> <td>.453</td> <td>.667</td> <td>.444</td> </tr> <tr> <td>Car. 11.5</td> <td>2.9</td> <td>1.5</td> <td>1.1</td> <td>.356</td> <td>.745</td> <td>.296</td> </tr> </tbody> </table>	MIN	PTS	RBS	AST	FG%	FT%	3FG%	Sea. 13.9	4.1	2.6	1.2	.453	.667	.444	Car. 11.5	2.9	1.5	1.1	.356	.745	.296	vs. <i>RICE</i> - 7 pts, 3-of-6 FG, 0-of-2 3FG, 1-of-4 FT, 4 rebs • In 2014-15, Scored in 18 games, and finished with multiple rebounds in 13 games ... Scored a then-career high seven pts in the conference tourney against So Miss ... Saw action in 28 games, earning one start	Career Highs Points: 10 vs. UTEP, 1/10/15 Rebounds: 7 (2x) last vs. Charlotte, 1/16/16 Assists: 6 vs. Southern Miss, 3/12/15 Steals: 2 at FIU, 1/11/15
MIN	PTS	RBS	AST	FG%	FT%	3FG%																			
Sea. 13.9	4.1	2.6	1.2	.453	.667	.444																			
Car. 11.5	2.9	1.5	1.1	.356	.745	.296																			
15		BRITTANY WINBORNE - Sr. • Forward • 6-0 • Baltimore, MD <table border="1"> <thead> <tr> <th>MIN</th> <th>PTS</th> <th>RBS</th> <th>AST</th> <th>FG%</th> <th>FT%</th> <th>3FG%</th> </tr> </thead> <tbody> <tr> <td>Sea. 29.0</td> <td>9.4</td> <td>9.5</td> <td>1.8</td> <td>.566</td> <td>.696</td> <td>--</td> </tr> <tr> <td>Car. 17.0</td> <td>4.4</td> <td>5.7</td> <td>0.9</td> <td>.495</td> <td>.610</td> <td>.000</td> </tr> </tbody> </table>	MIN	PTS	RBS	AST	FG%	FT%	3FG%	Sea. 29.0	9.4	9.5	1.8	.566	.696	--	Car. 17.0	4.4	5.7	0.9	.495	.610	.000	vs. <i>RICE</i> - 8 pts, 8 rebs, 4-of-9 FG, 4 TOs, 1 stl • Earned 8th career dbl-dbl vs. Charlotte ... scored a career-high 21 points ... ranks first in CUSA in field goal percentage (.577) ... ranks second in rebounds per game (9.7) ... Ranks second in blocks per game (1.7)	Career Highs Points: 21 vs. Charlotte, 1/16/16 Rebounds: 15 at South Alabama, 12/13/15 Assists: 5 vs. Charlotte, 1/16/16 Steals: 2 (5x) last vs. Arkansas-Pine Bluff, 12/3/15
MIN	PTS	RBS	AST	FG%	FT%	3FG%																			
Sea. 29.0	9.4	9.5	1.8	.566	.696	--																			
Car. 17.0	4.4	5.7	0.9	.495	.610	.000																			
20		DEANNA KUZMANIC - Fr. • Guard • 5-9 • Wheeling, Ind. <table border="1"> <thead> <tr> <th>MIN</th> <th>PTS</th> <th>RBS</th> <th>AST</th> <th>FG%</th> <th>FT%</th> <th>3FG%</th> </tr> </thead> <tbody> <tr> <td>Sea. 32.8</td> <td>13.3</td> <td>3.3</td> <td>1.8</td> <td>.417</td> <td>.600</td> <td>.390</td> </tr> <tr> <td>Car. 32.8</td> <td>13.3</td> <td>3.3</td> <td>1.8</td> <td>.417</td> <td>.600</td> <td>.390</td> </tr> </tbody> </table>	MIN	PTS	RBS	AST	FG%	FT%	3FG%	Sea. 32.8	13.3	3.3	1.8	.417	.600	.390	Car. 32.8	13.3	3.3	1.8	.417	.600	.390	vs. <i>RICE</i> - 17 pts, 6-of-10 FG, 4-of-8 3FG, 3 rebs, 4 ast • Third amongst all NCAA freshmen in treys per game (2.6), 39th overall ... In C-USA rankings, ranks second among freshmen in scoring (12.9) ... Ranks second in triples per game (2.6) ... 11th in 3FG pct (.382)	Career Highs Points: 20 (2x) last vs. Charlotte, 1/16/16 Rebounds: 8 vs. Samford, 12/21/15 Assists: 4 at Rice, 1/21/16 Steals: 4 vs. High Point, 11/26/15
MIN	PTS	RBS	AST	FG%	FT%	3FG%																			
Sea. 32.8	13.3	3.3	1.8	.417	.600	.390																			
Car. 32.8	13.3	3.3	1.8	.417	.600	.390																			
21		CHELSEE BLACK - Sr. • Guard • 5-6 • Bessemer, Ala. <table border="1"> <thead> <tr> <th>MIN</th> <th>PTS</th> <th>RBS</th> <th>AST</th> <th>FG%</th> <th>FT%</th> <th>3FG%</th> </tr> </thead> <tbody> <tr> <td>Sea. 33.9</td> <td>13.6</td> <td>1.8</td> <td>2.6</td> <td>.400</td> <td>.875</td> <td>.365</td> </tr> <tr> <td>Car. 30.0</td> <td>11.3</td> <td>2.5</td> <td>2.1</td> <td>.380</td> <td>.842</td> <td>.346</td> </tr> </tbody> </table>	MIN	PTS	RBS	AST	FG%	FT%	3FG%	Sea. 33.9	13.6	1.8	2.6	.400	.875	.365	Car. 30.0	11.3	2.5	2.1	.380	.842	.346	vs. <i>RICE</i> - 17 pts, 5-of-9 3FG, 2-of-2 FT, 1 reb, 2 ast, 1 blk • Ranks 18th in the NCAA in FT percentage per contest, shooting 40-of-45 from the charity stripe ... Has scored in double figures 60 times ... Has scored 1,164 points throughout her career, ranks 21st in UAB history	Career Highs Points: 31 vs. Troy, 12/8/15 Rebounds: 9 vs. Middle Tennessee, 11/18/14 Assists: 8 vs. Sam Houston State, 11/30/13 Steals: 3 (4x) last at Loyola (IL) 11/25/14
MIN	PTS	RBS	AST	FG%	FT%	3FG%																			
Sea. 33.9	13.6	1.8	2.6	.400	.875	.365																			
Car. 30.0	11.3	2.5	2.1	.380	.842	.346																			
22		MAYA GARLAND - So. • Guard • 5-6 • River Forest, Ill. <table border="1"> <thead> <tr> <th>MIN</th> <th>PTS</th> <th>RBS</th> <th>AST</th> <th>FG%</th> <th>FT%</th> <th>3FG%</th> </tr> </thead> <tbody> <tr> <td>Sea. 14.1</td> <td>1.9</td> <td>2.2</td> <td>0.9</td> <td>.375</td> <td>.333</td> <td>.235</td> </tr> <tr> <td>Car. 9.5</td> <td>1.4</td> <td>1.5</td> <td>0.4</td> <td>.394</td> <td>.333</td> <td>.278</td> </tr> </tbody> </table>	MIN	PTS	RBS	AST	FG%	FT%	3FG%	Sea. 14.1	1.9	2.2	0.9	.375	.333	.235	Car. 9.5	1.4	1.5	0.4	.394	.333	.278	vs. <i>RICE</i> - 11 min, 2 rebs, 0-of-1 FG • Appeared in nine games as a freshman ... Scored first career points at North Texas ...	Career Highs Points: 9 vs. Western Illinois (11/9/13) Rebounds: 9 at South Alabama, 12/13/15 Assists: 5 vs. Eastern Illinois (11/26/13) Steals: 2 vs. Samford, 12/21/15
MIN	PTS	RBS	AST	FG%	FT%	3FG%																			
Sea. 14.1	1.9	2.2	0.9	.375	.333	.235																			
Car. 9.5	1.4	1.5	0.4	.394	.333	.278																			
23		KAYLA ANDERSON - Sr. • Forward • 6-1 • Hoover, Ala. <table border="1"> <thead> <tr> <th>MIN</th> <th>PTS</th> <th>RBS</th> <th>AST</th> <th>FG%</th> <th>FT%</th> <th>3FG%</th> </tr> </thead> <tbody> <tr> <td>Sea. 12.8</td> <td>3.1</td> <td>2.6</td> <td>0.4</td> <td>.548</td> <td>.545</td> <td>--</td> </tr> <tr> <td>Car. 17.5</td> <td>3.6</td> <td>3.6</td> <td>0.9</td> <td>.444</td> <td>.667</td> <td>--</td> </tr> </tbody> </table>	MIN	PTS	RBS	AST	FG%	FT%	3FG%	Sea. 12.8	3.1	2.6	0.4	.548	.545	--	Car. 17.5	3.6	3.6	0.9	.444	.667	--	vs. <i>RICE</i> - 3 pts, 1-of-5 FG, 1-of-2 FT, 3 rebs, 2 ast, 2 blk • Holds UAB's all-time blocks record with recorded throughout her career (137) ... Broke UAB's single season blocks record her sophomore year (56) ... As a junior, appeared in 25 games, earning 18 starts	Career Highs Points: 18 vs. South Alabama, 12/21/14 Rebounds: 11 vs. Southern Miss, 1/31/13 Assists: 6 vs. North Texas, 2/12/15 Steals: 3 at Old Dominion, 1/22/14
MIN	PTS	RBS	AST	FG%	FT%	3FG%																			
Sea. 12.8	3.1	2.6	0.4	.548	.545	--																			
Car. 17.5	3.6	3.6	0.9	.444	.667	--																			
24		KARA RAWLS - R-Jr. • Guard/Forward • 6-0 • Hoover, Ala. <table border="1"> <thead> <tr> <th>MIN</th> <th>PTS</th> <th>RBS</th> <th>AST</th> <th>FG%</th> <th>FT%</th> <th>3FG%</th> </tr> </thead> <tbody> <tr> <td>Sea. 9.5</td> <td>2.7</td> <td>2.9</td> <td>0.4</td> <td>.486</td> <td>.500</td> <td>.000</td> </tr> <tr> <td>Car. 9.5</td> <td>2.7</td> <td>2.9</td> <td>0.4</td> <td>.486</td> <td>.500</td> <td>.000</td> </tr> </tbody> </table>	MIN	PTS	RBS	AST	FG%	FT%	3FG%	Sea. 9.5	2.7	2.9	0.4	.486	.500	.000	Car. 9.5	2.7	2.9	0.4	.486	.500	.000	vs. <i>RICE</i> - 6 pts, 3-of-6 FG, 1 reb, 2 stl • Transfer from Lawson State CC ... Averaged 11.0 ppg and 12.9 rpg ... Totaled 190 offensive boards, which ranked second in the NJCAA, and was fifth with 412 total boards	Career Highs Points: 10 vs. Arkansas-Pine Bluff, 12/3/15 Rebounds: 11 vs. Arkansas-Pine Bluff, 12/3/15 Assists: 2 (3x) last vs. Charlotte, 1/16/16 Steals: 2 (2x) last at Rice, 1/21/16
MIN	PTS	RBS	AST	FG%	FT%	3FG%																			
Sea. 9.5	2.7	2.9	0.4	.486	.500	.000																			
Car. 9.5	2.7	2.9	0.4	.486	.500	.000																			
40		* BAILEE WOLFE - Fr. • Forward • 6-3 • Lakeland, Fla. <table border="1"> <thead> <tr> <th>MIN</th> <th>PTS</th> <th>RBS</th> <th>AST</th> <th>FG%</th> <th>FT%</th> <th>3FG%</th> </tr> </thead> <tbody> <tr> <td>Sea. --</td> <td>--</td> <td>--</td> <td>--</td> <td>--</td> <td>--</td> <td>--</td> </tr> <tr> <td>Car. --</td> <td>--</td> <td>--</td> <td>--</td> <td>--</td> <td>--</td> <td>--</td> </tr> </tbody> </table>	MIN	PTS	RBS	AST	FG%	FT%	3FG%	Sea. --	--	--	--	--	--	--	Car. --	--	--	--	--	--	--	• Has not played in 2015-16 ... Ranked No. 31 overall and one of the top-10 power forwards in Florida, by Florida Prospects ... Ranked No. 60 by HoopGurlz at her position in 2015 class ... Led Jenkins in scoring (12.5), rebounding (8.6) & blocks (9.1) s selected as the Most Valuable Player, All-County Second Team & All-State Second Team	Career Highs Points: -- Rebounds: -- Assists: -- Steals: --
MIN	PTS	RBS	AST	FG%	FT%	3FG%																			
Sea. --	--	--	--	--	--	--																			
Car. --	--	--	--	--	--	--																			
41		DY'MAN WEBB - Sr. • Forward • 6-1 • Flint, Mich. <table border="1"> <thead> <tr> <th>MIN</th> <th>PTS</th> <th>RBS</th> <th>AST</th> <th>FG%</th> <th>FT%</th> <th>3FG%</th> </tr> </thead> <tbody> <tr> <td>Sea. 10.3</td> <td>2.3</td> <td>2.7</td> <td>0.3</td> <td>.282</td> <td>.571</td> <td>--</td> </tr> <tr> <td>Car. 12.6</td> <td>2.5</td> <td>2.9</td> <td>0.4</td> <td>.327</td> <td>.556</td> <td>--</td> </tr> </tbody> </table>	MIN	PTS	RBS	AST	FG%	FT%	3FG%	Sea. 10.3	2.3	2.7	0.3	.282	.571	--	Car. 12.6	2.5	2.9	0.4	.327	.556	--	vs. <i>CHAR</i> - 2 pts, 1-of-1 FG, 2 reb, 1 blk, 5 min • In 2014-15 - Had a career-night against Florida State (13 pts) ... Earned two double doubles ... played in 27 games, earning 13 starts ... had 15 games with multiple boards, and reached double digit scoring three times	Career Highs Points: 13 at Florida State, 11/14/14 Rebounds: 11 at Loyola (Ill) 11/25/14 Assists: 3 vs. South Alabama, 12/21/14 Steals: 2 at Arizona, 12/14/14
MIN	PTS	RBS	AST	FG%	FT%	3FG%																			
Sea. 10.3	2.3	2.7	0.3	.282	.571	--																			
Car. 12.6	2.5	2.9	0.4	.327	.556	--																			

Projected Starter

Reserve

* Redshirting 2015-16