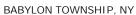


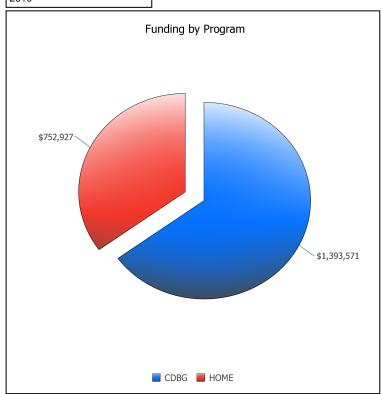
U.S. Department of Housing and Urban Development Office of Community Planning and Development CPD Cross Program Funding Dashboard

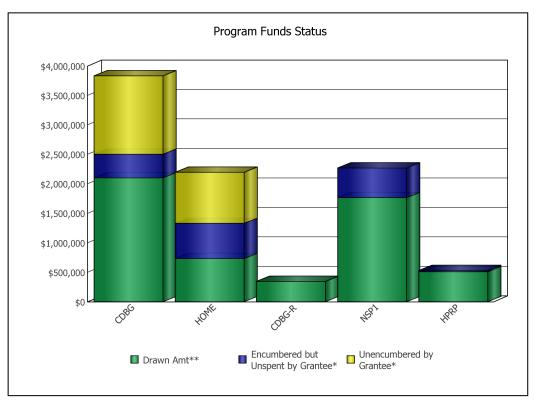




Year:

2010





Program Area	Drawn**	Encumbered but Unspent by Grantee*	Unencumbered by Grantee*
CDBG	\$2,099,907.79	\$398,251.88	\$1,330,226.33
HOME	\$729,657.61	\$597,168.57	\$869,070.38
CDBG-R	\$344,596.00	\$0.00	\$0.00
NSP1	\$1,762,989.29	\$503,247.10	(\$95,327.39)
HPRP	\$505,866.27	\$21,058.73	\$0.00

DATE: 07/31/2012

^{*} Numbers reflect the information entered by the grantee into IDIS, DRGR, and other HUD reporting systems. Numbers are as of the date this matrix was published and change on a regular basis.

^{**} Drawdown amounts displayed are for the last 3 fiscal years.