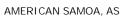


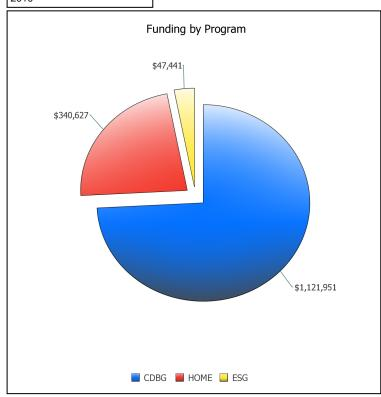
U.S. Department of Housing and Urban Development Office of Community Planning and Development CPD Cross Program Funding Dashboard

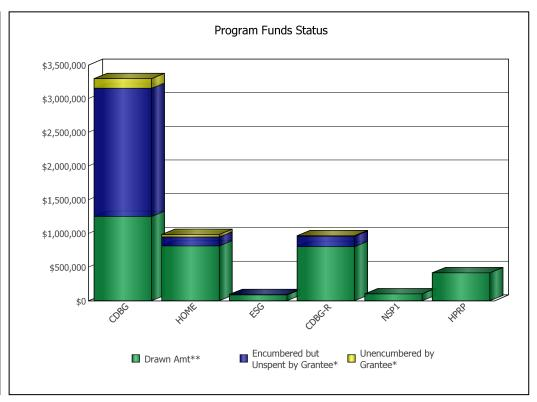




Year:

2010





Program Area	Drawn**	Encumbered but Unspent by Grantee*	Unencumbered by Grantee*
CDBG	\$1,248,123.90	\$1,901,455.32	\$143,572.78
HOME	\$814,202.33	\$131,808.93	\$35,139.74
ESG	\$84,295.09	\$7,192.56	\$0.00
CDBG-R	\$800,022.25	\$156,329.35	\$7,164.40
NSP1	\$100,000.00	\$0.00	\$0.00
HPRP	\$412,935.00	\$0.00	\$0.00

DATE: 07/25/2012

^{*} Numbers reflect the information entered by the grantee into IDIS, DRGR, and other HUD reporting systems. Numbers are as of the date this matrix was published and change on a regular basis.

^{**} Drawdown amounts displayed are for the last 3 fiscal years.