



EDUCATION DATA JAM

Tuesday, July 12, 2012

The George Washington School of Business Duquès Hall, Suite 450F 2201 G Street, NW Washington, D.C. 20052





Welcome

DR. DOUG GUTHRIE, GW BUSINESS SCHOOL DEAN





Introduction

TODD PARK, U.S. CHIEF TECHNOLOGY OFFICER



Agenda



Opening Conversation

Welcome

Dr. Doug Guthrie, GW Business School Dean

Introduction

Todd Park, U.S. Chief Technology Officer

Background

Macon Phillips, Director, White House Digital Strategy

Dept. of Education Priorities

Jim Shelton, Assistant Deputy Education Secretary

Big Education Challenges

Kevin Carey, NAF Education Policy Director

Education Data Assets

Richard Culatta, ED Technology Deputy Director

Active Workshop

Breakout Instructions

Todd Park, U.S. Chief Technology Officer

Breakout Sessions

Break

Breakout Summaries

Voting

Todd Park, U.S. Chief Technology Officer

Commitments to Action

Todd Park, U.S. Chief Technology Officer

Close

Todd Park, Jim Shelton, and Macon Phillips





Background

MACON PHILLIPS, DIRECTOR, WHITE HOUSE DIGITAL STRATEGY





Department of Education Priorities

JIM SHELTON, ASSISTANT DEPUTY EDUCATION SECRETARY





Big Education Challenges

KEVIN CAREY, NAF EDUCATION POLICY DIRECTOR

Introduction Data Dearning Registry Shopping Sheet

Introduction Data MyData Dearning Registry Shopping Sheet





Educational Data Assets

RICHARD CULATTA, ED TECHNOLOGY DEPUTY DIRECTOR



Education.Data.Gov







Interested in developing new apps for education? Check out the **opportunities** and **resources** available.



Looking for resources, lesson plans, and ways to energize your students? Start here to learn more! Or, are you using data in the classroom? Created a cool app? Developed a lesson plan? Tell us your story, let us feature your class or have us come to your school!



Have you done something cool for your school? Looking for data for your science fair or school paper? You've found the **right place** to get what you need and share what you've done!



Education.Data.Gov



Integrated Postsecondary Data System (IPEDS)

Civil Rights Data Collection (CRDC)

Common Core of Data (CCD)

Data from EdFacts





MyData Initiative

RICHARD CULATTA, ED TECHNOLOGY DEPUTY DIRECTOR



MyData Initiative



- The purpose is to provide student data in a machine-readable format
- Accessible federal data:
 - Education.data.gov
 - NSLDS data
 - SAR (FAFSA) data



- MyData files from 3rd party vendors:
 - A number of vendors have voluntarily committed to the initiative: Pearson, eScholar, Parchment, and Microsoft
- MyData spec: www.MyDataDownload.org





PAM ELIADIS — ED DIRECTOR, SYSTEM OPERATIONS AND AID DELIVERY MANAGEMENT SERVICES AT FEDERAL STUDENT AID





- NSLDS stores information about loans, grants, students, borrowers, schools, lenders, guaranty agencies, and a range of servicers
- NSLDS collects data through all stages of the loan cycle—from aid approval through disbursement, repayment, delinquency, and closure
- Total number of students on NSLDS is 78,500,055





- NSLDS will implement MyData downloads on four sections of the site:
 - Financial Aid Review
 - Loan Detail
 - Grant Detail
 - Overpayment Detail
- Anticipated implementation date: September 2012



Introduction Description Descr





Data to be provided by My Data Download:

- Aid recipient data (e.g., name, address)
- Loan data (e.g., summary totals, loan amounts, outstanding balance, loan status, loan disbursements, servicer/lender/guaranty agency demographics)
- Grant data (e.g., type, award amount, scheduled amount, attending school demographics)
- Overpayment data (e.g., aid type, disbursement date, repayment date, attending school demographics)
- Enrollment data (e.g., enrollment status, effective date)





MyData - FAFSA

MICHELE BROWN, DIRECTOR OF APPLICANT PRODUCTS AND CUSTOMER SERVICE



MyData - FAFSA



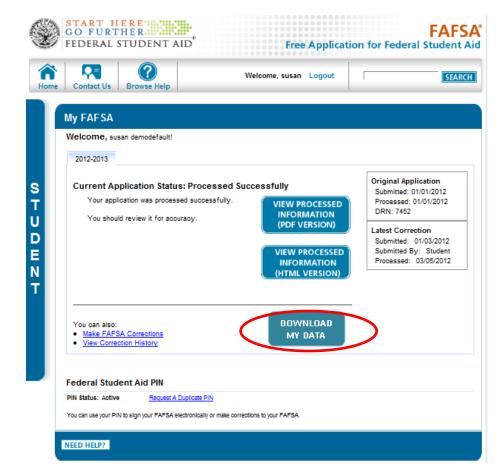
- FAFSA on the Web (FOTW) is an online method of completing the Free Application for Federal Student Aid (FAFSA)
- FOTW MyData functionality will allow applicants to download FAFSA information in a machine-readable file ASCII format:
 - Student data (e.g., name, address, marital status, financial data, veteran status)
 - Non-identifying data about others (e.g., parents education level, information on dependents, no. of family members)
 - FAFSA data (e.g., application receipt date, processed date, expected family contribution)
 - School data (e.g., high school demographics, Federal School Code)
 - Note: identifying and financial data about parents and spouses captured on the FAFSA will not be provided through this download functionality



MyData - FAFSA



- Anticipated implementation is April 2013
- Customer Access:
 - Applicants with processed applications will be presented the option on the "My FAFSA" page after initial log-in.
 - When users click on "Download MyData" a FSA
 PIN will be required to download the information.







MyData - eScholar

SHAWN BAY, FOUNDER AND CEO



MyData - eScholar



- eScholar collects, links and integrates data from thousands of sources to form contiguous records of P-20 education for millions of students.
- The data eScholar manages is carefully governed by the State Education Agencies and Districts they support.
- eScholar customers are focused on applying these data in ways that help students succeed.
- eScholar believes the MyData effort represents a great opportunity for students and parents to use data in creative ways that help them achieve success.
- eScholar will do everything they can to support our shared objective to use data to improve the effectiveness of education.



MyData - eScholar



More than 50 Categories of data, including:

- Course Enrollment and Grades
- Degrees attained
- Assessment Scores and Guidance
- Student interests and goals
- Attendance and Engagement



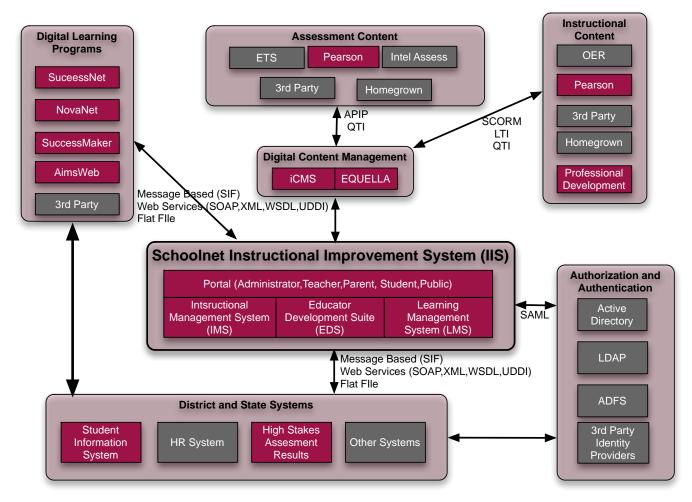


LUYEN CHOU, CHIEF PRODUCT OFFICER K-12 TECHNOLOGY





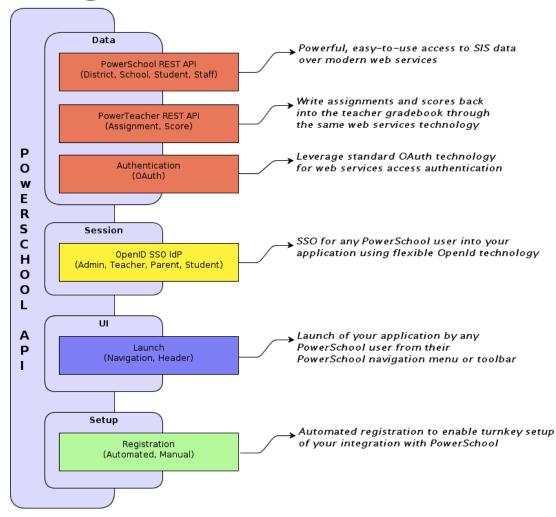
Pearson Interoperability







Integration Points – Powerschool API





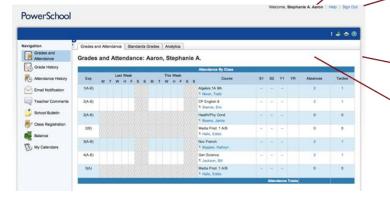


Parent Access Data

- Human Mediated Interfaces
 - Parents have access to their children's education data

 Parents can download data to share with other systems

 We will provide a MyData button to access this in the PowerSchool Parent Portal header









Student Record Exchange Data

- Student Demographic Data
 - Reporting Date
 - Student Personal Data
 - SIF Extended Elements
- Student Academic Record
 - Reporting Date
 - Student School Enrollment Data
 - Course History
 - Academic Performance
 Summary

```
--education mydata
Content-type: application/vnd.sif.studentrecordexchange+xml
<?xml version="1.0" encoding="UTF-8"?>
<StudentRecordExchangeData xmlns:ns2="http://stumo.transcriptcent
    <StudentDemographicRecord>
        <ReportingDate>2012-06-29</ReportingDate>
        <StudentPersonalData>
            <LocalId>14650</LocalId>
            <SSN>999-15-4740</SSN>
            <OtherIdList>
                <OtherId Type="0495">420100932</OtherId>
            </OtherIdList>
            <Name Type="04">
                <LastName>Aaron</LastName>
                <FirstName>Stephanie</FirstName>
                <MiddleName>A.</MiddleName>
            </Name>
            <DemographicsData>
                <RaceList/>
                <Gender>F</Gender>
                <BirthDate>1990-03-29</BirthDate>
            </DemographicsData>
            <AddressList>
                <Address Type="0123">
                    <Street>
                        <Line1>19983 Example Road</Line1>
                    </Street>
                    <City>Example</City>
                    <StateProvince>CA</StateProvince>
                    <PostalCode>98765</PostalCode>
                </Address>
                <Address Type="0765">
                    <Street>
                        <Line1>90449 Example Road</Line1>
                    </Street>
                    <City>Example</City>
                    <StateProvince>CA</StateProvince>
                    <PostalCode>98765</PostalCode>
                </Address>
            </AddressList>
            <PhoneNumberList>
                <PhoneNumber Type="0096">
                    <Number>452-555-8125</Number>
                </PhoneNumber>
            </PhoneNumberList>
        </StudentPersonalData>
```

<SIF ExtendedElements>

Introduction Data MyData Learning Registry Shopping Sheet





JASON HOEKSTRA, SLC TECHNOLOGY SOLUTIONS ARCHITECT





The Learning Registry enables sharing.

Not a web site or portal

.... technology that helps web sites share information with other web sites.

Enabling the sharing of...

- Online content metadata
- Usage data or "paradata"
- Standards alignment data

Learning Registry is driven by "open"...

- Open source
- Open community
- Opening silos



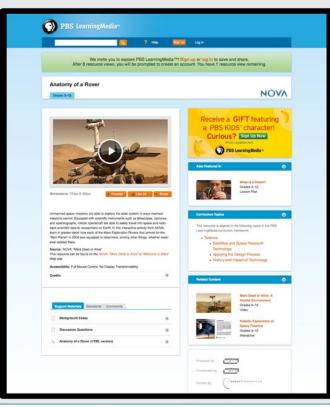


Resource Paradata Profile



Dynamic Summary

Source Website: Visit Reference URL: Visit **Times Viewed:** 39 **Times Voted:** 23 **Times Rated:** Times Favorited: Recommended: 2 Times Tagged: climate (2) global warming (6) **Usability Rating:** 7.65/10 3.75/5 Star Rating: Useful: Yes: 14 No: 9 Accurate: Yes: 2 No: 1 Likes: Yes: 12 No: 2 Best Of 2010: Scale of 1 (Best) and 50 (Worst) 3 Most Useful: 2



CTE Online

89 Career & Technical Educators in California included this resource in a curriculum module.

This resource has been aligned 214 times to Math Common Core Standard 5.G.2

There are 16



discussion posts that include this resource in the Middle School Science group.

This resource was voted #3 out of 5 Best Science Interactives for English Language Learners by teachers in Florida

Tags

Science Mars PBS Space Science NASA Engineering interactive design

Resource Information

Anatomy of a Rover Subject Keyword(s): Science High School Grade Level:

Scale of 1 (Best) and 5 (Worst)

Intended Audience: Resource Type: Resource Format:

Instructional Material Text, text/html

Link: http://www.teachersdomain.org/9-12/sci/ess/eiu/rover/index.html

Description: In this interactive activity from NOVA, learn about the sophisticated scientific instruments on two identical robotic rovers that have explored Mars — Spirit and Opportunity.

ED Priorities Introduction **Big Challenges Education Data** MyData **Shopping Sheet**





More information...

- LearningRegistry.org
- State Adoption White Paper
- Videos and Jumpstart Guides
- Mailing Lists
- Tech: Sandbox,VMs and from scratch
- GitHub.com/LearningRegistry





DAVID BERGERON, ED DEPUTY ASSISTANT SECRETARY FOR POLICY, PLANNING, AND INNOVATION





- Colleges and universities have committed to financial aid transparency to provide students and their families with the clear, useful information to make the best decisions about where to enroll and what kind of financial commitment they are taking on.
- Each institution committed to providing the following information to all incoming students as part of their financial aid package beginning with the 2013-2014 school year:
 - How much one year of college will cost;
 - Financial aid options to pay this cost, with a clear differentiation between grants and scholarships, which do not have to be repaid, and loans, which do;
 - Net costs after grants and scholarships are taken into account;
 - Estimated monthly payments for the federal student loans the student would likely owe after graduation; and
 - Vital information about student results, including comparative information about the rates at which students enroll from one year to the next, graduate, and repay their loans without defaulting on their obligations.





 Quick view -- 5 key data elements -- of institutions on critical measures (where to apply)



ED produced

Institution produced

Private Sector or Gov't

College Navigator* More detailed information about institutions (where to apply)

* Existing

The Financial Aid Shopping Sheet is one of several consumer choice tools for college selection. 5 key data elements include:

- (1) net price,
- (2) graduation rates,
- (3) default (or repayment) rates;
- (4) mean and median debt; and
- (5) employment outcomes.

"Shopping Sheet"

 "Know Before You Owe" Model Aid Offer Form with graduation & default (or repayment) rates (where to enroll)

Aid Offer Comparison Tool Private sector (or gov't) tool to facilitate comparisons of aid offers (where to enroll)





Prepared for a fictional first year student: THIS SAMPLE AWARD LE DESCRIBES FINANCIAL AID THAT LITTS AWARDED TO ARIGAIL ADAMS, A FIRST TIME STUDENT THE INFORMATION IS NOT REAL. THIS IS NOT A CONSUMER DISCLOSURE; LOOK ON THE UUS WEB SITE FOR GENERAL INFORMATION.

University of the United States

HOW MUCH IT WILL COST IN THE 2012-13 YEAR ESTIMATED COA EOR EILL-TIME ATTENDANCE

Tuition and fees	\$XX,XXX
Housing and meals (for on-campus resident)	X,XXX
Living expenses (for off-campus resident)	X,XXX
Books and supplies	X,XXX
Transportation	X,XXX
Other educational costs	X,XXX

\$XX.XXX TOTAL GRANTS AND SCHOLARSHIPS ("GIFT" AID; NO REPAYMENT NEEDED)

Grants from your school	\$ X,XXX
Federal Pell Grant	X,XXX
Grants from your state	XXX
Other scholarships you can use	X,XXX

WHAT YOU WILL PAY FOR 2012-13

NET COSTS AFTER GRANTS AND SCHOLARSHIPS

(THIS IS THE COST OF ATTENDANCE MINUS THE TOTAL GRANTS AND SCHOLARSHIPS.)

YOUR EXPECTED FAMILY CONTRIBUTION

(CALCULATED USING INFORMATION REPORTED ON THE FAFSA ACCORDING TO A FORMULA DEVELOPED BY THE CONGRESS.)

WORK OPTIONS TO PAY FOR COLLEGE (MUST BE EARNED IN A JOB)

Federal Work-Study (if the institution takes part in this program)

YOUR LOAN OPTIONS (MUST BE REPAID)

RECOMMENDED FEDERAL LOAN AMOUNTS

PERKINS LOANS \$X,XXX DIRECT SUBSIDIZED LOAN X,XXX X,XXX DIRECT UNSUBSIDIZED LOAN

LOAN DETAILS FOR ENTERING STUDENTS

Students usually borrow \$XXXXX in federal loans during X years at X College. If you borrow about \$XXXXX, your federal loan

payment over 10 years would be \$XXXX per month.

HOW TO PAY REMAINING COLLEGE COSTS

- Payment plan offered by the institution
- Contribution from family (called the "Expected Family Contribution")
- Parent PLUS Loan
- Non-Federal private educational loan
- Military and/or National Service benefits

SXX.XXX

\$XX,XXX

\$ X,XXX

The COA (cost of attendance) is developed by the institution. This example presents a yearly amount: however. COA could be broken down by term, by program, or by credit hour.

.

Scorecard Elements (for Shopping Sheet)

Graduation Rate (gas gauge

graphic)

Current "graduation rate survey" as reported to the National Center for **Education Statistics under IPEDS**

members and veterans if they sign on to the principles

of excellence, but our preference would before them to

use this type of form for all students.

Scorecard Elements (for Shopping

Sheet) Graduation Rate (gas gauge graphic)

Cohort Default Rate or Repayment Rate (bar graph)



Current "cohort default rate" as calculated by the Department

LOAN DETAILS FOR CONTINUING STUDENTS

To see how much you've borrowed in federal loans,

https://www.myedaccount.com/accounts/login.asp x?c=Yes and log into your "MyEDaccount.com"

FOR MORE INFORMATION AND NEXT STEPS:

University of the United States (UUS) Financial Aid Office 123 Main Street Anytown, ST 12345

(123) 456-7890; financialaid@uus.edu

- Form will include all required elements in a consistent format.
- Data will be downloadable in machine-readable format for import to comparison tools.

Introduction **ED Priorities Big Challenges Education Data** MvData **Learning Registry**





- President's Blueprint for Keeping College Affordable
 - http://www.whitehouse.gov/the-pressoffice/2012/01/27/fact-sheet-president-obama-sblueprint-keeping-college-affordable-and-wi
- Informing Consumers Through Smart Disclosure
 - http://www.whitehouse.gov/blog/2012/03/30/inform ing-consumers-through-smart-disclosure
- The Power of Open Education Data
 - http://www.whitehouse.gov/blog/2012/06/08/power
 -open-education-data-0

Introduction Data Dearning Registry Shopping Sheet



Education Data Jam



Opening Conversation

Welcome

Dr. Doug Guthrie, GW Business School Dean

Introduction

Todd Park, U.S. Chief Technology Officer

Background

Macon Phillips, Director, White House Digital Strategy

Dept. of Education Priorities

Jim Shelton, Assistant Deputy Education Secretary

Big Education Challenges

Kevin Carey, NAF Education Policy Director

Education Data Assets

Richard Culatta, ED Technology Deputy Director

Active Workshop

Breakout Instructions

Todd Park, U.S. Chief Technology Officer

Breakout Sessions

Break

Breakout Summaries

Voting

Todd Park, U.S. Chief Technology Officer

Commitments to Action

Todd Park, U.S. Chief Technology Officer

Close

Todd Park, Jim Shelton, and Macon Phillips