

A New Community Resource for Experiments at Scale: PRObE

Garth Gibson, Carnegie Mellon University Gary Grider, Los Alamos National Laboratory Katharine Chartrand, New Mexico Consortium Andree Jacobson, New Mexico Consortium

LANL is "giving us" Lightning



Carnegie Mellon Parallel Data Laboratory — EST.1943 —

www.pdl.cmu.edu

NSF Funds NMC to Recycle

- NSF funds PRObE (2011-2014)
 - Parallel Reconfigurable Observational Environment
- Large scale clusters for systems researchers
 - For dedicated use, long periods of time (days, weeks)
 - Allow replacement of any and all software

Hardware Plan

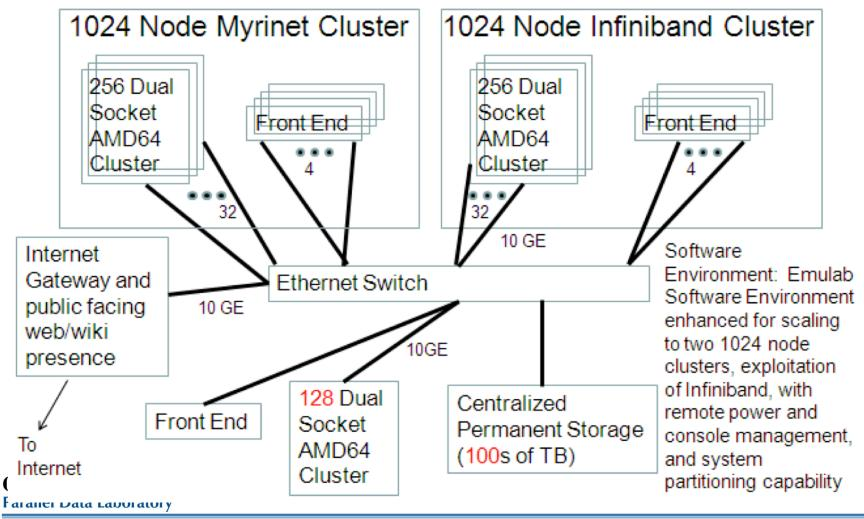
- Fall 2011: Sitka (2048 cores) -- allocated
 - 1024 Nodes, Dual Socket, Single Core AMD Opteron; 2 GB per core; Myrinet
- Fall 2012: Kodiak (2048 cores) -- identified
 - 1024 Nodes, Dual Socket, Single Core AMD Opteron; 4 GB per core; SDR Infiniband
- Fall 2013: Nome (1600 cores)
 - 200 Node, Quad Socket, Dual Core AMD Opteron;
 2 GB per core; DDR Infiniband
- Plus
 - Ethernet & Fat-tree high-speed interconnect

4

Hardware Plan II

- Small (128 nodes) staging clusters, and
- Smaller (buy new) higher-core-count clusters
 - Summer 2011: Susitna (1728 cores) -- tbd
 - 36 Nodes, Quad Socket, 12 core AMD (?);
 1-2GB RAM per core; EDR Infiniband highspeed interconnect
 - Summer 2013: Matanuska (3456 cores)
 - 36 Nodes, Quad Socket, 24 core AMD (?);
 1-2GB RAM per core; 100 GigaBit Ethernet (or similar)

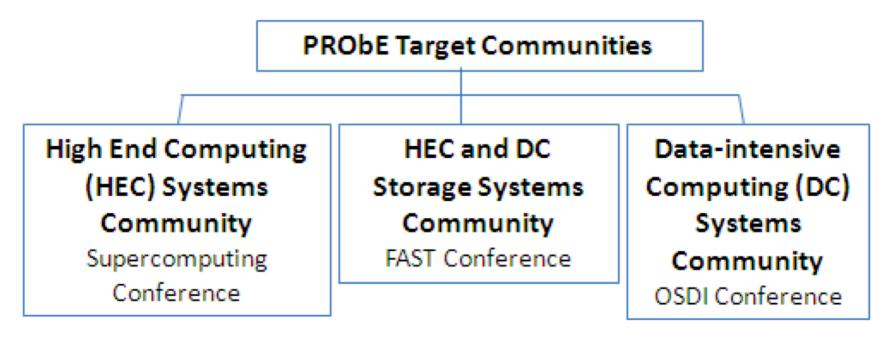
Two Large Machine Hardware Environment



www.pdl.cmu.edu

For Systems Research Users

- NSF "who can apply" rules
 - Includes international and corporate research projects ("best" in partnership with US university)



Software

- First, "none" is allowed
 - Researchers can put any software they want onto the clusters
- Second, a well known tool managing clusters of hardware for research
 - Emulab (www.emulab.org), Flux Group, U. Utah
 - On staging clusters, also on large clusters
 - Enhanced for PRObE hardware, scale, networks, resource partitioning policies, remote power and console, failure injection, deep instrumentation
- PRObE provides hardware support (spares)

Carnegie Mellon Parallel Data Laboratory ilah

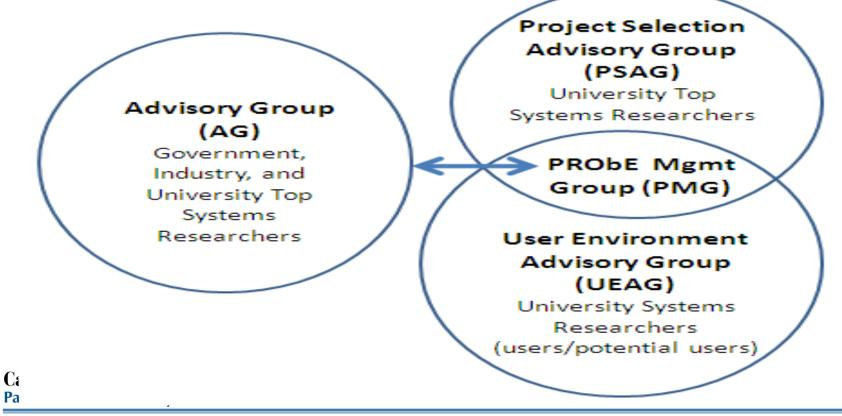
Allocation

- Competitive (target a few pages per proposal)
 - Justified for research needing PRObE resources
 - Not for cycles for systems research
 - Results must be published & credit given
- Low threshold to get onto staging clusters
 - Emulab procedures wherever appropriate
- Allocation by community importance/merit
 - Committee recommends order & duration of use
 - Allocation opportunity tokens used to incent usage
 - Prompt return of resources, other contributions

– Unused time offered to pending projects

PRObE Decision Making

• Committees usually about 6, selected by standard academic procedures (via BOFs)



Next Steps

- Identify interested researchers & research
 - Seek candidates to steer (advisory committee)
 - Seek candidates to select program (project selection committee)
 - Seek candidates to shape experience (user environment advisory committee)
- Seek advice on anything else
- probe@newmexicoconsortium.org
- <u>http://newmexicoconsortium.org/probe</u>

Carnegie Mellon Parallel Data Laboratory

www.pdl.cmu.edu