Development of new techniques for monitoring the behavior of SSL and their main predator, killer whales

Russ Andrews



Alaska SeaLife Center

indows to the sea









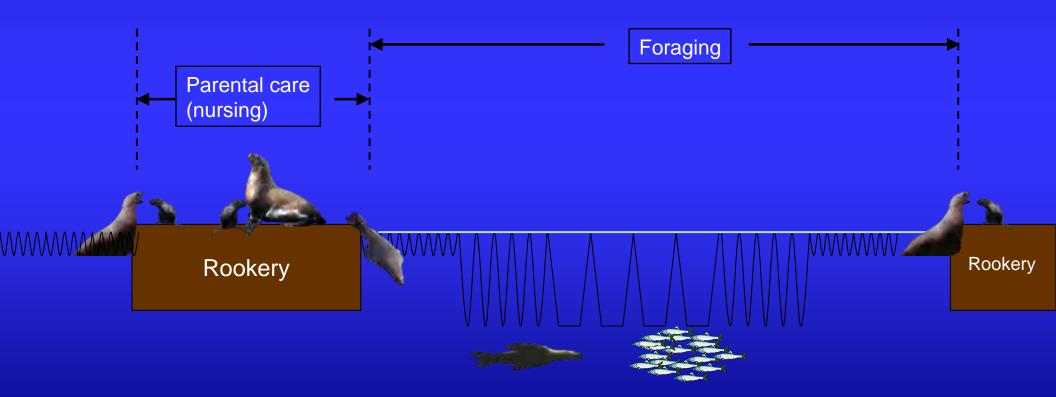
Overall Goals:

- Determine how Steller sea lions are affected by changes in prey type, quantity, quality, or availability.
 - Focus: Foraging ecology of instrumented adult females
- Gain insight into the demographic consequences of differences in diet and behavior.
 - (e.g., exploit differences between populations with varying population trends or within populations over time)







Monitoring the foraging behavior of adult females and relating it to reproductive success



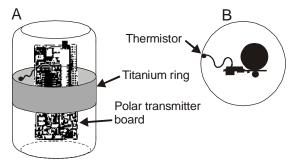
Methods for remotely detecting prey ingestion

- Stomach temperature telemetry
- Imaging: head-mounted digital camera
- New sensors:
 - thoracic electrical impedance
 - intra-gastric pressure
 - jaw opening (Hall Effect and mandible/upper jaw differential acceleration)
 - head striking (differential acceleration of head and abdomen)
 - sonomicrometry of throat dimensions

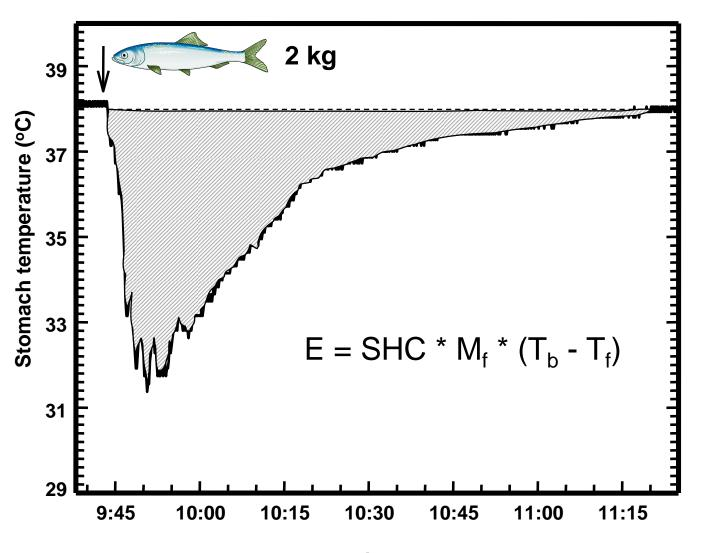





Stomach temperature transmitter (STT)

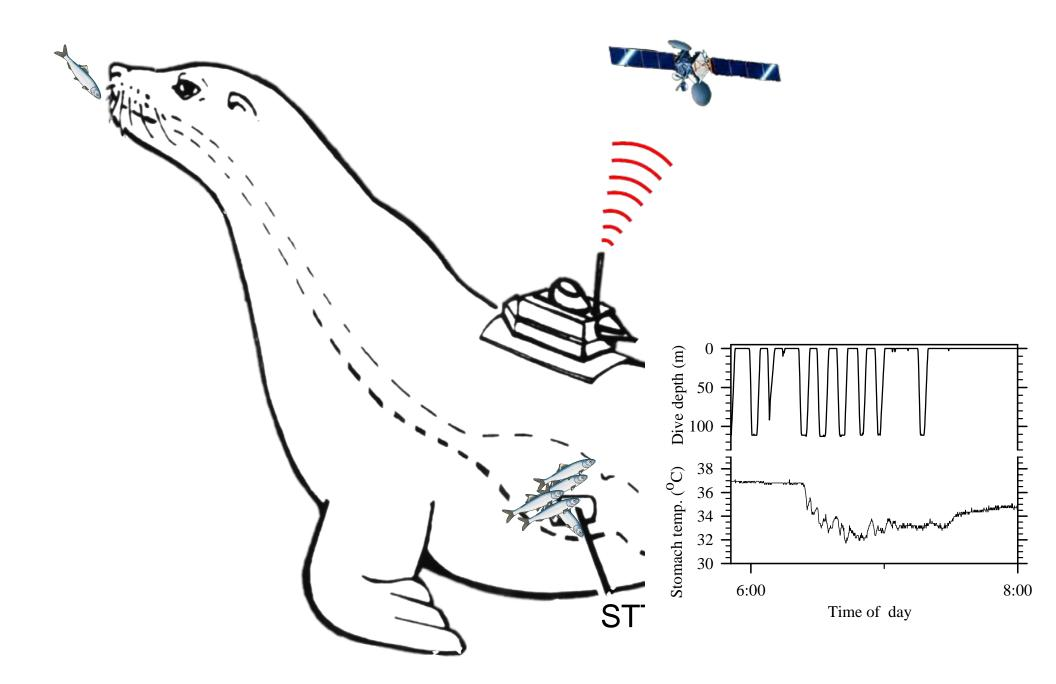


Captive Steller sea lion feeding trial

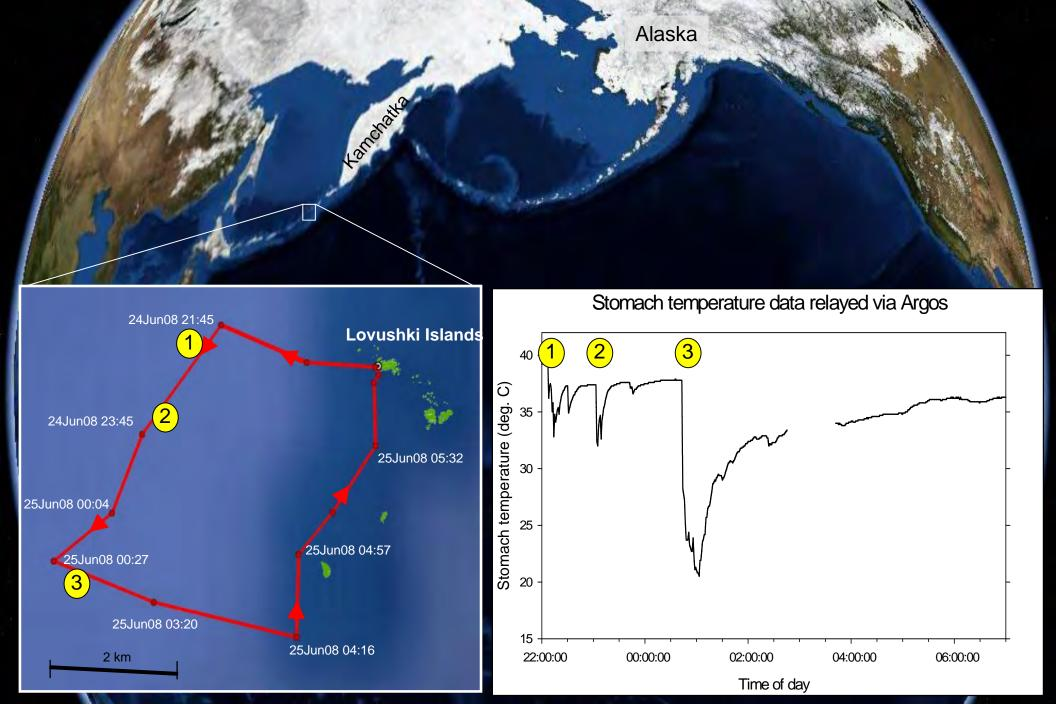


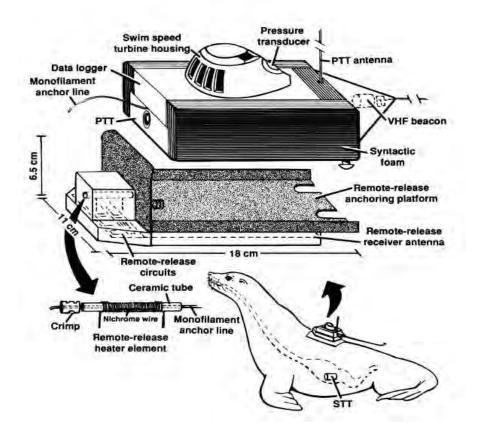
Time



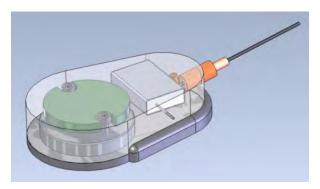








Andrews, R.D. 1998. Remotely releasable instruments for monitoring the foraging behaviour of pinnipeds. Mar. Ecol. Prog. Ser. 175:289-294




New Wildlife Computers remote-release design



Other Methods?

- Animal-borne cameras
- Jaw opening (e.g. IMASEN or mandibular accelerometer)
- Head striking

















VDAP_ASLC Clip12008

Disadvantages to animal-borne imaging:

- Large size, high drag -> increased work required
 - Steller sea lion with Venus camera = 4% added drag
 - Necessity for small, streamlined package limits battery capacity » length of recording time
 - Solution: still images instead of video
 - Prey items in view for 0.167 seconds, requiring a frame rate of ~ 2 Hz

Can't always positively identify successful ingestion

Jaw opening sensed via Hall Effect sensor and magnet or two accelerometers (head and mandible)



Head Strike Full Speed Closeup.wmv

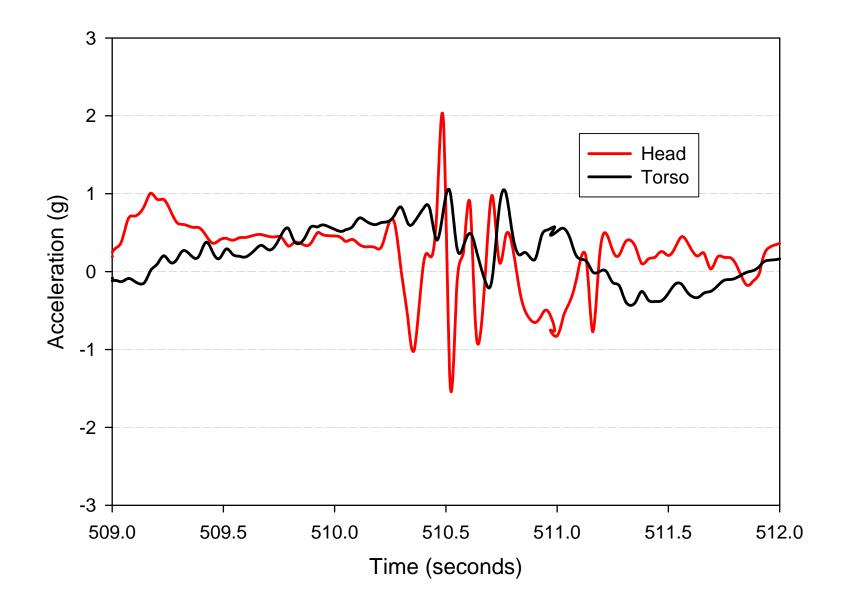
Best Manipulation.wmv

Catch and Chase.wmv

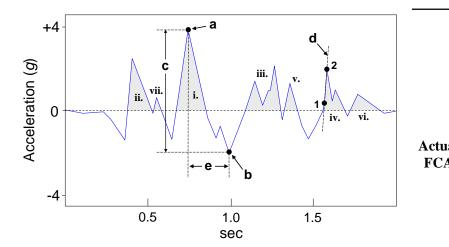
Head striking Differential acceleration of head and back



Head Strike Full Speed.wmv



Overlav 4.wmv




			Dynamic Model		Differential	Differential Model	
		-	Predicted FCA		Predicted FCA		
		-	No	Yes	No	Yes	
	No (n=11953)		11867	86 ^a	11858	95 ^b	
Actual FCA	Yes	(n=92)	17	75	19	73	
	Total		11884	161	11877	168	
			Accuracy	99.1%	Accuracy	99.1%	
			Precision	46.6%	Precision	43.5%	
			Sensitivity	81.5%	Sensitivity	79.3%	
			Specificity	99.3%	Specificity	99.2%	

^a Of 86 false positives, 85 occurred during fish chases

^b Of 95 false positives, 86 occurred during fish chases

Skinner, J.P., Norberg, S.E. and Andrews, R.D. (2010, in press). Head striking during prey capture attempts by Steller sea lions and the potential for using head surge acceleration to predict feeding behavior. Endang. Spec. Res. doi: 10.3354/esr00236



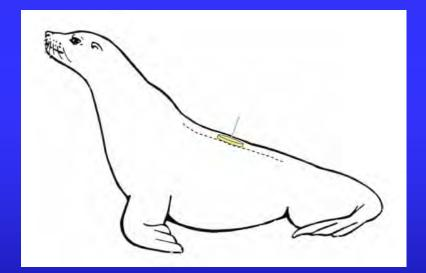
Developing a better long-term attachment method



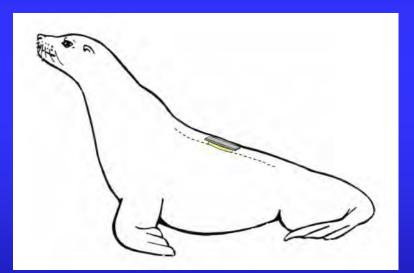


Objective

Develop a better long-term attachment method



Approach 1: subcutaneous PTT implant & percutaneous antenna



Approach 2: subcutaneous PTT implant with flat antenna

Epithelialized-pouch with percutaneous antenna























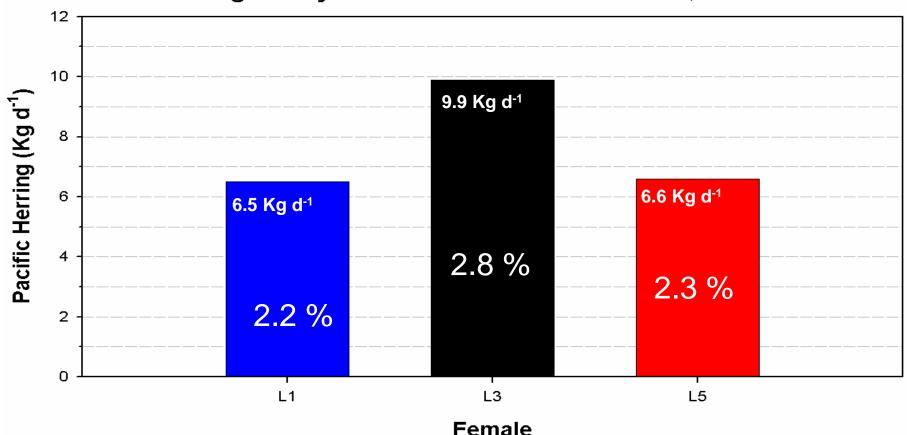






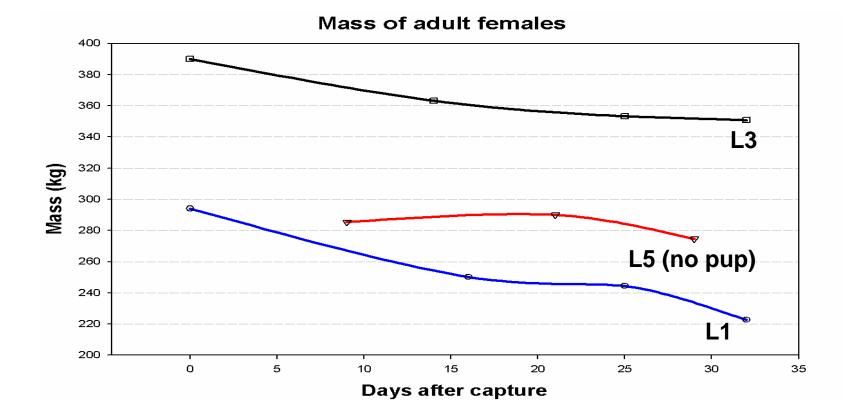


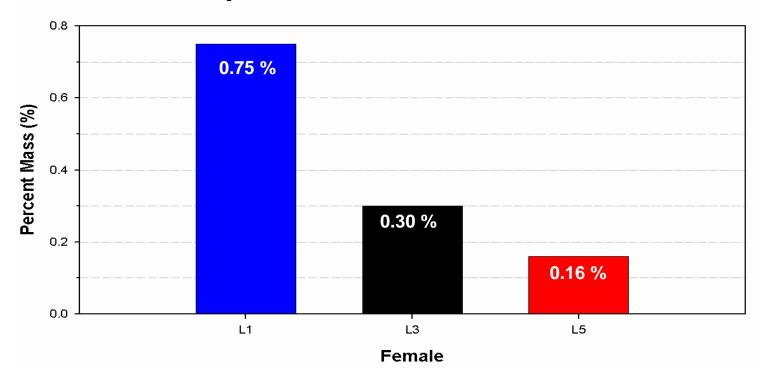




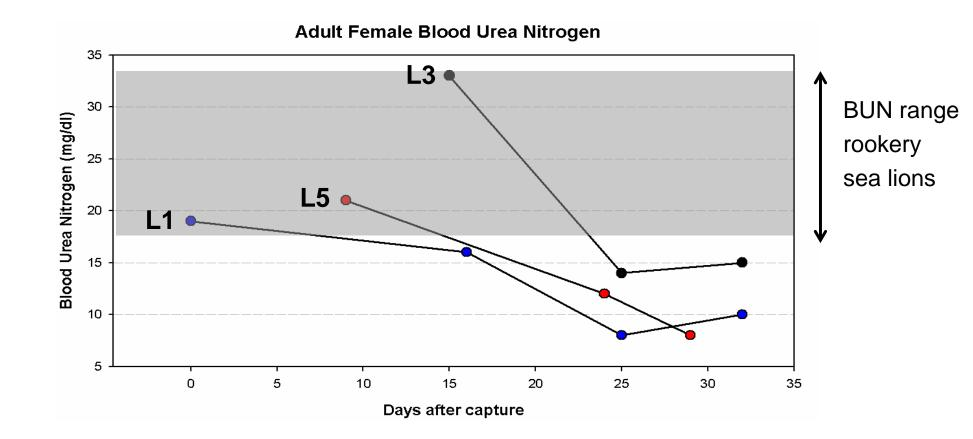
Average Daily Food Intake For Females L1, L3 and L5

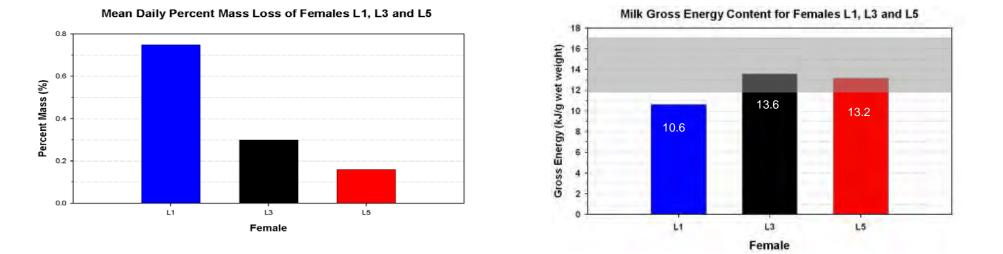
Bioenergetic models predict >10% per day is necessary (Winship et al. 2002)

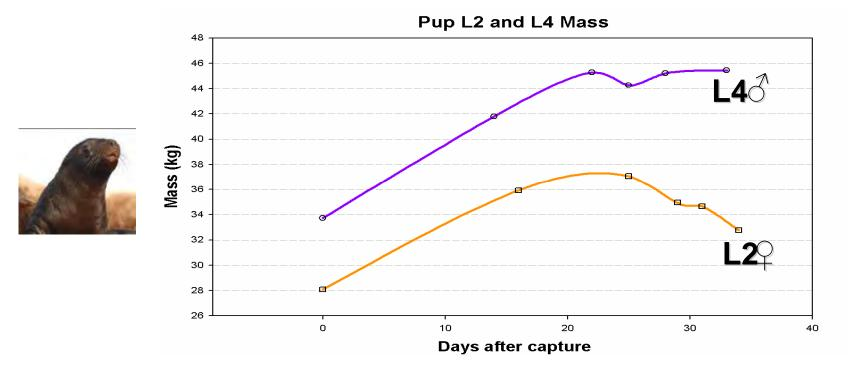


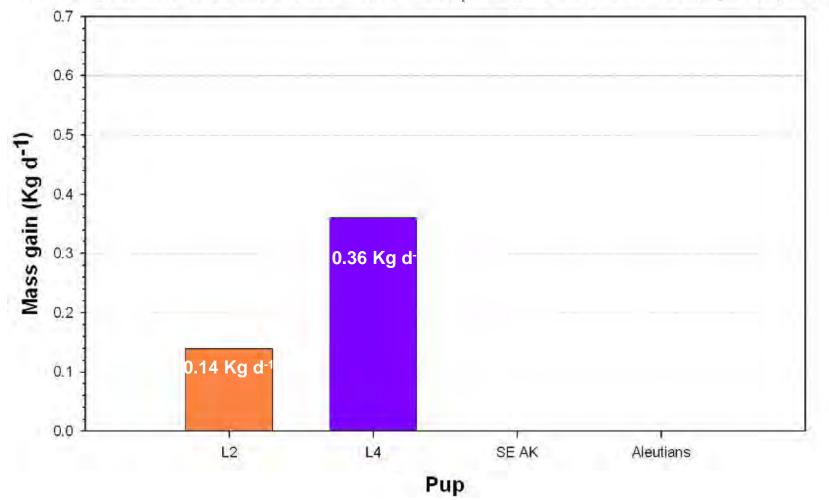


Mean Daily Percent Mass Loss of Females L1, L3 and L5

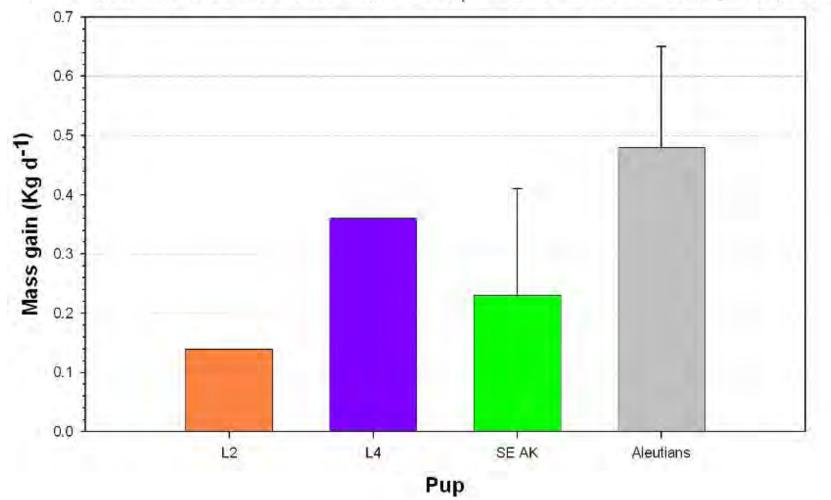








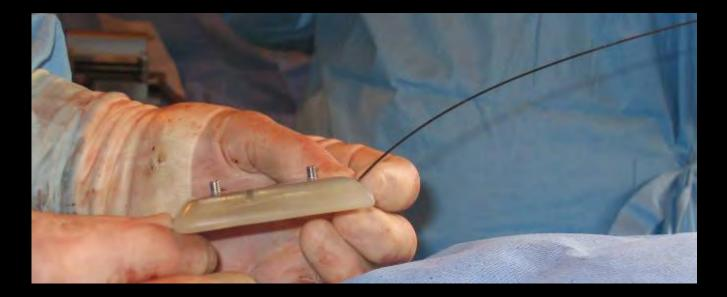
Average Daily Mass Gain of Pups L2 (\bigcirc Pup of L1) and L4 (\bigcirc Pup of L3)




Average Daily Mass Gain of Pups L2 (\bigcirc Pup of L1) and L4 (\bigcirc Pup of L3)





























Duration of transmissions:
L1: 4 months
L3: 11 months
L5: 2 weeks



June 2006





- Submersion sensor posts snapped off seawater intruded and shorted out battery, leading to a continuing source of irritation. Otherwise pouch epithelialization was successful.
- Future tags would not need sensors posts technique holds promise for multiple-year monitoring of individuals



June 21, 2007

Foraging Behavior

" ((IIIII)

· Juning

Diet

ווניי

A BA

Prey Availability

10



יווניי

Foraging Behavior

((III)

Millinnin


Diet

Prey Availability





- Type A
 - black & white
 - open water
 - minke specialist
- Type B
 - gray, black, white
 - loose pack ice
 - seal specialist
- Type C
 - gray, black, white
 - dense pack ice
 - fish specialist



Fast Ice

Dry Valleys

Krasin Channel -->

Dry Valleys

20391

Ross Island

C.S.

<--McMurdo Station / Scott Base

B-15J











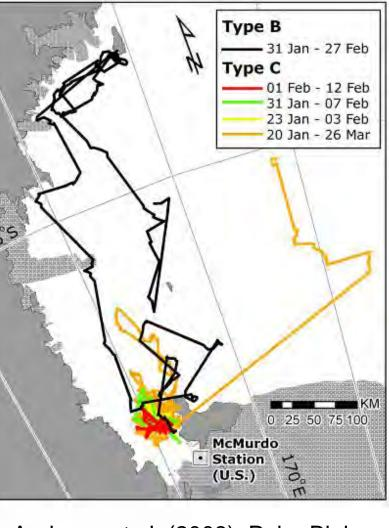
Type B adult female tagged in McMurdo Sound, Antarctica – duration of attachment: 27 days

(Andrews, Pitman, & Ballance 2008; Polar Biology)

- Type B
 - gray, black, white
 - loose pack ice
 - seal specialist

- Type C
 - gray, black, white
 - dense pack ice
 - fish specialist

Pitman and Ensor 2003

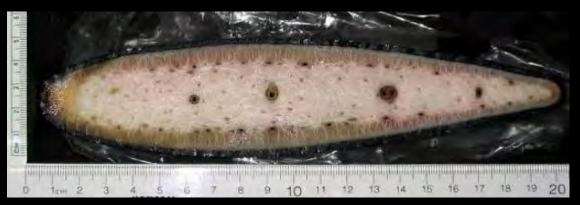


Andrews et al. (2008). Polar Biology

Ilustrations Uko Gorter

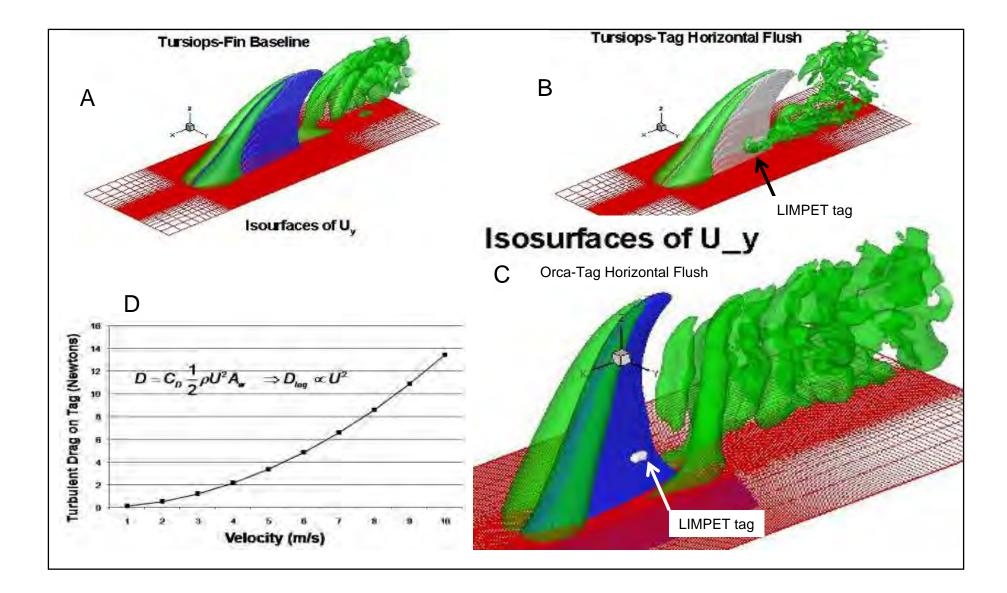
LIMPET Tag (Low Impact Minimally Percutaneous Externalelectronics Transmitter)



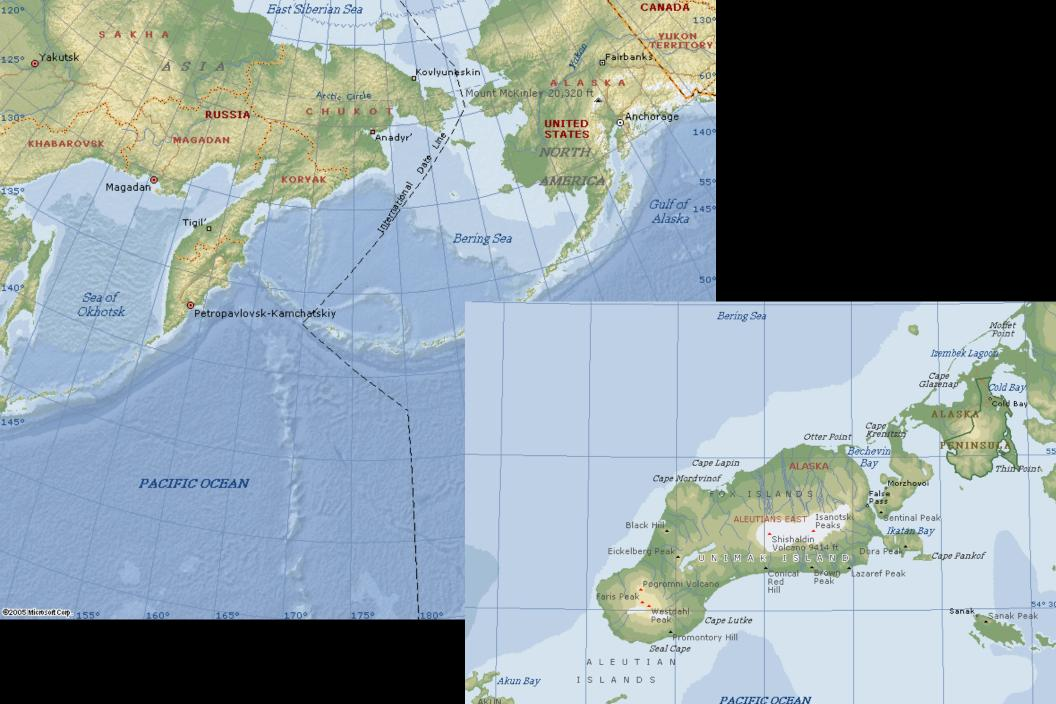


Andrews et al. 2008. Polar Biol. 31:1461-1468





Mittal, Najjar, Fish and Hanson, unpublished data









Photographic documentation of killer whale AK1 dorsal fin response to tagging

AK1 tagged 09 August 2006



24 days after deployment.

35 days after deployment




262 days after tag deployment and 217 days after tag fell out (attachment duration: 45 d).


Note: dart penetration holes have completely healed over, but there is a small swelling at the site of each dart penetration point.





AK1 was tagged a 2nd time on 12 June 2007 307 days after first tag deployment:





361 days after first tag deployment (54 days after the 2nd satellite tag attachment; dur. 24 d) Swelling at the 2006 satellite tag site no longer visible, two similar points of swelling apparent at dart penetration points for 2007 tag.



405 days after first tag deployment (98 days after the 2nd satellite tag attachment)

All wounds repigmented and healed, no more swelling or scars visible at either tag site. 2006 thru 2008: 47 Alaskan killer whales tagged in the dorsal fin: Mean duration: 28 days (median = 26 d)¹

18 out of 47 displayed no immediate visible response to tagging

For '06 & '07 whales, 20 of 29 have been resighted from 1 day to 3 years after tagging; none of them had anything worse than a small (2-3 cm diameter) scar that appeared to have healed well.

No evidence of increased mortality

Tags last longer when attached to the dorsal fin (blubber n=9, mean 14 d, median 6 d) , but one whale tagged in the flank transmitted for 86 days:

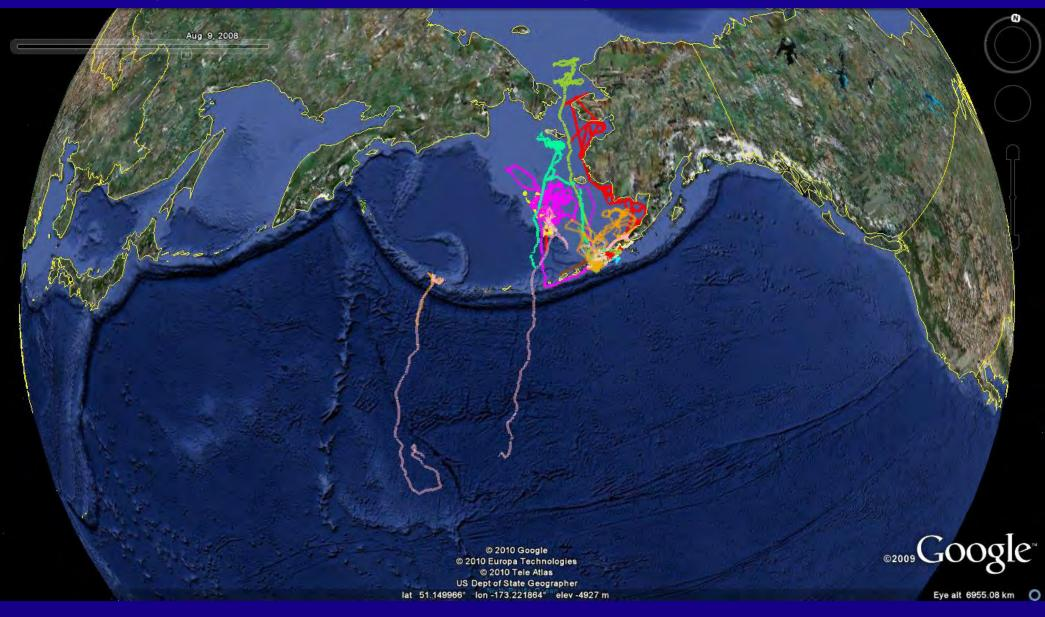
WT364 tagged in AK by J. Durban on 15May08. (left photo: 17May08, L. Barrett-Lennard; right: D. Ellifrit, 21May08)



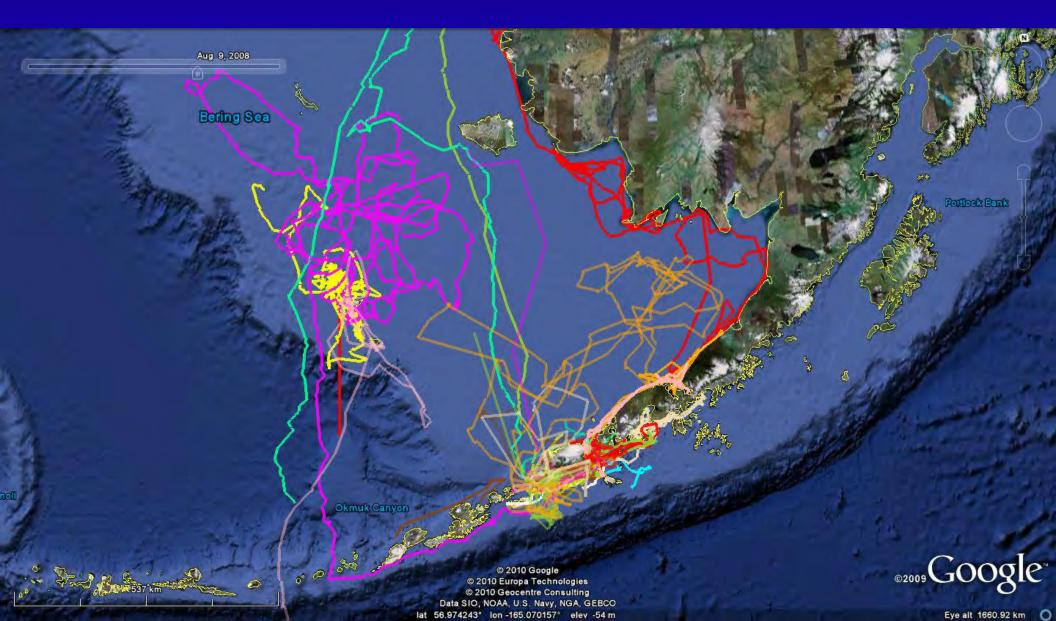




LIMPET tag (w/ 6.5 cm Ti darts) on mammal-eating killer whales 2006-2009:



LIMPET tag (w/ 6.5 cm Ti darts) on mammal-eating killer whales 2006-2009:

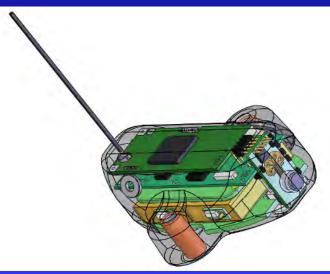


•SEA ICE CORRELATION •False Pass whale WT113 tracked from June 3, 2008 – July 17, 2008, shown with June 30, 2008 QuickSAT image.

- Impact of killer whale predation on marine mammal populations?




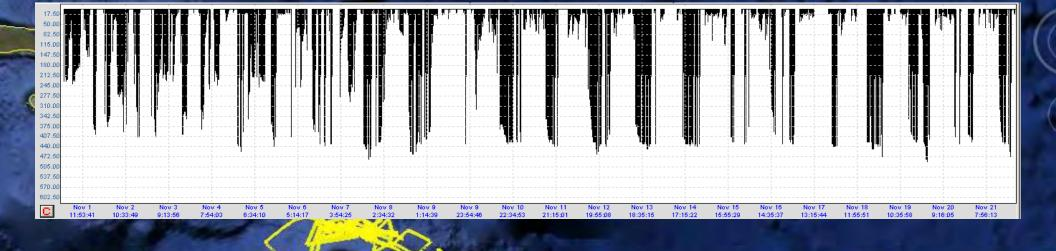


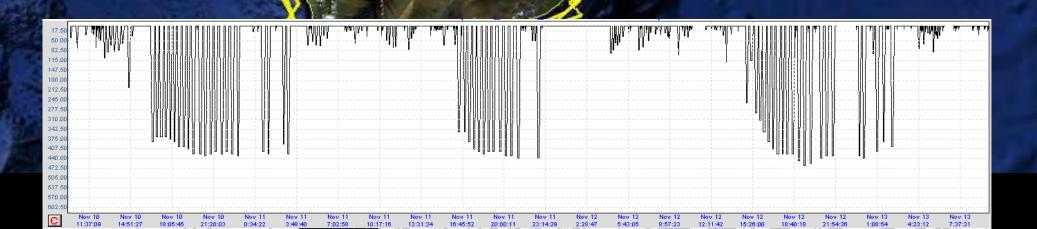




Caloric requirements: female: 193,210 kcal day⁻¹ Williams et al. (2004)







Thanks to all our collaborators:

- Animal-borne imaging:
 - Wild Insight, Ollie Cox
 - Xeos Technologies, Derek Inglis & Paul Hill
 - VDAP, Bill Hagey and Randy Davis
 - Critter-cam, Greg Marshall and KylerAbernathy
 - SeeMore Wildlife, Daniel Zatz

Other cool stuff:

- Stomach temperature telemetry: University of British Columbia Zoology Electronics lab & Wildlife Computers
- Sonomicrometry: Koullis Pitsillides
- Accelerometry: Wildlife Computers & Roger Hill
- Lab and field deployments: Katja Peijnenberg, Don Calkins, Randy Davis, Tom Loughlin, Sarah Norberg, Dave Holley, John Skinner, Jason Waite, Yoko Mitani, Vladimir Burkanov, 1000's of others, Marine Mammal Husbandry staff at Vancouver Aquarium and Alaska Sealife Center

"So long, and thanks for all the fish", say Sugar, Kiska, Woody and Tag, the sea lions

Collaborators:

Killer whale tagging method development and field work:

Craig Matkin, John Durban, Brad Hanson, Greg Schorr

Sat tags: Roger Hill, Ted Rupley, Shawn Wilton Darts: Bruce Barrie

Antarctic killer whale tagging: Bob Pitman and Lisa Ballance

Southeast Alaska whale tagging: Jan Straley, Aaron Thode, Greg Schorr, John Calambokidis, Chris Lunsford

Kuril Islands sperm whale tagging: Vladimir Burkanov and Tania Shulezhko

Help & Advice: Vic Aderholt, Bruce Mate, Lance Barrett-Lennard, Mike Brittain, Dave Ellifrit, Dave Holley, Lori Mazzuca, Sarah Norberg, Greg Spencer, Jamie Thomton

Funding: Alaska Sealife Center Steller sea lion (NOAA) and sea otter (USF&W) programs, ONR