West Virginia Safe and Supportive Schools Initiative

Implementing Programs That Ensure School Safety and Academic Success

Don Chapman, Project Director



West Virginia's S3 Schools



- 47 High Schools in 18 Districts
 - 22 Intervention Schools
 - 25 Non-Intervention Schools in those Districts
- Intervention Schools
 - Identified as "low performing" in 2010 SY
 - Sixteen are grade 9-12 schools
 - Enrollment: 200 to 1200 students
 - Low SES: 30% to 77%
 - Disabilities: 7% to 23%



Support Structure for Local Implementation



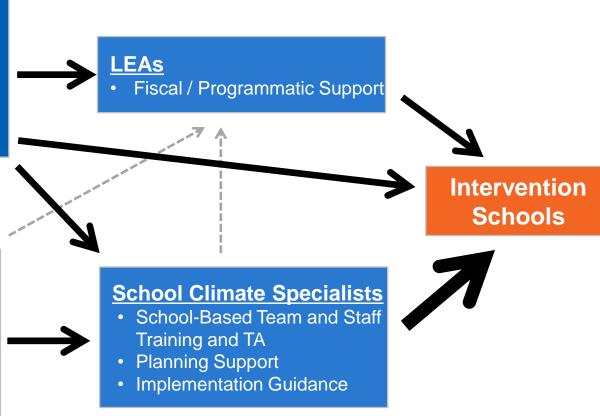
WV Department of Education Office of Healthy Schools

- Vision and Guidance
- Policy
- Project Management
- Financial Resources
- Professional Development



WV Department of Education Office of Research

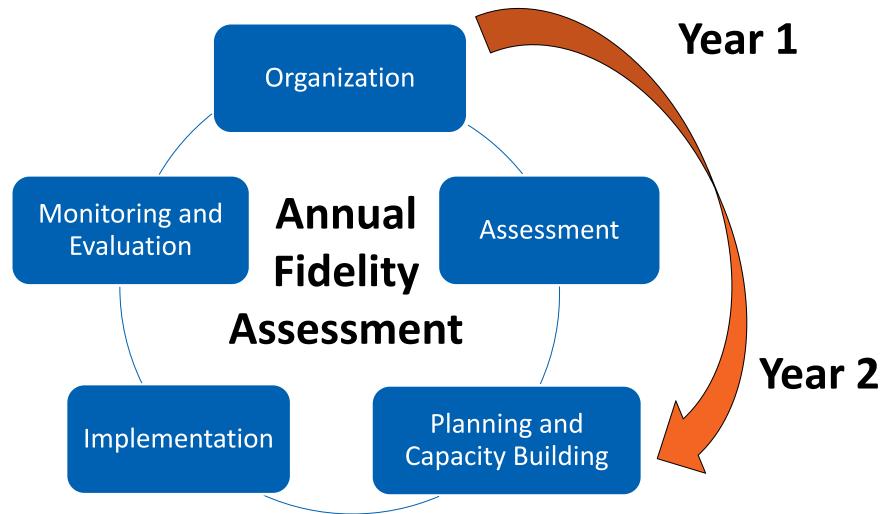
- Survey and Incident Data Collection, Analysis, Reports
- · Performance Measurement
- Planning Support
- Technical Assistance





Strategic Steps of the WV Model for Positive School Climate







Financial Allocation for Local Implementation



S3 Grant Award

~30%

School-Based Team Support
School Climate Specialists
Data Collection
Logistics

~70%

Interventions

- Must be approved by the State prior to expending funds
- Must conceptually link to datadetermined needs
- Must demonstrate adequate supports are in place
- Vetted by School Climate Specialists



Data to Support Intervention Selection



WV School Climate Index

Provides an overall global measure of school climate conditions on a 9-point stanine scale

Indicators

Twenty indicators tapping to Engagement, Safety, and **Environment** domains/ subdomains of the model for school climate measurement

Measures

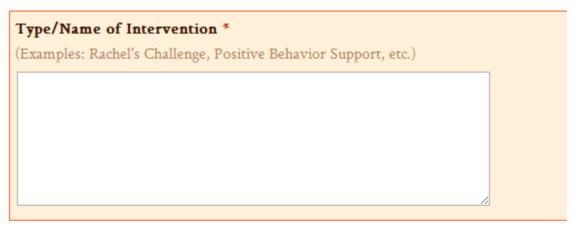
Fifty-six measures derived from student and staff survey data and discipline incident data from WV Education Information System



Intervention Selection

Safe and Supportive Schools (S3) Intervention Plan





Description of Intervention *	
(Example: Dance as an incentive for Positive Behavior)	
]
	٥

Intervention Selection



Environment - Diciplinary Environment

18. Disciple Problems Reported at School
a.) Percentage of students who report insignificant or mild problems with disruptive student behavior or cutting lasses/truancy
18.a) Current Level
18.a) Target Level
18. Disciple Problems Reported at School
 b.) Percentage of students who agree or strongly agree that all students are treated fairly when they break school rule
18.b) Current Level
18.b) Target Level
18. Disciple Problems Reported at School
c.) Percentage of teachers who report insignificant or mild problems with disruptive student behavior or cutting lasses/truancy
18.c) Current Level
18.c) Target Level



Intervention Selection



Other Data

There may be other data that you want to use for your intervention. Please list them below along with the Current and Target levels if available.

Other related data that you may use for your intervention. (Examples: HEAP, Educators Handbook data, Dropout, Attendance, Parent Surveys, etc.)		
Measure Addressed Example: Tardiness, etc	,	
Diample. Fardiness, etc		

An Example



Intervention:

Panther Prowl with Pride Positive Behavior Program

Component:

Through Panther Prowl with Pride Positive Behavior Program, students may purchase items using "currency" they have earned. As well, they may bid on items in an "auction" type setting at a holiday season event, and as such will have to calculate and budget what they can afford to spend when making purchases. Students also have to determine how to strategically bid on items in order to get the best deal in the auction.

Indicator:

Discipline Problems Reported at School

Indicator Measure(s):	Current Rate	Target Rate
Percentage of students who report insignificant or mild problems with disruptive student behavior or cutting classes/truancy	27.9%	45%
Percentage of teachers who report insignificant or mild problems with disruptive student behavior or cutting classes/truancy	22.1%	30%
Percentage of students who agree or strongly agree that all students are treated fairly when they break school rules	25.1%	35%

Other Measures or Data to be Monitored:

Attendance

Discipline Referrals

Disciplinary Actions



Key Points



- Strategic steps of the WV Model for Positive School Climate provides an organizational framework for planning
- WV School Climate Index provides an assessment framework that ensures that data used in school-level planning is conceptually linked to research-based domains of school climate
- 3. Internet-based intervention plan and vetting process...
 - ensures interventions are conceptually linked to the needs and capacities of the school
 - can serve as a tool to monitoring progress and evaluation outcomes