



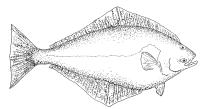
# State of Alaska Department of Fish & Game Division of Sport Fish

# 2006 Saltwater Charter Logbook and Vessel Registration

# Vessel Name:

Vessel AK. or U.S.C.G. #

Please read the <u>INSTRUCTIONS</u> carefully as reporting requirements have changed.



### **LOGBOOK INSPECTION**

Upon request from any representative of the department or any peace officer of the state, a person is required to present the Alaska Department of Fish and Game Saltwater Sportfishing Charter Vessel Logbook for inspection.

# ADF&G REPRESENTATIVE:

DO <u>NOT</u> ISSUE A LOGBOOK UNLESS YOU HAVE THE FOLLOWING:

2006 ADF&G Sport Fish Business and Guide Lie	:ense
--	-------

Current AK Vessel Number issued by DMV

OR


Current USCG Documentation No. (None of the above can be "pending")

A logbook issued without the above items will result in a processing delay and a return of the sign-out sheet for your completion and follow-up. Subsequent data sheets will not be processed until the information is complete.

2006 ADF&G Sport Fish Business owner and Guide License applications are available at all ADF&G offices and on online at:

http://www.admin.adfg.state.ak.us/license/

AK Vessel Registration # is available from Alaska Div. of Motor Vehicles at (907)269-5551 or online at <a href="http://www.state.ak.us/local/akpages/ADMIN/dmv/reg/boat.htm">http://www.state.ak.us/local/akpages/ADMIN/dmv/reg/boat.htm</a>



# 2006 Saltwater Sport Fish Charter Logbook Sign-Out AND Vessel Registration For ADF&G Use Only

	IS TO ADF&G REPRESENTATIVE: I vices, 333 Raspberry Rd., Anchorage, A		_
	n to whom this logbook was issued:		
			el for 2006. (More than one may be necessar
SPORT FISH	I BUSINESS INFORMATION	<u> </u>	
Name of Sport F	Fishing Business:		
	ess Owner License Number (ADF&G #):	: 06	
Do you plan to o	perate a <u>vessel</u> to provide sport fish ch	narter services?: NO	YES If yes, proceed to vessel registration.
SPORT FISH	IING GUIDE VESSEL REGIS	STRATION:	
	o. (DMV) or U.S.C.G. Documentation N	~	vithout a current AK or U.S.C.G. number)
	:		(Put vessel name or AK No. on cover also)
	/Model:		
	aska port in which this vessel will opera		
DEPARTMENT US			
<b>△ ADF&amp;G</b> Re	epresentative: (print)		
Area Office:	:	Date of Issue:	

### INSTRUCTIONS FOR COMPLETING THE 2006 SALTWATER TRIP LOGBOOK FORMS



### WHEN TO COMPLETE A LOGBOOK

The licensed guide operating this vessel is required to enter trip information into this logbook as follows:

### **RETURNING TO A DOCK:**

• Complete the logbook before offloading any clients or fish.

### NO DOCKING FACILITIES (e.g., trailered vessels):

• Complete the logbook before the vessel <u>or</u> operator departs the landing site <u>and</u> before offloading any fish.

A TRIP IS DEFINED as one outing with one group of clients.

### MULTIPLE TRIPS PER DAY

Each trip of multiple trips in a day should be logged on a separate logbook sheet. Complete the logbook at the end of each trip as described above.

### MULTIPLE DAY TRIPS

Complete the logbook after each day fished; note the day number and total number of days for this trip on each sheet in the space provided. Complete the last day's activity as described above.

Do not complete trip information for those days when guided fishing activity did not occur.

### RETURN THE LOGBOOK REPORTS WEEKLY

All charter fishing activity that occurs between April 1, 2006 through October 1, 2006 must be received by ADF&G offices or postmarked by the <u>WEEKLY</u> schedule provided on the inside of the front cover of this book.

Fishing activity that occurs prior to April 1, 2006 is due to ADF&G by April 15, 2006, activity after October 1, 2006 must be received by ADF&G offices or postmarked by January 15, 2007.

### **RESPONSIBILITY OF OWNER & GUIDE**

It is the responsibility of the <u>guide</u> to ensure that daily trip activity is accurately recorded as previously described.

It is the responsibility of the <u>business owner</u> (owner of the sport fish operators license) to ensure that all data for fishing activities from January 1, 2006 through December 31, 2006 is submitted to ADF&G in the manner previously described.

### TRANSFERRING A LOGBOOK

A logbook is issued to a specific business for a specific vessel. If a **new vessel** is added to the same business, that vessel must be registered and a new logbook will be issued from a local ADF&G office.

If another vessel is substituted for the primary vessel during a temporary period, the **substituted vessel** must have a current AK no. or a U.S.C.G. documentation number and be registered with ADF&G. Vessel decals must be displayed on the substitute vessel. The original logbook can be used on the substitute vessel <u>only</u> during this temporary period.

### **VESSEL REGISTRATION**

A vessel used in sport fishing guide activities is required to register with ADF&G. Sport fishing charter vessels no longer need to be licensed with the Commercial Fisheries Entry Commission (CFEC).

All vessels must have a current AK no. issued by the Div. of Motor Vehicles (DMV) or a U.S.C.G. documentation number prior to registering with ADF&G. If the vessel has an AK no., the AK no. must be displayed during guided fishing operations.

If a vessel is purchased, leased, or borrowed in mid-season, secure a current AK no. for it, notify ADF&G at (907) 267-2369 and be prepared to provide vessel information. A voice mail message can also be left. New decals can be acquired from ADF&G, or decals from an unused vessel can be transferred. All vessels used in the sport fishing guide industry with clients onboard, must have two decals visibly displayed. A **new logbook** must be issued to this vessel if this vessel is intended to be used for the remainder of the season.

### VESSEL DECALS/RENEWAL TAGS

One set of ADF&G decals will be issued per registered vessel. Decals must be applied and visible on both sides of the vessel. Decals do not have to be applied directly to the hull of the vessel. Decals can be adhered to wood, fiberglass or Plexiglas which in turn is secured to both sides of the vessel. Decals can be transferred from one vessel to another, as long as the receiving vessel has a current AK no. from DMV and has been registered with ADF&G. Decals are designed to withstand several years of use. Annual renewal stickers or tags will be issued as vessels are registered. Annual renewal tags are to be adhered directly to the decal in the designated area.

## WHAT A GUIDE MUST HAVE IN POSSESSION WHILE GUIDING

While engaged in providing sport fishing guide services, a sport fishing guide shall have the following readily available for inspection by request of a representative of the department or a peace officer of the state:

- A current sport fishing guide license;
- A copy of the current ADF&G sport fishing operator's (business owner) license of the guide's employer;
- A current Alaska sport fishing license, tags, stamps or permits that are required to engage in the sport fishery for which guide services are being provided;
- An identification card issued to the sport fishing guide by a state or federal agency that bears a photo of the sport fishing guide.
- Other agencies may have additional requirements (e.g. U.S.C.G). It is <u>your</u> responsibility to determine what those requirements are.

### PROXY FISHING INSTRUCTIONS

If a paying client is also proxy fishing for a beneficiary, that client MUST have the fishing license of the person he/she is fishing for. Write down the license number of the recipient of the fish (beneficiary), followed by a "P" to indicate proxy, i.e. 600154 - P. Indicate R for Resident in the adjacent column; beneficiaries must be residents of Alaska.

Federal law prohibits the taking of more than two halibut per person per day. You may not take two bag limits of halibut on the same day.

### INSTRUCTIONS FOR COMPLETING THE 2006 SALTWATER TRIP LOGBOOK FORMS

### **BUSINESS AND VESSEL INFORMATION**

Business
Owner License
Number

The license number issued to you by the Dept. of Fish and Game (ADF&G) upon meeting all the requirements to become a sport fish charter business.

Guide License Number

The 2006 guide license number issued by ADF&G to the guide that led that fishing trip.

Vessel AK. Or U.S.C.G. Number

The current vessel AK no. issued by the Division of Motor Vehicles (DMV) OR the U.S.C.G no. assigned and imprinted on the vessel.

### TRIP and CATCH INFORMATION

Date of Off-Loading

The date for which clients and fish were off-loaded for a particular trip. Write down the month and date.

Port or Site of Off-Loading

The port (or site) where clients and/or fish are offloaded at the conclusion of the trip.

Total no. of clients on the vessel

The total no. of paying clients on board the vessel. Include even those who did not catch anything and those that did not fish. Do not include crew members.

**Primary Stat** Area Fished

The 6-digit area code where most of the fish were caught on this trip. Write this code down next to either salmon or bottomfish, depending on what was primarily caught. An operator must decide if gear and fishing methods were effectively targeting salmon, bottomfish, or both fishing groups. If no fish were caught, write the 6-digit code for the location primarily fished on this date and trip. Refer to the maps provided.

Maximum no. of Rods Fished

The maximum number of rods/lines fished when targeting either salmon or bottomfish. Combine the numbers of rods/lines by clients and crew (see regulations for exceptions on crew fishing and line limits).

Day no.

On each logsheet, record the day no. of a multiple day trip along with the total no. of days that this trip lasted. **Example:** a three day trip uses at least three log pages, page one will show Day No. 1 of 3, page two will show Day No. 2 of 3, and page three will show Day No. 3 of

Page no.

On each logsheet, record the page no. of a multiple day trip or if multiple pages were necessary to fit in all the client information. Note the total no. of pages used for that trip.

### TRIP and CATCH INFORMATION (cont'd)

**Recording Catch** Information.

After completing the Primary Stat Area Fished in the Trip Information on the left side of the page, continue to record the catch information under salmon or **bottomfish**, depending on whichever species were primarily caught or targeted.

**EXAMPLE 1:** One target

Salmon

If bottomfish are caught when targeting salmon only, record the number of bottomfish in the appropriate columns in the bottomfish section. Trip Information on the left should still reflect salmon as the targeted species.

If salmon were targeted but no salmon were caught, record the trip and stat area fished information within the salmon section under **Trip Information**.

**EXAMPLE 2:** One target

**Bottomfish** (incl. Halibut) If salmon are caught when targeting bottomfish only, record the number of salmon in the appropriate columns in the salmon section. Trip Information on the left should still reflect Bottomfish as the targeted species.

If bottomfish were targeted but no bottomfish were caught, record the trip and stat area fished information within the bottomfish section under Trip Information.

**EXAMPLE 3:** Two targets

Salmon and **Bottomfish** 

Record the maximum number of rods and boat hours spent fishing simultaneously for both salmon AND bottomfish in the Trip Information, Primary Stat Area section. For example, if mooching for 8 hours with up to 6 rods, record 8 hours and 6 rods in the salmon effort row, and 8 hours and 6 rods in the bottomfish effort row.

### **Individual Angler Information**

**Sport Fishing** License No.

Record the current Alaska Sport Fishing License no., resident PID (permanent license no.) or DAV (disabled veteran license no.) of each client and crew that fished.

For anglers under 16 years of age, record them as "Youth angler 1, Youth angler 2" etc., uniquely identifying them as 1, 2, or 3 for as many as fished on each trip.

Residency and Crew status

In the columns next to each sport fishing license number, circle **R**, **N**, or **C** to designate that angler as a Resident, Nonresident or Crew member.

### **Special Notes and Instructions**

"Halibut"

The number of **halibut** kept and released is **r** in the 2006 logbook.

Must be recorded in 2006!

> Chinook (king) salmon that are under "Shakers" minimum size (Southeast Region only) that

released upon capture, unless caught in de

terminal harvest areas.

**Pelagic Rockfish** Includes black and dusky rockfish (common) "black bass") and yellowtail rockfish.

> These species of rockfish are uniformly gray brown, or black (see rockfish ID chart

regulation booklet).

"Yelloweve Rockfish"

New in 2006!

The number of yelloweye rockfish kept and is required in the 2006 logbook.

Commonly called "red snapper". Primarily with a pale yellow stripe on body. Distinctive

eyes. Measures up to 36 inches.

Other Non-pelagic Rockfish

All other rockfish not mentioned above. quillback, and copper rockfish, as well as n other species.


Salmon Shark

This is a single species *Lamna ditropis*. Thes are large, firm, dark brown or black on to white bellies with dark blotches. Do not spiny dogfish ("sand shark") or sleeper shark sharks") in this category.

"Other" Fish (optional)

Record all OTHER fish kept that do not fit existing category of fish.

This column is optional, intended to assist keeping track of other species of fish that we It is **not mandatory** that you fill this column





# ALASKA DEPARTMENT OF FISH & GAME SALTWATER SPORT FISHING CHARTER TRIP LOGBOOK. 333 RASPBERRY RD., ANCHORAGE, ALASKA 99518. QUESTIONS: CALL (907) 267-2369

### LOGBOOK NO:

COMPLETE THIS SECTION FOR EVERY TRIP	INSTRUCTIONS: Complete one row below for <u>each</u> client and crew who fished on this trip.															
BUSINESS AND VESSEL INFORMATION	INDIVIDUAL ANGLER AND CATCH INFORMATION															
2006 ADF&G BUSINESS OWNER LICENSE #: 1234 (License # assigned to you by ADF&G).	Sport Fishing License Number of each Client and Crew Fishing  Circle next to each License		28" and	King Salmon  "Shakers" Less Than 28"	"Shakers" Coho Sockeye Bink Chum				f	Number of Lingcod	Pelagic	of Yellow	Nonp Roc	elagic kfish	Number of Salmon Shark	All Other Fish
2006 ADF&G GUIDE LICENSE #: 5 6 7 8  (If same as Business Owner license #, write same).	OR Record those anglers <u>under</u> 16 as "Youth Angler"	if <u>R</u> esident, <u>N</u> onresi- dent or	Larger Kept Rele		Kept Rele	Kept Kept	t Kept	Kept	Rele F	Kept Rele	e Kept Rele		Yello	oweye)	ept Rele	Kept
VESSEL AK. OR U.S.C.G #: AK 1234A	(#1, #2 etc.) .	<u>C</u> rew					$\downarrow$									Ш
TRIP INFORMATION	4040045					d fish were sel. If it w		Bottomfish								
DATE OF OFF-LOADING: MO: June DAY: 21, 2006 (Date that fish or clients were offloaded from vessel).	6012345	$R \bigcirc C$		n overnigh			as	2	1	1 1	6					Ш
	6023345	$R \bigcirc C$		ip, this wo	ould be th	ne date	1	2	2							
PORT OR SITE OF OFF-LOADING: Seward  (Port or Site where fish or clients were off-loaded from vessel).	6012345	$R \bigcirc C$	1	eturned.				2	2	2 2						
TOTAL NO. CLIENTS ON THE VESSEL: 6	600123	$\mathbb{R}^N$ C	2 1					1			4	1 .	1			
(Include those the do not fish).  □ PRIMARY <u>STAT AREA, RODS FISHED &amp; NO. OF BOAT HOURS:</u>	Youth Angler #1	$\mathbb{R}_N$ $C$	1		t fished,	cy of every resident or		)2	1		7					1,
pa pa	clude total number of ying clients on this trip,	A N C		fished.		at the crev	w mer	mber			releas <b>caugh</b>	hat all o ed Hali It, 2 we release	but (4 re kept	were t and :	1	
Bottomfish 59532 5 4 An	en those that intended to n but didn't. Include Youth glers as paying clients.	Note payin	g clients	e were 6 on board	did not	catch any						also fis		r and		
DAY NO. 1 OF 1 . (NO. OF CALENDAR DAYS FOR A MULTI-DAY TRIP).				ually fishe												
PAGE NO. 1 OF 1 . (TOTAL NO. OF PAGES FOR THIS TRIP).  RETURN LOGBOOK  Both salmon and bottomfish v targeted. This was a 7 hour	trin		le must s				atinue de than			r page	if	alread page is opt	that ond dy spec was ke ional, y	ified c ept. Th	n this nis colu	
LOADING ANY CLIENTS OR F  3 hours were spent targeting salmon, 4 hours were spent to ing bottomfish. 5 rods were ing bottomfish. 5 rods were	arget- fished			ogsheet fo in charge		crew		ed <b>OR</b> n the	<b>≀</b> if m	ore tha	an	to fill	it out.		_	
for both salmon and bottomfis  LOGBOOK TRIP SHEETS MUST BE RECE  MARKED BY THE DATE SPECIFIED ON THE SCHEDOL.	Sh.	R N C														
CERTIFICATION: I certify that the Information contained in and correct to the best of my knowledge.	this document is true X			GUIDE SI	GNATURE					CONT	INUE ON	NEXT PA	GE IF N	IORE A	NGLER	S <u>OR</u> TRIF



### ALASKA DEPARTMENT OF FISH & GAME SALTWATER SPORT FISHING CHARTER TRIP LOGBOOK. 333 RASPBERRY RD., ANCHORAGE, ALASKA 99518. QUESTIONS: CALL (907) 267-2369.

### LOGBOOK NO:

### **COMPLETE THIS SECTION FOR EVERY TRIP**

INSTRUCTIONS: Complete one row below for each client and crew who fished on this trip.

BUSINESS AND VESSEL INFORMATION	INDIVIDUAL ANGLER AND CATCH INFORMATION																		
2006 ADF&G BUSINESS OWNER LICENSE #:  (License # assigned to you by ADF&G).	Sport Fishing License Number of each Client and Crew Fishing	Circle next	Number o		Salmon akers"		1	er Salmon	4	Number of Halibut	Number of Lingcoo	P	mber of elagic ockfish	Number of Yelloweye	Nong Roo	ber of belagic ckfish	Numl of Salm	Oth	
2006 ADF&G GUIDE LICENSE #:	O R  Record those anglers	OR license if Resident,		Larger Less Than 28"		Coho Sockeye		Pink Chum		- I	Lingoot		k bass, etc.)	Rockfish	( <u>not</u> including Yelloweye)		Sha		tional)
□□ VESSEL AK. OR U.S.C.G #:	under 16 as "Youth Angler"(#1, #2 etc.)	dent or <u>C</u> rew	Kept Rel	e Kept	Rele	Kept Rele	Kept	Kept Ker	ot I	Kept Rele	Kept Rel	e Kep	ot Rele	Kept Rele	Kept	Rele	Kept I	tele Ker	∌pt
TRIP INFORMATION			Salmon						Bottomfish										
DATE OF OFF-LOADING: MO: DAY:, 2006.		R         N         C           R         N         C					-		╀									+	
PORT OR SITE OF OFF-LOADING:  (Port or Site where fish or clients were off-loaded from vessel).		R N C							t									土	
TOTAL NO. CLIENTS ON THE VESSEL:  (Include those that did not fish).		R N C		_					_						$\perp$			$\bot$	
(Include those that did not fish).  PRIMARY <u>STAT AREA</u> , <u>NO. OF RODS FISHED &amp; BOAT HOURS:</u>		R N C		_					1			_			<u> </u>			$\bot$	
Drimowy Stat. Area where I May 12 of I No of Doct		R N C							┸										
Targeted Species Primary Stat. Area where most fish were caught. Rods Hours Fished (6-digit Code) Fished this Trip		R N C																$\perp$	
Salmon		R N C							_									$\perp$	
		R N C							┸									丄	
Bottomfish		R N C																	
DAY NO OF (NO. OF CALENDAR DAYS FOR A MULTI-DAY TRIP).		R N C																$\bot$	
PAGE NO OF (TOTAL NO. OF PAGES FOR THIS TRIP).		R N C																$\bot$	
RETURN LOGBOOK REPORTS WEEKLY		R N C																	
LOGBOOK TRIP REPORTS MUST BE COMPLETED AFTER EACH TRIP BEFORE OFF- LOADING ANY CLIENTS OR FISH. (SEE PG. ## FOR NO DOCKING FACILITIES)		R N C																	
RETURN COMPLETED TRIP SHEETS PER THE WEEKLY SCHEDULE PRINTED ON		R N C																	
THE INSIDE OF THE FRONT COVER .		R N C																	
LOGBOOK TRIP SHEETS MUST BE RECIEVED BY ADF&G OFFICES OR POSTMARKED  BY THE DATE SPECIFIED ON THE SCHEDULE WITHIN THIS LOGBOOK.		R N C							T										

CERTIFICATION: I certify that the Information contained in this document is true and correct to the best of my knowledge.



**GUIDE SIGNATURE**