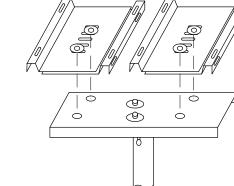
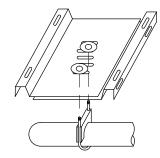
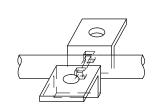
NOTE:

- 1. Opposite orientation with wedge on traffic approach side of post is allowable but not preferred.
- 2. Support frame and foundation are proprietary products commercially available.





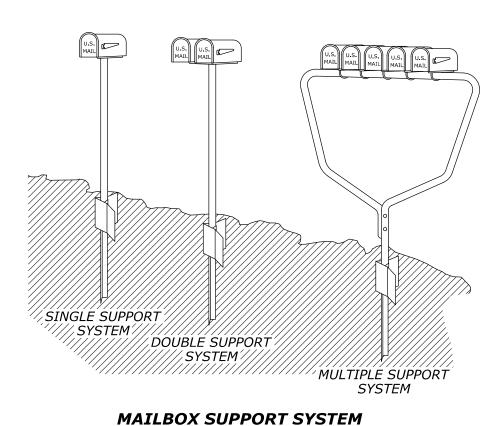


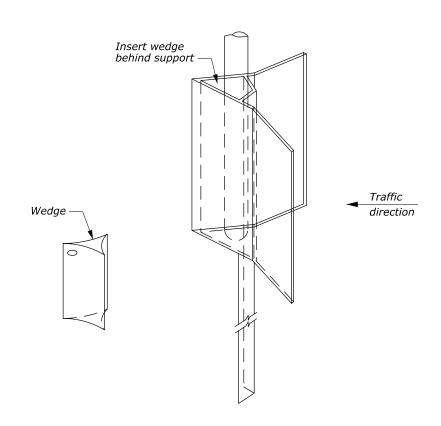
SINGLE MAILBOX MOUNT

DOUBLE MAILBOX MOUNT

MULTIPLE MAILBOX MOUNT

BRACKET MOUNT ALTERNATIVE





SUPPORT FRAME

U.S. DEPARTMENT OF TRANSPORTATION FEDERAL HIGHWAY ADMINISTRATION WESTERN FEDERAL LANDS HIGHWAY DIVISION

METRIC DETAIL

MAILBOX ASSEMBLY SERIES C

NO SCALE

DETAIL APPROVED FOR USE/		DETAIL
SED: DRAFT	1/2010	WM646-
	1/2010	