

# Syracuse VA Voluntary Service FY 2012 Report

October 1, 2011 thru September 30, 2012

#### A. Program Workload, Developments, and Trends:

#### 1. **Donations and Gifts**:

Fiscal year:	2008	2009	2010	<u>2011</u>	<u>2012</u>
Monetary	\$41,147.96	\$48,006.20	\$71,506.73	\$176,776.09	\$58,506.22
Non-Monetary	\$378,320.52	\$292,116.97	\$354,321.75	\$359,175.33	\$342,305.22
<b>Grand Total:</b>	\$419,468.48	\$340,123.17	\$425,828.48	\$535,951.42	\$382,811.44

#### **Total RS Volunteers, RS Volunteers hours, All volunteer hours:**

Fiscal year:	<u>2008</u>	<u>2009</u>	2010	<u>2011</u>	<u>2012</u>
RS Volunteers	1,518	1,240	1,144	1,237	1368
Student	243	180	167	210	265
Volunteers					
Retention	76%/24%	62%/38%	67%/33%	71%/29%	72%/28%
/Turnover					

Occasional Hours	2,247	3,000	2,339	1,902	3571
RS Volunteers Hours	77,279	73,965	90,173	90,610	106,326
Adjusted Hours	764	5,667	N/A	79	N/A
Total Hours	80,290	82,632	92,512	92,591	109,897

Please see graphical representations starting on page 5

#### 2. <u>Assessment of VAVS Program</u>:

#### a) Manpower, Donated Goods and Services, and Donated Funds

#### **Trends and Impact include:**

**Manpower** – Our number of RS volunteers has increased in 2012. For FY12 **1,368** registered RS volunteers were on the books. Hours increased to **109,897.** That is about an 18% increase over FY11.

**Donated Goods and Services** – FY 12 saw a slight decline in this type of donation (about a **5% decrease** from 2011).

**Donated Funds** – Total monetary donations was about \$58 thousand this year. This was a considerable drop from last year (although last year's amount was skewed by a single \$100,000 donation).

#### b) Community Involvement

The Volunteer Program continues to partner with **internal offices** that do community outreach like the Business Office and Women's Health. VAVS has provided Staff, monetary, and item resources with these initiatives.

External groups and events, like the Rotary and the NY State Fair, are examples of supported events and speaking engagements.

In addition, VAVS also managed our VA2K Homeless Veterans fundraiser held on the Syracuse University Hill Campus. (see Photos)

#### c) Volunteer Demographics

**Syracuse VAVS promotes** a diverse volunteer workforce. An age demographic chart is included in this report. Our Male/ Female ratio is 60/40. Our Student population accounted for 265 volunteers this past year. While we do not track for racial and ethnic diversity, we do encourage folks from all groups to participate in our program.

- d) **Program Support -** (some of the areas supported and what kind of support)
  - **DAV** administrative support, drivers
  - MOVE Program volunteers, buttons, food, and facility
  - Recreation activity funds, volunteers, food, programming support
  - Nursing volunteer support, supplies for chemo patient, escorts for patients
  - ER escort volunteer for patients and lab runs, food and clothing for patients
  - **Prosthetics -** clerical support volunteers
  - **FMS** grounds keeper support
  - VCS food service volunteers, greeter and retail store volunteers
  - **Greeter/Ambassador Program** Greeters
  - Patient/Visitor Lounge—library information/computer WI-FI support

#### 3. Assessment of VAVS Committee:

- a) Our **VAVS Executive Committee** continues to provide guidance to our larger VAVS committee. They lead in our fundraising efforts and Volunteer recognition events.
- b) The **VAVS Committee** as a whole has continued to enthusiastically support the Medical Center's mission. Volunteers, items, services, and funding continues to be provided in sufficient quantities to help us maintain programming and assistance for enrolled Veterans.
- c) Special areas of assistance include:
  - Community Care Center lunches and recreational programming
  - Community Living Center multitude of activities including Holiday programming, special meals, Quarterly Memorial Services, community re-entries
  - Satellite television programming
  - WI-FI services in the Patient /Visitor Lounge and Cafeteria
  - Support for our local Creative Arts Festival

#### B. Program Management:

- a) Leadership. Voluntary Service Manager and two Voluntary Service Specialists. All have continued to develop their professional development through various trainings, conferences, and educational opportunities.
- b) Customer Service Initiatives. VAVS supports Patient Satisfaction through almost all of our activities. VAVS Manager is co-leader of our Patient Centered Care Committee and interfaces with our Customer Service initiatives.

#### Syracuse VA Medical Center, Syracuse New York, November 16, 2012, FY 2010, RCN 10-0006

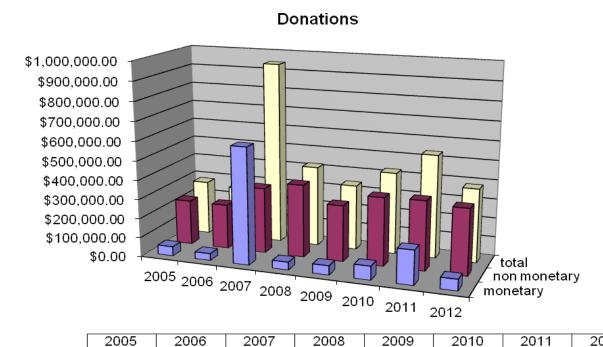
- c) We continue to be a **Volunteer Caregiver Respite Program** pilot site. This includes one FTEE position Voluntary Service Specialist.
- *d)* Student Youth Program we continue to increase our student numbers through direct recruitment at local high schools, colleges and universities.

#### SUBMITTED BY:

ROBERT HAWES SHERI VALLE LISA GUALTIERI

Voluntary Service Manager Voluntary Services Specialist Voluntary Services Specialist

JAMES CODY
Medical Center Director
DAVID WEST
Network Director



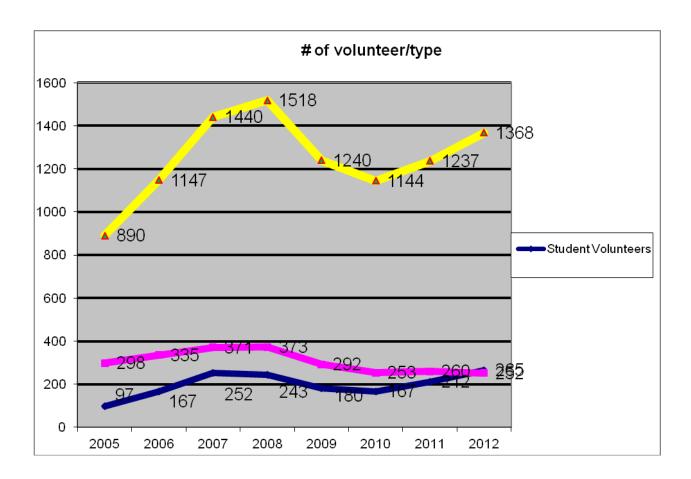
 2005
 2006
 2007
 2008
 2009
 2010
 2011
 2012

 Immonetary
 \$48,650.60\$36,048.56\$603,544.6\$41,147.96\$48,006.20\$71,506.7\$176,776.0\$58,506.22

 Immonetary
 \$234,613.3\$232,360.3\$341,382.\$378,320.\$292,116.\$354,321.7\$359,175.3\$342,305.2

 Itotal
 \$283,263.\$268,408.\$944,926.7\$419,468.\$340,123.\$425,828.\$535,951.\$382,811.4

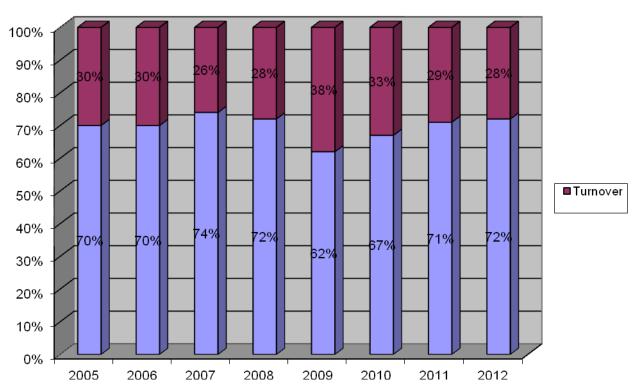
This chart represents a 8 year depiction of donations



	<u>2007</u>	<u>2008</u>	<u>2009</u>	<u>2010</u>	<u>2011</u>	<u>2012</u>
Student Volunteers	253	243	180	167	210	265
Volunteers age 40-60	371	373	292	253	246	252
#RS Volunteers	1440	1518	1240	1144	1440	1368

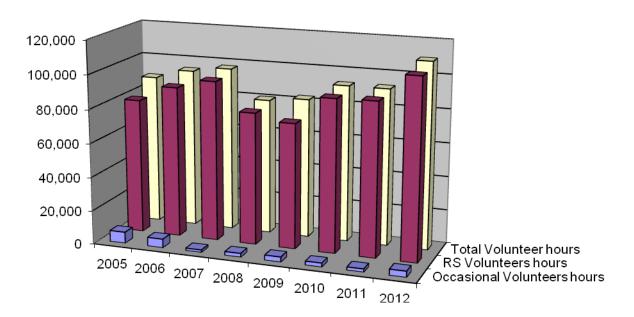
The Line graph above shows the total number of volunteers over the past 6 years. The bottom two lines represent the number for folks aged 40 to 60 and our student volunteers.

#### Retention/Turnover



This Bar Graph shows our annual Turnover/Retention rate over the last 8 years.

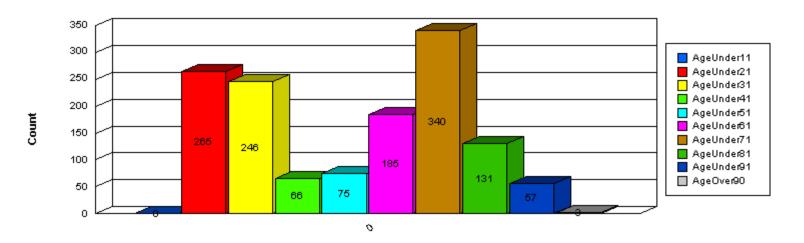
#### **Volunteer Hours**



Volunteer Hours over the last 8 years.

# **Syracuse VAMC Volunteers by Age**

#### Age of RS Volunteers



### Presented at FY'12 VAVS Recognition Event

Medi	acuse VA ical Center mmunity		10023 <u>DATE: 11/4/2012</u>
Three Mil	E ORDER OF: Syracuse VA Medical Center  Ilion Three Hundred Eighty Five Thousand OLLARS		\$ 3,385,197.48 ed Ninety Seven an
	The Bank of Good Intentions Serving all who deposit with us!	DEPARTME	Voluntary Service nt of Veterans affairs

# **Facsimile Check**

# The Impact VAVS has had on the Syracuse VAMC in FY 2012 Expressed as a dollar value

Donated FY GPF \$ + value of donated items and activities + (value of donated volunteer hour multiplied by # of volunteer hours)

# Social Media And the VAVS Program



The Syracuse VA continues to lead with its involvement with Social Media. Many Veterans, employees and volunteers connect with this page to keep abreast of what is happening in the Syracuse VA volunteer world.

# **Our VAVS Story in Pictures:**



Figure 1 Job Fair

Figure 2 VAVS Committee Members @ Fundraiser Luncheon



Figure 3 Caps @ a Golf Outing Fundraiser



**Figure 4 Donation from the Gold Star Mothers** 

Figure 5 Long Time Volunteer Retirement Plaque



Figure 6 A Big Patient Satisfier (Popcorn!)



Figure 7 One of many item donations!



**Figure 8 Volunteer Recognition** 



**Figure 9 Church Group Bowls for Vets** 



Figure 10 One of our well attended Special Emphasis Programs



Figure 11 Comfort Item Donation Drive @ a local Church



Figure 12 W/C Van Donation




Figure 13 Greeter Program Volunteer



Figure 14 More Check Donations!



Figure 15 Women's Health Support



Figure 16 VA2K



Figure 17 VA2K Helpers



Figure 18 Big Money!



Figure 19 Volunteer of the Year Ernie Green



Figure 20 Recognition Gifts



Figure 21 Large Screen Projection Donation Celebration



Figure 22 Our New PAO (VAVS Manager backs him up)!



Figure 23 Homeless Veterans Home Build



Figure 24 We Provide Service Organizations Tours



Figure 25 Working Collaboratively on Outreach



Figure 26 Trolling for New Volunteers w/ our Corporate Partners



Figure 27 Our Razzle Dazzle Surgical Scrubs Team!



Figure 28 Local Car Dealer Delivers the Goods (Yum)!