

Analysis of Structural and Nonstructural Flood Control Measures Using Computer Program HEC-5C

November 1975

F	REPORT DOC	CUMENTATIO	N PAGE		Form Approved OMB No. 0704-0188	
The public reporting burden for this collection of information is estimated to average 1 hour per response, including the time for reviewing instructions, searching existing data sources, gathering and maintaining the data needed, and completing and reviewing the collection of information. Send comments regarding this burden estimate or any other aspect of this collection of information, including suggestions for reducing this burden, to the Department of Defense, Executive Services and Communications Directorate (0704-0188). Respondents should be aware that notwithstanding any other provision of law, no person shall be subject to any penalty for failing to comply with a collection of information if it does not display a currently valid OMB control number. PLEASE DO NOT RETURN YOUR FORM TO THE ABOVE ORGANIZATION.						
1. REPORT DATE (DD-N November 1975		2. REPORT TYPE Training Docume	nt	3. DATES C	COVERED (From - To)	
4. TITLE AND SUBTITE Analysis of Structu	.E		5	a. CONTRACT N	NUMBER	
Using Computer Pr		urai i iood Control		5b. GRANT NUMBER		
			5	c. PROGRAM E	LEMENT NUMBER	
6. AUTHOR(S)	n Dammil W Dani		5	5d. PROJECT NUMBER		
William K. Johnson	n, Darryi w. Davi	S	5	5e. TASK NUMBER		
			5	F. WORK UNIT	NUMBER	
7. PERFORMING ORGANIZATION NAME(S) AND ADDRESS(ES) US Army Corps of Engineers Institute for Water Resources Hydrologic Engineering Center (HEC) 609 Second Street Davis, CA 95616-4687				8. PERFOR TD-7	MING ORGANIZATION REPORT NUMBER	
9. SPONSORING/MON	TORING AGENCY NA	ME(S) AND ADDRESS	6(ES)	10. SPONS	OR/ MONITOR'S ACRONYM(S)	
				11. SPONS	OR/ MONITOR'S REPORT NUMBER(S)	
12. DISTRIBUTION / AV Approved for publi	c release; distribu					
13. SUPPLEMENTARY	NOTES					
14. ABSTRACT The authors illustrate how various flood control measures can be analyzed using the HEC-5C computer program. Basic principles in flood control planning and damage reduction are examined. Flood plain management measures include those designed to control hydrology and those designed to reduce susceptibility of property to damage. Hydrologic and economic relationships are examined and the affects of different types of flood control measures are presented. Of the eight control methods, levees or floodwalls were found to affect the stream's stage-discharge, stage-damage, discharge-damage, and damage frequency relationships. Diversion and flood forecasting affected these relationships the least, but all the methods affected damage frequency. The HEC-5C program was used to develop systems which maximize net economic benefits. Given an existing system and an array of flood control measures, the strategy proceeds by computing expected annual damages for the existing system; adding any on of the flood control measures and computing expected annual damages; then subtracting expected annual damages with or without the control measure. Finally, the best measure was chosen based upon its final net benefit yield. A final added strategy recomputed costs and benefits by removing one of the control measures to determine if a better net benefit figure would be yielded. The Fall River System of California was used to illustrate how the program functions.						
non-structural alternatives, flood control, flood plain management, analytical techniques, cost-benefit analysis, Fall River (CA), planning, land use, hydrologic aspects, stage-discharge relations, flood discharge, flood damage, flood control, water resources management, levees, floodwalls, reservoirs, channel improvement, levees, floodwalls, reservoirs, channel improvement, diversion, flood forecasting, floodproofing						
16. SECURITY CLASSI	FICATION OF:		17. LIMITATION OF	18. NUMBER OF	19a. NAME OF RESPONSIBLE PERSON	
a. REPORT U	b. abstract U	c. THIS PAGE U	ABSTRACT	PAGES	19b. TELEPHONE NUMBER	

Analysis of Structural and Nonstructural Flood Control Measures Using Computer Program HEC-5C

November 1975

US Army Corps of Engineers Institute for Water Resources Hydrologic Engineering Center 609 Second Street Davis, CA 95616

(530) 756-1104 (530) 756-8250 FAX www.hec.usace.army.mil

TABLE OF CONTENTS

	<u>Page</u>
INTRODUCTION	1
Part I	
FLOOD CONTROL AND DAMAGE REDUCTION	2
Hydrologic and Economic Relationships Effects of Flood Control Measures	3 5
SYSTEM FORMULATION	12
Formulation Strategies	12
ASSESSMENT OF SYSTEM PERFORMANCE	20
Degree of Protection and Risk	20
Damage Reduction	23
Benefit-Cost Ratio Net Benefits	25 25
	23
Part II	
FALL RIVER: AN EXAMPLE USING HEC-5C	28
Natural (Unregulated) Condition	29
Existing System (Reservoirs A and C)	31
Reservoir B at CP 2	32
Levee or Floodwall	33
Channel Modifications	35
Diversion	37
Flood Forecasting	38
Flood Proofing	40
Relocation	41
Flood Warning	42
System Formulation and Assessment	43
Part III	

Appendix I - HEC-5C Selected Output

ANALYSIS OF STRUCTURAL AND HONSTRUCTURAL FLOOD CONTROL MEASURES USING COMPUTER PROGRAM HEC-5C

by William K. Johnson and Darryl W. Davis

INTRODUCTION

This training document is intended to illustrate how a variety of structural and nonstructural flood control measures can be analyzed using computer program HEC-5C, "Simulation of Flood Control and Conservation System." Originally developed in 1973 by Bill S. Eichert, the program has undergone several significant changes to make it a more useful tool in the formulation and assessment of flood control systems. A major addition was the development, by Darryl Davis and Harold Kubik, of an economic routine to compute average annual damages at specified damage centers within the system. This in turn leads to damages reduced or inundation reduction benefits. Its full computational capabilities are described in references 1 and 2.

This document is divided into three parts and illustrates how this model can be used in planning to formulate and assess alternative systems of both structural and nonstructural measures. The first part is a discussion of some basic principles of flood control planning; part II illustrates the application of many of the principles described in part I; the third part contains supportive computer output developed as part of the application in part II.

PART I

FLOOD CONTROL AND DAMAGE REDUCTION

A variety of flood plain management measures are available to reduce flood damage. Their primary purpose is to protect damageable property, both existing and future, and they do this in one of two ways. Either they are designed to control the hydrology, that is, the magnitude or frequency of flooding, or they are designed to reduce the susceptibility of property to damage. The tabulation below shows typical measures of each type (see also reference 5).

Flood Plain Management Measures

Those Designed to Control the Hydrology	Those Designed to Reduce the Susceptibility of Property to Damage		
Reservoirs	Flood Proofing		
Levee or Floodwall	Relocation		
Channel Modification	Flood Warning		
Diversion			
Flood Forecasting			

Measures designed to alter the hydrology, either locally or throughout a system, can alter various hydrologic relationships which exist at specific locations. Similarly, measures designed to modify the susceptibility of property to damage can, through the protection they provide, alter economic relationships which exist. Because both hydrologic and economic relationships are used to compute the magnitude of damage caused by inundation, it is important to understand what these relationships are, and how they can be altered by the various measures.

Hydrologic and Economic Relationships

Stage-Discharge Relationship (Figure 1)

This is a basic hydraulic function which has many uses in water resources engineering. In river channels or flood plains it expresses, for a specific location, the fact that under most conditions, as the river stage increases, the river discharge increases.

Stage-Damage Relationship (Figure 3)

This is the economic counterpart to the stage-discharge function and represents, at a specific location, the magnitude of dollar damages which may occur in a river reach, at a given river stage. Usually the damages represent an aggregate of damages which occur some distance upstream and downstream from the specified location.

Discharge-Damage Relationship (Figure 4)

Stage is a common parameter to both the stage-discharge and stage-damage functions and as such may be used to develop a function relating discharge to damage.

Discharge-Frequency Relationship (Figure 2)

Using historic streamflow records, the exceedance frequency of various magnitudes of annual peak flow can be estimated using statistical techniques. Because exceedance frequency expresses the frequency with which certain events occur over time it is used for computing damages

on an average annual basis, and for determining the degree of protection and risk of various measures. It is developed for a specific location in the system.

Damage-Frequency Relationship (Figure 5)

The common parameter in both the discharge-damage and discharge-frequency relationships is river discharge. By selecting a range of discharges a function relating damages to exceedance frequency can be developed. The integration of this function, that is, determining the area beneath a graphical representation of the function, is the expected annual damages at that location. When various measures are considered in planning the reduction in damages is measured as the difference between the expected annual damages without the measures (existing conditions) and the expected annual damages with the flood control measures in place (modified conditions). Any changes which occur in the stage-discharge, stage-damage, or discharge-frequency relationships will be reflected in the damage-frequency function, and therefore in the magnitude of the expected damage reduction.

Generally, from a national viewpoint, the economic benefits of implementing flood control measures are the economic contributions which result from improving the net productivity of flood-prone land. This improvement may come about by reducing damages to the land under its present and anticipated future use, by allowing for more intensive use, and by attracting new uses. Detailed principles and procedures for computing these benefits are discussed in reference 4. The hydrologic and economic

relationships discussed previously are used to compute damage reduction which is the economic benefit resulting from preventing inundation. Throughout this document economic benefit refers to the damage reduction benefit.

Effects of Flood Control Measures

Reservoirs

The function of a flood control reservoir is to store flood waters during storm periods and release them during periods of lower flow. Because the flow of the stream upon which the reservoir is located is interrupted, the flood frequency at all locations downstream can be altered, that is, the magnitude of flow can be reduced for a given frequency of event. The magnitude of this flow reduction may be small or large depending upon the size of the reservoir, the magnitude and centering of the storm, and the location of the reservoir in relation to the downstream point. Upstream from the reservoir, the streamflow remains unaltered except for any backwater effect which may exist where the stream enters the reservoir pool. A discharge-exceedance frequency relationship at a point immediately downstream would be altered to reflect lower flows for a given exceedance frequency, or alternately for a given magnitude of flow the occurrence is less frequent. This is the direct hydrologic effect of controlling the flow. The economic effect is a reduction in expected annual flood damages brought about by a lessening of the expected magnitude and frequency of flooding.

Because reservoirs can be operated to make releases at desired times, locations and in desired amounts their effect can extend beyond immediate downstream points to other locations in the system. This influence, or system effect, can take many forms, for example,

Timing - the timing of flood peaks at a particular location can be affected with reservoir regulation. Peaks may be made to occur before, after or coincident depending upon operating criteria.

Location - Reservoirs in a system usually operate to reduce flooding at one or more locations. When one location is removed, by providing flood control through some other measure, for example, relocation, it allows the reservoir to operate more effectively for those locations remaining.

Magnitude - The magnitude of flow released from one reservoir in a system influences how much is released from the others

and can therefore influence the flood storage remaining.

Levees and Floodwalls

Levees and floodwalls are designed to prevent flooding in areas adjacent to a river or flood plain. They provide a direct means of flood protection in that they can be located where needed and can act to confine flood waters to the channel up to the design discharge. In cases where the levee or floodwall prevents flood flows from occupying areas in the flood plain or channel that normally would be occupied, the river stage will be higher for a given flow. This is caused by a

reduction in cross-sectional area available to carry the flood flow. Downstream, higher flood peaks can occur because valuable flood plain storage was eliminated upstream increasing the concentration of runoff. So while levees and floodwalls have the local effect of increasing the height of the channel's sides and reducing flooding at that location, they can, at the same, have the system effect of increasing flooding downstream.

These changes can alter the hydrologic and economic relationships which exist at a given location by raising the stage-discharge function (assuming less cross-sectional area for a given flow) and by truncating the lower portion of the stage-damage function (assuming no damages will occur below the top of the levee or floodwall). If the reduction in flood plain storage is substantial this could alter the discharge-frequency function downstream, much in the way reducing the storage in a small unregulated reservoir would. The magnitude of these changes depends upon the specific circumstances.

Channel Modifications

Channel modifications are usually designed to increase the carrying capacity of a reach of river. This is often accomplished by increasing the cross-sectional flow area by enlarging the channel; decreasing surface roughness by clearing and snagging or lining the channel; and reducing the energy loss by straightening a channel reach. All of these actions are aimed at passing flows more efficiently, that is, the conveyance area is reduced and velocity increased, resulting in a lowering of river stage

for a given flow, and therefore altering the stage-discharge function. Downstream from the channel modification the magnitude of flow may be greater than without the modification, that is, the magnitude of flow may increase for a given exceedance frequency event. This occurs because the lowering of stage upstream causes less water to be stored in the channel, thus the attenuation effect is less, which again is analogous to the storage effect of reservoirs - less storage, less attenuation. Actual magnitudes of change depend upon the modification and length of river reach.

Diversion

A flow diversion is intended to take water out of the river during high stages and divert it away from the main channel. This has the immediate effect of reducing the amount of flow at all locations below the diversion either by decreasing the magnitude of flow or altering the timing in the case of return flow. At all points below the diversion, the discharge-frequency function will be altered - usually lowered - except where return flow coincides with peak flow in the main channel in which case the total channel flow could be higher than without the diversion. Therefore, two factors - magnitude of diversion and timing of return flow - can influence the manner in which the discharge frequency function is altered.

Flood Forecasting

Knowing in advance where and how much runoff will occur allows flood control measures, such as reservoirs and diversions, to be operated in a

manner such that flows are better controlled at critical damage centers, resulting hopefully, in lower damages than without forecasting. Knowing what flows to expect 12, 18, 24 hours in advance is better than taking them as they come. Knowledge of future flood events usually comes from a real-time flood forecasting network which includes rainfall and streamflow measuring equipment located throughout the basin with data fed into a central control which forecasts estimates of runoff and regulates reservoirs and diversions to minimize flood damage downstream. In terms of the hydrologic functions, the regulated discharge-frequency relationship downstream from reservoirs and diversions may be modified in that information which alters the operating decisions may result in different magnitudes of flow downstream. There would be no change in the stage-damage function.

Flood Proofing

As the name implies flood proofing is the protection of damageable property from flood waters. This usually means protecting individual structures and its contents. A variety of construction methods and materials are available to provide this protection, their use being determined by the type, location and susceptibility to damage of structure and contents. When protection is provided and a structure or group of structures are 'flood proofed' the relationship between stage and damages is modified since it is expected that less damage will occur for a given stage, up to the elevation of flood proofing. How this function will look will depend upon the type and extent of flood proofing. The hydrology will remain unchanged unless the flood proofing measures

result in a significant change to the flow area. In the context of system operation the existence of flood proofing lessens the need for control at that location, thus operation can be focused on other locations with higher damage potential.

Relocation

From the standpoint of strictly preventing flood damage, relocation can be completely effective if the structures are moved to a location free of potential flood damages. By removing damageable property from areas susceptible to floods there is no need for control or protection and no damage occurs. Unfortunately, this is not always a feasible alternative, however, it does play an important role as an alternative in some cases. The effect of relocation is to modify the stage-damage function by removing damageable property. If all damageable property is removed there would be no expected damages, if only a portion of the damages were removed the function would be modified accordingly.

Flood Warning

A reasonable advance warning can allow temporary measures to be implemented to protect or remove damageable property. For example, the evacuation of movable property or the raising or sandbagging of property which must remain. Flood warning is a combination of flood proofing and evacuation, and while it is not as dependable as the permanent measures it can help to reduce potential damages. Only the economic functions are altered as described in the sections on flood proofing and evacuation.

Summary

A summary of the direct effects of all the measures on each of the hydrologic and economic relationships are shown below. Each relationship is assumed to be at or downstream of the respective measure, for example, for a reservoir the direct effect is downstream, for a levee it is at the site.

Direct Effects of Flood Plain Management Measures on Hydrologic and Economic Relationships

Hydrologic and Economic Relationships
(at or downstream from the measure for existing conditions) NC = No Change M = Modified

Measure	Stage- discharge 1/	Stage-2/	Discharge- damage	Discharge ₃ /	Damage Frequency
Reservoir	NC	NC	NC	М	M
Levee or Floodwall	M	М	М	NC	М
Channel Modification	М	NC	M	NC	М
Diversion	NC	NC	NC	М	М
Flood Forecasting	NC	NC	NC	М	М
Flood Proofing	NC	М	М	NC	М
Relocation	NC	М	M	NC	М
Flood Warning	NC	М	M	NC	М

Where a reservoir or diversion significantly modifies the channel flow, deposition or erosion of channel material could alter the channel cross-section and thus the stage-discharge relationship. Also, removal or placement of damageable property in the floodplain could result in modifying the function.

^{2/} Along river reaches which have no floodplain regulation measures, such as a reservoir, could induce development onto the floodplain thus increasing the amount of damageable property and altering the stage-damage

function.

3/ Levees or channel modifications which reduce channel storage will probably not have an appreciable effect on the discharge-frequency relationships at their location, but could alter this relationship downstream.

SYSTEM FORMULATION

The major problem of system formulation is determining what combination of measures will produce the 'best' system. Three pieces of information can be useful in answering this question. First, information which provides an understanding of what each measure can do and under what conditions it is effective. This subject was discussed in the previous section. Second, a strategy for formulation - a rational, systematic approach which is likely to yield a 'better' system than if the approach were not followed. Third, a means to assess the overall performance of each system so that a 'best' system can be selected. Formulation strategies will be discussed below and the subject of system performance in the section which follows.

Formulation Strategies

At the plan formulation stage a variety of information is available both about the problem, the capability of measures to reduce or eliminate the problem, about public preferences, institutional guidance, and cost sharing capability. This is all important information and will influence not only the formulation of alternative plans, but their selection. How to utilize this information in a rational, systematic manner is the question to which formulation strategies hope to provide answers. A variety of approaches have been used in the past. These are identified and discussed in reference 3. The discussion which follows will utilize the mathematical model approach as a means to formulate alternatives to achieve the national economic development objective. Specifically, this means using simulation

model HEC-5C to develop systems which maximize net economic benefits, the traditional surrogate criterion for national economic development(6). Although there are other approaches which do not use mathematical models for formulation, models are still useful for assessing a system's performance and HEC-5C has the capability of analyzing a system's hydrologic and economic performance regardless of the strategy used to develop the system.

The principle of maximization of net economic benefits is applied by computing for each system or measure the flood damages and costs with and without the measure. The economic benefit derived from inundation reduction is the difference in damages with and without the measure. The difference between the benefits and costs is the net economic benefit. The objective of a strategy using this principle is to identify the system of measures which maximizes the net economic benefit. Two strategies useful for achieving this objective are discussed below:

First Added Strategy

Given an existing system and an array of flood control measures which are to be considered as possible additions to the existing system this strategy proceeds as follows:

- Compute the expected annual damages for the existing system.
- Add one of the flood control measures to the existing system and compute the expected annual damages.
- Subtract the expected annual damages with and without the flood control measure. (This difference represents the expected benefits of implementing the flood control measure.)

- Subtract the cost of the measure from the expected benefits, this difference is the net benefit.
- Remove the measure being considered from the existing system, add another measure to the existing system and repeat the computations. This procedure is repeated until all the measures being considered have been added individually to the existing system and their net benefits computed.
- That measure which provides the greatest net benefits (greatest positive value) is selected for inclusion in the existing system. This new system becomes the base system and the process is repeated by adding each measure one at a time, computing net benefits and selecting the next measure to be added. When no measures yield positive net benefits that is the system with maximum net benefits.

Table 1 contains information adapted from a recent study and illustrates this strategy. Flood control measures A-J are proposed for inclusion within the system. Measures A, C, and E have already been implemented. Stage 1 represents the 'first added' value of proposed measures. The incremental value (net benefits added) by measure F is the largest so it is selected for inclusion in the system. Stage 2 represents the 'first added' value of the measures with the base system now comprised of measures A, C, E, and F. Note that many of the values change because of system effects. Measure J is selected for addition to the system. The remainder of the table contains the analysis through to completion.

TABLE 1
FIRST ADDED FORMULATION STRATEGY

First Added Value (\$1000 per year) $\frac{1}{}$ Formulated Measure Stage 1 Stage 2 Stage 3 Stage 4 System A* A В 20 5 -2 -8 0* C D 16 16 16** E* E F 35** F G -10 0 0 H 6 -12 -12 -15 Ī -2 -2 -2 J 15 18** J

The name 'first added' is derived from the fact that each measure is considered as being the only or 'first' measure added to the existing or base system. The objective of this strategy is to identify that measure which will be the most help in reducing flood damages, add it to the existing system then seek out the next most effective measure and so on. Being able to identify the most effective measures is the advantage of this strategy. Unfortunately this is only a partial advantage. As measures are added the base system changes and a different base system may yield

First added value is system net benefits with the measure added minus system net benefits without the measure added.

^{*} Signifies existing system

^{**}Signifies system addition

different expected annual damages. For example, in Table 1 suppose that at stage 1 measure B was added instead of F, this would change the net benefits of all measures at stage 2 and perhaps D instead of J would yield the higher value. One might argue that it's improper to select B over F since F is a more effective measure. This would be correct if only one measure or a given level of damage reduction were sought, but as long as the sole criterion is maximization of net benefits it's the final system which is sought not the method by which one gets there. If by adding B before F in the strategy the final system included measures I and yielded more benefits then it would be a better system. The point is that one cannot be sure that by formulating a system using the 'first added' strategy the system with the maximum net benefits will result - there will always linger the feeling that there may be another combination of measures that may be better. In practice this problem may be more imaginary than real.

Last Added Strategy

As one might surmise from the name, this strategy considers all proposed measures added to the existing system and removes them individually one at a time, hence the name 'last added'. The procedure is as follows:

- Add to the existing system all proposed measures and compute the expected annual damages.
- Remove one of the measures from the system and compute the expected annual damages.
- Compute the difference in expected annual damages with and without the measure. This is the expected annual benefit of implementing the measure, i.e., adding it to the system.

- Subtract the cost of the measure from the expected benefits, this difference is the <u>net</u> benefits of adding the measure.
- Add the measure back into the system and remove another measure and repeat the computations. This procedure is repeated until all measures have been removed individually from the system and their net benefits computed.
- That measure which provides the least net benefits (greatest negative value) is removed permanently from the system. This new system becomes the base system and the process is repeated by subtracting each measure one at a time, computing net benefits, and selecting the next measure to be deleted. When all measures exhibit positive net benefits that is the system with the maximum net benefits by this strategy.

Table 2 contains information adapted from a recent study and illustrates the strategy. Flood control measures K through T are candidates for inclusion within a system. Measures L, P, and R have already been implemented. Stage I represents the 'last added' value of the measures. The incremental value (net benefits) lost by adding measure Q in the last position is the greatest (-30) so it is selected for deletion from the system. Stage 2 represents the 'last added' value of each measure with the base system now excluding component Q. Note that a number of the values have changed because of system effects. Measure K is selected for deletion. The remainder of the table contains the analysis through to completion.

TABLE 2

LAST ADDED FORMULATION STRATEGY

	ensu	Last Added	pra		
<u>Measure</u>	Stage 1	Stage 2	Stage 3	Stage 4	Formulated System
K	-20	-10**	46 50	one cits	
L*	ON 449	490 das	on de	After vices	L
M	10	0	_4**	see see	
% }	6	6	6	8	e engine Ro
0	3	8	8	12	0
p*	***	our was	edit Can	dia typ	P
Q	~30**	com esp	900 000	ongs edge-	
R*		an no	dia tab	000 tale	R
S	0	~ 6	12	10	S
T	-2	0	0	2	

^{1/}Last added value is system net benefits with the measure in the system minus system net benefits without the measure added.

The 'last added' differs from the 'first added' strategy by the base system which is used to build upon and by its basic objective.

The 'last added' begins with the existing system plus all proposed measures; the 'first added' begins with the existing system. Because each strategy will result in the formulation of different combinations of measures each strategy could arrive at a different system. However, as was mentioned in connection with the 'first added' strategy the realities of using other information and approaches in formulation, and the

^{*} Signifies existing system.

^{**}System measure that is dropped.

gap between authorization and appropriation may minimize any significant differences. The 'last added' strategy does, however, introduce some complexities to the analysis where more than one measure at a location affects the same hydrologic or economic relationship. In this situation caution must be exercised to insure that the proper hydrologic and economic relationships are used. For example, a levee project has associated with it a particular stage-discharge relationship. Similarly, a channel modification project creates a unique stage-discharge relationship. When both are considered as alternative measures at the same location it would be necessary to develop a combined stage-discharge function when both are included in the 'last added' strategy. When one measure is removed the combined function would be replaced by the function for the measure remaining. A similar problem develops when considering flood proofing and relocation as alternative measures. If both are added to the system, as would be required for the 'last added' strategy, one may be redundant. For example, if all damageable property were removed there would be no need to flood proof. If, however, only a few structures were relocated and the remainder flood proofed both measures could be included provided a combined stage-damage function were developed. Combining relationships and avoiding redundant measures is not necessary when using the 'first added' strategy since each measure comes into the system one at a time.

While the objective of the 'first added' is to find the most effective measure to add, the objective of 'last added' is to find the least effective measure to delete. A reasonable strategy combining the two is

to apply the first and last added strategies through sufficient stages to identify those components that are obviously good, and to screen out those that are obviously inferior and zero in on the system to be selected by analyzing logical combinations of the remainder.

ASSESSMENT OF SYSTEM PERFORMANCE

Once alternative flood control systems have been formulated their performance should be assessed as the next step towards evaluation and selection. Assessment means an impartial, objective, factual display of the system performance. System performance refers to how a system functions. Whether this behavior is good or bad depends upon how it is supposed to function, and this in turn depends upon the purpose for which it was designed. The purpose of a flood control system is to reduce flood damages and its performance is measured by the extent to which this purpose is achieved and the manner by which it is achieved. Several measures of performance are described below and summarized on page 26.

Degree of Protection and Risk

Degree of protection is a measure of the hydrologic effectiveness of a system, expressed as the exceedance interval of the event that can be controlled to nondamaging flows. For example, 50-year protection means that, at a specific location, the peak flow of a flood with an exceedance interval of 50 years is not expected to exceed the nondamaging channel capacity at that location. Theoretically the flood peak and nondamaging

channel capacity are just equal; thus a flood with an exceedance interval of 51 years would exceed the nondamaging flow. It is important to recognize that degree of protection is associated with a specific location and discharge-frequency relationship. It is tied to location in the sense that it measures the protection, at a particular damage center, provided by measures either at that location or at other locations in the basin. It depends upon the discharge-frequency relationship because it is from this relationship that the exceedance interval is determined; and the frequency relationship itself is developed for a specific location.

Often the procedure for developing the modified function is to select hydrologic events with peak flows over the range covered by the unregulated frequency curve. The system's response to each event is then simulated and the resulting modified peak flow determined. Assuming the same exceedance frequency as the unregulated flow the regulated flow is then plotted to produce a modified frequency curve. Centering an event where a particular flood control measure will be effective in reducing peak flow will produce a different modified curve than if the centering were in a part of the basin where the measure could not be effective. Therefore, care must be exercised when selecting the events to be simulated so the relationship is as unbiased as possible. This is more a problem for large basins where the geographic differences between centerings can be large, than for small basins where there is less latitude for centering. Once a modified discharge-frequency relationship is developed the degree of protection is determined by finding the exceedance

interval for the nondamaging flow. The degree of protection for unregulated or existing conditions can be determined in the same manner using the appropriate frequency relationship.

Risk is defined as, "the probability that one or more events will exceed a given flood magnitude within a specified period of years." How does this differ from exceedance frequency and degree of protection? Both exceedance frequency and degree of protection, in their normal usage reflect the probability of an event being exceeded during any one year. Risk on the other hand usually refers to a probability not in any one year, but in some other specified time period. For example, to say a location has a 190-year level of protection is also to say that there is a 1% (1/100 year) chance that a flood will exceed that given level of protection during the next year. Or, put another way, there is a 1% risk. However, if instead of any one year we want to know the risk or percent chance of exceedance during the next 30 or 50 years, these values are 25% and 40%, respectively (see the data on next page). The graph on page 24 shows in graphical form the percent risk of one or more flood events being exceeded for a range of annual exceedance frequencies and periods of time. Risk is important as a hydrologic effectiveness criterion because it reflects the higher probability associated with a period longer than next year. And this is important because it conveys a more realistic picture of probable future conditions.

Estimated Risk*
Exceedance Frequency = 1% Annually

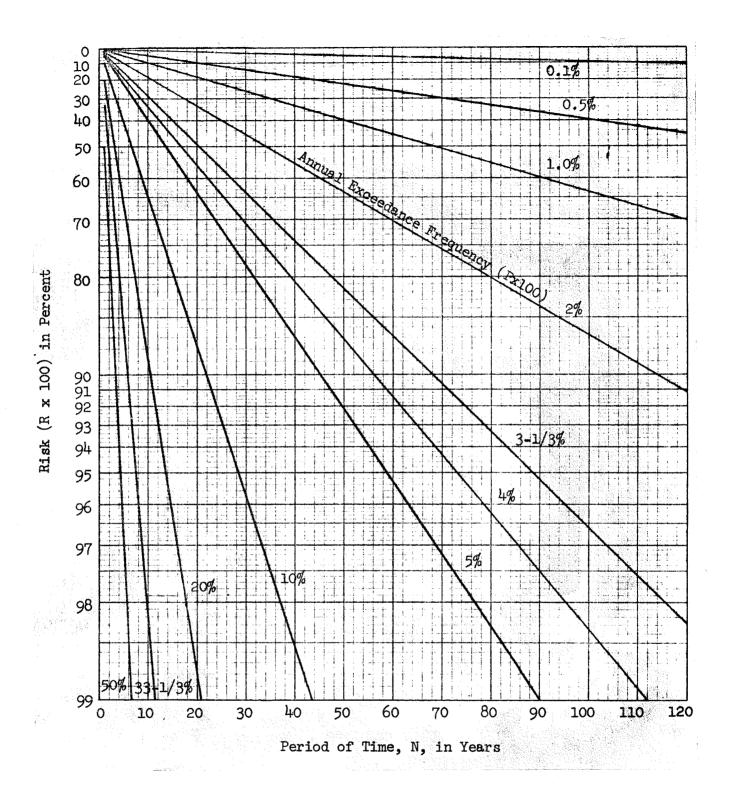
Period of Time In Years	Risk (in percent) One or More Events
30	26
50	40
70	50
100	. 63

^{*}From Appendix 10, "A Uniform Technique for Determining Flood Flow Frequencies (Draft)," U.S. Water Resources Council, 3 December 1974.

When assessing system performance using degree of protection or risk criterion the effectiveness of alternative measures or systems is determined by comparing these criterion at each location with each measure. While it is not likely that one degree of protection or one percent risk can be assigned to the system as a whole, it is still useful to assess effectiveness by looking at each location within a system. Used in this way degree of protection and risk provide a useful hydrologic criterion to complement the economic measures of performance.

Damage Reduction

Damage reduction is a measure of economic effectiveness, usually expressed as the actual dollar value of the difference in expected annual damages with and without proposed flood control measures or as a percentage of the total expected annual damages. Expected annual damages are computed as described previously and the reduction represents the flood control benefit of the measure or system being considered. As a measure of performance it tells how well a measure or group of measures is achieving



RISK OF ONE OR MORE FLOOD EVENTS EXCEEDING
A FLOOD OF GIVEN ANNUAL EXCEEDANCE FREQUENCY WITHIN A PERIOD OF YEARS

From Appendix 10, "A Uniform Technique for Determining Flood Flow Frequencies (Draft)," U.S. Water Resources Council, 3 December 1974.

its intended purpose, i.e., reducing damages caused by flooding. Because this reduction is expressed in average annual terms it is representative of the average damages likely to occur over a full range of hydrologic events.

Benefit-Cost Ratio

The most common measure of economic efficiency is the benefit-cost ratio; that is, dollar benefits per unit cost. As a measure of system performance it represents the capability of a system or measure to achieve its desired purpose (reduce flood damages) with a given amount of resources (capital, 0%M and replacement costs). It is computed by dividing the total reduction in damages by the total cost of those measures required to achieve that reduction. Unlike damage reduction alone the benefit-cost ratio accounts for cost. This is important because it indicates how much must be committed to obtain that level of economic performance.

Het Benefits

Another measure of economic performance is net benefits. Usually expressed as average annual dollar benefits minus average annual dollar costs. In flood control planning it is an economic objective of formulation to maximize the net benefits. Flood control measures are added as long as each measure's net benefits are positive, or alternately the incremental benefit-cost ratio is positive. This insures a benefit-cost ratio equal to or greater than one (the minimum acceptable level of efficiency). Net benefits complement the other two economic performance criteria, damage reduction and benefit-cost ratio; damage reduction being

a measure of the expected reduction in economic loss, benefit-cost ratio the measure of economic efficiency and net benefits the total dollar contribution of the plan.

TABLE

Summary of System Performance Criteria

<u>Criteria</u>	Units	Measures
Degree of Protection	exceedance interval, years	hydrologic effectiveness
Risk	percent chance	hydrologic effectiveness
Damage Reduction	average annual dollars	economic effectiveness
Benefit-Cost Ratio	dollar benefits per dollar cost	economic effectiveness
Net Benefits	average annual dollars	economic effectiveness

REFERENCES

- 1. The Hydrologic Engineering Center, U.S. Army, Corps of Engineers, "HEC-5C, Simulation of Flood Control and Conservation Systems," Users Manual, November 1974.
- 2. Eichert, Bill S., "HEC-5C, A Simulation Model for System Formulation and Evaluation" in Proceedings of a Seminar on Analytical Methods in Planning, The Hydrologic Engineering Center, U.S. Army, Corps of Engineers, March 1974.
- 3. Johnson, William K., "Approaches for Developing Alternatives in Planning," <u>Water Resources Bulletin</u>, American Water Resources Association, Vol. 10, No. 5, October 1974.
- 4. U.S. Army, Corps of Engineers, Engineering Circular 1105-2-12, "Evaluation of Economic Benefits for Flood Control and Related Water Resources Planning," 28 June 1974.
- 5. Hagen, Vernon K., "Formulating Flood Control Capability of Water Resource Projects," in Proceedings of a Seminar on Hydrologic Aspects of Project Planning, The Hydrologic Engineering Center, U.S. Army, Corps of Engineers, March 1974.
- 6. U.S. Army, Corps of Engineers, Engineering Pamphlet 1165-2-1, "Digest of Water Resources Policies," January 1975, page A-35.

PART II

FALL RIVER: AN EXAMPLE USING HEC-5C

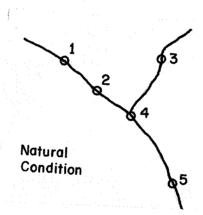
If it were desired simply to provide flood protection at a single location and assess the performance of alternative measures, computer simulation may not be necessary. But where many locations are involved and these locations are interrelated such that what happens at one location influences another, then computer simulation can make a significant contribution to both formulation and assessment. HEC-5C is a simulation model which simulates the operation of flood control systems and can accommodate all of the flood plain management measures discussed previously. It has the capability to compute net benefit information for use with the 'first' and 'last added' formulation strategies. Once formulated, a system's performance can be assessed using hydrologic and economic information output by the model.

To illustrate the use of the program, the Fall River System shown on the next page will be used. In its natural (unregulated) condition, flooding caused extensive flood damages in the vicinity of control point 4. To reduce flood damages, two reservoirs have been constructed in the basin at control points 1 and 3. Although they have been effective in reducing damages, flooding still occurs and an array of measures are being investigated to help reduce the remaining flood hazard. Each of these systems - natural (unregulated), existing, and those with proposed measures will be analyzed using HEC-5C. A brief discussion of the input data cards

required to model each condition and some of the output results are contained in the text. Appendix I contains selected output.

Natural (Unregulated) Condition

A major storm which occurred 5-10 June 1952 was selected from hydrologic records to be representative of major flood events. Local inflows to the river resulting from this storm were computed at five control points using unit hydrograph techniques. Table 1 summarizes the results in 6-hour time periods. Also, shown in Table 1 are channel capacities and routing criteria for the river system. Figures 1 and 2 show the stage-discharge and discharge-frequency relationships for control point 4, also developed from hydrologic studies.



Damage surveys in the vicinity of control point 4 were conducted in 1952 and have been updated periodically. A stage-damage relationship for control point 4 is shown in Figure 3. Expected annual damages are computed by combining the stage-damage and stage-discharge relationships into a discharge-damage curve (Figure 4), combining this with the discharge-frequency curve to obtain the damage-frequency relationship

(Figure 5) and then integrating under the curve. These data are presented in tabular form in Table 2.

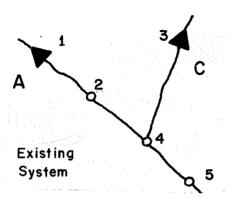
All necessary data to simulate the river system in its natural condition has been developed. These data are arranged according to the input format for HEC-5C. Input data and the simulation output are shown in the Appendix I, pages 2 through 15. Because of a requirement in the HEC-5 program that the control point furthest upstream be a reservoir, it is necessary to put in a dummy reservoir at control points 1 and 3. Thus, two sets of reservoir cards RL, RO, RS, and RQ are included to represent these reservoirs. Since they store no water, they have no effect on the system.

Only the simulation results for flood number 2, ratio 1.0, are shown in the output data. The other flood ratios .3, 1.5, 2.0, 3.0 and 4.0 were computed and printed out, but are not included to keep Appendix I brief.

Results of the simulation indicate that expected annual flood damages for the base (natural) condition are \$1,721,300 (Appendix I, page 12). Since there were no modifications, there is no reduction in damage and all damages result from uncontrolled runoff. The maximum (6-hour average) flow occurring at control point 4 is 194,036 cfs (Appendix I, page 9) for flood 2. The nondamaging channel capacity is 35,000 cfs. From the frequency plot for control point 4 the exceedance interval for the non-damaging flow is approximately 1 year.

Existing System (Reservoirs A and C)

The sketch below shows the Fall River system with flood control reservoirs located at control points 1 and 3. This is the system as it now exists. To simulate the system operation, information is needed about reservoir storage levels, outlet capacity, and operating criteria. A summary of this information is tabulated in Table 3. Input cards J1, J2, RL, RO, RS, RQ and ID are used to carry the data required to describe the two reservoirs. Appendix I, pages 16 through 28, shows both input and output data under this condition.



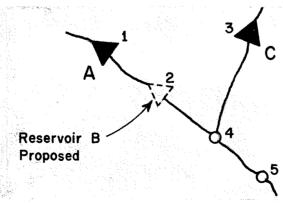
Adding two reservoirs to the natural system results in regulating the river flow below the reservoirs. Local inflow below the reservoirs, however, still remains uncontrolled. A 10% contingency allowance is made for forecasting streamflow two time periods in advance. These data are shown in fields 2 and 3 of the J2 card. The effect of regulation on the basic curves used to compute flood damages is to modify the discharge-frequency curve at all downstream control points. This modified curve is computed internally in the program using results from several simulations for a range of selected flood ratios. See Appendix I, page 27, for

a printer plot of these data. The nondamaging flow is still 35,000 cfs, and from the modified frequency plot the degree of protection is now approximately 2 years.

Simulation results show expected annual flood damages at control point 4 of \$696,820 with the two reservoirs (Appendix I, page 28). This is a reduction in damages from natural conditions of \$1,024,470. Uncontrolled local flow causes an expected \$525,750 in annual damages. For flood 2 the maximum flow occurring at control point 4 is 92,488 cfs (Appendix I, page 23). This is a substantial reduction (101,548 cfs) over unregulated conditions.

Reservoir B at C.P. 2

A reservoir is proposed for control point 2, shown below, as a means to further reduce flood damages at control point 4. The storage, outlet capacity, and operating criteria of Reservoir B were obtained from preliminary design studies and are tabulated in Table 4. The major effects of Reservoir B are to control local runoff between control points 1 and 2, and to store water above the capacity of Reservoir A. This modifies the discharge-frequency relationship at control point 4, and further reduces flood damages.



To simulate the system with Reservoir B added, it is necessary to input at control point 2 the reservoir information shown in Table 4. This is done by using the RL, RO, RS, and RQ cards. The ID card is modified to indicate that a reservoir exists at control point 2. Since any reduction in potential damages brought about by the reservoir must be computed as a reduction from damages anticipated under existing conditions, the damages remaining with the existing system - \$696,820 - are input using the DB card. Appendix I shows the specific input changes.

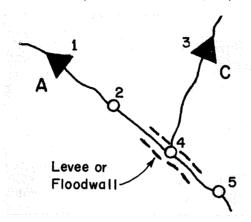
Tabulated on Table 5 are cost data for Reservoir B and other flood control measures. These data are input using the R\$ card for the capital cost, and the CP card for the percentage of the capital cost estimated for operations and maintenance. The capital recovery factor is also input using the CP card.

Results of the simulation show expected annual flood damages with Reservoir B in place to be \$214,550 (Appendix I, page 42). This is an annual reduction of \$482,270. Flood condition number 2 results in a maximum average 6-hour flow of 34,000 cfs at control point (Appendix I, page 36). The degree of protection with Reservoir B is between 10 and 15 years as determined from the modified frequency relationship at the nondamaging flow of 35,000 cfs.

Levee or Floodwall

Another alternative measure is to provide local protection in the form of levees or floodwalls along the main river channel in the vicinity

of control point 4. The primary hydrologic effects of levees or floodwalls is to increase non-damaging channel capacity by raising the channel sides, and to alter the routing criteria in the vicinity of the modification. This results in a change to the stage-discharge, stage-damage, and discharge-damage relationships at the control point.



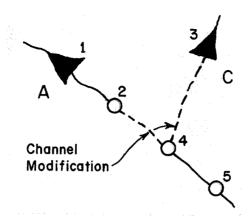
In the simulation model, increased channel capacity is taken into account by changing the maximum value specified on the CP card. The change to the stage-damage relationship may be handled in either of two ways. The first is to specify a <u>design</u> discharge on the C\$ card corresponding to the maximum nondamaging stage (Figure 6 and 7). No damages would be computed below this value. The second approach is to input on the DC cards, a modified discharge-damage relationship showing zero damages below the nondamaging discharge (Figure 8). Taking this latter approach, two sets of discharge-damage functions - one base condition, one modified condition - are prepared as input. This is shown in Appendix I, page 44. In this example, the routing criteria and stage-discharge relationship were not modified to account for the change in river cross-section because it was

assumed the levee or floodwall would not extend very far either upstream or downstream of control point 4; hence, the hydrologic effect would be small. If it were desired to change these functions it would be necessary to develop storage-outflow relationships for the reach, or based upon experience with similar levee or floodwall measures, make an estimate of what this new criteria might be. Whether or not this would be worthwhile depends upon the extent of the change and the level of detail desired in the study.

The simulation results indicate expected annual damages were reduced \$441,000 (Appendix I, page 56) and that there will remain \$255,820 in damages. The maximum 6-hour flow for flood 2 at control point 4 was 110,411 cfs (Appendix I, page 51). The degree of protection would be 30-40 years and the nondamaging channel capacity 287,000 cfs.

Channel Modification

Modification of the existing channel between control points 2, 3 and 4 offers another way to reduce flood damages. This measure includes cross-section enlargement, straightening, and clearing and snagging. The objective is to increase the channel carrying capacity to pass the same flow at a lower stage, or alternately, to pass a greater flow at the same stage. The hydrologic effects of channel modifications are similar to those caused by levees and floodwalls - increased nondamaging channel capacity, modified stage-discharge relationship, and modified routing criteria.



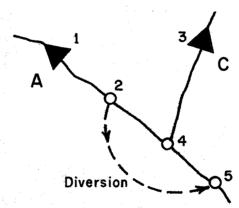
Increased channel capacity is input into the simulation model using the CP card. The change in the stage-discharge (Figure 9) relationship caused by an enlarged channel cross-section must be computed external to the model then combined with the stage-damage relationship (Figure 3) to produce modified discharge-damage data (Figure 10). These data for the modified relationship are then input using a second set of DC cards for corresponding values on the DQ cards. It was estimated that the channel modification would change the Muskingum X from X = 0.3 to X = 0.1 and K from 6 hour to 5 hour for reaches 2 to 4 and 3 to 4. (A more accurate estimate of routing effects could have been made by computing storage—outflow curves for natural and modified conditions using backwater techniques, and then using the Modified-Puls channel routing method.) The nondamaging channel capacity at control point 4 would be 65,000 cfs. These changes are reflected on the RT and CP cards.

Results shown in Appendix I, page 70, indicate that expected annual damages were reduced \$271,640 due to channel modification. Damages remaining amount to \$425,180 on an average annual basis. The maximum flow at

control point 4 for flood 2 was computed as 91,201 cfs (Appendix I, page 65). Degree of protection is approximately 5 years for a nondamaging flow of 65,000 cfs.

Diversion

Frequently, where the topography is flat and relatively large areas are available to store water temporarily, flow is diverted from the main river around a potential damage center, to re-enter at some point down-stream. This measure is illustrated in the sketch below. Flow is diverted at control point 2, routed to control point 5 where it re-enters the main channel. The obvious hydrologic effect is to reduce the peak discharge at location 4 which results in a modified discharge-frequency curve at control point 4 and a corresponding reduction in damages. The amount of this reduction depends upon the amount of water diverted.



To account for this measure it is necessary to input into the model the locations where flow is being diverted and returned, the rate of diversion and return flow, and the routing criteria by which the diversion

flow is to be routed. In this example, the magnitude of the diversion varied as a function of the streamflow as shown below:

Control Point 2

Streamflow	0	30,000	50,000	70,000	90,000	110,000
Diversion		0	22,000	37,500	45,000	51,000
Streamflow Diversion		130,000 55,000		150,000 58,500		,000 ,500

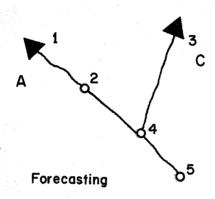
These data were input using the QS and DQ cards at control point 2 (see Appendix I, page 72). It was also determined that 90% of the flow would return to the main channel at control point 5, and that the diversion flow would be routed between control point 2 and control point 5 using a Muskingum X = .15, K = 24 hour and four subreaches. Both of these criteria are input using the DR card at control point 2. The modified discharge-frequency relationship at control point 4 is computed internally by the model using the flood ratios selected earlier (Appendix I, page 83). The degree of protection from this modified curve is approximately 3 years for a nondamaging flow of 35,000 cfs.

Output from the simulation indicates expected annual flood damages were reduced \$278,870, and \$417,950 in expected damages still remain (Appendix I, page 84). The maximum flow at control point 4 is 53,779 cfs during flood number 2 (Appendix I, page 79).

Flood Forecasting

Flood forecasting is intended to provide advance information about rainfall and runoff conditions to assist in more efficient operation of

a flood control system. Hopefully, this advance information will help to minimize flood damages. The usual means of forecasting is with a network of monitoring stations feeding rainfall-runoff data into a central operations center. These raw data are used in analyses to forecast future system conditions. The principal effect of such a system is hydrologic - better data yields better system operation which in turn reduces flooding at damage centers.

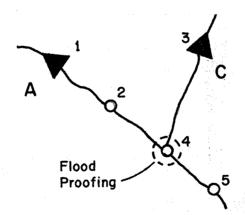


In the Fall River Basin operation of the existing system (Reservoirs A and C) assumes that flood discharges are known two 6-hour periods in advance with a 10% contingency allowance for local flows. To illustrate the effect of a flood forecast system it is assumed that the discharges are known six periods or 36 hours in advance with a 15% contingency factor. This information is input to REC-5C by simply changing the contingency factor in field 2 and the forecasting period in field 3 of the J2 card (Appendix I, page 86). Results of the system simulation indicate expected annual damages are reduced \$22,850. Damages remaining are \$673,970, Appendix I, page 98, and the magnitude of flood peak is modified for each period (Appendix I, pages 90-91). The degree of protection

exceeds the protection provided by the existing system, although this does not have to be so, but depends upon the magnitude of the change in flow brought about by the forecasting.

Flood Proofing

Flood proofing has the effect of reducing damages below the upper limits of the flood proofing materials. Thus, flood flows below this elevation can be expected to cause limited or no damage; above this elevation expected damages will remain essentially unchanged from conditions without flood proofing. Since this measure is structure specific, the magnitude of the damage reduction depends upon the degree of flood proofing provided specific structures, and the aggregation of all structures. This change results in a modified stage-damage relationship (Figure 11) which produces a modified discharge-damage function (Figure 12) and damage-frequency curve. There is no hydrologic effect of flood proofing unless alterations are made to the flood plain which affect the cross-section of flood flow.



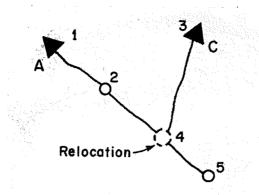
To account for flood proofing in the model it is only necessary to input the modified discharge-damage data (Figure 12). This can be done

by using another set of DC cards. The first set is input to compute expected annual damages under natural conditions. Input changes are shown in Appendix I, page 100.

Output from the simulation shows an expected annual damage reduction of \$233,140 with \$463,680 remaining (Appendix I, page 112). The maximum flow at control point 4 with flood number 2 is 92,488 cfs (Appendix I, page 101). The degree of protection with flood proofing is the same as with the existing system, approximately 2 years, since the measure does not affect the nondamaging flow at control point 4.

Relocation

A direct way to reduce flood damages at control point 4 is to relocate damageable structures out of the flood plain. This relocation results in modifying the stage-damage relationship as shown in Figure 13. This curve represents the situation where structures near the river are relocated out of the flood plain, but structures further away remain, thus the damages are reduced by the value of only those structures removed. When the modified curve is combined with the stage-discharge curve (Figure 1) a modified discharge-damage relationship results (Figure 14). The hydrologic effect of relocation is generally small, but could be significant if major flow obstructions were removed, in which case the channel capacity and routing criteria should be modified.

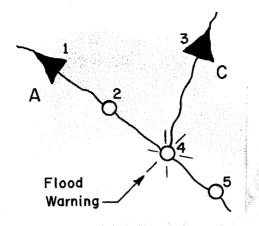


The change in stage-damage data is input into the model by modifying the discharge-damage function. This is accomplished by using a second set of DC cards to reduce damages at lower stages. Appendix I, page 100, shows the cards used. Note that the nondamaging flow is 180,000 cfs.

Simulation results indicate expected annual damages are reduced by \$416,750, with \$280,070 remaining (Appendix I, page 126). Since there is no hydrologic effect the magnitude of the flow at control point 4 remains unchanged from the existing system - 92,488 cfs. The degree of protection is approximately 20 years.

Flood Warning

Flood warning allows action to be taken to protect or remove damageable property. While flood forecasting is associated with gaining advance information for better system operation, flood warning is associated with advance information for protecting property. The principle effect is economic in that the stage-damage function is altered by lowering potential damages when a warning is effective.



At control point 4 in the Fall River basin it is assumed that a warning system can be implemented and property protected or removed above flood stage. The discharge-damage relationship is modified by assuming a 5% reduction in damages at every flood stage. The new damage data is input to HEC-5C using a second set of DC cards.

The simulation output shows a reduction in damages of \$35,190. There is no reduction in flow at control point 4. The degree of protection is the same as for the existing system.

System Formulation and Assessment

Because of the simplicity of the Fall River system, it is difficult to illustrate all the principles of system formulation discussed in part I. Table 6 summarizes damage, cost and benefit information at control point 4 for each measure. The net benefits represent the net benefits in the first added position. Using the first added strategy, relocation would be selected as the measure contributing most (maximum net benefits) to national economic development and thus, using economic criterion alone, would be added to the existing system. To move to the second stage using this strategy it would be necessary to modify the stage-damage and discharge-damage functions at control point 4 to reflect the annual \$416,750 reduction in damage brought about by the relocation. The new system which includes relocation would then be simulated, damages remaining computed, and each measure added one at a time. This was not done in this example because it was obvious that damage reduction from relocation was sufficiently

large that none of the remaining measures in the 'first added' position could produce positive net benefits. Thus, it was only necessary to complete the first stage computations to make a decision.

The 'last added' strategy is difficult to apply to the Fall River example because all measures except the reservoir at control point 2 and flood forecasting occur at control point 4. This requires that a combined stage-damage and stage-discharge relationship be developed with all measures and with each measure deleted. This is no small taks.

The economic performance of all measures is also summarized in Table

6. The most effective measure is a reservoir at control point 2. It is
most effective because it does the best job of reducing flood damages \$482,270. However, it is highly inefficient from the economic standpoint.

A very large amount of capital is required to construct the reservoir and
as a result the net benefits are negative. Flood warning is the most
efficient measure, yielding the greatest dollar benefit per dollar invested 3.23. Using economic criterion alone the measure which would be added to
the existing system would be relocation, not because it is most effective
(damage reduction) or most efficient (B/C), but because it adds the most
to the national economic development account - \$131,950. Each assessment
gives a somewhat different perspective of performance, and together help
to describe a measure's total performance in economic terms.

Table 7 presents a summary of the hydrologic performance of each measure in terms of its expected degree of protection. A range of

protection is given because none of the flood ratios were controlled to just the nondamaging flow. As shown a levee or floodwall yields the greatest protection for any single measure.

TABLE 1
HYDROLOGIC INFORMATION
Natural Condition

Control Point Inflows*- June 5-10, 1952 STORM

Date	Time	Inflow to C.P.l (cfs)	Inflow C.P.1 to C.P.2 (cfs)	Inflow to C.P.3 (cfs)	Inflow C.P.2,3 to C.P.4 (cfs)	Inflow C.P.4 to C.P.5 (cfs)
5 Jun	2400	1,000	2,000	3,000	2,000	1,000
6 Jun	0600	2,000	3,000	6,000	4,000	2,000
	1200	3,000	4,000	27,000	19,000	9,000
	1800	18,000	6,000	60,000	13,000	6,000
	2400	37,000	20,000	105,000	10,000	5,000
7 Jun	0600	42,000	57, 000	78,000	7,000	3,000
	1200	50,000	100,000	60,000	4,000	2,000
	1800	27,000	90,000	45,000	1,000	500
	2400	20,000	70,000	33,000	1,000	500
8 Jun	0600	13,000	50,000	24,000	4,000	2,000
	1200	5,000	37,000	18,000	10,000	5,000
	1800	4,000	24,000	12,000	25,000	12,000
	2400	3,000	24,000	12,000	13,000	6,000
9 Jun	0600	2,000	15,000	9,000	7,000	4,000
5 0 4	1200	1,000	9,000	6,000	4,000	2,000
	1800	1,000	3,000	3,000	2,000	1,000
	2400	1,000	2,000	2,000	1,000	500
10 Jun	0600	1,000	1,500	1,000	500	200
, o oun	0000	.,000	. , 000	. ,		

^{*}Average inflow for the period.

Control Point Hydraulics

			C.P.1	C.P.2	C.P.3	C.P.4	C.P.5
Channel	Capacity	(cfs)	6,000	21,000	12,000	35,000	37,000

Routing Criteria All Reaches

Muskingum Routing $\Delta t = 6$ hours X = .3

TABLE 2

ECONOMIC INFORMATION
Control Point 4, Unregulated Conditions

Exceedence Frequency	Stage (ft)	Discharge (cfs)	Damages
.999	3.6	28,800	0
.900	4.0	35,000	0
.800	4.3	42,000	\$ 180,000
.700	4.5	50,500	380,000
.600	5.5	60,500	500,090
.500	5.8	73,000	630,000
.400	6.4	90,000	900,000
.300	7.2	114,000	1,250,000
,250	7.7	130,000	1,500,000
.200	8.2	150,000	1,930,000
.150	8.9	180,000	2,660,000
.100	10.0	230,000	5,000,000
.050	11.8	323,000	9,900,000
.020	14.5	490,000	12,220,000
.010	16.6	640,000	13,350,000
.005	18.9	840,000	14,150,000
.002	20.2	1,000,000	14,600,000

NOTE: See Figures 1 through 5 for a graphic display of these data.

TABLE 3

RESERVOIR INFORMATION - RESERVOIRS A AND C Existing System

Reservoir Storage		Storage	(ac-ft)
	<u>Level</u>	<u>A</u>	<u>C</u>
Top of Surcharge	4	200,000	1,000,000
Top of Flood Control	3	150,832	755,408
Top of Conservation	2	50,000	100,000
Top of Inactive Storage	1	Ó	Ó

Reservoir Outlet Capacity

Reservoir A

Storage (ac-ft)	Outlet Capacity (cfs)	Storage (ac-ft)	Outlet Capacity (cfs)	
50,000 70,000 100,000 150,832 200,000	6,000 7,000 8,000 100,000 200,000	100,000 200,000 400,000 700,000 800,000	12,000 18,000 30,000 80,000 150,000 500,000	

Reservoir C

Operating Criteria

- Two 6-hour periods of foresight on all inflows and local flows will be used in the system operation for all reservoirs.
- Below the top of flood control pool, reservoir releases will be made so as not to exceed the channel capacity at any downstream control point for which the reservoir operates. As soon as it can be determined (using assumed forecasting capability) that the reservoir will exceed the top of flood control pool, releases will be made equal to the channel capacity at the dam site. Above the top of flood control, releases will be made equal to inflow up to the maximum outlet capacity.
- The maximum rate of change of reservoir release is equal to the channel capacity at the dam site.
- There are no minimum flow requirements.
- Each reservoir will be operated for CP 4 only.
- A 10% contingency allowance is made for local flows for the 12-hour forecast period.

RESERVOIR INFORMATION - RESERVOIR B Proposed Reservoir

Reservoir Storage

CONTRACTOR OF THE PROPERTY OF		Storage (ac-ft)
	<u>Level</u>	THE THE CONTRACT OF THE PARTY O
Top of Surcharge	4	1,000,000
Top of Flood Control	3	654,576
Top of Conservation	2	100,000
Top of Inactive Storage	1	Ŏ

Reservoir Outlet Capacity

Reservoir	В
	Outlet
Storage	Capacity
<u>(ac-ft)</u>	<u>(cfs)</u>
100.000	000 50
100,000	21,000
200,000	30,000
400,000	40,000
600,000	100,000
800,000	300,000
1.000.000	500,000

Operating Criteria

- Two 6-hour periods of foresight on all inflows and local flows will be used in the system operation for all reservoirs.
- Below the top of flood control pool, reservoir releases will be made so as not to exceed the channel capacity at any downstream control point for which the reservoir operates. As soon as it can be determined (using assumed forecasting capability) that the reservoir will exceed the top of flood control pool, releases will be made equal to the channel capacity at the dam site. Above the top of flood control, releases will be made equal to inflow up to the maximum outlet capacity.
- The maximum rate of change of reservoir release is equal to the channel capacity at the dam site.
- There are no minimum flow requirements.
- Each reservoir will be operated for CP 4 only.
- A 10% contingency allowance is made for local flows for the 12-hour forecast period.

TABLE 5
COST INFORMATION

<u>Measure</u>	<u>Capital Cost</u>	Percentage O&M Cost of Capital Cost	Annual Average O&M Cost	Total Average Annual Cost*
Reservoir at CP 2	59,150,000	1.2	709,800	4,199,650
Levee or Floodwall	5,510,000	1.0	55,100	380,190
Channel Modification	3,420,000	2.0	68,400	270,180
Diversion	10,520,000	0.8	84,160	704,840
Flood Forecasting	120,000	1.6	1,920	9,000
Flood Proofing	3,480,000	0.7	24,360	229,680
Relocation	4,450,000	0.5	22,250	284,800
Flood Warning	100,000	5.0	5,000	10,900

*Discounted at 5-7/8%, 100 yr., capital recovery factor $(\frac{A}{p})$ = .059

TABLE 6
SUMMARY OF SYSTEM ECONOMIC PERFORMANCE

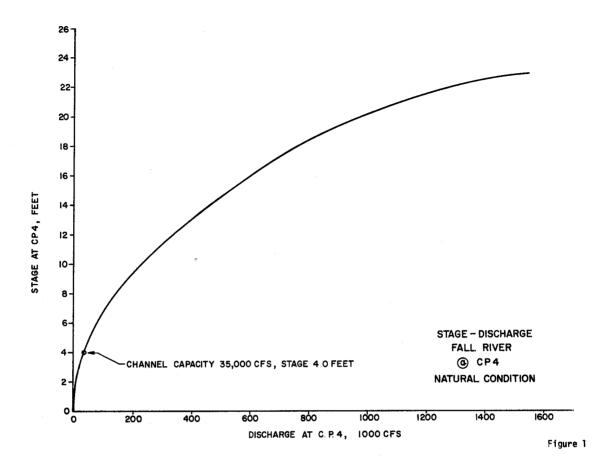
<u>Measure</u>	Annual Damage with Proposed Measure	Expected Annual Damage Reduction	Annual Cost*	Annual Net Benefit*	<u>B/C</u>
Existing System Reservoirs A and C	\$696,820	-	***	640	-
Reservoir at CP 2	214,550	482,270	4,199,650	-3,717,380	0.11
Levee or Floodwall	255,820	441,000	380,190	60,810	1.16
Channel Modification	425,180	271,640	270,180	1,460	1.01
Diversion	417,950	278,870	704,840	-425,970	0.40
Flood Forecasting	673,970	22,850	9,000	13,850	2.54
Flood Proofing	463,680	233,140	229,680	3,460	1.02
Relocation	280,070	416,750	284,800	131,950	1.46
Flood Warning	661,630	35,190	10,900	24,290	3.23

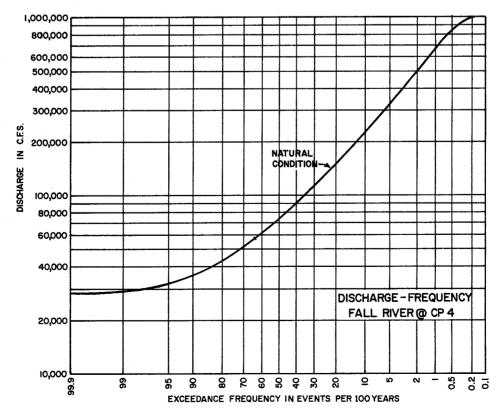
^{*}Discounted at 5-7/8%, 100 yr., capital recovery factor $(\frac{A}{p})$ = .059

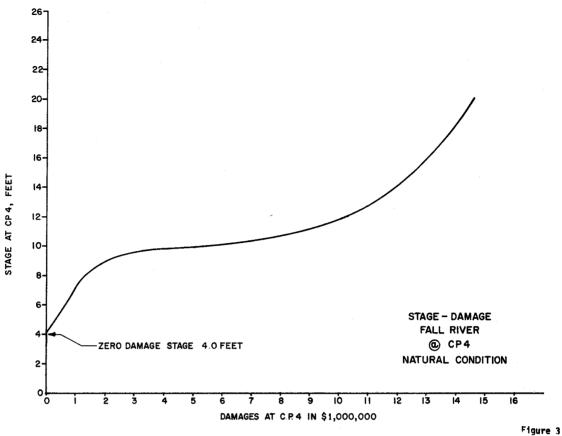
TABLE 7
SUMMARY OF SYSTEM HYDROLOGIC PERFORMANCE

<u> Measure</u>	Nondamaging Flow at CP 4 (cfs)	Approximate Degree of Protection* (exceedance interval, years)	Risk of Nondamaging Frequency Flood Being Exceeded in Next 10 Years (percent chance)
Natural (Unregulated)	35,000	1	-
Existing System Reservoirs A and C	35,000	2	> 99%
Reservoir at CP 2	35,000	12	∼ 56%
Levee or Floodwall	287,000	35	∼ 26%
Channel Modifications	65,000	5	~ 89%
Diversion	35,000	3	> 98%
Flood Forecasting	35,000	3	> 98%
Flood Proofing	35,000	2	> 99%
Relocation	180,000	20	∼ 40%
Flood Warning	35,000	2	> 99%

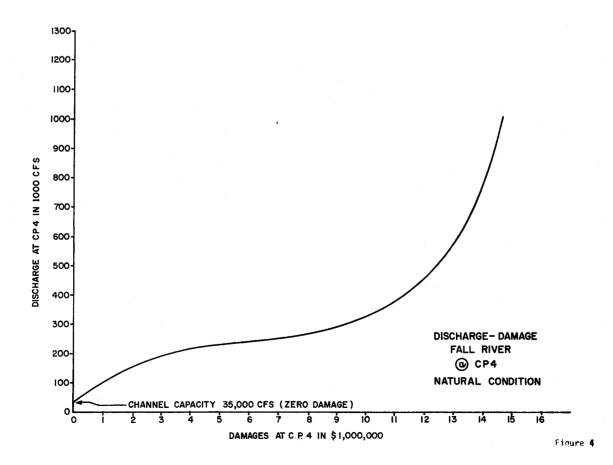
^{*}Obtained from interpolation between events with known frequencies (flood ratios) using the modified frequency curve computed and plotted for each measure.











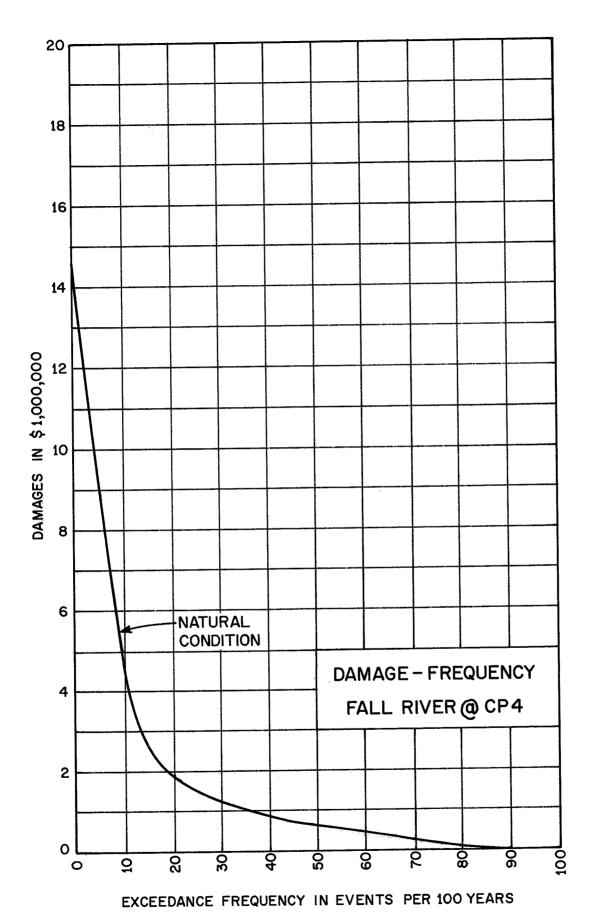
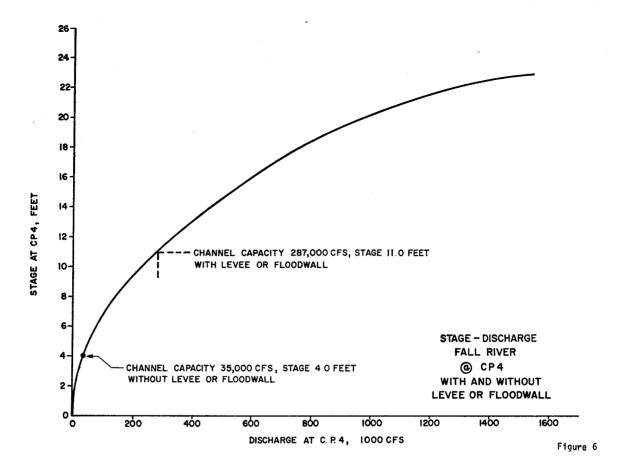
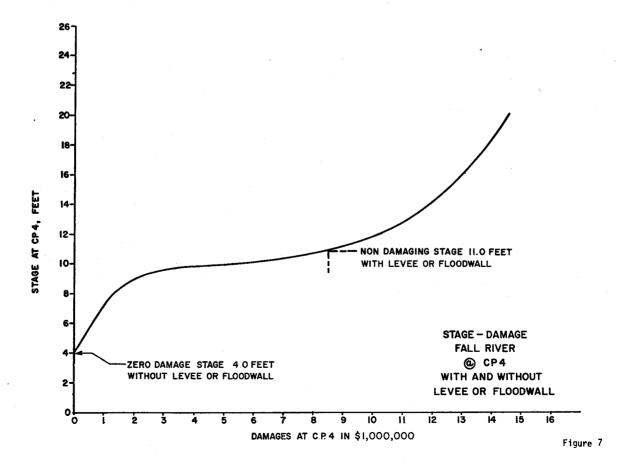
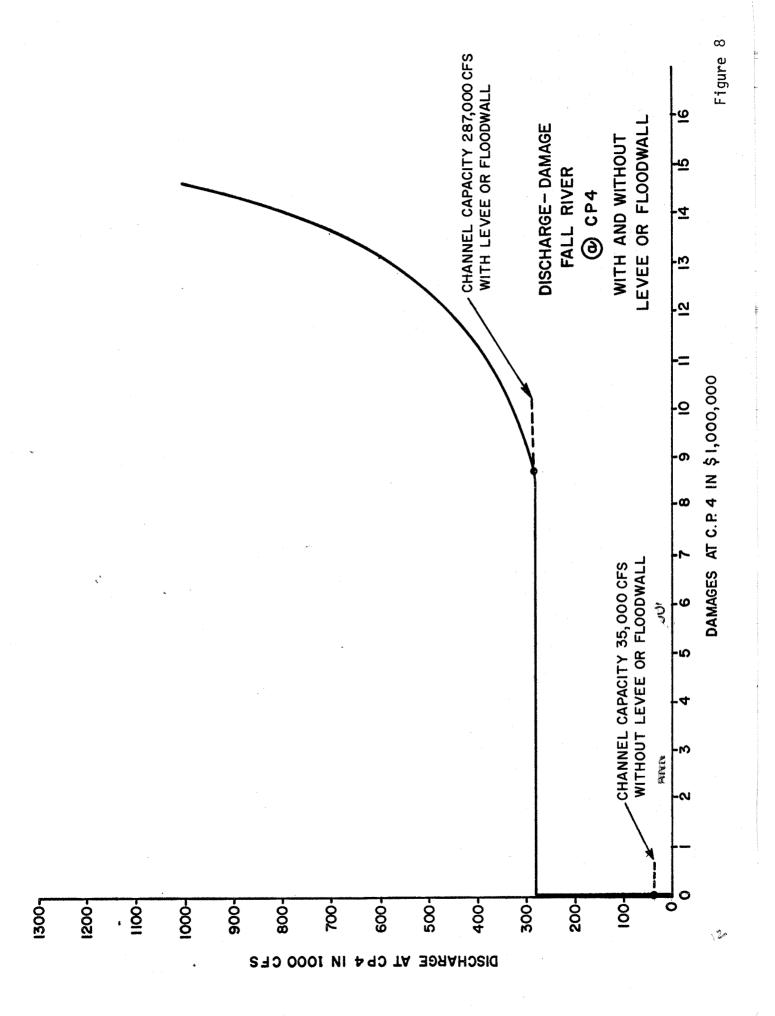
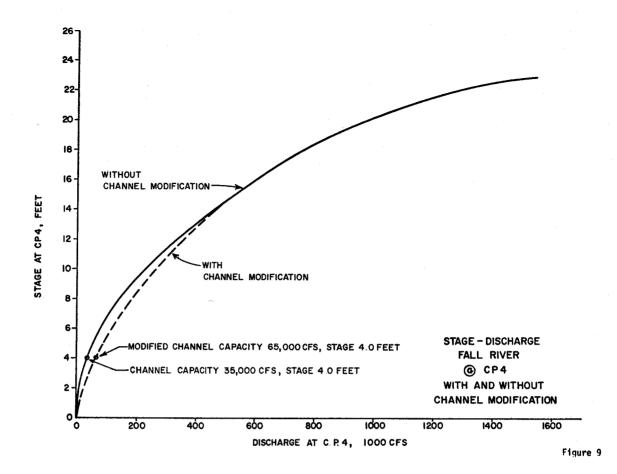


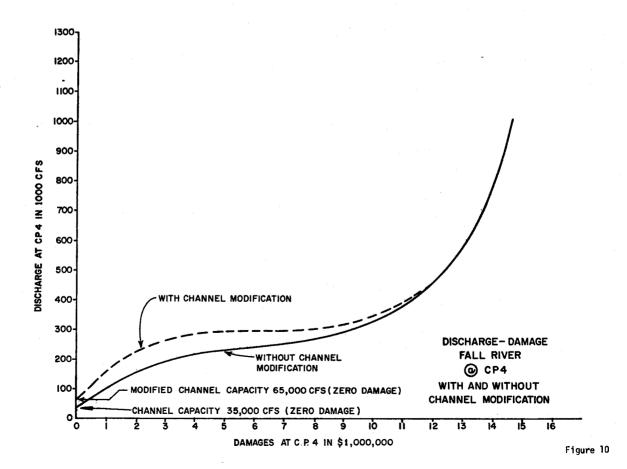
Figure 5

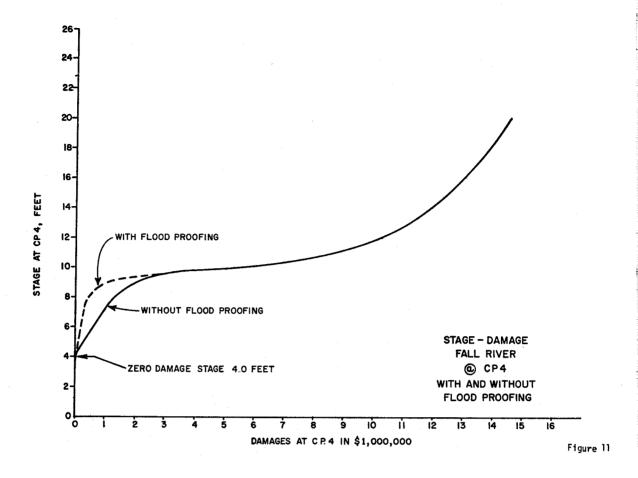


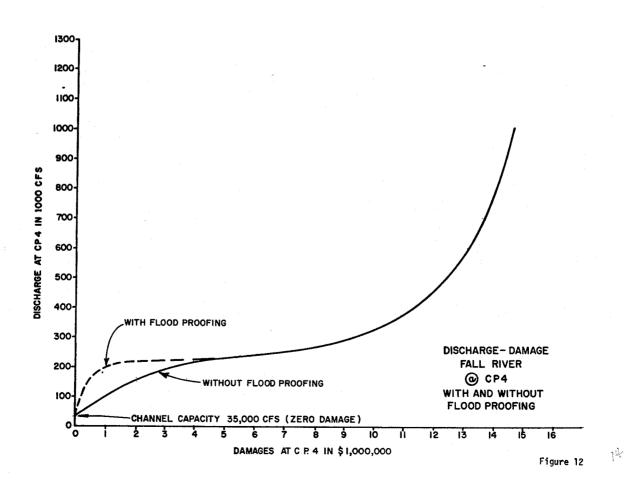


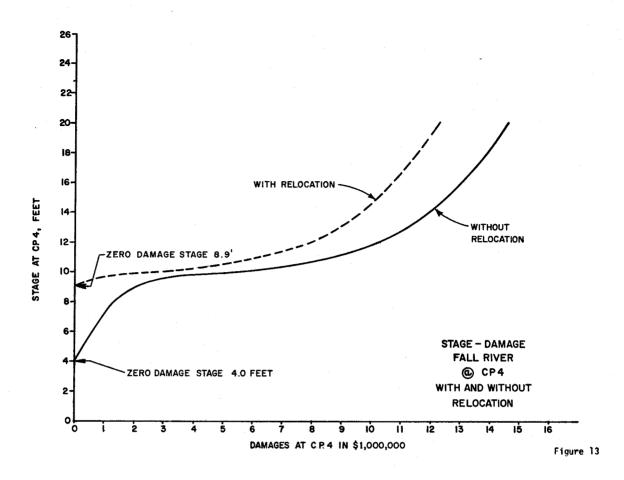


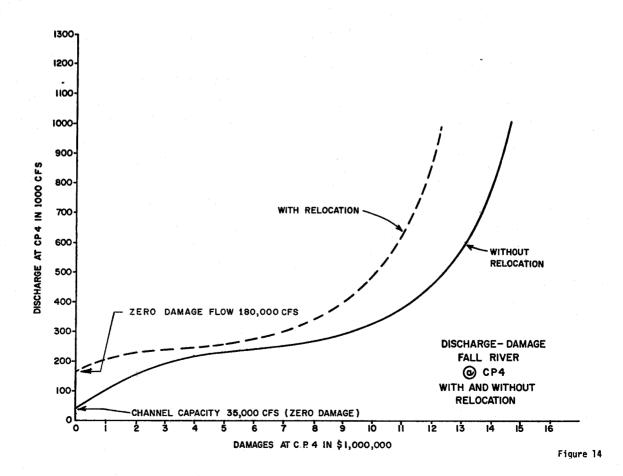


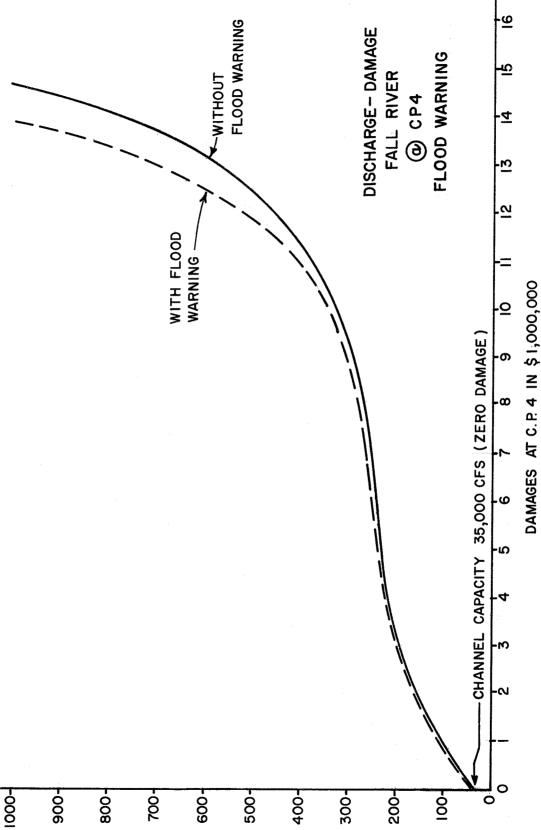












DISCHARGE AT CP4 IN 1000 CFS

13007

1200-

PART III

APPENDIX I

FALL RIVER BASIN

TRAINING DOCUMENT NO. 7

HEC-5C SELECTED OUTPUT

Contents

	Page
Foreword	1
Natural (Unregulated) Condition	2
Existing System (Rëservoirs A and C)	16
Reservoirs B at CP 2	29
Levee or Floodwall	44
Channel Modifications	58
Diversion	72
Flood Forecasting	86
Flood Proofing	100
Relocation	114
Flood Warning	128

FOREWORD

The purpose of this appendix is to supplement the discussion on the analysis of structural and nonstructural measures by providing selected output from computer program HEC-5C. Detailed output from the program would be too voluminous to reproduce here for the many flood control measures being discussed, so only selected portions are included. The selected portions include, (1) input data used for the simulation, (2) hydrologic data at each control point for flood number 2, (3) a summary of hydrologic data for each flood ratio, (4) expected annual flood damage data at control point 4, (5) a discharge-frequency curve plot for the input and modified conditions, and (6) summary of economic costs and performance.

Natural Backlion

(c

		• •			01	0	90			9	0	00	2			000	00	000	00	00	90	00		99	00	00		00	0	0	The second secon		231000
	1	> 0 				0	0.00		00	•		0.00	>	•	5	00		0.0	•	0.5		• 0 •	•	1300001	0	1500.	•	0.0	0.8	•0.		3000.0	N X
			0	•	0.0	0	00.0	10.00	000	•	0.0	00.00	•	0	0	00.00		00.04	0		000		-	00.0004.2	0		•	00.0	20	0.0		2000000	
		000	0) •	0,0		00.01		00.00	•	0.0	00.0	•	_	0		0.0	00.00	0	0.0	00	္မ	07.	0.0000	000	0.000	000	00.01	•	0.0		27000.0	
			0	2		0	00.00		00.00		0	00.00	•	ွ	0	000	0	00.00	0		000	0	05.	1000	0	630	•	00.00	• •	0		50000.0	,
And the second s	9	000	0	-	0.0	0.0	0000	•	00.00	0	00.0*	0.0	00.00	0.0	0	00.0		00.00	0	ô	00.00	0	09.	000	00.00	500	3350.	0	0	0		42000.0	•
CONDITION ***	COMPUTE	00°00°	0	0	0	0.0	00.00	2	00.0	0	7 •	00.0=	00.9		•0•	00.0		00.00	0	0.	00.0	• •	-	NO 00		380,00	0.08	00.00	00	-0		8000.0 37000.0	****
CUNREGULATEDS CO	0	000	100	~		0.0	00.00	•	00.0.	05.	60.0=		9.5	0	0.0	00.01		3 3 1 1 1 1 1 1 1 1 1	02,	00.00		00.0*	.	. 6		180,0	0	00.0=	•		0.	3000.0 18	2
NATURAL CUNF	2.0 3.0	2,00	1 • 00	00°	00.0	00.00	100000.00	0000000	00.0*	02.	00-0-		S.	00.0=	00.0.	200000.00		22	.20	00.0.	(e	00.00	06	010	230000000000000000000000000000000000000	0.0	2000,000	00.0.	00.0	0000	S NCPTRE	2000.0	4000
***	Z :		- 30	1.00	100000.00	4.00	50000,00	0000000	00.0009	2,00	21000.00		4°00	100000.00	00.4	200000,00	000000000000000000000000000000000000000	16000000	4.00	35000.00		00.0	1,00	51.0000	000000	00.0	5660,00	37000.00	8 8 8	00		1000.0	2000
PIVER BAS	FLOOD SATIOS . 3	00 0	00.0	2,10	90	90		5 33	8071	00"1	\$ 60	21	2002	00.5	000	0 C		2000	3,00	00.5	7		17,00	02.	\$0000 TE	00*1	1930,00	2,00	S	00.00	Z 2	3 6 JUNE	
1	TZ TRAI	١.	177	35	ā	101 101	80.00	3	60		Ω	5		_i	80	10 C	3 5	% 10 CP	-	a U	200	40	10	1 d		•	90	Δ.	3 0	- G	2	Z	

					- Sign	Ĉ.	(elem		- j.					سلونة وو فو									0		7
201000		V 200		m i servici de universa de la merca de				en an en		***************************************					The second secon				AND THE PROPERTY OF THE PROPER				and the section of th	Chae 3	T. 1. 0 10 a. L.
8 X D 0 0 0 0 0 0 0 0 0 0 0 0 0 0 0 0 0 0	0.0000	2000° 0		The second secon						And the second s		The second secon	Coder (Carlos Carlos Ca		and the second s	A C. March of Co. Sections Communication Confidence on the Communication	No. of the contract of the con		description of the control of the co			The state of the s	The second secon	The state of the s	11.
	1000.0	800.0								To compare the same of the sam						And the state of t		And the second s	and the second of the second o			or account of the second secon	and the second s	And the second s	
0.0001	1000.0	%00 000 000 000	0.0				The second secon			And the second s			demande of the second of the s					manuscript our representation of the second state of the second st					and the second s		
2000	1000.0	2000°0	0.0							manus yan dan sa i i wak fa dada kawala kimpana dada da manasa da manasa da manasa da manasa da manasa da mana			a very management of the property of the prope			And the second s		The second secon							
	7000.0	1000.0	0.0-	and the second s			A CONTRACTOR OF THE PARTY OF TH			And the second s			And the second s		The second secon	and the state of t									
	10000.0	2000.0	0*0.							van mid verme eksperies van de mente ver eksperies van de ver e								mention of the control of the contro							
	13000.0	4000.0	0.0.				Anna de la companya del companya de la companya del companya de la			en e			Accession from Implementation or the little before the formation of the first of th		The state of the s	The state of the s					manufacture and the second sec	The state of the s			
	19000.0	90000	0.0	manuschine de contrata de la contrata del contrata del contrata de la contrata del contrata de la contrata del contrata de la contrata del contrata de la contrata del contrata de la contrata del contrata del contrata del contrata de la contrata del contrata del contrata del contrata del contrata del contrata del contrat			Openine american constant relative constant american a function			Consideration of the Consideration of the					Management Comments and Comments	Samuel and the same and the sam						made community of the control of the			The same of the sa
	25000.0	2000,0	0.0.				and a second sec			Total and the second of the se												A Language of the control water of the control wate			
	10000,0	1000.0	0.0.														A Control of the Cont					The second secon			•
	4 6 JUNE	S 6 JUNE	0.				nya akai sentaka erena ya maga maga maga maga maga maga maga			tendage in the case of the cas								To give the contract of the co		Annie de la companie de l'accessification de l'accessification de la companie de					
	3	Z	3	The second secon			A control of the second second second			Continue management of the desiration of the des	•							Life) for gramman of any cool as many many management							of adoption of the contract of

\$650.00 \$450.00 .03 2.00 0.00 8400.00 8460.00 .03 2.00	SERVOLK & CONTRACTOR OF THE PROPERTY OF THE PR	REGULATE & SPACE & BY US FLOOD BY	12474,98 8525,02 0.00 0.00 23035,43 11964,57 0.00 0.00	12916.03		FLOOD NUMBER 2 *****	NELCON# 6 PULTIED BY 1.00	SERVED BY BALLING THE	SERVING .	18000 37000 42000 50000 27000 20000 13000 2000 1000 1000 1000 1000	AVGe 12833.333	18000 \$7000 42000 50000 27000 20000 13000	AVG# 12835,333	18000 \$7000 42000 50000 27000 20000 13000 2000 1000 1000 1000 1000	AVC= .12833.133	15000 37000 42000 50000 27000 20000 13000
3850.00 3850.00 8400.00 8400.00	AVERAGES FOR NON RESERVOIRS	CUM LOCA NATURAL	12474,98 12474,98 23035,43 23035,43		INTERVAL IN HOURSH	· · · · · · · · · · · · · · · · · · ·	AFLADE TFLADE FLOXO		כחש ומכעו פ	1000 2000 3000 5000 4000 3000	NATURAL FLOW	2000 3000 4000 3000	E C	2000 3000	DUTFLOW	2000 3000

7		
-		
>		
-		
-		
٠.		
	•	
•		
•		
-		
_3		
.001		
2		
•		
00		
4		
u		
·		

	0.030	020		2,000			000000000000000000000000000000000000000	The state of the s	The second secon		2504,654		142140,454	A 304 • 405		MIX# 142140,454 MIX# 2504 654	The second secon		SAX BOLD BXAX		e ginneral and de description de la company	000000	Natural Cond.	
	HXYH	# Z II		E E E		7 4 7	**************************************				E SE		MAXB	å 2 → E		# # # # # # # # # # # # # # # # # # #			# X Y X	# # Z		E X X X X X X X X X X X X X X X X X X X		
444	020		and the state of t	2,000			000				41583,282		41583,262			583,282			583,282			000.0		
				5			**************************************	1 1					. 1			17			G# #20			AVG		
	AVG			AVG			89 4 4 4 4 4 4 4 4 4 4 4 4 4 4 4 4 4 4 4		and the state of t		AVG		#5AV			AVG			¥			A .		
×0.	49G		000		•		****		The state of the s	70302		70.302			70302			*d0105			0			0
.03			~		0		*****			98809 70		98809 70			98809 70			1			0			0
N N			2,000		•	0										6		57 -77809 95			00			06
			2.000 2.000				****			134857		134657			134857			113857						
0 0 W W			0000°N		0	0	****	≻		142140		142140			142140	9206		17972						00
			2,000		0	0	*****			91843		91843		The state of the s	91843	2 0 0		16832			•			06
m e			2.000		0	•	***			110056		39056 110056			390%	11003		*18046 9995			00			00
 			2.000		•	0	***			11338		11.338			11338	- 80 3¢	And the second s	2996			00			•
 			2,000		0	•	****			6028 28191		6028 28191		3.0	6028		·	14972		0108	06			06
.0°			2,000		STURAGE	0	· · · · · · · · · · · · · · · · · · ·	CP 2	LUCAL 0	30147		4167		ATED FLOW	4167		SPACE AVAIL.	16833		US RES,DIVS	0		80	0
20.		LEVEL	2,000 2		8 dO3 0	0	***	2	٦ ٣٩٥	3000 49884		3000 3000 3000 3000		REGULATED	3000		7 d& 0	18000		0 8¥	0		F.C000	0 6
- =		8	~==		-	=		**** 100	о. С	-=	C			PER			A M	7.5		PER			PER	;
																		1						_

Natural Cond.	-	O, YEARES O.			MAX# 105000,000	1000		MAX# 105000.000			MAX# 105000,000			MAKR 105000,000 MINE 1000,000	The state of the s		ONO. BXEX			MAXE 2.000			00	有数据数据有数据模型数据数据数据数据数据数据数据数据数据数据数据数据数据数据数据数据数据数据		
		WOX 4			1	.			and a second sec			Ē	Agents a state of the contrast		The second designation of the second		0.00 MA			2.000 M		And the second s	0 000 E	***		
	STARTING TIME	JUR#12,04Y			AVG# 28000.000			AVG# 28000.000	A PROPERTY OF THE PARTY OF THE		AVG# 28000.000			VG# 25000,000	A COMMANDA DE LA COMPANSA DEL COMPANSA DEL COMPANSA DE LA COMPANSA		AVG	o serandoro, a corprer o estapoladoros, o		AVG#			AVG# 0	我我我我我我我我我我我		
	5	Ī			4				-		Y			Tunner Liggins and State	to construct the second			and a second exhometer for the concess						****		
and the second s				24000			24000	A Victoria and Company of the Compan	And the second s	24000			24000		A THE PARTY OF THE	£0.		and the same about the second and the process of the second	2. 000		•			***		136397
er e esta e esta esta esta esta esta esta				33000			33000			33000			33000			500	***************************************	and a second or second or second or second or second	000.		0			***		175045
2				1000			1000			1000			45000			 			0000°		•	•		**	7	194036
>				60000 2000		Age - parties and only one about	00002			60005 2000	and the second second second second		2000			 		And the second s	000 000 8.000		0	•		***	À	173798
SERVED				78000 3000		and plane to the companion of the compan	3000			78000 3000			78000			. e e			0000		•	•		***	BERVEU	144277
		N		105010		and the speciments of the specimens.	105000			00000	mentenses was in consulations		105000			, o		to any other and and are a secured to	0000		0	0		**		87592 31355
		SERVING		00006		an es describerad for allebanes communications	00006			0006	and False in the Land Control of the		60000 9000					Mary and Mary and State of the	0000		0	0		學有 有 章 章 章 章 章 章 章 章 章 章 章 章 章 章 章 章 章 章		4994
				27000 12000	anyone and a second sec		12000			27000			27000			100 100			0000		0	0		****		32398 59185
CP 3			LOCAL 0	\$000 12000	and the second s	RAL FLOW	12000		MO	12000		LOW	12000	80.0	ראמב שניים ייא	 			2.000	a + ND A G.E.	0	0		***	LOCAL O	10694
C 3			KU2	3000		NATURAL	3000	and the second s	INFLOM	3000 18000	Age along the second control of the second c	DUTFLOW	3000	1011	3047	M M		LEVEL	000°2) . o	0		**	3 50 51	8000 106281
307 ***			6	-=		م ا		A commence of the control of the con	PER	-=	de est company de comp	PER.	-5		E L	-=		PEA	-3	3		=		· · · · · · · · · · · · · · · · · · ·		

	.776 MAX# 194036.091	1-		776 HAXE 194036,091			776 HAXE 29153,142	0 0 0 0 0 0 0 0 0 0 0 0 0 0 0 0 0 0 0			OPOO BANK OPOO		and the second s	000 MAX# 0000	· · · · · · · · · · · · · · · · · · ·	And the second of the second o			000°0006 ENIX			.898 MAX# 187631,160	E E		.898 MAXE 187631,150 MINE 9000,000		
	AVG# 76784			AVG# 75784,776	management of the state of the		AVG# #41784,776				. A V €			A./6=	***							AVG# 80279.			AVG# 50279.898		eringen producer in the purpose and an experience was the second and an experience of the seco
175045 136597			175045 136597			-140045 -101597			0 0						在在衛門在在在在在在在在在在在在在在在在在在在在在在在在在在		The second secon	187631 172652			187631 172652			87631 172652			
194036 17			194036 1		a para de la companya de la company	29155			0	•			00		***	11 .2		172097 1			172097 1			172097 1			を 利用 報用 こ
173798			173798		The second secon	-138798 25535			•	•			06		***	ВУ		142355			142355		-	142355			
144277			10001			12001-			0	0			00		*	SERVED		32794			94226			32794			- C - C - C - C - C - C - C - C - C - C
31355			31355			\$2595 \$645			0	0			00		***	The second secon		87711			57711		to a personal to a personal transfer of the paper	48252	ode consideration of the constant of the const		A STATE OF STREET
45997			49141			10001-				0			00		****			38112			38112			38112			
32398		FLOW	32398		AVAIL.	2602		8,0108	•	•		RES	00		****		G	22937		*O.1	22937		MO.	22937		VAIL.	A A B B
10694		REGULATED	10694		SPACE AV	-56327		BY US RES	0	•		FL000 BY F	00		****	S. C. S.	CUM LOCAL	121279		NATURAL F	121279		REGULATED	121279	1	SPACE AVAIL.	
8000		#	100291		0	27000		8	0	•		T	60		· · · · · · · · · · · · · · · · · · ·	200	ວ	9000		Ź	1 42220		18	9000		e	1 1 2 3
-=		8	-=		PER	-=		0. E	-	=		PER	-=		****	-	PER	-=		œ .			PER	-==			

	0				•					AND THE TAX BEAUTIFUL AND THE ADDRESS OF THE PARTY AND THE		, lauro	ral cora
		0	0	0	0	0	0	0		Special conference of	4		
	FLUUD BY RES	RES		A CONTRACTOR OF THE PARTY OF TH	The second secon	TO THE REAL PROPERTY OF THE PERSON OF THE PE	The second secon	Annual of the An			1 # 2 H 2 H 2 H 2 H	0000	
	00	00	00	00	00	00	0	0					
									AVG	1	X X X X X X X X X X X X X X X X X X X	0000	
			银等水板 医性性性 医骨髓 医骨髓 化二甲基甲基甲基甲基甲基甲基甲基甲基甲基甲基甲基甲基甲基甲基甲基甲基甲基甲基甲基			机铁铁线 详证 化甲氧氯苯甲苯甲氧苯甲氧甲氧甲甲氧甲甲甲甲甲甲甲甲甲甲甲甲甲甲甲甲甲甲甲甲甲甲甲							
	CUM TIME												And the second s
 Q	-												
INFLOW	1000	3000 3000											
3 T O R		o mo											
VEL	000°N	000°	Application to a manufacture and a state of the factor of the state of									The second secon	
			Color to the color										
	CUM TIME	1 医医部											*
# CR	-		Company of the Compan	to a commence of the control of the				The state of the s		man of the contract of the con	The state of the s	me derrol for Springer variation and Australia George	the section of the se
ž.		0009											
# C + C #		o m	the course and a supplementary of the course							THE STATE OF THE S	THE RESERVE AND ADDRESS OF THE PARTY AND ADDRE	And design about the second of	
LEVEL EQ LEVEL	000 000 000	2.000 2.000	When the state of		The state of the s						200		
													- Andread Control of the Control of
	CUM TIME	THE S	to administrative from a national control (to a national control of the control o								0.000 March - 40 - 10 - 10 - 10 - 10 - 10 - 10 - 10	And the second s	
#Ox		to a series and the s	es esta de la compansación de la	Company of the Compan	a manufactura e e e e e e e e e e e e e e e e e e e	Control of the contro	And the second s	THE W. P. L. LOW, CO. LANSING MANAGEMENT AND ADMINISTRAL PROPERTY.	The second parameter would be to the second of the second	A particular designation of the second		The second secon	
LO¥	3000	27000										The second secon	
8108		0.0	The second secon		And the second s						And the second s		and the second
LEVEL EQ LEVEL	000°N	000	e de come de company de la com		· ·					An according to the second sec			
	CUM TIMES	THE											
11 C) 2			manufactorium valvarium un construction de la const	Policialization to the party control property of the party of the part	And the second s	The state of the s		Notestanders of the second designation of th			angua	American de la companya de la compan	contract of the contract of th
INFLOW	18000	60000 60000								The state of the s		And the state of t	C
810R		0 0											
		2.000	er men gemen gemen men men men men men men men men men		The state of the s				romanment the balls for a relation to the feet of	-			and the second s

				X 000	STORI	•				MB 000 MB 000 MB 000	STORI	0			-	A B B B B B B B B B B B B B B B B B B B	5	have
			# # # #	4 000 Faloro	CAP	0009	15000		TIME	# DD 00 0	N CAP	0009	3		TI WE	SHORTAG		444
	* A 400	of later and the second	STARTING		X BEL CHAN	15000	31500		STARTING		MAX REL CHA	900	20000		STARTING	8 Y 8 Y 8 Y 8 Y 8 Y 8 Y 8 Y 8 Y 8 Y 8 Y	I	
	-EACH FLOOD			X	FLO.PER MA	1,007	1,005			AX LOC G = 142140 = 194636 = 197631 = 1	. 1.	2007				MAX LOC G + 213211 + 291054 +	. 9 E R	
	DAMAGES			F	LEVEL .	2.000 ·	2.000 a			2.00%	LEVEL *	000	* 0000 0000 W			TLO PER	, T	
NO.	COMPUTE ANNUAL FLOOD			4 4 4 4 4 4 4 4 4 4 4 4 4 4 4 4 4 4 4	MAX STG MAX	0	0	0		A 4 4 4 4 4 4 4 4 4 4 4 4 4 4 4 4 4 4 4	MAX 810 MAX	0				* N N N N N N N N N N N N N N N N N N N		
ATED\$ CONDITION	USED TO COM	4 4 4 4 4 4 4 4 4 4 4 4 4 4 4 4 4 4 4		Z 3 3 3	* FLD.PER	10001	1,0001	10 10 10 10 10 10 10 10 10 10 10 10 10 1		# # # # # # # # # # # # # # # # # # #	. * FLD.PER	2	100 N N N N N N N N N N N N N N N N N N			0.00 m	3.009 A FLD.PER	
TURAL CUNREGULATEDS	2.0 3.0 4.0	** FLOOD NUMBER		2 2 2 2 2 2 2 2 2 2 2 2 2 2 2 2 2 2 2	STG MIN LEVEL	0 2,000	0 2.000	O MAX SY	Andrean and other comprehensives of the section of	7 E E E E E E E E E E E E E E E E E E E	STG MIN LEVEL	O N	0 Z*000	** PCCOO NUR		X X X X X X X X X X X X X X X X X X X		
X	1.00.7 .00.7			TLD. 0008 0008 0008	FLD. PER MIN	1,018	1,018	8 2 2	And the second s	FLD	FLD. PER MIN	2.018	2,018 M STG#			FLO. PER	FLD PER MI	Ì.
RIVER BASIN	TRAINING DOCUMENT FLOOD RATIOS , 3						enter and chart of the party day observables and the party of the part	TIN SYSTEM	the course of th				MIN 8YSTE	1 1				
צאח	FLOC			O O O O O O O O O O O O O O O O O O O	RESERVOIRS	ů	S C D S		transportunities of the second	N 25 N	RESERVOIRS	e c	M GO M			5	2 2 2 2 2 2 2 2 2 2 2 2 2 2 2 2 2 2 2	
				000 000 000		700	100			3001 3001	e e e e e e e e e e e e e e e e e e e		207					or consumers to explore the construction of managements of

Natural Card				INDEX		0000	. 0	0	0	0	of the control of the	The state of the s		X	00.0	00.00	870R1	•	and the state of t	* * * * * * * * * * * * * * * * * * *				X	90.0	00.0	081	0	•	
7			NO TIME	SHORTAGE	* *		-	0000	12000			The second secon	NG TIME	SHORTAGE		0000	CHAN CAP &T	0009	12000				ING TIME	0,	* *	00.00 * 0	2	0009	12000	The second secon
			STARTI			* *	MAX REL	100000	210000				STARTI	1 1		* * *	MAX REL	150000	315000				STARTING			* *	MAX REL	200000	420000	The second secon
		a de la seguina administra como construir antimo de la construir de la constru			Ž V	000 388072 009 375262	*	700 # # 000	000 + 4°000			e de la companie de l		1	-	009 562893	EL . FLO.PER	5.007	000 # 5ª005						Ē	009 75052	EL * FLD.PER	000 + 0°007	900 * 000	The state of the s
0					* * * * * * * * * * * * * * * * * * *	2 2	10 H	0 80	0 %	0				4 14		5 # 5°	X STG MAX LEVE	0 %	0 2.0	0						* *	X STG MAX LEVEL	0.4	0.8	TOTAL THE PROPERTY OF STANFORM
E3 846#	有	The second secon			PER MAD	008 388072	FLD, PER	100*7	4.001	EX STOR		李女女女女 10		011	100	008 582106 009 562893	FLD, PER MAX	5,001	5,001	STER STOR		*****			Č E	,008 776144 ,009 750525	FLD.PER MAX	100.9	6,001	
MAX SYSTE	FLOOD NUMBER	And an exception of reporting an analysis printing printing parameters and a second parameters and the second parameters are a second parameters and the second parameters are a second parameters and the second parameters are a second parameters a				33	IN LEVE	2.000 #	* 000° &	TOYOU X YE		FLOOD NUMBER				08 * 5. 03 * 5.	HIN LEVEL *	2,000 *	2.000 *	MAX SY		FLOOD NUMBER			* *	525 * 6.	G MIN LEVEL *	* 000*2 0	* 000 *	
816# 0	****	PROTECTION OF THE PROPERTY OF			XAX XAX	4.008 4.008	TO SIE	4.018	4,018	0 0 0		从 在在中全主		A V	40.0	5,008 5821 5,009 5628	LD.PER MIN STG	5.018	¥.018 0	816¤		**			1 40 X X X Y X	6,008 7751 6,009 7505	E S	6,016	6. 018	
MIN SYSTEM 81					0.3	3 3	flo,	7		MIN SYSTEM ST		A CALL AND A CALL WAS			, un	. V	FLD.	150	*	MIN SYSTEM ST				4 1	ă e	9	FLD,	9	•	
					~	2 0 2 0 2 W	REBERVOIRS	. 60	8						8	3 % 0 0 0	RESERVOIRS	1 40	N AU							2 E	RESERVOIRS	CP 1	, 6 0	
						20 20 20	•	200	201					realization of adjustments of a section of the sect				1 307	100		And the state of t		Angen and marger of the female of the state			3 E	-	100	100	

	į
	1
>	
2	l
3	
=	
ž	١.
8	i i
	3
9	١.
3	1
DAMAGE	er
2	-
_	8
FL000 1	Ŧ
₽	2
Q	Z
=	<u>. </u>
	z
UAL	NIO
-	0
\Rightarrow	٥.
z	١.
ANNUA	Ħ
_	×
	=
iei	Z
-	CONTROL PC
·	U
w	
-	!
ũ	
	1

1000 1000	20000000000000000000000000000000000000			TYPE						er e promise de la compansa de la co	and the second of the second o	
1000 56500 1	00000000000000000000000000000000000000	90		The second secon		The second secon					The second second second second	
1000 55500 55000	00000000000000000000000000000000000000	160	180.0									
1900 71000 13000 1	2000 114 2000 114 2000 114 2000 110	000 5000	500.00								de la companie de la	
1900 19000	3000 114 3000 114 2000 130	00 9 00	0 630.0	The second deposition in the second s		TOTAL TRANSPORTER TO SECOND STREET, ST		THE CONTRACT OF THE PARTY OF TH				
15000 1500	2000 130	*00A 00	0.004		THE APPEARS IN COMPANY OF THE PARK AND ADDRESS OF THE		A STATE OF THE STA					
1,000 10000 260,	2000	1500	1500.0									
1000 373000 970000 970000 970000 970000 970000 970000 97000 970000 970000 970000 970000 970000 970000 970000	207	1930	0 1930								American designation of the contract of the co	
13.500 2.50000 13.500 15.500 1	1000 230	2000	5000.0				The second secon	appearance of the second secon	NA . N. 12 AND 18 AND 1	The state of the s		i i
### ##################################	0500	0066	0 0000	The second secon	The second secon							
### ### ##############################	0100 640	13350	0 0 0 0 0 0 0 0 0 0 0 0 0 0 0 0 0 0 0 0									
EXCOND-COMPUTED DAMAGES BASE COND-COMPUTED DAMAGES FLOW FRCO INT	0050 840	14150	0 14150,0								***************************************	
EXCD PROB EXCD PROB EXCD PROB EXCD PROB FLUN FEED 11 - 21 - 21 - 21 - 21 - 21 - 21 - 21	7							-			The second secon	-
ASE COND-COMPUTED 1721,30 ASE COND-COMPUTED 1721,30 ASE COND-COMPUTED 1721,30 FLUM FREQ 1NT 1928 8UH TYPE 1 TYPE 184056,134 203 203,87 184056,134 103 203,87 184056,134 103 203,87 184056,134 103 203,87 184056,134 103 203,87 184056,134 103 203,87 184056,134 103 203,87 184056,134 103 203,87 184056,134 103 103 103 103 103 103 103 103 103 103	ECTED ANNUAL	DAMAGES										
EXCD PROB BASE CONDITION FLOOD DANAGES 90.211 627 3.3.27 23	ASE COND.	PUTED 1721	0 1721,3	THE RESERVE AND THE PROPERTY OF THE PROPERTY O				mercina de la casa de	The second secon			
EXCD PROB EXCD PROB 13, 12, 12, 12, 13, 12, 13, 13, 13, 13, 13, 13, 13, 13, 13, 13											AND A PROPERTY OF THE PROPERTY	
EXED PROB 111 - FREE 114		ANTE DES PORTO PORTO CONTRACTOR DE CONTRACTO	The same of the sa									
LUM FRED TAND SULM TYPE I TYPE 2211 -621 -623 -233-27 -233-27 233-27 -233-27 -233-27 240-4 -622 -629 -625-6			8 A 8	S	FLOOD DAMAGE	•	A CONTRACT COMMENTS OF THE CONTRACT OF THE CON	A construction of the cons	Control of the Contro			
### PRO PARTE 172, 30 30 30 30 30 30 30 30	X 6	ROB	2	3.67.9	e en estamo en esta, el esta de la come de depotada de la come de de de mande de de la come de de de mande de de la come de de la come de de la come de de de la come de de de la come d	den de capital adde Aren een spirmagen, mengengangangangan	AND A COMMENT OF THE PARTY OF T	***************************************				
0016 1134 277 540 81 540 81 540 81 540 81 540 81 540 81 540 81 540 81 540 81 540 81 540 81 540 81 540 81 540 81 540 81 56	8211 .62	624 243	77.7	3 4 4								
1054 .062 .050 360.93 360.93 360.93 360.93 360.93 360.93 360.93 360.93 360.93 360.93 360.93 360.93 360.93 360.03 136.03 1	4036 ,13	279 540	549.8									
SE COND DAMAGES 1721.30 1721.30 SE COND DAMAGES 1721.30 1721.30 SE COND DAMAGES 1721.30 1721.30 EXCD PROB 133.27 233.27 233.27 233.27 234.61 200 0 0 0 0 0 0 0 0 0 0 0 0 0 0 0 0 0	90 7501	050 360	360.9	American Commission of the Com	The state of the s							
SECOND DAMAGES 1721.30 1721.30 BECCOND DAMAGES WUDIFIED CONDITIONS FLOOD DAMAGES WUDIFIED CONDITIONS FLOOD DAMAGES WUDIFIED CONDITIONS FLOOD DAMAGES WUDIFIED DAMAGES 1721.30 1721.30 AMAGE REDUCTION EXCO PROB EXCO	5072 03	025 265	1924 1954 1954									
SE COND DAMAGES 1721.30 MUDIFIED CONDITIONS FLOOD DAMAGES LOW FRED INT SUM TYPE 1 TYP	00. 444	010	188.0	emakan kana ang atawa alam an an an ana an an an an an						TO ME TO SERVE TO SERVED AND THE MANY OF THE PARTY OF THE		
ASE COND DAMAGES 1721.30 #UDIFIED CONDITIONS FLOOD DAMAGES FLOW FREQ INT SUM TYPE I TYPE 52211 621 623 53.27 63.27 94036 134 625 54.9 54.9 61 7044 62 005 565.97 265.87 86172 034 605 265.87 265.87 86102 034 605 265.87 265.87 86102 034 605 265.87 86102 034 605 265.87 86102 034 605 265.87 86102 034 605 265.87 86102 034 605 265.87 86102 034 605 265.87 86102 034 605 360.83 86102 034 605 360.83 86102 034 605 360.83 86102 034 605 360.83 86102 034 605 360.83 86102 036 360.84 86102 036 360.83 86102 036 360.83 86102 036 360.83 86102 036 360.83 86102 036 360.83 86102 036 360.83 86102 036 360.83 86102 036 360.83 86102 036 360.83 86102 036 360.83 86102 036 360.83 86102 036 360.83 86102 036 360.83 86102 036 360.83 86102 036 360.84 86102 036 360.83 86102 036												
FLOW FREG 1NT 533.27 233.27 240.00 DAMAGES FLOW FREG 1NT 533.27 233.27 240.98 94054 1621 623 623 240.98 94054 1622 020 360.93 94054 062 053 260.93 94054 062 053 050.93 94054 062 053 050.93 94054 062 053 050.93 94054 062 053 050.93 94054 062 050 050.93 94054 062 050 050.93 94054 062 050 050.93 94054 062 050 050.93 94054 062 050 050.93 94054 062 050 050.93 94054 062 050 050.93 94054 062 050 050.93 94054 062 050 050.93	ASE COND	ES 1721.	1721								** Body varieties before the contract of the c	
EXCD PROB 54216			Ç		TONE FLOOR	AMAGE		en entre com e vez cadra democratica (e. c. cama entre de	and the second s	and the same of th		
FLUM FRED INT 8UM TYPE 1 TYPE 58511 621 623 27 73327 58511 621 623 27 23327 58511 621 623 287 27 539 81 91054 062 050 360.93 58072 034 025 265.87 265.87 82108 013 014 173.38 173.38 76144 007 010 138.03 138.03 76144 007 010 138.03 138.03 MUNCONTROLLED LOCAL FLOW FLOOD DAMAGES FLOW FRED INT 8UM TYPE 1 TYPE 58211 623 233.27 233.27 91054 062 050 360.93 360.93	- ><	α		- 1		250	COLOR DE L'ESTRE DE L'ANGEL DE L'				The second secon	
20451 1041 1042 279 533-27 533-27 633-27 633-27 633-27 633-27 633-27 633-27 633-27 633-27 633-27 633-27 633-27 633-27 633-27 64054 025 265-87 265-87 265-87 6404 025 265-87 265-87 6404 025 265-87 265-87 6405 651-80 175-38 172-30 172-3	COW FR	- Z	141 A	TYPE	enter de la constante de la co							
91054 062 050 350.93 360.93 88072 034 025 265.87 265.87 88102 034 025 265.87 265.87 88102 034 025 265.87 265.87 88102 030 1721.30 1721.30 8800 1721.30 1721.30 8800 1721.30 1721.30 8800 177PE 1 TYPE 8800 177PE 1 TYPE 8800 177PE 1 TYPE 91054 062 050 360.93 360.93	94036	279 549										
### ### ##############################	91054	050	360					THE COLUMN TWO IS NOT		CONTRACTOR OF STREET,		
76144 .007 .010 138.03 138.03 MODIFIED DAMAGE 1721.30 1721.30 DAMAGE REDUCTION .00 EXCD PROB FLOW FREQ INT 8UM TYPE 1 TYPE 5821 .621 .623 233.27 941054 .062 .050 360.93 360.93	82108	014	173				The state of the s		THE RESERVE THE PERSON NAMED IN COLUMN TWO IS NOT THE OWNER.	- Control of the cont		1
HODIFIED DAMAGES 1721,30 1721,30 DAMAGE RECOLCTION .00 EXCO PROB EXCO PROB SAM TYPE 1 TYPE 58211,621 623 233,27 84036,134 205 360,93 360,93	76144 .0	010 138	133				•					
DAMAGE REDUCTION .00 UNCONTROLLED LOCAL FLOW FLOOD DAMAGES EXCD PROB EXCD PROB EXCD PROB EXCD PROB EXCD PROB EXCD PROB 1	DDIFIE	SE8 1721.	0 1721.								and the second s	
EXCD PROB EXCD PROB 58211, 621 823, 27 233, 27 4036, 134, 279 549, 81 9154, 062, 050, 360, 93	AMAGE	NOI			The second secon							
EXCD PROB UNCONTROLLED LOCAL FLOW FLOOD DAMAGES 1.DM FREG INT 8UM TYPE 1 TYPE 5821, 621 623 233,27 4036, 134 277 549 81 9154 062 052 050 360,93 560,93	The state of the s	Very reference on the control of the	Teachers (18 Address to 18 Add	THE COMPANY OF THE CONTRACTOR OF THE CASE OF THE CONTRACTOR OF THE			A COLUMN TO THE TAXABLE PROPERTY OF THE PARTY OF THE PART					
TUDW FREG INT BUM TYPE 1 TYPE 50211 621 623 233,27 233,27 71054 624 279 549,81 549,81 91054 6052 050 360,93 360,93		5 5 5 5 5 5 5 5 5 5 5 5 5 5 5 5 5 5 5 5	OND	2		100 DAMAGES						-
58211 .621 .623 233.27 233.27 94036 .134 .279	1 X X X X X X X X X X X X X X X X X X X	ROB INT	- A	-								
91054 1050 100.93 150.93	58211 62	623 233,	7 233.2	-(primer com a destablishment destablishment of	Condition of the American and the Condition of the Condit	and the second s	0.7	
	91054 .06	050 . 360.	1000	The second secon					8	THE CONTRACT OF THE CONTRACT O	gap	Ì

FEES TO N. CONTROL S. CO. 0.0 0.0 0.0 0.0 0.0 0.0 0.0 0.0 0.0 0	0000	1			inner mam
	00.0				
		0.00			
			AND THE PROPERTY OF THE PROPER		
					A management of the contract o
					washington and the state of the
		1		The second section of the secti	
			State of the state	ter for country on expensive statement was the character of the country of the country on the country of the country of	
	where the second country of the form the first terms of the second country of the second	THE PROPERTY OF THE PROPERTY O		tion managements in annual management (PVA). Alberta management and annual managements and	The second secon
				THE A SECTION OF THE PROPERTY	And the second s
			The state of the s		
		4			Addition to the second of the
		The second secon		THE REAL PROPERTY OF THE PROPE	Commission of Commission Commissi
				ed i v u m menerotriste de la companya companya companya companya de la companya de la companya de la companya	
			The state of the s	A THE PARTY OF THE	
				The same and the s	
				The second secon	Committee to the committee of the commit
					THE RESEARCH CONTRACTOR OF THE PROPERTY OF THE
			The state of the s		de la company de
			4		And the state of t
				Ŷ	A COMMON CONTRACT CON
			The state of the s		
			No. of the property desired and the second of the second o		the content of the co

S SEETOND PLOT RANGE CONTROL POINT A 10000000 | 1000000 | 100000 | 1000000 | 1000000 | 1000000 | 1000000 | 100000 | 100000 | 100000 | 100000 | 100000 | 100000 | 100000 | 100000 | 100000 | 100000 | 100000 | 100000 | 100000 | 100000 | 100000 | 100000 | 100000 | 100000 | 100000 | 100000 | 100000 | 100000 | 100000 | 100000 | 100000 | 100000 | 100000 | 100000 | 100000 | 100000 | 100000 | 100000 | 100000 | 100000 | 100000 | 100000 | 100000 | 100000 | 100000 | 100000 | 100000 | 100000 | 100000 | 100000 | 100000 | 100000 | 100000 | 100000 | 100000 | 100000 | 100000 | 100000 | 100000 | 100000 | 100000 | 100000 | 100000 | 100000 | 100000 | 100000 | 100000 | 100000 | 100000 | 100000 | 100000 | 100000 | 100000 | 100000 | 100000 | 100000 | 100000 | 100000 | 100000 | 100000 | 100000 | 100000 | 100000 | 100000 | 100000 | 100000 | 100000 | 100000 | 100000 | 100000 | 100000 | 100000 | 100000 | 100000 | 100000 | 100000 | 100000 | 100000 | 100000 | 100000 | 100000 | 100000 | 100000 | 100000 | 100000 | 100000 | 100000 | 100000 | 100000 | 100000 | 100000 | 100000 | 100000 | 100000 | 100000 | 100000 | 100000 | 100000 | 100000 | 100000 | 100000 | 100000 | 100000 | 100000 | 100000 | 100000 | 100000 | 100000 | 100000 | 100000 | 100000 | 100000 | 100000 | 100000 | 100000 | 100000 | 100000 | 100000 | 100000 | 100000 | 100000 | 100000 | 100000 | 100000 | 100000 | 100000 | 100000 | 1000000 | 100000 | 100000 | 100000 | 100000 | 100000 | 100000 | 1000000 | 100000 | 100000 | 100000 | 100000 | 100000 | 100000 | 100000 | 100000 | 100000 | 100000 | 100000 | 100000 | 100000 | 1000000 | 100000 | 100000 | 100000 | 100000 | 100000 | 100000 | 1000000 | 100000 | 100000 | 100000 | 100000 | 100000 | 100000 | 1000000 | 100000 | 100000 | 100000 | 100000 | 100000 | 100000 | 1000000 | 100000 | 100000 | 100000 | 100000 | 100000 | 100000 | 1000000 | 100000 | 100000 | 100000 | 100000 | 100000 | 100000 | 1000000 | 100000 | 100000 | 100000 | 100000 | 100000 | 100000 | 1000000 | 100000 | 100000 | 100000 | 100000 | 100000 | 100000 | 1000000 | 100000 | 1000000 | 1000000 | 1000000 | 1000000 | 100000 | 1 × x -----X EXCEEDENCE PREQUENCY 10000 | seciment of the control of t | 日本日子の子子を日本 ------× 1721 MO ****** EXPECTED ANNUAL DAMAGES EXISTING COND HODIFIED REDUCTION 6 FLOODS CHANNEL CAPACITY 3 3 3 6 CONTROL POINT 00009 40000 20000 00009 000001 2000005 000009 200000 0000009 0000000 0000001 800000 400000 8000000 * ŧ.

Ō

("

•

*

在我们的,我们也是我们的,我们也是我们的,我们的的,我们的人的,我们的人的人的,我们们的人的人的,我们们们的人的人的,我们的人的人的人的人的人的人的人的人的人的人 00. 00 1721,30 1721,30 1721,30 TOTAL

1

į,

(

•

্ৰ

4		
i		
1 .		
DUTPUT MAR. 1975		
-		
0		
-		5
	ě	5
-		
-	-	_
	•	•
2.	_	
1		7
-	8	Ķ
	u	υ
D.	ε	ı.
-		
	u	n
7	-	
_	•	
۳.	•	٠.
ᇤ	_	:
1		9
-	٠	_
-		L
×	٤,	د
×.		
>	u	٠
	ě	n
ñ		ŀ
Ε.	•	Ξ
		÷
HEC-SC-VARIABLE		:
=	4	•

and the control of th		The second secon			AND THE RESERVE AND THE PARTY OF STREET, THE PARTY																							Address of the constraint of t	manufacture of the state of the			Links	e de	31000		7500
	man a sin a sa a sa a sa a sa a sa a sa a	20.1	000			0	000				0.0	0 0	00	0	and the second s	0.0	0	000		00.0*	00.0.	0		0.0	00.00	0	00		۹.	0	00.0	Birting	00.00 Page	D. B. W.	2	SURE 51
		00.0	000			. 0					٥.	0.0	00	•		00.0=	00.00	000	00.0=	00.0.	00.0*	ō.	00.0		00.0	114000,00	00.00		0	0	000		20000.0 1300		70000.0 50000	33000.0 2400
		2 5		The state of the s	And the second s	0		0			0.0	•	00.0	0		00.0*		200000000000000000000000000000000000000	00.0	00.00	•	0		9	00.	6	0 0	35			000		27000.0	0.000	0.0000	45000.0
		2 (000			0	2 0	0	•		0.0	ಿ	00.00	0		0	0.04	150000,00	್ತ	00.0*	0	0	90	0	0	73000.00	00	0	0.0	0	000	il i	50000.0	_	1000001	0.00004
	2		000 m					100000.00	٠. ا		0		00.0			120	0 6	000000000000000000000000000000000000000	•	00.0=	•	0,0		0	20.	60500	90	2	0	0.0	000		0 42000.0	0001	0 27000.0	78000.0
	ξ.		000		4	00.0		00.0	***		9	0	•0.00		America de la companya de la company	0	8 8	000000	•	00.0.		0			200	500.00	000	0.00	0.0	0			37000.	0001	20000 9000	105000
30	SED TO COM	₩.				00.00	00	0.0		?	• 30	00.0		0 f.			00.00	00.00	00.0	!	• 30	00.0		00.0	100	00.0	000		00.0	- 1	000		18000.0	•000%	6000°0 15000°0	0.0000
	0.4						7000	700							The second secon		8 6 6 6	1800						P		4200	005.50	000		The second second second second		0.	3000.0	3000	0.00045	27000.0
	5 2.0 3.0	10	1		1	00.0	20000.00	00.0009	00-0-		021	00.0*		08 .		00*0*	00.00	12000.00	00*0*		0.80	.0.00	.20	00.0		35000.0	00.00000	0	00.0.		00.0	S NCDIRE	2000	0.000	2000000	0,0000
NO.			90			50000,00	000	2000,00	6000 00	CP 1)	2,00	21000,00		00.4		0000001	00.00	100000000	12000,00	(CP 3)	00.4	35000,00	5.00	00"0=		28800,00	00.00		\$7000,00		00.0	NCPTS	1000.0	0.0000	37000.0	3000.0
TRAINING DOCUMENT	DOD RATIOS	00.0-	00.49			000	00	00.9	00-1	_	00*1	1	~	00*2		3.00		7,00		RESERVOIR C (C	S. 00	00.4	3	00.1	02.	17,00	00.00000	1930,00	-	.	00.00	RE8# 2	1 6 JUNE		Z o JUNE	3 6 JUNE
			E		(æ &	on ax	(RO)) 41		-	-	100	Ę		36) W	(B)	<u>8</u> (CO RE	1 8	9.5		4 8	DIXHAGE DF	DIMAGE DO	FUCTION DC	System (DC		<u>გ</u>	2 6	as s	N III		Z	2

| | | | To attales | | | | | Sada
 | al way | | | | 1 100 15 |
 | | | | |
 | | | | |
 | | | | |
 | |
|---------|----------|----------|------------|--|--|--|--
--|--|--|--
--|----------|---|--|--
--	--	--	--
--	--	--	---
--	--		
		flage 17	4
 | • | - | | | |
 | .S. | | | Accompany | Transcription
 | | | | | e de la constanta de la consta |
 | | save a reading to the con- | | |
 |
127500	61700	Fass	a do	a			
 | | | | | |
 | Transmission of the second sec | | | *************************************** | |
 | | | | |
 | | | to the me my continue | |
 |
			uskn				
 | | | | | |
 | | | | |
 | | | | |
 | | | | |
 | |
	2000°0		or		and the state of t	The state of the s		And the second s											and the second s	A CONTRACTOR OF THE PARTY OF TH	and the second second		and the state of t							
	2000					A PART OF THE PART																The state of the s				and the state of t				
2000	300°0	0.0.														The second secon						-						A CAMPAGNATURE OF THE PARTY OF		The second secon
1000	5000.0	0.0=																												
 | | | | | |
 | | The state of the s | • | | |
 | | | | |
 | | | | |
 |
2000.0	1000.0	0.0=							The state of the s											management and the company of the co						AND AND THE STATE OF THE STATE				
0.0004	5000.0	0.0=							and the same and t			The second secon			A the second of			The state of the s								Action to the second se			The state of the s	The second secon
70000	0.0000	0.0.								The second section is a second section of the project of the second section of the section of the second section of the				WINTER TO THE PROPERTY OF THE											The state of the s	A Column	The state of the s			
13000.0		0.0.		And the state of t			AND ADDRESS OF THE PARTY AND ADDRESS OF THE PA		examined the Control of the Control								and a second process and the second s				And principles and declarated supplying complete community and the supplying complete community and the supplying									
25000.0	12000.0	0.0.		And the second s					The second state of the se			minutes of the second s			AND THE REAL PROPERTY AND THE PERSON NAMED IN COLUMN TWO IS NOT THE PERSON NAMED IN COLUMN TWO IS NAMED IN		manual vision of the state of t			and the second s			and the second property of the second	AND A SERVICE AND ADDRESS OF THE SERVICE AND ADD		to be a cost of the continuous continuous continuous				THE REAL PROPERTY AND ADDRESS OF THE PARTY O
10000.0	- 1	0.0.																The second secon						and the same of th		man year region in the community of the				
9 CON	• JUNE										The second secon	And the second s			The second secon	•	And the second s	The state of the s					-						And the second s	And the second s
3 Z	<u>z</u>	EJ =0		*						The same and the s					***************************************		And the second s	American de de Companyon de la			The state of the s									
Ĺ		(€	•	6			0																							
 | • | | | | |
 | | | .i | |
 | | | | |
 | | | | | `
 | • 1
• 1
• 1 |

							AND THE PERSON OF PERSONS ASSESSED.			据中部条件 不安全的 医多种性 医多种性 医多种性 医多种性 医多种性 医多种性 医多种性 医多种性	2. 0. 4. 18. 0. 0.			* \$000°000		# 50000.000			\$000°000 \$1000°000			00000
										**************************************	STABLING TIRES		and a second sec	12643.453 XAX		12833, 333 MAXR	2 2 5		12855,355 MAX#		2647.691 MAX	MIN.
									The second secon	在 电电子电子 医电子电子 医电子电子 医电子电子 医多种性 医克拉特氏 医克拉特氏征 医克拉氏试验检检验检验证 医克拉特氏征 医克拉特氏征 医克拉特氏征 医克拉特氏征 医克拉特氏征 医克拉特氏征 医克拉特氏征 医克拉特氏征 医克拉特氏试验验验验验验验验验验验验验验验验验验验验验验验验验验验验验验验验验验验验	SH CALCE			AVG		¥9A¥			AVGE		AVA	A DOMESTIC OF THE STREET OF THE STREET, AND ADDRESS OF THE STREET, AND ADDR
EOP STOR	57494.67						endelegen en de en gener jernek kala de en en de delek kala bela kala deden en de dele		The second section of the section of the second section of the second section of the second section of the section of t	*************			0 13000		0 1 3000			0001 0		0 3658		
C LEVEL	2.03		FLOOD BY	476.19	And the second s					在在在 在 在 在 在 在 在 在 在 在 在 在 在 在 在 在 在 在			27000 20000 1000		27000 20000	The state of the s		27000 20000 1000		0007	200	
CASEBLUC	1.12		80 Y8 B	3703.87						在在在在在在在 中			2000		50000			90000 1000		0		
OUTFLOW	3850.00		O SPACE	8671.13 13994,34 15881.00			•	* * * * * * * * * * * * * * * * * * *		*			000 7000		000 42000	the country was an an arrangement of the country of		1000 42000			7070	and the second s
INFLOW	3850.00	RESERVOIRS	REGULATE	12328.87 21005.66 21119.00			•	FLOOD NUMBER	NOUN IN	1150 BY	3	SERVING	18000 3700		18000 37000	The state of the state of the state of the state of		18000 370 2000 10		0		
NATURAL	3850.00	FOR NON RES	NATC	12474.98 23035.43 24083.97	e a comission metabolisticamente de managente de compansation de la co		51	*	NFLRO#	のボーコング のまつごと	AESCHVOIN A 107	•	3000	3	3000	and the second s		3000		3000		Ø A L
CUM LOCA	3850.00	AVERAGES	CUM LOCA	8625.00 10755.92 11795.97		1	ON INTERVAL		Z	**	7888	CUM LOCAL	000 2000	NATURAL			INFLOW	1000 2000 5000 4000	DITTEL	1000		CASES! OC. TV
T00*		SUMMARY OF	1 1	W Z RU			COMPUTATION			***************************************		e e	11 1	# E #			8 M	-5				a

010.	1	0	000		50832.000 50000.000				10000000	1200,000		142140,454			100010.824	000 0000		16000.000			5985,330			4562, 320
MAX MIN SE	13	* X X X	2 7 E	70	T HX T X T X T X T X T X T X T X T X T X				M X M			M M M M M M M M M M M M M M M M M M M			MAXE	1 2 7 E		N X X X			MAX	2		HAXB
1,353	01	2,673			000°228031 #XAM 636.9009911 #YOVA 000°228031 #XAM 636.9009911 #YOVA		Approximation with the production of the contract		28750,000		sauce of the mander of a company of parameters and a company of the company of th	41583,282			31120,076	and the second s		*10120.076	The second secon		2370,076			697.275
AVG		AVG			A V G W				# 6 # B			AVG			AVGR			AVG	Barra com to commonte a de		AVG			AVG
				A BANKET PARTIES AND THE REAL PROPERTY AND	***														And the same and the same and					
	3,000			150832			THE LAND OF PLANTAGE BANKS OF THE PARTY OF T	20000			70302			50610			.29610			610			610	
	2,954			146200				70000			98809			70000			49000			0			•	
	2,936			136282		-		1500			134857			7485			13515			50 00 00 00 00 00 00 00 00 00 00 00 00 0			a	•
	2,926			122894		À G		100000			142140			10001			13088			5912			Ξ	0
	2,951			98100		SERVED BY		57000 3000			91843	The second secon		57065 8472			12528		AND DESCRIPTION OF THE PERSON	5472			- 4 0	0
The state of the s	2,975			17273				9000			39056	more property of the state of t		11831			9169		and the second s	300		And the second s	0	0
	5.089 5.000			58926				15000			11338			17988			12662			2338			0	0
	3.000			50000				24000		3	6028		FLOW	27927		AVAIL.	14972		US RES, DIVS	2028 3927		0. 89	10	3927
	3,000		BTORAGE	50000		ب م د	CUM LOCAL Q	3000		JRAL FLOW	4167		REGULATED	4167		SPACE AV	16833			1167		≻	•	7957
LEVEL	2,000 3,000		E09	50000		200	EUM	37000		NATURAL	3000 49884		REGI	3000		9	19000		À	1000		FL000	0	2274
# # # # # # # # # # # # # # # # # # #	-=		от яя	-		*	T	-=		PER		Arrangement of the Control of the Co	о. С	-=		PER	-=		PEA			о М	-	=

0.YEAR#19 0.			105000,000	en was begin in manager in de de region manager in de region de re	editions and in the contract of the contract o	105000,000	000,0001		105000,000			12000,000	- 1			# 050°		2,356			# 333557,125		000	
HOURELL, DAYS 4, MONE			ZBODO.000 MAXE			28000,000 MAX#	2		28000.000 HAXE			3833,333 MAXE	Z → E			BX4E MOTON		2.237 MAXE	1		255594°5556 MAX#	以发展的现在分词 医克朗氏试验检尿道 医克朗氏试验检尿道 医多种性 医多种性 医多种性 医多种性 医多种性 医多种性 医多种性 医多种性	Q	Chief
HOURES			¥9A¥			A VG#			AVGR			AVG#				AVG		¥ 9 A V			A VG			
		84000			24000			24000			0			4.00			2,316			308267		在 本 本 本 本 本 本 本 本 本 本 本 本 本		73485
		33000			33000			33000			0	tion and dissincered the second		00.77			2,300			296366		* * * * * * * * * * * * * * * * * * * *		87908
		1000			1000			1000			12000			4.00			2,275			280003		****		2724
		2000			2000			\$0000 \$000			12000			4.00	10.		2.337			287688		****		4842
	•	3000			78000 3000			78000			12000			4.00	10*		2,195		Annual Commission of States of Scientific	227936				31171
	9	00000			105000			105000			12000			4.01	10.		2,136		And the second s	189257		***		18020
0.40	SENT ANDS	00006			00006			00006		A a chief a management of the second	00			4.02	00.0		2.057	• ;		137191		**	-	17171 29866
		12000		*	27000			12000		The state of the s	12000		0 .	.01	00*7		2,011			107438	3	*	G	39197
	LOCAL 0	12000		NATURAL FLOW	6000		Low	12000		OUTFLOW	0009		CASEBLOC. TY	.03	00.7	1	2.000		STURAGE	000001		2 dD 2	CUM LOCAL G	62180
	CUM	18000		L V V	3000		INFLOW	3000		100	3000		CAS	.03	00.4	LEVEL	2,000		EOP	100001		对政治的法律法律的政治政治政治政治政治政治政治政治政治政治政治政治政治政治政治政治政治政治政治	tno	4000
	PER			PER	-=		PER			PER	-=		PEA		.	PER			6			07 ****	PER	-=

2 System	CAD SOUR BANK BANKS			OSS MAXE			MAX	MINE STORY, BOL		984 MAX# 177	* Z X		494-494-494-494-494-494-494-494-494-494				.888 MAX# 67316,106			MAYE 187611	Z Z Z		.739 MAX# 87363.008	000,0000 #NIX	
W:				41282			6282.055			5428			*				39319			A0270 A0A			43999	A THE RESERVE AND A STREET OF	
	# 5 *			A: 6=			AVG		The second second	AVG			AVG#				AVGE						AVG		
			73588			-38588		A CONTRACTOR OF THE PARTY OF TH	103			103	在 10 10 10 10 10 10 10 10 10 10 10 10 10			67316			172652			87352			-50352
			87916			•52916			•		The state of the s	•				87279			187631			67363			-50363
5847			20481			14519			17757			39	***	2.		5792			172097	30 101		63811 22186			14611
9465			62882			127882			186			186	***			11959			142355	1		37851 24936			12064
14041			32020			10299			13650			0		SERVED		23150			94226			27146 27057			9884
31.355			21404			1.5506			3466			0			The second secon	31940		****	57711			31880 35997			\$120 1003
16464			28225 33686			1314			11053 3820			0	*			24965			38112	-		32890 48823	The state of the s		4110
		ž L	29898		11.	5102		RES, DIVS	1870		ø	0	· · · · · · · · · · · · · · · · · · ·			17509		32	22937		FLOW	22521 67563		11.	14479
13661		REGULATED F	10694		SPACE AVAIL	24306		80	4528		OD BY RES	0		n 2	LOCAL	6361	and the second s	NATURAL FLOW	10449		REGULATED F	10449		SPACE AVAIL	26551
• > • • • • • • • • • • • • • • • • • •		ອ ນ ນ	8000 62067		g.	27000		VB 0	4600 986		FLOOD	0	**	רוור	HOD	76389		NAT	0006			79628		3	28000
		7 5 X	-=		PER	-=		2	-=		9 8 8	-	# # # # # # # # # # # # # # # # # # #		EX (IL) (B.	-5		PER			9 13 5	-3		4 PE	

-

4

							AVG	4679,852	MAX# 16	16394,328
	FLUOD BY RES	The state of the s	A COMMISSION OF THE PARTY OF TH					the same are than the same tha		36,288
N	0 0 0 0 0 0 0 239 1226 3025	0 0 0	00	851 3	341 84	36			delete i mari i i i i i i i i i i i i i i i i i i	
					•					
***	在各种的 有种的 医克里氏病 医克里氏虫虫虫虫虫虫虫虫虫虫虫虫虫虫虫虫虫虫虫虫虫虫虫虫虫虫虫虫虫虫虫虫虫虫虫虫	- 李章 本安全 安全 安		- 有有有有有有有有有	****	***	2000 0	542.212	W *******	3957,495 0.000 0.000
			el control mentendo de la control mentendo de la control de contro	The state of the s						
	CUM TIME#									
NEW NOW						The second are read the second as a second s	The same of the sa	Company of the Compan		
¥ OF	1000 3000	and the second		Arms Administration of April 1919		A THE REAL PROPERTY AND ADDRESS OF THE PARTY A				
5	7									
LEVEL	2.000 2.000									
ر لا ا					The state of the s		The date of the control of the contr		The second secon	The state of the s
	4 7 4			The second secon		The state of the s	The state of the control of the cont	CONTROL OF THE LAB ABOVE OF MANAGEMENT OF THE PROPERTY.		
	COM TIME	~								
# ○ 3	2000 6000			The same of the sa	e de la companya de l	e constant o o o o o o o o o o o o o o o o o o o				
CONFLOW EOP STOP	\$000 6000 \$0000 \$0000		And the control of th					AND THE PERSON OF THE PERSON O		
	1							The second control of		
VEL		delinin deli isti di delining proposati supplici stando delining mendelining proposati delining delining delini						The second secon		
					The second secon	• Control and a section of Landson	The second secon	And the second s		
	CUM TIME									
RES NOR INFLOW	3000 27000		THE REAL PROPERTY OF THE PROPE	Andreas and the state of the st				PA TERRITOR PRO I PRANTI MALVANIA AND DE DE DES DE LA CONTRACTOR DE LA CON		The same state of the same sta
X OF	50000 12000	The second secon	The second secon	Make Additional or ordering or bring property and the control of t						
VEL						A distribution of the state of				
		And Andrew Colonia Advances on the Company of the Company of the Colonia of Andrews	Commence of the Commence of th							
	CUM TIME									
		The state of the s		-			And the second s			
RES NOS	18000 60000									
MO A	117.0		-			And the state of t	And the state of t			
5							***************************************		7 . 0	
/E.L.	2,089 2,057		an and an annual section of the sect					Commence of Commence of Company o	grate	Greting System 0
2 2 2										2

G BY US RES, DIVS

0 0		Series in commence of the comm		GE INDEX	000	00.0	STORI	20000	10000	The course were the control of the c					000	STOR1	80000	100000					000		STORI	00005
-		The state of the s	4 I X	SHORTA	0	• •	CAD N	0009	12000			1		BHORTAGE	000	N CAP	0000	12000			TIME		000		N CAP	9000
COPYE	The second secon		DZHERALO	6	7772	1	REL CHAN	0009	12000	e e deservicións que esta esta esta esta esta esta esta est	The second second second		327 24 10	BY RE	* * * * * * * * * * * * * * * * * * *	MAX REL CHAN	0000	12000			STARTING	20 20 20 20 20 20 20 20 20 20 20 20 20 2	12021		HAX REL CHAN	66707
*EACH FLOOD C	A market desired and the second of the secon			1 .	30000	1.	PLO. PER MAX	500*1	1.004					207	07000	LD.PER MAX	2,015	2,003				0 001	150000 *	130974 *	FLO.PER MA	3.008
DAMAGES SUMMARY	a de company de des entrepas maiores de cape e que en la company de cape e d			FLD PER MAX	1000	1,010	LEVEL *	2,173 4	2.062 *					FLD.PER MAX		LEVEL	\$ 000 ×	2,356				FLD.PER MAX	3.00%	3.010	LEVEL *	¥ 000 X
COMPUTE ANNUAL	And the second s			•	42042		MAX BTG HAX	67393	140755	208148				*	94036 ±	MAX STG MAX	150832	333557	484389						MAX STG MAX	150812
USED TO COM		****		XAX			FLD.PER	1,008	1,010	315x 310s	2 ****			MAX	9000	* FLO.PER	8,011	1 2.014	EM STG#	***		3	3.007 21		* FLO.PER	1.007
0 4		DO NUMBER		# #10	*	* *	MIN LEVEL A	2,000 *	2.000 R	MAX BYST	OOD NUMBER	4 4		7		MIN LEVEL .	5,000	2.000 4	HAX BYSTEH	DD NUMBER		*			LEVEL	2.007
% % % % % % % % % % % % % % % % % % %		****		MAX XX		33586	EIN GIG	20000	100000	150000	***** FLO	exist and amount of the second		MAX REG S	92488	MIN STG M	20000	100000	150000	***** FLOOD		MAX XAM		150348	MIN STG MIN	K0744
3 1.0 1.				FLD.PER	1.007	1.012	FLD.PER	1,018	1.003	EM STG#	AND THE RESERVE AND THE PARTY OF THE PARTY O			FLD.PER	0000 0000 0000 0000	FLO.PER	2.003	2.002	EM SYGE			F. D. PER	N 000 K	3,010	FLD.PER	1001
FLOOD RATIOS .3								(1 43)	(CP 3)	MIN SYSTE							(CP 1)	(CP 3)	MIN SYSTEM							(1 41)
FLOC					2	r in	RESERVOIRS	RESERVOIR A	RESERVOIR C	with many is well-dependent manual manual of the second se					N S IV	RESERVOIRS	RESERVOIR A	RESERVOIR C						6	RESERVOIRS	REAFRYOTE A 1CP
					200		RESER	1 RES	3 RES	TO VICE THE PARTY OF THE PARTY					, a e	RESE	I RE	3 RE					W 3		3 3 3 3 3 3 3 3 3 3 3 3 3 3 3 3 3 3 3	10 1
					207	100		207	200						399		203	207					200	207		LOC

CHS	BY RES # DES	00°0 * 96600	0.0	REL CHAN CAP STO	0650 6000 500	12000 12000 10001			STARTING TIME	BY RES # DE	83382 # 0 94718 # 0	*	REL CHAN CAP STORS	0242 6000 50000	5999 12000 1000			STARTING TIME	\$0 50 50 50 50 50 50 50 50 50 50 50 50 50	116031 w 0,00	00.00	REL CHAN CAP STOR!	3829 6000 500	36168 12000 100000	Page 24
	0 0	184898	5 3 2	* FLD.PER MAX	P 7007	4 4.016	The state of the s			MAX LOC 6 * 0	300000	261948 #	* PLO. PER MAX	\$ 5.007 120	5,012				ဗ္ဂ	+ 000007	9564	" FLD.PER MAX	6,007 16	* 6.009 13	
2.3	•	000		MAX LEVEL	3,000	2,754						• •	MAX LEVEL	3,354	3.000				i i	6.007	30	MAX LEVEL	3,821	3,106	
	NATO	388072 *	2925	MAX BTG	150832	168565	144723			* 0 14%	426421		MAX STG	168236	755408	923644		The state of the s	0	568562		HAX STG	191183	781273	972456
	PER HAX	4.008	600	LEVEL * FLD, PER	.010 * 4.007	* 005 * 4.015	N SYSTEM STOR	NUMBER 5 APARA		PER MA)	S.007	600	EVEL . FLD.PER	.015 # 5.007	110.6 * 700.	X SYSTEM STOR	NUMBER 6 REAR		FLD.PER MAX	6,007	600	LEVEL # PLD.PER	.020 * 020	800*4 + 600*	X SYSTEM BYGS
to another measurement and the state of the		237896 #		MIN STG MIN LE	20608	102975 2,	183966 HAX	**** FLOOD NE		_	383382 *		HIN STE MIN L	S1488 2	104463 2	155949 HA	N 00074 ****		MAX REG D	516031	96538	MIN GTG MIN L	51983 2	105950	157935 HAX
	and if	900	-	FLO.PER	4,001	100.4	THE BYONE THE			72.5	5.008	•	FLO, PER	100.2	2,001	TEN GIGE			FLO.PER	6,007		FLD, PER	100.9	100.9	TEM STOR
	a de la la calaboración de la ca				(1 42)	(6 43)	NIN 8Y8							(1 40)	(CP 3)	MIN SYSTEM							((CP 1)	(C 42)	HIN SYSTEM
	č	7 3 L D L D	3	RESERVOIRS	I RESERVOIR A (CP 1)	3 RESERVOIR C (CP 3)				Annual management of the Administration of t	5 4 5 5 5 5 5 5 5 5 5 5 5 5 5 5 5 5 5 5	3	RESERVOIRS	1 RESERVOIR A	3 RESERVOIR C	The second secon		The manufacture of the second		2 CP 2	s do s	RESERVOIRS	I RESERVOIR A (CP 1)	3 RESERVOIR C (CP 3)	The second secon
		30	20.	-	201	200	THE REAL PROPERTY AND ADDRESS OF THE PERSON NAMED IN COLUMN TWO PERSONS ASSESSED.				200	8		203	201		migration of the second second			200	200		207	207	

_	
~	
SUMMARY	
•	
-	
Œ	
=	
-	
_	
_	
·	
	_
	4
4-6	
-	
63	
_	
•	
_	
2	
-	~
-	-
\circ	***
	=
	8
_	-
•	-
	-
⋍	
	z
_	_
_	
~	-
-	_
	~
	_
_	-
=	_
•	u
-	
_	-
~	
=	-
2	_
_	-
-	•
	~
_	_
\Box	-
	-
14	_
_	~
-	₩.
	# 3
	_
فنة	
-	
	. 3
~	
EXPECTED ANNUAL PLOOD DAMAGE	CONTROL POINT NUMBER
اعذ	

OLLED LOCAL FLOW FLOOD DAMAGES

															Pres. 91	
525.75 171.07																

N	### ### ##############################	#000000 #000000 #000000 #000000 #000000 #000000	2 0 0 0 0 0 0 0 0 0 0 0 0 0 0 0 0 0 0 0					
000000 STATED ANNUAL DIAGRAE 4000000 STATED ANNUAL DIAGRAE 4000000 STATED ANNUAL DIAGRAE 400000 STATED ANNUAL DIAGR	### ##################################	4000000 4000000 4000000 4000000 4000000						
2000000 TYPETTD LAWLA DAVIGES 172, 20 17	200000	4000000 EXISTING COND HODITED	80 NI-					
4000000 EXTRIBUTION TOWNER CONTROL T	400000 EXTRICT INNUIL DATAGES 1924 1721 1920 1924 1721 1920 1924 1721 1920 1924 1721 1920 1924 1721 1920 1924 1721 1920 1924 1721 172	4000000 EXISTING COND HODIFED ANDLESS ON 6 FLODDS BODGO	80 SP					
200000 REDUCTION FILEDOS 1024-07 REDUCTION FILEDOS 1024-07 REDUCTION REDUC	200000 SAMED DW & FLODS SAMED DW & SAMED	2000000	20 N					
200000 NO NO NO NO NO NO NO	200000 REDUCTION & FLOOR 1924 OF REDUCTION PARED NA & FLOOR 1924 OF PARED NA & FLOOR	2000000 REDUCTION 6 FLODDS 800000 000000 000000 000000 000000 000000	20-3					
200000 6000000	200000 6	2000000 600000 4000000 1000000 1000000 600000 400000						
100000	2000000 600000 600000 600000 600000 600000 600000 600000 600000 600000 600000 600000 600000 600000 600000 600000 600000 60000	2000000						
000000	200000 600000 1000000 1000000	2000000						
100000 SASE COMPITION PLAK H SHOULTEED PERK X SINPUT FREQUENCY CHAVE S SEFTOND PLOT RANGE CONTROL POINT 4	000000 200000 2000000 2000000 2000000	1000000 200000 200000 200000 400000					D	
200000	800000 8000000	000009 000009 0000009 0000009 0000009			\$ 1		× × -	
200000 2000000	100000 200000 200000 200000 300000 40000 40000 50000 60000 7	\$00000 \$00000 \$00000 \$00000 \$00000			\$		x-	- 2
\$00000 ===	\$00000 \$000000 \$00000 \$00000 \$00000 \$00000 \$000000 \$000000 \$00000 \$00000 \$00000 \$00000 \$00000 \$00000 \$00000 \$00000 \$00000 \$00	400000 400000 200000 100000 60000				x	x-	*****
200000 NO THE CHARME CAPACITY NOT THE PROPERTY OF THE PROPERTY	200000 2000000	400000 400000 500000 600000 40000				×	-xx-	- -
200000 STATE STATE	200000	400000 400000 500000 600000 400000					`x-	
200000 1 1 1 1 1 1 1 1	200000 100000 60000 60000 60000 1000000	200000 200000 1000000 600000						
200000 2000000	200000	200000 200000 1000000 600000				×	× —	-
200000	200000	100000				-×		
100000	200000 4000000	000009				×	I W	
100000	100000	000000						
100000 X	100000	100000						-
X DX X X X X X X X X X X X X X X X X X	**** CHANNEL CAPACITY *** CHANNEL CAPACITY **** CHANNEL CAPACITY *** CHANNEL CAPACITY **** CHANNEL CAPACITY *				7 ×	_		
THE CHANNEL CAPACITY	**** CHANNEL CAPACITY *** CHANNEL CAPACITY **** CHANNEL CAPACITY *** CHANNEL CAPACITY **** CHANNEL CAPACITY *		-				-	
THE CHANNEL CAPACITY X X X X X X M M M M M M M	THE CHANNEL CAPACITY X H X H X H X H CHANNEL CAPACITY A H CHANNEL				x x			
TANKE CARNIEL CAPACITY	**** CHANNEL CAPACITY X X N N N N N N N N N N N N N N N N N				- 4-			
THE CHANNEL CAPACITY	**** CHANNEL CAPACITY *** CHANNEL CAPACITY **** CHANNEL CAPACITY *** CHANNEL CAPACITY **** CHANNEL CAPACITY *	00009	******		: -	*	i.	:-
PRASE CONDITION PEAK M SHOUTFED PEAK X SINPUT FREQUENCY CURVE S SEYOND PLOT RANGE CONTROL POINT	PEASE CONDITION PEAK H RHOUTFIED PEAK X RINDUT FREQUENCY CURVE S BEYOND PLOT RANGE CONTROL POINT	00007						
PHANNEL CAPACITY W M M M DEBASE CONDITION PEAK M HMDDIFIED PEAK X HINDUT FREQUENCY CURVE S BEYOND PLOT RANGE CONTROL POINT	PARTITION PEAK M SHOUTFIED PEAK X SINDUT FREQUENCY CURVE S SEFYOND PLOT RANGE CONTROL POINT	00007	and the same of th	l xo				
DEASE CONDITION PEAK H HMDDIFIED PEAK X BINDUT FREQUENCY CURVE S BEYOND PLOT RANGE CONTROL POINT	O EBASE CONDITION PEAK M MHODIFIED PEAK X MINDUT FREQUENCY CURVE S #8EYDND PLOT RANGE CONTROL POINT	00007	*	The state of the s				
O FBASE CONDITION PEAK M HHOUIFIED PEAK X SINPUT FREQUENCY CURVE S BEYOND PLOT RANGE CONTROL POINT	O FBASE CONDITION PEAK M #HOUIFIED PEAK X #INPUT FREQUENCY CURVE S #BEYOND PLOT RANGE CONTROL POINT		- ×				_	
O PBASE CONDITION PEAK M MHOUIFIED PEAK X BINDUT FREQUENCY CURVE S BEYOND PLOT RANGE CONTROL POINT	D BBASE CONDITION PEAK M #HODIFIED PEAK X BINPUT FREQUENCY CURVE S - BEYOND PLOT RANGE CONTROL POINT			2				
O BBASE CONDITION PEAK M #MOUIFIED PEAK X SINPUT FREQUENCY CURVE S #8EYOND PLOT RANGE CONTROL POINT	O EBASE CONDITION PEAK M SHOULFIED PEAK X SINPUT FREQUENCY CURVE S SEVOND PLOT RANGE CONTROL POINT		The state of the s	and the second s				
O #BASE CONDITION PEAK M #HOUIFIED PEAK X #INPUT FREQUENCY CURVE & #BEYOND PLOT RANGE CONTROL POINT	O FBASE CONDITION PEAK M MMDDIFIED PEAK X SINPUT FREQUENCY CURVE S ABEYOND PLOT RANGE CONTROL POINT							
FBASE CONDITION PEAK M MMODIFIED PEAK X MINDUT FREQUENCY CURVE & BETYOND PLOT RANGE CONTROL POINT	EBASE CONDITION PEAK M SHOULFIED PEAK X SINPUT FREQUENCY CURVE S SBEYOND PLOT RANGE CONTROL POINT	1 00002						
PBASE CONDITION PEAK M AMOUIFIED PEAK X SINPUT FREQUENCY CURVE S BEYOND PLOT RANGE CONTROL POINT	REBASE CONDITION PEAK M SHOULFIED PEAK X SINDUT FREQUENCY CURVE & SERVOND PLOT RANGE CONTROL POINT			111 And 111 An		_	_	-
RBASE CONDITION PEAK H AMOUIFIED PEAK X SINPUT FREQUENCY CURVE S RBEYOND PLOT RANGE CONTROL POINT	BEASE CONDITION PEAK H EMOUIFIED PEAK X SINPUT FREQUENCY CURVE S BEYOND PLOT RANGE CONTROL POINT							
			FAX	TATEL SETEETS - LEGISTE -	1 45	TO TO TO TO THE	TORENCE .	-
			and the second of the second o	The second secon				
			to the second designation of the second		AND REAL PROPERTY OF STREET, SECURITY CO. C.			

	dae 28 ting Syst.
	146 28 34t.
	126 28 129 Syst.
	se 28 ng Syst.
	20 20 20 20 20 20 20 20 20 20 20 20 20 2
	30 20
	200
	4010
######################################	
**************************************	Po 12
	13
	W
144 146 146 146 146 146 146 146 146 146	
REDUCT TO THE PROPERTY TO THE	
CONDITIONS CONDITIONS CONDITIONS TOTAL CONTROL CONDITIONS TOTAL CONDITIONS	
* • Ø #	
CONDITION TO SECOND TO SEC	
* • O 1 10 10 4 4 4 10 10 10 10 10 10 10 10 10 10 10 10 10	
* O B N N F	

# * * * * * * * * * * * * * * * * * * *	
# # # # # # # # # # # # # # # # # # #	
CONTROL CON	
POINT FOIL TOTAL	•
CONTROL POINT L	

Reger 29 Redermen B

> HEC.SC.VARIABLE OUTPUT MAR. 1975 RES. 35 CPTS. 75 PERS. 100

< C	6.516.00	517500	204000	127500	00/10	William Control of the Control of th		AND TO THE RESIDENCE OF THE PARTY OF THE PAR	The second secon		the same of the sa			And a (2) in the simple of the states of the states and the states and the states of t		Man and the state of the state			All years of common many constraints and constraints are constraints and constraints are constraints and constraints and const						30.30		
13000.0	50000.0	SUM# 24000•0	4000.0	S0005 0 + 0005	# LOO	and the second second of the s			and the second s																Par	Reserve	
20000.0	70000.0	33000.0	1000.0	20000			er e						Company of the Company of Company of the Company of					The state of the s				And the state of t	THE COLUMN TWO IS NOT	AND THE PERSON NAMED IN COLUMN 2 IN COLUMN			
1000,0	90000.0	45000,0 1000,0	1000.0	0.00% 800.0	0.0.				Committee of the control of the cont	Management of the control of the con			er commerce and the commenter								The second secon		V silled the Advantage common silled to come of the silled to come				
50000.0 1000.0	100000.0	60000.0 2000.0	4000.0	2000.0	0.0*					**						The state of the s							A ANDREAS OF THE STREET, TAY AND THE STREET, THE STREE				And the state of t
1000,0	57000.0	78000.0	7000.0	3000.0	0.0-		•		28						AND	The state of the s	and the same of th	The second secon			The desired of the state of the		Management of the state of the			The second secon	
1000,0	20000.0	105000.0	10000.0	5000°0	0.0-							The state of the s	A CONTRACTOR OF THE PARTY OF TH		THE ADMINISTRATION AND ADMINISTRATION OF THE PARTY OF THE	40.											
18000.0	15000.0	0.0000	13000.0	6000.0 4000.0	0.0.				The state of the s			The second secon		the company of the co						The second secon		Adoptive automorphyteckie von Volke autochte, der dage der der der der der der der der der de		The second secon			
3000.0	0,000 PS	27000.0 12000.0	1,4000.0	0.0000	0.0.		The second secon			The second of th	THE PROPERTY AND ADDRESS OF THE PROPERTY A	The second secon						1				The same of the sa		The second secon			
0.0004	3000.0	12000.0	4000.0	12000.0	0.0.		To the state of th																the first control control of the first control control of the first cont		- W		
1000.0	37000.0	18000.0	10000.0	1000.0	0.0-										•								**************************************				•
6 JUNE	& JUNE	S 6 JUNE	4 6 JUNE	6 JUNE																							
2	~	N N	Z	S	EJ =0				And the second s											The state of the s						The second secon	

Page 31

											* * * * * * * * * * * * * * * * * * *	to the state of th		.333 MAXE 50000,000			333 MAX# 50000,000 HINB 1000,000			.333 MAX# 50000,000	
					e e e e e e e e e e e e e e e e e e e	The state of the s			and the second s		AAAAAAAAAAAAAAAAAAAAAAAAAAAAAAAAAAAAAA	HOURHINA	0	AVG= 12833,333		0	AVG# 12833.	The Control of the Co		AVG= 12835,33	
L n l	2.04 53909.35			D 84	00	~					**************************************		20000 13000	All the second s		20000 1300	And the second s		20000 13000		0009 0009
ירטכ ובעבי				US FLOOD	•	62.						MOTO LOCALISTA AND AND AND AND AND AND AND AND AND AN	27000		The second secon	27000	And the state of t		27000		0009
TAURILOU M	F0.			> 6	20867,39			And the second s			**********	**	50000			50000			50000		0009 00
OUTFLUE	3849.62	9		IE O SPACE	12007,61	<u>.</u>		***	\$ *N(1.00			37000 42000 1000 1000	***************************************		37000 42000			37000 42000 1000 1000		6000 6000
MOTANI	3850.00	8400.00	NON RESERVOIRS	REGULATE	22992,39	23833.07	.	FLOOD NUMBER	NO LEN	MULTIPLIED BY		SERVING	18000 3			18000 3			18000 S		6147 6000
NATURAL	3850.00	6400.00	FOR NON RES	NATURAL	23035,43	24083,97	IN HOURS#	**		IFLRD # FLOWS M	RESERVOIR A (CP	8	3000		FLOW	3000			3000		3000
COM LOCA	3650.00 8625.00	8400,00	AVERAGES	CUM LOCA	2125,00		N INTERVAL		Ž		***** LUC : REGERVOIR A (CP 1)	CUM LOCAL	1000 2000 5000 4000		NATURAL FI	1000 2000		INFLOW	1000 2000	30 TAL	1000 2000
#307	- ~	m	SUMMARY OF	-2001	3	n	COMPUTATION		residence in the state of the s		* 50 * * * * * * * * * * * * * * * * * *	PER	11 50	and the second s	PER	11 50		0. E.	11 50		

					the credit remarks a norm, conceptly concep-							Andrews and the second						manuscript paramagnature		-							3
		090	010.		2.811		distribution of the state of th	131746.511			A VERNATIVE OF	matematical calculations of the calculation of the		190000,000	modern character of the control balls and th		2140,454	2504,654		5990.510	3000,000		21000,000	•		0.00	gerra.
a .		A X II	11 2 2		1 X X X X	•		MAX H		. 4	AL O BUDE			MAX# 10			MAX H	# N H			## 2		N N N N N N N N N N N N N N N N N N N			E E E	15
		010			2.528						3			28750.000		The state of the s	583,282	And the second s		33813.719			4341,632			206	The state of the s
		AVG=			A JG #		The second secon	AVG= 103218,294		STARTING TIM	HOURBIZE			AVG= 287		te constant and objective or a second of the second	AVG= 415	ed ex delectric de protection de la company de la comp		AVG= 336			AVG# 14			AVG	
	.01			2.811			131747				The second secon		20000			70302	And the second s	redelementation creations as a color per femiliary can immediately	26000			19068		and the second s	4.00		2,286
	.01			2,776	and desired the second		128275			The second secon			70000	A contract of the contract of	er Parrier per de monte de la lance de la companya	98809	-	The same of the sa	76000			21000	A STATE OF THE STA		.01		2,253
	10.			2.707	refor province and constanting copy of the such reservoir		121333	The Particulation and Particular Community States	N		The second secon		1500			134857			95998			21000		The same and the s	.01		2.204
	.00			2.604	entrates in proceedings in process outside your		110920 1		, A				100000 2000		and the second second second	3028			16650			21000			.01		2,136
	.0.			2,712	The state of the s		121829 1		SERVED	and the second s	•	-	57000 3000		men - propriesamental anguages control of the co	91643 1			62943			21000			4.00 10.01		2.060
	10.			2.737			71250		r (~		20000 4000		erender-renewa de les principales	39056			25658	,		21000			10.		2.004
	• 0 • 10 •			2.058 2.762	Annual desirable management of the second		55878 26788 1	1		and the second s	SERVING		6000 15000		and the second s	11338			9362			9362			.03		2,000
	0.03		an continued to the con	2.781			50000		t -				24000			6028			6028			6028 21000			0.03		2,000
CASE=LUC, TYP	.03		and the second of the second of	2,796		STORAGE	50000		RESERVO	Water Street Street, Street Street, St	0	э	3000	And the second s	RAL FLOW	30147		3.0	4167		*O	67		CASE ELOC, TYP	. 00°		000
CASE	.03		LEVEL	2.000		E0P 8	\$0000 31251 1		r.		3100	E	37000	And the second s	NATURAL	3000		INFLO	3000		WOLFLOW	3000		CASE	4.03		2.000 Z
9 8			P ER			98.8			# #		0 4 9	r 1	-=		PEA			PER	-		4 d			PER		6	

2,353		1 \$	2,419			969,421	*****		• n 61st		105000,000		000.000		The state of the s	105000,000			12000.000 .000		4.01.0		
# # # # # # # # # # # # # # # # # # #	0	Reger	E A X E B B B B B B B B B B B B B B B B B B			MAXE 295	***	1 1	Ne de le man		MAXE 105		MAX# 105000 MIN# 1000			MAXII 105	errethings over the state of th		MAXE MAXE MAXE MAXE MAXE MAXE MAXE MAXE		HX VIII		
2,202			2,282			041.170	***	44.1	H T T T T T T T T T T T T T T T T T T T		28000,000		28000,000			28000,000	The second secon		6567,131		1.121		
AVG			AVG			AVG= 212041.170	· · · · · · · · · · · · · · · · · · ·	STARTING TIM	•Stevnilu		AVG= 28		AVG= 28			AVG= 28			A VG = A		AVG		
		2,366	and the second s	258443		AVG# 212041,170 MAX# 295869,421	***			24000	the state of the s	24000		And the second s	24000		0	•		4.00			2,265
		2,333 2		240129 25			***			33000 2		33000 2			33000		12000			100			2,247
		2,281			273803		* * * * * * * * * * * * * * * * * * * *			45000 1000	e sei in constitution and a cons	45000 1000	To be described.	İ	1000			12000		.01			2.031 2.265
The state of the s		2,208 2,381	The state of the s	1	280497		**************************************	* Palare A dela min A a a la company de la c		60000		60000			2000		12000	12000		10.			2.206
		2, 395		ĺ	286944		SERVED		7	3000		3000			3000		9159	12000		.00			2,281
	-	2.036		310	292894		***		9	105000		105000			105000		12000	12000		.01	TOTAL TOTAL CONTRACTOR	1 .	2.287
	The second secon	2.416		100000	295869		**************************************		SERVING	00006		00004			90000		12000	4050		4.00	The state of the s		N.048
	LEVEL	2,419		100000	295869		VOIR C		•	12000	3	27000			12000		12000	12000	(۵	10.			2,011
	EGUIVALENT	2.415		100000	291407		**************************************		LOCAL	12000	NATIRAL F.	6000		INFCOX	12000	300	0009	0	CASE=LOC.TYP	7.03		LEVEL	2,288
	EQ	2,393		100000	276530		**************************************		5	18000	N N	3000		Z	18000	Ī	3000	0	CA	4.01		, re	2,200
	PER	-=		¥	-		* * *		8 6 8		α 9.	-=		, ,	=	0 u	-	=	PER			PER.	

	# 229277.048 HAXE 291504.433				# 7083,333 MAX# 25000,000		38 76784,776 MAXE 194035,091 MINE 5846,858		GH 28492,417 MAXH 34599,960		GE 6507.583 HAXE 27050.000 MINE 400.040			AVGE 21409.084 MAXE 32971.064		E E E	在《日本文学》》《日本文学》《日本文学》》》《日本文学》》《日本文学》》《日本文学》》》《日本文学》》》《日本文学》》》《日本文学》》》《日本文学》》》《日本文学》》》《日本文学》》》》《日本文学》》》》》》》》》》》》》》》》》》》》》》》》》》》》》》》》》》》》	Base 34	Rearran
	A V GR	K)	Andrew Champing Control of the Contr		AVG		AVGE		AVG		A V6=		20.000	A V		AV	***		
273973	The second of th			4000		136597		34600		007			30600		0	And the second s	****		3583
262072				1000		175045		33532		1468			32532		0	The same of the sa	***	and the second s	2000
251659 2 273453				1000		194036		31193	33471	3607	1361		30193		00	•	*******		1318
235295 2		87 = 12	-	4000		173798		20156	33826	14844			16156 32826		00	>	****		2710
211493 283866 2	1 11	*		7000		19091		34300	33958	700	y 3 5		27300 31958		00	>	*******		12996 5258
177356 2 288329 2	1 .	•	A P C S C C C C C C C C C C C C C C C C C	10000		31355		32641	30750	6389	1 0 0 0 0 0 0 0 0 0 0 0 0 0 0 0 0 0 0 0		22641 26750		0		**		17978
131240 1		化电池电影 化水水 医乳球 医乳球 化二甲基苯甲基苯甲基苯甲基苯甲基苯甲基苯甲基苯甲基苯甲基苯甲基苯甲基苯甲基苯甲基苯甲		13000		49141		30395	34300	4605	00/		17395		0 3	>	***		21870
107438 1 288850 2		**************************************		19000		32398 59185		FLOW 29898	19750	IL. 5102	12620	RES, DIVS	10898		ø		***		15222
268650 2		***	LOCAL 0	4000		0 10694 1 93327				SPACE AVAIL	0067	S)	7500		8 7 8 0	9	****	LOCAL	4333
282899 2		* *	KO2	2000		8000 106281		REGL		27000	0101	∀8 ©	18899		FL00D	•	**************************************	Š	3000 9597
		**********	PER			4 1 1 1 1 1 1 1 1 1 1 1 1 1 1 1 1 1 1 1			=			PER	-5		# -:	:	* * * *	G G	

AVG= 80279,898 MAX= 187531,160	The state of the s		AVG# 30502,405 MAX# 42251,723	# Z T		AVGE 6497,595 MAXE 28000,000		AVG# 19914.830 MAX# 32598,587	- 1		AVGE 370.299 MAXE 5251.723 MINE 0.060 **********************************												
		35183			1817		31600				* *									man i man i man			
20104 10752		33646 24410 30869 34025 33917			3354 12590 6131 2975 3083		24646 19910 28869 31315 32599			0 0 0	*****************												
40252 32(44 20		35246 35518 336 33972 32488 340			1754 1482 3 3028 4512 2°		17267 22522 246 24493 27230 31			0 0	**												
3 1000	FLOX	22521 33251 36000 27883		AVAIL	1000 9117		RES,DIVS 6 7299 11381. 2 9234 10589		93	0 0	****	H HA	3000 3000	-			**************************************			2,000 2,000		TIMEs 3	
146660 161674	REGULATED !	38414 42252		O SPACE AV	28000 26551 *1414 *5252		6000 6116 28816 18652		FLOOD BY RE	1414 5252	***********	I WOO	1000	EDP STOR 50000 10	2.000	2,000	II HOO	2000	50000	CASE	2,000	IT MUD	

				7000 0 000 0 000		0	0	0	-				INDEX REQ 0.00	-	0	0	0		2	mi B	and the second s	NOEX O O O	00.
					STURI	20000	100000	100000					141	STORI	50000	100000	100000		fage 36	22	-	14.1	<u>.</u>
-			TIME	SHORTAGE 0.00	NCAP	0009	21000	12000				TIME	SHORTAG DES 0.00	N CAP	9009	21000	12000		T	53	TIME	D. C. C.	364
u.			STAPTING	BY RES # 27200 # 30101 #	REL CHAN	25	00	00				TARTING	94 RES # 9600 # 15485 #	REL CHAN	2	0.0	00				TARTING	762 #	
00 C0PV			Ø	3 * * *	Σ Χ	2909	21000	12000				S		X XX	6146	21000	12000				3.1	> 0 * * 1	* *
-EACH FLOOD	-			7500 7500 8030	D. PER	1,005	1.006	1.004					25000 25000 26767	D.PER	2.004	2,005	2.003					37500 A	0.104
DAMAGES SUMMARY=EA	/			A S &	14 + 1:	+ 21	* 15	34 *					A S S		811 *	* 50	*				aller visite in	H MAX	
				FLD. PER 1,012	MAX LEVEL	2,112	2,031	2.0					FLD. PER 2.012	MAX LEVEL	8	2,35	2.29			To the second se	The same	FLO. PER	3.013 MAY FVF:
E ANNUAL FLOOD				* * *	316	61274	117318	22016	300608				* * *	316	31746	295869	291304	718919				* * 4	× +
COMPUTE		*		MAX NAT G 58211 56289	A M					4	Company of the Compan		MAX NAT 0 194036 187631	FR MAX	-			1		*		MAX NAT G 291054	N N N
. 2 *** USED TO		***		1.009	FLD, PER	1,008	1,009	1,008	EE STOR	***	1		. 00 GE	FLO.PER	2.010	2,013	2,014	STG		4 4 4		3,000 M	FI D. OFD
AT CP 4.0 U		NUMBER		3	LEVEL *	2,000 *	2,000 *	2.000 *	HAX SYSTE	NUMBER			#10, 2,	LEVEL *	Z.000 *	2.000 *	2.000 *	MAX SYSTEM		NO ME		9.	FVE!
SERVOIR B		FL000 h		REG G * 34700 *	Z					FLOOD			REG 0 * 34600 * 42252 *	Z					1	1 000 1 L		2856 G *	× 2
RESER		**		HAX RE	MIN STG	50000	100000	100000	250000	**			MAX RE MAZ	MIN STG	50000	100000	10000	250000				MAX RE	2 2
1.0 1.				D. PER 1.011	FLD, PER	1,004	810.1	1.018	STOR				0.00 0.00 0.010	FLO.PER	2.003	2.004	2005	# © + ©		en a company along		FLO.PER 3.012	
BASIN CUMENT B . 3			***************************************		17.				SYSTEM S				Ē	1				MIN BYSTEM		A	Tomas and		
FALL RIVER BASIN TRAINING DOCUMENT FLOOD RATIOS .3						P 1)	(CP 2)	(CP 3)	SIN						(CP 1)	P 2)	P 3)	S Z I X		The state of the s			
FALL TRAIN FLOOD					6	IR A (CP	80	ပ						•	⋖	IR B (CP	IR C (CP						
				310	RESERVUIRS	RESERVOIR	RESERVOIR	RESERVOIR		and the second s			2 v	RESERVOIRS	RESERVOIR	RESERVOIR	RESERVOIR					3 8	· ax
				3 G	RES	- T	~	m					4 N	RES	ā.	~	~					2 RU) GR
		***************************************		200		707	207	700					200 700		207	201	201			Approximation of the second		207	<u> </u>

- ~ r	RESERVOIR A (CP RESERVOIR B (CP	2 2 3	3,002	50000	Z.000 *	3,008	150832	000	3,006	21000	21000	100000	
'		IN SYSTEM	n O	0000	S AS X	976	1060736				Pass		
1 . 1				***** FLOOD	NUMBER 4	4 4 4 4					Rear		
1				en planting de la company de l	er spelation of the second		the contract of the contract o			STAR	STARTING TIME	made across as managed to the contract of the	Annual discussion course
1 . 1	3 IA	24.4	FLO.PER 4.012	MAX REG 0 4 54228 4	7.0.4 4.008 9.008	ΑA	38807 0 4 38807 0 4 4586 0 4	FLO.PER 4.012	MAX LOC 0 50000 53533	# C BY	8H0RTAG 226 * 0.00 094 * 0.00	TAGE INDEX S REG 00 0.00	
1.0	RESERVOIRS	014	1 1	MIN OTO MIN	LEVEL * FI	FLD.PER	MAX STG MA	X LEVEL	* FLO.PER	MAX REL	CHAN CAP	\$10P1	C
1	1 RESERVOIR A (CP	a	4.001	20000	2.000 *	4.007	150832	3,000	* 4.007	82658	0009	20000	
- 1	2 RESERVUIR B (CP	. (2	4.001	102975	2.005 #	4.014	654576	3,000	* 4.014	23051	21000	100000	.
į	3 RESERVOIR C (C	(CP 3)	4,001	102975	2,005 *	4,015	564840	2,709	# 4.004	12000	12000	100000	
1.4	Ambrica de de ambreo de el Ambrica de California de Califo	MIN SYSTEM S	87G#	255950	MAX SYSTEM	\$16=	1370248	The second secon					
1				**** FL000	NUMBER 5	***				and a communication of the com	A TOWN CARGOLIS AND MANAGEMENT AND WASHINGTON ON	Memory defined that the Link of Archards for the property of the control of the c	The state of the s
4										STAI	STARTING TIME	-	
	3 M	018	FLO.PER 5.012	MAX REG 0 # 270763 # 269295 #	FLO. 5.008	MA.	S	FLD. PER 5.012	MAX LUC 0 75000 80300	0 * 0 8Y RES 10 * 195763 10 * 188995	SHOR DE	TAGE INDEX S REG 00 0.00	
	RESERVOIRS	97.	Η.,	MIN STG MIN	LEVEL * F	FLD.PER	MAX STG MAX	IX LEVEL	* FLO.PER	MAX REL	CHAN CAP	STORI	
	1 RESERVOIR A (CP	-	5,001	\$0000	2.000 *	5,007	167676	3,343	¥ 5.007	118246	0009	50000	11 May and May
4	2 RESERVOIR 6 (CP	2	5,001	104463	2,008 #	5,010	702719	3,139	5.010	196361	51000	100000	
	3 RESERVOIR C (C	(CP 3) S	5,001	104463	₹ 2.007 *	5,012	755408	3,000	* 5.01	35999	12000	100000	
		MIN SYSTEM S	81G#	258924	MAX SYSTEM	87G#	1625803					And the second s	
				**** FLOOD	NUMBER 6	在 中 收 在 在							
									-			Management of the Control of the Con	4) had a department of the state of the stat
1 1 1	3 y	F. D	FLO.PER	MAX REG 0 *	F.C.O. 4	MAX	NAT 9 # 776144 #	FLD, PER 6.012	MAX LUC (10000)		STARTING TIME SHURTA BY RES * DES 597775 * 0.00	7146E INUEX S REG 0.00	
1 : :	1			STG.	LEVEL *	PER	316		* FLD.PER	R MAX REL	CHAN CAP	STOR	C
. 1	∢	\$ (1 d)		20000	2.000 *	6.007	191183	3,821	00.0	7 163829	9009	00005	
	2 RESERVOIR B (C	6 (5 8)	6,001	105950	2,011 *	600 * 9	611202	3,453	* 6.010	310627	21000	100000	

					4	į.	6				ا آفلاد درو											
me.	-													-		-	ľ.					
																-			-			Q
									ļ													
												1.14				-					8	٠.
																					Page 38))
			-			-					i de		The second secon							<u> </u>	0	0
	.								: -												4	. `
					-							***************************************										
				-				_	ļ.,													} }-
				The state of the s			-															
				***************************************		Anna Anna Anna Anna Anna Anna Anna Anna		-									The second second					
		-																				
8 0													-									
1783658																						
177.5																						
# 5															a company of the contract of t							
TAX ON YOU THE WALL										2 *												
3 Y S T																to a paragramy to						
×						-																
							1					ŀ									-	
60.6																						
261																						ŀ,
			The state of the s																			
9 10																					and the second second	
E 실																						
													T. Mary Language									
Z X	1																					
	* * *																					
				Land and the same of the same																		
																		- 1				
												Total and the second se										
																٠						

SUMMARY	
=	
Σ	
Ŧ	
\supset	
ø)	
	ਚ
w	
9	
7	
~	œ
DAMAGE	ü
	20
<u>_</u>	Σ
9	⊇
Ų	z
-	_
•	2
NUAL FLOOD DA	∺
⋖	0
\supset	ø.
ANNUAL	
z	₹
•	9
_	۲
70	5
PECTED ANN	ã
u	ರ
141	
n.	

REG				
		BASE C	ONDITION FREQUENCY-FLOW-DAMAGE DATA	
990 2880		- 00		
000 3500	0 80	180.00		
000 5050	380	900		
5000 7300	9 30	90		
114000	1250,00	1850.00		
2000 15000	1010	0.000		
1000 23000	000			
0200 49000	12280	1800		
050 84000	14150			
C 7 E	øo.			
BASE COND. INPUT	TED 1721,30 PUT 0,00	1721,30		A CONTRACTOR OF THE PROPERTY O
₩ ×	969	8.9		
£		BASE CON	CONDITION FLOOD DAMAGES	
FICH FRED	N	- i		
194036 134	279 540,81	W 60		
1054 ,062 . 8072 ,034	50 360. 25 265.	0.0		
776144 007 .	14 17	173,38		The first section of the section of
BASE COND DAMAGEXST SYST DAMAG	GES 1721.30 GES 696.82	1721.30		
		, di		
EXCD P		TYPE 1 TYPE	CONDITIONS FLUID DAMAGES	
34600 134	M 0	00.00		
38262 062 5022 50228 034	O 10	-		
270763 .013 .	014 68.96	126.11		
MUDIFIED DAMAG	ES	S. 2		
AGE REDUCT	ON 482.2	Ar Cr Cr		
6 6 5	aVi	UNCONTROLLED	NLED LOCAL FLOW FLOOD DAMAGES	
1 7500 621 6	INT 80M	TYPE 1 TY	179	
* ***	_	٠		

					13. s 11. said	i.	e. 4. 40.	i de la compansión de l	ساديدان	zaka.	ride va									* **												
			ĺ,		Ç	į		Ç.	1	į.	É.					-				1.,			4.	• .							\	
											1												}			į.	-				m	
									ŀ												- Landers					1					B	
										1				1				1			1000							l .		0	. 3	1
				ļ.,										<u>.</u>					1 2							1				4	` {) \
						-																-									Reserven	Ì
																														di	109	
																			1			1									. •	•
	•.i •																															
									-																1							
																										-						
									100														and the same of th									
																			To prove the second													
																															The second secon	
																																ļ.
																					-											
								-																								
																																-
													٧																ļ			
																												1				
													6					1 1					- '.									
																													-			
ہ م	~ 0	3		2 0	_																											
90°8	0 0	30.74		666,08	183,81																											
				š	1														T. Javaha													
ø 	~ 0	3		\$	=																-											
8.31	8.0	30,74		666,08	183,81																											
				ē	-														4, 1			1. 1										•
S N	3 0		uj		ø																				٠.,							
0.0	00	701 201	81BI	A CL	DAMAGES																							·				
3 4	20	2 C	POS	NO.								**																				
00	00	A to	REDUCTION POSSIBLE	J ₩	RESIDUAL																					20						
000	2000	ROL	UCT	101	ES1																											
3 37500 062 050 4 50000 034 025	10	ONT	RED	3	æ													:								12		-				
wa	6 5	٦																											٠	i		
			The state of the s																			es estado es				- 1						5 11
- 1 ²²			0		Ć.	•		0	•		*				<u></u>		Yaq.	, pho			,,,,,,,,,,,,,,,,,,,,,,,,,,,,,,,,,,,,,,,		**	t i yer		-				Ţ.	ř	3

Page 41 Reserved &

CONTROL POINT

2000000 100000 100000 100000 100000	X X X X X X X X X X X X X X X X X X X	DUING BUILDING BUILDI	E D D O O O O O O O O O O O O O O O O O	4 L L L L L L L L L L L L L L L L L L L	DAMAGES 0016 006 0000 0000	468 601.888 601.888 64.58 48.58												
20000											*	O _X	×			x		
000000	CHANNEL	•	P				:	 × × × × ×	×	*				Σ	1			1
										8 L				5 4				<u>-</u> -

						Ugista 1	\$.: (3) r			***. *********************************									
	described and product of the second s							Age and regarded the second of											A THE TAX TO SELECT THE TAX TO					And the second s	42
	**	* *						en amerikan da kanada mengan da kanada d																	Baro, 42.
A A A A A A A A A A A A A A A A A A A	183.81	****													A STATE OF THE STA					The state of the s			A C C C C C C C C C C C C C C C C C C C		
**************************************	90*499	**************************************				The same of the sa						The state of the s						2		And the state of t	The second secon		And the second s		
AND	4 482.27	**********						and the second s			The second secon	A CONTRACTOR OF THE PROPERTY O							And the second s	The same was the same statement of the same	A CONTRACTOR OF THE CONTRACTOR		And the state of t		
**************************************	100	*****		The state of the s			and the property of the proper		THE RESIDENCE OF THE PROPERTY			 The second second section is a second second section of the second section is a second section of the second section of the second section is a second section of the second section of the second section is a second section of the second section of the second section is a second section of the second section of the second section is a second section of the second section of the second section is a second section of the second section of the second section is a second section of the second section of the second section is a second section of the second section of the second section is a second section of the section of t			re comme personalistation delimination delim	The second secon				The state of the s	To the state of th		A COMMANDA TO THE PARTY OF THE	A CARLON CONTRACTOR CO	
**************************************	21.0.45	******		and the second s			The state of the s		A COLUMN TO THE PARTY OF THE PA	The second of program of the programming that for many to the definition of the second		Action and the second s			The state of the s	TOTAL THE	The state of the s		mak di bermana kanan dan dan dan dan dan dan dan dan dan	Address and the state of the st		er e	Control of the Contro	The second secon	A A MANAGEMENT OF THE PROPERTY
BASE (EXIST) CONDITION		***		A 1 1 2 2 2 2 2 2 2 2 2 2 2 2 2 2 2 2 2	Andrew Company of the		erin umrana mahamila ir					The state of the s	The state of the s								Common on the second se	ar de la companya de		me we cannot be promoted to the control of the cont	energialista de la calenda
CONTROL *	# # TV # CT	*******			NAME OF TAXABLE PARTY.								A CONTRACTOR OF THE PARTY OF TH					The second section is a second section of the second section of the second section is a second section of the second section of the second section is a second section of the section of the second section of the section of the second section of the section o						The state of the s	
			The common and the company of the co		*						2			And the state of t											
															-										

hage 43

			27					
SYSTEM ECONOMIC COST AND PERFORMANCE SUMMARY (EXCLUSIVE OF EXISTING SYSTEM COSTS)	CAPITAL COST * * * * * * 59150,00 ANNUAL OPERATING E, AND REPAIR COST * * * 709,80 ANNUAL COST * * * * * * * * * * * * * * * * * * *	158 # EXISTING 8Y81EM 696.82	DAMAGES & PROPOSED SYSTEM 214,55 DAMAGE REDUCTION 482,27	SYSTEM NET DAMAGE REDUCTION BENEFITS 3717.38				
BYSTEM ECON	TOTAL SYSTEM CAPITAL TOTAL SYSTEM ANNUAL MAINTENANCE, AND TOTAL SYSTEM ANNUAL	AVERAGE ANNUAL DAMAGES	AVERAGE ANNUAL DAMA AVERAGE ANNUAL DAMA	AVERAGE ANNUAL SYST				
							3	

v-Hoodwall ante She on Jago. 000 000 000 130000,00 13000,0 000 0000 000 000 0000 000 0000 200005 -00 1000000 1000000 1000000 0000 0000 000 000 27000.0 000 200000.00 200000.00 200000.00 1000000 00 000000 00 150000 00 000 73000,00 000 000 14150,00 0000 20000 .0.00 .0.00 42000.0 150832.00 150832.00 150832.00 755408,00 700000,00 000 000 640000.00 500.00 13350.00 000 0000 E ANNUAL D 5.00 37000.0 50000.00 100000.00 8000.00 100000 100000 30000 3000 000 000 000 000 COMPUTE 16000.0 2 * USED ... 7000°00 7000°00 00.0 •0.00 42000,00 183000,00 180,00 9900,00 30 200 000000 00.0 FLOUDHALL 3000.0 00.00 120000,00 5000.00 .000 920 .20 00.0 35000,00 00.00 00.0 00.0 200 -0.00 0000 80 HEC-SC-VARIABLE OUTPUT MAR, 1975 RES, # 35 CPT8, # 75 PERS, #100 といりてのま 2000.0 LEVEE 2.0 A TRAIL RIVER BASIN *** LETTRAINING DOCUMENT NO. 7

S FLOOD RATIOS .3 1.0 1.5

1 18.00 6.00

2 6.00 1.10 **3** 287000,000 5510,00 696,82 50000,00 4,00 5000,00 100000,000 4.00 28800.00 21000,00 12000.00 00.0 287000.00 6000,00 0000 37000.00 NCP1# 9 80 いって ~ REBERVOIR A 1,00 RESERVOIR C 1430 2.00 ----2,00 8888 00. 8.00 5.00 00.0 TO WORK N 3 10 5 5 202 しょうしょう かんりょう 1000 300 201 Z はいない * 2 3 4 100 . 5 3 譜

1		٠ ٠		14					and the second				- 1 - 2											,it.		
	\$17500 dage #3	7				€ 1 √ 1			0.	in in it.		ı		خيء ا	- () 	ı.	·		i			1		 		
6	age .	2																								
000	200	1 8		61700																						[
231000	517	30800		61700																						
##ID8	#W08	N 3	4000	2000° 0 WH	Ī																					
	8		000	000																						
SP.		4	3	~															The second second second		:					
		2	0.0	500.0																						
70000		000066	1000.0	30																						
1 de																										
1000.0	1500.0	1000.0	1000.0	200,0	0.0.																					
07 00		10	0.0	2 2																						
e e	0	00	00	00	0																					
1000.0	2000	20002	100000	2000°0 500°0	0.0-																					
100		6	-																							
1000.0		00	7000.0	1000.0	0.0.																					
100	3000	3000.0	200	200	•																					
				00																						
1000.0	0.000	000	4000.0	\$000°0	0.0																					- (
2 2	6	0.0009	0,4	ÿ Ñ																						
0	1	4	00	00	0.0=																					1
0.008	150000	0.0000	7000.0	4000.0	F											e de campanagamente de la camp		The state of the s								
200																										
3000.0	24000	12000.0	19000.0	0.0000	0.0																					
30	2	270	130	00																						
0 0	0	00	00	00	0																	220				
4000.0	24000	12000.0	25000.0	12000.0	0.0.								-													
	Ñ	=																								
500000	0	000	10000.0	1000.0	0.0																					-
500	37000.0	18000.0	1000	100																						
																								 		-
371	2	J C C N E	6 JUNE	JUNE																						
		•																						-		
•			3	8	0.																					
2		Z	N.	Z	EJ																					
													-													
*				· ·	<u>.</u>	3	C	e V	4	1									# Ty	· K				9	3	4
				ووايمو سند عدران	ngg ng m	er serrigen	y or m	i di sereni	18 T													er it Lije		 i Sandaria	201	

	3850.00 .02 2.04 59818.24 8400.00 .02 2.01 108479.46		Q SPACE G BY US FLOOD BY	3849.56 1 12271.20 12220.67 1		A TOTAL CONTROL OF THE TOTAL		STARTING TIMES HOURELZ,DAYE 4,MONE	0 42000 50000 27000 20000 13000 0 1000 1000 1000	AVG# 12833,333	0 42000 50000 87000 20000 13000 0 1000 1000 1000	AVG= 12833,333	0 42000 50000 27000 20000 13000 0 1000 1000 1000	£££. \$2613.€25£	0 6000 6000 6000 6000 6000
	3830.00 8400.00		REGULATE	12474.56 23027.12 24016.64	•	FLOOD NUMBER		SERVING	18000 37000 2000 1000		18000 37000 2000 1000		18000 \$7000 2000 1000		6000 6000
•	8400,00 8400,00	AVEBACES FOR MON DESCRIVE	}	222	COMBUTATION INTERPOLATION DOUBLE	**************************************	NFLRD# 1 IFLRD # 1 FLOWS MULTIP	CUM LOCAL 0	1000 2000 3000 5000 4000 3000	NATURAL FLOW	1000 2000 3000 5000 4000 3000	INFLOW	1000 2000 3000 5000 4000 3000	OUTFLOW	1000 2000 3000 5000 6000 6000

Levee or Floodwall	010		2,000		31819 375 50000 000 4444444444				1500,000		142140.454	*co*****		105967,676 3000,000		8000,000	#84987,676		1000,000	Andrew Colonia de la Maria Caracteria de Car	to the state of th
3	E E		MAXE		X X X X X X X X X X X X X X X X X X X				MAXM		#XYX			MAXW		MAXE			E N N N N N N N N N N N N N N N N N N N		
3	1013		2,528						1					- 1		.536			5055,556		
			8	PRODUCTION OF THE PROPERTY OF	103279.014				28750,000		41583,282			33805,556		-12605			505		Box - 17 Party Valentiness and
	A < 6		AVG		A V 6 *				AVG		AVG#	A STATE AND ADDRESS OF THE PARTY OF THE PART		# O A	The second second	AVG			¥ O V		
					A 4 4 4 4 4 4 4 4 4 4 4 4 4 4 4 4 4 4 4												-				
• 01		2,611	ALTO THE POLICE AND ADDRESS OF THE POLICE AN	31819	***			50000		70302	To the second of the second		26000		.35000			0009			0009
104				128348 1	· · · · · · · · · · · · · · · · · · ·			70000		4860			76000					0009			0009
 		2, 708 2			***			1500 7		34887 9 2505			7500 7		1			5996			5998
				121406	***	-			To the second se	-					13500	1					
000		2.689		110993		A		100000		142140			105988		13000			5988			5988
		2,189	and the second second second	121902	***	BERVED		3000		91843			9265		12000			5926			5926 0
.0.		.736		71323	*		The state of the s	20000		39096 11005			25556 15000	many residence and a second	9557			5556			4546
		0 00 0 00		_	****			15000	14.1	1338	-		9338 2		11662			3338			00
		N N		55950	***	1															
00°		2.000		50000	***			24000	3	6028 28191		FLOW	30000	AVAYI	14972	Proposition of the Proposition o	8VIQ.	2028		€	0009
.03		2.797	910016	50000 30332	*****	≈ 4.0	LOCAL 0	3000	NATURAL FLOW	4167			4167				US RES	1167		BY RE	0009
0 0 1 0 0	LEVEL		au s	, -	**	N	L	37000	NA TUR	360		REGULATED	3000	S SPACE			9 €	1000		FL000	0009
		2.000		50000	· · · · · · · · · · · · · · · · · · ·	****		370		3000 48864			430		18000			3			š

200467)7	Lage 49 Looding 19,	194036,091		110411,284		279000,000 176588,716		18000,000		AVG 0.000 HAX# 0.000	* * * * * * * * * * * * * * * * * * *			5000,000		187631,160			MAXH 105298,240 MINH 9000,000	
	Pos	T H H X X		MAX NA		E E E E E E E E E E E E E E E E E E E		N N N N N N N N N N N N N N N N N N N		# X Y Z	**			M M M M M M M M M M M M M M M M M M M		MAX# 18			MAKE 10	
		76784,776		51297,515		235702,485		15444,444		00000	***	The state of the s		39319,888		80279,898			53986,554	
		AVG# 767				AVGE 2357		.			****	and the second				- 1				
The state of the s		3		AV6.		¥		AVG#		AVG	****			AVG		AVG	Total and the second		AVG	
	105		91483		E		86		0		**		9		25		and the second second second second	50		
	136597				19591 0		17998		0		***		9 87316		1 172652			105298		and the same of th
	175045		105900		181100		17992				**		87279		187631			105204		# Communication
	194036		20724		176589		17962		00		****		63470		172097			81181		
	173798	was designed	80519		264158		17824		00		****		11959		42355			53509		
	19091	The ball of the ba	24052		38578		7251 8000		00		有有水板在水板水板在有有水板在水板在水板在水板上的水板在水板上的水板上的水板上的,一个一个一个一个一个一个一个一个一个一个一个一个一个一个一个一个一个一个一个		23150		14226 1			18387		
	31355		33383		3617 2		5355		00		* * * * * * * * * * * * * * * * * * * *		× 0		57711 9			366		
	49141 6				5 m		3220 15		••		* * * * * * * * * *		65 226		N N			M 3		0
			7 47866		3 239134				00		***		24965		5611			3328		0.4
*53	32398 59185	FLOW	57197		257102	RESPDIVS	18000	0			***	e	17509	FLOW	22937		F. 0	82539	AVAIL.	04114
1420-42	10694	REGULATED	10694	TAVA A	276306 206820	BY US RE	18000	2	5			LOCAL	75315	NATURAL FL	10449	1		10449	PACE AV	24550
- E	8000 06281	REG	79080	Ç		80 C9	18000	and M	•				5000	NAN	42220		AEG	96385	e C	28000
C di	-=	EX	-=	11 14		6 22 23					207 ****	P 23		PER			æ J	-=	9 33 34	
		And the second															•		•	

		G BY US RES,DIVS			Called the second secon			S. T. S.	The second secon		> 1
FUND BY RES CUM TIME		17999	-	12753	5237			17982		and Adapt and a second	
1000 1700 1700 1304 1556 1711 17023 17162 17102 17										X X X X X X X X X X X X X X X X X X X	0000
TUH THER 2 TUH THER 3 TUH THER 4 TUH THER 5 TUH THER 6 TUH THER 7 TUH TH	_	ממום פו אבי		•						1 1	
CUM TIME 2 CUM TIME 3 CUM TIME 3 CUM TIME 4 CUM TIME 4 CUM TIME 5 CUM TIME 5 CUM TIME 6 CUM TIME 7 CUM TI		17999		12940				70.11			
CUM TIME 1 1000 100000 1					THE RESERVE AND ADDRESS OF THE PARTY OF THE		The state of the s	and the state of t	AVG# 8791.4	ELY MAXE 1740	296.00
CUM TIME 2 CUM TIME 3 CUM TIME 4 CUM TIME 5 CUM TIME 5 CUM TIME 6 CUM TIME 6 CUM TIME 7 CUM TI				· · · · · · · · · · · · · · · · · · ·	不会 在 化 化 化 化 化 化 化 化 化 化 化 化 化 化 化 化 化 化	***	***	在我我我就是我我就我就就	· · · · · · · · · · · · · · · · · · ·	我在我也是我也是我也是我的!	#
1000 10000 5000 2.000 5,000 2.000 5,000 2.000 5,		COM TIME				***************************************		mentered in interference and an extension of the second se	THE RESERVE OF THE PROPERTY OF		
1000 3000 5000					And a second						
1000 3000 2,000 2,000 2,000 2	RES NOS										
1,000 2,000	INFLOW	0001									
2,000 2,000 2,000 2,000 2,000 2,000 5,000	EOF STUR	50000			ACT OF THE PARTY O						
CUM TIME 2 CUM TIME 3 2000 6000 51000 21000 51000 10	CAORE	100	The second section is a second section of the second section of the second section is a second section of the second section of the second section is a second section of the section of		The second secon						
2000 6000 2000 6000 2000 2000 2000 2000 2000 2000 2000 2000 2000 2000 2000 2000 2000 2000 5000 1200 5000 1200 6000 1200	EO LEVEL	2,000								The same of the sa	
2000 6000 2,000 2,000 2,000 2,000 2,000 2,000 2,000 2,000 2,000 2,000 3000 2,000 3000 12000 5,000 2,011 2,000 2,0											
2000 6000 5000 10000 5000 10000 5,000 2,000 5,000 2,000 5,000 1000 5,000 1000 5,000 6000 5,000 6000 600 1200 5,000 1000 5,000 1000 5		CUM TIME	~						A service and the service and		
2000 6000 5000 10000 5000 2,000 5,000 2,000 5,000 2,000 5,000 1200 5,000 1200 5,000 2,011 2,000 2,011 2,000 2,011 2,000 2,011 2,000 1200 5,500 1200 5		periodic community and a second property of the second periodic second periodic second		The Party of Constitution and the Constitution of Constitution			The state of the s	to the state of th	The state of the s	AT THE PROPERTY OF STREET, STR	
\$ 50000 100000 \$ 5,000 2,000 \$ 2,000 2,000 \$ 2,000 2,000 \$ 2,000 2,000 \$ 2,000 2,000 \$ 2,000 2,000 \$ 2,000 2,000 \$ 2,000 2,000 \$ 2,000 2,000 \$ 2,000 2,000 \$ 2,000 2,000 \$ 2,000 2,000 \$ 2,000 2,000 \$ 2,000 2,000 \$ 2,000 2,000 \$ 2,0	#OZ OME	2000									
2,000 2,000 2,000 2,000 2,000 2,000 300 2,000 300 1200 5,000 1200 2,000 2,011 2,000 2,011 1,000 6,000 6,000 1200 5,000 1200 6,000 1200 6,0	OUTFLOW FOR STOR	000	and the second s	The state of the s							
2,000 2,000 300 2,000 300 1200 300 2,011 2,00 2,011 2,00 2,011 2,00 2,011 2,00 2,011 2,00 2,011 2,00 2,011 2,00 2,011 2,00 2,011 2,00 2,011 2,00 2,011 2,00 2,011 2,00 2,011 2,00 2,011 2,00 2,011 2,00 2,011 2,00 2,011 2,00 2,011	CASE	200	To be a support of the support of th					•		The state of the s	
300 2700 3000 2700 3000 2700 5000 10436 5000 2.011 2,000 2.011 2,000 2.011 2,000 2.011 1800 6000 55950 1200 55950 1200 55950 1200 55950 1200 55950 1200	CO LEVEL	0000							The state of the s		
3000 27000 3000 12000 3000 12000 5000 107436 5.000 2.011 2.000 2.011 2.000 60000 5550 12000 5550 12000 5550 12000 5550 12000 5550 12000 5550 12000	to the state of th										
3000 27000 5000 12000 5000 107436 5,000 2,011 2,000 2,011 2,000 2,011 1800 60000 5,5950 13240 5,5950 13240 5,000 5,000			•		and the state of t						
\$000 27000 \$000 12000 \$000 2.011 \$.000 2.011 \$.000 2.011 \$.000 12000 \$5950 131240 \$.059 2.048	RES NOR		The same of the sa	The second secon						The same of the sa	
50000 107436 2,000 2,011 2,000 2,011 18000 60000 18000 60000 18000 60000 55950 131240 19000 12000 55955 131240 19000 12000	COLFICE	3000 3000									The state of the s
2,000 2,011 2,000 2,011 1800 6000 6000 12000 6000 12000 55950 131240 2,059 2,048	CASEE	50000		1		The second secon					
1800 6000 1800 6000 1800 1200 55950 131240 2.059 2.048	LEVEL EG LEVEL	000 000		The second secon	And the second s		The state of the s		100		
18000 60000 6000 12000 6000 12000 55950 131240 2,059 2,048							20				
18000 60000 18000 12000 55950 131240 2,059 2,048		TIME	*							And the second s	
18000 60000 55950 131240 2,059 2,048	ACIN SOM		Anny for a stage of the stage o	and the second s	-						
559550 131240 2,059 2,048	INFLOW	18000								0	
2,059 2,048	CASE	55950		The second secon	All serves and a server of the					pagesi	10
	191 A CO	N 0	Andrew Company of the				And the second section of the section of t		10	ere ar	Sload

Leve or Floodwall

2 CP 2 3 CP 4 4 CP 4 3 CP 5 3 CP 5 3 CP 5 4 CP 6 3 CP 6 3 CP 6 4 CP 7 4 CP 7 3 CP 6 4 CP 7 4 CP 7 5 CP 6 5 CP 6 5 CP 6 5 CP 7 6	
CP 2 CP 4 CP 5 SS669 * FLD, PER MIN 8TG MIN LEVEL RESERVOIR A (CP 1) 1,016 100000 2,000 RESERVOIR C (CP 3) 1,016 50000 2,000 RESERVOIR C (CP 3) 1,016 100000 2,000 RESERVOIR A (CP 1) 2,003 50000 2,000 RESERVOIR A (CP 1) 2,003 50000 2,000 RESERVOIR C (CP 3) 2,003 50000 2,000 RESERVOIR C (CP 3) 2,003 50000 2,000 RESERVOIR C (CP 3) 2,003 50000 2,000	
CP 2	IME
RESERVOIRS FLO, PER MIN STG MIN LEVEL RESERVOIR C (CP 3) 1,016 100000 2,000 RESERVOIR C (CP 3) 1,016 100000 2,000 RESERVOIRS FLO, PER MAX REG G * FLO CP 5 CP 5 CP 5 CP 5 CP 6 CP 6 CP 7	D.DER MAX NAT G # FLD.PER MAX LOC G # G BY RES # DES REG 1.007 42642 # 1.007 30000 # 5969 # 0.00 0.00 1.008 58211 # 1.008 27735 # 17913 # 0.00 0.00 1.009 56289 # 1.010 26195 # 17950 # 0.00 0.00
RESERVOIR C (CP 3) 1,018 50000 2,000 RESERVOIR C (CP 3) 1,018 150000 2,000 RESERVOIR C (CP 3) 2,007 105988 7 CP 4 2,007 105988 7 CP 4 2,007 105988 7 CP 5 10000 2,000 RESERVOIR C (CP 3) 2,003 50000 2,000 RESERVOIR C (CP 3) 2,003 50000 2,000 RESERVOIR C (CP 3) 2,003 50000 2,000	9108
RESERVOIR C (CP 3) 1,018 100000 2,000 MIN SYSTEM STGR 150000 MAX SY CP 2 CP 4 CP 5 CP 5 CP 5 CP 5 CP 6 CP 6 CP 6 CP 7	.008 61305 2.112 + 1.005 6000 6000 50
CP 2 CP 4 CP 5 CP 6 CP 6 CP 7 CP 8 CP 7 CP 8 CP 7 CP 8 CP 7 CP 8 CP 8 CP 9 CP 8 CP 9	004 12000 12000 1
CP 2 CP 4 CP 4 CP 4 CP 5 CP 4 CP 5 CP 5 CP 5 CP 6 CP 5 CP 6 CP 5 CP 6 CP 6 CP 6 CP 6 CP 7 CP 7 CP 8	67EM 610* 103321
CP 2	
CP 2 CP 4 CP 4 CP 4 CP 4 CP 5 000 110411 # CP 5 000 110411 # 2,000 110411 # 2,000 110411 # ESSERVOIR A (CP 1) Z,000 10000 Z,000 RESERVOIR C (CP 3) Z,003 50000 Z,000 RESERVOIR C (CP 3) Z,002 100000 Z,000 MIN SYSTEM STGR 150000 MAX SY	STILL ON THE STILL
RESERVOIRS FLD.PER MIN STG HIN LEVEL RESERVOIR C (CP 3) 2.003 50000 2.000 RESERVOIR C (CP 3) 2.002 100000 2.000 MAX SY ATCH STG# 150000 MAX SY	0.PER MAX NAT G # FLD.PER MAX LOC G # G BY RES # DES REG 2.007 142140 # 2.007 100000 # 5988 # 0.00 0.00 2.008 194036 # 2.008 92449 # 17962 # 0.00 0.00 2.009 187631 # 2.010 87316 # 17962 # 0.00 0.00
RESERVOIR A (CP 1) 2.003 50000 2.000 RESERVOIR C (CP 3) 2.002 100000 2.000 MIN SYSTEM STG# 150000 MAX SY	* FLO.PER MAX STG MAX LEVEL * FLO.PER MAX REL CHAN CAP STORI
RESERVOIR C (CP 3) 2.002 100000 2.000 MAX SY STEM STG# 150000 MAX SY STEM STG# 150000 MAX SY STEM STG# 150000 MAX SY	* 2,010 131819 2,811 * 2,004 6000 6000 50000
3V3TEH 8TG# 150000 MAX SY ***** FLODD NUMBE	* 2,011 269589 2,259 * 2,003 12000 12000 100000
00074 **	972N 816H 401408
Misses dates — the second of t	STARTING TIME
CP 2 3.007 SSS93 # FL	SHORT OPER MAX NAT G * FLD.PER MAX LOC G * G BV RES * DES OO7 213211 * 3.007 150000 * 5991 * 0.0
	3,008 138674 # 18746 # 0,00 3,010 130974 # 26377 # 0,00
RESERVOIRS FLD, PER MIN STG MIN LEVEL	310

			3 A B B B B B B B B B B B B B B B B B B	310	50000	100000	e de la Companya de l			14 AGE INDEX S REG 00 0000 00 0000	STOR	80000	100000		-	1 39	00.00	P STORE	00005 0	100000
		ING TIME	# # # #	CHAN CAP	0009	12000			TING TIME	2 4 4 4 4 5 5 5 5 5 5 5 5 5 5 5 5 5 5 5	CHAN CAP	0009	12000		RTING TIME		* * *	CHAN CAP	9009	12000
-		STARTI	# 6084 # 5569(MAX REL	72658	12000			START	8 7436 7436 88814	MAX REL	116761	35999	in the second second	STARI	80 C9	* 114878 * 232087 * 235224	MAX REL	163829	128311
the same of the same and the same of the s		The second secon	MAX 2000 0 2000 0 2000 0 0 0 0 0 0 0 0 0 0	# FLO.PER	4 4.007	* 4,002			The state of the s	MAX LOC 6 300000 277548 261948	* FLO.PER	5.007	5,013				369797	* FLO.PER	* 6.007	4 6.009
er on a second second second second	And the second s	THE RESERVE THE PROPERTY OF TH	2 2 2 2 2 2 2 2 2 2 2 2 2 2 2 2 2 2 2	MAX LEVEL	3,000	2,622			The second secon	7.00.00 0.00.00 0.00.00	MAX LEVEL	3, 335	3,000				6.007	MAX LEVEL	3,821	3,059
			NAT G # 100 4 100 200 200 200 200 200 200 200 200 200	MAX STG M	150832	507609	658441			A 2000 A	MAX GTG X	167314	755400	922722			776144 # 750525 #	MAX STG M	191183	769930
	***		# # # # # # # # # # # # # # # # # # #	* FLO.PER	* 4,007	# 4.010	TEN GTOR	4 4 4 4 4 4 4 4 4 4 4 4 4 4 4 4 4 4 4		X + 000	* FLO.PER	* 5.007	* 5.012	0 4 4 4 4 4 4 4 4 4 4 4 4 4 4 4 4 4 4 4		PER MAX	000 000 000	* FLO.PER	* 6.007	6000
	OOD NUMBER		* * * *	IN LEVEL	2,000	2.000	MAX SYS	DO NUMBER		2 4 4 4 2 4 4 4	HIN LEVEL	2,000	2,000	AX 8Y		1	1 7	IN LEVEL	2,000	2,000
	****		MAX REG RACORD R	MIN 976 MI	20000	100000	150000	00074 *****		MAX REG G 360 360 360 360 360 360 360 360 360 360	MIN STG H	20000	100000	150000 h		HAX REG G	514878 601884 584489	MIN STO MI	20000	100000
manufacture of the state of the			6 4 4 4 4 4 4 4 4 4 4 4 4 4 4 4 4 4 4 4	FLD.PER	£003	2005	SYSTEM STEE			F C C C C C C C C C C C C C C C C C C C	FLD.PER	200.8	5,001	SYSTEM STGS		FLD.PER	6,007 8,009 6,010	FLD, PER	6,001	100.0
					(CP 1)	(CP 3)	YO NIK					(CP 1)	(CP 3)	MIN SY					(CP 1)	(CP 3)
			# # # # # # # # # # # # # # # # # # #	RESERVOIRS	1 RESERVOIR A	3 RESERVOIR C				000 000 000	RESERVOIRS	1 RESERVOIR A	3 RESERVOIR C				w 3 m 0 0 0 0 0 0	RESERVOIRS	1 RESERVOIR A	3 RESERVOIR C
		and the second s	855		207	200				999		207	700					Commission of Artificial Street, and and	200	202

EXPECTED ANNUAL FLOOD DAMAGE SUMMARY...

Lage 53 Londune

CONDITION FREGUENCY-FLOW-DAMAGE DATA MUDIFIED CONDITIONS FLOW-DAMAGE DATA BASE CONDITION FLUDD DAMAGES TYPE 6067 000 12280 00 13350 00 14550 00 1721.30 1721.30 1721.30 EXPECTED ANNUAL DAHAGES
GASE COND-COMPUTED
BASE COND- INPUT
EXIST SYSTEM-INPUT 00000 DAMAGES COND BASE EXSE 2 Ø. 魏

1

(

Jages 53

CONTROL POINT

EXPECTED ANNUAL DAVAGES EXTRING COOD RESOUTION RESOU				****	********			-	-			•	~
PASE ON 6 TIONS 441.02 PASE ON 6 TIONS 441.02 PASE ON 6 TIONS 441.03 PASE ON 6 TIONS 441.03 PASE ON 7 TIONS 441.03 PASE O	8000000									***************************************	1 -	-	
EVECTED ANUAL DAMAGE FOURTED	0.000009								- -			-	_
EXISTING COND 600, LASS REDUCTION 41,00 A1,00 A1		EXPECTED ANNUAL	DA.	1			- -				- -	- -	-
REDUTION ALL CHANGE CAPACITY CHANGE CAPACITY WAS A CAPACITY CHANGE CAPACITY A CAPACITY	1 0000001						_		-	-	-	_	-
REDUCTION BASED ON 6 FLODOS WAY WAY WAY WAY WAY WAY WAY WA		DND STATES	696,82	_									
BASED OF 6 FLODOS CHANKEL CIPACTTY X X X X X X X X X X X X X	-	REDUCTION					_		-			-	
The Change of the Control of the Con		BASED ON 6 FL	1				- -	- -	- -	-	-	-	_
CHANKE CARACTY	000000									- ,-			
CHANKE CAPACITY										-	. ! 	-	
CHANNEL CAPACITY TO X	-						-					- -	
CONNEL CAPICITY	-			- -			-	-			_	-	- - - -
CHANNEL CLARGITY		即是是各种技术的 电电子器 医多种生物				- 8 - 8 - 8 - 8 - 8 - 8 - 8 - 8 - 8 - 8	:	-		-		_	-:
CHANNEL CASACTTY OX X X X X X X X X X X X X	800000					-					-		-
CHANKEL CAPACITY	000009							-	- -	-	->		
CHANNEL CAPACITY							-	-	-		·		
**** CHANKEL CAACTTY X X X X X X M A A A A A A A A A A A A	40000									- 3	_	-	<u>.</u>
CHANNEL CAPACITY	-						-	-		× -		-	
CAMPEL CAPACITY	-	_							-	-	Ī		
	-	CHANNEL							× -				_
							-	-	}	¥	- -	-	
	00000					Commission (A) is a second property of all property and		, ux					
	-						-	_	Ξ				
					• ***		× ×						
		******				×	-	E	-	- -	-	-	_ _
X X X X X X X X X X X X X X X X X X X	90000						-	200		-	-		-
ÄÖ *	- 44444				× -		-	-		-	-	-	
	00000				×		-						
	1 00007			× —	E						-		
			- ×	 × -			_		_				
	-											- -	
							- -	-		-	-	-	_
	50000					-	-	-	-				
					-				-				
				-		- -	- -		- -	- -		_	_

		į																			on the second				0	ile
																										10
																										J.
	1				-												1				- 1					9
				- [. !		-	1				1		0	4
	in the second of																								Jap 56	
* * *	* * 1	* * *	*																	1					3	r s
} +	125,93	.03	* *																						79	٠. :
- 3 3	22.	125.93	# #														-		.						1	0
. S	8 8		4											Ŧ											(do
Z	•		*					2																		1
18 18		70	*												-									İ		
CEC	266.94	\$65.94	*																			.				
A 18 P	20,998	•	*																							
AMA TOTA	•		*									ļ.														
. <u>.</u>	. 0	0	*												•											
** MODIFIED TOTAL CONTROL ** CONDITIONS AT PROJECTS RESIDUAL *	-	441.00	*								-															
.00 N	3	4	#																							
: E B			* *										-									1.5				
* * *	- *	• •																								
S	8	88	4	:		41										1.										
• E U	120	129,88	4																							
200			*																							
	7		4							-											٠.					
		60	4		5								-													
BASE (EXIST) MODIFIED UNCONTROL * MODIFIED TOTAL CONDITIONS AT PR	55	255,82	· 有条件的,我们的有条件的有条件的有条件的有条件的有条件的有条件的有条件的有条件的有条件的有条件																						2.7	
MON			#																							
* CONTROL * BASE (EXXOL) HOLY * POINT * CONDITION CON	•		· · · · · · · · · · · · · · · · · · ·									-										-				
	• 2	2	*												1											
4 X II	90	56,669	4									1														
## S		.5	*																				. Liveradore			
8 4 8 6 8 8 8	5		* *																							
* * *		* *	****							-																
S N	1 4	Ą	4					1									J. **.									
CONTROL	•	TOTAL	4																							
	* *	* *	* *											1												
	_																									
									1																	1
																									-	
																							1	1		
									1	1		1:	1			1	1	1					ŀ	1 .		1

Level or Floodwall

SYSTEM ECONOMIC COST AND PERFORMACE SUMMARY (EXCLUSIVE OF EXISTING SYSTEM COSTS) TOTAL SYSTEM ANNUAL DERAITING MAINTENANCE: AND MEPAIR COST * * * * * * TOTAL SYSTEM ANNUAL DERAITING AVERACE ANNUAL DAMAGES = FXISTING SYSTEM AVERACE ANNUAL DAMAGES = FXISTING SYSTEM AVERACE ANNUAL DAMAGES = FXISTING SYSTEM AVERACE ANNUAL SYSTEM NET DAMAGE REDUCTION BENEFITS				380,19	and of the state o	The second secon		18.09										
TOTAL SY MAINT SY WERAGE AVERAGE AVERAGE	DEPTORMANCE GUMMARY	*		* *			The second secon	E REDUCTION BENEFITS				and many factors are the second of the secon						
	SYSTEM ECONOMIC COST AND (EXCLUSIVE OF EXISTI	*	OVOTEN ANNUAL OPERATING	*	SE ANNUAL DAMAGES . EXISTIN	SE ANNUAL DAMAGES . PROPOSE	ند	SE ANNUAL SYSTEM NET DAMAGE				manufacture manufacture de la companya de la companya de la companya de la companya de la companya de la compa		managan managan managan managan managan managan managan managan managan managan managan managan managan managan			The state of the s	Market a major for a major major major major major major major amb a major a complete de provincia de
		TOTAL	TOTAL	TOTAL	A C C C C C C C C C C C C C C C C C C C		A				AND THE RESIDENCE AND ADDRESS OF THE PARTY O	eran maran de la companya de la comp			The contraction of the contracti			a manananananananan kata pantananan kata dari pantanan kata dari pantanan kata dari pantanan kata dari kata da

	1
	1
	:
	1
	1
	1.
	1
	4.1
	1 .
	. 1
	•
	1
	1
	1
	1.
	1: -
	4 -
	1
	1
	i
	1
	1.
	1
	1
	I
	1
	4
10	1 .
Ξ,	1
6	1 .
-	1
•	
-	
	-
•	
œ	-
	1
-	
	1
-	1.
X	-
X	8
I	38.
×	88.
5	ERS.
UT E	ERS.
PUT M	PERS.
TPUT M	PERS.
M TUGTE	PERS.
UTPUT M	5 PERS.
DUTPUT M	75 PERS.
OUTPUT M	75 PERS.
OUTPUT M	75 PERS.
E DUTPUT MAR.	# 75 PERS.
E OUTPUT M	# 75 PERS.
LE DUTPUT M	.# 75 PERS.
2	8.# 75 PERS.
2	8.# 75 PERS.
2	18. # 75 PERS.
2	018 # 75 PERS.
2	PT8. # 75 PERS.
2	CPTS. # 75 PERS.
2	CPTS. # 75 PERS.
ARIABLE	CPT8.# 75 PERS.
ARIABLE	5 CPT8. # 75 PERS.
ARIABLE	35 CPT8. # 75 PERS.
ARIABLE	35 CP18.# 75 PERS.
ARIABLE	35 CPT8.# 75 PERS.
ARIABLE	35 CP18.# 75 PERS.
ARIABLE	# 35 CP18.# 75 PERS.
ARIABLE	. # 35 CP18. # 75 PERS.
ARIABLE	1. # 35 CPT8. # 75 PERS.
ARIABLE	8. # 35 CP18. # 75 PERS.
ARIABLE	EG. # 35 CPTG. # 75 PERS.
2	ES. # 35 CP18,# 75 PERS.
ARIABLE	REG. # 35 CP18. # 75 PERS.
ARIABLE	AES. # 35 CP18. # 75 PERS.
ARIABLE	REG. # 35 CP18, # 75 PERS.
ARIABLE	AEG. # 35 CPTS. # 75 PERS.
ARIABLE	RES. # 35 CP18 # 75 PERS.
ARIABLE	AEG. # 35 CPIG. # 75 PERG.
ARIABLE	RES. # 35 CP18 # 75 PERS.
ARIABLE	AEG. # 35 CP18. # 75 PERS.

- (

TRAINING DOCUMENT		1.		was and a series of the decimal section of the second section of		The second secon	TOTAL A CONTRACT OF THE PARTY O		
LOOD RATIOS .3	NO. 7	CHANNEL MODI	MODIFICATIONS	444			Annual management of the second secon		
	•	0.5							
00.0.	000	2 C	000 N	00°	000	00.0	 €	0.0	0.
00.9	9.30	1.00	1.50	2,00	-		00.0	00.0	00.0
			to the same of the			The state of the s			
S.	0000000	00.0-	0	0.0	0	0.0	6	0	0
00.9	00.0		•	0.0	0.0	0		0	
	5000,000	00.0009	7000.00	8000	100000000000000000000000000000000000000	300000 300000 300000		000	000
1.00	6000.00	0.0	66 64	٠.					
CD	1)	-	2	2	5 0	-	•	0	0
	00°2	08.	08.	9	000	000			
2,00	21000,00	00.0	00.0*		0	•	٠.	•	
		100	•	00.0-	00.0	000	00.0	00.0	00.0
8,00	4,00	020	<u> </u>	9	0.0		0.0	0	2
3,00 10	00.000001	00.0-	00.0	100000.00	755408,00	. 0	۰ و	0	-
	000	•	9		0.	•0•	0.0	0	. ~
-	00 000	0000001	200000000000000000000000000000000000000	400000,00	700000.00	00000	1000000.00	00.0.	00.0
		>	•	2	•0000	000	0.0000	0	_
00	12000.00	00.0-	00.0*	_	0.0	0.0	0.	0	۰.
	37 4 00	V6	(3)	000	00.0	00.0.	00.0	00.0	00.0
		>				•	•	•	•
9 00 7 7 8	62000.00	00.0-	00.00	0.0	0	0.0	00*0=	909	(a)
00.4	00.3	00	0	្ទ	9	0	00.0	v	0
00	(02 00059)	00.0	00.0						ວັດ
	3420,00	*0.00		٠.	0		00.0	, .	
000	00 0	00.0	00.00	0.0	0	•	00.00	•	_
17.00	00.1		000			0 4	00.0	00.0	0
20	.15	010	•	0	90	٠.	200	00.0	-
17,00	28800,00	35000.0	42000.00	50500.0	60800.0	73000.0	0006	, 0	0
00.1		00.00002	•	0000	0	840000,00	1000000,00	9	-
00	2660,00	5000.00	00.0066	0	9	50.0	14600.00	, ,	
000	00.0	00.0	•	0.0	9	200.0	=	, 0	
00*0001	1100,00	2150,00	00.0096	6	13320.00	9	14600,00		ç
00.8	37000,00	00.0=	00.0.	0.0	00.00	0.0	- 13 · •	6	
•	000	V V V	١.	0.0		0.0	•	2	
0000		0000	000	000		0000	00.0	00.00	00.0
NEGOT NOTES	NCP1#		0			1	•		

							i	. Jane				1					:						* <u></u>		-				
	20 mg	517500 Page 59		(,		₹.;	6	Š	ď.	 					Ç F	1		le de				1					C)	
•	1/2	3	•		.								-																
21.00	1	5175 Z	50400	127500	00710																								•
			1 1																		let i Let								
	200005	24000.0	# 0000 t	80M8 2000.0									-					-		-									
	2000	240(9	20(The second second second																		
	70000.0	33000.0	1000.0	300.0	The second second																								
	700	330	01	in .							***************************************																	The state of the s	
1000.0	0.0000	1000.0	0000	200,0	0.0.																								
Š	900	100	O.M.	10 CE	The second second												Andrews of the last of the same												
1000.0	0.00005	60000.0	1000	5000.0	0.0						and the same of th																		
•	000	909	90	25																							+ 4.		
1000	57000.0	3000.0	20002	100000	0.0						Property and the second second																		
2	\$70 30	780	0 %	200								According to the second																	
10000	20000°0	105000.0	10000,	5000.0	0.0				, in .																				
0.	200	1050	004	20								-																	
2000.0	600000	90000	7000.0	4000.0	0.0.																								
ê	150	009	130	9 3																									
3000.0	24000.0	27000.0	19000.0	9000.0	0.0																								
8	2 3	270	130	6 6																						***************************************			
4000.0	2000.0	12000.0	4000.0	12000.0	0.0.									Total Company														-	
ğ				120																									
5000.0	37000.0	3000,0	2000.0	1000.0	0.0.																								
ມັ	37(, 18 , 18	100	≃ ∞																									
	6 JUNE	JUNE	JUNE	JUNE															-								-		
	9 2	5	3	10	0.																								
	-	7																	Transmission and the second										
	Z	2	3	Z.	3																•								
* ((- · · · · · · · · · · · · · · · · · · ·	^ (*		•			€.			9.* 200 		<i>(</i> *-									M.		.")	- 3		

			To the same of the								O, VEARES O.		50000.000		5000,000		50000,000	L'Mady
	and the state of t				Account to the second s					-	1 1		N X X III		E TAX		大大大学	Lane
										NG TIME	HOURE12, DAYS 4, HONS		12653,333		12833,333		12633,333	12
And the second s										STARTI	MOUR#		AVG		AVG		AVG	
EDP STOR	53818,24											13000		13000		13000		•
ני	2,04 5		FL000 BY	000								20002		20000		20000		•
C LEVEL	~ ~			1104.09								27000		1000		27000		0004
CASEELDE	~ ~		80 V8 C	3849,56					00-1	-		50000		50000		\$0000 1000		0009
OUTFLOW	3850.00		0 SPACE	41981.53			****	•	1.00	SERVED	•	1000		1000		1000		0009
¥.			LATE				NUMBER 2	NOUN IN	IED HY		9	37000		37000		1000		0009
INFLOW	3850.00	FRVOTER	REGULA	23018,47		•	FLOOD NU	1 Nations	MULTIPLIE	=	SERVING	18000		18000		18000		0009
NATURAL	\$850.00 8400.00	AVERAGES FOR NON RESERVOTORS	NATURAL	12474.98 23027.84 24080.87		IN HOURSE	* **	NFLRD#	FLOWS MU	VOIR A (CP		3000	MO	3000		3000		3000
CUM LUCA	3850.00	ERAGES F	CUM LOCA	8625.00 10754.16 11795.81		INTERVAL		N N	O COLL	AESERVOIR	LOCAL	0007 0002	NATURAL FLOW	2000	NA COM	4000	OUTFLOW	2000 4000
U	84	0		107	-	1 1				207	5	5000	₹ Z	1000	2	1000 5000	3	1000
#301		SUMMARY	# 30 T	M 2 P		COMPUTATION				**	OK Ski SL	-=	er ex	-=	2 2	-=	ar M	

Elannel Mody	010.4		2,000		50000,000				150000,000		142140,454 2504,65a		MAXE 100126.565 MINE 3000,000		18000,000		5999,754	
ing	E S I		# # # X Z X I		H X X II X II X II X II X II X II X II	* * * * * * * * * * * * * * * * * * * *			MAXE 10		MAXE 14		MAXE 10		X A X H X H X H X H X H X H X H X H X H		Z A X M Z M Z M Z M Z M Z M Z M Z M Z M Z M	
Ell	1,348		2,653		806			man of the second of the secon	28750.000		41563,282		31508,805		-10506.805	THE CONTRACT OF THE CONTRACT O	2758,805	
	AVG		A V G =		1 1 4				AV68 28		AVG= 41		AV6# 31		AVG# -10		AVG	
																		Western Committee of the Committee of th
00.4		2.988		146671	AVG			20000		70362		50001		-29001		-		
4.00		2,925		145224	4			70000		98809		70004	7077 A	* #006#		*		•
4.00 .01		2.826		133307				1500	O The Laboratory	34657 2505		90021	Action of the property of Action	13500	The state of the s	21		₹.
4. 00.		2,693		119916	****	. ×e		100000		3028		100127		13001		127		127
4.01 •01		2.916		95125 1	******	SERVED		3000	100	4168	and the second s	57759 1		12009		759 5991		759
4.00 10.00		2,241		74298	*****			9000		39056 11005		24556		- 55%6 6053		4586		3556
10.		2,059	-	55950	***	The same of the sa	To the second se	6000		11338	and the second s	9338		11662	THE REAL PROPERTY.	3336 5681		РС
000		2,985		20000	****			24000		6028	3.0	028 085		14972	RESPOTOS	2028 4088 85085		0 80 0
7 D D		3.000	STURAGE	50000	***	~ 63	LOCAL G	3000	HAL FLOW	4167	REGULATED FLOW		SPACE AVAIL	16833	s n	1167 2513	D BY RES	2513
7 3 00	I F VF	2,000 3,000	E09		***************************************	20	HO3	37000	NATURAL	3000 49884	REGU	3000	9	18000	∀ 8 €	1000	4,000	6 24
-=	PER	-=	2 E	-=	**	****	7. CK		P 8		X M		8 .	-=	а В		N N	

HOURALL'OAYB 4, HONS 0, YEARSIS	The state of the s	MAX# 105000,000			105000,000			1000.000		12000.000		4.020		2,331		MAXE 317194-250 MINE 100000-000		3
112,0AV# 4,M		1 2	2		E H X Z X H			1 8 4 2 4 14 5 2		E S X W		M X X M		X X X X X X X X X X X X X X X X X X X		* # # X X * # # # # # # # # # # # # # #		262
1		28000,000			28000,000		444			5833,333		1,788		2.224	or an analysis of the second s	246999,389		Ta
HOUR		AVG	***		AVGS					AVG		AVG		AVGR		AV0 = .		
															and the second			
	24000	and the state of t		0000		24000			0		00.4		2,309		302317	***		
	\$3000		44044	00000		33000			0		4.00		2,291			**		
	1000			1000		45000	0001		00021		4.00 10.		2,266 2,302		i	**	~	
	0000 50000 150000		4000	2000		90009	2000		12000		000		2,332		i	在	> XD	
3	3000		78000	3000		78000	2000	The state of the s	12000		10° 0° 10°		2,186		1	***	SERVED	
	0000			> 1		000501	0000		12000		& 0 • 3		2,127					
SERVIN	00006		1.				0006		12000	and the second s	00.		2,048			* *		
	27000 12000		27000	12000		27000	2000		12000		500		2,011		193	***		
LOCAL 0	12000		. , .	12000	A C	0009	14000	#01.	0009	*LOC. 17	*00°		2,000	STURAGE	100		. A	רטכער ט
HO.	3000		JOOD JOOD	18000		300	2000	0011	3000	CASE	4,03	LEVE	2,000	403	11243	4	00	W)
	SERVING	JH LDCAL G SERVING 2 4 6000 27000 60000 105000 76000 60000 45000 33000 12000 12000 9000 6000 3000 2000 1000	JH LOCAL G SERVING 2 4 6000 27000 60000 105000 76000 60000 45000 33000 12000 12000 9000 6000 3000 2000 1000	JH LDCAL G SERVING 2 4 6000 27000 60000 105000 78000 60000 45000 55000 12000 12000 6000 6000 3000 2000 1000 17URAL FLOW	JH LOCAL G 6000 27000 60000 105000 78000 60000 45000 35000 12000 12000 9000 6000 3000 2000 45000 35000 17URAL FLOW 6000 27000 60000 105000 78000 60000 45000 33000 12000 12000 9000 6000 5000 1000	JH LOCAL G 6000 27000 60000 105000 76000 60000 45000 55000 12000 12000 60000 105000 76000 60000 45000 12000 12000 60000 105000 76000 60000 45000 12000 12000 60000 105000 76000 60000 1000	CUM LOCAL Q SERVING 2 4 CUM LOCAL Q 5000	JM LDCAL G 6000 27000 60000 105000 76000 60000 45000 55000 12000 12000 60000 105000 76000 60000 45000 55000 12000 27000 60000 105000 76000 60000 45000 55000 12000 12000 9000 105000 76000 60000 45000 55000 12000 12000 60000 105000 76000 60000 45000 55000 12000 12000 60000 105000 76000 60000 45000 55000	SOUD LOCAL G SERVING 2 4 CUM LOCAL G SOUD 6000 27000 60000 105000 76000 60000 45000 55000 SOUD 6000 27000 60000 105000 76000 60000 45000 53000 SOUD 6000 27000 60000 105000 76000 60000 45000 53000 SOUD 6000 27000 60000 105000 76000 60000 45000 53000 SOUD 6000 12000 10000 105000 76000 60000 45000 5000	SOUD LOCAL GA SERVING 2 4 CUM LOCAL GA SERVING 2 4 CUM LOCAL GA STOOD 60000 105000 76000 60000 45000 55000 SOUD 6000 27000 60000 105000 76000 60000 45000 53000 SOUD 6000 27000 60000 105000 76000 60000 45000 53000 SOUD 6000 27000 60000 105000 76000 60000 45000 53000 SOUD 6000 12000 12000 9000 6000 5000 120	SOUR LOCAL G SERVING 2 CUM LOCAL G SOUR 6000 27000 60000 105000 76000 60000 45000 33000 SOUR 6000 27000 60000 105000 76000 60000 45000 33000 SOUR 6000 27000 60000 105000 76000 60000 45000 33000 SOUR 6000 12000 12000 60000 105000 60000 45000 33000 SOUR 6000 12000 12000 60000 12000 60000 12000	SOO 6000 27000 6000 105000 78000 60000 45000 33000 SOO 6000 27000 60000 105000 78000 60000 45000 33000 SOO 6000 27000 60000 105000 78000 60000 45000 33000 SOO 12000 12000 60000 105000 78000 60000 45000 33000 SOO 6000 12000 60000 105000 78000 60000 45000 33000 SOO 6000 12000 12000 60000 105000 12000 1	SOUP LDCAL G SERVING CUM LDCAL G SOOD 6000 27000 60000 105000 7000 60000 45000 1000 SOOD 12000 12000 60000 105000 7000 60000 45000 1000 SOOD 12000 12000 60000 105000 7000 60000 45000 1000 SOOD 12000 12000 60000 105000 7000 60000 45000 1000 SOOD 12000 12000 12000 60000 12000	SOU LOCAL G SERVING 2 4 SOUR LOCAL G SERVING 2 4 NATURAL FLOM NATURAL FLOM INFLOM SOUR 6000 12000 10500 76000 60000 45000 33000 SOUR 6000 12000 10500 76000 60000 45000 33000 SOUR 6000 12000 10500 76000 60000 45000 33000 SOUR 6000 12000 12000 10500 76000 60000 45000 33000 SOUR 6000 12000 12000 10500 76000 60000 45000 33000 SOUR 6000 12000 12000 12000 12000 12000 12000 12000 12000 SOUR 6000 120	SUM LOCAL Q SERVING 2 4 SUM LOCAL Q SERVING 2 4 SOU 6000 12000 60000 105000 7000 60000 45000 33000 NATURAL FLOM SOU 12000 12000 60000 105000 7000 60000 45000 33000 SOU 12000 12000 60000 105000 7000 60000 45000 33000 SOU 12000 12000 60000 105000 7000 60000 45000 33000 SOU 12000 12000 60000 105000 7000 60000 45000 33000 SOU 12000 12000 60000 105000 7000 60000 45000 33000 SOU 12000 12000 12000 12000 12000 12000 12000 12000 12000 12000 CASE=LOC. FYP LEVEL LEVEL LEVEL LEVEL SOU 2,000 2,000 2,011 2,048 2,127 2,186 2,232 2,266 2,291 SOU 2,000 2,000 2,011 2,048 2,127 2,186 2,232 2,266 2,291 SOU 2,000 2,000 2,011 2,048 2,127 2,186 2,310 2,302	## LDCAL G SERVING 2 4 12000 27000 60000 105000 78000 60000 45000 33000 12000 12000 60000 105000 78000 60000 45000 33000 12000 12000 60000 105000 78000 60000 45000 33000 12000 12000 60000 105000 78000 60000 45000 33000 12000 12000 60000 105000 78000 60000 45000 33000 12000 12000 60000 105000 78000 60000 45000 33000 12000 12000 60000 105000 78000 60000 45000 33000 12000 12000 60000 105000 78000 60000 45000 33000 12000 12000 12000 60000 105000 78000 60000 45000 33000 12000 12000 12000 60000 105000 78000 60000 45000 33000 12000 12000 12000 60000 105000 78000 60000 45000 33000 12000 12000 12000 60000 105000 78000 45000 33000 12000 12000 12000 60000 105000 78000 45000 33000 12000 12000 12000 60000 105000 12000 12000 33000 12000 12000 12000 12000 12000 12000 12000 12000 33000 12000 33000 12000 33000 12000 33000 100000 100000 100000 100000 100000 10000 10000 10000 10000 10000 10000 10000 10000 10000 10000 10000 10000 10000 10000 10000 10000 10000 10000 100000 10000 100000 10000 10000 10000 10000 100000 100000 100000 10000 100000 100000 10000 10000 100000 100000 100000 10000 100000 100000 100000 10	SCUM LOCAL G SOOO 6000 27000 60000 105000 SOOO 6000 12000 12000 60000 SOOO 6000 12000 12000 60000 SOOO 6000 12000 12000 60000 CASEELOC, TYP LEVEL EUP STURAGE EUP STURAGE EUP STURAGE 1243 317193 317193 315706 512750	3000 6000 12000 12000 60000 105000 7000 60000 45000 33000 16000 12000 12000 60000 60000 60000 12000 12000 12000 60000 12

AVGR 14779		0	12 091	556.29	00		.	100988	166727	1 10000	The second secon		hat 6	m
STATE FLOW STATE	. 2		58886	43944	29672	17459	9113	5637	2	2000		9	GZ,	Mag
1139 3121 10972 3176 22635											AVG	76759	HXX	84.798
11349 3121 3592 31748 4280 71142 41201 1835 70012	REGULA		3.0								**) MACALAST das palamin trabaladas plan id secundar superi			37,126
596E FVAIL. 5861 19769 34028 33028 33522 22940 -15142 -26401 -17455 -75012 5861 19769 34028 34028 37133 42369 44340 -17455 -75012 5861 19769 34028 31028 31352 22940 -15142 -26401 -17455 -75012 587			31231	30972	35472	42060	71342	91201	84385	70012			40.00	
5661 3776 3402 2406 2926 37133 42365 44340 -1735 -35012 AVGH 21208,662 MAXH 9700,000						Manufacture of the Control of the Co				e company of the comp	AVG	43791.31	MAX	01.152
5965 1944 3176 3426 25240			•										į	000.00
BY US REGADIVS 9050 9031 13455 11370 4653 1327 1322 77 17 1005 BY RES 1007 BY RES 1008 BY RES 1008 BY RES 1009 BY RES 1109 BY RE			33769	34028 21808	33262	37133		-26201	-19385	- 501S				
905 901 1365 11370 4653 1327 1322 77 17 17 17 17 17 17 17 17 17 17 17 17				•							The state of the s		X X	000.00
9055 9031 13465 11370 4653 1327 13991 77 17 17 17 17 17 17 17 1000 6599 17451 17542 17451 17542 17451 17451 17542 17451 17542 17451 17542 17451 17451 17542 17451 17542 17451 17542	≻	RES	8710											11.152
000 BY RES 0 0 0 0 0 0 1327 1741 1742 17400,659 10 0 0 0 0 0 0 1327 1741 1743 17400,659 5 CP 5 8 CP 5 8 CP 5 8 CP 5 8 CP 5 8 CP 5 8 CP 5 8 CP 5 8 CP 5 8 CP 5 8 CP 5 8 CP 5 8 CP 5 8 CP 5 8 CP 6 6597 64214 8 CP 7 8				13465	3.7	4653	1327	332	11	1				
######################################		6.70	A + 1	14/30	2	17004	17437	17441				in a constitution of the second	en en en en en en en en en en en en en e	
00 0 0 0 0 0 0 0 0 0 0 0 0 0 0 0 0 0		i.									AVG	7944.1	I E	
0 0 0 0 0 0 0 0 0 0		1 K	•							and the second s	A STATE OF THE PARTY OF THE PAR	And the second s	to the middle of the common termination on the common termination of t	
AVG# 97.411 MAX# 1327,234 5 CP 5 CP 5 CP 5 CP 5 CP 5 CP 5 CP 5 CP 5 CP 5 CP 66597 66597 66597 64214 CP 66597 64214 CP 66597 64597 64597 64597 64597 64597 CP 66597 64597 64597 64597 64597 64597 64597 64597 CP 66597 64197 64192 10411 31093 140725 175869 18419 16540 CP 66597 64197 64197 64197 10544 87089 84156 CP 72246 64197 64197 64197 10544 87089 84156 CP 66597 64197 64197 64197 64197 64197 64196 64196 CP 66597 64197 64197 64197 64197 64197 64196 64196 64196 CP 66597 64197 64197 64197 64197 64197 64196 64196 64196 CP 66597 64197 64197 64197 64197 64196 64196 64196 CP 66597 64197 64197 64197 64197 64196 64196 64196 CP 66597 64197 64197 64197 64197 64196 64196 64196 64196 CP 66597 64197 64197 64197 64196 64196 64196 64196 CP 66597 64197 64197 64197 64196 64196 64196 CP 66597 64197 64197 64197 64196 64196 64196 CP 66597 64197 64197 64197 64197 64196 64196 64196 CP 66597 64197 64197 64197 64197 64196 64196 64196 CP 66597 64197 64		> 0	0	•	> •	90								
COLATED COLA	*	***	*	* * *	***		***	*	* * * *	***	* * *	444444	X X X X X X X X X X X X X X X X X X X	200
H LOCAL 0		FV.					6 2	100						
0.569 17654 25160 23259 25856 42416 69057 86857 84214 1267 24432 25160 23259 25859 2589 84354 84354 12657 92643 65021 46411 31093 18674 10244 184373 165476 12655 23225 34354 35653 36279 47477 70841 87086 84356 12655 23225 34354 35653 36279 47477 70841 87086 84356 12655 23225 34354 35653 36279 47477 70841 87086 84356 12655 23225 34354 35653 36279 47477 70841 87086 84356 12655 23225 34354 35399 28750 23442 12655 23225 34354 35454 36399 28750 23442 12656 24669 51605 34641 36399 28750 23442 12656 24669 24609 24609 24609 24609 24609 24609 12666 24609 24609 24609 24609 24609 24609 24609 12666 24609 24609 24609 24609 24609 24609 24609 12667 26435 2646 26409 26409 26609 26609 26609 12668 26435 26406 26409 26409 26609 26609 26609 12668 26435 26406 26409 26409 26609 26609 26609 12668 26435 26406 26409 26409 26609		l i											The state of the s	
72946 62719 44332 30731 19657 11094 5529 10565 24059 41937 64722 104313 147925 175869 184373 165878 116577 92643 65021 46411 31093 18674 10244 AVG# 80269,554 MAX# 10565 23225 34354 35663 36279 47477 70841 87088 84356 10565 23225 34354 35663 36279 47477 70841 87088 84356 13237 64609 51605 44641 36399 28750 23442 26435 13775 2646 1337 721 =10477 =33841 =50088 =47356 26435 13775 2646 1337 721 =10477 =33841 =50088 =47356			17654		23259	25856	91020	69087	66597	84214				
10565 24059 41937 64722 104313 147925 175869 184373 165476 10565 24059 41937 64411 31093 18674 10244 184373 165476 10565 23225 34354 35663 36279 47477 70841 87088 84356 10565 23225 34354 35663 36279 47477 70841 87088 84356 10565 23225 34354 35663 36279 28750 23442 87088 84356 10565 23225 34354 3569 28750 23442 87088 84356 10565 23225 34354 1357 721 =10477 =33841 =50088 =47356			62719	io.	30731	19657	11094	5529						A STATE OF THE STA
10565 24059 41937 64722 104313 [47925 175869 184373 165878 AVG# 80269,554 MAX# 16577 92643 65021 46411 31093 18674 10244 84373 165878 AVG# 80269,554 MAX# 10565 23225 34354 35653 36279 47477 70841 87088 84356 70587 46487,091 MAX# 8PACE AVAIL, 2648 1357 721 =10477 *33641 *50088 *47356 *14605 *14605 *7641 601 6250 13558 *36237 *27609 *14605 *7641 601 6250 13558					Property of the state of the st	And the second control of the second control					y V	1	H Z H X	57.198
10565 24059 41937 64722 104313 147925 175869 184373 165878 40269,554 MAXE 116577 92643 65021 46411 31093 18674 10244 87088 84356 10565 23225 34354 35643 36279 47477 70841 87088 84356 73237 64609 51605 44641 36379 28750 23442 87088 84356 8PACE AVAIL, 8PACE AVAIL, 26435 13775 2646 1357 721 =10477 =33641 =50068 =47356	NATURA											The state of the s		
COULATED FLOW 10565 23225 34354 35663 36279 47477 70841 87088 84356 73237 64609 51605 44641 36379 28750 23442 8PACE AVAIL, 8PACE AVAIL, 26435 13775 2646 1357 721 =10477 =33641 =50068 =47356	-		24059	41937	46411	3109	147925	175869	184373	165478				
GULATED FLOW 10565 23225 34354 35663 36279 47477 70841 87088 84356 73237 64609 51605 44641 36399 28750 23442 87088 84356 AVGW 46487.091 HAXE 8PACE AVAIL. 26435 13775 2646 1337 721 =10477 *33641 *50088 *47356 -36237 *27609 *14605 *7641 601 8250 13556				And the second s							AVC		MAXM	72,522
10565 23225 34354 35663 36279 47477 70841 87088 84356 73237 64609 51605 44641 36399 28750 23442 87088 84356 8PACE AVAIL. 26435 13775 2646 1337 721 =10477 =33641 =50088 =47356 = 150088 =1600 = 1500 =	REGULA		**	ACTION AND AND ADMINISTRATION OF THE ABOVE DESCRIPTION OF THE ABOVE DES										000.00
SPACE AVAIL. 26435 13775 2646 1337 721 =10477 =33841 =50088 =47356 =1500 = 1557			23225	34354	35663	36399	28750	70841	87088	94326				
26435 13775 2646 1337 721 =10477 =33641 =50088 =36237 =27609 =14605 =7641 601 8250 13558	1 1	A V A V					And the second s				ΑV		XXX	86.364
26435 19775 2646 1337 721 =10477 =33641 =50088 =36237 =27609 =14605 =7641 601 6250 13558		,	•			- 1	Andrew Co.	and the second s				*		
				2646	1337		8250	135541	.50088	•47356		Commence of the commence of th		

		240 1840 Y			17656	17913						
	FLOOD BY	/ REG							# 9^Y	7167.737	AAX BIN BIN T	17912,509
	61 29	290 1890 72	273 7641	0	5061	1763	531	\$ 7.1				
***	· · · · · · · · · · · · · · · · · · ·	***************************************	***	*	****	AVG# 1970.67 MAX# 7640.954 AVG# 1970.679 MAX# 7640.954 AVG# INC. O.O.O.	*******		AVG	1370.675	XXX	
										K K K K K	* * * * * * * * * * * * * * * * * * *	
	5	T WE	Colombia de Colomb		A consequent system (20 to 0 in Account system (printing of the	The second secon				- And the second		
88			The second secon						de contra de composito de contra de	Variation and a second and a second and a second as a second as a second as a second as a second as a second as		
3 5		3000										
5		100000		the traditional state representation and the state of the	And the second second second second second second							
LEVEL EG LEVEL	2.000 2.000	2.000 2.000			and delegio appear hade and the weight of passions to the					e e e e e e e e e e e e e e e e e e e		
	¥0.5	CON TIME			And the second s					-		
					The state of the s	The latter is a contract of the latter of th						
3. 2. D		0000										And the second s
108		100001	The second contract of the second contract of	The state of the s		LANCE LA DELL'ANCE				The second section of the section of the sect	***************************************	
EG LEVEL	0000	2.000 2.000		The second secon				And the Company of th		The state of the s	And the second s	
	2						-					
	3		to deliberate and the second s	a total a deliberada de proposition de sente semante de sente de s				When the first the same of the				
											The second secon	
3.0	000	12000										
5	į	107438				A CONTRACTOR OF THE PARTY OF TH			The same of the sa	The second secon		
EG LEVEL		2,011				The state of the s						

	5	4 1 ME #			Account of the control of the contro							
6 3		n			-				The state of the s		the section of the Commission of Section (
	0009	12000	to de up to the second of the second of the second		70.00					Page	79	
CASEB	10450	131240	Andrew Control of Publishment Control of Con	The state of the s						2000	6 1	nal
14 N		N 0 4 6										

Page 65 Clannel Mad.

				66 000 A 000	STORI	20000	100000	menter inches and de se commente de l'extres primer inque		-	m.		00	STORE	20000	100000		And the second s	-	AGE INDEX			STORI
			71HE	M 0000 ► 80000	Z CA D	0009	12000			TIME	80		00	N CAP	0009	12000			TIME	SHORTAG		00.0	AN CAP
COPY			BTARTING	0 BY RES 3 3969 B 17907 B	AX REL CHA	0009	12000		The second control of the control of	STARTING		6 87 AES #	332 *	MAX REL CHAN	0009	12000			STARTING		5287	16972	AX REL CH
ACH FLOOD				MAX LOC 6 4 2000 6 2000 6 4 2000 6 2000 6 4 2000 6 2000 6 2000 6 2000 6 2000 6 2000 6 2000 6 2000 6 2000 6 2000 6 2000 6 2000 6 2000 6 2000 6 2000	LD.PER M	1,005	1.004					* D 00001	90870 # 86557 #	FLO.PER MA	2,004	2,003	The second secon			MAX LOC 0 4	20000	126304 #	FLD PER M
DAMAGES DE SUMMARY	The second secon		Andreas and the second	E - 2000	X LEVEL * F	2,112	8.034 a	AND THE PROPERTY OF THE PROPER		made taken ormada kan demokratika maken maken maken maken maken maken maken maken maken maken maken maken make		7 C	800 000 N.N.	LEVEL .	3,000 +	2,331 *		7,000	1	_	3.007	M. 000	X LEVEL *
COMPUTE ANNUAL FLOOD				28642 4 4 8 4 8 8 8 8 8 8 8 8 8 8 8 8 8 8 8	MAX GTG MAX	61305	122016	183321				214	90285 # 84373 *	MAX 8TG MAX	150832	317193	468025			11	- 1	285427 * 276559 *	MAX OTO MA
ED 10		*****		0000 0000 MAX X	FLD.PER	1,008	1.008	EM 846a	2 ****			× × × ×	008 009	FLO.PER	2,012	2,012	E 35 4 5 E	化有水化 門		A A			FLD.PER
4.0 US		NUMBER	A CONTRACTOR OF THE PROPERTY O	T.00.0	LEVEL *	* 000 *	* 000 *	MAX SYSTE	NUMBER			٠ ۲	2.0	LEVEL *	₹ 000 ₹	Z.000 *	HAX SYSTI	NUMBER	a production of the state of th			3,008	ו רבאבר •
5 2,0 3,0		**** FL000	and the second s	XAX XXE 3000 4000 4000 4000 4000	NIE OFO NIE	20002	10000	150000	****			MAX REG 0 *	91201 *	NIN OTO NIN	\$0000	100000	150000	**** FL00D			155287	144668 #	MIN OF G MIN
1.0°			and the second s	4		1,018	1.018	TEM STOR				7.00.7	8 6 0 0 0 0 0 0	FLO, PER	N 00 N	2,002	STEM STOR	The second secon		F. D. PER	3.007	3,009	FLD PER
TRAINING DOCUMENT FLOOD RATIOS .3			a establishe della establishe della casa a companya della companya della casa a companya della casa della casa			(CP 1)	(CP 3)	MIN SYSTEM							(CP 1)	(CP 3)	SYS SIE						and the substitution of th
TRA		And the second s		620 527 628	RESERVOIRS	1 RESERVOIR A	3 RESERVOIR C			American de la companya de la companya de la companya de la companya de la companya de la companya de la compa		Đ	4 C C C C C C C C C C C C C C C C C C C	RESERVOIRS	1 RESERVOIR A	3 RESERVOIR C					2 65 2	2 W 00 5 W	RESERVOIRS
		and the second s		999		201	203					100	25		201	. 100					200	202	

MAX NAT 0007 150 011 755 0007 150 0007 150 0007 150 0007 150 0007 150 0007 150 0007 150 0007 150 0007 150 0007 150 0007 150 0000000000	MAX REG G # FLD.PER HA 244438 # 4.007 222530 # 4.007 222530 # 4.007 222530 # 4.007 219118 # 4.009 210000 2.000 # 4.001 150000 MAX SYSTEM STG# MAX REG O # FLD.PER MA 35232 # 5.000 35232 # 5.007 35232 # 5.000 104463 2.015 # 5.00 104463 2.015 # 5.00 155949 MAX SYSTEM STG# MAX REG O # FLD.PER MA 516031 # 6.007 516031 # 6.007 516031 # 6.007 516031 # 6.007 516031 # 6.007 516031 # 6.007 516031 # 6.007 516031 # 6.007 516031 # 6.007 516031 # 6.007 516031 # 6.007
--	---

SUMMARY EXPECTED ANNUAL FLOOD DAMAGE CONTROL POINT NUMBER 43

4.3

*

Lave 67 Maljestine CONDITION FREQUENCY=FLOW=DAMAGE DATA DATA MUDIFIED CONDITIONS FLOW-DAMAGE BASE CONDITION FLOOD DAMAGES BASE 1721.30 7 YPE 1 520 04 357 83 273 38 178 59 1721.30 180.00 180.00 180.00 1850.00 1850.00 1850.00 1850.00 18180.00 14180.00 1721,30 540.14 540.14 357.83 273.38 178.59 1721.30 EXPECTED ANNUAL DAMAGES
BASE COND.COMPUTED
BASE COND. INPUT
EXIST SYSTEMEINPUT DAMAGES 57085 652 265427 065 366540 036 570854 013 COND BASE (100 0 1 13

FLOW FREG		TYPE	祖人人					The second secon	The second secon		
91201 1138	48.96	48.98									
4 222830 036 026 5 362013 013 014	-	127.51		The state of the s							
599044 ,007		138,91		A proprieta de la companio del companio de la companio del companio de la companio del la companio de la compan	manufactured by community to the conference of t		The second secon				and the second s
MODIFIED DAMAGES DAMAGE REDUCTION	271.64	271.64			The state of the s						
		ONO	UNCONTROLLED LOCAL FLOW FLODD DAMAGES	CAL FLOW FL	DOD DAMAGE					The state of the s	
1 27261 632 615		1 4 P E 1	74PE								
3 136304 .065 .051	33.07	33.07								The second secon	ment and the second second second second second
		36.88	The state of the s						desired and the second	The state of the s	and the second s
į.		111,24							***************************************		
CONTROL AT PROJECTS	279.95	279,95	a decidence of Management of the property of the second second of the second se	The second secon			ere per un distribution dell'indicate e color communicate e color co		The second secon		
REDUCTION POSSIBLE W/ TOTAL CONTROL	416.87	416.87						Warning of Arts and A	THE MEMORY OF THE PROPERTY OF		
RESIDUAL DAMAGES	145,23	145,23							The state of the s		
en institution de management de la constitution de											
The second secon						The state of the s	As a definition of the second		The second secon		
						The state of the s			to the state of th		The second secon
				Fr. William Milk States 1 C. A. C.				and deliverage of the second s	er en grant man man de ser en en en en en en en en en en en en en		A Common of the
						The state of the s					
						Andrew Address and the second	And the state of t	The state of the s			
					And the state of t	The state of the s					
								And the state of t			
		and the state of t	The state of the s					desired with the second	America and Americ	emante per un company of the designation of the des	
										And the same of th	
						The state of the s		The state of the s			
					The second secon						
			The same of the sa				The second secon		7	The second secon	***

Gage 69 Mod.

CONTROL POINT

8000000		-			The second of th			TENT THE PERSON			
									_	_	ĺ
0000000		-	1, 4		The comments with the party of the comments of		-				
-			-		-	_	- -		+	_	
400000	EXPECTED ANNUAL DAM	NUAL DAMAGES									
	EXISTING COND	OOLLARS ADA AD									
-	I MODIFIED	425							-	_	
	I REDUCTION	27.0	79		-	-				_	
-	SASED ON	e FLOnos				-			- -	-	1
2000000											
							-		_	_	
									-		
		_				· •					
10000001		_ ;				-	-		-		
_		-			* * * * * * * * * * * * * * * * * * * *					* M	
1 000008			-								
000009							_		×		
						-	-		*- -	_	-
		and management						×	-		
7000									- 		
								0	— - æ		
							-	 -	-		
					-		-				
200000	The second secon					OX 1		E .			
The second secon		a formation and make the second and			_		_	_	-		
						× -	-	The state of the s			100
1000001					×-	-	-		- -		
					* - ×	***	**************************************	*****	8 8 8 8 8 8 8 8 8 8 8 8 8 8 8 8 8 8 8	*	:
	** CHANNEL CAPACITY		i .	×-				-		-	
1 00009		-	-			-	-				
			***	3							
1 00000		The state of the s	X -								
	The second secon								_		
•	- -			_		_		-			
			-								į
20000					-						
				-	_	-	_	-	-		
-						-					
4 6 6		-							-	- -	
** 00:01									-	-	

C 0

E.

,我们的时候,我们的时候,这个人的人的,我们的时候,我们 145,23 416.87 271.64 279,95 425,18 696,82 TOTAL 73 f. 1

8

0

6

Page 71 Channel Ma.

Page 71 Mad.	With a state of the state of th																	
		GYSTEM ECONOMIC COST AND PERFORMANCE SUMMARY (EXCLUSIVE OF EXISTING SYSTEM COSTS)	TOTAL SYSTEM CAPITAL COST & & & & & & & & & & & & & & & & & & &	TOTAL SYSTEM ANNUAL OPERATING HAINTENANCE, AND REPAIR COST # # # 65.40	TOTAL SYSTEM ANNUAL COST * * * * * * * 270.18	AVERAGE ANNUAL DAMAGES - EXISTING SYSTEM 696.82	AVERAUE ANNUAL DAMAGES - PROPOSED SYSTEM 425.18	AVERAGE ANNUAL DAMAGE REDUCTION	AVERAGE ANNUAL BYSYEH NET DAMAGE REDUCTION BENEFING									
					C							The second second contract of the second sec			And the second s		And the same of th	

HECSSCS-VARIABLE DUTPUT MAR. 1975
RESS H US CPIS. # 75 PERS #100

.00 150832,00 200000,00 .00 150832,00 20000,00	000	0.00 0.00 0.00 0.00 0.00 0.00 0.00 0.0	*00 10000000000000000000000000000000000	000	000	0000	73000.00	630.00 4150.00	000	00.00
00 1 508 32 00 00 00 00 00 00 00 00 00 00 00 00 00		00000	0000		1 4		4			
0000	1 10 1 1	0000	755408		000	0000	60500	1 3 3 5 0 0	00.0.	00
000000000000000000000000000000000000000	00000	*0.00 *0.00 7000.00 37500.00	000000 000000 000000	00.0	000	0000		12280.0	00	000
70000 70000 7000000		\$2000.000 \$2000.000	20000-00 18000000	•0•00	0 M	0000	00000000000000000000000000000000000000	000	0	000
000000000000000000000000000000000000000	0.5.0	30000000000000000000000000000000000000	#0.00 100000.00 12000.00	00.00			35	NO 00	0	0000
\$0000 4.00 5000.00	0.000	21 000 0 0 0 0 0 0 0 0 0 0 0 0 0 0 0 0 0	10000.000000000000000000000000000000000	12000.00 7 3)	5.00	00.000		2660	9 9	00.00
	0.00 \$ 00.00 \$ 00.000 \$ 00.0000 \$ 00	00 \$000,00 \$000.00 00 \$000,00 \$0000.00 00 \$000,00 \$0000.00 00 \$000,00 \$0000.00	00 21000,00 00 5000,00 00 5000,00 00 5,00 00 6,00 00 5,00 00 5,00 00 5,00 00 0,00	00	00	00	00 \$000,00 00 \$00	00	00	00

-(- ((-raz is Uz	(V.				بئے۔ ن)	<u> </u>	بد - مداد ا)	Э	- A		ا ن
	231000	\$17500	204000	127500	00/19	130,73)							The second secon												e de l'annual de l	
13000.0	**************************************	24000.0	\$000°	3000 ° 0	# X > 0	1	200														The second secon						The second secon
20000.0	70000.0	\$3000.0	1000.0	0.008																							
27000.0	90000.0	1000.0	1000.0	0.00%	0.0																and the second series being a seed deleted as a constitution of the					The state of the s	And the best of the second sec
50000.0	100000.0	600000000000000000000000000000000000000	1000.0	2000	0.0																electric exist is associately and proceedings and day to						
0.0004		\$0000.0	7000.0	0.0001	0.0=																to a decident description of the constant of t						
37000 0000 0000	2000000	105000.0	10000.0	2000	0.0=																Andrews and the second section of the section of						
1 8000 2000 0 000	15000.0	0.00000	13000.0	0.0000	0.0.																Cycle for a fall control of the desired control of the fall of the						
3000 1000 000	24000.0	12000.0	13000,0	0.0000	0.0.																the state of the s						and the second s
2000.0	24000.0	12000,0	4000.0	2000.0	0.0.																And the second s					100000000000000000000000000000000000000	e de tablément i blejbun grægt table og år elektroser
5000.0	37000.0	18000,0	10000,0	1000.0	0.0.																						Special sections of the control of the section of t
1 & JUNE	2 6 JUNE	3 6 JUNE	S GUNE	S 6 JUNE																							The section of the se
Z.	N.	3	Z	3	3															entre entre en entre entre entre entre entre entre entre entre entre entre entre entre entre entre entre entre							
C	C	C	C	1 1 C	(O	c	•	C	0	· ·	ا ر	1	0	4	0	O	ا م) ())	_)

												•		000	990	The state of the s	000			00	46	}
	and the contract of the contra											O,VEARELY		50000,000	1000		50000			1000,000	5	\$000.000
		Personal Control of the Control of t									-	O BNC		B X Y E			X X X X X X X X X X X X X X X X X X X			X X X X X X X X X X X X X X X X X X X	Ja /	AXX.
						-					THE STITE OF THE S	X 7 8 A		33, 333			2833,333			;2033,333	The state of the s	2647,691
											RTING	R#12, D		# 12833			-					1
						***************************************					8TA	ПОН		AVG			# 5 A			946		AVG
	TOR																				0	
	EDP STUR	53818,24											13000			13000			13000			and the same of th
		2,04		FL000 BY	33	00							20000	To the state of th		20000			20000		0	ď
	13/31	~~		FLO	\$56,33	P							27000			1000			27000 1000		0004	
	CASERLOC	1.12		80 48	3301.81	61.40							50000			1000			20000	Mary or and change defined and the control of the c	0009	
	FLOW	0-		9					•			•				000 50					0 0 0	
	OUTFL	3850.00		3 SPACE	13531.09			****		1,00		-	1000			4			1000			
	INFLOW	000	ø	REGULATE			•	NUMBER	FLCUN	FLCUN*		9	37000			1000			37000 1000	more than a companion with a con-	000	
0189	N.	3850.00	SERVOIR	REG	21468,91	21977		FLOOD N	Z	MULTIPLIED BY		SERVING	18000		-	18000			18000		9000	
AVERAGES FOR RESERVOIRS	NATURAL	3850.00	AVERAGES FOR NON RESERVOIRS	NATURAL	23035.43	83,97	HOURS	***	4	IFLRD #			3000		A STATE OF THE STA	3000			3000		3000	
ES FOR			ES FOR				VAL IN		NFLR	IFLR		LOCAL O	2000		L FLOW	2000			4000	3	000	
1	CUM LOCA	3850.00		KOU LOCA	10755,92	11795.4	N INTERVAL		West of West of Makes to the State of S		***************************************	כתא רם			NATURAL FLO	5000 6		2	5000	30 13 41 0	1000	
BUMMARY OF	sit.	⊶• ∩	SUMMARY OF		N 3		COMPUTATION						10000						200			
8 UM	*303	and the state of t	4¥Û8	F007			COMB			The second secon		9 E			4 4 4			PEA	73	9		

Diversion	0.00.0		0000		50682.000 50000.000	存在在有效性有效性有效性	Market House reported white		100000001		142140,454		48037,969		52088,595	3000 000		18000,000 *31088,595	
	NA MAN		EXEX S		XX VH XX	***			E N I N		X X X X X X X X X X X X X X X X X X X		# E X Z V I I D		1	# ~ **		MAX XAX ENTE	
	1,552		2,663		116853.	****			28750,000		41563,282		10485.9		20634.1			365.8	
	¥ 9 9		AVGE		A VG				AVG®		AVG		Aver		AVG			AVG	
0		•						0				0					0		0
00.4		2,966		1.49671		最後の表現の表現の表現の表現の表現の表現の表現の表現の表現の表現の表現の表現の表現の		5000(70302		1 22000		28000			• 7000		. 22000
00.8		2,925		1 4 3224				70000		98889		37501		32502			-11502		.37408
000		2.902		133307				90000		134857		45006		7485			13515		# 4 4 0 0 0 0 0 0 0 0 0 0 0 0 0 0 0 0 0
00.		2,693		119918) A		100000		142140		48038		52089			13089		5911
200		2,448		921.25		100		57000		91843		28014		29746			12530		5470
N		2.975		74298		K.		20000		39056		00		24596 11822			9116		2 VI 80 VI 10
 		3.000		55450				9000		11338		00		17931	-		11662		3536
	and the second	3,000		20000	•			000072		28191		00		6028 27585			14972	97.6	8 8 8 8 8 8 8 8 8 8 8 8 8 8 8 8 8 8 8
700		3,000		STURAGE 50000		~ C	LUCAL 0	3000	NAYURAL FLOW	30147	STON G	00	ATED FLOW	4167	The Control Administration of the Control of the Co	CE AVAIL	16833 1	87 FG - 8 30 8 3	1167
70	LEVEL	2.000 Z		50000 50000 50803		N	T ₩NO	2000 \$7000 2	NAYUR	3000	DIVERSION	6187	REGULATED	3000		0 SPACE	18000 88256	2	•
•=	# # # # # # # # # # # # # # # # # # #	~~		×		- 41	P 25		**************************************	1 2 4	PCR	-[~ <u></u>		2 H			

FLOID BY RES

1555 464 847911.405		0. YEAR 19 0.			105000,000		105000,000		105000,0001		12000.000 0.000		4.020 .010		8000°S	36 76
# # # # # # # # # # # # # # # # # # #					E E		M M M M		MAX		E E		E W K K K K K K K K K K K K K K K K K K K		H SI XX XX XX XX	Lay!
AVGR =9874.342		STARTING TIMES HOURSIZ,DAYS 4,MONS			AVG# 28050,000		AVG. 28000,000		AVG# 25000,000		AVG 4 4465 S408		AVG# 2,453		AVG# 2.230	AVG# 250892.066
**********				24000		24000		24000				4,00		2,309		302623
				33000 2		33000 2		33000 24				00.4		2,291 2		200724 302
****	~			1000		45000		1000		000 23		000.		2,266		274360 310063
*****	>		The second secon	2000		60000 2000		6 0000		12000		00.		2,32		252045 315517
*	SEGVED		• N	3000		78000		78000		12000		100		2.187		320476
在			9	105000		105000		105000		12000		N		2.126 303		163619 324939
**************************************	P 33	3	9074230	00006		00000	The state of the s	00006		11380		80°0		2.048 2.348		327914
· · · · · · · · · · · · · · · · · · ·	OJR C (CP			12000		12000		27000		12000	•	00.		2,011		323451
信仰を含まる	S RESERVOIR		COM LOCAL 9	12000	NATURAL FLUM	1,2000	30	6000	OUT FLOW	0009	CASE #LOC. TYP	4,00		2,000	STORAGE	317501
· · · · · · · · · · · · · · · · · · ·	30.		4no	3000		3000	2	3000	DU1	3000	25	00.8	LEVEL	2,000	EOD	100000
*****	207 ****		4 E.R.	- =	PER	7=	α ω	-=	PER	-5	8.8	-=	PER	-=		

ر نون 	Unera	92449.20	TINE NAME 662		MAXE 194036,091		MAX 83778.693		MAKE 27000,000 MINE E18778,693		MAXH 17755,560		MINE SANDOS SEA	The state of the s		HAXE 67316,106			MAX# 187631,160	
The same of the sa		35853.070 M			76784.776 H		31428, 338 A		3571.662 H		-4424,739 XA		**********			39319,888 HA			80279.898 MA	
		AVGM	100		AVG		AVG		AVG		AVGE		**********			AVGR			AVG	
The state of the s	73485			136997		37563		=2563		-35921		-35921	· · · · · · · · · · · · · · · · · · ·		97316		And the state of t	172652		- 1
	87908			175045		44372		-9372		•43537		-43537	4 4 4 4 4 4 4 4 4 4 4 4 4 4 4 4 4 4 4		87279			187631	diameter and the second	
	42440			194036		48669		-13669		17756		0 1190	4 4 4 4 4 4 4 4 4 4 4 4 4 4 4 4 4 4 4	2. 1	63470 5792			172097		
	62695			173798		36644		13257		16901		*26051	****	8y =1	16588 11959			20104		
	31171			144277		21.73		3207		13414		00	1 4	SERVED BY	23150 20706			32794		
	19311			31355		30746		10761		100 100 100 100 100		0			31940		The state of the s	57711		
	17171			10167		30288		2112		13117		•••	有		24965 44865			38112		
•	39197		X	32398 59185	MO7	29898		5102	\$010*	7870		873	***		17509		3	96295		•
	62180		NATURAL FLOW	10694	REGULATED FLOW	53779	SPACE AVAIL	24306	BY US RES,DIVS	4528	A > B C C C	07	***	S do	6361 75315		NATURAL FLOW	121279	DIVERSION D	<
5	4000		LAN	105261	AEG	39137	8	27000	8 0	4000	F1.000	05150	· 在 · · · · · · · · · · · · · · · · · ·	5 207	5000 78389		NAT	142220	010	•
53	-=		968	-=	i ii	-=	# # #	-=		-=	828		# # # # # # # # # # # # # # # # # # #		-=		PER		9	•

	1 44050 5437 2 26000 2655 1 2000 2055 1 4000 408 1 4000 408 1 4000 408 1 434359 2094	57419 -14479 -20419 -7120 -7120 -7120	3366 8268 3066 3066	2	OP OF OF OF STREET	100 00 00 00 00 00 00 00 00 00 00 00 00	25017 25017 4	20 0 0 0 0 0 0 0 0 0 0 0 0 0 0 0 0 0 0	45500 -41607 -41607		G# 36199,5	TH TH TH TH TH TH TH TH TH TH TH TH TH T	27418,767 R 28000,000 R 28000,000 R 286106,189 R 241806,887 R 241806,887
0 5 5 5 1 1 1 1 1 1 1 1 1 1 1 1 1 1 1 1	28000 2655 1 28000 2655 1 24000 408 1 24359 2094	111. 14479 -20419 5012 -7120 -7120 -7120	3766 3766 3066 3066 3066	8	0 0 0 0 0 0 0 0 0 0 0 0 0 0 0 0 0 0 0		#10 14 1 1 1 1 1 1 1 1 1 1 1 1 1 1 1 1 1	0 0 0 0 0 0 0 0 0 0 0 0 0 0 0 0 0 0 0 0	-41607 -41607		GE 5000,4	XX	27418,767 28000,000 28000,000 286106,189 286106,189 286106,189 286106,189 286106,189 286106,189 286106,189
010 - 17374 - 2019 - 10031 - 2015 - 3150 - 3	28000 2655 1 28000 2655 1 4000 408 1 34359 2094	11679 120419 5012 1,0108 1,010	3766 3766 3066 3066 3066	8	000 000 000 000 000 000 000 000 000 00		25017 25017 25017 25017 25017	40 40 40 40 40 40 40 40 40 40 40 40 40 4	41.607		5. 50199.5 GE -9103.7	XZ	28000.000 28000.000 28106.189 28106.189 28106.189 28106.189 28106.189
1 2800 2855 1413 2800 280	28000 2655 1 27030 2737 1 24300 87 US 1 24359 2094 1 34359 2094	11479 12479 2012 5012 7120 7120	3766 8268 3066 3066	12	O O O O O O O O O O O O O O O O O O O		#11 0 0 0 0 0 0 0 0 0 0 0 0 0 0 0 0 0 0	40640	-1100 -1100		G# 65120.4	XZ XZ XZ XZ XZ XZ XZ X X X X X X X X X	28000°.000 RECOGNO.757 RECOGNO.189 RECOGN
0 0 Y 1374 - 2041 - 1093 - 215 - 2561 - 2052 - 5105 - 2561 - 2040 - 2000	1 28000 2655 1	14479 420419 5012 87120 97120 97120	3766 3066 3066 3066	2	0 1 0 0 8 0 0 8 0 0 0 0 0 0 0 0 0 0 0 0		25017 25017 25017 25017 25017	400 400	-41607		G# -5120,4	XZ XZ XZ XZ XZ XZ XZ XZ XZ XZ XZ XZ XZ X	28000.000 28000.000 28000.189 28000.189 28000.000 20000.000 20000.000 20000.000
000 0000 5912 6260 12209 10550 22153 225170044041607	11 -34359 -2094	5012 =7120 =7120 =7120	30 66 6 8 8 8 8 8 8 8 8 8 8 8 8 8 8 8 8 8	0 1	ON 00 44 40 00 00 00 00 00 00 00 00 00 00		25017 25017 25017	40640	1800		G# 65120 5 2 1 2 1 2 1 2 2 2 2 2 2 2 2 2 2 2 2 2	XZ XZ XZ XZ XZ X X X X X X X X X X X X	28000.000 RECOOL 00.000 RECOOL 000 RECOOL 000 RECO
0 by us Res,0193 100	11 4000 408 11 -34359 -2094 11 -34359 -2094	5012 -7120 -7120 -7120	3066 3066 3066 3066	0 S	00 44 44 64 64 64 64 64 64 64 64 64 64 64		25017 *******	400 400 400 400 400 400 400 400 400 400	1.607		G# -3120.3	XZ XZ XZ XZ XZ XZ XZ XZ XZ XZ XZ XZ XZ X	## ## ## ## ## ## ## ## ## ## ## ## ##
100 100	#34359 #2094 FLOOD BY	2012 2012 00 0 0 0 0 0 0 0 0 0 0 0 0 0 0 0 0 0 0	5266 3066 3066 3066	0 2 0 2 2 2 2 2 2 2 2 2 2 2 2 2 2 2 2 2	0.00 0.00 0.00 0.00 0.00 0.00 0.00 0.0		25017 25017 25017 25017	40640	*41607		G# -9103.7	XZ XZ XZ XZ XZ XZ XZ XZ XZ XZ XZ XZ XZ X	######################################
7.000 BY RES CUM TIMES CUM TIME	FLUOD BY		3066	O # # # # # # # # # # # # # # # # # # #			25017		N	X	G= -5120,3	X	######################################
TUDO BY RES CUM TIME I AVE 2000 CUM TIME Z COUNTIME Z	1 = 34359 = 2094	-71.20 -71.20 -71.20	3066	O 10 10 10 10 10 10 10 10 10 10 10 10 10	00 8		1 O 4 0 0 0 0 0 0 0 0 0 0 0 0 0 0 0 0 0 0	0 0 0 0 0 0 0 0 0 0 0 0 0 0 0 0 0 0 0 0	0 0 0 0 0 0 0 0 0 0 0 0 0 0 0 0 0 0 0	X	6 -9103.7	X I I I	M WOOS 677 W WOOS 8 W W W W W W W W W W W W W W W W W W
359 =20942 -7120 3046 2943 0 0 0 =25017 -40680 -41807 AVG -9103,716 MX* 3065 673 CUM TIME	#34359 2094	-7120 -7120	3006	0 m	00 4		25017	0 4 0 4 0 5 0 7		N	G# # # # # # # # # # # # # # # # # # #	WAXX	# # # # # # # # # # # # # # # # # # #
CUM TIME 2 1 1 1 1 1 1 1 1 1 1 1 1 1 1 1 1 1 1		# # ## ###############################		**************************************	4	4 4 4 4 4 4 4 4 4 4 4 4 4 4 4 4 4 4 4				X	69103.7	X Z & X Z &	3065.673 8 421805.829 8 8 8 8 8 8 8 8 8 8 8 8 8 8 8 8 8 8 8
#HINE = 11006, Bay 1		* * *	***		4	**			1			2 8 8 5 8 8	から できる できる できる できる できる できる できる できる できる できる
CUM TIME 1 -1000	教徒在教育女女女女女女女女女女女女女女女女女女女女女女女女女女女女女女女女女女女	# W	3										
*1000 *1000 1000 \$3000 1000 \$3000 5,000 \$2,000 5,000 \$2,00								And a fine of the state of the				-	
1000 *1000 1000 3000 50000 100000 50000 2,000 2,000 6,000 2,000 6,000 2,000 2,000 2,000 2,000 2,000 2,000 1,1,1	-	•			The second secon		-	CALL DE LA COLUMN	The state of the s				
1000 10000 2,000 2	0000	1000											and make to be seen and the second control of the second control o
2,000 2,000 2,000 2,000 2,000 6,000 2,000 6,000 2,000 6,000 2,000 6,000 2,000 2,000 2,000 2,000 2,000 2,000 2,000 2,000	1000 50000	3000 0000											
2,000 Z,000 2000 6000 2000 6000 2000 6000 2000 100000 2,000 2,000 Z,000 2,000	2,000	000											To a temporary or a t
-1000 -1000 -1000 -1000 -1000 -1000 -1000 -1000 -1000 -10000 -1000 -1000 -1000	2,000	000	The second secon										
-1000 -1000 -1000	II HOO	I W	N									The statement of the st	
-1000 -1000 2000 -1000 2000 -0000 0.03 .03 2.000 2.000 2.000 2.000													
2000 6000 2000 6000 2,000 2,000 2,000 2,000 2,000 2,000	1000	1000								AND AND ADDRESS OF THE PARTY OF			
\$0000 100000 .03 .03 2.000 2.000 2.000 2.000	2000	6000											
2.000 2.000 2.000 2.000 CUM TIME:	50000	0000		a notation of a deposition of the state of t									
CUM TIMES 3	000	000			-				Appropriate the state of the st				
CUM YTHE.				The second secon									•
	I ↓ WOO	# H	P									T.	d
		90							-			(4

		-	A C C C C C C C C C C C C C C C C C C C	STORI	50000	100000		-	X 000	STORI	30000			-	AGE IND 0 0 0 0 0 0 0 0 0 0 0 0 0 0 0 0 0 0 0	STORI
-		TIME	8 0000 0000	AN CAP	0009	12000		71 ME	0000 H	N CAP	0000			TIME	E O O O O O O O O O O O O O O O O O O O	N CAP
# > dO 0		STARTING	# 0000 M M M M M M M M M M M M M M M M M	AX REL CH	0009	12000		STARTING	# # # PO # # # # PO # # # # PO # # # # PO # # # #	MAX REL CHAN	0009			STARTENG	# G BY REG # # #45001 # # #45955 # #	MAX REL CHAN
-EACH FLOOD		A PROPERTY OF THE PROPERTY OF	MAX LOC 0 = 27735 = 26195 = 4	FLD.PE	1,005	1,004			MAX LOCO G 4	* FLD, PER .	# 200¢				MAX LDC G 1 1 1 1 1 1 1 1 1 1 1 1 1 1 1 1 1 1	* FLD.PER !
IAL DAMAGES			1.000 1.000 1.000	MAX LEVEL .	2,112 +	2,058			0000 0000 0000 0000	AX LEVEL	S.000				FLO.PER 3.007 3.0007	MAX LEVEL
COMPUTE ANNUAL			* * * * * * * * * * * * * * * * * * *	MAX STG	61308	138256			NA 4 4 4 4 4 4 4 4 4 4 4 4 4 4 4 4 4 4 4	MAX 816 X	150832	874			213211 # 213211 # 241054 # 281447 #	MAX STG
4.0 USED TO C	4 × 4 4 4 4 4 4 4 4 4 4 4 4 4 4 4 4 4 4		1,007 1,007 1,008 1,008	EVEL	.000 × 1.008	* 000 * 1.009	ex tul 30		N N N N N N N N N N N N N N N N N N N	LEVEL * FLD.PER	N + 000°	SYSHEM SHOP	***** **		7.00.00 3.000 3.000	LEVEL * FLD.PER
01VERSION	***** FLDOD N		7AX REG 0 8 4 6 6 6 4 6 6 4 6 6 6 4 6 6 6 6 6 6 6	STG MIN L	20000	\$ 00000 PA	**** FLOOD N		XX XX XX XX XX XX XX XX XX XX XX XX XX	MIN OTO MIN	50000 2	¥ 0000	00074 ****		HAX REG 0 ** 97490 ** 92719 **	MIN 846 MIN L
CN.			1.0008 1.0013	FLD.PER	1,018	STEM STGR			# 1000 000 000 000 000 000 000 000 000 00	FLO.PER	2.003	SYSTEM STG#			7 LD	FLO.PER
FALL RIVER BASIN TRAINING DOCUMENT FLOOD RATIOS .3					A (CP 5)	SAS ZEE				Mahada and a second and a second and a second as	A (CP 1)	NIN				-
			M 2 W	1	1 RESERVOIR	3 RESERVOIR			N 3 IS	RESERVOTAS	S RESERVOIR		•		M 2 W	RESERVOIRS
			0000		207	201			355		207				555	and the second s

3,65			QDOTA SEEKS	NUMBER							
									START	HE TE	
- 42		F.O.9ER	X	=	MAX NAT (100		8 8	SHO .	AGE INDE
	* A & O	4,009	170999	33		* #	0000	164898	* *		000
€ 60	REBERYDIRS	FLO.PER	SIE OLO SIE	LEVEL * FLD	FER	MAX 8TG MAX		1		AN CAP	STORE
•	RESERVOIR A (CP 1)	4,001	\$0005	2,010 *	4,007	150832	_	7	9690	3	8
OC.	RESERVOIR C (CP 3)	4,001	102975	2.005 a	4.015	168565	2,754 *	=	12000	12000	100000
[HIN 8Y	97EM 816	153966	MAX SYSTEM	876	744723					1
- 1							92.				
1			#### F.COD	NUMBER	***						
, .									BTART	ING TIME	-
2.5		10.8 0.00	MAX REG D .	97	•		0. 8. 8.		OK U	SHORT S T DES	AGE INDEX
CHEN	2 0 0 0 0 0 0 0 0 0 0 0 0 0 0 0 0 0 0 0	5.009 5.010	291940 *	8.000 8.000	582106	* # MO		277348	1000		
	RESERVOIRS	FLO, PER	MIN 876 MIN	TEVEL . FLD	4	X STG MAX	د	=	هـ ا	CHAN CAP	970
- -	RESERVOIR A (CP 1)	\$.001	\$1488	2.015	5,007	68236	3,354	5,007	120542	•	
2	RESERVOIR C (CP 3)	5,001	104463	2.007	5,011 7	55408	3,000 *	5.012	35949	12000	100000
	TIN 8Y81E	STEM STOR	155949	MAX BYBTEM	876# 9	923644					1
			90074 ****	NUMBER 6							
1.									START	RTING TIME	•
	1 1	FLD.PER	MAX PEG 6		2		1 P	HAX LOC 6	# 0 B V B E	9 HORT	AGE IN CONTRACTOR OF CONTRACTO
230-1		6.000 6.010	\$10000 \$00001 #		776144	1	9.009	369797	4 .55		
_	REBERVOIRS	FLD. PER	MIN 876 MIN	LEVEL * FLD.	D.PER MAX	X STG MAX	LEVEL	5	MAX REL	CHAN CAP	STORE
	REBERVOIR A (CP 1)	100 9	\$1983	2,020 *	6,007 1	91183	3.821 *	6.007	163629	6000	50005
	RESERVOIR C (CP 3)	6,001	105950	2,009 *	6.008	781273	3.106 #	•000	136168	12000	100000
	第14年 10日 10日 10日 10日 10日 10日 10日 10日 10日 10日									(

C

1

1

EQ INT BULH TYPE I TYPE 12	10.64 10.68 10.80.86 80.86 80.95 95.42 95.42 95.417 95.417 95.417 95.417 95.417	and the property of the state o		. A. F. P.				 A distribution of the property of the control		
				1 1 1 0 0 E	o constitue	S FLUUD DAMAG	90 11			
				1 4gA	706					
				10.64						
				5° 0°				The first program and the special control of the state of the special control of the specia	the relative commence of a second sec	THE RESIDENCE CONTRACTOR OF THE RESIDENCE
				42.90						
				78.09			Marketin and second control of the second control of	 and the second s	· · · · · · · · · · · · · · · · · · ·	
				95.45						
				127,53					AND AND A MANAGEMENT OF THE PROPERTY OF THE PR	
		A 4 4 4 4 4								
		EDUCTION	278.87	278.87						

. 17.						22.		1 4 1 1					_													
-							τ.				1				1						1			-		
																					-					
															-									1		
									1																	
																								-		
																			-							
			- 1																							
						.																				
			0.00																							
													The same same same same same same same sam													
			. :									-												and the same		
									- .																	
90									HAGE																	
AMAGE									00																	
CONDITIONS FLOOD DAMAGES									OLLED LOCAL FLOW FLOOD DAMAGES																	
F L0			-						#10H																	
SNOI									CAL																and the second	
LIQNO									01 0																	
	الد 2 2	The second second							ROLLE		11 2 2	-								. 1-				Accessed to the contract of th		
JIF I		Commence of the contract of th							UNCONTR				and deposits													
ž	10.64	0.58		2 4 5	7.53	70	278.87		2		4 4 4 4 4 4 4 4 4 4 4 4 4 4 4 4 4 4 4 4	66.49	 	7.88	08.25	925.75		171.07	7.80							
•	-	o C		0 0	12	9	2			•		16	_	- 400	01	52		1.7	107							
	E 4	58	0	22	53	20	87				, m	0 1	u cr	. oc. } oc.	er No	7.5		0.7	00							
	10.64	90	2 4 U C	S E	127	417	278.87			i.c.	****	166,40	e n	oc.	80	523		171.07	-107.							
	- 20		C 11	. 20			-								_											
PROB	2 0	.279	0 0		.01	MAGE	0110			084	- C	27.0		017		JECT:	31816	30	DAMAGES							
EXCO	 	34	200	200	000	D DA	DAMAGE REDUCTION			EXCO	951	134 .279	700	013	00	PRO	P08	CONT	į.							
ط لطا 1		0.	- o	0	62	IFIE	AGE		-	ىد 3	32	2 0 4 E	. 60	87	369797	Y 1	TION	TAL	RESIDUAL					-		
-	33167	537	700	2010	5196	MOD	DAM			2	32.0	92440	879	2773	3697	CONTROL AT	EDUC	W/ TOTAL CONTROL	A E							
	-				•						•	~; ×				03	Q.	*								
												45		٠.												

0.00					EXCREDENCE	FREGUENCY							
100000001	9.99.8 99.8 99 		06 56	80 7	S = = = = = = = = = = = = = = = = = = =	N	20 0	0		2	50 0000	200	
8000000													
0000000		集を展演を含まる。 - 1 1 1 1 1 1 1 1 1 1 1 1 1 1 1 1 1 1 1											
4000000	EXPEC	NUAL	AMAGES DOILARS										
	EXISTING COND		400										
	_	1 9	ğ .							-		- -	
2000000	*****	· · · · · · · · · · · · · · · · · · ·	*************									a de la companya de l	
10000001	\$ 0 0 0 0 0 0 0 0 0 0 0 0 0 0 0 0 0 0 0	# # # # # # # # # # # # # # # # # # #	*	- B - B - B - B - B - B - B - B - B - B	********		*** F4.4.5	******	******			- X - X -	
000000											× -		
000009			35.0							× 0			
										- ×			
- 000007 S									-				
									x	- E			
	 							x -				 	
E 200000								 0x					
							×-						
100001			******	*		×-	- 5		**************************************				
80000			-		-*			L_					
00009					č					-			
				× -				-			-		
- 0000m	**** CHANNEL CAP	APACITY	- *	 ×-									
					 *								
				 								 	
- 00002													
00001	· · · · · · · · · · · · · · · · · · ·												

0 RESIDUAL -107.80 171.07 276.87 525,75 417,95 696,82 TOTAL (0 1 **C** (0 €" C (" 7

-C	c (5 6	E	Č					C	. (()	(,	Q.)	المسا	ن سند		a)	
17														-						-				
Jage 85 Direction																				-				
353																								
J.									•															
													The same of the sa											ì
					704.84			.87		46.														
					704			276,87		e425.97														
		2	0000	91.19		28.000	84.418																	
		STS)	10520.00			76.9	=			ENEFTT														A Section of the con-
		RMANCE TEM CO	*			I.	на			TION B														
		PERFO	# # # # # # # # # # # # # # # # # # #	•	を を を を を を を を を を を を を を を を を を を	6 8787	TBY8 C			, REDUC														See to sale gallenger school
		EXIST		REPAIR COST	•	EXISTI	PROPOSI	UCTION		DAHAG														Commission of the control of
		OHIC C	L C087	OPERA	COST	8	628	GE RED		EH NET														Control of the Contro
		SYSTEM ECONOMIC COST AND PERFORMANCE SUMMARY (EXCLUSIVE OF EXISTING SYSTEM COSTS)	CAPITAL COST *	ANNUAL E. AND	EM ANNUAL COST	IL DAMA	IL DAMA	IL DAMA		1848 1														S. Methodological and S. S.
		8 4 8 4 1	II W	TOTAL SYSTEM ANNUAL MAINTENANCE, AND	の人の人に出	AVERAGE ANNUAL DAMAGES - EXISTING SYSTEM	AVERAGE ANNUAL DAMAGES - PROPOSED SYSTEM	AVERAGE ANNUAL DAMAGE REDUCTION		AVERAGE ANNUAL SYSTEM NET CAMAGE MEDICITION SENSEMENTS														
			TOTAL SYST	TOTAL	TOTAL SYST	AVERAG	AVERAG	AVERAG		AVERAG														Her School Selfe
																								Philosophic and Philosophic and
																								a et a maria militaria di Sanggiano.
																								ediatelloriscomozóg přetove.
-C C	C	e	6	0	0	e	c		C	ا ص		O	(റ റ	(7		7		1 1	, ?	- ()

HEC-SC-VARIABLE GUTPUT HAR, 1975 RES, # 35 CPTS, # 75 PERS, #100

\$100.00		18.00	4.00	4.0 USED	10 601	ANUAL DAM	0.0•	ಿ	0	90	
\$\$\text{\$\				0.5		o m	00.4	00		00	00
#M8 ##0 0 0 0 0 0 0 0 0 0 0 0 0 0 0 0 0 0			00.0	00*0	50000.	18081	200000.00		7.7.00	The second secon	
		4 c	00.0008	00	00000	0.00	00.00	0			
\$\frac{10000.00}{4.00}\$ \$\frac{10000.00}{4.00}\$ \$\frac{10000.00}{10000.00}\$ \$\frac{10000.00}{10000.0		2000 000	00.0009		6000	0.00001	200000.00	0.0	•	00	0(0
100000 00 0000 00 0000 00 0000 00 0000 00 0000	5		00.0.	C	0.0.	0.0		0.0*	0.	0.0	
10000.00	00.	1	02.	300	0.0		00	00	000	000	000
100001.00	00.5	21000,00	00.0*		0.0=	0.0.				6	
12000000 0 0000 0 00000 0 00000 0 00000 0	90	7 00	*	• .}	0.0	0					20
12000.00 1000000: 0 100000.00 100000.00 100000.00 100000.00 100000.00 10000.00 10000.00 10000.00 10000.00 10000.00 10000.00 150000.00 150000.00 10000.00 10000.00 15000.00 15000.00 10000.00 15000.00 100		000	020	•	0.0	0	•	0.0	0	•0•	0
10000,00 12000,00		000000	00.0-		100000	755406		6		0.0	
12000,00		00.0	00.00	0.00	0.08		0	0.0	•	0	
12000,00	and the second second	10000,00	12000.00	16000.0	300000	0000	20000	5000000	0 0		0
\$5000.00		12000,00	00*0*		0.0.	0.0.		0	0.	0	•
\$5000.00 = 0.00	3	9) 4,00	~	10	0.0	0.0		00	0 1	00	0
S		35000.00	•0•00	0.0	0.0-	0.0	0.0	0		6	6
(\$\frac{120.00}{120.00} \)		5.00	02.	. 10	0.0	0.0	000	0		\	
		35000.00	00.0	0.0	0.0	0.0		20			0.1
			0000			0.0	90	0 0	0		00
28800.00		696,82)	00.0	0	0.0.	0.0		20	•		• •
\$8000.00 \$5000.00 \$25000.00 \$25000.00 \$0000.00 \$0000.00 \$14000.00 \$0000.00				• •	~••	•••		3 0	0=	30	ne
\$7000.00 \$5000.00 \$180.00 \$380.00 \$1350.00 \$40000.00 \$00000.00 \$15		28800	35000.00	•	20200	0.00509	73000.0	0.00006	114000	00 1300	-0
37000.00		2660.	8000.00		12280.0	50000	630 0 640 0 641 50 0	90000°0	1.250	000	000
2 NCPTE 5 NCPTRE -0 2000.0 4000.0 37000.0 42000.0 5000.0 1000.0 3000.0 15000.0		37000.00	00.00	0.0	•	0.00	0	0.0.	0.	00	
Z NCPTE S NCPTRW -0 -0.0		00.0	0.00	6	0.0	0.00	0.0	9	0	00	
NCPT# S NCPTR# *0 1000.0 2000.0 3000.0 18000.0 37000.0 42000.0 50000.0 27000.0 20000.0 13000.0 3000.0 3000.0 3000.0 4000.0 4000.0 5000.0 2000.0 3000.0 4000.0 5000.0 20000.0 3000.0 20000.0 15000.0 3000.0 20000.0 15000.0 3000.0		00.00	00.0-	* * - C		0.00	00	20	0.		-
1000.0 2000.0 3000.0 3000.0 18000.0 37600.0 1000.0 1000.0 27000.0 13000.0 13000.0 1000.0 1000.0 1000.0 13000.0 8000.0 100	i		NCPTRE	0.		The state of the s				Flood	Forecasti
2000.0 3000.0 4000.0 6000.0 20000.0 57000.0 100000.0 70000.0 50000.0 3100	<u>س</u> 2	1000.0	2000°0 4000°0	-	0000.0	1000	0 50000. 0 1000.			0	nge 36
	M Z	37000.0			000.0 200	00.0 57000.	100000	000	0000	00000	3100

	-	•			casti	عمونا	>					7						T I Managed to a series made on					- Alleman - Alle	STATE OF THE PARTY		Action control				
	00000	127500	61700	dae 87	rad toreca					The second secon		remain the second of the secon						the same and the same of the s						control or space of a financial section of a submission section	AND THE PERSON NAMED IN COLUMN TWO IS NOT THE PERSON NAMED IN THE PERSON NAMED IN THE PERSON NAMED IN THE PE				The second secon	
0 • 0 0 0 0 4 4	# 2000#	2000.0	* S		Flood											And the same of th	emanuscular manuscular surface	And the second s												*
	1000.0	2005							e de la companya de l	e de de la companya del companya de la companya de la companya del companya de la companya del la companya del la companya de																				
1000	5000	8000 8000 8000 8000	0.0																								Marketin and American Control of the			
2000,0	1000.0	2000°0	0.0															/								The state of the s	The second secon		The state of the s	
3000.0	7000.0	\$000.	0.0.															The second secon			Walter to Charles with the second statement of the sec		THE COLUMN TWO IS NOT THE COLUMN TWO IS NOT							•
0.0009	1000004	20002	0.0																	The same statement of the same statement of										
0.0000	13000.0	60000	0.0=						The second secon																					
12000.0	13000.0	9000.0	0.0.																											the same of the sa
12000.0	25000.0	12000.0	0.0.																									A Desiration of the Control of the C		
18000,0	1000000	1000.0	0.0.																											
	• JUNE	6 JUNE																				and the same of th				and the second s				And the state of t
And a second sec	Z	2	62 -0										•	and the second s	and the state of t							Manufacture and published and and an artist of the second and an artist of the second and artist of the second artist of the second and artist of the second artist of the second and artist of the								
		C				(C			C			C					0			O.	*)	•	!	•

	THE THE PERSON NAMED IN COLUMN TWO IS NOT THE PERSON NAMED IN COLUMN TWO IS NAMED IN COLUMN TWO IS NAMED IN COLUMN TWO IS NAMED IN COLUMN TWO IS NAMED IN COLUMN TWO IS NAMED IN COLUMN TWO IS NAMED IN COLUMN TWO IS NAMED IN COLUMN TWO IS NAMED IN COLUMN TWO IS NAMED IN COLUMN TWO IS NAMED IN COLUMN TWO IS NAMED IN COLUMN TWO IS NAMED IN COLUMN TWO IS NAMED IN COLUMN TWO IS		The second secon		and the second s	The state of the s				0 612	vita i		000.00		50000.000	000*00	Victorian Constitution Comments	\$000,0001		9658.432)
							and the second s		-000 中国1000 中 日 日 日 日 日 日 日 日 日 日 日 日 日 日 日 日 日	S VEARELO			MINE 1000	to control of the second secon	MAX			# X II X		HAX	,
										STARTING TIMER HOURSES, DAYS 4			AVG# 12833,333		AVG# 12833,333			AVG# 12833,333	The state of the s	AVG# 2647,691	
œ										5.2			AV		A A		And the second s	NA NA	man and a second principles of the second prin	AV	
EOP STOR	58715.16								· · · · · · · · · · · · · · · · · · ·			00083		13000		en entre en en experienció en entre en entre en entre en entre en entre entre entre entre entre entre entre en	13000		9658		
LEVEL	2,09		FLOOD BY	328.84 0.00 0.00					******			00 Z0000		00 20000			00 2000		0009		
CASEFLOC	1.12	•	80 V8 0	3577.67					化物物物物物物物物物物物物物物物物物物物物物物物物物物物物物物物物物物物物	5		50000 27000 1000 1000		50000 27000 1000 1000			\$0000 27000		6000		
DUTFL.DW	7911,42		G SPACE	8797.13 13680.69 . 1 15572.64			****		1.00	a	.	1000		1000			1000		00009		
INFLOW	3850.00	OIRS	REGULATE	12202.87 21319.31 21427.36		•	NUMBER	NFL CONS			SERVING	00 37000 00 1000		00 37000 00 1000		teads of the same and the same	00 37000 00 1000		00000		
NATURAL	3850.00 8400.00	NOW RESERVOIRS	NATURAL	12474,98 12 23035,43 21 24083,97 21		HOURSE		_ sr			al Po	3000 18000 3000 2000		3000 18000 3000 2000			3000 1800		3000 2000	m (action a second property specimen) because it is a second property specimen of the second p	
CUM LOCA N	3650,00 38	AVERAGES FOR	CUM LOCA N	8625.00 124 0755.92 230 1795.97 240		INTERVAL IN	- 1	NFLRD.	本在本本本本本本本本本本本本本本本本本本本本本本本本本本本本本本本本本本本本	K 100 100 100 100 100 100 100 100 100 10	JH LOCAL B	2000	NATURAL FLOW	4000		INFLOW	2000 4000	OUTFLOW	4000		CASEBLUC. TYP
3	20	BUMMARY OF AV	3 .001	20-		COMPUTATION	1111		***		MOD U	5000	**	1000		3	5000	20	5000		3

4.050	89 d Forecasting	3,000 2,000		150832,000 50495,875	***			00000.000	1500,000		142140,434			100000,000			19000.000			7540.578	00000			7540.578	
E E C	A Repo	S K K K K K K K K K K K K K K K K K K K		Z X X Z Z Z Z Z Z Z Z Z Z Z Z Z Z Z Z Z	****	And the second s		MAX	# Z		MAKE			T WAY O			N X X X				# Z H X			# ZUE	« « « « « «
2.022	Collinson	2,68		AVG# 119176,604				28750.000			41583,282			31064.920			-10084-520			2314.520				1024,991	
A V 6	American de la companya de la compan	AVOS		I #9AY				# 0 A W			19A!			AVG			AVGP -			AVG				AVG	
	3,000		150832		情報を存在の有限を受ける。 「「「「「「「」」」」 「「」」 「「」」 「「」」 「」」 「」」 「」」		\$0000			70302			51610			• 30610			0191			1610		AVG# 10026-0408 TAK# 1450-0408 0000 TAK# 1000000000000000000000000000000000000	
	norman marconi recini de la militario.		149175				70000			98809			10000			-49000			•			•			
	2.905		139257				1500			134857			7465			\$15K!			8968 8488			0	•		
	2.926		125869		A		100000			142140			100000			13088			0 ZI 0 6			0	0		
	2.90		101075		SERVED		37000			91843		100	\$7000 8472			12528			5472			0	В	***	
	2.978		90248				2000			39056			11835			\$910 0001			2815			0	a		
	3,000		150613	· · · · · · · · · · · · · · · · · · ·			15000			11338			18007			15000			3007			0.0	>		
	3.000		52975	***			24000		3	16182	80		29043			17000	. NIVS		4043			0 0	•	· · · · · · · · · · · · · · · · · · ·	
	3,000	STORAGE	51498	****	E 42	CUM LOCAL 0	3000		NATURAL FLOW	30147	REGULATION FLAM		29257		SPACE AVAIL	18000	AVIO. R.F.R. DIV		5257		OD BY RES	0		*****	
LEVE	3,000	003	150832	*****	20	3	37000		TAN	3000	93		## S# 1	- 1	60 C3	19000	0		7541		FLOOD	0		****	
*	-=	2			207 ****	FER	-=		e e	- -	•		-=		# 2	- -	3		-=		# # #		•	****	
- c	c	•	Ċ	 c	 	 C	 c	•		<i>c</i>	 	n	•		0	e	0)				?	_ - 	3 10 10 10 10 10 10 10 10 10 10 10 10 10

BERVED BY

2 CP

RESERVOIR C

-

307 ****

٤)

S

			601		26216	7	6076				AVG# 76784,776	FLOOD HAXE	194036.091 5846,858
•	7000 8667	•	200	17241	07091	31173	62696	67776 67776 6	67908	73753			
						•				The second secon	AVG# 40170,938	936 MAXE	92449
	O SPACE	AVAIL.		The second second									
14 14	28000 26333 *28455 =33479		1255 1255 1255	17759	16960	10287	13248	145149	*52908	38753			
	g BY US	RES, DIVS	VS					manufacture des states and manufacture			AVG# -5170,938	BXAN BEO	28000,000
	2375 62	5200 5200	417 5228	890p	5. 5.55	1 3561	1691	17757	0	268			
	1	6 e 6 2 2 2 2 2 2 2 2 2 2 2 2 2 2 2 2 2									AVG# 4317,865	S S S S S S S S S S S S S S S S S S S	17757,346
	3	0	0	0	0	6	0	0	0	268			
	2375 62	6599	5228	0	•	0	0	0				# 3 A A A A A A A A A A A A A A A A A A	
4	****	不安 化 化 化 化 化	****	***	· · · · · · · · · · · · · · · · · · ·	· · · · · · · · · · · · · · · · · · ·	· · · · · · · · · · · · · · · · · · ·	# # # # # # # # # # # # # # # # # # #	· · · · · · · · · · · · · · · · · · ·	*	***		古代 名 木 水 水 水 水 水 水 水 水 水 水 水 水 水 水 水 水 水 水
	S GD S	\$ 1				SERVED	λa	7.	and the same				The second secon
	5000 8389	•	17509	24965 44865	31940	23.50	36388	63470	87279	87316			
		1 1									AVG# 39319,888	BOS MAXE	87316.106
	= :	7.0											
	142220 121279		22937	38112	46252	32794	20104	172097	187631	172652			Magnetic and the second
	REGULAT	REGULATED FLOW									AVG# 80279,898	898 MAXB	187631,160
	8000 9278 78971 78045	78 14 45 70	131	25625	36359	23194	36596	22192	67279	97361			The second secon
	6 8 8 8 8 8 8	AVAIL.					The same of the sa				AVG# 42832.	NATE NOO.	87360,000
- 5		25.25	17269	11375	14229	13816	12040	126471	-50279	-50361			
	And the state of t		-	-						The state of the s	200 6143 7 9761	ORS MAY	2000 000

.0 C (0 16399,973 I I I TYP.OZC TAXX 3513,097 AVGE AVG 5 16400 13001 54 1 58 5084 5084 5526 5525 G BY US RES,DIVE 116364 2.025 2.025 10000 100000 2.000 102975 2.004 3.005 2.070 2.070 CUM TIME. 27000 0009 60000 CUM TIMES CUM TIMES CUM TIME CUM TIMES FLOOD BY RES 2730 2710 20496 24005 2005 20.00 0.00 0.00 0.00 0.00 0.00 1000 2000 3000 52975 2.030 2.030 61 90 00 N. 4. 00 N. 11 18 N. 582 282 MARCON STOCK LEVEL EG LEVEL INFLOW COUTFLOW CASES CEVEL CEVEL F.3.4 ((-((((0 C (C C 0 0 0

Hood Forecasting

FALL RIVER BASIM *** FLOUD FORECASTING ***
TRAINING DOCUMENT NO. 7
FLOOD RATIOS . S 1.0 1.5 2.0 3.0 4.0 USED TO COMPUTE ANNUAL DAMAGES
FLOOD RATIOS . S 1.0 1.5 2.0 3.0 4.0 USED TO COMPUTE ANNUAL DAMAGES

**** FLOOD NUMBER 1 ****

C

£

FLO.PER MAX REG G # FLD.PER MAX NAT G # FLD.PER MAX LDC G # G BY RES # DES REG 1.007 32928 # 0.00 0.00 0.00 1.007 31779 # 1.008 50211 # 1.008 27735 # 4044 # 0.00 0.00 1.00 1.008 1.009 56289 # 1.010 26195 # 6034 # 0.00 0.00 FLD.PER HIN GTG HIN LEVEL # FLD.PER MAX REL CHAN CAP STGRI	1,018 50000 2,000 * 1,010 70647 2,205 * 1,005 6000 50000 1,003 100000 2,00 * 1,010 142592 2,055 * 1,004 12000 12000 100000 M STGM 150000 MAX SYSTEM STGM 213239 ***** FLOOD NUMBER 2 *****	FLD.PER MAX REG G * FLD.PER MAX NAT G * FLD.PER MAX LOC G * G BY RES * DES REG 2.008 92449 * 2.008 144340 * 2.008 92449 * 0 * 0.00 0.00 2.008 97361 * 2.009 97349 * 0 * 0.00 0.00 0.00 FLD.PER MIN STG MIN LEVEL * FLD.PER MAX BTG MAX REL CHAN CAP STOR!	2,001 50496 2,005 * 2,010 150832 3,000 * 2,010 9658 6000 50000 2,001 100000 2,000 * 2,014 342482 2,370 * 2,015 12000 12000 100000 M STG# 150495 MAX SYSTEM STG# 493314 493314 ***** FLOOD NUMBER 3 *****	ALL SCALE OF THE STATE OF THE S	FLD.PER MAX REG G # PLD.PER MAX NAT G # FLD.PER MAX LOC G # G BY RES # DES REG 3.007 155999 # 0.00 0.00 0.00 1.007 155999 # 0.00 0.00 0.00 0.00 1.00 1.005356 # 3.008 281054 # 3.018 136574 # 6.00 0.00 0.00 0.00 0.00 1.00 1.00 1.00	3,003 48512 1.970 4 3,008 150832 5,000 4 3,008 30658 5000 50000 5,
A C C B C C C C C C C C C C C C C C C C	I RESERVOIR & (CP 1) S RESERVOIR C (CP 3) HIN SYSTEM	M 2 M M M M M M M M M M M M M M M M M M	I RESERVOIR C (CP 1) 2.0 3 RESERVOIR C (CP 3) 2.0 HIN SYSTEM STG		2 4 2 2 2 2 2 2 2 2 2 2 2 2 2 2 2 2 2 2	I RESERVOIR A (CP 1)
535	2007	895	ŠŠ		9991	200

MIN GYSTEM STGH 150744 MAX GYSTME GTGH 621250

**** FLOOD NUMBER 4 ****

PER MAX REG G # FLD.PER MAX NAT G # FLD.PER MAX LDC G # G BY RES # DES RE 240290 # 4.007 284281 # 4.007 225588 # 4.008 388972 # 4.008 184898 # 43689 # 0.00 0.009 225512 # 4.009 375262 # 4.010 174632 # 47880 # 0.00 0.00 PER MIN STG MIN LEVEL # FLD.PER MAX STG MAX LEVEL # FLD.PER MAX REL CHAN CAP STGRI	001 102975 2.005 4 4.015 593891 2.754 4 4.016 12000 10000 GW 150991 HAX SYSTEM STG# 744723 GW 150991 HAX SYSTEM STG# 744723	PER MAX REG G * FLD, PER MAX NAT G * FLD, PER MAX LOC D * G BY RES * BOOS 377507 * 79020 * 0 790	D.PER MAX REG D * FLD.PER MAX NAT G * FLD.PER MAX LDC G * G BY RES * SHORTAGE IND 6.007 516646 * 6.007 568562 * 6.007 40000 * 114646 * 0.00 0. 6.010 568478 * 6.008 776144 * 6.008 36979 * 232043 * 0.00 0. 6.010 568478 * 6.009 776144 * 6.010 349264 * 235213 * 0.00 0. D.PER HIN STG HIN LEVEL * FLD.PER MAX STG MAX LEVEL * FLD.PER MAX REL CHAN CAP STORE 6.001 105950 2.009 * 6.009 769910 1.059 * 6.000 50000
TLD 12 TO 12	S RESERVOIR C (CP S) 4.7	TLD, P CP 2 CP 4 CP 4 S.0 S.0 S.0 RESERVOIR A (CP 1) S.0 S.0 S.0 MIN SYSTEM STG	E CP 2 4 CP 4 5 CP 5 6.0 5 CP 6 5 CP 7 1 RESERVOIR A (CP 1) 6.0 5 RESERVOIR A (CP 3) 6.0

67	1
DAMAGES	į
2	
ž	
•	ì
0	
0	
ō	
Q	
1000	
2	
ź	
=	
CONDITIONS	
Ξ	
Ħ	
ō	
U	
۵	
-	
•	
-	
COVETED	
ō	

### ##################################	00.0		ter sen men militar mengen er fransk kalamanjann, og er er er er er er er er er er er er er	The second secon		Jean	Folleaden	
	0	ġ 0						h
	00	380,00		e de la companie de l				
	0.0	00						
	0.000	00				And the first of t		And the second s
	000	000			The second secon	ent et te die die de te en en en en en en en en en en en en en	and the control of th	
	4 50 00	0 4 0 4 0 0 4 0 4 0 0 4 0 4 0	an en angelegen species and an extra section of the		- 17 C TO THE PROPERTY AND PROPERTY OF THE PARTY OF THE P	ti mententi mententi mententi mententi menten manta da sasta da sasta da sasta da sasta da sasta da sasta da s	A company of the last of the second payments of the second for the second company of the	
1000	00	0000						
, a	900	000						The Committee of the Co
0100	20.0	0						
0 10	0.009	000					The second section of the second section is the second section of the second section of the second section sec	
2	io							
OND-COMPUTED	1721,3	14.						
EXION DONOS	0 4	00.00						
		•			A contract of the contract of			
-		BASS	CONDITION FLOOD DAMAGES	ID DAMAGES				-
EXCO	To the second statement of the second							
7 4 6 0 0 0 0 0 0 0 0 0 0 0 0 0 0 0 0 0 0	233 SUN	233.27	TYPE					
1054 134 .2	g* 0				The strength of the strength o			
2108 .013 .0	173.38	10 10						
6144 .007 .0	: 		- The second sec		The same of the sa	The second secon		
BASE COND DAHAGES	606.88	1721.30			And a subsequence of the company of			
30	MINE	TYPE 1	-	TO CONDITIONS FLOW DAMAGE DATA		And the second s	the state of the s	
9990	00.0	6	The second secon	The second secon				
420	80.0	80.0	The state of the s					The state of the s
503	80.0	90.0	e management on the spreading may make by the state of the desire of the state of t					
730	000	000						
400	000	000		Andre Callette and the second			A T T T T T T T T T T T T T T T T T T T	
1300	000	000			And the same with the same same same same same same same sam			
2000 1500	0	930.0	With any inflation and the second and the second and the second any inflation of the second and	A VARIABLE AND A VARI				
5300	•	000						
1220	••	200		CONTRACTOR CONTRACTOR AND AND AND AND AND AND AND AND AND AND			The second secon	
9400	(O C	13350,00						

EXPECTED ANNUAL FLOOD DAMAGE SUMMARY CONTROL POINT NUMBER 4

	Ç	E	(· · · · · · · · · · · · · · · · · · ·		·									No. of	-										C)	
		The state of the s	•	Control of the Contro									a constant and a second									- property of the state of the					The state of the s	etire	Ь
					***						The second section of											manufacture and annual account and a state of a state o					96	Foreca	
									de la companya de la		and the second second second second		Company of the Compan														Pase	んら	
										•										The second secon			and the same of th					360	
																1	14 - 1 - 1 - 1 - 1 - 1 - 1 - 1 - 1 - 1 -												Table State Control of the
											The second secon										The second secon								
					8													and the second s											
	The second secon				ED LOCAL FLOW FLOOD DAMAGES							A THE PERSON NAMED IN COLUMN 2 IS NOT THE PERSON NAMED IN COLUMN 2																	.00 (17) 46
			And the first of the wave male recovered to the second districts.		FLOW FL			\$				and the second second								Compression of Community Co. Co. Co. Co. Co. Co. Co. Co. Co. Co.									
			The same of the sa			Del:												A set among a second se											
1000	0.7 7.6	£ 0.	97		UNCONTROL	TYP!	70	36	e v	.73		na Na						And the state of t							The state of the s				
1 170 1 1 1 1 1 1 1 1 1 1 1 1 1 1 1 1 1			673		March Company of the				87.08 108.25	525.	4 (4) 6 4		-						-	Commence of the commence of th	The state of the s		And the state of t	The second secon			A CONTRACTOR OF THE PARTY OF TH	The state of the s	1 1 1 1 1 1 1 1 1 1 1 1 1 1 1 1 1 1 1
8UH 27.97	110.7	136.8	673.97		CONTRACTOR OF THE CONTRACTOR O				108,25	525,7	171.07	148.	1	TOTAL PROPERTY AND AND ADDRESS OF THE PERSON NAMED AND ADDRESS															
FXCD PROB FREU INT 6623 623 623	• •		REDUCTION		rn Bana	EQ INT	34 279	34 .025	.013 .014 .007 .010	PROJECTS	V POSSIBLE	DAMAGES									The state of the s						and the second s	The state of the s	
WITCO W1740 001740	145356 .0 228588 .0	377567 .0 601840 .0	MODIFIED DAMAGE R		**	FLOW FR	92449	184898	5 277348 0	DAMAGES NTROL AT	REDUCTION W/ TOTAL C	RESIDUAL																	
ğ-n	. 1					S.	• ru	79	n •	8	αз				and the second s													The second secon	and the second s
		(C		Ç	i y		(T)	(े	(((1 1				-		Ć.,	i sign			ia Tavij	,	1	į.	7

	Months are confirmed			-	ordered proceedings of the second				The state of the s	The second of th		-															
	ere e e e e e e e e e e e e e e e e e e				to a court of the and deleterate response to the administration comments of the total court of the court of t					The second secon																86	748000
HODIFIED AT PROJECTS REGIOUAL SECTIONS AT PROJECTS	146.22	146.22	· · · · · · · · · · · · · · · · · · ·					e destruite per e e e e e e e e e e e e e e e e e			View de control o control					The second secon	ACTION AND ADMINISTRATION OF THE PARTY OF THE PARTY.					NO. OF LOCATION PROPERTY AND ADDRESS OF THE PARTY AND ADDRESS OF THE PA					400
TOTAL CONTROL AT PROJECTS	171.07	171.07	在 化多元素 化多元素 医克克克氏 医克克克氏 医克克克氏 医克克克氏 医克克克氏 医克克克氏 医克克克氏 医克克克氏 医克克克氏 医克克克氏氏 医克克克氏氏征 医克克氏氏征 医克克氏氏征 医克克氏氏征 医克克氏氏征 医克克克氏氏征 医克克氏氏征 医克氏氏征 医克氏氏征 医克氏氏征 医克氏氏征 医氏征 医克氏氏征 医克氏氏征 医克克氏氏征 医克氏氏征 医克氏氏征 医克氏氏征 医氏征 医克氏氏征 医克氏氏征 医氏征 医氏征 医氏征 医氏征 医氏征 医氏征 医克氏氏征 医氏征 医氏征 医氏征 医氏征 医氏征 医氏征 医氏征 医氏征 医氏征		- myley region mater (), because memory management of memory memory memory memory memory memory memory memory					A CONTRACTOR OF THE CONTRACTOR			es d'examination de la company de la company de la company de la company de la company de la company de la comp	The second secon		The second of th					To have a second						
MODIFIED	22,85	22.85	· · · · · · · · · · · · · · · · · · ·				The state of the s			mental and a second sec			The state of the s				The state of the s	The state of the s		The second state of the se		The same of the sa					The state of the s
UNCONTROL LOCAL COND	525,75	525,75	· · · · · · · · · · · · · · · · · · ·																								
CONDITIONS	673,97	673.97	- 李章章 李章章 李章章 李章章																						The state of the s		
CONDITION CONDITION	29.969	696.82	** ** ** ** ** * * * * * * * * * * * *						The state of the s										A de la companya de l						•		The second secon
* CONTROL *	**	* TOTAL *	****								and the first sector desired	The state of the s	energene en en energy propert en energement dans en e en		The state of the s							The second secon				The second secon	
						The second secon							Same but the condition make a second many and the second many and		The second secon	Allestone de la companya de companya de la companya		Andrea - Herritagna and Andrea an			The second secon			And the state of t			

G	6	C		C				(G	(Ç,))		ن	ar.)
			***************************************											1			1							
																		The second secon	-					
																				-	-			
			0				N.		w															
			9.00				22,85		13,85															
									_						- 1									
																							1	
	00	1.92			20	4																		
AR	120,00	-			58,969	673,97			18							24				-				
18 18)									VEF 1			24.2												
200 200 200 200									130															
EM ECONOMIC COST AND PERFORMANCE BUMMARY (EXCLUSIVE OF EXISTING SYSTEM COSTS)					X	I			REDUCTION BENEFITS															
170H	*	*	#		SYSTEM	STE			UCT															
# 09	=	*	*		8	. PROPOSED SYSTEM			REC															
STI	# #		*		Z ₩	OSE	N		AGE															
E X →	*	OPERATING REPAIR COST	#		EXISTING	ROP	REDUCTION	.	SYSTEM NET DAMAGE															
5	180	AIA	=				EDU		13															
I KE	5	45	COST)E3	E .			I															
N SO	ITA	AND	NAL		DAMAGES	DAMAGES	DAMAGE		Y87															
E W X	CAPITAL COST +	ANNUAL CE, AND	ANNOAL		9	2	1		-1															
3 y 3 † E	Œ	ANC	E		¥ N	Š	NUA		NU															
တ်	TOTAL SYSTEM	TOTAL SYSTEM	TOTAL SYSTEM		AVERAGE ANNUA	AVERAGE ANNU!	AVERAGE ANNUA		AVERAGE ANNUA															
	3	MAK	7		NA S	AAG	RAG		RAG				-											
	10	101	101		AVE	AVE	AVE		AVE					-						1943 1943 1944				
																		.						
																					V.			
100	1										- 1		f-	- 1	. 1		 						- 1	1

HEC.SC.VARIABLE CUTPUT MAR. 1975 RES. S. S. CPTS. N. 75 PERS. 8100

(

	00.0	3 0	0 0 0 N -	00 0	00.0	00.0	00.1	00.0	00.1
	08.	1.00	08.1	00		00.4	00.0	• •	00.0
					4 .	entered to the control of the contro			en un est e manue e como parte una sentien de analamente menor
	00.0008	00.0	00.0	0		200000.00	00.0*	0	0
	00.0	500000000	•	•	KORIO	7000	00.00	0000	٥ د د
	2000.00	6000000	7000.	8000	100000	2000002	200		
	00.0009	00*0-	00.00	ಿ	00.0	.0.00	•	00.0•	00.0*
	CP 1)	C N	Ş	00.0	00.0	00.0	0	0.0	
			NC I	2	•	00.0*	•	00.0-	٠
	21000,00	.00.00	00.00	0	್ಞ		0.0	٥	0
	4.00	• 20	2	00.0	000	000	000	000	000
	And the second s				COMPARED TO A STATE OF THE PARED TO THE PARE				
	100000,00	•	00.0	100000.00	755408.00	1000000.00	00.0-	00.00	00.00
	3 0		0	0.0	00.00	0			00.0-
	10000.00	12000-00	900000	000000 00 V	700000 000	0000000	0000000	0	00.00
	42000		•				•	2	
	CP 3)	•	•	000					
	00 7	. 20	or.		•	0.0	0	0	00.0
	35000,00	00.00	00.0*	00.00	00.00	00.0*	00.00	(90)	-
4		See the second s		3	0	0	0		
	5.00	000	٠,	00.4	00.0*	00.0	9	00.0	00.00
	3480.00	00.0	00-00	00.0	00.00	00	90	00.0	000
. 1	00.0	00.0%	• •	00		9			20
	(696,82)	00.0	00.0.	00.0-	00.0	0.0	0	00.00	6
	21.	0.0	20.	020	000	0.0	9.0	05.0	•
	0	35000.00		50500.00	60500.00	73000.00	0.0000	114000,00	130000000000000000000000000000000000000
	180000,00	0	323000.00	0000000	640000,00	640000,00	1000000	00.0	0
- 1	2660.00	20		330.00	00.000	00.000	000	1250,00	0
	000	0.0		•	140,00	150.00	200.00	250.00	50
	700.00	2000.00		12280.00	0	14150.00	14600.	00.0	0
	37000.00	00.00	00.0.		P.		00.0.	00.00	00.0-
	***	1	. 1	-		0	00.0.	00.0	
	000	00.0	00.0	000	00.0	00.0	000	00.0	000
	NCP18	# 0 LO	C S						1

		20005	40000	3000.0	2000	100001	1000.0	1000,0	1000.0		7	000000
ru	9 JUNE	37000.0	3000.0	24000.0	6000.0 \$5000.0	20000	3000.0	100000.0	90000.0	70000.0	2000000	
-	6 JUNE	3000.0	600000	27000.0	-	105000.0	1	0.00009	45000.0	33000.0	SUS .00045	517500
7	S JUNE	200000	25000.0	19000		0.0004	7000	0000	0000	1000.0	0.0004	504000
3 0	6 JUNE	1000.0	2000.0	0.000	0.0009	0.0008	3000.0	2000	200	500.0	8UM# 20005	127500
0		0.00	0.00	0.000		0.000	0.0001	0.000	0.002		B W08	61700
											Jag Car	10/2
1			The second secon								Alon	d Proofing
				A COLUMN TO THE RESIDENCE OF THE PROPERTY OF T								•
								And the second s				
				The same of the sa		THE PARTY OF THE P	The second secon					
1.			Address of the second s									
											Million Co. T.	
			The same of the sa	THE REPORT OF THE PARTY OF THE	and the second s	The second secon				NAME OF TAXABLE PARTY OF TAXABLE PARTY.		
			and and an extended and an extended and the second						The state of the s			
				PA server speciment Automotive Automotive Research			Alle Branch a basing a state of the particular and		And the second s			
			The second secon	The second secon								
										William and American and Americ	100 m 100 m	
-								The state of the s				Company of the agency of the contract of the c
									The state of the s		manuscript and the second seco	
-				And I did not a define a management appropriate particular and the second appropriate particular and the sec		The second secon	The state of the s					
			The same of the sa						Andrew Andrews Control and Con			
				The state of the s	The second secon	The second secon						The second secon
								The state of the s				de character en en en en en en en en en en en en en
-									The same of the sa			
								The same same same and the same same same same same same same sam	Management of the state of the			
												regress, all largest after to the control of the control of the deformation of the control of th
							The same of the sa		The same state () is a construction of the same state of the same			
					TO DOUGHT VALUE IN ABBROOKS AND IN ABARDON WITH THE PROPERTY OF THE PROPERTY O			as in resonance was as a second secon	The same of the sa			
					The state of the s							
				Control of the Contro	The state of the s						The second secon	Company is an action of the company
		-				The same appropriate to the same and the sam	The state of the s	the second secon	the bearing and control and the control and th		The state of the s	

and and and and and and and and and and	The boundary of the second seco				The second secon		a se separate de la companya de la c													20
	And a company of agree of management of the control												O, VEAREIS O.		50000.000 1000.000		50000,000		50000,000	192/02
				and the second s				A CONTRACTOR OF THE PARTY OF TH		White can are a second or a se					NAN EAXE		33 EAXH		BX XX NS	0,
												STATE OF THE STATES	12,04VX	or make a many and a second se	12833, 3		12833,333		12833,333	
												BTARI	HOUR		AVG		AVG#		# 9AV	
	EUP STOR	57494.67						And the same of th						13000		13000		1 5000		.3658
		.03 122		FLOOD BY	00	00								20000		20000		20002		0
	C LEVEL	~ ~	Total Consumers and the Consumers of the		476,19	ŏ								27000		1000		27000		0000
	CASELLOC	00°.1		0 8Y US	3703.87	9323.04								50000		\$0000 1000		50000		0009
	OUTFLOW	3850.00		SPACE	5994.34	81.00			****	•	2000		3	1000		42000		1000		0009
	The second secon			ATE		_			N	CON		The second secon		37000		37000		\$7000 1000	Annual State of the State of the State of State	0000
IRB	INFLOW	3850,00	FOVOTER	REGULATE	12328.87	21119		•	FLOOD NUMBER	- N	MULTIPLIED BY		SERVING	18000 2000		18000		18000	Application of the second	2000
RESERVOIRS	NATURAL	3850.00	NON BE	NATURAL	12474,98	79.80	A CONTRACTOR OF THE PARTY OF TH	N HOURS	**	***	B C.	CONTRACTOR CONTRACTOR		3000		3000		3000		3000
AVERAGES FOR	LOCA		BOLONOUS BUN NUN BESESTA	LOCA			-	INTERVAL IN		NFLRD®	7 F L RD		LOCAL	1 - 1	RAL FLOW	2000	ð	2000	3	4000
0	HD3	3850,00 8400,00	- 1	1	10755.00	56/11	The second secon						MO3	1000	NATURAL	1000	INFLOW	1000	30 21 20	1000
SUMMARY	#307		SUKMARY OF	*207	W 3 .	n		COMPUTATION			•		1		. L	-=	PER			

HANN 4,020 INS		3.000 8.000		000 * * * * * * * * * * * * * * * * * *			1500,000		142140,454	The second secon	100010.824		18000,000		5985,330	
N XX II		E E		# # # # # # # # # # # # # # # # # # #	As a supplemental		X X X X X X X X X X X X X X X X X X X		E T Z Z Z Z Z Z Z Z Z Z Z Z Z Z Z Z Z Z		X X X X X X X X X X X X X X X X X X X		E W K		E E	
.,) 283		2.673		117909.368		To our and a substitution and	28750.000		41583,282		31120,076		0,076		2370,076	
			The second secon										-10120			
AVGB		AVG		A V G #			AVG		AVG	The state of the s	AVG		AVG		AVG	Oran and and and and and and and and and a
				4			The state of the s									
70	3,000		150832	***		20000		70302		50610		01962*		610		919
00-7	2°034		146200			10000		98809		70000		•49000		0		0
000	7.056 7.902		136282	4 4 4 4 4 4 4 4 4 4 4 4 4 4 4 4 4 4 4 4		1500		134857		90002		13515		2 9 9 5 S		No
	2,723		122894	***	₩	00002		142140 3028		100011		13088		11 5012		50
	2,451		98100 45873	***************************************	SERVED	57000 1 3000		91843		57065 1	1 1	*36065 12528		5472		S 0
	2,270		77273			20000	A Prince and the second	39056 11005		20390		916		390		00
	3.000		58926 50832	中國中國有限 电影 电影 医多种 医多种 医多种 医多种 医多种 医多种 医多种 医多种 医多种 医多种		15000		11338		8338		12662 3012		2336		00
90	3,000		50000	**		24000		6028 28191	3	6028		14972		7 2026 2 3927		3927
70	2,000	STURAGE	50000	***	CP 20	•	NATURAL FLOW	30147	and the control of		V A 3	16833		1167 4562	BV RES	5 6 5
. od Lever	000 °F	EUP	\$0000 \$0832_1	**	2 201		NATU	3000 49884	0.50	3000	1.0	18000	i i	1000	FLOOD	3374

C C

(

			pt
AVA 255557, 4XAY 000.0000 4018 XIA 000.00000 4018 XIA 0000.000000 4VIA 1000000 00000000000000000000000000000	The second secon	Page 104	Hood Broofing
4.556			4
5559			
# *			
* * * *			

****	And the second second second second second		73485
****			87908
****	~		92449
*****	À		62695
****	SERVED BY		31171 62695 92449 87908 73488
我我 我 我 我 我 我 我		mages and a supplier of the control of	~~~
***************************************			1 4000 6167 22028 17171 1 11 61081 62180 39197 29886
****			39197
***	9 9 4	CUM LUCAL O	62180
***	**** 10C a CP 4	¥	4000 61081
**)] ****	PER	

326119

189297 330582

329094 333557

100000

100000

EUP STORAGE

PER

0

2,000

NAX H

2.237

AVGS

2,318

2,300

2.275

2.341

20.30

2,352

2.356

2,350

2,340

2.000

--

	. \$	b				der deleting was a												
MAKE GREEGE 2006	628 105 Good	MAX# 194036.091 MIN# 5846.858		MINE 9000,000		MINE #57487.801		MAX# 17756,907 MIN# 7,685		**************************************			MAXE 87316,106		MAX# 187691.160		MAXE 8736% 008	
35653.070	A.B.	7.		41282,055		-6282.055		5428.984	The second secon	484.498		an in the second	39319,888		80279,898		43999,739	
AVG# 38	111	AVG# 7678		AVG # 41		AVGE		AVG# 5.		4			AV6# 39		AVG# 802		AVG# 439	
	ALL THE STATE OF T									AVG#								The second secon
	136507		73588		-38588		103		£01	****		87316		172652		87352		-50352
	175045		87016		91625		•		•	***		87279		87631		67363	A P TREATMENT OF THE PROPERTY AND A P TREATMENT OF THE PROPERTY OF THE PROPERT	-50363
	194036		92486		14519		39		. C	**		63470		172097		63811		14814
	173798	The second secon	62882		13250		186 16908		90	*		3653		142355		37851		12064
· ·	19091		\$2020		10299		13650	The second secon	00	· · · · · · · · · · · · · · · · · · ·	SERVED	23150		94226 32794		27146		2886 8486 8486
	31355		21494		13506		3466		00	*		22613		57711		31880		5120 1053
	10101		33686		1314		11053		00	***	The state of the s	24965		38112 66172		32890		4110
3	32398 59163	F.Co.	29898	AVAIL.	5 C C C C C C C C C C C C C C C C C C C	, D1VS	7870	89	4223	· · · · · · · · · · · · · · · · · · ·	And the second leaves to the s	17509	3	22937	FLOW	22521	=	14479
NATURAL FLOW	10694	REGULATED F	: 1	SPACE AVA	24306	BY US RES	3174	8	3170	*	60	6361 75315	NA TURAL FLOW	10449	REGULATED FI	10449	SPACE AVAIL	1592
X	106261	8	8000	3	27000	60	0007	4.000	0.9	****	5 207	5000 78389	Z	9000		9000 78628	0	88000 0008
ж Ей О	-=	9 m	-=	8K 131 4	-=	87 87	-=	PER	-=	***	•		F. H.		æ 101	-==	g.	-=

CUH TIME E CUM TIME E

10 Sage 107

3 1.0 1.5 2.0 3.0 4.0 USED TO COMPUTE ANNUALD FLOWER HAX REG G * FLOWER I ***********************************

		and the second s	44***	NUMBER 4	***					THE PERSON NAMED AND POST OF THE PERSON NAMED IN	
									STARTING	NO TIME	
. .	W 2	4 4 8 8 8 8 8 8 8 8 8 8 8 8 8 8 8 8 8 8	MAN PEG 0 4	FLD PER 4.007	SA N	284281 #	FLO. PER 4.007	MAX LOC 0	# Q BV REG	\$ \$ \$ \$ \$ \$ \$ \$ \$ \$ \$ \$ \$ \$ \$	AGE INCO
	CP PESER	FLD. PER	50892 876 M	EVE:	9	* *					
	1 RESERVOIR A (CP 1)	4.001	2660	2.010 *	4.007	0832	3,000	00	96590	0000	30000
	S RESERVOIR C (CP 3)	100.4	102975	2.005 A	•		.754	0.4	12000	12000	000
	0) NO Z	STEM STGE	153966	MAX SYSTER	876	744723					
			*** i* FL000	NUMBER	***						
									BTARHING	NG 42 KR	-
353	N S IF	7 10 10 10 10 10 10 10 10	MAX REG G 4 383382 4 372066 4 365070 4	7 7 7 8 9 9 9 9 9 9 9 9 9 9 9 9 9 9 9 9	E P BO	2000 0 0 0 0 0 0 0 0 0 0 0 0 0 0 0 0 0	2 - 2 - 2 - 2 - 2 - 2 - 2 - 2 - 2 - 2 -	MAX LOC 0 30000 277348 261948	# 5 00 00 00 00 00 00 00 00 00 00 00 00 0	######################################	2 C C C C C C C C C C C C C C C C C C C
	MESERVOIRS	FLD, PER	HIN STO HIN	1 TEVEL * FL	D.PER	MAX STG MAX	IX LEVEL .	FLD.PER	MAX REL C	AN CA	STORI
	1 RESERVOIR A (CP 1)	5,001	51488	2,015 *	5.007	168236	3,354 *	5,007	120542	0009	20000
	3 RESERVOIR C (CP 3)	5,001	104463	2.007 *	5.011	755408	3.000 *	5.012	35099	12000	100000
	9) 2 I X	0 V 0 TET 0 TO E	155949	NAX SYSTEM	84 4 4 4 4 4 4 4 4 4 4 4 4 4 4 4 4 4 4	923644					
		The state of the s							BTARTIN	NG TIME	-
Marian A	N ≥ 10 0 ± 0 0 ± 0 0 ± 0	FLO. PER 6.007 6.009	7. A. X. W.	4.00.00	M A)	568562 4 776144 4 776144 4	FLD.PER 6.007 6.008	MAX LOC G 400000 369797	# G BY RES # 116031 # 242736	######################################	M 0000
	RESERVOIRS	FLD.PER	MIN 87G MIN	LEVEL *	D. PEF	<u></u>	- W	2.	MAX REL	TAN CAP	STORE
	A RESERVOIR C COM 1)	6.001	180 180 180 180 180 180 180 180 180 180	2,020 *	6.007	191183	3,621 *	9 4	163829	0009	000
	ZEE	SYSTEM STG#	7933	- X		073456	2		• 🗸	74.0	

0 C 1 EXPECTED ANNUAL FLOOD DAMAGE SUMMARY CONTROL FOINT NUMBER & BASE CONDITION FREQUENCY-FLOW-DAMAGE DATA HODIFIED CONDITIONS FLOW-DAMAGE DATA BASE CONDITION FLOOD DAMAGES TYPE 1721.50 1721,30 260.981 260.981 1765.991 1765.991 1721.30 EXPECTED ANNUAL DAMAGES
BASE COND. INPUT
BASE COND. INPUT
EXIST SYSTEMSINPUT BASE COND DAMAGES 0000 0000 0000 0000 0000 00000 2

(

(

0

1	
DAMAGES	
41.000	
TIONS	
CONDI	
MUDIFIED	
_	

CONDITIONS FLUOD DAMAGES ED LUCAL FLOW FLOOD DAMAGES	
FLDOD DAMAGES	4
CONDITIONS E	
7	
TO	
# # # # # # # # # # # # # # # # # # #	
13	1 1
######################################	
EXCD PRO 33134 .621 93134 .621 1802488 .034 1877896 .034 277896 .034 877866 .013 877866 .013 877867 .001 18674 .001 18774 .001 18774 .001 18774 .001 18774 .001 18774 .001 1888 .034 .001	
10 10 10 10 10 10 10 10	
2-44240 B	

€... Flood Boofing 李三年一日子五日日 一日五年五一五日五年 一年日本日日日日 ---..... 0 X 5 I **** -----O おおおおおおお O ******* -----I S **** × EXCEEDENCE FREGUENCY -----------********* ŏ I EXPECTED ANNUAL DAMAGES
XISTING COND 696.82
GODIFIED 465.68 **** EXISTING COND
HODIFIED
REDUCTION
BASED ON 6 FLOODS ********* CHANNEL CAPACITY 5.2.0 7 *** 保保保保 CONTROL POINT 800000 600000 100001 80000 00009 40000 0000000 0000009 4000000 2000005 1000001 400000 200000

C

(

(

C - C

(-

0

0

#848E CONDITION PEAK M #HOUIFIED PEAK X #INDUT FREQUENCY CURVE

100001

0

20000

POINT COUNTING LOCAL CONSTITUNG 1 049,27 423,46 285,03 233,14 401,77 166,45 1 100,45 1	TOTAL B CONDITION CONDITIO		* * * *		TOOL ACCOUNT	MODIFIED	TOTAL FOURTION.		endel from the state one country of states, and define a company of
100.601	1014 6 696,62 463,68 235,10 401,77 110,65 5 5 5 5 5 5 5 5 5 5 5 5 5 5 5 5 5 5		*	SOUTH TOO	LOCAL COND *	CONDITIONS	AT PROJECTO	R010UAL	
	· · · · · · · · · · · · · · · · · · ·		•	463,68	295,03 *	233,14	401.79	168,65	
	The state of the s		· · · · · · · · · · · · · · · · · · ·	*****	************	*******	**************************************	*	
	The state of the s					The state of the s			And the second s
	The state of the s			The state of the s				The second secon	
	The state of the s		ł						
	The state of the s					William to Market and the plants of the state of the stat		er en entre engal e transfer amont e mon primamo a manur e manure e comprehensa proposa en primamo de monte en en entre entre en entre en entre entre entre en entre	The second section of the section of the sect
	The state of the s							TO A TO A TO A TO A TO A TO A TO A TO A	
	. The state of the								
	The state of the s							TOTAL OF THE THE THE THE THE THE THE THE THE THE	man and any one of the state of
						The second secon		and the second s	
				The second secon					
								ementered a mile and dependence of the second property of the second sec	subsection of the section of the sec
	A. M.				And the state of t				
	Put					The state of the s			
			1	e es e e e e e e e e e e e e e e e e e					Official and the second continues of the second sec
					The state of the s				
							erminal de a ami i Primophiliana e la constitución de la constitución de la constitución de la constitución de	The same of the sa	
		100					The second secon		
					 In the control of the c	A series of the	the second of agency produces assume the second of the sec		
					The state of the s				
	Page 11			The second was experienced by the second sec	The state of the s	And the second s	The second section is the second section of the second section of the second section s	No	
	Page 11.					The second secon	The second secon		
	The second contract of the second contract of							Q.	113.

no free		The state of the s				dependent of the state of the s													The state of the s	
Mosel Brooking										the continue of the continue o										
		00	96	229,68	26.06	463,68	233,14	9.03	The second secon	THE THE PROPERTY OF THE PROPER										
	D PERFORMANCE SUMMAR	00*085% * * * *						REDUCTION BENEFITS												
	SYSTEM ECONOMIC COST AND PERFORMANCE SUMMARY (EXCLUSIVE OF EXISTING SYSTEM COSTS)	M CAPITAL COST + + +	TOTAL SYSTEM ANNUAL OPERATING HAINTENANCE, AND REPAIR COST 4: #	M ANNUAL COST	AVERAGE ANNIAL DAMAGES . EXISTING SYSTEM	HAL DAMAGES . PROPOSED SYSTEM	AVERAGE ANNUAL SAMAGE REDUCTION	AVERAGE ANNUAL SYSTEM NET DAMAGE REDUCTION BENEFITS	The second secon	many management of the first of the second s										
	***************************************	TOTAL SYSTEM	TOTAL SYSTEMA	TOTAL SYSTEM	AVERAGE ANN	AVERAGE ANNUAL	AVERAGE ANN	AVERAGE ANN												
													and the second s			The state of the s				
													The state of the s			and the second s				
· · · · · · · · · · · · · · · · · · ·	C			I 1	6	C	•	· .! •			. 1						•			

HEC-SC-VANIABLE DUTPUT MAR, 1975 RES. = 35 CPTS. = 75 PERS. = 100

	^ • ·	• :	•	•	•	2	201	NCP1= 5	2 H 89 H 22
00.0	000	00.0	00.0.	000	00.0	00.0	00.0	00.0	00.0
00.0	00.0		00.0	00.0	00.00	- 1	0.00	W W	CP 5
00.0	00.0*	0	00.0.	00.0.	00*0=	00.0	00.00	37000.00	١,
	00.0.	°.	11750,00	00.05601	9880,00	7500.00	2600.00	00.0	00.0
00.0	00.0	00.0	00.0	00.0		00.0	00.0	00.0	1,00
00.00	00.0.	00.00%	14150.00	3350.00	380.00	00.0000	00.0002	2660-00	00.0561
00.00		10000001	640000,00	640000.00	00 000005	323000.00	230006-00	180000,00	00.000051
130000.00	114000,00		P- :		50500,00	42000,00	35000.00	28800.00	-
S 0	05.0	07.	• 20	0.00	07.	0.00	06.	00.1	00./1
00.0	00.0.	00.0	0.0 0.		00.0=	00.0	00.03	606.72	00.1
00.0-	00.0	00.00	00.0	00.0.	00.0-	00.0-	00.0-	0.0	
00.0	00.0	00.0	00.0.		00.00	00.0		0450.00	(180000 of)
					00.0	00.0	00.0	(180000,00)	00.1
00.0	00.0-	00.0	00.0.	00.04	00.0			W W 23	4 7 2
		00.0*	00.0.	0	00.0-	00.0-	00.0.	35000.00	1
00.0	00.0	•	•		00.6	0.5	0 *	50 .	
00.0	00.0.	0	00.0.	00*0*	00.0		a decide to the second	(CP 3)	
00.00	00.0*	00.00	ಿ	00.0	00.0*	•0.00	00.0=	12000,00	3.00
00.00	00.0.	Ψ.	50000	80000	30000,00	-	12000.00	10000,00	7,00
00.0	00	1000010.00	8000000	700000.00	00.00000	200000.00	10000001	00.0	7.00
00.00	00.0.	00.0	10000000.00	755408,00	100000.00	00.0	00.0.	100000,00	3,00
				manufacture of the second section of the section of the second section of the second section of the second section of the second section of the second section of the second section of the second section of the second section of the section of the second section of the section of th		Control of the contro	William State of the Control of the		
00.0.	. 0	00.00	0	5	• •	• 30	.20	4.00	2,00
00.0	00.01	00.0	00.0	00.00	00.0	00.0	00*0.	¢1000°00	CP 2
						1			
00.0	000			00.0	00.0	.30	0%.	2,00	
.0.00	00.0-	00.0=	•0.00	00.0-	00.0-	00.0-	00.0-	00.0009	1,00
00.0.	00.0*	00.0.	0		8000	7000,00	00"0009	5000,00	90*9
	00.0	00.0	00000	150832.00	100000.00	70000.00	56600.00	0000	90.49
00.0	00.0.	00.0*	0.0		00.00.005	00.0	00.00	90°0005	1,00
	The second secon	A market and the second	And the second community of th						The second of th
00.0	00*0*	0	_	3,00	2*00	1.50	00*1	05.	00.0
-1.00	00.0-	00.0.	-1.00	00.0	00.0=	00.1	00*2	1.10	00.0
224	00.0.	1,00	_	٠	2.00	00.3) •	•	00.00

				C																								*		er Ugdi
	231000	517500	204000	127500	61700	Page 115	Copartin	}	Who control is the control of the co		The state of the s							The second secon	The second secon	The state of the s					AND THE COURSE OF THE COURSE O					
	90000S	SUME Z4000.0	###TIS	SUM#	SUM		9		The second secon											THE RESERVE AND THE PERSON NAMED IN COLUMN TWO IS NOT THE PERSON NAMED IN COLUMN TWO IS NAMED IN COLUMN TWO IS NAMED IN COLUMN TWO IS NAMED IN COLUMN TWO IS NAMED IN COLUMN TWO IS NAMED IN COLUMN TWO IS NAMED IN COLUMN TWO IS NAMED IN COLUMN TWO IS NAMED IN COLUMN TWO IS NAMED IN COLUMN TWO IS NAM		The second secon	The state of the s	A STATE OF THE PROPERTY OF THE						
	7000000	33000.0	1000,0	500.0								The state of the s						The state of the s												
1000,0	90000,0	45000.0	1000.0	500.0	0.0										The second secon			And the state of t		editorium a construction de co								And the second s		
1000.0	100000.0	60000.0	4000.0	2000.0	0.0-					The second secon		The second section of the second seco	Management of the contract of			THE RESERVE OF THE PARTY OF THE				The state of the s						The state of the s			The state of the s	
1000,0	57000.0	1 1	7000.0	3000,0	0.0				The state of the s							to the second se					The second secon	The state of the s		The state of the s				The state of the s		
1000.0	20000.0	105000.0	10000.0	5000.0	0.0=	•																								
2000.0	0.00001	0.00009		0.0009	0.0.	A A A A A A A A A A A A A A A A A A A												Visit in the second		and the second s										
0.0006	24000.0	27000.0	19060.0	0.0000	0.0.	and the second s	District distribution conducting the special in the					The second secon	The state of the s			The section of the se	 All and and a second se	TO DESCRIPTION OF THE PROPERTY			The state of the s					y				
4000	3000.0	6000.0 12000.0	4000.0	2000.0	0.0=		And the second s						The second secon		A STATE OF THE STA	A CONTRACTOR OF THE PARTY OF TH									ACTION OF THE RESIDENCE			on the second was an opposite the second sec		
2000,0	37000.0	3000.0	10000.0	1000.0	0.0-																		T. Commissions				The second secon	THE PERSON NAMED IN COLUMN TWO IS NOT THE OWNER.	·•	
	2 6 JUNE	3 6 JUNE	4 6 JUNE	5 6 JUNE										Andrew Commence of the Control of th		The second secon	The second secon					A COMMISSION OF THE PROPERTY O		and the same of th		and the second second second second second	and the second s			
	2	N. T.	N. T. C.	Z	E.J. • 0	and the same of th		The second secon					And the second s			The second secon	The second secon	The state of the s												
	ingl Lington		C (, i	()	C		ć.					i (*			· ·					\ \ \					•	6) ¹	

3856,00 3859	the state of the s								在中央中央市场中央市场市场市场市场市场市场市场市场市场市场市场市场市场市场市场市场	GUCKELKAPATE 4, MUNE UFFRANELY U.		AVG# 12833,333 MAX# 50000,000 HIN# 1000,000		AVG# 12833,333 MAX# 50000,000 HIN# 1000,000		AVG# 12833,333 MAX# 50000,000 MIN# 1000,000	Page 116
	gir con man problemane.	03		A8 0901	76.19 0.00 0.00						20000		20000		20000	-	0 3658
		1.12		BY US					3 BY 1								0 0 0
CUM LUCA NATURAL 1846LNW 850.00 3850.00 400.00 8400.00 8400.00 8400.00 CUM LUCA NATURAL REGULATI 625.00 12474.98 12328.87 755.92 23035.47 21119.00 1NTERVAL IN HOURS 6 ***** F.OOD HUMBE ***********************************	ULTELOW	3akn.00 7450.62	Million to the state of the sta	3			***	**************************************		-	7	100	7		7		0 0 0
## LUCA NATURAL ### ################################			POTUNDA.	REGULATI		To provide the second s	FLOOD HUMBE	1 NFLCT	*******	SERVING							0 000
10 E E E E E E E E E E E E E E E E E E E			ON ON ON	CA NATURAL		IN MOUSE	**	11	**************************************	i							2000 3000
LUCE 1 3 8 8 2 8 8 LUCE 2 10 3 10 4 10 5 11 5000 11 5000 11 5000 11 5000 11 5000 11 5000	בחא רמו	3850,00	ć	,	8625.00 10755.92 11795.97				3C 1 RE	307 WN3	1000 20 5000 40	NATURAL	1000 20	INFLOW	1000 20 5000 40		1000 20

(

Relocation	070*7		The state of the s	3,000		150832,000				1500,000		142140,454			100010,824 3000,000		16000.000			\$985,330 ,301	
	AVG# 1,353 MAX#	N Z		AVG= 2,673 MAXE MINE		AVGH 117909, 368 MAXH				HVG# 28450,000 HVINE		AVG# 41583.282 MAX#	HZ.		AVG= 31120.076 MAXE		AVG= -10120.076 MAX=			AVGE 2370,076 HAXE	
70.			3,000		150832	发展的大大大大大大大大大大大大大大大大大大大大大大大大大大大大大大大大大大大大			50000		70302			50610		#29610	Common common company of the common c	Andread and the control of the contr	610		610
000			2,954		146200	***			70000		98809			70000		00067=			0		0
00.			2,856		136282	***			90000		134857 2505			90002		13515			5985		No
10.			2,723		22894	***	BY •		100000		142140 1	and the state of t		100011		13088			11 5912		=-
		and the second s	2,477		98100	*****	SERVED		3000		91843			57065 1 8472	The second secon	-36065 12528		-	5472		59
10.			2.270		77273 148353	***			2000 9000		39056 11005			11831	The second secon	6916		WOO IN THE PROPERTY OF THE PARTY 300		0	
0.04			3,000		58926 150832	***		and the state of t	15000		11338			8338 17988		12662 3012			2338 2988		0
0.04			3,000		\$0000 150832	****			4000		16182		<u>3</u>	27927		14972 +6927		SAIG	2028 3927		3927
70. 70.	The state of the s	LEVEL	2,000 2,000 3,000 3,000	EUP STORAGE	50000 50000 150832 150832 1	***************************************	0C 2 CP 2	CUM LUCAL 0	2000 3000 37000 24000	NATURAL FLOW	3000 4167 49884 30147		REGULATED FLOW	3000 4167 40374 28562	G SPACE AVAIL.	18000 16833 -19374 -7562	And the second s	G BY US RES, DIVS	1000 1167 3374 4562	FLOGD HY RES	0 3374 45%2
=		e X	-=	PER	7=	**	307 ***	7 E 25		862	-=		PER	-=	PER	-=		9 8 8	-=	a i	-=

	-	HOURELL, DAYE 4, MONE 0, YEAREL9 0,			AVG# 28000,000 MAX# 105000,000	000 000 T #VIH			AVG# 28000,000 MAX# 105000,000		AVG# 28000.000 MAX# 105000.000			AVGR 3833, MAXE 12000,000 MINE 0,000			AVG# 2,452 MAX# 4,020	MINE .010		AVG# 2.237 MAX# 2.356		AVGH 255594°556 HAXH 333557°1255 MINE 100000°000		D. 10. 110
				54000			24000			24000			0			00° n			2,318		308267	****		
		THE PERSON NAMED IN COLUMN 2 I		00055			33000			33000			0			00.4			2,300		296366	****		
~		- con many - white paperportations of tagent		1000			45000	1000		45000			12000			00.			2,275		280003	***	2	
10				2000			90009	2000	-	00009			12000			4.00 .01			2,241		257688 321160	****	87	
ממאאמט		7		3000			78000	3000		78000			12000			.00			2,195		326119	在安徽市场的大学的大学的大学的大学的大学的大学的大学的大学的大学的大学的大学的大学的大学的	SERVED	
			4 2 4 2 4	0009			105000	0000		000501			12000			10.			2,136		189257	***	1 1	
,,,		SERVING		0006				0006		00006			00			4.04 4.00			2.057		137191 333557	****		
3 3 4 7 5		Mary Manuscript Control of Agency and	nuu.c.c	12000		*	27000	12000		27000			12000			00.4			2.011		107438 329094		1. 4	
K 101 W 103 W		CUM LOCAL O		12000		NATURAL FLOW	6009	12000	3.0	6000		.r.ow	0009		A	4,00			2,340	STURAGE	100000 1	****	CP 4	LOCAL 0
201		CUM	\$ 0.00	18000		NAT	3000	18000	INFLOW	3000 18000		OUTFLOW	3000		10 E	00.7		LEVEL	2.331	603	317193 3	************	DC 4	¥ OC
		PER		=		PER		=	PER	+=		РЕЯ	- =	0 9 0	<u>.</u>	7=		9 3 3		PER	7=	***	****	PER

8000	A E G	8000 6 2067		27000 =27067	8 9	4000	FLUUD	986	**		5000 78389		9600	REG	9000	SO	28000
0 10694 1 93327	REGULATED P	10694		24306 5	Y US RE	4528	A S	3170	****	C 18 30.7	75315	NATURAL FLOW	10449 121279	REGULATED F	10449	SPACE AV	35551
32398 59185	FLOW	25868		5102 •8422	Sypivs	7670	RES	4225	****	9	17509	M C	22937 96295	FLOW	22521 67563	AVAIL.	71/1/79
49141		33646		6775	The second secon	3820		, 0	****		24965 44865		38112		32890 48823		0.1.0
31.355		21494		13506		3466		> o	***		31940		97711 4×252		31840	The state of the s	A. I.A
16061		32020		2980 10299		848		0		SERVED	23150		32794	and the state of t	27146		- Care
173798		62882		-27882 13250		186	9		***		36588		142355		37851		0
194036		9248B		**57488 14519		39		•	***		63470		172097		63811		3 1 0 7 %
175045		87916		-52916		80		9	***		87279		187631		87363		-5076
136597		73588	ores comment and a substitute of the substitute	*38588		103	F		***		87316	Brack and the second se	172652		87352		-41163
	AV		ΑV		AV	A		N. W. State of the	**************************						We will be a second of the sec	AV	
	AVG= 76784.776	Total to and the state of the s	AVG= 41282.055		AVG= +6282.05	AVG= 5428,984		e a c	***			AVG= 39319,888	200 m			4VG# #3999,739	
	.776 MAXH MINH		1.		.055 MAXB	989 H X A H	1	Au Bou bun	*				a o			HXVE 557.	
Page 119 Relacation	XH 194036,091		MAX# 92487,801		XE 27000,000	×= 17756,907		730 7667	44444444444444444444444444444444444444			MAX# 87316,106 MIN# 5000,000	44 + M74 + M	000°0006 mvlw		X# 87363,008	e management and extension of the state of t

1 4000 4088 11 239 1226	desirent and appropriate and the second desirence of the analysis and a	PER FCOOD BY	0 0 0 0 11		· · · · · · · · · · · · · · · · · · ·	3H11_H01	-	1000	CASE # 104 50000 1	2.000 2.000	The control of the co		2000	00006	EG LEVEL 2,000		1	CUTFLOW 3000	NO.	2,000			1 8000	20	CASES 4.02	680.2
5012 7924		RES	0 0 0 0 0 0 0 0 0 0 0 0 0 0 0 0 0 0 0 0		· · · · · · · · · · · · · · · · · · ·	1 = 3 M I	•	3000	100000	2,000 2,000			\$000 \$000	£0.	2,000 2,000		\$	12000	10.	2.011			5	00000	137191	2,057
9267 3996			0	. 1	**																					er en en en en en en en en en en en en en
1263 341			851 341																							American (1988) and the second of the second
1 64			8 4	•						routiness as the same payments and according to																William Control of the Control of th
36	A desired to the second	3 3 4	36		AVGE 542.212 MAX# 3957.493																					to any specific programme series and series are series and series and series and series and series and series and series and series and series and series are series and series and series and series are series and series and series are series and series and series are series and series and series are series and series and series are series and series are series and series and series are series and series are series and series are series and series are series and series are series and series are series and series are series and series are series and series are series and series are series and series are series are series and series are series are series and series are series are series are series are series and series are series are series are series are series are series are series are series are series
		4674 852 XAXE			542.212 MAX#									The state of the s							The second secon					Ments on Pyro
		16394,328			3957,493				and a series of the parameters	The state of the s							The state of the s					AND ADDRESS OF THE PARTY OF THE			B 17	Referral

Page 121 Relocation

2 CP 2 4.008 4.008 5 CP 2 4.008 5 CP 2 4.009 5 CP 2 4.009 1 RESERVOIRS FLD.PER MIN 3 RESERVOIR C (CP 3) 4.001 10 MIN SYSTEM STG= 15 2 CP 2 5.008 5 CP 2 5.009 5 CP 5 5.009	FLUOD NUMBER 4 ***** 56 G * FLD.PER HAX NAT 2846 2892 * 4.009 3752 3886 3886 3886 3752 3886 3752 3886 3752 3886 3752 3886 3752 3886 3886 5886 5886 5886 5886 5886 5886	1 * FLD. PER 4.007 2 * 4.008 2 * 4.008 316 MAX LEVEL 3891 2.754 3723 7723 7723 75007 75007 75007 75007	#AX_LOC Q * Q HV RES 20000 * 52757 174632 * 52998 174632 * 5259 4.007 90658 4.007 90658 30000 * 83362 277348 * 94718	** SHORTAGE INDEX ** O-00
2 CP 2 4.008 4.009 5 CP 5 4.009 5 CP 5 4.009 1 RESERVOIRS FLD.PER MIN 3 RESERVOIR C (CP 3) 4.001 10 MIN SYSTEM STG= 15 2 CP 2 8.008 4 CP 4 5.009 5 CP 5 5.009	# FLD.PER HAX NAT # 4.007 3880 # 4.009 3752 # 880 # 8752	1 * FLD.PER 4.007 2 * 4.008 2 * 4.010 316 MAX LEVEL 3832 3.000 3891 2.754 1723 1723 5.007 5.007 5.008	81 200000 * 5 184898 * 5 174532 * 5 174532 * 6 4.007 9065 4.007 9065 4.016 1200	TIME SHORTAGE I 0-00 0-00 0-00 0-00 0-00 12000 1000 17.ME TIME 0-00 0-00
2 CP 2 4,006 4,006 5 CP 4,006 8 ESERVOIRS FLD,PER MIN 3 RESERVOIR C (CP 3) 4,001 10 MIN SYSTEM STG= 15 2 CP 2 4 CP 4 5 CP 5 5 CP 5 5 CP 5 5 CP 5	# FLD.PER HAX NAT 4.007 2842 4.008 3758 10 LEVEL # FLD.PER MA 2.010 * 4.007 1 2.005 * 4.015 5 MAX SYSTEM STG= 7 MAX SYST	1 * FLD.PER 4.007 2 * 4.007 31G MAX LEVEL 8891 2.754 8891 2.754 1723 7600 7723 76000 76000 7600 7600 7600 76000 7600 7600 7600 7600 76000 7600 7600 7600	#AX LDC 0 * 0 BY 200000 * 5 184898 * 5 174632 * 5 FLD.PER MAX RE 4.016 1200 4.016 1200 87 300000 * 8 300000 * 8 300000 * 9	SHORTAGE I DES 0.00 0.00 0.00 0.00 12000 1000 12000 1000 12000 1000 0.00 0.00
2 CP 2 4 006 4 009 5 CP 5 6 P 6 1009 RESERVOIR A (CP 1) 4 0001 5 RESERVOIR C (CP 3) 4 001 10 MIN SYSTEM STG= 15 2 CP 2 6 CP 5 7 010 7 8 010	# FLD.PER HAX NAT # 4.007 3884 # 4.009 3752 # 2.009 4.007 1 Z.005 * 4.007 1 Z.005 * 4.015 5 MAX SYSTEM STG= 7 MAX SYSTEM	316 MAX LEVEL 316 MAX LEVEL 3891 2,754 3723 FLD, PER 5,000	#AX LUC G * G BY 20000 * 5 174632 * 5 174632 * 5 4 007 9065 4 007 9065 4 0016 1200 # 8 30000 * 8 277348 * 9 9	11ME 3HORTAGE 1 0.00 0.00 0.00 0.00 0.00 12000 1000 11ME TIME 3HORTAGE 1 DES 0.00 0.00
2 CP 2 4 009 5 CP 5 8 CP 5 1 RESERVOIRS FLD, PER MIN 3 RESERVOIR C (CP 3) 4 001 10 MIN SYSTEM STG= 15 MIN SYSTEM STG= 15 2 CP 2 2 CP 2 5 CP 5 5 019 5 CP 5	# FLD.PER MAX NAT # 4.007 # 4.009 3752 # 8.009 3752 # 8.007 1 2.005 # 4.007 1 2.005 # 4.015 5 # 8.007 # 4.007 # 4.007 # 4.007 # FLD.PER MAX NAT # FLD.PER MAX NAT # FLD.PER MAX NAT # FLD.PER MAX NAT # 5.007 # 4.264 # 5.007 # 4.264 # 5.007 # 4.264 # 5.007 # 4.264 # 5.007 # 4.264 # 5.007 # 4.264 # 5.007 # 4.264 # 5.007 # 5.007 # 5.262 # 5.262	316 MAX LEVEL 3916 MAX LEVEL 3891 2,754 3723 FLD, PER 3 5,000	##X_LOC G * G HV RES 200000 * 52797 174632 * 55299 FLO.PER MAX PEL C 4.007 90658 4.016 12000 830000 * 83362 277348 * 94718	SHURTAGE I 0.00 0.00 0.00 0.00 12000 1000 12000 1000 11HE SHURTAGE I DES 0.00 0.00
2 CP 2 4 009 5 CP 4 6009 5 CP 5 1 RESERVUIRS FLD, PER MIN 3 RESERVUIR C (CP 3) 4,001 10 MIN SYSTEM STG= 15 2 CP 2 2 CP 2 4 CP 4 5 CP 5 5 019	# 4.007 3880 # 4.009 3880 # 009 3752 IN LEVEL # FLD, PER MAA Z,005 # 4.007 1 Z,005 # 4.015 5 MAX SYSTEM STG= 7 MAX SYSTE	316 MAX LEVEL 3932 3.000 3991 2.754 3723 FLD.PER 3 5.007	### LUC 0 * 0 HY MPS 20000 * 52906 174632 * 52906 174632 * 52906 4.007 90658 4.016 12000	0.00 0.00 0.00 0.00 0.00 12000 1000 12000 1000 12000 1000 0.00 0.00
4 CP 4 5 CP 5 8 ESERVOIRS FLD, PER MIN 3 RESERVOIR C (CP 3) 4,001 10 MIN SYSTEM STG= 15 2 CP 2 4 CP 4 5 CP 5 5 CP 5 5 019	# 4.008 3880 2.009 3752 2.010 * 4.007 1 2.010 * 4.015 5 MAX SYSTEM STG# 7 MAX SYSTEM STG# 7 MAX SYSTEM STG# 7 FLD,PER MAX NAT * FLD,PER MAX NAT * 5.007 4264 * 5.007 4264	316 MAX LEVEL 832 3.000 832 3.000 8891 2.754 1723 1723 1723 1723 1723 1723 1723 1723 1723 1723 1723 1723 1723	174632 * 52096 174632 * 52299 174632 * 52299 4,007 90658 4,016 12000 81ARTI STARTI 277348 * 83342 277348 * 94718	0.00 0.00 0.00 6000 500 12000 1000 12000 1000 12000 1000 0.00 0.00
RESERVOIRS FLD, PER MIN	IN LEVEL * FLD.PER MAZ 2.010 * 4.007 1 2.005 * 4.015 5 MAX SYSTEM STG# 7 MAX SYSTEM STG# 7 MAX NAT * FLD.PER MAX NAT \$ 5.007 4264	31G MAX LEVEL 3832 3,000 3891 2,754 1723 FLD,PER 1 7 5,000	FLO.PER MAX PEL C 4.007 90658 4.016 12000 57671 57671	N CAP STC 6000 1000 12000 1000 1000 1000 1000 100
1 RESERVUIR A (CP 1) 4.001 50 3 RESERVUIR C (CP 3) 4.001 102 MIN SYSTEM STG= 153 2 CP 2 5.008 3 CP 2 5.009 3	16 MIN LEVEL * FLD.PER MA 72	8991 2,754 1723 1754 1723 5,000	## 007 90658 ## 016 12000 ## 016 12000 STAWTI STAWTI 277348 # 83345	12000 1000 12000 1000 12000 1000 12000 1000 0.00 0.00
3 RESERVUIR C (CP 3) 4,001 50 MIN SYSTEM 3TG# 153 2 CP 2	75	8891 2,754 1723 FLD, PER 5,007	4.007 90658 4.016 12000 STAWTI STAWTI 30000 * 83562 277348 * 94718	12000 1000 TIME SHORTAGE 1 DES 0.00
3 RESERVUIR C (CP 3) 4,001 102 MIN SYSTEM STG# 153 **** 2 CP 2 5,028 3 4 CP 4 5,010 3	75	3891 2.754 1723 FLD, PER	4.016 12000 STARTI STARTI 30000 * 0 0 8 RES 277348 # 94718	12000 1000 TIME 3HORTAGE 1 DES 0.00
жж. 2 СР 2 5.0.8 5.0.8 5.010 5 CP 5 5.010	FLOOD NUMBER 5 ***** FLOOD NUMBER 5 ***** G G * FLD,PER MAX NAT 5,007 4264 1006 * 5,007 4264 1006 * 5,007 5821	1723	STARTI STARTI * LUC 0 * 0 BY P.5 30000 * 83362 277348 * 94718	71ME 3HOMTAGE 1 DES 0.00
CP 2 5.0.8 CP 4 5.0.8 CP 4 5.0.0	FLOOD NUMBER 5 ***** 6. G * FLD, PER HAN 5.007 6.008		\$10411 \$10000 # 0 BY P.5 \$0000 # 83545 277348 # 94718	TIME 3HORTAGE 1 DES 0.00
2 CP 2 5.0.8 4XX 4 CP 4 5.010	FLOOD NUMBER 5 ***** G G * FLD,PER MAX 5362 * 5,007 670 * 5,008		STARTI STARTI * 100 0 * 9 87 85 \$0000 * 83 46 277348 * 94718	71ME 3HORTAGE 1 DES 0.00
2 CP 2 5.0.8 4.4 4.4 4.4 4.4 4.4 4.4 4.4 4.4 4.4 4	FLOOD NUMBER 5 ***** 6 G * FLD.PER MAX 5382 * 5.007 606 * 5.007		STARTI X LUC G * G BY P.5 30000 * R3342 277348 * 94718	ТІМЕ ЗНОЯТАGE 1 DES 0.00
2 CP 2 5.0% S.0% S.0% S.0% S.0% S.0% S.0% S.0% S	EG . G * FLD. PER MAX 3882 * 5.007 0066 * 5.008		STANTI STANTI * LUC Q * Q BY RES 30000 * R35A2 277348 * 94718	TIME SHORTAGE I DES 0.00
2 CP 2 5.0*8 4 5.0*8 5.0*8 5.0*9 5.0*0	16.0 * FLO.PER HAX 1382 * 5.007 1066 * 5.008		STANTI X LUC Q * Q BY P.E.S 30000 * R3542 277348 * 94718	SHORTAGE I DES 0.00
2 CP 2 5.0.8 4 CP 4 5.0.8 5 CP 5 5.010	56.07 FLD.PER HAN 3882 * 5.007 1066 * 5.008		X LUC 0 * 0 BY PES 30000 * 83362 277348 * 94718	SHORTAGE 1 DES 0.00
2 CP 2 5.0.8 MAX 5.0.10 PER MAX 5.0.10 5.0.10	56 G X X TEU PER MAX 53.007 MAX 50.008 MAX 5		300000 + 83342 277348 + 94718	0.00 0.00
5 CP 5 010	2006 * UI . 000		* 94718	0.0
5 CP 5	000 4 000	*		
The second secon	400°C × 010°C		* 103121	0.00
RESERVOIRS	STG MIN LEVEL * FLD. PER MAX	X STG MAX LEVEL *	FLD.PER MAX REL CHA	AN CAP STUR!
LOC 1 RESERVOIR A (CP 1) 5.001 514	488 2,015 * 5,007 1	68236 3,354 *	5,007 120542	6000 50000
101	7 * 5.011 7	55408 3.000 *	F. 015	•
20 × 0 × 0 × 0 × 0 × 0 × 0 × 0 × 0 × 0 ×				00001 000
STAGE BOLD LUISIN NIE	MAX SYSTEM STOR 9	23644		
季度準備機 アンドン・アン・アン・アン・アン・アン・アン・アン・アン・アン・アン・アン・アン・アン	* FLOOD NUMBER 6 ****		THE REPORT OF THE PARTY OF THE	
Communication of the communica		The second secon	DAILAALO	G TIME
2 4 27	Section 1. Section 1.			SHORTAGE INDEX
K	5031 * FLUSPER MAX	62 * 6.007	400000 * 0 84 RES	
600.0	2533 *	*	242736	0.00
01000	A00 * 05Ch	.	* 245274	
RESERVOIRS FLO.PER MIN 9	STG MIN LEVEL * FLD.PER MAX	X STG MAX LEVEL *	FLD. PER MAX REL CHA	AN CAP STOR1
LOC 1 RESERVOIR A (CP 1) 6,001 519	983 2,020 * 6,007	91183 3.821 *	6,007 163829	6000 50000
LOC 3 RESERVOIR C (CP 3) 6,001 1059	50 2,009 * 6,008 7	81273 3,106 *	6,009 136168	12000 100000
147	10 0 2 b 1	ii.	The second secon	C

-£ 0 G C () EXPECTED ANNUAL FLOOD DAMAGE SUMMARY CONTROL POINT NUMBER 4 DATA CONDITION FREQUENCY FLOW DAMAGE DATA MODIFIED CONDITIONS FLOW-DAMAGE BASE CONDITION FLOOD DAMAGES BASE 500.00 630.00 1550.00 1550.00 1550.00 1550.00 1550.00 14150.00 14150.00 74PE 1 549.81 350.93 173.38 1721.30 0.00 180.00 380.00 1721.30 1721,30 233.27 549.81 360.93 265.87 173.38 1721.30 EXPECTED ANNUAL DAMAGES
BASE COND.COMPUTED
BASE COND. INPUT
EXIST SYSTEMSINPUT 0000 0000 0000 0000 0000 BASE COND DAMAGES EXST BYST DAMAGES 28800 42000 50500 60500 73000 73000 1114000 1180000 180000 230000 8400000 73000 114000 150000 150000 180000 230000 230000 8400000 28800 35000 42000 50500 60500 58211 621 194036 1134 291054 062 388072 034 582108 013 9000 0100 M 3 10 0

(

C

0

C

٥

MODIFIED CONDITIONS FLOOD DAMAGES

																					1 1 2 2 1									
									-							-											a company designation of the company		401	+
																					The control of the co		To the state of th				THE PERSON NAMED OF PERSONS ASSESSED.		Company	6.00
																	A State of the Control of the Contro				-		The state of the s							
																														The state of the s
																					***************************************								The state of the s	The state of the s
	Andrea members i serengalista de constitución						The state of the s											-				A STATE OF THE PERSON AND ADDRESS OF THE PERSON ADDRESS OF THE PERSON AND ADDRESS OF THE PERSON AND ADDRESS OF THE PERSON AND ADDRESS OF THE PERSON ADDRESS OF THE PERSON AND ADDRESS OF THE PERSON ADDRESS OF THE PERSON ADDRESS OF THE PERSON ADDRESS OF THE PERSON ADDRESS OF THE PERSON ADDRESS OF THE PERSO		The state of the s		and the state of t			Control of the Contro	
																				Type and the second second				The state of the s			The state of the s		And the state of t	
A THE STREET	-							AGES								The state of the s		and the second s		-			-							
DAMAGES								DOD DAM			-																			
MUDIFIED CONDITIONS FLOOD DAMAGES								UNCONTRULLED LOCAL FLOW FLOOD DAMAGES																				The state of the s		
NOILION								LOCAL			Commence of the second				White is the property of the control															
r rep co	TYPE	Andreas and the state of the st						VTROLLEI	TVPE									erriketiere in de ook ontween		-			-				and the second	The second secon	The state of the s	
2	YPE	0.0	7 P P P	04.05	56.80	ZHO.07		03/0	YPE 1	0 ° 0	0.00	54.75	84.87	51.14	545.68	128.92				Married and American control of the American			The second secon			de Radio de la companya de la compan	distance of the same of the sa			
	ŀ												٠.	Ī	60	32				No. of confirmance processing in the		-					and the second s		 -	
		00.0				280.07			8	0	•	54,75	7 60	151,14	545.	128.92	The state of the s													
		D 27 2		+	010.	UCTION		PROB	į	.279	l	.014	007 .010 W/ TOTAL	OJECTS	SSIBLE	DAMAGES														
		134 SE			,00° ee	MODIFIED DAMAGES DAMAGE REDUCTION		EXCD	IN FREG	130 67	240 . 27		- 8	¥	REDUCTION POSSIBLE W/ TOTAL CONTROL	RESIDUAL D		The state of the s	Training and the same plants and the same plan											
		2 92088			C .	MOT DAM			NO. FLOW			5 2773	DAMAGES	CONTROL	REDUC W/ TO	RES				Types to a sale and a			and a familiary		THE PARTY OF THE P					
	_		-			(2											The state of the s							de son sente se de			

() TRIDA

Page 125

CONTROL POINT

4000000 EXPECTED AN 4000000 EXISTING COND HOUTFIED N REDUCTION BASED ON	F. AMMINA CANATES			And the second s				3 	• • • • •		- -
X E &	THE THE PERSON AND TH					- -			- -		
X 3 X 2 X 3 X 3 X 3 X 3 X 3 X 3 X 3 X 3							-				
X E &	A LOCAL TANAN			_		-	-		_	<u> </u>	
2 a	000	 2 No									
X .	280				-		-				- -
	416	س -		-	_			-			· -
	1 to 100 o 1 to 100 o 1					-	-		Ļ.		
	· · · · · · · · · · · · · · · · · · ·				-	-	- -	-	-		- 1
		-	The second secon		-	-	-		-	_	·
							_	-			
							-				- -
					1 1 1 1 1 1				***	X = = = = = = = = = = = = = = = = = = =	-
800000		-	-				- , -		- - -	 -	
1 1 0000009		_				-	-				-
					- -		-	-	Σ. -	-	-
		-						- ×	· -	 	
				Conditional and Control and Co	-		_	-	-	-	-
					-	-	+ ×		<u>-</u> -		- <u>-</u>
		-	-	-	_	_	- 0			-	_
						X -		 E			-
000002	the control of the co					LOX	-		-		•
		-			- A			_	-	-	
	The second was been as a second with the second was a second with the second with the second was a second with the second was a second with the second was a second with the second was a second with the second was a second with the second was a second with the second was a second with the second was a second with the second was a seco	-	-		×		-				
100000		# # # # # # # # # # # # # # # # # # #	**************************************	1 1 1 1 1 1 1 1 1 1 1 1 1 1 1 1 1 1 1	*	8				-	
90008				×		X	-				
	A CONTRACTOR OF THE CONTRACTOR	- -	and delicated the date of the state of the s	· · · · · · · · · · · · · · · · · · ·					- +		· .
00009	The second secon	-	ΧO		_	_		- -			(w #86-
			× –			_	_		-		
AT TAXABLE TAX	Y V V V V V V V V V V V V V V V V V V V	X -					-	4	-		-
		- -	× ×				-		-	-	
•		-	_			- - ,			- -		
		-	-		_	_	_	_	-	-	
					-		-		-		-
		- -		AND AND ADDRESS OF THE PERSON	- -		_	- -			-+
					_	-		· •	•		-
10000		9 1 2 2 2 3 3 3 3 3 3 3 3 3 3 3 3 3 3 3 3		1 1 1 1 1 1 1 1 1 1 1 1 1 1 1 1 1 1 1 1							

128,92 545,68 416,75 151,14 280.07 696,82 TOTAL

)
					1		1	10.5			-	1 .	-	
		ľ						4	i,					1
													100	Relocation
					1								1	13
						İ				ŀ				1 3
								ļ.,			İ		1	P
			1		1				i	-	1		12	BI
1						ļ.								
										-	:	1.		
								1		ĺ	-			
						-			174					
							-							
								-						
]						-	-					-	
]:				-
											-			
						-								
						ļ.,								
		1												
				- 1							1.			
		-												
												-		
												-		
											F			1
								Í						
													-	
					٠.,									-

Page 127 Relocation

SYSTEM ECONOMIC COST AND PERFORMANCE SUMMARY (EXCLUSIVE OF EXISTING SYSTEM COSTS) TOTAL SYSTEM ANNUAL DEBATT TOST AVERAGE ANNUAL DAMAGES - EXISTING SYSTEM 696,62 AVERAGE ANNUAL DAMAGES - PROPOSED SYSTEM 280,07 AVERAGE ANNUAL DAMAGES - PROPOSED SYSTEM 280,07 AVERAGE ANNUAL DAMAGES - PROPOSED SYSTEM 280,07 AVERAGE ANNUAL SYSTEM NET DAMAGE REDUCTION BENEFITS 131,95	
TOTAL SVSTEP TOTAL SVSTEP MAINTENAN TOTAL SVSTEN AVERAGE ANNU AVERAGE ANNU AVERAGE ANNU	

HEG. 3CWVARIABLE GUTPUT HAR,1975 RES. 35 CPTS. 8 PERS. #100

		0	0	©	961	, , , , , , , , , , , , , , , , , , ,	D				A contract of the contract of			Andrew in terrent programme and the second s								The second second second		The second secon	•	Administration (Market State)		C	}
	30M# 517500	00000 BUNNS	SUM# 127500	80X#	Ban	That When	State State	A THE RESIDENCE AND ADDRESS OF THE PROPERTY OF THE PROPERTY OF THE PROPERTY OF THE PROPERTY OF THE PROPERTY OF						•						and the state of t		s .		Adam a communication and a		00 - 1 - 1 - 1 - 1 - 1 - 1 - 1 - 1 - 1 -			
	33000.0 24600.0	1000,0	500.0			A Comment of the Comm			The second secon	TOTAL TO THE TAX AND PROPERTY COMMUNICATION AND ADDRESS OF THE PARTY O								Addition to a control of the control	The second secon				The second secon	management and the state of the	The state of the s				
1500.0	45000.0	1000.0	0 0 0 0 0 0 0 0 0 0 0 0 0 0 0 0 0 0 0 0	0.0		Market State Control Commission Control Contro		A SECONDARIO CONTRACTOR DE LA COMPANSION CONTRACTOR DE LA COMPANSION DE LA		The second secon					The state of the s			and the state of t	demand desire as the second se	And the state of t		The same of the sa				And a few particular property of the control of the			
2000.0	60000.0	1. 1											The state of the s					And the second s	THE CONTRACT REAL PROPERTY OF THE CONTRACT OF			The second secon	The state of the s		The state of the s	And the second state of the latest of the la			
0 3000*0	78000.0									The same of the sa									The contract of the contract o		NOTICE OF THE PROPERTY OF THE	Add to the state of the state o		THE STATE OF THE S	And the second s	over a symbolic many and the second of the s			
0*0006 0*0005	0.0000 0.000000000000000000000000000000	5 1	4.1				The state of the s						Annual control of the			And Andrews (Apr. Comp.	VACABLE AND SHOW AND AND AND AND AND AND AND AND AND AND	The same of the sa	of City and			- Personal Control of the Control of	No. of the control of		The same of the sa	The same of the sa			
24000.0 1500	12000.0 6000				-		And the second of the second o		and the second s			The second secon			depression of the contract of		The state of the s					AND THE RESERVE AND THE PARTY				mander) kundelministe ja , a, as administrator addeministrator, jak ili kunden			
24000,0	12000,0 2							All the second s	and the second s		The second secon	Andrew Commence of the Commenc			American constitution of the second s	THE REAL PROPERTY AND ADMINISTRATION OF THE PROPERTY OF THE PR	And the state of t					The second secon						10 mm m m m m m m m m m m m m m m m m m	
37000.0	3000.0	2000.0	0.000	0.0=								To a control of the c			menter canada de como														
	3 6 JUNE	4 6 JUNE	S 6 JUNE	0				The state of the s	The first section of the section of	Control for the principle of the first of th																		and the state of t	
	NI	2	*	3						n and a second s		Additional and the second	•														1		

ñ	
-	
RESERVOIRS	
>	
E	
m	
~	
•	
2	
5	
FOR	
AVERAGES	
نية	
G	
~	
*	
~	
=	
_	
4	
ō	
MARY OF	
>	
Œ	
≤.	
×	

		The second secon						教育的教育教育教育教育教育教育教育教育教育教育教育教育教育教育教育教育教育教育		MINDER OF THE MENT OF STREET OF STREET			AVGE 12833, 345 MAX4 50000,000		AVGH 12853 NAS MAXE 50000,000	- 1		AVGH 12855 333 MAXH 50000-000		AVG# 2647.691 MAX# 6000.000	
EOP STOR	57494,67							计通讯电话 化对射性 医外侧性 医多种性 医多种性 医多种性 医多种性 医多种性 医多种性 医多种性 医多种				13000		13000			13000		3658		
13/31	2.07		FLOOD BY	0.00				电影员会会会会会会会会会会会会会会会会会会会会会会会会会会会会会会会会会会会会		CONTRACTOR OF THE CONTRACTOR O	TOTAL TO ANALYSIS AND ANALYSIS ANALYSIS AND ANALYSIS AND ANALYSIS AND ANALYSIS AND ANALYSIS AND ANALYSIS AND ANALYSIS AND ANALYSIS AND ANALYSIS AND ANALYSIS AND ANALYSIS AND ANALYSIS AND ANALYSIS AND ANALYSIS AND ANALYSIS AND	27000 20000		27000 20000 1000			27000 20000 1000		0 0009	The state of the s	
CASE=LOC	9		0 8Y U8	3703,87 10249,74 9323,04				· · · · · · · · · · · · · · · · · · ·	BY 1			50000 27 1000 1		50000 27 1000 1			50000 27		9 0009		
OUTFLOW	7450.00		SPACE	8671,13 13994,34 15881,00		****	1.00	***	G 37.83 S			0 42000	NAME OF TAXABLE PARTY AND ADDRESS OF TAXABLE PARTY.	0 42000	THE PARTY OF THE P		00 42000	The state of the s	0000		
TOTANI	3650.00	RESERVOIRS	REGULATE	12328.87 21005.66 21119.00	•	FLUUD NUMBER	NPLCONS 1 IFLCONS	水源水程水管水板水板水水		The second secon	SERVING	18000 37000 2000 1000		18000 \$7000 2000 1000		1	2000 3700		2000 600	print for the best to a majorable december parameter parameter (1978 territor)	
NA LOKAL	3850,00	FOR NON RESE	NATURAL	12474.98 23035.43 24083.97	IN HOURSE	****	NFLRD# IFLRD# FLOWS HUL	*在在李书在教室教育本书的公司的教育教育教育教育教育教育教育教育教育教育教育教育教育教育教育教育教育教育教育	RESERVOIR A (CP		0	3000		3000			3000		3000	THE PERSON NAMED AND ADDRESS OF THE PERSON NAMED AND ADDRESS O	G. X
	3850,00	AVERAGES	CUM LOCA	10755.00 10755.92 11795.97	ON INTERVAL	the state of the s	Z		1 RESE		CUM LOCAL	1000 2000 5000 4000	MO 1 & JY do) LYN	1000 2000 5000 4000		30747	1000 4000 5000 4000	DUTFLOW	1000 2000 5000 4000		CASEBLOC. TY
*		BUMMARY OF	#307	NSS	COMPUTATION	The same of the sa		在安全中有在在在在在在在在在	207 ***		7 E.R.	-5	PER	24 5 7 7 7 7 7 7 7 7 7 7 7 7 7 7 7 7 7 7		PER		# 3	11 50		PER

LEVEL			The second secon						To the second se		8 2 2	
3,000	3,000	3,000	2,270	2,951	2,926	2,856	2,954	5,000			12	Page 131
STORAGE	iui , a	The second secon							AVG	2.673	Z Z H	3,000 8,000
50000	50000	58926	148363	98100	122894	136282	146200	150832	The state of the s			
***	化学生工作,这种主义,是一种主义,但是一种主义,也可以是一种生态,也可以是一种生态,也可以是一种生态,也可以是一种生态,也可以是一种生态,也可以是一种生态,可以是一种生态,也可以是一种生态,可以	· · · · · · · · · · · · · · · · · · ·	有我也不是我也是		· · · · · · · · · · · · · · · · · · ·	**************************************	****	· · · · · · · · · · · · · · · · · · ·	日本人工 13700-1271	00° 368	MINH 1500	150832.000 50000.000
2 d)				SERVED BY	>	-	-		As a man section of the section of t	The state of the s		
CUM LOCAL	G	PROMESTY CALL AND EASY OF the promise of the particular and page.	and the second s									The state of the s
3000	4000	3000	00002	3000	100001	00006	10000	20000			A 72 to 19 to a second discount of the second of the secon	The state of the s
			proper unadject da m	Communication of the Communica					AV6# 287	28750.000 M	MAX# 1000	000*000001
NATURAL FL	FLOW						Appropriate Approp					000,000
4167	6028 28191	11338	\$0011 \$0011	91843	142140	134657	98809	70302				
REGULATED	F.C.0W								1.004 415	Z 1584 288 Z Z	MAXH LG21	142140,454 2504,654
4167	6028	8338	11831	87085	100011	90002	70000	50610				
1									AV6# 311	31120,076 H	MAX# 1000	100010,824
מן מר ה	5				1		1		The second state of the second		·	
10033	14972	3012	010	12528	13088	13515	00067=	=29610				
US RE	RES, DIVS								AVG# e101	#10120.076 M	MAXE 180	18000.000
1167	3927	2338	340 8341	5472	5912	75 60 60 81 RV		019				
FLOOD BY R	es in		The state of the s						AV6# 23	2370,076 H	E E E	5985, 330 301
C N	3927	00	06	65	=	N =	0	610				
	e se i consumba anno anno anno anno anno anno anno an	,		•	•	•		manufacture and a second secon	# 90.V	107 375 H	Z V Z A Z	100 CARU

8 0 YEARE19 0s	Andreas and the court of the co	HAX# 105000.000		MAX# 105000.000	The second secon	MAX# 105000,000		MAKE 12000,000		MAXE 4,020		MAXB 2,356 MINE 2,000	MAXH 333557,125 MINE 100000,000	在	Hose 132
HOURELZ, DAYE 4, MONE		AVG# 28000,000 H		AVG# 28000,000 M		AVG# 28000,000		AV6# 3633, 333		AV6# 2,452 M.		AVG# 2.237 M.	AVG# 255594.556 M	本文文文文文文文文文文文文文文文文文文文文文文文文文文文文文文文文文文文文	AVGB TRAGE
	24000		24000		24000		0	11 11 11 11 11 11 11 11 11 11 11 11 11	00.4		2,318		308267	· · · · · · · · · · · · · · · · · · ·	73465
	33000		33000		33000		9		4.00		2,300		296366	***	87908
	1000		1000		10000		12000	The state of the s	4.00		2,329		280003 315706		92449
	00002		60005 2000		6 0000 2 000		12000		00.		2,337		321160	* * * * * * *	62695 4842
7 ~	3000		76000		78000		12000		00.4		2. 345		326119	8 4 4 4 4 4 4 4 4 4 4 4 4 4 4 4 4 4 4 4	11052
9,	105000		105000		105000		12000		10.4		2.35		189257 330582	* * * * * * * * * * * * * * * * * * *	198029
SERVING	00006		00006		00006		00		4.02	The distance of the control of the c	2,057			**	17171 29866
	27000	3	12000		12000		12000	•	4.00	and the second s	2,350		107438 329094		22028 39197
LUCAL 0	12000	NATURAL FLOW	12000	INFLOW	6000 12000	OUTFLOW	0009	CASERLOC.TYP	00°7	.	2.000	STORAGE	100000 323144		6167 62180
MO J	3000	NAT	3000 18000	1 × 1	3000	100	3000	CAS	003	TEVEL	2,000	6 09	317193	TOC THE	4000 4000 40019

Flood Lutwing			92487.801			27000,000 -57487,801			7,00,407		**************************************			67316,106 5000,000		187631,160		87363,008 9000,000	
4	# # # Z = Z = Z = Z = Z		N A X			HINH		1.	# # Z H X X X X X X X X X X X X X X X X X X		· · · · · · · · · · · · · · · · · · ·			11 H X X X X X X X X X X X X X X X X X X		E T T T T T T T T T T T T T T T T T T T		MAX	
	76784,776	a	41282,055			*6282.055			7 7 0 0 0 0 0 0 0 0 0 0 0 0 0 0 0 0 0 0		100 12 m 10 00 00 00 00 00 00 00 00 00 00 00 00			39319.888 X		80279.898 M		43999.739 H	
	AVG		AVGE		The second secon	# PAG		*37.7	1 9 > 1		据 13 A A A A A A A A A A A A A A A A A A	And the second s		AVG		*9Ay		AvG	
		73588		*36588			103			103	在在在在在		87316		172652		87352		-50352
	The second secon	87916		*52916						•	# # # # # # # # # # # # # # # # # # #	A Additional and Addi	87279		187631		87363		-50365
7906		92488		-57488	01871	And the second second second	17757			39	***************************************	7.	63470 5792		172097		63811 22186		14811
C D # 7		62882		-27882	13250	-	16908			98	*	ВУ	36588 11959		142355		37851		12064
***		32020		2980	1044		13650			0	· · · · · · · · · · · · · · · · · · ·	SERVED	23150	THE REAL PROPERTY AND ADDRESS OF THE PERSON NAMED IN COLUMN TWO PERSONS AND ADDRESS OF THE PERSON NAMED IN COLUMN TWO PERSONS AND ADDRESS OF THE PERSON NAMED IN COLUMN TWO PERSONS AND ADDRESS OF THE PERSON NAMED IN COLUMN TWO PERSON NAMED IN COLUMN TWO PERSON NAMED IN COLUMN TWO PERSON NAMED IN COLUMN TWO PERSON NAMED IN COLUMN TWO PERSON NAMED IN COLUMN TWO PERSON NAMED IN COLUMN TWO PERSON NAMED IN COLUMN TWO PERSON NAMED IN COLUMN TWO PERSON NAMED IN COLUMN TWO PERSON NAMED IN COLUMN TWO PERSON NAMED IN COLUMN TWO PERSON NAMED IN COLUMN TWO PERSON NAMED IN COLUMN TRANSPORT NAMED IN COLUMN TWO PERSON NAMED	94226		27057		9854
7		21494		13506	10984		3466 5100			0	(1) (1) (1) (1) (1) (1) (1) (1) (1) (1)		31940		57711		35997		5120
•		33686		6775	, [6]	PROTESTIONS AND SERVICE AND SERVICES.	11053			0	**************************************		24965		38112		32800		4110
	FLOW	29898		5102	# C 2 C E	RES, DIVS	7870		ø	0 0	***		17509	3	22937	¥0.	22521	'A1L.	1479
	REGULATED P	10694		24306		\$∩ A	3174		OD BY RE	0 1 1	· · · · · · · · · · · · · · · · · · ·	S CP S		NATURAL FLOW	10449	REGULATED FLOW	10449	SPACE AVA	- N
	R	8000		•	- 1	3	4000		FLOOD	086	* *	5 203	5000 78389	N N	1 42220	REG	78626	8 3	28000
	₩ ₩	-=	0 5		:	E E	-=		G 30	-	*		-=	# #	-=	PEA	-=	(X.	

			3737	4026	6351	12976	16394	amedian control of the control of th			The state of the s		
										A A	AVG# 467	4679,852 H	I X X II
	FLOOD BY RES					-						•	ED NO.
	239 1226	3025	3957	00	00	0.21	341	20	36				
***	在水水水水水水水水水水水水水水水水水水水水水水水水水水水水水水水水水水水水	"我我我我我	****	***	***	**************************************	名 · · · · · · · · · · · · · · · · · · ·	· · · · · · · · · · · · · · · · · · ·	· · · · · · · · · · · · · · · · · · ·	A	A 4 2 4 4 4 4 4 4 4 4 4 4 4 4 4 4 4 4 4	*	NOTATION WAXAAAAAAAAAAAAAAAAAAAAAAAAAAAAAAAAAAA
	CUN TIME	11						American and the second participation of the second	The state of the s				
												Management of the second	
# 0 %	10001	200		A Control of the Cont									
£018 810₹	1000	000	The state of the s										
CASES	2.000	2,000											
E V E L	000	000						Administration of the second o					
	CUM TIMER		~	merculation and a second			The second secon				100		
													and the second s
NEG NOR	2000	200						And the state of t					
STOR	2000 80000	000					The second secon		The second secon				The second secon
CASEA	2.000	2,000		The state of the s									700
- AE	2,000	0.00	-						And and the second of the seco		7.130		
	CUM TIME			· · · · · · · · · · · · · · · · · · ·		The second secon				and the state of t			and the second section of the second
							The state of the s					-	
# X X X X X X X X X X X X X X X X X X X	7000 1000)000				The state of the s	The state of the s						The state of the s
30 M	3000	138					The state of the s		-				
CASE LEVEL	2,000 2,011	101											The state of the s
revet.		111					The state of the s						The state of the s
	CUM TIME		3			-				and the control of th	The second secon		
					700000000000000000000000000000000000000								
# 2 8	1800	200	tan tan fasansatata. Bayan - opportunityong										
EUP STOR	58926	191					A CONTRACTOR OF THE PARTY OF TH					PARAMETER IN COMME	
	4.02 4.02 2.089 2.057	57											Page
1 1 2	2,089	151					destroyed in accommodate to the control of the cont	and the state of t					400

1277 237 200 200 200 200 X 0000 X X 0000 X X 0000 0000 X 00000 X 0000 X 0000 00 STORE 20000 12000 100000 STOR 100001 100000 STORE SHORTAGE 1 DES 0.00 0.00 00.00 12000 CAB 0009 0009 STARTING TIME REL CHAN CAP STARTING TIME 12000 STARTING TIME HAX REL CHAN CAP CIAN 87 RES # 4777 # 5400 # 7391 # 00009 - 1 64 64 66007 6000 12000 12000 12000 COBYR >0 MIN STG MIN LEVEL A PLD, PER MAX STG MAX LEVEL W PLD, PER MAX œ G W W 100 0 * 27735 * 100000 # 92449 * 87316 * 150000 # 138674 # 130974 # FLOOD MIN STG MIN LEVEL & FLO.PER MAX STG MAX LEVEL & FLO.PER 1,005 * FLO. PER 3,008 3.016 1,004 2,003 DAMAGES SUMMARY MEACH XΥ 2.173 FLD. PER 3.007 1.007 1.008 1.008 FLD. FER 2:007 HIN STG HIN LEVEL A PLD, PER MAX STG MAX LEVEL 3,000 3,000 2.386 2.565 COMPUTE ANNUAL 67393 150832 470418 208148 150832 333557 484389 28211 * 56289 * 56289 * 194036 * 291054 # 291054 # XYW 2,011 3,007 3,015 *** 1.008 2,014 **我我我我** *** MAX SYSTEM STG# MAX BYBTEM GTGB 4.0 USED TO PLD PER 2007 -'n œ 2,007 * Z.000 * 2,000 . 2,003 **** FLOOD NUMBER **** FLOOD NUMBER **** FLODO NUMBER FALL RIVER BASIN AND FUND WARNING AND TRAINING DOCUMENT NO. 7 FLOOD RATIOS .3 1.0 1.5 2.0 3.0 4. 34777 * 33134 * 33586 * 10001 42658 157221 1506-931 B7 563 102231 50000 50000 000001 150000 1000001 150000 50744 1,018 2.000 2,002 1.007 1.003 2.003 3,001 PLD PER FLD, PER FLD, PER FLO, PER FLO. PER 3,001 HIN SYSTEM STGB MIN SYSTEM OF SH I RESERVOIR A (CP 1) _ ? RESERVUIR C (CP 3) RESERVUIR A (CP 1) 3 RESERVOIR C (CP RESERVOIR A (CP RESERVOIR RESERVOIRS RESERVOIRS RESERVOIRS 355 00 8 6 225 303 305 505 200 201 222 207 207

MAX REG 0 # FLD PER 237896 # 4 0009 #

SUMMARY	
121	~
9	
PECTED ANNUAL FLOOD DAMAGE	
ā	•
0	ī.
_	Z
9	Ξ
×	=
3	-
=	-
	Z
ب	Ξ
=	ç
Ŧ.	**
ž	_
≪€	C
_	2
5	۲,
=	7
ė.	Z
143	_
0	

7 P P E A A A A A A A A A A A A A A A A A	The second secon			CONTROL POINT NUMBER 4	Page 137
1000 25000 1000	A de la constitución de la const	The state of the s	-	· · · · · · · · · · · · · · · · · · ·	Flood Warning
## 1990 28600 0.00 1.00	0	FAK	A TYPE 1	CONDITION FREQUENCY*FION*DAMAGE DATA	
## ## ## ## ## ## ## ## ## ## ## ## ##	900	000	000	to the district of the second majors of the second	
### 17000 #### 17000 ### 17000 ### 17000 #### 17000 #### 17000 ### 17000 ##### 17000 ##### 17000 ##### 17000 ##### 17000 ##### 17000 ##### 17000 ##### 17000 ##### 17000 ####### 17000 ##########	000	180	0 0 0 0	to the extreme designation of the extreme tension of the extreme transfer of the extreme tension of the extreme te	
# 5000	7000 50	500	380.0		
### ### ##############################	5000	500	0.000.00		
# 2500 114000 1500,00	0007	000 000	0.000		
## 1000	0000	000	0.004		The second secon
## 1500 180000 256000 2560000 256000 256000 256000 256000 256000 256000 256000 256000 256000 256000	2000 150	000	1930.0		
# 1000	1500 180	000 2560.	0 5000.0	THE PROPERTY OF THE PROPERTY O	The state of the s
### 1000 12280.00 13280.00	1000	2000	0.0008 0		
## 1000	0200 440	12280.	0.0055		
# 2020 100000 14150.00 144600 144600 144600 144600 144600 144600 144600 14600	0100 640	13350	13350,0		TO THE TO THE THE THE THE THE THE THE THE THE THE
EXIST SYSTEM=INPUT 696.82 698.82 EXIST SYSTEM=INPUT 696.82 698.82 1 1721.83	0000	14150	0.02121	THE THE PROPERTY OF THE PROPER	
EXIST SYSTEM=INPUT 696.82 1721 80 1721 80 80 80 80 80 10 10 10 10 10 10 10 10 10 10 10 10 10					
EXIST GNUMENT LINE TO SUBJECT TO SUBJECT SUBJE	XPECTED A	AMAGES			
EXIST SYSTEM=INPUT 696.92 698 698 698 698 698 698 698 698 698 698	ASECO	TO LION	7 0 0 1		o de la constante de la companya del companya del companya de la companya del la companya de la companya de la companya del la companya de la companya de la companya del la companya de
FLOW FRED PROB 233.27 23.27 23.27 23.27 23.27 23.27 23.27 23.27 24.26 20.20 36.27 36	8 181X	10dA			
## FECO PROB 1 58211 .621 .623 233.27 233.27 360.43 360.24 .050 350.43 360.43					
## FLOW FREG INT SUM TYPES 1982 1	XC	a.	4	E CONDITION FLOOD DAMAGES	
FREG FACTOR OF STATES OF S	O. FICH FRE	STATE	TYPE T	344.	The state of the s
### 1050 1050	701 11300	270 820	2 0 7 S		The state of the s
### 175.34 .025 .875.87 .265.8	291054 .06	.050 360	3 360.9		
PREG PEAK BUM TYPES 138 03 138	588072 03	.025 265	265,8	The second control of the second control of	
FREG COND DAMAGES 1721.50 1778 FREG PEAK 8UM TYR 9990 28800 0.00 0.00 0.00 0 0.00 0	776144 .00	.010 138.	3 138.0		
FREG PEAK 696,82 696,82 69990 28890 0,000 28800 0,000 171 0,00 0,00	ASE COND D	AMAGES 1721.	0 1721.3		
FREG 28800 0.00 0.00 0.00 0.00 0.00 0.00 0.0	XST SYBT D	AMAGES 696.	8,966,8		
######################################					
9990	0 0	A 4 10 00 00 00 00 00 00 00 00 00 00 00 00		TYPE TYPE	
7000	9000	800	0		
7000 50500 361.00 361.00 360 360 360 360 360 360 360 360 360 3	8000 42	000	0		
1000 1000	7000 50	500 361.	0		
1000 1000	5000 50	500	0 0 0		
3000 114000 1187,00 1188 2500 13000 1425,00 1425 0	06 0007	000	0 55		
2000 150000 153.00 165.	3000	1187	1187		
1500 180000 2527.00 2752 1000 230000 4750.00 4750 0500 323000 4405.00 1750 0100 640000 1509.00 1260 0100 640000 1509.00 1260	2000	000 x x x 000	2 00		
1000	1500 180	000	25.5		
0200 490000 11609,00 1160 0100 640000 12562,00 1268 0050 840000 12542,00 1248	2000	0000	0 2 2 2		
0050 640000 12882,00 1348,00050 1348,00050 1348,00050 1348,00050	0200 490	000	0 11 60		
2000 C C C C C C C C C C C C C C C C C C	0100 640	000	1244		
	0000	No	777		

MUDIFIED CONDITIONS FLOOD DAMAGES

1500 1500						
### PECO PUTP 80M 199 1 199 2						138 Warning
## EXCD PROB 8UM 17PE 1 TYPE 1 1 TYPE 1 1 TYPE 1 1 TYPE 1 1 TYPE 1 1 TYPE 1 1 TYPE 1 1 TYPE 1 1 TYPE 1 1 TYPE 1 1 TYPE 1 1 TYPE 1 1 TYPE 1 1 TYPE 1 1 TYPE 1 1 TYPE 1 1 TYPE 1 1 TYPE 1 1 TYPE 1 TYPE 1 1 TYPE 1 TYP		DOD DAMAGES				
EXCD PROB 92468 134 623 3828 92468 134 824 1868.24 150699 034 025 18128 217896 034 025 18128 217896 013 014 130.06 912533 007 010 1255.58 MODIFIED DAMAGE 661.63 DAMAGE REDUCTION 35.19 136489 034 025 66.77 27735 621 623 13.71 92449 134 279 158.13 136574 005 68.77 27739 010 025 68.77 27739 010 025 68.77 18489 013 014 829 18489 013 014 829 18489 013 014 829 18489 013 019 103.49 18489 013 019 824 18489 013 019 824 18489 013 019 824 18574 005 68.77 27735 621 62.47 18480 013 014 02.49 185874 005 68.77 18480 013 019 103.49 185874 019 103.49 185877 019 103.49 185877 019 103.49 185877 019 103.49 185877 019 103.49 185877 019 103.49 185877 019 103.49 185877 019 103.49 185877 019 103.49 185877 019 103.49 186877 019 103.49 18787 019 103.49		TYPE		197,66		
· Sautane in the Sautane Commission of the state of the s	FLOW FRED INT 32,28 35134 621 623 32,28 92468 134 279 168,24 150695 004 877 168,24 237896 004 025 121,21 372066 013 014 130,06 612533 007 010 125,58 MODIFIED DAMAGE 661,63	EXCD PROB	27735 .621 .623 13.71 92449 .134 .279 158.13 13674 .002 .050 .051 184898 .034 .025 .68.77 277348 .013 .014 83.48 36777 .007 .010 102.59 DAHAGES W/ TÜTAL .499.16	197.66		

EXPECTED TRIVIAL DAMAGES FENETTED TRIVIAL D	0000000	66 8 66 6 66	00 5.0	5	06	60	EXCREDENC	EXCREDENCE FREGUENCY 70 So SO S	30 2		0	8	3/~	,	7 ~	1 :
EXPECTED INNUAL DAMAGES ENOUTION E	000000															
A CONTROL SPECONS OF STATE OF	0000000	8	EXPECTED ANN	. A.C.	i v											
X X X X X X X X X X X X X X X X X X X		 ⊕ ¥ &	OIFIED DUCTION	9 6 8	36.82 51.63 15.19		And the second s			A COLUMN TO THE REAL PROPERTY OF THE PARTY O						
	2000000		20 20 3 1 1 1 1 1 1 1 1 1 1 1 1 1 1 1 1 1 1		****											
														-		
X O X O X O X X X O X X X X X X X X X X	0000001	1 1 1 1 1 1 1 1 1 1 1 1 1 1 1 1 1 1 1	3		:											
	80000			_							-			- ×	* -	
					/, 					A Company of the Comp			- ×		-	
	000009												6	 E		
X X X X X X X X X X X X X X X X X X X	000007											0				
D X X X X X X X X X X X X X X X X X X X					:				 				¥ -	-	-	
X X X X X X X X X X X X X X X X X X X											- ×	*			-	***************************************
X X X X X X X X X X X X X X X X X X X	200000									×						
X X X X X X X X X X X X X X X X X X X											¥				-	
X X X X X X X X X X X X X X X X X X X	00000															
**** CHANNEL CAPACITY						****	*****			\$ 1 X 2 1 2			-	*	-	
CHANNEL CAPAGITY	00000						Acur durant account of the second	x -				The state of the s	-		 -	
CHANNEL CAPACITY X	00009				The state of the s	- ×	χo									
*** CHANNEL CAPACITY	40000					x				The second secon					ļ.	
			l		, ×		I						-		- -	
	- -				70.00	 								 		
	20000													-		
										The state of the s	The same of the sa					
							To the state of th									- Sandara de Para de Caración

SHIPMAN OF THE SECRET SERVICE OF THE SECRET

CONDITIONS AT PROJECTS CONDITIONS AT PROJECTS 661.63 409.16 55.19 197.66 MARKET BENEVILLING CONDITIONS AT PROJECTS 55.19 197.66 MARKET BENEVILLING 197.66 MARKET BENEVILLING 197.66 MARKET BENEVILLING 197.66 MARKET BENEVILLING 197.66 MARKET BENEVILLING MARKET BENEVILLING 197.66 MARKET BENEVILLING 197.66 MARKET BENEVILLING 197.66 MARKET BENEVILLING MARKET BENEVILLING 197.66 MARKET BENEVILLING 197.66 MARKET BENEVILLING 197.66 MARKET BENEVILLING 197.66 MARKET BENEVILLING 197.66 MARKET BENEVILLING 197.66 MARKET BENEVILLING 197.66 MARKET BENEVILLING 197.66 MARKET BENEVILLING 197.66 MARKET BENEVILLING MARK		2 T T					designations on the second second second second second second second second second second second second second		e de la seguina	The second of th		The second secon	A contract of the second secon	United to the Audit American demonstrate and an action of the Audit American America				The state of the s	Wilder core of the property of the contract of	The state of the s	The second secon	The second section of a state of the second section of the second section of the second section sectio	Para 140
191) WOD 17EC UNCONTRIC	CONTROL * BASE (EXISTED FOR PARTY OF SERVICE FOR PA	REDUCTION CONTROL	197,66	197,66 162,47	· · · · · · · · · · · · · · · · · · ·						The second secon		MARKATANA AND AND AND AND AND AND AND AND AND		AND THE REAL PROPERTY OF THE P								
B CONDITIONS CONDITION	CONTROL * BASE (EXISTED IN I BASE CONDITION I BAS	A CONDITION A		409,16 4 35,19	有有的现在分词的现在分词的现在分词的现在分词的现在分词的现在分词的现在分词的现在分词	The state of the s	AND THE REAL PROPERTY AND A SECOND SE										THE PAY AND ADDRESS OF THE PAY AND ADDRESS OF THE PAY AND ADDRESS OF THE PAY ADDRESS OF T	The state of the s					
	CONTROL BASE (E) POINT CONDITI TOTAL TOTAL	ACONTHICO CONTHIC CONTHIC CONTHIC CONTHIC CONTHIC CONTHICO CONTHIC CO	661.63	. 82 661,63	P在我们的现在分词是我们的现在分词是我们的			The state of the s														And the second section of the section of the second section of the secti	A CANADA DE LA CANADA DEL CANADA DE LA CANADA DEL CANADA DE LA CANADA DEL CANADA DE LA CANADA DE LA CANADA DEL CANADA DE LA CANADA DE LA CANADA DE LA CANADA DE LA CANADA DE LA CANADA DE LA CANADA DE LA CANADA DE LA CANADA DE LA CANADA DE LA CANADA DE LA CANADA DE LA CANADA DE LA CANADA DE LA CANADA DE LA CANADA DE LA CANADA DEL CANADA DE LA CANADA DE LA CANADA DE LA CANADA DE LA CANADA DE LA CANADA DE LA CANADA DE LA CANADA DE LA CANADA DE LA

Alord Elaroing