

U.S. Department of Health and Human Services Assistant Secretary for Planning and Evaluation Office of Disability, Aging and Long-Term Care Policy



# A NATIONAL STUDY OF ASSISTED LIVING FOR THE FRAIL ELDERLY:

FINAL SUMMARY REPORT

November 2000

#### Office of the Assistant Secretary for Planning and Evaluation

The Office of the Assistant Secretary for Planning and Evaluation (ASPE) is the principal advisor to the Secretary of the Department of Health and Human Services (HHS) on policy development issues, and is responsible for major activities in the areas of legislative and budget development, strategic planning, policy research and evaluation, and economic analysis.

ASPE develops or reviews issues from the viewpoint of the Secretary, providing a perspective that is broader in scope than the specific focus of the various operating agencies. ASPE also works closely with the HHS operating divisions. It assists these agencies in developing policies, and planning policy research, evaluation and data collection within broad HHS and administration initiatives. ASPE often serves a coordinating role for crosscutting policy and administrative activities.

ASPE plans and conducts evaluations and research--both in-house and through support of projects by external researchers--of current and proposed programs and topics of particular interest to the Secretary, the Administration and the Congress.

#### Office of Disability, Aging and Long-Term Care Policy

The Office of Disability, Aging and Long-Term Care Policy (DALTCP), within ASPE, is responsible for the development, coordination, analysis, research and evaluation of HHS policies and programs which support the independence, health and long-term care of persons with disabilities--children, working aging adults, and older persons. DALTCP is also responsible for policy coordination and research to promote the economic and social well-being of the elderly.

In particular, DALTCP addresses policies concerning: nursing home and community-based services, informal caregiving, the integration of acute and long-term care, Medicare post-acute services and home care, managed care for people with disabilities, long-term rehabilitation services, children's disability, and linkages between employment and health policies. These activities are carried out through policy planning, policy and program analysis, regulatory reviews, formulation of legislative proposals, policy research, evaluation and data planning.

This report was prepared under contracts #HHS-100-94-0024 and #HHS-100-98-0013 between HHS's ASPE/DALTCP and the Research Triangle Institute. Additional funding was provided by American Association of Retired Persons, the Administration on Aging, the National Institute on Aging, and the Alzheimer's Association. For additional information about this subject, you can visit the DALTCP home page at http://aspe.hhs.gov/\_/office\_specific/daltcp.cfm or contact the ASPE Project Officer, Gavin Kennedy, at HHS/ASPE/DALTCP, Room 424E, H.H. Humphrey Building, 200 Independence Avenue, S.W., Washington, D.C. 20201. His e-mail address is: Gavin.Kennedy@hhs.gov.

# A NATIONAL STUDY OF ASSISTED LIVING FOR THE FRAIL ELDERLY: Final Summary Report

Catherine Hawes, Ph.D.
Charles D. Philips, Ph.D., M.P.H.
Texas A&M University System Health Science Center

Miriam Rose, M.Ed. Myers Research Institute

November 2000

Prepared for
Office of Disability, Aging and Long-Term Care Policy
Office of the Assistant Secretary for Planning and Evaluation
U.S. Department of Health and Human Services
Contracts #HHS-100-94-0024 and #HHS-100-98-0013

The opinions and views expressed in this report are those of the authors. They do not necessarily reflect the views of the Department of Health and Human Services, the contractor or any other funding organization.

### **TABLE OF CONTENTS**

l.	INT	RODUCTION AND STUDY BACKGROUND	
	A.	What is Assisted Living	
	B.	Overall ASPE Study Goals	
	C.	Overall Study Methods	
		Creating a List or National Sampling Frame of ALFs	
		2. Eligibility Criteria	5
		3. Source of Listings of Candidate ALFs	
		4. Selecting the Sample for the Telephone Screening and Survey	/
II.		SULTS OF A NATIONAL SURVEY OF FACILITIES	
	Α.	Study Purpose	
	B.	Results	
		Size of the Assisted Living Industry	
		2. General Characteristics of the Assisted Living Industry	
		3. Accommodations	
		Services and Nurse Staffing      Admission and Retention Policies	
		Resident Characteristics      Different Models of Assisted Living	
		Brice of Assisted Living	
	C.	Conclusions	
	Ο.	What is Assisted Living?	
		Does the Environment of ALFs Match the Philosophy of	17
		Assisted Living?	18
		3. Do ALF Services Match the Philosophy of Assisted Living?	18
		4. Can ALF Residents Age in Place?	
		5. Is Assisted Living Affordable for Low and Moderate Income	
		Older Persons?	18
III.	ΔS	SISTED LIVING RESIDENTS, STAFF AND FACILITIES: DATA FROM	
••••		IATIONAL SAMPLE OF HIGH PRIVACY OR HIGH SERVICE ALFS	20
	A.	Background	
	B.	The Results	
		1. ALF Residents	
		2. Staff in High Privacy or High Service ALFs	
		3. Walk-Through Observations	
	_	4. Facilities, Administrators, and Staffing	
	C.	Conclusions	25
IV.		SIDENTS LEAVING ASSISTED LIVING: RESULTS FROM A	
	_	TIONAL SURVEY OF HIGH SERVICE AND HIGH PRIVACY ALFS	
	Α.	Background	
	B.	Results	26

٧.		EFFECT OF DIFFERENCES IN FACILITY CHARACTERISTICS ON PERFORMANCE AND POLICIES OF ALFS	20
	A.	Background	
	Д. В.	Results	_
	<b>D</b> .	Differences Based on Data From All ALFs	
		Differences Among ALFs That Provided High Services or	20
		High Privacy	30
	C.	Conclusions	
REF	EREI	NCES	
APP	END	ICES: SURVEY INSTRUMENTS	
	A.	Facility Screening Questionnaire	
	B.	Administrator In-Person Interview	
	C.	Administrator Self-Administered Supplemental Questions on Staffing,	
		Residents, and Services	
	D.	Administrator Telephone Interview	
	E.	Walk-Through Observation	
	F.	Staff Member Interview	
	G.	Resident Interview	
	H.	Family Member Telephone Interview	
	I.	Resident Proxy Respondent Interview	
	J.	Discharged Resident Telephone Interview	
	K.	Discharged Resident Proxy Respondent Telephone Interview	

### LIST OF EXHIBITS AND TABLES

EXHIBIT ES.1:	Type of ALF Units11
EXHIBIT ES.2:	Distribution of Units by Privacy11
EXHIBIT ES.3:	Availability of Services By RN or LPN
EXHIBIT ES.4:	Distribution of ALF Monthly "Basic" Prices
EXHIBIT ES.5:	Distribution of ALFs Among High Privacy & High Services 20
EXHIBIT ES.6:	Ownership in High Privacy or High Service ALFs24
TABLE ES.1:	Distribution of ALFs Nationwide and Those Included in Site Visits 9
TABLE ES.2:	Distribution of ALFs by Categories
TABLE ES.3:	Summary of Differences Based on Facility Types

#### I. INTRODUCTION AND STUDY BACKGROUND

This summary combines information from final reports based on data collected in a series of surveys conducted in a national probability sample of assisted living

facilities (ALFs). These data were collected as part of a study, "A National Study of Assisted Living for the Frail Elderly," funded by the U.S. Department of Health and Human Services (HHS), Office of the Assistant Secretary for Planning and Evaluation (ASPE). Additional support for the study was provided by American Association of Retired Persons (AARP), the Administration on Aging (AoA), the National Institute on Aging (NIA), and the Alzheimer's Association.

This document summarizes the findings presented in four project reports:

- Results from a telephone survey of a national sample of ALFs.
- Results from in-person interviews with administrators, staff, and residents in a sample of high privacy or high service ALFs.
- Results from follow-up interviews with residents (or their next of kin) who were discharged from the high privacy or high service ALFs within six months of the baseline interview.
- Analysis of the effect of facility characteristics on such key issues as the match with the assisted living philosophy and affordability.

This overall summary has five sections, four of which have appeared as portions of separate project reports.

- The first section presents the overall study goals and design.
- Section II presents data on a nationally representative sample of ALFs and provides a basic description of the industry.
- Section III summarizes information on a subset of these facilities. This subset is comprised of the group of ALFs that seemed most likely to embody the philosophical tenets of assisted living. Thus, the ALFs studied in this part of the project were restricted to those that offered either a relatively high level of services or a relatively high privacy environment. In these high privacy or high service ALFs, all the administrators and a random sample of staff and residents were interviewed in-person. In addition, for residents with significant cognitive impairment, family members were interviewed by telephone.
- Section IV of this report describes residents who were interviewed in the high privacy or high service facilities but left those ALFs within an average of six

- months of that original interview. It focuses on the reasons for their exit or discharge and the characteristics of ALFs associated with "earlier" discharges.
- Section V presents an examination of the facility characteristics associated with differences on key issues, such as the ability of residents to age in place, affordability for lower income elderly, willingness to meet residents' personal care needs, and, more generally, the degree to which the facility exhibits elements reflecting the philosophy of assisted living.

#### A. What is Assisted Living

Assisted living means different things to different people, but there is general agreement on the key aspects of what constitutes assisted living. For example, one

The key philosophical principles or tenets that distinguish assisted living are:

- Services and oversight available 24-hours a day
- Services to meet scheduled and unscheduled needs
- Care and services
   provided or arranged
   so as to promote
   independence
- An emphasis on consumer dignity, autonomy and choice
- An emphasis on privacy and a homelike environment

commonly accepted definition has been offered by Kane and Wilson (1993):

Any residential group program that is not licensed as a nursing home, that provides personal care to persons with need for assistance in daily living, and that can respond to unscheduled needs for assistance.

A similar but more expansive definition was specified by the Assisted Living Quality Coalition. This coalition is a group representing consumer groups (the Alzheimer's Association and AARP) and provider associations (the American Association of Homes and Services for the Aging [AAHSA], the Assisted Living Federation of America [ALFA], the American Seniors Housing Association, and the American Health Care Association [AHCA]/National Center for Assisted Living [NCAL]). According to the Coalition, an assisted living setting is:

A congregate residential setting that provides or coordinates personal services, 24-hour supervision and assistance (scheduled and unscheduled), activities, and health related services; designed to

minimize the need to move; designed to accommodate individual residents' changing needs and preferences; designed to maximize residents' dignity, autonomy, privacy, independence, and safety; and designed to encourage family and community involvement.

There is substantial agreement among provider and consumer groups about the key elements of the assisted living philosophy. Moreover, some, like the

Philosophically, assisted living represents a promising new model of residential long-term care, one that blurs the sharp and invidious distinction between receiving long-term care in one's own home and in an "institution."

Assisted Living Quality Coalition, argue that some of these elements or principles distinguish it from other types of long-term care. There is less agreement on the degree to which the current industry embodies those principles. Determining this is one of the study goals.

#### **B.** Overall ASPE Study Goals

The overall purpose of the study was to learn about the role ALFs play in providing a residential setting and supportive long-term care services for the frail elderly. As part of this process, we reviewed the literature on assisted living, conducted focus group interviews with residents and families to help define the meaning of quality in assisted living, interviewed developers, and examined and reported on state regulation and financing for assisted living in surveys in 1994, 1996 and 1998. Reports on these project activities continue to be available from ASPE and can either be ordered from ASPE or downloaded from ASPE's Internet site. (The address for both is shown on the inside of the front cover of this Executive Summary.)

In addition, the project involved substantial collection of primary data in ALFs. The specific objectives of the study's primary data collection on ALFs were to:

- Determine the size of the assisted living industry;
- Describe the basic characteristics of the assisted living industry, particularly in terms of philosophy, services, accommodations, staff and basic price;
- Describe the residents in assisted living;

Even if some facilities embody the key tenets of assisted living's philosophical model, that is, policies emphasizing autonomy, dignity, and service flexibility that facilitate maximum independence and aging in place, the degree to which this model predominates in the industry is unknown.

- Examine the extent to which the supply of ALFs embodied the key philosophical tenets of assisted living; and
- Examine the effect of key ALF service and environmental characteristics on such issues as price and the ability of residents to age in place.

#### C. Overall Study Methods

The individual reports discussed in this Final Report (which are all available from ASPE) have extensive research methods sections that provide relevant detail. The discussion of study methods here provides a general overview, emphasizing the sampling strategy and is intended to allow readers to better understand the results discussed in this summary.

In order to obtain generalizable results, the project staff implemented a complex, multi-stage sampling design. At the first stage, project staff selected a random sample of 60 geographic areas across the nation, known as first-stage sampling units (FSUs). These 60 FSUs were comprised of 1,086 counties in 34 states. At the second stage of sampling, staff selected a sample of facilities in those FSUs.<sup>1</sup>

The sample design called for selection of a set of geographic areas or FSUs prior to selecting the facility sample for several reasons. First, in order to conduct the survey, staff had to construct a listing of ALFs. There is no national list that is comprehensive and exhaustive. Moreover, definitions of assisted living vary across the states. In some states, there are no limits on the types of facilities that may call themselves "assisted living" or advertise that they provide assisted living, regardless of the kind of services and accommodations they provide. Further, some states did not have a licensure category known as "assisted living" or included all types of residential care facilities in the category called "assisted living" (Mollica and Snow, 1996; Mollica, 1998).<sup>2</sup> As a result, the study could not rely on state licensure lists to provide a comprehensive and exhaustive listing of ALFs. Some places meeting study criteria would have been missed, while other facilities licensed under the category of "assisted living" might not have met more commonly understood definitions of assisted living.

Lists from established trade associations were also insufficient as a sampling frame. First, while there are multiple trade associations, their combined membership accounts for an unknown proportion of the total number of ALFs in operation. Second, ALFA merged with the association that represented board and care homes (i.e., the National Association of Residential Care Facilities). As a result, the membership of ALFA was expected to include both ALFs and places that were more traditionally thought of as board and care homes, some of which would meet study criteria and some which might not.

Finally, the study could not rely solely on retirement directories or local advertisements, since they appeared to have differing definitions (or no criteria) for

<sup>1</sup> The third stage involved selection of the resident and staff samples for in-person interviews.

<sup>&</sup>lt;sup>2</sup> Nearly half the states lacked a licensure category known as "assisted living" or classified such facilities together with traditional "board and care" homes during the period in which we attempted to enumerate a list of ALFs.

what should be classified as assisted living. Similarly, in many localities, there were no restrictions on the kinds of places that could call themselves "assisted living."

As a result, a crucial aspect of the sampling design was the development of an enumeration strategy that would enable selection of a nationally representative sample of ALFs. However, because of the extensive level of effort involved, creating a comprehensive list at the national level (i.e., in each of the >3,000 counties in the country) would have been prohibitively expensive for this project. Thus, project staff decided to select a random sample of geographic areas across the country in which to enumerate an exhaustive list of facilities.<sup>3</sup> This involved a two-stage enumeration and screening process to provide comprehensive coverage of the target population of ALFs.

#### 1. Creating a List or National Sampling Frame of ALFs

In order to create a list or sampling frame of ALFs, project staff first had to define the relevant study population. These were the criteria used to determine whether a place was eligible for inclusion in the study. As noted, the definition of assisted living varied across the country. Thus, to define "assisted living" for this study, project staff specified selected features about which there was general agreement among industry and consumer groups that the feature was characteristic of "assisted living."

#### 2. Eligibility Criteria

To be eligible for this study, a facility had to serve a mainly elderly population. In addition, a facility had to have more than 10 beds.

There were several reasons for the size restriction. We expected that few small facilities would meet the study criteria related to services provided and population served. A 1993 survey funded by HHS/ASPE examined board and care homes in ten states (Hawes et al., 1995b). Two-thirds of the licensed board and care homes had 10 or fewer beds. Few of those facilities identified themselves as assisted living or provided personal assistance with two or more activities of daily living (ADLs). In addition, none of the states that had specific licensure categories known as assisted living had actually granted a license to an ALF that had fewer than 11 beds. As a result, project staff expected that few small facilities (i.e., ≤10 beds) would meet the service-related criteria. In addition, small homes tended to have significant numbers of non-elderly residents; they were more likely to have residents with mental retardation, developmental disabilities, and persistent and serious mental illness.

In addition to the two eligibility criteria based on population served (i.e., elderly) and size (i.e., >10 beds), the facility had to describe or represent itself as being an

<sup>3</sup> The second reason for first selecting a limited number of geographic areas as FSUs was that it facilitated cost-effective data collection on-site in sample facilities, a subsequent data collection task.

5

ALF *or* it had to be a place that offered at least a basic level of services thought to be consistent with assisted living. Those services were:

- 24-hour staff oversight;
- Housekeeping;
- At least 2 meals a day; and
- Personal assistance, defined as help with at least two of the following: medications, bathing, or dressing.

Additional details on the selection of the FSUs can be found in the full report on the results of a telephone survey of administrators of a national probability sample of ALFs. What is important to know is that the 60 FSUs were randomly selected, with higher selection probabilities for those FSUs anticipated to contain larger numbers of "expected" ALFs. These FSUs consisted of 1,086 counties in 34 states. They contained 40 percent of the U.S. population aged 65 and older and 43 percent of the initial sample frame of "expected" ALFs.

#### ELIGIBILITY CRITERIA

To be eligible for the study, a facility had to:

- 1. Serve a mainly elderly resident population
- 2. Have more than 10 beds

AND Either

3a. Be a self-described ALF

OR

3b. Provide

- 24-hour staff
- Housekeeping
- At least 2 meals per day
- Help with at least 2 of the following: medications, bathing or dressing

#### 3. Source of Listings of Candidate ALFs

The next task, which was completed in September 1997, was to create a comprehensive list of candidate ALFs in each of the 60 FSUs. This involved the collection of multiple lists of places that described themselves as ALFs and other places that appeared to meet the study's eligibility criteria. For each FSU, project staff obtained data from the following:

- ALFA's 1997 list of members.
- AHCA's National Center on Assisted Living 1997 list of assisted living members.
- AAHSA's 1997 list of assisted living members.
- The 1997 HCIA Directory of Retirement Facilities (DRF, 1997).
- State licensure agency lists for 1997 for all types of residential care facilities that had 11 or more beds.

- Listings and advertisements of assisted living, residential care, and retirement facilities from telephone book "yellow" pages.
- State directories of local ALFA members, in those states in which the state affiliate of ALFA had one.
- Local retirement directories and Internet listings of facilities.<sup>4</sup>

After collecting these multiple lists, project staff spent considerable effort making sure they were in one of the 60 FSUs<sup>5</sup> and creating an unduplicated list. <sup>6</sup>

From all these sources, for the 60 FSUs, an unduplicated total of 18,298 candidate facilities were listed. Project staff then eliminated known ineligibles based on size. Project staff found that among the 18,298 candidates 7,578 places (41 percent) were ineligible because they had 10 or

## Among the 18,298 places on the combined list of candidates:

• 7,578 (41%) were ineligible because of size

#### Among the remaining 10,720 candidates:

- 70% appeared on only one source listing
- 19% appeared on two source listings
- 11% appeared on three or more source listings
- Small facilities were more likely to appear on only one source list (e.g., 86% of the small facilities were on only one list), while about half of the larger facilities appeared in two or more source listings
- 46% of the candidates appeared on the state licensure lists

fewer beds. The degree to which such small facilities might otherwise have met study criteria (e.g., be a self-described ALF or provide the required services) is unknown.

#### 4. Selecting the Sample for the Telephone Screening and Survey

The next task was to select a sample of facilities from the remaining 10,720 candidates on the combined listing (e.g., after eliminating the 7,578 places with 10 or fewer beds).

<sup>&</sup>lt;sup>4</sup> For example, the California Association of Homes and Services for the Aging posted a statewide list of places offering housing with supportive services.

<sup>&</sup>lt;sup>5</sup> Some sources, such as most state licensure lists, identified the county, while other lists (e.g., telephone book yellow pages) did not.

This was particularly complex because of the large number of multi-facility systems that might list only the administrative office address in a particular city for all the facilities on the list for an FSU. In addition, we found high prevalence of multi-level campus settings that often housed two or more places that met study eligibility criteria. For example, Menorah Park Center for Senior Living has two different residential settings (i.e., Stone Gardens Assisted Living and The R.H. Myers Congregate Apartments) that met study eligibility criteria, although only one self-identifies as assisted living. Both are on the same campus and are listed at the same address.

In selecting the sample to be screened by telephone, project staff oversampled the larger facilities (≥51 beds) in order to increase the likelihood of encountering ALFs offering a high level of services. This was based on an earlier study of residential care that found that larger facilities were more likely to have nurse staffing and to offer more services (Hawes et al., 1995a and 1995b). Thus, project staff's assumption at this stage was that larger facilities would have greater capacity to offer more services. Further, this approach would improve the sampling efficiency at later stages (i.e., when the resident sample was selected, since most residents lived in large ALFs). This oversampling did not affect final estimates about the prevalence of various types of ALFs (including various sizes), since data were weighted to account for the oversampling.<sup>7</sup> From this list of 10,720 potential candidate facilities, project staff selected a stratified (by size), random sample of 2,945 facilities for the telephone survey.

The administrators of a sample of these candidate facilities were then surveyed by telephone during 1998. If the candidate facility met the study eligibility criteria specified in a set of screening questions, then the administrator was asked to respond to questions about the facility, its size, occupancy, accommodations, services, price and basic admission and discharge criteria. A total of 1,251 facilities was contacted, found to be eligible, and interviewed. These interviews were the basis for the first project report, and data from these interviews were also used in subsequent reports.

Our second report presents data from a series of in-person and telephone interviews with administrators, staff, residents and family members in a subset of these eligible 1,251 facilities. The subset of ALFs involved in this data collection represented that group of ALFs that offered a mix of services and privacy thought to approximate most closely key aspects of the philosophy of assisted living.

To identify this subset of ALFs, the facilities in the original sample were divided into groups, based on the level of privacy (i.e., high, low or minimal) and the level of service (i.e., high, low or minimal) that they provided. An explanation of the way in which these groups were defined is discussed in detail in Report 1 ("Results of a National Survey of Facilities") and Report 2 ("High Service or High Privacy Assisted Living Facilities, Their Residents and Staff") of this report. Facilities that offered either minimal services or minimal privacy were combined with the ALFs that provided a combination of low services and low privacy. These ALFs were excluded from any on-site data collection. Facilities in three of these groups (i.e., high service & high privacy, high service & low privacy, low service & high privacy) were chosen for further study through site visits that included more detailed data collection. The

\_

<sup>&</sup>lt;sup>7</sup> Facility candidates with unknown size were undersampled to improve the cost-effectiveness of the telephone screening. The fact that they appeared, for the most part, on only one list, suggested that they were small and less likely to meet study eligibility criteria. And indeed, only 8 percent of the places with unknown size were found to be eligible during the telephone screening and survey. Again, weighting the final sample adjusted for this undersampling and generated valid estimates about the universe of ALFs.

site visits included interviews with facility administrators, staff, residents, and family members, as well as a "walk-through" evaluation of the facility environment. The 300 facilities involved in the site visits represented a population of 4,383 ALFs across the nation -- or all those that met the definition of a facility that offered either high services or high privacy.

TABLE ES.1: Distribution of ALFs Nationwide and Those Included in Site Visits					
	High Services	Low Services			
High Privacy	11% of all ALFs	18% of all ALFs			
	Included	Included			
Low Privacy	12% of all ALFs	59% of all ALFs			
	Included	EXCLUDED			

# II. RESULTS OF A NATIONAL SURVEY OF FACILITIES

This section presents a summary of data from a telephone survey of the administrators from a national sample of ALFs across the country. These facilities

This section of the report presents the results of a telephone screening of a list of 2,945 places identified as "likely" ALFs and a more extensive survey of a group of 1,251 of those places that met study eligibility criteria. These 1,251 ALFs constituted a nationally representative sample of ALFs.

were selected from a national probability sample of all facilities that met the criteria for inclusion in the study. Thus, the findings are representative of the industry as a whole at the time of the survey in early 1998. As such, they represent the first empirical data on the characteristics of the

assisted living industry nationwide based on a representative national sample of facilities.

#### A. Study Purpose

The overall purpose of the study was to learn about the role ALFs play in providing a residential setting and supportive long-term care services to the elderly. The specific objectives of this telephone survey were to:

- Determine the size and nature of the supply of ALFs;
- Describe the basic characteristics of the assisted living industry particularly in terms of the services, accommodations and basic price;
- Begin examining the extent to which the existing supply of facilities embodies the key philosophical tenets of assisted living; and
- Identify facilities for subsequent, more extensive data collection.

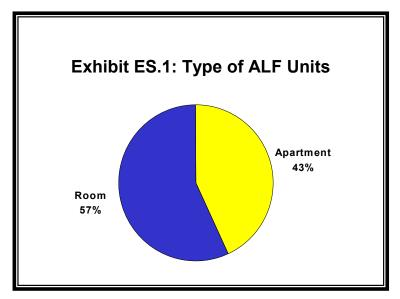
#### **B.** Results

This section summarizes the findings on key aspects of the assisted living industry nationwide.

#### 1. Size of the Assisted Living Industry

There were an estimated 11,459 ALFs nationwide, with approximately 611,300 beds and 521,500 residents, as of the beginning of 1998.

#### 2. General Characteristics of the Assisted Living Industry



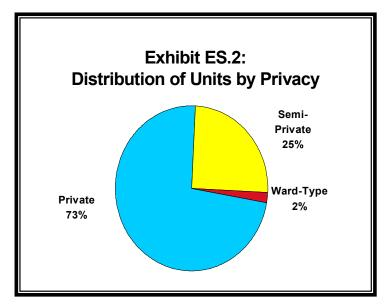
The average number of beds or ALF size was 53 beds; 67 percent of the ALFs had 11-50 beds; 21 percent had 51-100 beds; and 12 percent had more than 100 beds. Facility occupancy averaged 84 percent. The average length of time the ALFs had been in business was 15 years, but slightly more than half (58 percent) of the ALFs had been in business for 10 years or less. About

one-third (32 percent) had been in business no more than 5 years.

#### 3. Accommodations

Unit Type. A bedroom was the dominant type of resident unit (57 percent) in ALFs; 43 percent of the units were apartments. The most common type of room was a private room with a full bathroom (42 percent of all single rooms). The most common type of apartment was a one-bedroom, single occupancy apartment (41 percent).

**Privacy.** Most ALFs offered consumers a range of



options in terms of private or shared accommodations. Only 27 percent of the facilities had all-private accommodations. A plurality of ALFs (45 percent) had a mix of private and shared units. Slightly more than one-fourth of the ALF administrators (28 percent) reported that the facility had at least one bedroom shared by three or more residents. Although ALFs offered residents a range of options, 73 percent of all resident units were private. Twenty-five percent of the units were semi-private, that is, shared by two unrelated persons. Two percent of resident units were in "ward-type" rooms that housed three or more unrelated persons.

**Bathrooms.** While nearly three-quarters (73 percent) of the rooms or apartments were private, less than two-thirds (62 percent) of the units offered a private full bathroom (i.e., toilet, sink and shower or tub). An additional 6 percent of the units had a private "half" bath (i.e., toilet and sink). However, one-third (33 percent) of all ALF units required the resident to share a full bathroom.

#### 4. Services and Nurse Staffing

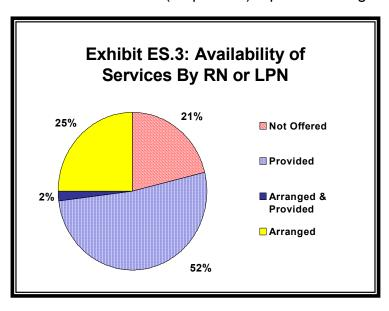
**General Services.** Nearly all facilities provided or arranged 24-hour staff, three meals a day, and housekeeping. More than 90 percent of the ALF administrators also reported that the facility provided medication reminders and assistance with bathing and dressing; 88 percent of the ALFs provided or arranged central storage of drugs or assistance with administration of medications.

**Nurse Staffing.** Almost three-quarters of the ALFS (71 percent) had a licensed nurse, either a registered nurse (RN) or licensed vocational nurse (LVN), working on staff full or part-time. Slightly more than half the ALFs (55 percent) reported having

an RN on staff either full or part- time. Forty percent of the ALFs reported having a full-time RN on staff.

#### Providing or Arranging Services.

Administrators were also asked whether the facility provided services with their own staff or arranged with an outside agency for the provision of the service. With the exception of therapies, if an ALF offered a service, such as help with bathing, dressing, and managing



medications, most provided it with their own staff. About half (52 percent) of the facilities provided some care or monitoring by a licensed nurse (RN or LPN) with their own staff, and one-quarter (25 percent) arranged for nursing care with an agency. However, one in five ALF administrators (21 percent) reported that the facility did not arrange or provide any care or monitoring by a licensed nurse.

#### 5. Admission and Retention Policies

Most ALFs reported a willingness to admit residents with moderate physical limitations, such as using a wheelchair (71 percent) or needing help with locomotion (62 percent) (i.e., walking or using a wheelchair or cart). However, fewer than half

the ALFs (44 percent) were willing to admit residents who needed assistance with transfers (i.e., in or out of bed, a chair or wheelchair). Administrators also reported that fewer than half the ALFs (47 percent) would admit a resident with moderate to severe cognitive impairment.<sup>8</sup>

Facilities also had criteria about the retention of residents with certain types of conditions or problems, although, as with admission policies, many facilities had idiosyncratic policies (see footnote #8). Nearly one-third of the administrators (31 percent) reported that the ALF would not retain a resident who used a wheelchair (or that "it depends"), and 38 percent would discharge a resident who needed assistance with locomotion. More than half (55 percent) of the ALFs would not retain a resident with moderate to severe cognitive impairment, and 76 percent not retain residents with behavioral symptoms (e.g., wandering). Seventy-two percent of the ALFs would not retain a resident who needed nursing care for more than 14 days.

#### 6. Resident Characteristics

ALF administrators estimated that about 24 percent of their residents received help with three or more ADLs, such as bathing, dressing, and locomotion. They estimated that about one-third of the residents (34 percent) had moderate to severe cognitive impairment.

#### 7. Different Models of Assisted Living

The information provided by administrators identified two significant variations among the ALFs that are worth noting. One group of ALFs identified or described themselves as ALFs. Another much smaller group provided the same basic services but identified themselves by some other designation, such as adult congregate living, residential care, or community residential facility. Another significant variation was between ALFs that were free-standing and ALFs located on a campus that offered multiple levels of care. Such "multi-level" campuses typically housed an ALF and a nursing home or some other type of residential care, such as congregate apartments or independent living facilities.

**Self-Described ALFs.** Seven out of ten (72 percent) of the administrators represented or described the facility as being an "assisted living facility or residence." Twenty-eight percent of the administrators did not describe the facility as assisted living; however, the facility still met study eligibility criteria. Despite the differences in how the administrators characterized the facilities, the two groups of

\_

<sup>&</sup>lt;sup>8</sup> Many facilities had idiosyncratic policies about admission and retention. That is, the administrators responded "it depends" when asked about whether the facility would admit or retain residents with a specified condition. For example, 33 percent of the administrators responded "it depends" when asked whether they would admit a resident with moderate to severe cognitive impairment. One-third (33 percent) reported that "it depends" when asked whether they would retain a resident with moderate to severe cognitive impairment. When the "it depends" response was given, it was counted as a "no" since residents and families could not rely on either admission or retention in such instances.

facilities were remarkably similar in terms of their size, the services they offered, their nurse staffing, most admission and retention criteria, and the basic characteristics of their residents. Self-described ALFs, however, tended to have lower occupancy rates, had been in business for a shorter period of time, were more likely to offer apartments and private units, and were more likely to admit and retain residents who used a wheelchair or received help with locomotion. They also tended, on average, to have higher monthly prices.

Free-Standing ALFs Compared to ALFs Located on a Multi-Level Campus. The majority of ALFs (55 percent) were free-standing, while 45 percent were located on a campus housing multiple facilities or residential settings offering different levels of care. ALFs on a multi-level campus had higher occupancy rates and tended to have higher monthly prices than free-standing ALFs. They were also more likely to have private units and apartments and to provide or arrange more services for residents, most notably nursing care and therapies. ALFs on multi-level campuses also tended to have higher levels of nurse staffing than free-standing ALFs. In addition, they were more likely to admit and retain residents who needed nursing care and residents who used a wheelchair. Despite this, the administrators did not report having a "heavier care" resident case mix than the free-standing ALFs.

Categorization of ALFs by Combined Levels of Service and Privacy. Any attempt to understand assisted living and its role in providing long-term care to the frail elderly is hindered by the lack of a common definition of "assisted living." Currently, places known as ALFs differ widely in ownership, auspice, size, services, staffing, accommodations, and price. Thus, analyzing data on facilities and reaching conclusions about "assisted living" as a whole involves comparing "apples to oranges." As a result, project staff developed a classification that divided the universe of ALFs into distinct categories or types of facilities, representing their mix of services and privacy. The four types the study identified represent reasonably homogeneous groups of facilities. Moreover, the data revealed significant differences among groups.

Definitions of high, low and minimal privacy. "High privacy" meant that at least 80 percent of the resident units were private. A total of 31 percent of the facilities met this definition of high privacy. Twenty-eight percent of the ALFs offered "minimal privacy" because they had one or more rooms that housed at least three residents. The remainder of the ALFs (41 percent) fell between these two types of facilities in a "low privacy" category.

Definitions of high, low and minimal services. "High services" was defined as having a full-time RN on staff and providing nursing care, as needed, with facility staff, as well as providing help with at least two ADLs, 24-hour staff, housekeeping, and at least two meals a day. Thirty-one percent of the ALFs met this criterion. Five percent of the ALFs did not offer help with even two ADLs and were thus defined as providing "minimal" services. The remaining ALFs (65 percent)<sup>9</sup> were categorized as

\_

<sup>&</sup>lt;sup>9</sup> Numbers may not total 100 percent due to rounding.

"low service," although some that did not provide nursing care with their own staff were willing to *arrange* a higher level of services through an outside provider, such as a home health agency.<sup>10</sup>

Combining the mix of services and privacy revealed four basic types. The first type of ALF combined facilities in the "minimal" group of ALFs (i.e., the 32 percent with either minimal privacy or minimal services) and facilities offering low privacy and low service (i.e., 27 percent of the ALFs). The facilities classified as "minimal" had either at least one room shared by three or more unrelated individuals (i.e., minimal privacy) or did not provide basic services, such as assistance with ADLs (i.e., minimal services).

TABLE ES.2: Distribution of ALFs by Categories				
Category	National Estimate			
1a. Low Privacy & Low Service	27%			
1b. Minimal Privacy or Service	32%			
2. High Privacy & Low Service	18%			
3. High Service & Low Privacy	12%			
4. High Privacy & High Service	11%			

The combined low/minimal privacy and services group was the most common type of ALF, comprising 59 percent of all the ALFs. This type of ALF cannot be easily distinguished from the traditional concept of board and care homes. A significant proportion of resident rooms were shared rather than private, and such facilities offered little beyond assistance with medications, bathing, or dressing. In two of five (41 percent) ALFs described by this model, there was at least one room shared by three or more people. ALFs of this type not only represented the majority of all ALFs nationwide, they also constituted 58 percent of all the facilities that described themselves as "assisted living."

Another ALF type offered a high degree of privacy in accommodations but low services, a sort of "cruise ship" model of assisted living. In this type of ALF, more than 80 percent of the accommodations were private. However, these facilities would have had a difficult time helping residents age in place, since they had no RN on staff and most were unwilling or unable to provide or arrange any nursing care for residents. Only 19 percent of the ALFs in this model would provide or arrange nursing care and retain a resident who needed such care. This ALF type comprised 18 percent of all ALFs nationwide.

A third type of ALF was one described as high service/low privacy. In such facilities, two-thirds of the accommodations were in single rooms rather than apartments, and fewer than 80 percent of the rooms were private. However, all such facilities had a full-time RN on staff. About half (53 percent) of the ALFs of this type were willing to provide or arrange nursing care, as needed, and retain residents who

<sup>&</sup>lt;sup>10</sup> The differences between facilities that had a full-time RN and provided nursing care with their own staff and those that did not have a full-time RN on staff but were willing to provide or arrange nursing care are discussed at greater length in the report on discharged residents.

needed such care. This was also the type of ALF that had the most expansive admission and retention criteria and the highest resident acuity. For example, such facilities were more likely to retain residents who needed assistance with transfers and to retain residents who needed nursing care. Compared to the other ALF types, the high service/low privacy type also had a much higher proportion (35 percent) of residents who received assistance with three or more ADLs, such as help with locomotion or using the toilet, as well as bathing and dressing. An estimated 12 percent of the ALFs across the country were in this category.

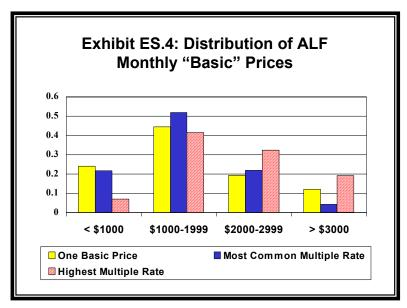
A fourth type of ALF offered high service and high privacy. Only 11 percent of all ALFs fell into this category. While resident accommodations were almost evenly split between rooms and apartments, nearly all of the accommodations were private. In addition, 41 percent of the high service/high privacy ALFs offered to arrange or provide nursing care and retain residents who needed such care. All had an RN on staff

#### 8. Price of Assisted Living

There were many variations in pricing structure among the ALFs nationwide. Some ALFs had a single monthly price for what they defined as basic services and accommodations. Other ALFs had multiple rates, varying with either the type of accommodation or the service package provided to the resident.

The most common monthly price was between \$1000 and \$1999 for both

facilities with a single rate (i.e., 45 percent were in this range) and for facilities with multiple rates (i.e., the range covered the most common rate for 52 percent of the ALFs). Thus, the most common basic price was between \$12,000 and \$24,000 per year. However, it is important to note that the average price was depressed by the presence of a very large number of ALFs (59 percent) that offered minimal or low privacy and



services. The most common base price for facilities that offered multiple rates was just over \$22,000 per year for the high service/low privacy ALFs and \$23,000 for the high service/high privacy ALFs. For the high privacy/low service ALFs, the most common basic annual rate was slightly more than \$22,000 when one combines single rate and multiple rate facilities.

These rates are striking for two reasons. First, in many ALFs, they do not cover all services. Residents often pay extra for such services as medication administration, transportation, and any assistance with ADLs or nursing care above the minimum covered by the basic rate of a facility.

Second, the rates are largely out of reach for most low-income older persons and unaffordable for many moderate-income elderly unless they are supplementing their income with additional funds generated by disposal of their assets. According to data from the U.S. Bureau of the Census, 11 40 percent of persons aged 75 and older had incomes in 1997 of less than \$10,000 per year. Eighty-four percent of persons aged 75 and older had incomes of less than \$25,000 per year in 1997. This would make the average high service ALF or the average high privacy ALF unaffordable for the vast majority of older persons, particularly since they must also pay for other basic needs (e.g., supplemental insurance, out-of-pocket spending on health care and medications, clothing). 12

#### C. Conclusions

#### 1. What is Assisted Living?

Any attempt to understand assisted living and its role in providing long-term care to the frail elderly is hindered by the lack of a common definition of "assisted

living." Places known as ALFs differed widely in ownership, auspice, size, and philosophy. Indeed, the results of this national survey identified four different types of ALFs within the industry that had very different patterns with respect to accommodations, services.

"Assisted living...is known by dozens of different terms throughout the country. ...The multitude of names for assisted living reflects the diversity of services offered in the cloudy nexus between retirement housing and skilled nursing care."

Hodlewsky, National Center for Assisted Living, 1998

staffing, policies on admission and retention of residents, and price. Some of these types, such as those offering high privacy and high service, appeared to be consistent with the philosophy of assisted living. Other types, such as the low-minimal privacy and service types were much closer to the traditional concept of domiciliary care or board and care, with few services and relatively little privacy.

<sup>&</sup>lt;sup>11</sup> U.S. Bureau of the Census, published data from the 1998 Current Population Survey, "Money Income in the United States, 1997" (series P60-200), Table 8, Income Distribution of Older Persons, 1997.

<sup>&</sup>lt;sup>12</sup> This is based on estimates of annual income. More people could afford assisted living *for some period of time* by selling their assets, such as a family home, and using those funds to pay the monthly charges for assisted living. Alternatively, families could supplement the income available to the elderly, although this is rare for most community-dwelling elders.

# 2. Does the Environment of ALFs Match the Philosophy of Assisted Living?

The answer to this question is mixed. On the one hand, residents of ALFs had considerably more privacy and choice than residents of most nursing homes and the majority of board and care homes. On the other hand, there was significant variability within the assisted living industry, and a substantial segment of the industry provided environments that did not appear consistent with the environmental aspects of the assisted living philosophy.

#### 3. Do ALF Services Match the Philosophy of Assisted Living?

The ability of ALFs to meet health-related unscheduled needs of residents is still an open question -- in part because of facility policies (e.g., on nurse staffing and retention criteria or discharge policies) and in part because of potential constraints imposed by state licensure regulations.

#### 4. Can ALF Residents Age in Place?

The answer depends on one's concept of aging in place. For example, in most ALFs, a resident could move from relative independence (e.g., needing or wanting only meal preparation, housekeeping, and staff that can respond to emergencies) to a more complex stage at which the resident needed help with bathing, dressing, and managing medications and used a wheelchair to get around. If this "span" or change in needs were the definition of "aging in place," then the admission and retention policies of ALFs suggest they were willing to allow residents to age in place.

On the other hand, if aging in place meant that the average consumer could select an ALF and reasonably expect to live there to the end of his or her life, regardless of changes in health or physical and cognitive functioning, then the answer must be "no." In most ALFs, a resident whose functional limitations necessitated help with transfers or whose cognitive impairment progressed from mild to moderate or severe or who exhibited behavioral symptoms would be discharged from the facility. The same is true for a resident who needed nursing care for more than two weeks.

Thus, there is a limitation in terms of the ability of ALF residents to age in place.

# **5.** Is Assisted Living Affordable for Low and Moderate Income Older Persons?

Assisted living was largely not affordable for moderate and low-income persons aged 75 or older unless they disposed of their assets and spent them down to supplement their income. Further, to the degree that some ALFs were affordable for

low and moderate-income older persons, they were more likely to be ALFs categorized as low service and low privacy facilities.

# III. ASSISTED LIVING RESIDENTS, STAFF AND FACILITIES: DATA FROM A NATIONAL SAMPLE OF HIGH PRIVACY OR HIGH SERVICE ALFS

#### A. Background

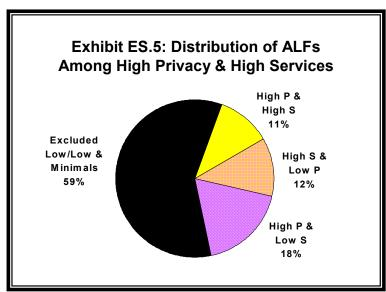
The most rapidly growing form of senior housing in recent years has been a form of supportive housing or residential long-term care known as assisted living.

This report presents data on 41% of the ALFs nationwide and on the residents and staff in those facilities. These are the facilities among all ALFs that offer the highest levels of services and privacy.

This growth has been a response to several factors, including the aging of the population, the preferences of the elderly for settings other than nursing homes, the availability of private financing for development and construction of ALFs, and public policies aimed at containing use of nursing homes.

ASPE has a long-standing interest in the ability of residential and community-based service providers to meet the needs of the elderly and people with disabilities. As a result, ASPE has funded several studies of residential long-term care, including this first national study of ALFs for the frail elderly. ASPE's interest in assisted living and its ability to meet the needs of the frail elderly has been heightened during the study by a series of reports and a Congressional hearing that raised concerns about quality and consumer protection in assisted living (U.S. General Accounting Office, 1997 and 1999).

This section also presents data collected on facilities. It reports data on a nationally representative sample of residents and staff in ALFs classified as providing the highest levels of services or privacy. These facilities comprise about two-fifths (41 percent) of the places calling themselves assisted living and were selected for more extensive and indepth data collection



because they seemed to most effectively exhibit key elements of the philosophy of assisted living.

#### **B.** The Results

#### 1. ALF Residents

The residents in the high privacy or high service ALFs were largely white, widowed females, who were quite elderly. More than one-half of the residents were 85 years of age or older. ALF residents were relatively well-educated; 45 percent

had completed at least some college. They were also relatively affluent. Most entered assisted living from their own home or apartment (70 percent) and made the decision with help from someone else (90 percent), almost always their adult children. However, one-quarter of residents indicated that they had little or no control over the decision to enter a facility.

Over one-quarter (27 percent) of the residents suffered from moderate or severe cognitive impairment, onehalf of residents (51 percent) received assistance with bathing, and

#### Residents in ALFs Offering High Services or High Privacy

- One-half were aged 85 or older
- Largely white, widowed females
- Educated, relatively affluent
- About ¼ had significant cognitive impairment
- Half received help with bathing, and one in five received assistance with some other ADL
- Most (77%) received help with medication management
- About ½ were sometimes incontinent
- Two in five reported themselves in fair or poor health

one-fifth of residents received assistance in some other ADL. The overwhelming majority (77 percent), however, received help with their medications, and many residents used assistive devices, especially to help with ambulation or locomotion. Almost one-third (32 percent) experienced urinary incontinence. Two-fifths of the residents considered themselves in only fair or poor health, and, in the year prior to their interview, they used inpatient hospital services at rates much higher than the general population.

Residents were relatively satisfied with the attitudes of staff and how staff treated them (e.g., with respect and affection), although some residents (i.e., between 12 percent and 26 percent) who received help with ADLs reported some problems with unmet needs. Overall, however, residents' greatest points of concerns about staff were related to inadequate staffing levels and high staff turnover. There was also some concern about the adequacy of activities. Residents were split almost evenly in their perceptions of the availability of activities they enjoyed and on the availability of transportation to events they might enjoy. One of the more unsettling findings concerning activities was that almost three-fifths of the residents (59 percent) indicated that ALF staff never or only sometimes asked them about their activity preferences.

Assisted living residents in ALFs classified as providing high services or high privacy were almost equally likely to be found in accommodations consisting of a full

#### Residents' Perceptions About ALFs Offering High Services or High Privacy

- Generally felt they were treated with respect, affection and dignity
- Were relatively concerned about staffing level and high staff turnover
- Were somewhat rarely asked about their activity preferences by facility staff
- 12% of residents who received help with locomotion and dressing and 26% who needed help with using the toilet reported having unmet needs for assistance
- Nearly all (98%) believed they would be able to stay in the ALF for as long as they wished
- More than \( \frac{1}{2} \) were uninformed about facility policies on retention \( \frac{1}{2} \) discharge

apartment or only a bedroom. The majority (81 percent) had a private living space or shared it with a related individual; however, nearly one-third of the residents did not have a private full bathroom. Most residents (i.e., more than three-quarters) also had other types of autonomy over their environment, such as ability to lock their doors, furnish their apartments and arrange the furniture as they wished, and control the temperature in their room or

apartment. Only about half, however, had a refrigerator and only about one-third had personal space for cooking. Most had access to key supportive devices, such as call buttons and safety railings in the bathroom.

When they needed temporary nursing care, they were most likely to receive it from the facility staff; however, one-third of the residents who needed such care were either discharged to a hospital or nursing home or, with help from family members, arranged for home health services themselves. Finally, less than one-third of the residents reported being informed by the facility about the discharge and retention policies. Despite this, the vast majority of residents expected to be able to stay in the facility for as long as they wished.

#### 2. Staff in High Privacy or High Service ALFs

The project investigated facility staff's knowledge of the appropriate response in

a variety of situations involving relatively common health problems among frail older persons. In many instances, the vast majority of staff were aware of the proper response to specific situations, including most

#### Staff in ALFs Offering High Services or High Privacy

- Were knowledgeable about many care issues
- Were less knowledgeable about dementia care and very uninformed about normal aging
- Staff appeared satisfied with most aspects of work, except salary and advancement opportunities
- Median staffing level was 14 residents for each caregiver

medication management issues. On the other hand, a significant number of staff members were poorly informed about antipsychotic drugs and some issues related

to the care of individuals with dementia. More troubling, the majority of staff members were almost completely unaware of what constitutes normal aging. Given the goal of enabling residents to age in place and the advanced age of current residents, these results are particularly disquieting. Poor training and knowledge in these areas may in the future become more and more troublesome and risky, both for providers and residents, since many of the conditions staff identified as a "normal part of aging" were potentially treatable and reversible.

Most staff in the high privacy or high service ALFs reported relatively high levels of satisfaction or positive attitudes toward their working conditions. Two areas, however, were a concern for most staff. The first was their pay level, which usually ranged from between \$5 and \$9 per hour for personal care attendants. They

also expressed dissatisfaction with what they viewed as limited possibilities for advancement.

Personal care staff did not report their workload as overly heavy, and the median number of residents for whom they cared

The median ratio of direct care staff to residents was 1:14 in high service or high privacy ALFs; however, these staff, particularly the personal care assistants typically were responsible for tasks such as laundry, housekeeping, and meal service, in addition to direct resident care.

was fourteen. <sup>13</sup> In a nursing home this level of staffing would cause concern for some experts. However, as discussed above, the ALF residents were not as impaired as nursing home residents. At the same time, the survey demonstrated that most direct care staff in ALFs also had responsibility for a variety of tasks in addition to direct resident care, including housekeeping, laundry, and meal service. This complicates any attempt to evaluate the adequacy of staffing levels or compare them to those in other settings.

#### 3. Walk-Through Observations

The observers' judgments about the physical plant in ALFs indicated that these settings were largely well-maintained, clean, relatively homelike settings for the frail elderly with a wide range of social and recreational resources. Most were in suburban areas, and nearly half (46 percent) were single story buildings.

#### 4. Facilities, Administrators, and Staffing

ALFs were almost equally likely to be operated by for-profit as by not-for-profit entities. However, the vast majority (79 percent) of organizations that owned or operated the high service or high privacy ALFs were involved in the operation of other types of supportive housing for the elderly, such as nursing homes and congregate apartments. Almost two-thirds (64 percent) of the not-for-profit ALFs, for example, were located on a multi-level campus that housed various types of supportive housing for the elderly, including a nursing home. Indeed, nearly half

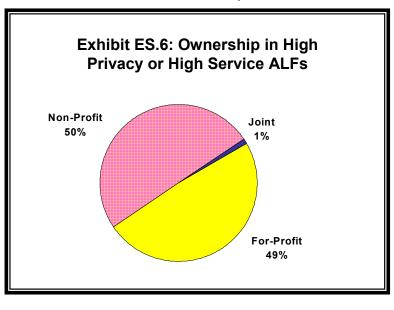
23

<sup>&</sup>lt;sup>13</sup> These data come from the staff interviews, and nearly all the staff interviewed worked the day shift. Information on staffing by shift appears in the full report.

(49 percent) the owners of all of the high service or high privacy ALFs owned or operated nursing homes, and nearly half (46 percent) of these ALFs were part of a multi-facility system or "chain" of ALFs.

Facilities showed some variation in the level of functional limitations and cognitive status among their residents. In most ALFs, relatively few residents had

significant functional limitations and care needs. In most ALFs. assistance with medications was the only area in which they reported most residents needing and receiving help. However, approximately 15 percent of ALFs seemed to have a substantial proportion of residents with somewhat heavier physical care needs, such as need for help with transfers and other middle-range and



late-loss ADLs. Administrators also reported fairly high "turnover" rates among residents, with an average annual rate of 41 percent of the residents each year.

Staffing across facilities varied considerably. On first shift, one-quarter of the ALFs had direct care staff to resident ratios of 8-to-1 or lower, and another quarter

#### High Privacy or High Service Facilities

- Half were for-profit businesses and half were not-for-profit entities
- Most owners provided some other type of long-term care
- Considerable variation in staffing
- Median price was \$1,800 per month
- Wide variation in which services were included in base rate

had ratios of 16-to-1 or greater. While staffing ratios varied considerably, there was some consistency across ALFs in the types of staff used. For example, the sampled ALFs that were site-visited almost universally utilized some licensed nursing services. Staff turnover was lowest among licensed nursing staff, but administrators estimated that roughly one-quarter of

all direct care staff turnover during the course of a year.

The most common monthly charge for living in an ALF was approximately \$1,800. However, because of the diversity among ALFs in what was included in that base rate, one is not quite sure what that sum purchased. For example, relatively few facilities (36 percent) provided temporary nursing care as part of their base monthly rate, while a substantial majority (80 percent) provided planned recreational

activities. For those residents who exhausted their funds paying at this level, many facilities were willing to accept payments from alternative sources (e.g., charity, Supplemental Security Income, Medicaid). Policy in a substantial proportion of facilities (45 percent), however, simply called for the discharge of those who exhausted their private financial resources.

#### C. Conclusions

There are a number of policy issues surrounding the emergence and growth of assisted living and its ability to help meet the long-term care needs of the elderly and disabled. This report begins to address some of these by focusing on only those facilities that seem to most closely embody the philosophical tenets of "assisted living." Thus, the report describes the facilities that offer either high privacy or high services -- or both -- and their policies and practices, particularly with respect to services, policies on autonomy and resident control, and staffing. Further, this report describes the characteristics of the residents and their perceptions about the care they receive and the environment of the facilities in which they live. In providing this descriptive data, we begin to address questions about the role and performance of ALFs and their place in the constellation of long-term care services. We also attempt to relate the descriptive data to the central study questions about whether ALFs embody the principles of assisted living and whether the needs of residents are being met. We also note that even in this special subgroup of ALFs, there is tremendous variability.

# IV. RESIDENTS LEAVING ASSISTED LIVING: RESULTS FROM A NATIONAL SURVEY OF HIGH SERVICE AND HIGH PRIVACY ALFS

#### A. Background

This section provides information on departures from assisted living, the reasons for departure, and those resident and facility characteristics that affected the

likelihood of various resident outcomes associated with departure. The report focuses on a nationally representative sample of ALFs in 1998 that offered either a relatively high level

This report describes residents discharged from high service and high privacy ALFs during the six months following their initial interview. It focuses on their reasons for leaving and examines differences in ALFs associated with differences in discharge.

of services or a relatively high level of privacy or both high services and high privacy. This special group of ALFs represents 41 percent of places calling themselves assisted living facilities.

#### **B.** Results

Our best estimates from this national sample indicate that in 1998 approximately 24 percent of residents left an ALF over the course of 12 months. The results indicate that roughly one-third of the residents who left a study ALF

We estimated that roughly one-quarter of ALF residents left their facility over 12 months.

The most common reason given for leaving an ALF was the need for more care.

Those who left a study ALF were most likely to have died or entered a nursing home.

between baseline and follow-up (roughly 8 percent of all residents on a yearly basis) either died in the ALF or elsewhere prior to follow-up contact. Most of the remainder who left went to a nursing home or some other residential care setting (e.g., another ALF or personal care home). On an annualized basis, 8 percent of all residents went to a nursing home and 4 percent of all residents moved to some other residential care

setting. The need for more care was the most commonly cited reason by respondents for leaving an ALF. Very few (9 percent) of the respondents indicated that they or their family member left the original ALF because they could no longer afford to remain in the facility.

This research also provided some previously unavailable information on the characteristics of residents and facilities that affect individuals' exit from an ALF. In the multi-variate analyses that controlled for both individual and also facility characteristics, older age and marital status were associated with a resident's increased likelihood of death prior to follow-up. Although only a small percentage of ALF residents were married, they were twice as likely as unmarried residents to die prior to the follow-up interview. The only individual characteristic or resident-level

variable that affected an individual's likelihood of entering a nursing home was the resident's cognitive status. Residents who had moderate to severe cognitive impairment were more likely to enter a nursing home.

In the multi-variate models, facility characteristics also had an impact. No facility characteristics had a significant impact on a resident's likelihood of death. However, residence in a for-profit ALF was highly associated with movement into another residential care setting other than a nursing home. Also, residing

Both individual-level and facility-level factors determined where residents went when they left their ALF.

Residents in ALFs without a full-time RN involved in direct care were twice as likely to leave their ALF and go to a nursing home or some other care setting than were similar residents in ALFs that had a full-time RN.

Residents in not-for-profit ALFs were significantly less likely than similar residents in for-profit ALFs to move to a different ALF or other residential care facility.

in an ALF with a full-time RN who provided care to residents reduced a resident's likelihood of going to a nursing home or to some other setting by roughly half.

These results have a number of relatively interesting policy implications. For policy-makers interested in developing an assisted living industry that can delay nursing home use, creating incentives for facilities to provide a higher level of service could be productive. However, such a policy stance would mean encouraging the development of higher cost ALFs. Yet how to develop ALFs that are affordable for individuals with low or moderate income is also a significant issue. In addition, if higher cost ALFs are encouraged, then the specific amount of delay in nursing home use (i.e., the number of person months) that results from these increased costs become a critical parameter for policy discussions. In addition, one must consider any additional home health, ambulatory care, medications, or acute care use that are required during the delay and might have been avoided by earlier placement in a nursing home.

For consumers intent on avoiding or delaying nursing home placement, seeking out ALFs that have full-time RNs and provide nursing care with their in-house staff may represent a good choice in an ALF. Also, for consumers interested in aging in place, being in a facility with a full-time RN active in direct care may significantly

reduce the likelihood that one will move to some other ALF or another care setting other than a nursing home.<sup>14</sup>

Most people entering an ALF are not as disabled as those entering a nursing home. This means that the choice to enter an ALF with a full-time RN active in direct care may only be important to more impaired residents or to residents over the course of time as they age in place. Thus, many consumers might end up paying "at the front-end" for services that will only be important to them later, if they stay in the same facility.

One must also remember that this analysis focused on facilities that chose at a specific point in the evolution of the industry to have a full-time RN and provide direct care with in-house nursing staff. These services seem to have had a direct impact on resident outcomes. However, the effect of these services in facilities that add them as a marketing tool, in response to a reimbursement incentive, or because of regulatory mandates may differ from the effects we observed in ALFs that voluntarily chose their particular staffing and service pattern.

The finding that cognitive impairment has such an important impact on discharge to a nursing home may also have substantial policy implications. To the degree that the industry is encouraged to care for more severely cognitively impaired residents, then savings in nursing home costs may accrue. However, the industry's ability to provide appropriate care to this population is unproven. Moreover, the overall effect on total long-term care costs cannot be predicted.

As the discussion above indicates, the policy issues here are complex, and our knowledge base is limited. This is, after all, a single study. Even though it is based on a nationally representative sample of higher service or higher privacy ALFs, an appropriate measure of caution should be used when considering these results in the policy-making process.

authors' best judgment, until other evidence is provided, is that the observed relationship is driven by the measured characteristic -- the presence of a full-time RN providing direct care.

28

<sup>&</sup>lt;sup>14</sup> Some "unmeasured" facility characteristic that is very highly correlated with our service measure (i.e., a full-time RN who does direct care) may be driving this relationship, either wholly or partially. However, this relationship does not appear when one uses other service measures, so any unobserved variable must be correlated with this specific measure and not with overall RN staffing, aide staffing, the willingness to arrange for RN care, or simply having an RN on staff. Such a characteristic is relatively hard to conceive of, so the

### V. THE EFFECT OF DIFFERENCES IN FACILITY CHARACTERISTICS ON THE PERFORMANCE AND POLICIES OF ALFS

#### A. Background

This section seeks to address the final question proposed for the ASPE study -- whether different ALF characteristics, particularly differences in services and the environment (i.e., privacy) -- have an effect on such important issues as environmental autonomy, unmet care needs, the ability of residents to age in place, and affordability. This report represents an initial step aimed at understanding the

effects of various facility characteristics on how well ALFs may meet the needs of different residents. Comparisons were made on a number of facility characteristics related to the philosophy of assisted living and their ability and willingness

This section of the report examines the effect of facility characteristics on key issues, such as unmet care needs, environmental autonomy, the ability of the facility to meet scheduled and unscheduled needs, and affordability. It briefly summarizes the effects among all ALFs but concentrates on differences among the ALFs that offer high services or high privacy.

to meet resident needs and desires. The comparisons involved the effect of the mix of privacy and services in facilities. In this section, we briefly review the findings about differences among facility types based on the telephone interviews with administrators in a national sample of all ALFs. However, the most detailed information was collected during the site visits that excluded the low service/low privacy facilities. Thus, the analysis concentrates on the observed differences among the high service or high privacy ALFs included in the site visits.

#### **B.** Results

#### 1. Differences Based on Data From All ALFs

Previous reports, such as the initial telephone interviews with administrators demonstrated that there were differences between ALFs in terms of such characteristics as their affiliation, environment, staffing, and policies on admission and retention. For example, ALFs differed in both the proportion of private units and the proportion of apartments. The ALFs offering high privacy, both those that offered high services and those that provided low services, had higher proportions of resident units that were apartments than did the low privacy/low service ALFs.

There was also significant variation among different types of ALFs on staffing. By definition, ALFs providing high services had a full-time RN on staff. What is

striking is the level of difference between these ALFS and those offering low services. Among both types of ALFs offering low service (i.e., low service/high privacy ALFs and low service/low privacy ALFs), only about one-third had a full or part-time RN on staff. By definition, all (100 percent) of the high service ALFs had a full-time RN on staff. Similarly, three-quarters of the high service ALFs also had an LPN on staff, while among the low service ALFs, half or fewer had an LPN on staff.

Administrators' reports about their admission and retention policies also revealed significant diversity among different types of ALFs. Facilities offering a combination of high services with low privacy had the most expansive admission and retention policies, while the low service/high privacy ALFs had the most restrictive admission and retention policies. For example, both types of low service ALFs were less likely to admit or retain residents who needed any nursing care or monitoring, even temporarily. However, the high privacy/low service ALFs had the most restrictive retention policies. They were less likely to admit or retain residents with behavioral symptoms, urinary incontinence, or moderate to severe cognitive impairment, or who needed help with transfers.

The interviews with administrators also revealed that the low service/low privacy facilities, which comprised a significant proportion of all ALFs nationwide (i.e., 26.9 percent), were unlike the other ALFs on key dimensions. They were significantly less likely to offer private accommodations or apartments (with only 17 percent apartments and 83 percent rooms). They were significantly less likely to have any type of nurse staffing and also less likely to admit or retain residents who needed nursing care. Finally, their basic monthly price in multi-rate facilities was significantly lower than the average price across the industry as a whole.

#### 2. Differences Among ALFs That Provided High Services or High Privacy

Resident Case Mix and Hospital Use. The analyses conducted of data from the site visits to those facilities that offered high privacy or high services (or both) also revealed some differences in the distribution of resident characteristics and care needs across the three types of ALFs. ALFs classified as low privacy/high service served a resident population with significantly higher levels of cognitive impairment than one would expect, given the distribution in the ALF resident population as a whole. More that one-third (36 percent) of the residents in the high service/low privacy facilities had moderate or severe cognitive impairment, in comparison to only about one-quarter in the high privacy/high service and high privacy/low service ALFs. There were no statistically significant differences across the three facility types in the proportion of residents needing ADL assistance. The low privacy/high service facilities did serve a population with a somewhat higher proportion of individuals who needed help with two or more ADLs; however the difference was not statistically significant. Similarly, residents in ALFs offering the combination of high privacy and low service did have somewhat higher hospitalization rates than the

whole population (i.e., 37 percent vs. 32 percent), although the difference was not statistically significant.<sup>15</sup>

**Facility Effects on Resident Discharges and Exits from ALFs.** The data on resident discharges from assisted living also revealed significant differences among facilities. Residents in the low service ALFs, which did not have a full-time RN and did not offer nursing care with their own staff, were twice as likely to enter a nursing home between baseline and follow-up. <sup>16</sup>

In addition, the analysis demonstrated that residence in a for-profit ALF was highly associated with movement into another residential care facility. Since the most common reason for leaving a facility was the need for more care, this finding suggests that the for-profit sector of the industry may be less committed to, or capable of, meeting the increasing needs of residents.

Facility Characteristics and the Philosophy of Assisted Living. We also examined a series of indicators associated with the philosophy of assisted living. These included aspects of privacy and environmental autonomy; service-related features, such as the willingness of the facility to meet scheduled and unscheduled needs and resident reports of unmet needs for assistance; the ability of residents to age in place, based on retention policies; and affordability.

High Privacy/Low Service vs. High Privacy/High Service. There were few statistically significant differences between the two groups of facilities that offered high privacy but provided differing levels of service (i.e., high privacy/high service and high privacy/low service). The only significant difference between such facilities came in a service-related indicator -- their willingness to meet residents' unscheduled care needs. Scheduled care needs are those that can be performed at set times, such as receiving medications and bathing. Unscheduled needs are those that arise more randomly throughout the day, such as the need for assistance using the toilet. Analysis demonstrated that the high privacy/high service ALFs were significantly more willing than high privacy/low service ALFs to meet individual residents' needs for assistance in toileting, locomotion, and transfer.

The analysis based on information provided by administrators in the telephone survey also suggested that these high privacy/low service facilities had much more restrictive admission and discharge policies. In general, they were less willing to admit or retain residents with moderate to severe cognitive impairment, residents who needed any nursing care or monitoring (even temporary), residents with

<sup>16</sup> The effect of this service or staffing variable did not vary depending on the specific characteristics of the resident. For example, no significant interaction was observed between this service indicator and a resident's level of cognitive impairment.

31

<sup>&</sup>lt;sup>15</sup> In these earlier analyses, for all comparisons involving the various facility types, the statistical significance of the prevalence in each type of facility was compared with that in the population as a whole, using a series of logistic regressions in which the independent variables were the facility types. Later analyses specifically compared the three facility types with each other.

behavioral symptoms or urinary incontinence, or those who needed help with transfers.

High Service/Low Privacy vs. High Service/High Privacy. The two groups of ALFs that offered high service but differed on privacy exhibited statistically significant differences for two of the six indicators. These differences were, as one would expect, in the areas of privacy and environmental autonomy. The high privacy/high service ALFs offered more private resident accommodations and more of the environmental features associated with autonomy (e.g., ability to control the temperature in the room or apartment, access to personal applicances for cooking, a refrigerator in the resident's unit, and the ability to lock the door of the room or apartment.

TABLE ES.3: Summary of Differences Based on Facility Types					
Performance Indicator	Comp	Comparisons Among Facility Types			
	Low Privacy/High	Low Privacy/High	High Privacy/Low		
	Service vs. High	Service vs. High	Service vs. High		
	Privacy/Low Service	Privacy/High Service	Privacy/High Service		
Privacy	Significant Difference	Significant Difference			
Environmental Autonomy		Significant Difference			
Unmet Personal Care	Significant Difference				
Needs					
Affordability of Low-					
Income Elderly					
Retention Policies	Significant Difference				
Meet Scheduled and			Significant Difference		
Unscheduled Needs					
Significant Difference = statistically significant at p≥.01					

Low Privacy/High Service vs. High Privacy/Low Service. Comparisons between ALFs that differed in both privacy and services also exhibited significant differences in privacy, unmet need for assistance, and policies on retention. As one might expect, residents in ALFs classified as high privacy had significantly greater environmental autonomy. Higher service ALFs had more liberal retention policies and were less likely to have residents with unmet care needs, compared to ALFs that offered high privacy but lower services.

#### C. Conclusions

These results indicate that significant differences in policies and performance exist between groups of facilities categorized on the basis of different combinations of service and privacy levels. They respond differently to residents' needs and preferences and embody, to varying degrees, key elements of the philosophy of assisted living. Some features seem to have a fairly direct effect. For example, ALFs with higher levels of privacy tend to offer residents both greater privacy and greater levels of autonomy. However, the effect of facility characteristics is more complex when multiple characteristics (i.e., service and privacy) are considered.

Moreover, some features will increase one desirable performance indicator (e.g., environmental autonomy) and decrease another (e.g., affordability). Perhaps the most significant finding, however, is that no one model or type of ALF appeared to maximize ALF performance across all or even most of the indicators. Thus, at present, the results provide only limited guidance for policy.

It is important to note the limitations of this analysis. First, this array of performance indicators is limited in scope. Moreover, the basic classification system for ALFs is restricted in scope, and there may be a variety of other facility classification schemes that could work equally well with these and other indicators. The task for future analyses is to develop a wider range of indicators of residents' needs and preferences and more sensitive facility classification schemes that might provide more comprehensive and consistent differentiation among these indicators.

These findings -- and their necessarily limited nature -- present policy-makers and consumers with significant challenges. For consumers, the multiplicity of models of assisted living and the differential effects of key features on facility performance mean that consumers must seek and consider substantial, diverse information when selecting from among a group of facilities. For policy-makers it seems clear that they must not consider the effect of individual features but instead take into account their combined effects when setting standards for licensure or certification (e.g., for participation in Medicaid waiver programs).

### REFERENCES

- DRF. (1997). <u>The Directory of Retirement Facilities -- 1997.</u> Baltimore, MD: HCIA, Inc.
- General Accounting Office, U.S. Congress. (1997). <u>Consumer protection and quality of care issues in assisted living.</u> Washington, DC: U.S. Government Printing Office.
- General Accounting Office, U.S. Congress. (1999). <u>Assisted living: Quality-of-care and consumer protection issues in four states.</u> Report to Congressional Requesters.
- Hawes, C., Mor, V., Wildfire, J., Lux, L., Green, R., Iannacchione, V., & Phillips, C. (1995a). Executive summary: Analysis of the effects of regulation on the quality of care in board and care homes. Research Triangle Park, NC: Research Triangle Institute.
- Hawes, C., Wildfire, J., Mor, V., Wilcox, V., Spore, D., Iannacchione, V., Lux, L., Green, R., Greene, A., & Phillips, C. (1995b). <u>A description of board and care facilities, operators and residents: Analysis of the effect of regulation on the quality of care in board and care.</u> Research Triangle Park, NC: Research Triangle Institute.
- Hodlewsky, R. T. (1998). <u>Facts and trends: 1998 -- The assisted living sourcebook.</u> Washington, DC: National Center for Assisted Living, American Health Care Association.
- Kane, R. A., & Wilson, K. B. (1993). <u>Assisted living in the United States: A new paradigm for residential care for frail older persons?</u> Washington, DC: American Association of Retired Persons.
- Mollica, R. (1998). <u>State assisted living policy: 1998.</u> Portland, ME: National Academy for State Health Policy.
- Mollica, R., & Snow, K. (1996). <u>State assisted living policy: 1996.</u> Portland, ME: National Academy for State Health Policy.

### **APPENDICES: SURVEY INSTRUMENTS**

- A. Facility Screening Questionnaire
- **B.** Administrator In-Person Interview
- C. Administrator Self-Administered Supplemental Questions on Staffing, Residents, and Services
- **D.** Administrator Telephone Interview
- E. Walk-Through Observation
- F. Staff Member Interview
- **G.** Resident Interview
- H. Family Member Telephone Interview
- I. Resident Proxy Respondent Interview
- J. Discharged Resident Telephone Interview
- **K.** Discharged Resident Proxy Respondent Telephone Interview

# **FACILITY SCREENING QUESTIONNAIRE**

Research Triangle Institute

November 24, 1998

This instrument was developed for the National Study of Assisted Living for the Frail Elderly. The project was conducted by the Research Triangle Institute under contracts #HHS-100-94-0024 and #HHS-100-98-0013 for the Department of Health and Human Services' Office of Disability, Aging and Long-Term Care Policy. Additional funding was provided by American Association of Retired Persons, the Administration on Aging, the National Institute on Aging, and the Alzheimer's Association. For additional information about this project, visit the DALTCP home page at http://aspe.hhs.gov/\_/office\_specific/daltcp.cfm or contact the office at HHS/ASPE/DALTCP, Room 424E, H.H. Humphrey Building, 200 Independence Avenue, S.W., Washington, D.C. 20201. The e-mail address is: webmaster.DALTCP@hhs.gov. The Project Officer was Gavin Kennedy.

## FACILITY SCREENING QUESTIONNAIRE

\*\*NOTE\*\*The letter "B" brackets [B] in many of the variable names is a token that represents one of 7 possible letters that could be found in this position. The letters represent the section of the facility being asked about, and follows the lettering system defined in Question 1 (e.g., B=Assisted Living, C=Congregate Care, etc.) Not all letters in the list are represented since some units were ineligible for continued questions.

l 🏿 Is this a	facility	that provi	des mult	tiple levels	of care,	such as	nursing	home,
assisted	living,	residential	care, or	independe	nt living	at the s	same loca	ation?

- 1 YES (GO TO MULTI1@01)
- 2 NO

ES=1 N	O=2 YES/NO	
a)	licensed nursing home	
b)	assisted living	
c)	congregate apartments/congregate care	
d)	independent living/independent apartments	
e)	board and care/personal care/residential care	
Ð	continuing care retirement community or life care community	
g)	designated Alzheimer's Special Care Unit in a residential care	
or a	ssisted living section of the facility	
h)	designated Alzheimer's Special Care Unit in a licensed	
nurs	sing home	
i)	rehabilitation hospital/subacute care unit	
j)	hospital	
k)	Other (SPECIFY)	

FOR EACH OF THE ABOVE TYPES OF CARE THE FACILITY SAYS THEY OFFER (THAT WE ARE INTERESTED IN) WE WILL ASK THE FOLLOWING:

3. How do you refer to this <u>assisted living</u> section? (Or <u>congregate care</u>, or <u>independent</u>

living)

- 1.Excluding any nursing home beds, do you have 11 or more beds in (the) NAME OF TYPE OF CARE SPECIFIED ABOVE (section)?
  - 1 YES
  - 2 NO (SKIP to end of interview)
- 3. Excluding any nursing home residents, are at least half of the residents 65 years of age or older?
  - 1 YES
  - 2 NO (SKIP To END OF INTERVIEW).

- 4. Do you refer to (the) (SECTION NAME FILL) (section) as an assisted living facility or do you advertise that you provide assisted living services in that section? This includes such things as having the phrase assisted living in the name of the facility or in any advertisements about what the (section/facility) provides.
  - 1 YES
  - 2 NO

I am now going to ask about specific services the (SECTION NAME FILL) (section) may offer. Please tell me whether you regularly provide or arrange for their provision with an outside agency. By "arranging," we mean that you have a formal contract with the agency or that the facility takes responsibility for helping the resident arrange to receive the service. That would include identifying resident needs, contacting an agency or provider, and monitoring the performance of the service. "Regularly" means not on an ad hoc basis or for only one special resident.

5a	a. Do you <i>regularly</i> provide or arrange	[Yes =	1 N	To = 2]	
	IF THE RESPONDENT SAYS "YES"	FOR A SERV	ICE, A	ASK:	
5b	b. Do you provide this service with staff w with an outside agency?	rho work for th	e facil	lity or do you arrange the servi	ce
	Services	YES(1)/NO(2)	PROV	VIDE(1)/ARRANGE(2)/BOTH (3)	
а	housekeeping				
	at least .two meals per day				
	three meals a day				
	24-hour direct care staff who can respond to				
	resident's needs for assistance or monitoring				
ę.	medication reminders to residents				
£.	central storage or assistance with self-				
	administration of medications.				
Q.	assistance with bathing				
	assistance with dressing				
	any care or monitoring by a licensed nurse				
	(i.e., am RN or LPN/LVN)				
	any therapy services (e.g., speech, physical,				
	occupational therapy)				
	оссиранова интару).				
6.	How long has (the) (FACILITY NAM	E FILL) (section	n)bee	en in operation?	
	IF LESS THAN 1 YEAR, CODE 00 F				NTHS IF
	RANGE GIVEN, ACCEPT THE LOW				
	RANGE GIVEN, ACCEPT THE LOW	EST ESTIMA	LD.		
	YEA	DC		MONTHS	
	ILA	uco		MONTHS	
	IF IN BUSINESS FOR LESS THAN 3	MONTHS, ST	OP A	AND GO TO "GOODBYE."	
	6a. Can you answer some n (the) (SECTION NAME	_		ns about services and accommo should I contact someone else?	
	l I can answer				
		)			
	2 Contact someone	e eise			

INTRODUCTORY STATEMENT TO BE READ BEFORE Q9. FOR ONLY THOSE WHO ANSWER Q.7B.

In your responses to the next questions, consider only those beds or units identified as part of (SECTION NAME FILL).

9	a.	How many beds are currently in operation or available for residents in the (SECTION NAME FILL) (section)? NOTE: SHOULD BE AT LEAST 11.
91	ь.	How many residents are currently living in (the) (SECTION NAME FILL) section?
		·
1	11.	Do any of the resident bedrooms (including those in apartments) house more than 2 unrelated people?
		1 YES 2 NO
	12a.	Now, I'd like to ask you about the type of accommodations you provide in (the) (SECTION NAME FILL) (section). By "apartment," we mean a bathroom, bedroom, living room, and kitchen or kitchen area. A studio apartment is also included. Are any apartments in (the) (SECTION NAME FILL) (section)?
		1 YES 2 NO (SKIP to Q. 13a)
	12b.	What is the total number of apartments in your facility?
	D.	
12c.	Please	tell me the number of your accommodations that are described by the following:

Apartment Type	Number
One bedroom apartment, single occupancy	
One bedroom apartment, shared occupancy	
Studio apartment (one room w/living and sleeping area), single occupancy	

Studio apartment, shared occupancy	$\dashv$
Two bedroom apartment, single occupancy	-
Two bedroom apartment, shared occupancy	-
Other type of apartment (DESCRIBE)	

- Do all apartments have a full bath, by which we mean sink, toilet, and either a tub or shower? (SOME PEOPLE CALL SINK, TOILET AND A SHOWER A 3/4 BATH, THAT COUNTS AS A FULL BATH HERE.)
  - 1 YES
  - 2 NO
- 13a. Are any of the living units in (the) 9SECTION NAME FILL) (section) only bedrooms (rather than apartments)?
  - ) YES
  - 2 NO (SKIP to Q. 14)
- 13b. What is the total number of bedrooms (not counting those in apartments)?

13c. Please tell me the number of your accommodations that are described by the following: (Semi-private means shared by only two people.)

	Accommodation Type	Number
tub)	Single occupancy bedroom and private full bathroom (shower or bath	
	Single occupancy bedroom and private ½ bath (toilet and sink only)	
bath tub)	Single occupancy bedroom and semi-private full bathroom (shower or	
only)	Single occupancy bedroom and semi-private ½ bath (toilet and sink	
roommates	Semi-private bedroom (2 people) and full bathroom shared only by	
roommates	Semi-private bedroom (2 people) and ½ bathroom shared only by	
	Semi-private bedroom and full bathroom shared by two rooms	
	Semi-private bedroom and ½ bath shared by two rooms	
2 rooms)	Semi-private bedroom and communal bathroom (shared by more than	
	Bedroom shared by three or more unrelated people	
	Other bedroom type (DESCRIBE)	

- 14. We are also interested in learning if you have any "heavy care" residents, that is those who require significant help with certain activities of daily living or ADLs. This week, approximately what percentage of your residents receive hands-on help from staff with ANY of the following ADLs:
  - getting around inside the facility (either walking or using a wheelchair with assistance);
  - using the toilet;
  - transferring, that is moving from a bed to a chair or to standing; or
  - eating

Parcentoge	of residents:	
rercentage	of residents.	

cognitive impairment. This means that residents have short-term memory problems or poor ability to make decisions about their daily lives. This week, approximately what percentage of your residents are cognitively impaired? Percentage of residents: Do you have a Registered Nurse (RN) on staff who works at least 40 hours per week? 16a. This includes contract staff. YES (SKIP to Q. 17) 2 NO 16b. Do you have an RN on staff who works less than 40 hours per week? 1 YES NO 2 17. Do you have a Licensed Practical or Vocational Nurse on staff who works 40 or fewer hours per week? This includes contract staff.

We would also like to know if you are serving persons with moderate to severe

YES

NO

1 2

15.

Some facilities have policies about the level of disability they can serve. The next questions are about whether you would admit residents with certain problems and whether you would retain residents who develop these conditions.

develop these conditions.	
FOR EACH CONDITION, READ BOTH QUESTIONS	

18a. Will you admit a resident that: 18b Will you retain a resident that: 1-YES 2-NO 3-DEPENDS CONDITION 18a ADMIT 18b.RETAIN YES/NO/DEPENDS YES/NO/DEPENDS a. Has a behavior problem (e.g., wandering) socially inappropriate behavior)..... b. Has urinary incontinence c. Needs nursing care or monitoring by an RN or LPN d. Uses a wheelchair to get around. e. Receives help getting around the facility (walking or using a wheelchair)..... f. Receives help transferring from bed to chair or wheelchair g. Has moderate to severe cognitive impairment...... 19. Will you retain a resident who requires temporary nursing care, for example for a condition like flu that is expected to last less than 14 days? 1-YES 2-NO 3-DEPENDS Will you retain a resident who needs longer term nursing care (e.g., for more than 14 20 day)?

3-DEPENDS

2-NO

1-YES

21.	In the last 6 months have any residents been discharged because they needed nursing services?
1 <b>2</b>	YES NO
22a.	Do you have multiple rates?
1 2	YES (SKIP TO Q.23a) NO
22b.	What is your monthly rate?
\$	(SKIP TO End of interview)
. 23a.	What is the lowest monthly rate that you charge for "assisted living"?
\$	
. 23b.	What is the highest monthly rate that you charge for "assisted living"?
\$	
23c.	What is the most common monthly rate that you charge for "assisted living"?
\$	

### IF THERE ARE NO OTHER SECTIONS TO ASK ABOUT:

Those are all the questions that I have for you. Thank you very much for your assistance.

IF THERE ARE OTHER SECTIONS TO ASK ABOUT, GO BACK TO 6a