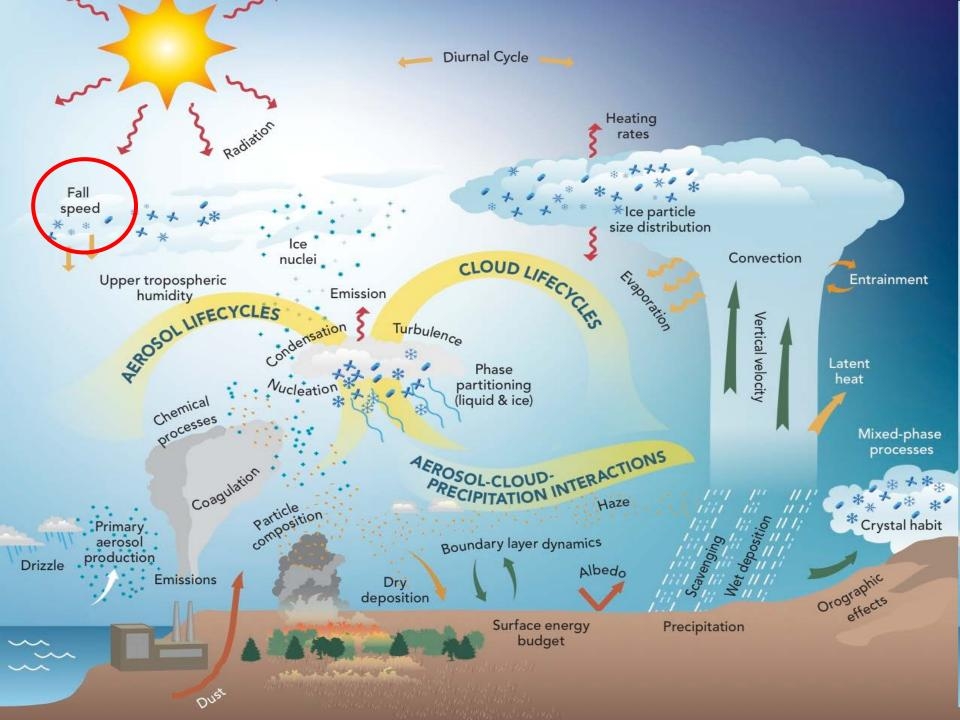
Representing the Ice Fall Speed in Climate Models: Results from TC4, SPARTICUS and ISDAC

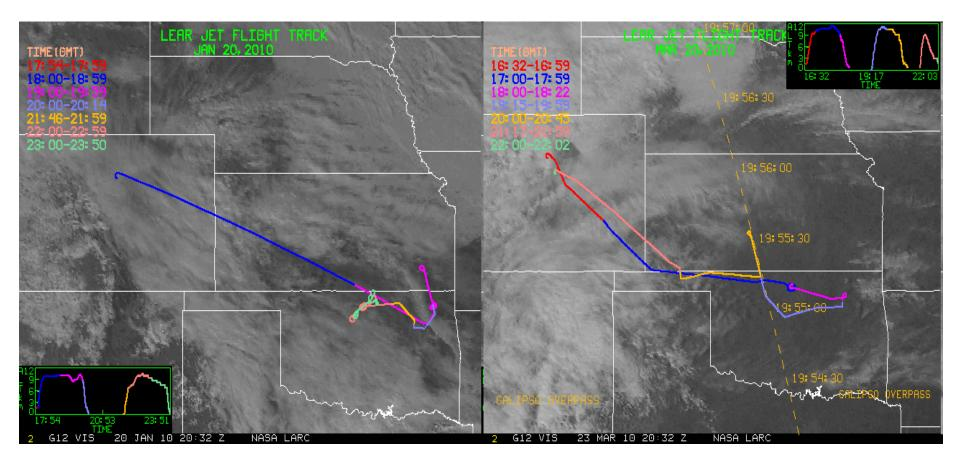
David Mitchell¹ and Subhashree Mishra^{1,2} 1.Desert Research Institute, Reno, NV 2.University of Nevada, Reno, NV

Motivation

 Global Climate Models (GCMs) are highly sensitive to the representation of clouds and their feedbacks. According to a study by Sanderson et al. (2008), the ice fall velocity (V_i) is the second most important factor affecting the climate sensitivity in GCMs.



Satellite Images Help Determine Cloud Type (Anvil/Synoptic Cirrus)



Source: P. Minnis (NASA Langley) http://www-angler.larc.nasa.gov/cgi-bin/site/showdoc?mnemonic=ARM-SPARTICUS

General Approach

- The size resolved 2D-S measurements of number, projected area and mass concentration appear reasonable.
 - Ice artifacts from shattering greatly reduced
 - Good agreement between 2D-S and CVI IWC during TC4
- This study uses 2D-S data from SPARTICUS, a recent field campaign sampling mid-latitude cirrus. The treatment of D_e (effective diameter) is general for liquid, mixed phase and ice clouds and is expressed as:

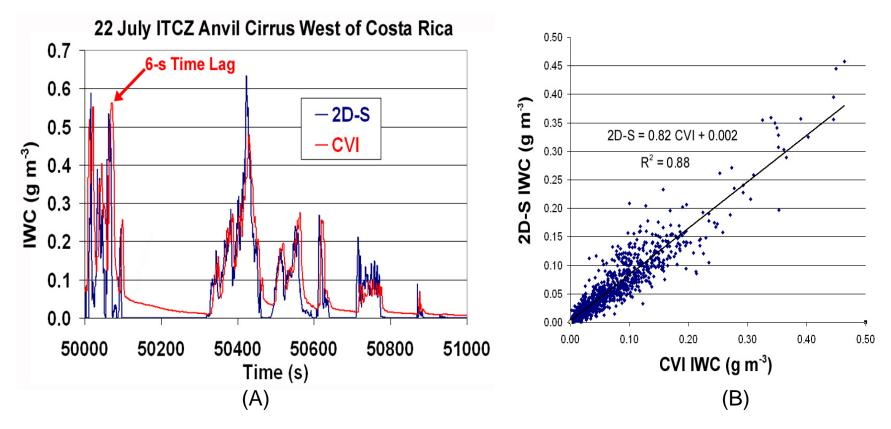
 $D_e = 3/2(IWC/\rho_iA_t)$

- V_i (ice particle fall speed) is calculated by using two different methods, namely the Mitchell-Heymsfield (2005) method (MH) and the Heymsfield-Westbrook (2010) method (HW).
- Applying the above methods to the 2DS measurements, D_e and V_m (the PSD mass weighted fall-speed) were expressed as:

 $V_{m} = \Sigma V_{i}(D) m(D) N(D) \Delta D / \Sigma m(D) N(D) \Delta D$

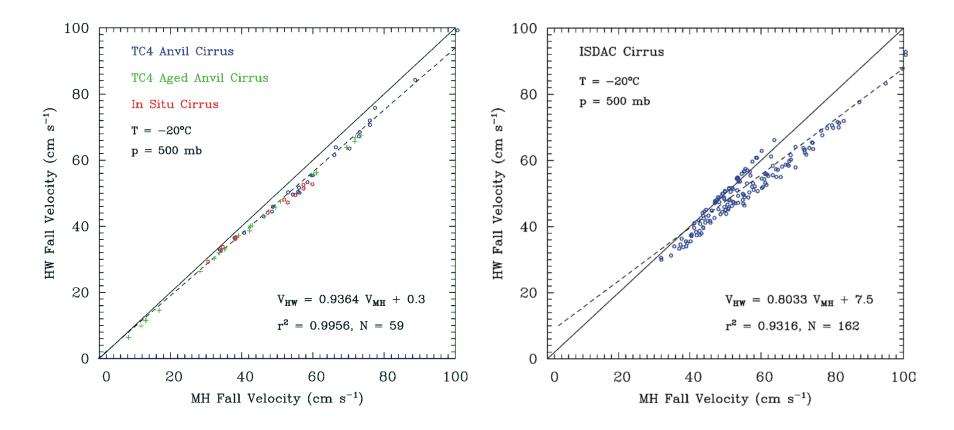
 $D_e = (3/2) \Sigma m(D) N(D) \Delta D / (\rho_i \Sigma A(D) N(D) \Delta D)$

COMPARISON OF 2D-S AND CVI IWCs DURING TC4

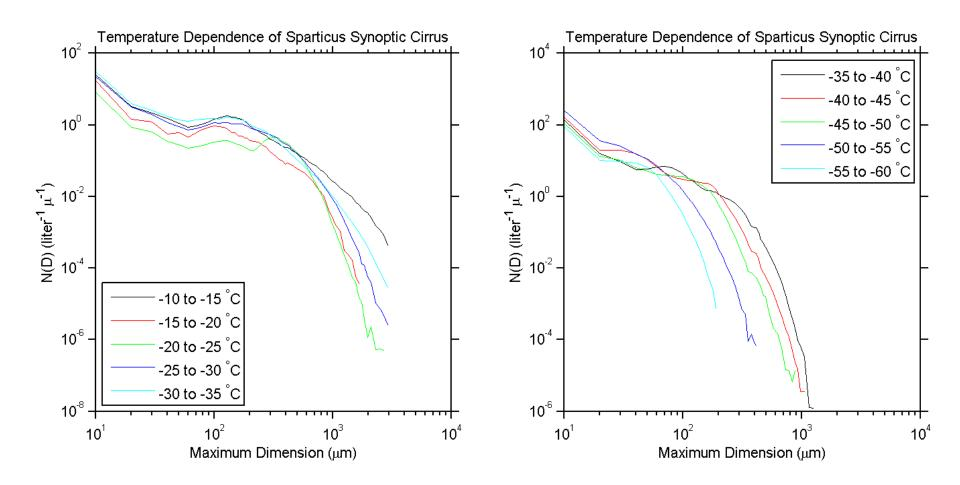


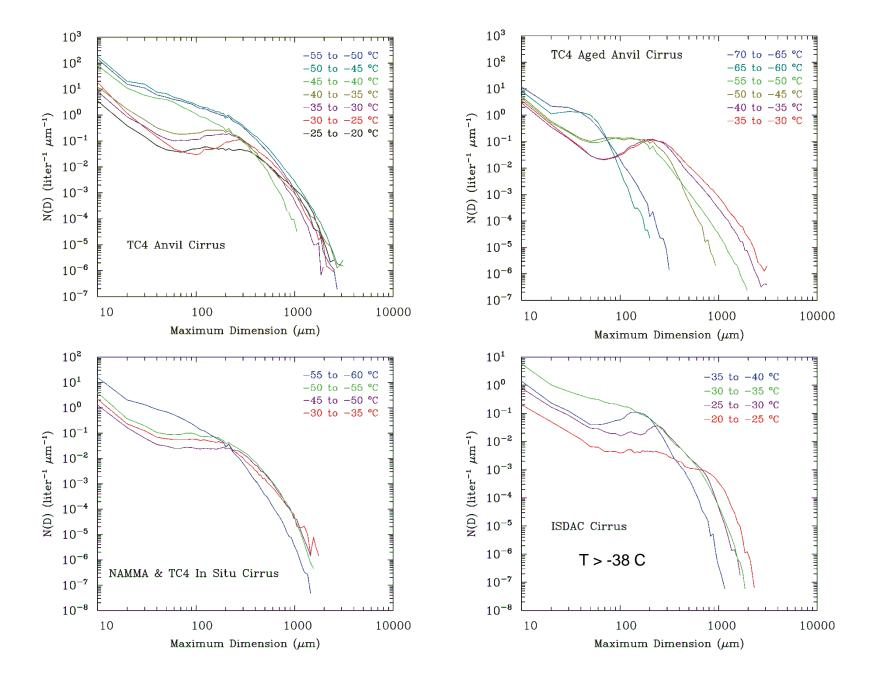
A: Time series of the 2D-S and CVI IWC for a TC4 case study. CVI response time lagged 6 seconds behind 2D-S measurements, producing a slight offset. B: 2D-S IWCs compared with CVI IWCs for 12,000 1-Hz measurements (averaged over 10-s) in TC4 anvils cirrus.

Comparison Between MH(2005) and HW(2010) schemes

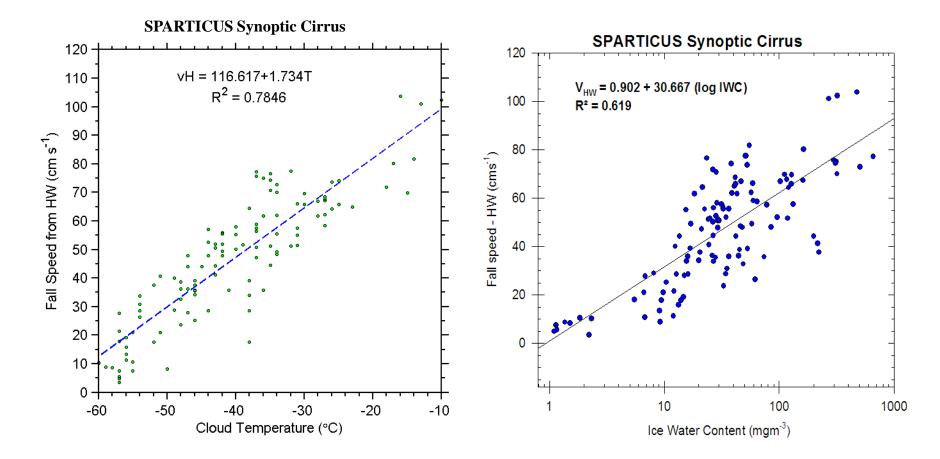


SPARTICUS Synoptic Cirrus PSDs from 2DS

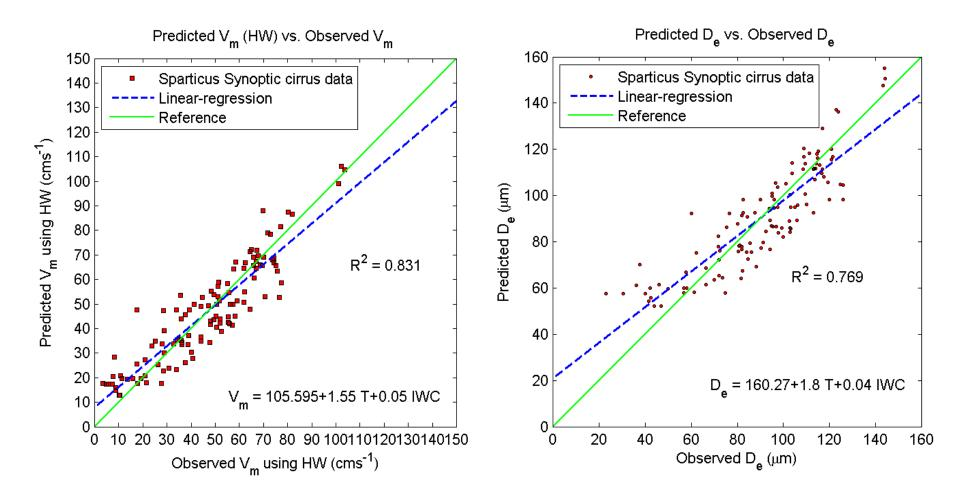




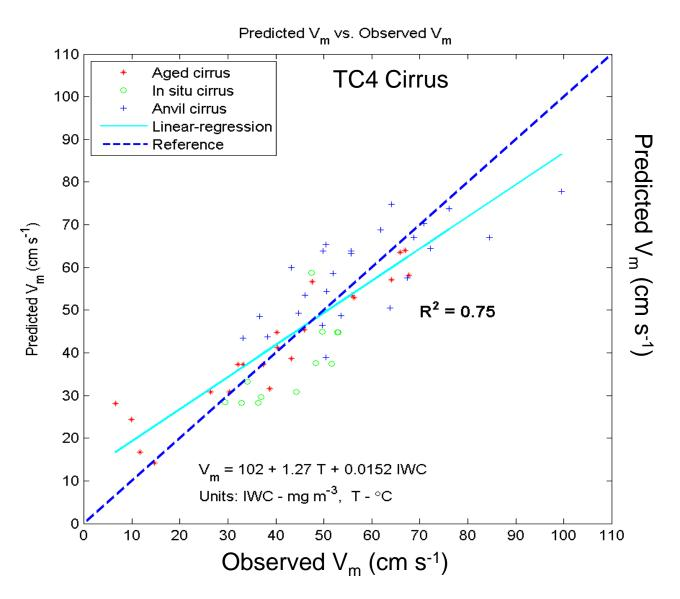
SPARTICUS SYNOPTIC CIRRUS: V_m vs. T and V_m vs. IWC



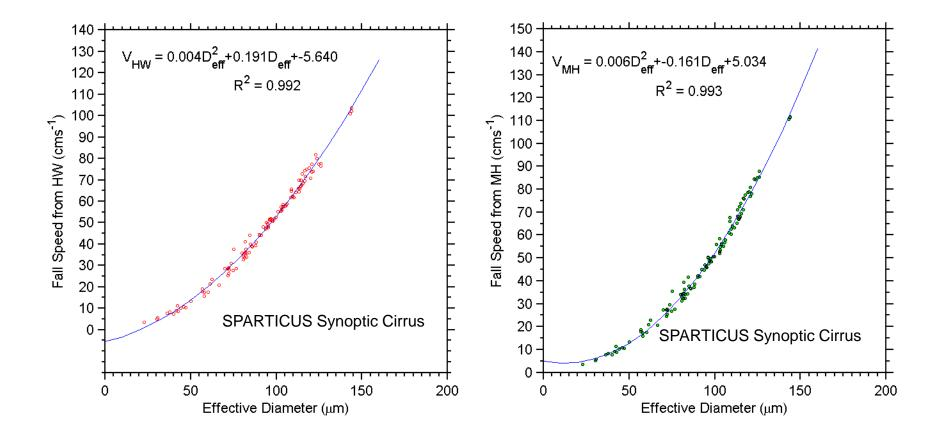
SPARTICUS V_m and D_e Related To IWC & T



TC4 V_m Related To IWC & T



SPARTICUS Fall Speed Related To D_e Using: Mitchell Heymsfield (2005) & Heymsfield Westbrook (2010)



TC4 and ISDAC Fall-speed Related to D_e

