


MILITARY # * %&!'! * ŽPROGRAMS (M-1)



Department of Defense FY 2012 President's Budget Exhibit M-1 FY 2012 President's Budget Total Obligational Authority (Dollars in Thousands)

Military Personnel, Navy	FY 2010 (Base & OCO)	FY 2011 Base Request with CR Adj*	FY 2011 OCO Request with CR Adj*	FY 2011 Total Request with CR Adj*	FY 2011 Annualized CR Base**	FY 2011 Annualized CR OCO**	FY 2011 Annualized CR Total**	
Budget Activity 01: Pay And Allowances Of Officers								
1453N 5 Basic Pay	3,810,770	3,680,703	213,340	3,894,043	3,590,032	258,023	3,848,055	IJ
1453N 10 Retired Pay Accrual	1,211,185	1,202,462	59,067	1,261,529	1,172,855	71,438	1,244,293	
1453N 25 Basic Allowance For Housing	1,289,045	1,263,675	67,023	1,330,698	1,232,331	81,061	1,313,392	
1453N 30 Basic Allowance For Subsistence	145,013	143,344	7,315	150,659	139,798	8,847	148,645	
1453N 35 Incentive Pays	154,243	155,148	1,543	156,691	151,191	1,866	153,057	
1453N 40 Special Pays	405,260	355,821	16,667	372,488	346,745	20,158	366,903	U
1453N 45 Allowances	133,400	104,291	16,754	121,045	101,631	20,263	121,894	
1453N 50 Separation Pay	26,187	25,353	14	25,367	24,706	17	24,723	U
1453N 55 Social Security Tax	287,564	278,666	16,320	294,986	271,804	19,738	291,542	U
Total Budget Activity 01	7,462,667	7,209,463	398,043	7,607,506	7,031,093	481,411	7,512,504	
Budget Activity 02: Pay And Allowances Of Enlisted								
1453N 60 Basic Pay	8,503,125	8,257,803	262,656	8,520,459	8,048,416	317,668	8,366,084	U
1453N 65 Retired Pay Accrual	2,715,155	2,700,204	74,338	2,774,542	2,631,742	89,908	2,721,650	U
1453N 80 Basic Allowance For Housing	3,847,291	3,682,915	121,913	3,804,828	3,589,386	147,447	3,736,833	
1453N 85 Incentive Pays	92,718	100,499	325	100,824	97,936	393	98,329	
1453N 90 Special Pays	887,266	839,787	80,007	919,794	818,368	96,764	915,132	
1453N 95 Allowances	616,879	498,621	27,692	526,313	485,903	33,492	519,395	U
1453N 100 Separation Pay	173,910	127,343	3,535	130,878	124,095	4,275	128,370	U
1453N 105 Social Security Tax	643,378	631,722	20,093	651,815	615,704	24,301	640,005	U
Total Budget Activity 02	17,479,722	16,838,894	590,559	17,429,453	16,411,550	714,248	17,125,798	
Budget Activity 03: Pay And Allowances Of Cadets/Midship	pmen							
1453N 110 Midshipmen	73,431	74,950		74,950	73,038		73,038	U
Total Budget Activity 03	73,431	74,950		74,950	73,038		73,038	
Budget Activity 04: Subsistence Of Enlisted Personnel								
1453N 115 Basic Allowance For Subsistence	716,049	685,085	28,639	713,724	667,703	34,637	702,340	U
1453N 120 Subsistence-In-Kind	402,667	419,333	14,546	433,879	409,451	17,593	427,044	U
1453N 121 Family Subsistence Supplemental Allowance	10	12		12	12		12	U
Total Budget Activity 04	1,118,726	1,104,430	43,185	1,147,615	1,077,166	52,230	1,129,396	

M-1P: FY 2012 President's Budget (With FY 2011 CR Adjustments), as of January 31, 2011 at 13:50:14

^{*} Reflects the FY 2011 President's Budget with an undistributed adjustment to match the Annualized Continuing Resolution funding level by appropriation.

^{**} Adjusts each budget line included in the FY 2011 President's Budget request proportionally to match the Annualized Continuing Resolution funding level for each appropriation.

Department of Defense FY 2012 President's Budget Exhibit M-1 FY 2012 President's Budget Total Obligational Authority

(Dollars in Thousands)

Military Personnel, Navy	FY 2012 Base	FY 2012 OCO	FY 2012 Total	s e c
Budget Activity 01: Pay And Allowances Of Officers 1453N 5 Basic Pay	2 015 072	122 060	2 040 041	
	3,815,973	133,868		
1453N 10 Retired Pay Accrual 1453N 25 Basic Allowance For Housing	1,307,307	32,533 41,612	1,339,840	
1453N 25 Basic Allowance For Housing 1453N 30 Basic Allowance For Subsistence	1,346,794 146,021	41,612	1,388,406 150,355	
1453N 35 Incentive Pays	153,376	2,993	,	
1453N 40 Special Pays	411,258			
1453N 40 Special Pays 1453N 45 Allowances	106,422	13,898	120,320	
1453N 50 Separation Pay	34,098	13,090	34,098	
1453N 50 Separation Pay 1453N 55 Social Security Tax	290,117	10,242	•	
1433N 33 SOCIAL Security lax	290,117	10,242	300,339	U
Total Budget Activity 01	7,611,366	266,984	7,878,350	
Budget Activity 02: Pay And Allowances Of Enlisted				
1453N 60 Basic Pay	8,392,897	171,419	8,564,316	U
1453N 65 Retired Pay Accrual	2,878,334	41,655	2,919,989	U
1453N 80 Basic Allowance For Housing	3,902,086	83,688	3,985,774	
1453N 85 Incentive Pays	104,846	940	105,786	U
1453N 90 Special Pays	749,564	102,127	851,691	U
1453N 95 Allowances	515,986	29,854	545,840	U
1453N 100 Separation Pay	243,913	61	243,974	U
1453N 105 Social Security Tax	642,053	13,113	655,166	U
Total Budget Activity 02	17,429,679	442,857	17,872,536	
Budget Activity 03: Pay And Allowances Of Cadets/Midship	omen			
1453N 110 Midshipmen	76,385		76,385	U
Total Budget Activity 03	76,385		76,385	
Budget Activity 04: Subsistence Of Enlisted Personnel				
1453N 115 Basic Allowance For Subsistence	705,147	19,651	724,798	U
1453N 120 Subsistence-In-Kind	386,265	15,845	402,110	U
1453N 121 Family Subsistence Supplemental Allowance	12		12	U
Total Budget Activity 04	1,091,424	35,496	1,126,920	

M-1P: FY 2012 President's Budget (With FY 2011 CR Adjustments), as of January 31, 2011 at 13:50:14

Page 1A

Department of Defense FY 2012 President's Budget Exhibit M-1 FY 2012 President's Budget Total Obligational Authority (Dollars in Thousands)

gational Authority 31 Jan 2011

		FY 2011	FY 2011	FY 2011	FY 2011	FY 2011	FY 2011	S
	FY 2010	Base Request	OCO Request	Total Request	Annualized	Annualized	Annualized	е
Military Personnel, Navy	(Base & OCO)	with CR Adj*	with CR Adj*	with CR Adj*	CR Base**	CR OCO**	CR Total**	C
								-
Budget Activity 05: Permanent Change Of Station Travel								
1453N 125 Accession Travel	93,602	76,220	5,214	81,434	74,276	6,306	80,582	TT
1453N 130 Training Travel	97,408	71,814	3,211	71,814	69,982	0,300	69,982	
1453N 135 Operational Travel	256,555	219,685	23,903	243,588	214,182	28,909	243,091	
1453N 140 Rotational Travel	374,551	354,275	30,110	384,385	345,239	36,416	381,655	
1453N 145 Kotational Travel	136,405	103,806	3,132	106,938	101,158	3,788	104,946	
1453N 150 Travel Of Organized Units	26,311	39,368	3,132	39,368	38,364	3,700	38,364	
1453N 155 Non-Temporary Storage	1,473	5,760		5,760	5,613		5,613	
1453N 160 Temporary Lodging Expense	10,374	6,386		6,386	6,223		6,223	
1453N 160 Temporary Loaging Expense	8,227	6,406		6,406	6,243		6,243	
1455N 165 Other	0,22/	0,400		0,400	0,243		0,243	U
Total Budget Activity 05	1,004,906	883,720	62,359	946,079	861,280	75,419	936,699	
Budget Activity 06: Other Military Personnel Costs								
1453N 170 Apprehension Of Military Deserters	247	261		261	254		254	U
1453N 175 Interest On Uniformed Services Savings	1,657	1,427		1,427	1,391		1,391	U
1453N 180 Death Gratuities	16,300	17,700	3,800	21,500	17,249	4,596	21,845	
1453N 185 Unemployment Benefits	187,252	88,350	29,662	118,012	86,097	35,875	121,972	
1453N 195 Education Benefits	24,635	21,515		21,515	20,966		20,966	U
1453N 200 Adoption Expenses	280	271		271	264		264	U
1453N 210 Transportation Subsidy	9,896	8,030		8,030	7,825		7,825	U
1453N 215 Partial Dislocation Allowance	75	190		190	185		185	U
1453N 216 SGLI Extra Hazard Payments	60,281		51,111	51,111		61,817	61,817	
1453N 217 Reserve Officers Training Corps (ROTC)	24,936	27,345		27,345	26,648		26,648	
1453N 218 Junior R.O.T.C	11,869	14,093		14,093	13,733		13,733	
1453N 227 Stop-Loss Retroactive Payments	213	,		,	-,			Ū
1453N 228 Preventive Health Allowance Demonstration								Ū
Project								-
mated Podest Poticities Of	225 641	170 100	04 553	262 755	174 610	100 000	076 000	
Total Budget Activity 06	337,641	179,182	84,573	263,755	174,612	102,288	276,900	

M-1P: FY 2012 President's Budget (With FY 2011 CR Adjustments), as of January 31, 2011 at 13:50:14

^{*} Reflects the FY 2011 President's Budget with an undistributed adjustment to match the Annualized Continuing Resolution funding level by appropriation.

^{**} Adjusts each budget line included in the FY 2011 President's Budget request proportionally to match the Annualized Continuing Resolution funding level for each appropriation.

Department of Defense FY 2012 President's Budget Exhibit M-1 FY 2012 President's Budget Total Obligational Authority

(Dollars in Thousands)

Military Personnel, Navy	FY 2012 Base	FY 2012 OCO	FY 2012 Total	S e c
Budget Activity 05: Permanent Change Of Station Travel				
1453N 125 Accession Travel	93,020	5,123	98,143	U
1453N 130 Training Travel	106,365		106,365	U
1453N 135 Operational Travel	286,405	23,490	309,895	U
1453N 140 Rotational Travel	364,345	29,573	393,918	U
1453N 145 Separation Travel	140,238	3,077	143,315	U
1453N 150 Travel Of Organized Units	26,204		26,204	U
1453N 155 Non-Temporary Storage	5,791		5,791	U
1453N 160 Temporary Lodging Expense	6,551		6,551	U
1453N 165 Other	8,852		8,852	U
Total Budget Activity 05	1,037,771	61,263	1,099,034	
Budget Activity 06: Other Military Personnel Costs				
1453N 170 Apprehension Of Military Deserters	256		256	U
1453N 175 Interest On Uniformed Services Savings	1,715		1,715	U
1453N 180 Death Gratuities	15,200	1,300	16,500	U
1453N 185 Unemployment Benefits	122,832	50,111	172,943	U
1453N 195 Education Benefits	20,852		20,852	U
1453N 200 Adoption Expenses	286		286	U
1453N 210 Transportation Subsidy	6,822		6,822	U
1453N 215 Partial Dislocation Allowance	37		37	U
1453N 216 SGLI Extra Hazard Payments		61,023	61,023	U
1453N 217 Reserve Officers Training Corps (ROTC)	24,513		24,513	U
1453N 218 Junior R.O.T.C	14,027		14,027	U
1453N 227 Stop-Loss Retroactive Payments				U
1453N 228 Preventive Health Allowance Demonstration Project	1,125		1,125	U
Total Budget Activity 06	207,665	112,434	320,099	

M-1P: FY 2012 President's Budget (With FY 2011 CR Adjustments), as of January 31, 2011 at 13:50:14

Page 2A

Department of Defense FY 2012 President's Budget Exhibit M-1 FY 2012 President's Budget Total Obligational Authority

(Dollars in Thousands)

Military Personnel, Navy	FY 2010 (Base & OCO)	FY 2011 Base Request with CR Adj*	FY 2011 OCO Request with CR Adj*	FY 2011 Total Request with CR Adj*	FY 2011 Annualized CR Base**	FY 2011 Annualized CR OCO**	FY 2011 Annualized CR Total**	
Budget Activity 20: Undistributed 1453N CR1 Adj to Match Continuing Resolution		-661,900	246,877	-415,023				U
Total Budget Activity 20		-661,900	246,877	-415,023				
Total Military Personnel, Navy	27,477,093	25,628,739	1,425,596	27,054,335	25,628,739	1,425,596	27,054,335	
Less Reimbursables	306,206	339,690		339,690	339,690		339,690	
Total Direct - Military Personnel, Navy	27,170,887	25,289,049	1,425,596	26,714,645	25,289,049	1,425,596	26,714,645	
Medicare-Eligible Retiree Health Fund Contribution (MEI 1000N 300 Navy 1000N CR1 Adj to Match Continuing Resolution	RHFC) Accounts 1,825,661	1,816,535 24,961	24,961 -24,961	1,841,496	1,841,496		1,841,496	U U
Total Active Navy Military Personnel Costs	28,996,548	27,130,545	1,425,596	28,556,141	27,130,545	1,425,596	28,556,141	

M-1P: FY 2012 President's Budget (With FY 2011 CR Adjustments), as of January 31, 2011 at 13:50:14

^{*} Reflects the FY 2011 President's Budget with an undistributed adjustment to match the Annualized Continuing Resolution funding level by appropriation.

^{**} Adjusts each budget line included in the FY 2011 President's Budget request proportionally to match the Annualized Continuing Resolution funding level for each appropriation.

Department of Defense FY 2012 President's Budget Exhibit M-1 FY 2012 President's Budget Total Obligational Authority

(Dollars in Thousands)

Military Personnel, Navy	FY 2012 Base	FY 2012 OCO	FY 2012 Total	S e c
Budget Activity 20: Undistributed 1453N CR1 Adj to Match Continuing Resolution				U
Total Budget Activity 20				
Total Military Personnel, Navy	27,454,290	919,034	28,373,324	
Less Reimbursables	299,906		299,906	
Total Direct - Military Personnel, Navy	27,154,384	919,034	28,073,418	
Medicare-Eligible Retiree Health Fund Contribution 1000N 300 Navy 1000N CR1 Adj to Match Continuing Resolution	(MERHFC) Accounts 1,806,536		1,806,536	U U
Total Active Navy Military Personnel Costs	28,960,920	919,034	29,879,954	

M-1P: FY 2012 President's Budget (With FY 2011 CR Adjustments), as of January 31, 2011 at 13:50:14

Page 3A

Department of Defense FY 2012 President's Budget Exhibit M-1 FY 2012 President's Budget Total Obligational Authority (Dollars in Thousands)

FV 2011

FV 2011

FV 2011

FV 2011

31 Jan 2011

FV 2011

FV 2011

Milita	ry Personnel, Marine Corps	FY 2010 (Base & OCO)	FY 2011 Base Request with CR Adj*	FY 2011 OCO Request with CR Adj*	FY 2011 Total Request with CR Adj*	FY 2011 Annualized CR Base**	FY 2011 Annualized CR OCO**	FY 2011 Annualized CR Total**	
Budget	Activity 01: Pay And Allowances Of Officers								
1105N	5 Basic Pay	1,474,638	1,433,200	40,079	1,473,279	1,384,722	56,671	1,441,393	U
1105N	10 Retired Pay Accrual	461,989	465,072	13,308	478,380	449,334	18,817	468,151	U
1105N	25 Basic Allowance For Housing	466,025	462,438	18,565	481,003	446,746	26,251	472,997	U
1105N	30 Basic Allowance For Subsistence	59,176	59,613	1,760	61,373	57,590	2,489	60,079	U
1105N	35 Incentive Pays	49,191	50,011		50,011	48,312		48,312	U
1105N	40 Special Pays	23,716	27,921	10,747	38,668	26,972	15,196	42,168	U
1105N	45 Allowances	45,489	34,404	4,805	39,209	33,235	6,794	40,029	U
1105N	50 Separation Pay	13,579	13,299		13,299	12,847		12,847	U
1105N	55 Social Security Tax	112,317	109,014	4,176	113,190	105,327	5,905	111,232	U
T	otal Budget Activity 01	2,706,120	2,654,972	93,440	2,748,412	2,565,085	132,123	2,697,208	
Budget	Activity 02: Pay And Allowances Of Enlisted								
1105N	60 Basic Pay	5,031,946	4,910,560	190,013	5,100,573	4,743,789	268,675	5,012,464	U
1105N	65 Retired Pay Accrual	1,579,813	1,591,322	43,090	1,634,412	1,537,276	60,928	1,598,204	U
1105N	80 Basic Allowance For Housing	1,740,131	1,660,161	45,977	1,706,138	1,603,763	65,011	1,668,774	U
1105N	85 Incentive Pays	9,773	9,158		9,158	8,847		8,847	U
1105N	90 Special Pays	381,725	288,654	95,395	384,049	278,847	134,887	413,734	U
1105N	95 Allowances	356,935	278,060	40,431	318,491	268,613	57,169	325,782	U
1105N	100 Separation Pay	69,872	65,101	3,017	68,118	62,889	4,266	67,155	U
1105N	105 Social Security Tax	384,379	372,411	13,435	385,846	359,763	18,997	378,760	U
Т	otal Budget Activity 02	9,554,574	9,175,427	431,358	9,606,785	8,863,787	609,933	9,473,720	
Budget	Activity 04: Subsistence Of Enlisted Personnel								
1105N	115 Basic Allowance For Subsistence	484,266	489,789	21,420	511,209	473,150	30,287	503,437	U
1105N	120 Subsistence-In-Kind	263,033	324,565		324,565	313,813		313,813	U
1105N	121 Family Subsistence Supplemental Allowance	5	750		750	725		725	U
Т	otal Budget Activity 04	747,304	815,104	21,420	836,524	787,688	30,287	817,975	

M-1P: FY 2012 President's Budget (With FY 2011 CR Adjustments), as of January 31, 2011 at 13:50:14

^{*} Reflects the FY 2011 President's Budget with an undistributed adjustment to match the Annualized Continuing Resolution funding level by appropriation.

^{**} Adjusts each budget line included in the FY 2011 President's Budget request proportionally to match the Annualized Continuing Resolution funding level for each appropriation.

Department of Defense FY 2012 President's Budget Exhibit M-1 FY 2012 President's Budget Total Obligational Authority

(Dollars in Thousands)

Military Personnel, Marine Corps	FY 2012 Base	FY 2012 OCO	FY 2012 Total	
Budget Activity 01: Pay And Allowances Of Officers				
1105N 5 Basic Pay	1,477,775	80,579	1,558,354	U
1105N 10 Retired Pay Accrual		19,581		
1105N 25 Basic Allowance For Housing		25,949		
1105N 30 Basic Allowance For Subsistence	60,654	2,513	63,167	U
1105N 35 Incentive Pays	53,004		53,004	U
1105N 40 Special Pays	32,074	10,799	42,873	U
1105N 45 Allowances	35,483	6,607	42,090	U
1105N 50 Separation Pay	14,799	7,427	22,226	U
1105N 55 Social Security Tax	111,978	6,164	118,142	U
Total Budget Activity 01	2,783,438	159,619	2,943,057	
Budget Activity 02: Pay And Allowances Of Enlisted				
1105N 60 Basic Pay	5,007,453	149,515	5,156,968	U
1105N 65 Retired Pay Accrual	1,713,360	36,331	1,749,691	U
1105N 80 Basic Allowance For Housing	1,609,726	83,814	1,693,540	U
1105N 85 Incentive Pays	10,136		10,136	
1105N 90 Special Pays	235,273	82,196	317,469	U
1105N 95 Allowances	308,183	36,520	344,703	U
1105N 100 Separation Pay	66,081	7,085	73,166	U
1105N 105 Social Security Tax	382,118	11,438		U
Total Budget Activity 02	9,332,330	406,899	9,739,229	
Budget Activity 04: Subsistence Of Enlisted Personnel				
1105N 115 Basic Allowance For Subsistence	467,210	20,286	487,496	U
1105N 120 Subsistence-In-Kind	327,923		327,923	U
1105N 121 Family Subsistence Supplemental Allowance	50		50	U
Total Budget Activity 04	795,183	20,286	815,469	

M-1P: FY 2012 President's Budget (With FY 2011 CR Adjustments), as of January 31, 2011 at 13:50:14

Page 4A

Department of Defense FY 2012 President's Budget Exhibit M-1 FY 2012 President's Budget Total Obligational Authority (Dollars in Thousands)

Military Personnel, Marine Corps	FY 2010 (Base & OCO)	FY 2011 Base Request with CR Adj*	FY 2011 OCO Request with CR Adj*	FY 2011 Total Request with CR Adj*	FY 2011 Annualized CR Base**	FY 2011 Annualized CR OCO**	FY 2011 Annualized CR Total**	
Budget Activity 05: Permanent Change Of Station Travel								
1105N 125 Accession Travel	59,333	79,378	3,270	82,648	76,681	4,624	81,305	U
1105N 130 Training Travel	9,907	10,079		10,079	9,737		9,737	
1105N 135 Operational Travel	225,308	239,442		239,442	231,307		231,307	U
1105N 140 Rotational Travel	119,102	115,330		115,330	111,412		111,412	U
1105N 145 Separation Travel	84,683	55,528		55,528	53,641		53,641	U
1105N 150 Travel Of Organized Units	66	742		742	717		717	U
1105N 155 Non-Temporary Storage	6,236	6,305		6,305	6,091		6,091	U
1105N 160 Temporary Lodging Expense	13,667	13,818		13,818	13,349		13,349	U
1105N 165 Other	5,654	2,683		2,683	2,592		2,592	U
Total Budget Activity 05	523,956	523,305	3,270	526,575	505,527	4,624	510,151	
Budget Activity 06: Other Military Personnel Costs								
1105N 170 Apprehension Of Military Deserters	1,358	1,823		1,823	1,761		1,761	U
1105N 175 Interest On Uniformed Services Savings	1,370	19		19	18		18	U
1105N 180 Death Gratuities	29,000	17,200	27,000	44,200	16,616	38,178	54,794	U
1105N 185 Unemployment Benefits	139,974	69,359	19,942	89,301	67,003	28,198	95,201	U
1105N 195 Education Benefits	3,784	4,249		4,249	4,105		4,105	U
1105N 200 Adoption Expenses	70	159		159	154		154	U
1105N 210 Transportation Subsidy	3,620	2,853		2,853	2,756		2,756	U
1105N 215 Partial Dislocation Allowance	152	278		278	269		269	
1105N 216 SGLI Extra Hazard Payments	39,012		48,345	48,345		68,357	68,357	
1105N 218 Junior R.O.T.C	6,593	5,573		5,573	5,381		5,381	
1105N 227 Stop-Loss Retroactive Payments 1105N 228 Preventive Health Allowance Demonstration Project	9,584							U
Total Budget Activity 06	234,517	101,513	95,287	196,800	98,063	134,733	232,796	
Budget Activity 20: Undistributed								
1105N CR1 Adj to Match Continuing Resolution		-450,171	266,925	-183,246				U
Total Budget Activity 20		-450,171	266,925	-183,246				
Total Military Personnel, Marine Corps	13,766,471	12,820,150	911,700	13,731,850	12,820,150	911,700	13,731,850	
Less Reimbursables	15,317	20,160		20,160	20,160		20,160	
Total Direct - Military Personnel, Marine Corps	13,751,154	12,799,990	911,700	13,711,690	12,799,990	911,700	13,711,690	

M-1P: FY 2012 President's Budget (With FY 2011 CR Adjustments), as of January 31, 2011 at 13:50:14

^{*} Reflects the FY 2011 President's Budget with an undistributed adjustment to match the Annualized Continuing Resolution funding level by appropriation.

^{**} Adjusts each budget line included in the FY 2011 President's Budget request proportionally to match the Annualized Continuing Resolution funding level for each appropriation.

Department of Defense FY 2012 President's Budget Exhibit M-1 FY 2012 President's Budget Total Obligational Authority

(Dollars in Thousands)

Military Personnel, Marine Corps	FY 2012 Base	FY 2012 OCO	FY 2012 Total	S e c
Budget Activity 05: Permanent Change Of Station Travel 1105N 125 Accession Travel 1105N 130 Training Travel 1105N 135 Operational Travel 1105N 140 Rotational Travel 1105N 145 Separation Travel 1105N 150 Travel Of Organized Units 1105N 155 Non-Temporary Storage 1105N 160 Temporary Lodging Expense	92,021 9,356 257,483 130,752 64,688 754 6,442 14,317	16,142	92,021 9,356 257,483 146,894 64,688 754 6,442 14,317	υ υ υ υ
1105N 165 Other Total Budget Activity 05	2,726 578,539	16,142	2,726 594,681	U
Budget Activity 06: Other Military Personnel Costs 1105N 170 Apprehension Of Military Deserters 1105N 175 Interest On Uniformed Services Savings 1105N 180 Death Gratuities 1105N 185 Unemployment Benefits 1105N 195 Education Benefits 1105N 200 Adoption Expenses 1105N 210 Transportation Subsidy 1105N 215 Partial Dislocation Allowance 1105N 216 SGLI Extra Hazard Payments 1105N 218 Junior R.O.T.C 1105N 227 Stop-Loss Retroactive Payments 1105N 228 Preventive Health Allowance Demonstration Project	1,551 19 17,200 72,488 5,002 152 2,908 283 5,813	14,100 19,942 38,372	1,551 19 31,300 92,430 5,002 152 2,908 283 38,372 5,813	ט ט ט ט ט ט ט ט
Total Budget Activity 06 Budget Activity 20: Undistributed 1105N CR1 Adj to Match Continuing Resolution	106,541	72,414	178,955	U
Total Budget Activity 20				
Total Military Personnel, Marine Corps	13,596,031	675,360	14,271,391	
Less Reimbursables	22,485		22,485	
Total Direct - Military Personnel, Marine Corps	13,573,546	675,360	14,248,906	

M-1P: FY 2012 President's Budget (With FY 2011 CR Adjustments), as of January 31, 2011 at 13:50:14

Department of Defense FY 2012 President's Budget Exhibit M-1 FY 2012 President's Budget Total Obligational Authority (Dollars in Thousands)

31 Jan 2011

Military Personnel, Marine Corps	FY 2010 (Base & OCO)	FY 2011 Base Request with CR Adj*	-	FY 2011 Total Request with CR Adj*	FY 2011 Annualized CR Base**	FY 2011 Annualized CR OCO**	FY 2011 Annualized CR Total**	
Medicare-Eligible Retiree Health Fund Contribution (MERH 1001N 300 Marine Corps	FC) Accounts 1,136,146	1,142,321		1,142,321	1,142,321		1,142,321	Ū
Total Active Marine Corps Military Personnel Costs	14,887,300	13,942,311	911,700	14,854,011	13,942,311	911,700	14,854,011	

M-1P: FY 2012 President's Budget (With FY 2011 CR Adjustments), as of January 31, 2011 at 13:50:14

^{*} Reflects the FY 2011 President's Budget with an undistributed adjustment to match the Annualized Continuing Resolution funding level by appropriation.

^{**} Adjusts each budget line included in the FY 2011 President's Budget request proportionally to match the Annualized Continuing Resolution funding level for each appropriation.

Department of Defense FY 2012 President's Budget Exhibit M-1 FY 2012 President's Budget Total Obligational Authority (Dollars in Thousands)

31 Jan 2011

Military Personnel, Marine Corps	FY 2012 Base	FY 2012 OCO	FY 2012 Total	S e c
Medicare-Eligible Retiree Health Fund Contribution (1001N 300 Marine Corps	MERHFC) Accounts 1,125,297		1,125,297	U
Total Active Marine Corps Military Personnel Costs	14,698,843	675,360	15,374,203	

M-1P: FY 2012 President's Budget (With FY 2011 CR Adjustments), as of January 31, 2011 at 13:50:14

Department of Defense FY 2012 President's Budget Exhibit M-1 FY 2012 President's Budget Total Obligational Authority

(Dollars in Thousands)

Reserve Personnel, Navy	FY 2010 (Base & OCO)	FY 2011 Base Request with CR Adj*	FY 2011 OCO Request with CR Adj*	FY 2011 Total Request with CR Adj*	FY 2011 Annualized CR Base**	FY 2011 Annualized CR OCO**	FY 2011 Annualized CR Total**	
Reserve Component Training and Support								
1405N 10 Pay Group A Training (15 Days & Drills 24/48)	604,122	626,657		626,657	615,411		615,411	Ū
1405N 20 Pay Group B Training (Backfill For Active Duty)	7,657	9,070		9,070	8,907		8,907	Ū
1405N 30 Pay Group F Training (Recruits)	41,977	45,603		45,603	44,785		44,785	U
1405N 60 Mobilization Training	8,325	8,434		8,434	8,283		8,283	U
1405N 70 School Training	49,554	45,930	7,019	52,949	45,106	5,661	50,767	U
1405N 80 Special Training	143,119	89,647	38,683	128,330	88,038	31,200	119,238	U
1405N 90 Administration And Support	1,036,454	1,061,128	3,210	1,064,338	1,042,085	2,589	1,044,674	U
1405N 100 Education Benefits	3,771	3,780		3,780	3,712		3,712	U
1405N 120 Health Profession Scholarship	49,322	53,942		53,942	52,974		52,974	U
Total Budget Activity 01	1,944,301	1,944,191	48,912	1,993,103	1,909,301	39,450	1,948,751	
1405N CR1 Adj to Match Continuing Resolution		-34,890	-9,462	-44,352				U
Total Direct - Reserve Personnel, Navy	1,944,301	1,909,301	39,450	1,948,751	1,909,301	39,450	1,948,751	
Medicare-Eligible Retiree Health Fund Contribution (MERH	FC) Accounts							
1002N 300 Reserve Personnel, Navy	234,278	241,584		241,584	241,584		241,584	U
Total Reserve Navy Military Personnel Costs	2,178,579	2,150,885	39,450	2,190,335	2,150,885	39,450	2,190,335	

M-1P: FY 2012 President's Budget (With FY 2011 CR Adjustments), as of January 31, 2011 at 13:50:14

^{*} Reflects the FY 2011 President's Budget with an undistributed adjustment to match the Annualized Continuing Resolution funding level by appropriation.

^{**} Adjusts each budget line included in the FY 2011 President's Budget request proportionally to match the Annualized Continuing Resolution funding level for each appropriation.

Department of Defense FY 2012 President's Budget Exhibit M-1 FY 2012 President's Budget Total Obligational Authority

(Dollars in Thousands)

Reserve Personnel, Navy	FY 2012 Base	FY 2012 OCO		S e c
Reserve Component Training and Support				
1405N 10 Pay Group A Training (15 Days & Drills 24	4/ 627,505		627,505	U
1405N 20 Pay Group B Training (Backfill For Active Duty)	e 9,321		9,321	U
1405N 30 Pay Group F Training (Recruits)	50,649		50,649	U
1405N 60 Mobilization Training	8,727		8,727	U
1405N 70 School Training	52,322	4,144	56,466	U
1405N 80 Special Training	114,610	37,508	152,118	U
1405N 90 Administration And Support	1,037,649	2,878	1,040,527	U
1405N 100 Education Benefits	1,719		1,719	U
1405N 120 Health Profession Scholarship	58,132		58,132	U
Total Budget Activity 01	1,960,634	44,530	2,005,164	
1405N CR1 Adj to Match Continuing Resolution				U
Total Direct - Reserve Personnel, Navy	1,960,634	44,530	2,005,164	
Medicare-Eligible Retiree Health Fund Contribution (M	ERHFC) Accounts			
1002N 300 Reserve Personnel, Navy	236,497		236,497	U
Total Reserve Navy Military Personnel Costs	2,197,131	44,530	2,241,661	

M-1P: FY 2012 President's Budget (With FY 2011 CR Adjustments), as of January 31, 2011 at 13:50:14

Page 7A

Department of Defense FY 2012 President's Budget Exhibit M-1 FY 2012 President's Budget Total Obligational Authority (Dollars in Thousands)

Reserve Personnel, Marine Corps	FY 2010 (Base & OCO)	FY 2011 Base Request with CR Adj*	FY 2011 OCO Request with CR Adj*	FY 2011 Total Request with CR Adj*	FY 2011 Annualized CR Base**	FY 2011 Annualized CR OCO**	FY 2011 Annualized CR Total**	
Reserve Component Training and Support								
1108N 10 Pay Group A Training (15 Days & Drills 24/48)	203,196	196,974		196,974	195,717		195,717	U
1108N 20 Pay Group B Training (Backfill For Act Duty)	35,277	36,116		36,116	35,885		35,885	U
1108N 30 Pay Group F Training (Recruits)	117,660	96,138		96,138	95,524		95,524	U
1108N 60 Mobilization Training	3,604	3,724		3,724	3,700		3,700	U
1108N 70 School Training	20,835	16,810	5,467	22,277	16,703	11,261	27,964	U
1108N 80 Special Training	47,894	27,688	24,797	52,485	27,511	51,075	78,586	U
1108N 90 Administration And Support	217,230	216,537	373	216,910	215,155	768	215,923	U
1108N 95 Platoon Leader Class	12,645	12,256		12,256	12,178		12,178	U
1108N 100 Education Benefits	18,988	11,198		11,198	11,127		11,127	U
Total Budget Activity 01	677,329	617,441	30,637	648,078	613,500	63,104	676,604	
1108N CR1 Adj to Match Continuing Resolution		-3,941	32,467	28,526				U
Total Direct - Reserve Personnel, Marine Corps	677,329	613,500	63,104	676,604	613,500	63,104	676,604	

M-1P: FY 2012 President's Budget (With FY 2011 CR Adjustments), as of January 31, 2011 at 13:50:14

^{*} Reflects the FY 2011 President's Budget with an undistributed adjustment to match the Annualized Continuing Resolution funding level by appropriation.

^{**} Adjusts each budget line included in the FY 2011 President's Budget request proportionally to match the Annualized Continuing Resolution funding level for each appropriation.

Department of Defense FY 2012 President's Budget Exhibit M-1 FY 2012 President's Budget Total Obligational Authority

(Dollars in Thousands)

Reserve Personnel, Marine Corps	FY 2012 Base	FY 2012 OCO	FY 2012 Total	S e c
Reserve Component Training and Support				
1108N 10 Pay Group A Training (15 Days & Drills 24/	209,450		209,450	U
1108N 20 Pay Group B Training (Backfill For Act Duty)	37,538		37,538	U
1108N 30 Pay Group F Training (Recruits)	116,241		116,241	U
1108N 60 Mobilization Training	4,073		4,073	U
1108N 70 School Training	14,226	5,582	19,808	U
1108N 80 Special Training	23,666	19,466	43,132	U
1108N 90 Administration And Support	226,902	373	227,275	U
1108N 95 Platoon Leader Class	11,859		11,859	U
1108N 100 Education Benefits	9,257		9,257	U
Total Budget Activity 01	653,212	25,421	678,633	
1108N CR1 Adj to Match Continuing Resolution				U
Total Direct - Reserve Personnel, Marine Corps	653,212	25,421	678,633	

M-1P: FY 2012 President's Budget (With FY 2011 CR Adjustments), as of January 31, 2011 at 13:50:14

Page 8A

Department of Defense FY 2012 President's Budget Exhibit M-1 FY 2012 President's Budget Total Obligational Authority (Dollars in Thousands)

bligational Authority 31 Jan 2011

Reserve Personnel, Marine Corps	FY 2010 (Base & OCO)	FY 2011 Base Request with CR Adj*	FY 2011 OCO Request with CR Adj*	FY 2011 Total Request with CR Adj*	FY 2011 Annualized CR Base**	FY 2011 Annualized CR OCO**	FY 2011 Annualized CR Total**	
Medicare-Eligible Retiree Health Fund Contribution (MERH 1003N 300 Reserve Personnel, Marine Corps	FC) Accounts 128,897	132,115		132,115	132,115		132,115	Ū
Total Reserve Marine Corps Military Personnel Costs	806,226	745,615	63,104	808,719	745,615	63,104	808,719	
Total Direct - Navy Military Appropriations	29,115,188	27,198,350	1,465,046	28,663,396	27,198,350	1,465,046	28,663,396	
Total Direct - Navy MERHFC Accounts	2,059,939	2,083,080		2,083,080	2,083,080		2,083,080	
Grand Total Direct - Navy Military Personnel Costs	31,175,127	29,281,430	1,465,046	30,746,476	29,281,430	1,465,046	30,746,476	
Total Direct - Marine Corps Military Appropriations	14,428,483	13,413,490	974,804	14,388,294	13,413,490	974,804	14,388,294	
Total Direct - Marine Corps MERHFC Accounts	1,265,043	1,274,436		1,274,436	1,274,436		1,274,436	
Grand Total Direct - Marine Corps Military Personnel Co	15,693,526	14,687,926	974,804	15,662,730	14,687,926	974,804	15,662,730	
Total Direct - DoN Military Appropriations	43,543,671	40,611,840	2,439,850	43,051,690	40,611,840	2,439,850	43,051,690	
Total Direct - DoN MERHFC Accounts	3,324,982	3,357,516		3,357,516	3,357,516		3,357,516	
Grand Total Direct - DoN Military Personnel Costs	46,868,653	43,969,356	2,439,850	46,409,206	43,969,356	2,439,850	46,409,206	

M-1P: FY 2012 President's Budget (With FY 2011 CR Adjustments), as of January 31, 2011 at 13:50:14

^{*} Reflects the FY 2011 President's Budget with an undistributed adjustment to match the Annualized Continuing Resolution funding level by appropriation.

^{**} Adjusts each budget line included in the FY 2011 President's Budget request proportionally to match the Annualized Continuing Resolution funding level for each appropriation.

Department of Defense FY 2012 President's Budget Exhibit M-1 FY 2012 President's Budget Total Obligational Authority

(Dollars in Thousands)

Reserve Personnel, Marine Corps	FY 2012 Base	FY 2012 OCO		S e c
Medicare-Eligible Retiree Health Fund Contribution (MERH 1003N 300 Reserve Personnel, Marine Corps	HFC) Accounts 134,711		134,711	U
Total Reserve Marine Corps Military Personnel Costs	787,923	25,421	813,344	
Total Direct - Navy Military Appropriations	29,115,018	963,564	30,078,582	
Total Direct - Navy MERHFC Accounts	2,043,033		2,043,033	
Grand Total Direct - Navy Military Personnel Costs	31,158,051	963,564	32,121,615	
Total Direct - Marine Corps Military Appropriations	14,226,758	700,781	14,927,539	
Total Direct - Marine Corps MERHFC Accounts	1,260,008		1,260,008	
Grand Total Direct - Marine Corps Military Personnel Co	15,486,766	700,781	16,187,547	
Total Direct - DoN Military Appropriations	43,341,776	1,664,345	45,006,121	
Total Direct - DoN MERHFC Accounts	3,303,041		3,303,041	
Grand Total Direct - DoN Military Personnel Costs	46,644,817	1,664,345	48,309,162	

M-1P: FY 2012 President's Budget (With FY 2011 CR Adjustments), as of January 31, 2011 at 13:50:14

Page 9A

Department of Defense FY 2012 President's Budget Exhibit M-1 FY 2012 President's Budget Total Obligational Authority (Dollars in Thousands)

31 Jan 2011

Military Personnel, Grand Total

	FY 2010 (Base & OCO)	FY 2011 Base Request with CR Adj*	_	FY 2011 Total Request with CR Adj*	FY 2011 Annualized CR Base**	FY 2011 Annualized CR OCO**	FY 2011 Annualized CR Total**
Budget Activity 01: Pay And Allowances Of Officers							
5 Basic Pay	5,285,408	5,113,903	253,419	5,367,322	4,974,754	314,694	5,289,448
10 Retired Pay Accrual	1,673,174	1,667,534	72,375	1,739,909	1,622,189	90,255	1,712,444
25 Basic Allowance For Housing	1,755,070	1,726,113	85,588	1,811,701	1,679,077	107,312	1,786,389
30 Basic Allowance For Subsistence	204,189	202,957	9,075	212,032	197,388	11,336	208,724
35 Incentive Pays	203,434	205,159	1,543	206,702	199,503	1,866	201,369
40 Special Pays	428,976	383,742	27,414	411,156	373,717	35,354	409,071
45 Allowances	178,889	138,695	21,559	160,254	134,866	27,057	161,923
50 Separation Pay	39,766	38,652	14	38,666	37,553	17	37,570
55 Social Security Tax	399,881	387,680	20,496	408,176	377,131	25,643	402,774
Total Budget Activity 01	10,168,787	9,864,435	491,483	10,355,918	9,596,178	613,534	10,209,712
Budget Activity 02: Pay And Allowances Of Enlisted							
60 Basic Pay	13,535,071	13,168,363	452,669	13,621,032	12,792,205	586,343	13,378,548
65 Retired Pay Accrual	4,294,968	4,291,526	117,428	4,408,954	4,169,018	150,836	4,319,854
80 Basic Allowance For Housing	5,587,422	5,343,076	167,890	5,510,966	5,193,149	212,458	5,405,607
85 Incentive Pays	102,491	109,657	325	109,982	106,783	393	107,176
90 Special Pays	1,268,991	1,128,441	175,402	1,303,843	1,097,215	231,651	1,328,866
95 Allowances	973,814	776,681	68,123	844,804	754,516	90,661	845,177
100 Separation Pay	243,782	192,444	6,552	198,996	186,984	8,541	195,525
105 Social Security Tax	1,027,757	1,004,133	33,528	1,037,661	975,467	43,298	1,018,765
Total Budget Activity 02	27,034,296	26,014,321	1,021,917	27,036,238	25,275,337	1,324,181	26,599,518
Budget Activity 03: Pay And Allowances Of Cadets/Midshi	pmen						
110 Midshipmen	73,431	74,950		74,950	73,038		73,038
Total Budget Activity 03	73,431	74,950		74,950	73,038		73,038
Budget Activity 04: Subsistence Of Enlisted Personnel							
115 Basic Allowance For Subsistence	1,200,315	1,174,874	50,059	1,224,933	1,140,853	64,924	1,205,777
120 Subsistence-In-Kind	665,700	743,898	14,546	758,444	723,264	17,593	740,857
121 Family Subsistence Supplemental Allowance	15	762		762	737		737
Total Budget Activity 04	1,866,030	1,919,534	64,605	1,984,139	1,864,854	82,517	1,947,371

M-1P: FY 2012 President's Budget (With FY 2011 CR Adjustments), as of January 31, 2011 at 13:50:18

Page 10

^{*} Reflects the FY 2011 President's Budget with an undistributed adjustment to match the Annualized Continuing Resolution funding level by appropriation.

^{**} Adjusts each budget line included in the FY 2011 President's Budget request proportionally to match the Annualized Continuing Resolution funding level for each appropriation.

Department of Defense FY 2012 President's Budget Exhibit M-1 FY 2012 President's Budget Total Obligational Authority (Dollars in Thousands)

31 Jan 2011

Military Personnel, Grand Total

	FY 2012 Base	FY 2012 OCO	FY 2012 Total
Budget Activity 01: Pay And Allowances Of Officers			
5 Basic Pay	5 293 748	214,447	5 508 195
10 Retired Pay Accrual	1,812,975	52,114	
25 Basic Allowance For Housing		67,561	
30 Basic Allowance For Subsistence		6,847	
35 Incentive Pays	206,380		
40 Special Pays	443,332	2,993	481,635
45 Allowances		20,505	162,410
50 Separation Pay		7,427	
55 Social Security Tax		16,406	
Total Budget Activity 01	10,394,804	426,603	10,821,407
Budget Activity 02: Pay And Allowances Of Enlisted			
60 Basic Pay	13,400,350	320,934	13,721,284
65 Retired Pay Accrual	4,591,694	77,986	4,669,680
80 Basic Allowance For Housing	5,511,812		5,679,314
85 Incentive Pays	114,982		115,922
90 Special Pays	984,837	184,323	1,169,160
95 Allowances	824,169	66,374	890,543
100 Separation Pay	309,994		
105 Social Security Tax	1,024,171	24,551	1,048,722
Total Budget Activity 02	26,762,009	849,756	27,611,765
Budget Activity 03: Pay And Allowances Of Cadets/Midshi	pmen		
110 Midshipmen	76,385		76,385
Total Budget Activity 03	76,385		76,385
Budget Activity 04: Subsistence Of Enlisted Personnel			
115 Basic Allowance For Subsistence	1,172,357	39,937	1,212,294
120 Subsistence-In-Kind	714,188	15,845	730,033
121 Family Subsistence Supplemental Allowance	62		62
Total Budget Activity 04	1,886,607	55,782	1,942,389

M-1P: FY 2012 President's Budget (With FY 2011 CR Adjustments), as of January 31, 2011 at 13:50:18

Department of Defense FY 2012 President's Budget Exhibit M-1 FY 2012 President's Budget Total Obligational Authority (Dollars in Thousands)

31 Jan 2011

Military Personnel, Grand Total

	FY 2010 (Base & OCO)	FY 2011 Base Request with CR Adj*	_	FY 2011 Total Request with CR Adj*	FY 2011 Annualized CR Base**	FY 2011 Annualized CR OCO**	FY 2011 Annualized CR Total**
Budget Activity 05: Permanent Change Of Station Travel							
125 Accession Travel	152,935	155,598	8,484	164,082	150,957	10,930	161,887
130 Training Travel	107,315	81,893	0,101	81,893	79,719	20,750	79,719
135 Operational Travel	481,863	459,127	23,903	483,030	445,489	28,909	474,398
140 Rotational Travel	493,653	469,605	30,110	499,715	456,651	36,416	493,067
145 Separation Travel	221,088	159,334	3,132	162,466	154,799	3,788	158,587
150 Travel Of Organized Units	26,377	40,110	0,-0-	40,110	39,081	-,	39,081
155 Non-Temporary Storage	7,709	12,065		12,065	11,704		11,704
160 Temporary Lodging Expense	24,041	20,204			19,572		19,572
165 Other	13,881	9,089		9,089	8,835		8,835
Total Budget Activity 05	1,528,862	1,407,025	65,629	1,472,654	1,366,807	80,043	1,446,850
Budget Activity 06: Other Military Personnel Costs							
170 Apprehension Of Military Deserters	1,605	2,084		2,084	2,015		2,015
175 Interest On Uniformed Services Savings	3,027	1,446		1,446	1,409		1,409
180 Death Gratuities	45,300	34,900	30,800	65,700	33,865	42,774	76,639
185 Unemployment Benefits	327,226	157,709	49,604	207,313	153,100	64,073	217,173
195 Education Benefits	28,419	25,764		25,764	25,071		25,071
200 Adoption Expenses	350	430		430	418		418
210 Transportation Subsidy	13,516	10,883		10,883	10,581		10,581
215 Partial Dislocation Allowance	227	468		468	454		454
216 SGLI Extra Hazard Payments	99,293		99,456	99,456		130,174	130,174
217 Reserve Officers Training Corps (ROTC)	24,936	27,345		27,345	26,648		26,648
218 Junior R.O.T.C	18,462	19,666		19,666	19,114		19,114
227 Stop-Loss Retroactive Payments	9,797						
228 Preventive Health Allowance Demonstration Project							
Total Budget Activity 06	572,158	280,695	179,860	460,555	272,675	237,021	509,696

M-1P: FY 2012 President's Budget (With FY 2011 CR Adjustments), as of January 31, 2011 at 13:50:18

^{*} Reflects the FY 2011 President's Budget with an undistributed adjustment to match the Annualized Continuing Resolution funding level by appropriation.

^{**} Adjusts each budget line included in the FY 2011 President's Budget request proportionally to match the Annualized Continuing Resolution funding level for each appropriation.

Department of Defense FY 2012 President's Budget Exhibit M-1 FY 2012 President's Budget Total Obligational Authority (Dollars in Thousands)

31 Jan 2011

Military Personnel, Grand Total

	FY 2012 Base	FY 2012 OCO	FY 2012 Total
Budget Activity 05: Permanent Change Of Station Travel			
125 Accession Travel	185,041	5,123	190,164
130 Training Travel	115,721		115,721
135 Operational Travel	543,888	23,490	567,378
140 Rotational Travel	495,097	45,715	540,812
145 Separation Travel	204,926	3,077	208,003
150 Travel Of Organized Units	26,958		26,958
155 Non-Temporary Storage	12,233		12,233
160 Temporary Lodging Expense	20,868		20,868
165 Other	11,578		11,578
Total Budget Activity 05	1,616,310	77,405	1,693,715
Budget Activity 06: Other Military Personnel Costs			
170 Apprehension Of Military Deserters	1,807		1,807
175 Interest On Uniformed Services Savings	1,734		1,734
180 Death Gratuities	32,400	15,400	47,800
185 Unemployment Benefits	195,320	70,053	265,373
195 Education Benefits	25,854		25,854
200 Adoption Expenses	438		438
210 Transportation Subsidy	9,730		9,730
215 Partial Dislocation Allowance	320		320
216 SGLI Extra Hazard Payments		99,395	99,395
217 Reserve Officers Training Corps (ROTC)	24,513		24,513
218 Junior R.O.T.C	19,840		19,840
227 Stop-Loss Retroactive Payments			
228 Preventive Health Allowance Demonstration Project	2,250		2,250
Total Budget Activity 06	314,206	184,848	499,054

M-1P: FY 2012 President's Budget (With FY 2011 CR Adjustments), as of January 31, 2011 at 13:50:18

Department of Defense FY 2012 President's Budget Exhibit M-1 FY 2012 President's Budget Total Obligational Authority (Dollars in Thousands)

31 Jan 2011

Military Personnel, Grand Total

	FY 2010 (Base & OCO)	FY 2011 Base Request with CR Adj*	-	FY 2011 Total Request with CR Adj*	FY 2011 Annualized CR Base**	FY 2011 Annualized CR OCO**	FY 2011 Annualized CR Total**
Budget Activity 20: Undistributed CR1 Adj to Match Continuing Resolution		-1,112,071	513,802	-598,269			
Total Budget Activity 20		-1,112,071	513,802	-598,269			
Total Military Personnel - Active	41,243,564	38,448,889	2,337,296	40,786,185	38,448,889	2,337,296	40,786,185
Less Reimbursables	321,523	359,850		359,850	359,850		359,850
Total Direct - Active	40,922,041	38,089,039	2,337,296	40,426,335	38,089,039	2,337,296	40,426,335
300 Medicare-Eligible Retiree Health Fund	2,961,807	2,958,856	24,961	2,983,817	2,983,817		2,983,817
Contribution CR1 Medicare-Eligible Retiree Health Fund Contribution		24,961	-24,961				
Grand Total Direct - Active Personnel Costs	43,883,848	41,072,856	2,337,296	43,410,152	41,072,856	2,337,296	43,410,152

M-1P: FY 2012 President's Budget (With FY 2011 CR Adjustments), as of January 31, 2011 at 13:50:18

^{*} Reflects the FY 2011 President's Budget with an undistributed adjustment to match the Annualized Continuing Resolution funding level by appropriation.

^{**} Adjusts each budget line included in the FY 2011 President's Budget request proportionally to match the Annualized Continuing Resolution funding level for each appropriation.

Department of Defense FY 2012 President's Budget Exhibit M-1 FY 2012 President's Budget Total Obligational Authority (Dollars in Thousands)

31 Jan 2011

Military Personnel, Grand Total

	FY 2012	FY 2012	FY 2012
	Base	OCO	Total
Budget Activity 20: Undistributed CR1 Adj to Match Continuing Resolution			
Total Budget Activity 20			
Total Military Personnel - Active	41,050,321	1,594,394	42,644,715
Less Reimbursables	322,391		322,391
Total Direct - Active	40,727,930	1,594,394	42,322,324
300 Medicare-Eligible Retiree Health Fund	2,931,833		2,931,833
CR1 Medicare-Eligible Retiree Health Fund Contribution			
Grand Total Direct - Active Personnel Costs	43,659,763	1,594,394	45,254,157

M-1P: FY 2012 President's Budget (With FY 2011 CR Adjustments), as of January 31, 2011 at 13:50:18

Department of Defense FY 2012 President's Budget Exhibit M-1 FY 2012 President's Budget Total Obligational Authority (Dollars in Thousands)

31 Jan 2011

Reserve Personnel, Grand Total

	0010	FY 2011	FY 2011	FY 2011	FY 2011	FY 2011	FY 2011
	FY 2010 (Base & OCO)	_	_	Total Request with CR Adj*	Annualized CR Base**	Annualized CR OCO**	Annualized CR Total**
	(Base & OCO)			with the Adj			
Reserve Component Training and Support							
10 Pay Group A Training (15 Days & Drills 24/48)	807,318	823,631		823,631	811,128		811,128
20 Pay Group B Training (Backfill For Active Duty)	42,934	45,186		45,186	44,792		44,792
30 Pay Group F Training (Recruits)	159,637	141,741		141,741	140,309		140,309
60 Mobilization Training	11,929	12,158		12,158	11,983		11,983
70 School Training	70,389	62,740	12,486	75,226	61,809	16,922	78,731
80 Special Training	191,013	117,335	63,480	180,815	115,549	82,275	197,824
90 Administration And Support	1,253,684	1,277,665	3,583	1,281,248	1,257,240	3,357	1,260,597
95 Platoon Leader Class	12,645	12,256		12,256	12,178		12,178
100 Education Benefits	22,759	14,978		14,978	14,839		14,839
120 Health Profession Scholarship	49,322	53,942		53,942	52,974		52,974
Total Budget Activity 01	2,621,630	2,561,632	79,549	2,641,181	2,522,801	102,554	2,625,355
CR1 Adj to Match Continuing Resolution		-38,831	23,005	-15,826			
Total Direct - Reserve	2,621,630	2,522,801	102,554	2,625,355	2,522,801	102,554	2,625,355
300 Medicare-Eligible Retiree Health Fund Contribution	363,175	373,699		373,699	373,699		373,699
Grand Total Direct - Reserve Personnel Costs	2,984,805	2,896,500	102,554	2,999,054	2,896,500	102,554	2,999,054
Grand Total Direct - Military Personnel	46,868,653	43,969,356	2,439,850	46,409,206	43,969,356	2,439,850	46,409,206

M-1P: FY 2012 President's Budget (With FY 2011 CR Adjustments), as of January 31, 2011 at 13:50:18

^{*} Reflects the FY 2011 President's Budget with an undistributed adjustment to match the Annualized Continuing Resolution funding level by appropriation.

^{**} Adjusts each budget line included in the FY 2011 President's Budget request proportionally to match the Annualized Continuing Resolution funding level for each appropriation.

Department of Defense FY 2012 President's Budget Exhibit M-1 FY 2012 President's Budget Total Obligational Authority (Dollars in Thousands)


31 Jan 2011

Reserve Personnel, Grand Total

		FY 2012 OCO	FY 2012 Total
Reserve Component Training and Support			
10 Pay Group A Training (15 Days & Drills 24/48)	836,955		836,955
20 Pay Group B Training (Backfill For Active Duty)	46,859		46,859
30 Pay Group F Training (Recruits)	166,890		166,890
60 Mobilization Training	12,800		12,800
70 School Training	66,548	9,726	76,274
80 Special Training	138,276	56,974	195,250
90 Administration And Support	1,264,551	3,251	1,267,802
95 Platoon Leader Class	11,859		11,859
100 Education Benefits	10,976		10,976
120 Health Profession Scholarship	58,132		58,132
Total Budget Activity 01	2,613,846	69,951	2,683,797
CR1 Adj to Match Continuing Resolution			
Total Direct - Reserve	2,613,846	69,951	2,683,797
300 Medicare-Eligible Retiree Health Fund Contribution	371,208		371,208
Grand Total Direct - Reserve Personnel Costs	2,985,054	69,951	3,055,005
Grand Total Direct - Military Personnel	46,644,817	1,664,345	48,309,162

M-1P: FY 2012 President's Budget (With FY 2011 CR Adjustments), as of January 31, 2011 at 13:50:18

OPERATION & MAINTENANCE PROGRAMS (O-1)



Department of Defense FY 2012 President's Budget Exhibit O-1 FY 2012 President's Budget Total Obligational Authority (Dollars in Thousands)

	FY 2011	FY 2011	FY 2011	FY 2011	FY 2011	FY 2011
FY 2010	Base Request	OCO Request	Total Request	Annualized	Annualized	Annualized
(Base & OCO)	with CR Adj*	with CR Adj*	with CR Adj*	CR Base**	CR OCO**	CR Total**
43,129,553	34,670,737	7,804,278	42,475,015	34,670,737	7,804,278	42,475,015
10,327,334	5,532,151	4,160,156	9,692,307	5,532,151	4,160,156	9,692,307
1,412,108	1,272,099	137,407	1,409,506	1,272,099	137,407	1,409,506
1,684,868	1,667,945		1,667,945	1,667,945		1,667,945
309,577	222,894	87,450	310,344	222,894	87,450	310,344
203,544						
57,066,984	43,365,826	12,189,291	55,555,117	43,365,826	12,189,291	55,555,117
	(Base & OCO) 43,129,553 10,327,334 1,412,108 1,684,868 309,577 203,544	FY 2010 Base Request with CR Adj*	FY 2010 Base Request OCO Request (Base & OCO) with CR Adj* with CR Adj* 43,129,553 34,670,737 7,804,278 10,327,334 5,532,151 4,160,156 1,412,108 1,272,099 137,407 1,684,868 1,667,945 309,577 222,894 87,450 203,544	(Base & OCO) with CR Adj* with CR Adj* with CR Adj* 43,129,553 34,670,737 7,804,278 42,475,015 10,327,334 5,532,151 4,160,156 9,692,307 1,412,108 1,272,099 137,407 1,409,506 1,684,868 1,667,945 1,667,945 309,577 222,894 87,450 310,344 203,544	FY 2010 Base Request OCO Request Total Request Annualized (Base & OCO) with CR Adj* with CR Adj* with CR Adj* CR Base** 43,129,553 34,670,737 7,804,278 42,475,015 34,670,737 10,327,334 5,532,151 4,160,156 9,692,307 5,532,151 1,412,108 1,272,099 137,407 1,409,506 1,272,099 1,684,868 1,667,945 1,667,945 309,577 222,894 87,450 310,344 222,894 203,544	FY 2010 Base Request OCO Request Total Request Annualized CR Base & OCO) with CR Adj* with CR Adj* with CR Adj* CR Base** CR OCO** 43,129,553 34,670,737 7,804,278 42,475,015 34,670,737 7,804,278 10,327,334 5,532,151 4,160,156 9,692,307 5,532,151 4,160,156 1,412,108 1,272,099 137,407 1,409,506 1,272,099 137,407 1,684,868 1,667,945 1,667,945 1,667,945 309,577 222,894 87,450 310,344 222,894 87,450 203,544

O-1P: FY 2012 President's Budget (With FY 2011 CR Adjustments), as of January 31, 2011 at 13:51:14

^{*} Reflects the FY 2011 President's Budget with an undistributed adjustment to match the Annualized Continuing Resolution funding level by appropriation.

^{**} Adjusts each budget line included in the FY 2011 President's Budget request proportionally to match the Annualized Continuing Resolution funding level for each appropriation.

Department of Defense FY 2012 President's Budget Exhibit O-1 FY 2012 President's Budget Total Obligational Authority (Dollars in Thousands)

31 Jan 2011

Appropriation Summary	FY 2012 Base	FY 2012 OCO	FY 2012 Total
Department of the Navy			
Operation & Maintenance, Navy	39,364,688	7,006,567	46,371,255
Operation & Maintenance, Marine Corps	5,960,437	3,571,210	9,531,647
Operation & Maintenance, Navy Res	1,323,134	74,148	1,397,282
National Defense Sealift Fund	1,126,384		1,126,384
Operation & Maintenance, MC Reserve Working Capital Fund, Navy	271,443	36,084	307,527
Total Department of the Navy	48,046,086	10,688,009	58,734,095

O-1P: FY 2012 President's Budget (With FY 2011 CR Adjustments), as of January 31, 2011 at 13:51:14

Department of Defense FY 2012 President's Budget Exhibit O-1 FY 2012 President's Budget Total Obligational Authority (Dollars in Thousands)

Appropriation Summary	FY 2010 (Base & OCO)	FY 2011 Base Request with CR Adj*	FY 2011 OCO Request with CR Adj*	FY 2011 Total Request with CR Adj*	FY 2011 Annualized CR Base**	FY 2011 Annualized CR OCO**	FY 2011 Annualized CR Total**
Transfer Accounts Environmental Restoration, Navy Total Transfer Accounts		285,509 285,509		285,509 285,509	285,509 285,509		285,509 285,509
Miscellaneous Accounts Payment to Kaho'olawe Island Fund Total Miscellaneous Accounts	4 4						
Indefinite Accounts Disposal of DoD Real Property Lease of DoD Real Property Total Indefinite Accounts		539 1,000 1,539		539 1,000 1,539	4,771 10,131 14,902		4,771 10,131 14,902
Total Operation and Maintenance Title plus Indefinite A	57,066,988	43,652,874	12,189,291	55,842,165	43,666,237	12,189,291	55,855,528
Total Operation and Maintenance Title	57,066,988	43,651,335	12,189,291	55,840,626	43,651,335	12,189,291	55,840,626

O-1P: FY 2012 President's Budget (With FY 2011 CR Adjustments), as of January 31, 2011 at 13:51:14

^{*} Reflects the FY 2011 President's Budget with an undistributed adjustment to match the Annualized Continuing Resolution funding level by appropriation.

^{**} Adjusts each budget line included in the FY 2011 President's Budget request proportionally to match the Annualized Continuing Resolution funding level for each appropriation.

Department of Defense
FY 2012 President's Budget
Exhibit O-1 FY 2012 President's Budget
Total Obligational Authority
(Dollars in Thousands)

31 Jan 2011

Appropriation Summary	FY 2012 Base	FY 2012 OCO	FY 2012 Total
Transfer Accounts Environmental Restoration, Navy Total Transfer Accounts	308,668 308,668		308,668 308,668
Miscellaneous Accounts Payment to Kaho'olawe Island Fund Total Miscellaneous Accounts			
Indefinite Accounts Disposal of DoD Real Property Lease of DoD Real Property Total Indefinite Accounts	539 1,000 1,539		539 1,000 1,539
Total Operation and Maintenance Title plus Indefinite A	48,356,293	10,688,009	59,044,302
Total Operation and Maintenance Title	48,354,754	10,688,009	59,042,763

O-1P: FY 2012 President's Budget (With FY 2011 CR Adjustments), as of January 31, 2011 at 13:51:14

Department of Defense FY 2012 President's Budget Exhibit O-1 FY 2012 President's Budget Total Obligational Authority

(Dollars in Thousands)

1804N	Operation & Maintenance, Navy	FY 2010 (Base & OCO)	FY 2011 Base Request with CR Adj*	FY 2011 OCO Request with CR Adj*	FY 2011 Total Request with CR Adj*	FY 2011 Annualized CR Base**	FY 2011 Annualized CR OCO**	FY 2011 Annualized CR Total**	
	BA 01: Operating Forces	34,237,938	29,544,424	8,115,689	37,660,113	26,861,036	7,079,432	33,940,468	
	BA 02: Mobilization	680,587	706,664	286,161	992,825	642,480	249,622	892,102	
	BA 03: Training and Recruiting	3,203,926	3,267,667	86,854	3,354,521	2,970,878	75,764	3,046,642	
	BA 04: Admin & Srvwd Activities	5,007,102	4,615,553	457,930	5,073,483	4,196,343	399,460	4,595,803	
TOTAL,	BA 20: Undistributed		-3,463,571	-1,142,356	-4,605,927				
	Total Operation & Maintenance, Navy	43,129,553	34,670,737	7,804,278	42,475,015	34,670,737	7,804,278	42,475,015	
Detail	s:								
Budget	Activity 01: Operating Forces								
Air Op	erations								
1804N	010 1A1A Mission And Other Flight Operations	4,982,715	4,429,832	1,839,918	6,269,750	4,027,490	1,604,987	5,632,477	U
1804N	020 1A2A Fleet Air Training	125,395	81,345	3,453	84,798	73,957	3,012	76,969	U
1804N	030 1A3A Aviation Technical Data & Engineering Services	55,230	38,932	1,400	40,332	35,396	1,221	36,617	U
1804N	040 1A4A Air Operations And Safety Support	136,777	100,485	26,837	127,322	91,358	23,410	114,768	U
1804N	050 1A4N Air Systems Support	513,112	355,520	44,567	400,087	323,230	38,876	362,106	U
1804N	060 1A5A Aircraft Depot Maintenance	1,293,148	1,221,410	233,114	1,454,524	1,110,475	203,349	1,313,824	U
1804N	070 1A6A Aircraft Depot Operations Support	35,036	27,448		27,448	24,955		24,955	U
1804N	080 1A9A Aviation Logistics								U
	Total Air Operations	7,141,413	6,254,972	2,149,289	8,404,261	5,686,861	1,874,855	7,561,716	
Ship O	perations								
1804N	090 1B1B Mission And Other Ship Operations	4,550,975	3,696,913	1,151,465	4,848,378	3,361,139	1,004,440	4,365,579	U
1804N	100 1B2B Ship Operations Support & Training	717,586	728,983	27,472	756,455	662,773	23,964	686,737	U
1804N	110 1B4B Ship Depot Maintenance	6,265,286	4,761,670	1,266,556	6,028,226	4,329,189	1,104,835	5,434,024	U
1804N	120 1B5B Ship Depot Operations Support	1,180,711	1,344,844		1,344,844	1,222,698		1,222,698	U
	Total Ship Operations	12,714,558	10,532,410	2,445,493	12,977,903	9,575,799	2,133,239	11,709,038	
Combat	Operations/Support								
1804N	130 1C1C Combat Communications	695,359	615,069	38,468	653,537	559,205	33,556	592,761	U
1804N	140 1C2C Electronic Warfare	79,898	89,340	,	89,340	81,226	,	81,226	
1804N	150 1C3C Space Systems And Surveillance	201,871	177,397		177,397	161,285		161,285	
1804N	160 1C4C Warfare Tactics	474,110	416,068	82,801	498,869	378,278	72,229	450,507	
1804N	170 1C5C Operational Meteorology And	343,674	316,525	24,855	341,380	287,776	21,681	309,457	
	Oceanography	,	,	,	•	•	•	•	
1804N	180 1C6C Combat Support Forces	2,474,781	1,083,618	2,737,727	3,821,345	985,198	2,388,159	3,373,357	U
	400 4000 - 1		4.55 0.05			4 = 0 000			

O-1P: FY 2012 President's Budget (With FY 2011 CR Adjustments), as of January 31, 2011 at 13:51:14

190 1C7C Equipment Maintenance

182,326

Page 3

154,117 U

3,208

31 Jan 2011

165,985

3,677

169,662

150,909

^{*} Reflects the FY 2011 President's Budget with an undistributed adjustment to match the Annualized Continuing Resolution funding level by appropriation.

^{**} Adjusts each budget line included in the FY 2011 President's Budget request proportionally to match the Annualized Continuing Resolution funding level for each appropriation.

Department of Defense FY 2012 President's Budget Exhibit O-1 FY 2012 President's Budget Total Obligational Authority

(Dollars in Thousands)

S

1804N Operation & Maintenance, Navy	FY 2012 Base	FY 2012 OCO	FY 2012 Total	e c
TOTAL, BA 01: Operating Forces	32,164,377	6,261,464	38,425,841	
TOTAL, BA 02: Mobilization	801,962	321,588	1,123,550	
TOTAL, BA 03: Training and Recruiting	1,810,041	75,361	1,885,402	
TOTAL, BA 04: Admin & Srvwd Activities TOTAL, BA 20: Undistributed	4,588,308	348,154	4,936,462	
Total Operation & Maintenance, Navy	39,364,688	7,006,567	46,371,255	
Details:				
Budget Activity 01: Operating Forces				
Air Operations				
1804N 010 1A1A Mission And Other Flight Operations	4,762,887	1,058,114	5,821,001	
1804N 020 1A2A Fleet Air Training	1,771,644	7,700	1,779,344	
1804N 030 1A3A Aviation Technical Data & Engineering Services	46,321	9,200	55,521	Ū
1804N 040 1A4A Air Operations And Safety Support	104,751	12,934	117,685	U
1804N 050 1A4N Air Systems Support	431,576	39,566	471,142	U
1804N 060 1A5A Aircraft Depot Maintenance	1,030,303	174,052	1,204,355	
1804N 070 1A6A Aircraft Depot Operations Support	37,403	1,586	38,989	
1804N 080 1A9A Aviation Logistics	238,007	•	288,859	U
Total Air Operations	8,422,892	1,354,004	9,776,896	
Ship Operations				
1804N 090 1B1B Mission And Other Ship Operations	3,820,186	1,132,948	4,953,134	U
1804N 100 1B2B Ship Operations Support & Training	734,866	26,822	761,688	U
1804N 110 1B4B Ship Depot Maintenance	4,972,609	998,172	5,970,781	U
1804N 120 1B5B Ship Depot Operations Support	1,304,271		1,304,271	U
Total Ship Operations	10,831,932	2,157,942	12,989,874	
Combat Operations/Support				
1804N 130 1C1C Combat Communications	583,659	26,533	610,192	
1804N 140 1C2C Electronic Warfare	97,011		97,011	
1804N 150 1C3C Space Systems And Surveillance	162,303		162,303	
1804N 160 1C4C Warfare Tactics	423,187	22,657	445,844	
1804N 170 1C5C Operational Meteorology And	320,141	28,141	348,282	U
Oceanography	4 084 455			
1804N 180 1C6C Combat Support Forces	1,076,478		3,009,118	
1804N 190 1C7C Equipment Maintenance	187,037	19,891	206,928	Ű

O-1P: FY 2012 President's Budget (With FY 2011 CR Adjustments), as of January 31, 2011 at 13:51:14

Page 3A

Department of Defense FY 2012 President's Budget Exhibit O-1 FY 2012 President's Budget Total Obligational Authority (Dollars in Thousands)

1804N (Operation & Maintenance, Navy	FY 2010 (Base & OCO)	FY 2011 Base Request with CR Adj*	FY 2011 OCO Request with CR Adj*	FY 2011 Total Request with CR Adj*	FY 2011 Annualized CR Base**	FY 2011 Annualized CR OCO**	FY 2011 Annualized CR Total**	
1804N	200 1C8C Depot Operations Support	4,575	2,836		2,836	2,578		2,578	U
1804N	210 1CCH Combatant Commanders Core Operations	190,112	208,250	7,000	215,250	189,336	6,106	195,442	
1804N	220 1CCM Combatant Commanders Direct Mission Support	283,736	274,071	7,455	281,526	249,178	6,503	255,681	U
	Total Combat Operations/Support	4,930,442	3,349,159	2,901,983	6,251,142	3,044,969	2,531,442	5,576,411	
Weapon	s Support								
1804N	230 1D1D Cruise Missile	126,775	130,219		130,219	118,392		118,392	U
1804N	240 1D2D Fleet Ballistic Missile	1,108,483	1,138,418		1,138,418	1,035,021		1,035,021	
1804N	250 1D3D In-Service Weapons Systems Support	136,573	89,184	99,118	188,302	81,084	86,462	167,546	
1804N	260 1D4D Weapons Maintenance	551,799	459,561	82,519	542,080	417,821	71,983	489,804	
1804N	270 1D7D Other Weapon Systems Support	348,727	366,751	16,938	383,689	333,441	14,775	348,216	U
	Total Weapons Support	2,272,357	2,184,133	198,575	2,382,708	1,985,759	173,220	2,158,979	
Base Si	upport								
1804N	280 BSIT Enterprise Information	973,127	820,507	10,350	830,857	745,984	9,028	755,012	U
1804N	290 BSM1 Sustainment, Restoration And Modernization	1,814,916	1,900,386	28,250	1,928,636	1,727,782	24,643	1,752,425	U
1804N	300 BSS1 Base Operating Support	4,391,125	4,502,857	381,749	4,884,606	4,093,882	333,005	4,426,887	U
	Total Base Support	7,179,168	7,223,750	420,349	7,644,099	6,567,648	366,676	6,934,324	
To	tal, BA 01: Operating Forces	34,237,938	29,544,424	8,115,689	37,660,113	26,861,036	7,079,432	33,940,468	
Budget	Activity 02: Mobilization								
Ready 1	Reserve And Prepositioning Force								
1804N	310 2A1F Ship Prepositioning And Surge	410,811	424,047	27,300	451,347	385,533	23,814	409,347	IJ
100111	Total Ready Reserve And Prepositioning Force	410,811	424,047	27,300	451,347	385,533	23,814	409,347	Ü
Activa	tions/Inactivations								
1804N	320 2B1G Aircraft Activations/Inactivations	6,587	7,593		7,593	6,903		6,903	U
1804N	330 2B2G Ship Activations/Inactivations	208,988	177,482		177,482	161,362		161,362	
	Total Activations/Inactivations	215,575	185,075		185,075	168,265		168,265	
Mobili	zation Preparation								
1804N	340 2C1H Expeditionary Health Services Systems	26,850	70,990	4,400	75,390	64,542	3,838	68,380	U
1804N	350 2C2H Industrial Readiness	2,257	2,707	,	2,707	2,461	-,	2,461	

O-1P: FY 2012 President's Budget (With FY 2011 CR Adjustments), as of January 31, 2011 at 13:51:14

^{*} Reflects the FY 2011 President's Budget with an undistributed adjustment to match the Annualized Continuing Resolution funding level by appropriation.

^{**} Adjusts each budget line included in the FY 2011 President's Budget request proportionally to match the Annualized Continuing Resolution funding level for each appropriation.

Department of Defense FY 2012 President's Budget Exhibit O-1 FY 2012 President's Budget Total Obligational Authority

(Dollars in Thousands)

1804N (Operation & Maintenance, Navy	FY 2012 Base	FY 2012 OCO	FY 2012 Total	S e c
1804N	200 1C8C Depot Operations Support	4,352		4,352	U
1804N	210 1CCH Combatant Commanders Core Operations	103,830	5,465	109,295	
1804N	220 1CCM Combatant Commanders Direct Mission Support	180,800	2,093	182,893	U
	Total Combat Operations/Support	3,138,798	2,037,420	5,176,218	
Weapon	s Support				
1804N	230 1D1D Cruise Missile	125,333		125,333	
1804N		1,209,410		1,209,410	
1804N		99,063	125,460	224,523	
1804N		450,454	201,083	651,537	
1804N	270 1D7D Other Weapon Systems Support	358,002	1,457	359,459	
	Total Weapons Support	2,242,262	328,000	2,570,262	
Base St					
1804N	280 BSIT Enterprise Information	971,189	5,095	976,284	
1804N	290 BSM1 Sustainment, Restoration And Modernization	1,946,779	26,793	1,973,572	Ū
1804N	300 BSS1 Base Operating Support	4,610,525	352,210	4,962,735	U
	Total Base Support	7,528,493	384,098	7,912,591	
To	tal, BA 01: Operating Forces	32,164,377	6,261,464	38,425,841	
Budget	Activity 02: Mobilization				
Ready 1	Reserve And Prepositioning Force				
1804N	310 2A1F Ship Prepositioning And Surge	493,326	29,010	522,336	U
	Total Ready Reserve And Prepositioning Force	493,326	29,010	522,336	
Activa	tions/Inactivations				
1804N	320 2B1G Aircraft Activations/Inactivations	6,228		6,228	U
1804N	330 2B2G Ship Activations/Inactivations	205,898		205,898	U
	Total Activations/Inactivations	212,126		212,126	
Mobili:	zation Preparation				
1804N	340 2C1H Expeditionary Health Services Systems	68,634	34,300	102,934	U
1804N	350 2C2H Industrial Readiness	2,684		2,684	U

O-1P: FY 2012 President's Budget (With FY 2011 CR Adjustments), as of January 31, 2011 at 13:51:14

Page 4A

Department of Defense FY 2012 President's Budget Exhibit O-1 FY 2012 President's Budget Total Obligational Authority

(Dollars in Thousands)

1804M 360 2C3H coart chard support 25,004 23,425 254,461 278,306 21,679 221,970 243,649 V Total Mobilization Preparation 54,201 97,542 258,861 356,403 88,682 225,808 314,490 V Total, Nobilization Preparation 680,587 706,664 286,161 992,825 642,800 249,622 892,102 V Total, Nobilization 249,642	1804N (Operation & Maintenance, Navy	FY 2010 (Base & OCO)	FY 2011 Base Request with CR Adj*	FY 2011 OCO Request with CR Adj*	FY 2011 Total Request with CR Adj*	FY 2011 Annualized CR Base**	FY 2011 Annualized CR OCO**	FY 2011 Annualized CR Total**	
Accession Training Accession Training Accession Training 1804N 370 3ALJ Officer Acquisition 145,930 141,057 141,057 128,245 0 1804N 370 3ALJ Officer Acquisition 145,930 141,057 10,853 9,867 9,867 0 1804N 390 3AJR Reserve Officers Training Corps 132,892 143,504 143,504 130,470 0 Total Accession Training 289,259 295,414 268,582 268,582 Basic Skills And Advanced Training 599,279 533,004 81,454 614,589 484,594 71,054 555,648 0 1804N 400 3BLK Specialized Skill Training 599,279 533,004 81,454 614,589 484,594 71,054 555,648 0 1804N 400 3BLK Specialized Skill Training 1,437,583 1,538,171 1,398,466 1,398,466 1,398,466 1 1804N 400 3BLK Professional Development Education 172,013 162,844 162,844 148,054 184,054 1804N 400 3BLK Professional Development Education 172,013 162,844 162,844 148,054 184,054 1804N 400 3BLK Professional Development Education 172,013 162,844 162,844 148,054 184,054 1804N 400 3BLK Professional Development Education 172,013 162,844 162,844 148,054 184,054 1804N 400 3BLK Professional Development Education 172,013 162,844 162,844 148,054 180,054	1804N		,	•	•			,	,	U
Accession Training 1804N 370 3AlJ Officer Acquisition 145,930 141,057 128,245 128,245 128,245 1804N 390 3A2J Reserve Officers Training 10,437 10,853 10,853 9,867 9,867 U 1804N 390 3A3J Reserve Officers Training Corps 132,892 143,504 143,504 130,470 130,470 U Total Accession Training 8asic Skills and Advanced Training 1804N 400 38LK Specialized Skill Training 593,979 533,004 81,454 614,458 484,594 71,054 555,648 U 1804N 400 38LK Specialized Skill Training 593,979 533,004 81,454 614,458 484,594 71,054 555,648 U 1804N 400 38LK Training 89100 172,013 162,844 162,844 148,054 148,054 U 1804N 400 38LK Training Support 160,066 172,153 5,400 176,553 155,608 4,710 160,384 U 1804N 400 38LK Training & Education 172,013 162,844 162,844 148,054 148,054 U 1804N 440 3CIL Recruiting And Advanced Training 2,363,641 2,405,172 86,854 2,492,026 2,186,722 75,764 2,262,886 Recruiting And Other Training & Education 149,734 145,560 145,560 132,339 132,339 U 1804N 440 3CIL Recruiting And Advanced Training 101,259 109,865 99,886 99,886 99,886 U 1804N 460 3C3L Civilian Rducation Ad Training 101,259 109,865 109,865 99,886 99,886 U 1804N 460 3C4L Civilian Rducation Ad Training 551,026 567,081 557,081 515,574 515,574 515,574 515,574 515,574 518,040 190,04	Tot	cal, BA 02: Mobilization	680,587	706,664	286,161	992,825	642,480	249,622	892,102	
1804N 370 3ALJ Officer Acquisition 145,930 141,057 128,245 128,245 128,245 1804N 390 3ALJ Reserve Officers Training 10,472 10,853 9,867 9,867 0,867 130,470 140,480 140,584 143,594 143,594 143,594 143,594 143,594 143,594 143,594 143,594 143,594 143,594 143,594 143,594 143,594 143,594 143,594 143,594 143,594 143,594 143,594 144,594 144,594 144,594 144,994 14	Budget	Budget Activity 03: Training and Recruiting								
1804N 380 3A2J Recruit Training 10,437 10,853 10,853 9,867 130,470 1004N 289,259 295,414 295,414 268,582 268,5	Access	on Training								
1804N 390 3A37 Reserve Officers Training Corps 132,892 143,504 295,414 268,582 268,582 268,582 289,259 295,414 295,414 268,582 268,582 268,582 288,259 295,414 295,414 268,582 268,582 268,582 288,259 288,259 295,414 289,214 289,214 288,282 288	1804N	370 3AlJ Officer Acquisition	145,930	141,057		141,057	128,245		128,245	U
Rasic Skills And Advanced Training 289,259 295,414 295,414 268,582 268,582	1804N	380 3A2J Recruit Training	10,437	10,853		10,853	9,867		9,867	U
Basic Skills And Advanced Training 1804N 400 3B1K Specialized Skill Training 593,979 533,004 81,454 614,458 484,594 71,054 555,648 U 1804N 410 3B2K Flight Training 1,437,583 1,538,171 1,538,171 1,398,466 1,398,466 U 1804N 420 3B3K Professional Development Education 172,013 162,844 162,844 148,054 148,054 180,	1804N	390 3A3J Reserve Officers Training Corps	132,892	143,504		143,504	130,470		130,470	U
1804N 400 3BLK Specialized Skill Training 593,979 533,004 81,454 614,458 484,594 71,054 555,648 U 1804N 410 3BLK Flight Training 1,437,583 1,538,171 1,538,171 1,398,466 1,398,466 U 1804N 420 3B3K Professional Development Education 172,013 162,844 148,054 148,054 148,054 U 1804N 430 3B4K Training Support 160,066 171,153 5,400 176,553 155,608 4,710 160,318 U Total Basic Skills And Advanced Training 2,363,641 2,405,172 86,854 2,492,026 2,186,722 75,764 2,262,486 Recruiting And Other Training & Education 149,734 145,560 145,560 145,560 132,339		Total Accession Training	289,259	295,414		295,414	268,582		268,582	
1804N 410 3BZK Flight Training 1,437,583 1,538,171 1,538,171 1,398,466 1,398,466 1,398,466 1,898,486 1,898,486 1,898,486 1,898	Basic S	Skills And Advanced Training								
1804N 420 3B3K Professional Development Education 172,013 162,844 162,844 148,054 148,054 148,054 1804N 430 3B4K Training Support 160,066 171,153 5,400 176,553 155,608 4,710 160,318 U Total Basic Skills And Advanced Training 2,363,641 2,405,172 86,854 2,492,026 2,186,722 75,764 2,262,486 Recruiting And Other Training & Education 1804N 440 3ClL Recruiting And Advertising 247,385 261,287 261,287 237,555 237,555 U 1804N 450 3ClL Otivitian Education And Training 101,259 109,865 109,865 99,886 99,886 99,886 99,886 1804N 470 3C5L Junior ROTC 52,648 50,369 50,369 45,794 45,794 U Total Recruiting And Other Training & Education 551,026 567,081 567,081 515,574 515,574 Total, BA 03: Training and Recruiting 3,203,926 3,267,667 86,854 3,354,521 2,970,878 75,764 3,046,642 Budget Activity 04: Admin & Srvwd Activities Servicewide Support 824,816 829,010 4,265 833,275 753,715 3,720 757,435 U 1804N 480 4AlM Administration 824,816 829,010 4,265 833,275 753,715 3,720 757,435 U 1804N 490 4AlM Rainistration 118,736 118,736 118,838 450 119,288 108,044 393 108,437 U Management 1804N 510 4A4M Military Manpower And Personnel 211,558 194,775 11,214 205,989 177,084 9,782 186,866 U Management 1804N 520 4A5M Other Personnel Support 296,941 282,580 2,706 285,286 256,915 2,360 259,275 U	1804N	400 3B1K Specialized Skill Training	593,979	533,004	81,454	614,458	484,594	71,054	555,648	U
1804N 420 3B3K Professional Development Education 172,013 162,844 162,844 148,054 148,054 148,054 180 N 130 3B4K Training Support 160,066 171,153 5,400 176,553 155,608 4,710 160,318 U Total Basic Skills And Advanced Training 2,363,641 2,405,172 86,854 2,492,026 2,186,722 75,764 2,262,486 Recruiting And Other Training & Education 180 N 440 3C1L Recruiting And Advertising 247,385 261,287 261,287 237,555 237,555 U 180 N 450 3C3L Off-Duty And Voluntary Education 149,734 145,560 145,560 132,339 U 180 N 460 3C4L Civilian Education And Training 101,259 109,865 109,865 99,886 99,886 99,886 U 180 N 470 3C5L Junior ROTC 52,648 50,369 50,369 45,794 45,794 U Total Recruiting And Other Training & Education 551,026 567,081 567,081 515,574 515,574 Total, BA 03: Training and Recruiting 3,203,926 3,267,667 86,854 3,354,521 2,970,878 75,764 3,046,642 Servicewide Support Servicewide Support Servicewide Support Servicewide Support 180 N 480 4Alm Administration 824,816 829,010 4,265 833,275 753,715 3,720 757,435 U 180 N 500 4Alm Civilian Manpower And Personnel 11,337 7,632 467 8,099 6,939 407 7,346 U 180 N 500 4Alm Civilian Manpower And Personnel 211,558 194,775 11,214 205,989 177,084 9,782 186,866 U Management Support 296,941 282,580 2,706 285,286 256,915 2,360 259,275 U 180 N 500 4Alm Military Manpower And Personnel 296,941 282,580 2,706 285,286 256,915 2,360 259,275 U 180 N 500 4Alm Military Manpower And Personnel 296,941 282,580 2,706 285,286 256,915 2,360 259,275 U 180 N 500 4Alm Military Manpower And Personnel 296,941 282,580 2,706 285,286 256,915 2,360 259,275 U 180 N 500 4Alm Military Manpower And Personnel 296,941 282,580 2,706 285,286 256,915 2,360 259,275 U 180 N 200 N 200 N 200 N 200 N 200 N 200 N	1804N	410 3B2K Flight Training	1,437,583	1,538,171		1,538,171	1,398,466		1,398,466	U
Recruiting And Other Training & Education 247,385 261,287 261,287 237,555 U 1804N 440 3ClL Recruiting And Advertising 247,385 261,287 261,287 237,555 U 1804N 450 3ClL Civilian Education 149,734 145,560 145,560 132,339 132,339 U 1804N 450 3ClL Civilian Education And Training 101,259 109,865 109,865 99,886 99,886 U 1804N 470 3C5L Junior ROTC 52,648 50,369 50,369 45,794 45,794 U Total Recruiting And Other Training & Education 551,026 567,081 567,081 515,574 515,574 Total, BA 03: Training and Recruiting 3,203,926 3,267,667 86,854 3,354,521 2,970,878 75,764 3,046,642 Servicewide Support Servicewi	1804N	420 3B3K Professional Development Education	172,013	162,844		162,844	148,054			
Recruiting And Other Training & Education 1804N 440 3C1L Recruiting And Advertising 247,385 261,287 261,287 237,555 237,555 U 1804N 450 3C3L Off-Duty And Voluntary Education 149,734 145,560 145,560 132,339 132,339 U 1804N 460 3C4L Civilian Education And Training 101,259 109,865 109,865 99,886 99,886 U 1804N 470 3C5L Junior ROTC 52,648 50,369 50,369 45,794 45,794 U Total Recruiting And Other Training & Education 551,026 567,081 567,081 515,574 515,574 Total, BA 03: Training and Recruiting 3,203,926 3,267,667 86,854 3,354,521 2,970,878 75,764 3,046,642 Budget Activity 04: Admin & Srvwd Activities Servicewide Support 1804N 480 4A1M Administration 824,816 829,010 4,265 833,275 753,715 3,720 757,435 U 1804N 490 4A2M External Relations 11,337 7,632 467 8,099 6,939 407 7,346 U 1804N 500 4A3M Civilian Manpower And Personnel 118,736 118,838 450 119,288 108,044 393 108,437 U Management 1804N 510 4A4M Military Manpower And Personnel 211,558 194,775 11,214 205,989 177,084 9,782 186,866 U Management 1804N 520 4A5M Other Personnel Support 296,941 282,580 2,706 285,286 256,915 2,360 259,275 U	1804N	430 3B4K Training Support	160,066	171,153	5,400	176,553	155,608	4,710	160,318	U
1804N 440 3C1L Recruiting And Advertising 247,385 261,287 261,287 237,555 U 1804N 450 3C3L Off-Duty And Voluntary Education 149,734 145,560 145,560 132,339 132,339 U 1804N 460 3C4L Civilian Education And Training 101,259 109,865 109,865 99,886 99,886 U 1804N 470 3C5L Junior ROTC 52,648 50,369 50,369 45,794 45,794 U Total Recruiting And Other Training & Education 551,026 567,081 567,081 515,574 515,574 Total, BA 03: Training and Recruiting 3,203,926 3,267,667 86,854 3,354,521 2,970,878 75,764 3,046,642 Budget Activity 04: Admin & Srvwd Activities Servicewide Support 1804N 480 4A1M Administration 82,4816 829,010 4,265 833,275 753,715 3,720 757,435 U 1804N 490 4A2M External Relations 11,337 7,632 467 8,099 6,939 407 7,346 U 1804N 490 4A3M Civilian Manpower And Personnel 118,736 118,838 450 119,288 108,044 393 108,437 U Management 1804N 510 4A4M Military Manpower And Personnel 211,558 194,775 11,214 205,989 177,084 9,782 186,866 U Management 1804N 520 4A5M Other Personnel Support 296,941 282,580 2,706 285,286 256,915 2,360 259,275 U										
1804N 450 3C3L Off-Duty And Voluntary Education 149,734 145,560 145,560 132,339 132,339 U 1804N 450 3C4L Civilian Education And Training 101,259 109,865 109,865 99,886 99,886 99,886 1804N 470 3C5L Junior ROTC 52,648 50,369 50,369 45,794 U Total Recruiting And Other Training & Education 551,026 567,081 567,081 515,574 515,574 Total, BA 03: Training and Recruiting 3,203,926 3,267,667 86,854 3,354,521 2,970,878 75,764 3,046,642 Budget Activity 04: Admin & Srvwd Activities Servicewide Support 1804N 480 4A1M Administration 824,816 829,010 4,265 833,275 753,715 3,720 757,435 U 1804N 490 4A2M External Relations 11,337 7,632 467 8,099 6,939 407 7,346 U 1804N 500 4A3M Civilian Manpower And Personnel 118,736 118,838 450 119,288 108,044 393 108,437 U Management 1804N 510 4A4M Military Manpower And Personnel 211,558 194,775 11,214 205,989 177,084 9,782 186,866 U Management 1804N 520 4A5M Other Personnel Support 296,941 282,580 2,706 285,286 256,915 2,360 259,275 U	Recruit	ing And Other Training & Education								
1804N 460 3C4L Civilian Education And Training 101,259 109,865 109,865 99,886 99,886 U 1804N 470 3C5L Junior ROTC 52,648 50,369 50,369 45,794 45,794 U Total Recruiting And Other Training & Education 551,026 567,081 567,081 515,574 Total, BA 03: Training and Recruiting 3,203,926 3,267,667 86,854 3,354,521 2,970,878 75,764 3,046,642 Budget Activity 04: Admin & Srvwd Activities Servicewide Support 1804N 480 4AlM Administration 824,816 829,010 4,265 833,275 753,715 3,720 757,435 U 1804N 490 4A2M External Relations 11,337 7,632 467 8,099 6,939 407 7,346 U 1804N 500 4A3M Civilian Manpower And Personnel 118,736 118,838 450 119,288 108,044 393 108,437 U Management 1804N 510 4A4M Military Manpower And Personnel 211,558 194,775 11,214 205,989 177,084 9,782 186,866 U Management 1804N 520 4A5M Other Personnel Support 296,941 282,580 2,706 285,286 256,915 2,360 259,275 U	1804N	440 3C1L Recruiting And Advertising	247,385	261,287		261,287	237,555		237,555	U
1804N 460 3C4L Civilian Education And Training 101,259 109,865 109,865 99,886 99,886 U 1804N 470 3C5L Junior ROTC 52,648 50,369 50,369 45,794 45,794 U Total Recruiting And Other Training & Education 551,026 567,081 567,081 515,574 Total, BA 03: Training and Recruiting 3,203,926 3,267,667 86,854 3,354,521 2,970,878 75,764 3,046,642 Budget Activity 04: Admin & Srvwd Activities Servicewide Support 1804N 480 4AlM Administration 824,816 829,010 4,265 833,275 753,715 3,720 757,435 U 1804N 490 4A2M External Relations 11,337 7,632 467 8,099 6,939 407 7,346 U 1804N 500 4A3M Civilian Manpower And Personnel 118,736 118,838 450 119,288 108,044 393 108,437 U Management 1804N 510 4A4M Military Manpower And Personnel 211,558 194,775 11,214 205,989 177,084 9,782 186,866 U Management 1804N 520 4A5M Other Personnel Support 296,941 282,580 2,706 285,286 256,915 2,360 259,275 U	1804N		149,734	145,560		145,560	132,339		132,339	U
1804N 470 3C5L Junior ROTC Total Recruiting And Other Training & Education 52,648 50,369 50,369 567,081 515,574 Total, BA 03: Training and Recruiting 3,203,926 3,267,667 86,854 3,354,521 2,970,878 75,764 3,046,642 Budget Activity 04: Admin & Srvwd Activities Servicewide Support 1804N 480 4A1M Administration 1804N 480 4A2M External Relations 11,337 7,632 467 8,099 6,939 45,794 45,794 45,794 45,794 467 8,099 6,939 407 7,346 U Management 1804N 510 4A4M Military Manpower And Personnel 1818,736 118,838 450 119,288 108,044 393 108,437 U Management 1804N 520 4A5M Other Personnel Support 296,941 282,580 2,706 285,286 256,915 2,360 259,275 U	1804N		101,259	109,865		109,865	99,886		99,886	U
Total Recruiting And Other Training & Education 551,026 567,081 567,081 515,574 515,574 Total, BA 03: Training and Recruiting 3,203,926 3,267,667 86,854 3,354,521 2,970,878 75,764 3,046,642 Budget Activity 04: Admin & Srvwd Activities Servicewide Support 1804N 480 4AlM Administration 824,816 829,010 4,265 833,275 753,715 3,720 757,435 U 1804N 490 4A2M External Relations 11,337 7,632 467 8,099 6,939 407 7,346 U 1804N 500 4A3M Civilian Manpower And Personnel 118,736 118,838 450 119,288 108,044 393 108,437 U Management 1804N 510 4A4M Military Manpower And Personnel 211,558 194,775 11,214 205,989 177,084 9,782 186,866 U Management 1804N 520 4A5M Other Personnel Support 296,941 282,580 2,706 285,286 256,915 2,360 259,275 U	1804N	470 3C5L Junior ROTC	52.648	50.369		50.369	45.794			
Budget Activity 04: Admin & Srvwd Activities Servicewide Support 1804N 480 4A1M Administration 824,816 829,010 4,265 833,275 753,715 3,720 757,435 U 1804N 490 4A2M External Relations 11,337 7,632 467 8,099 6,939 407 7,346 U 1804N 500 4A3M Civilian Manpower And Personnel 118,736 118,838 450 119,288 108,044 393 108,437 U Management 1804N 510 4A4M Military Manpower And Personnel 211,558 194,775 11,214 205,989 177,084 9,782 186,866 U Management 1804N 520 4A5M Other Personnel Support 296,941 282,580 2,706 285,286 256,915 2,360 259,275 U			•	•						
Servicewide Support 1804N 480 4AlM Administration 824,816 829,010 4,265 833,275 753,715 3,720 757,435 U 1804N 490 4A2M External Relations 11,337 7,632 467 8,099 6,939 407 7,346 U 1804N 500 4A3M Civilian Manpower And Personnel 118,736 118,838 450 119,288 108,044 393 108,437 U Management 1804N 510 4A4M Military Manpower And Personnel 211,558 194,775 11,214 205,989 177,084 9,782 186,866 U Management 1804N 520 4A5M Other Personnel Support 296,941 282,580 2,706 285,286 256,915 2,360 259,275 U	Tot	tal, BA 03: Training and Recruiting	3,203,926	3,267,667	86,854	3,354,521	2,970,878	75,764	3,046,642	
1804N 480 4AlM Administration 824,816 829,010 4,265 833,275 753,715 3,720 757,435 U 1804N 490 4A2M External Relations 11,337 7,632 467 8,099 6,939 407 7,346 U 1804N 500 4A3M Civilian Manpower And Personnel 118,736 118,838 450 119,288 108,044 393 108,437 U Management 1804N 510 4A4M Military Manpower And Personnel 211,558 194,775 11,214 205,989 177,084 9,782 186,866 U Management 1804N 520 4A5M Other Personnel Support 296,941 282,580 2,706 285,286 256,915 2,360 259,275 U	Budget	Activity 04: Admin & Srvwd Activities								
1804N 480 4AlM Administration 824,816 829,010 4,265 833,275 753,715 3,720 757,435 U 1804N 490 4A2M External Relations 11,337 7,632 467 8,099 6,939 407 7,346 U 1804N 500 4A3M Civilian Manpower And Personnel 118,736 118,838 450 119,288 108,044 393 108,437 U Management 1804N 510 4A4M Military Manpower And Personnel 211,558 194,775 11,214 205,989 177,084 9,782 186,866 U Management 1804N 520 4A5M Other Personnel Support 296,941 282,580 2,706 285,286 256,915 2,360 259,275 U	Service	ewide Support								
1804N 490 4A2M External Relations 11,337 7,632 467 8,099 6,939 407 7,346 U 1804N 500 4A3M Civilian Manpower And Personnel 118,736 118,838 450 119,288 108,044 393 108,437 U Management 1804N 510 4A4M Military Manpower And Personnel 211,558 194,775 11,214 205,989 177,084 9,782 186,866 U Management 1804N 520 4A5M Other Personnel Support 296,941 282,580 2,706 285,286 256,915 2,360 259,275 U			824.816	829.010	4.265	833,275	753.715	3.720	757.435	IJ
1804N 500 4A3M Civilian Manpower And Personnel 118,736 118,838 450 119,288 108,044 393 108,437 U Management 1804N 510 4A4M Military Manpower And Personnel 211,558 194,775 11,214 205,989 177,084 9,782 186,866 U Management 1804N 520 4A5M Other Personnel Support 296,941 282,580 2,706 285,286 256,915 2,360 259,275 U			•	•	•	•			,	
Management 1804N 510 4A4M Military Manpower And Personnel 211,558 194,775 11,214 205,989 177,084 9,782 186,866 U Management 1804N 520 4A5M Other Personnel Support 296,941 282,580 2,706 285,286 256,915 2,360 259,275 U			•	•		•	•			
1804N 510 4A4M Military Manpower And Personnel 211,558 194,775 11,214 205,989 177,084 9,782 186,866 U Management 1804N 520 4A5M Other Personnel Support 296,941 282,580 2,706 285,286 256,915 2,360 259,275 U	100111		110,730	110,030	150	117,200	100,011	373	100,137	U
Management 1804N 520 4A5M Other Personnel Support 296,941 282,580 2,706 285,286 256,915 2,360 259,275 U	1804N		211,558	194,775	11,214	205,989	177,084	9,782	186,866	U
1804N 520 4A5M Other Personnel Support 296,941 282,580 2,706 285,286 256,915 2,360 259,275 U										
	1804N	520 4A5M Other Personnel Support	296,941	282,580	2,706	285,286	256,915	2,360	259,275	U
* * * * * * * * * * * * * * * * * * *	1804N	530 4A6M Servicewide Communications	435,024	503,067	28,671	531,738	457,376	25,010	482,386	U

O-1P: FY 2012 President's Budget (With FY 2011 CR Adjustments), as of January 31, 2011 at 13:51:14

Page 5

^{*} Reflects the FY 2011 President's Budget with an undistributed adjustment to match the Annualized Continuing Resolution funding level by appropriation.

^{**} Adjusts each budget line included in the FY 2011 President's Budget request proportionally to match the Annualized Continuing Resolution funding level for each appropriation.

Department of Defense FY 2012 President's Budget Exhibit O-1 FY 2012 President's Budget Total Obligational Authority

(Dollars in Thousands)

1804N Operation & Maintenance, Navy	FY 2012 Base	FY 2012 OCO	FY 2012 Total	S e c
1804N 360 2C3H Coast Guard Support Total Mobilization Preparation	25,192	258,278 292,578	283,470	U
Total Modifization Preparation	90,510	292,578	389,088	
Total, BA 02: Mobilization	801,962	321,588	1,123,550	
Budget Activity 03: Training and Recruiting				
Accession Training				
1804N 370 3AlJ Officer Acquisition	147,540		147,540	TT
1804N 380 3A2J Recruit Training	10,655		10,655	
1804N 390 3A3J Reserve Officers Training Corps			151,147	
Total Accession Training	309,342		309,342	
, and the second				
Basic Skills And Advanced Training				
1804N 400 3B1K Specialized Skill Training	594,799	69,961	,	
1804N 410 3B2K Flight Training	9,034		9,034	
1804N 420 3B3K Professional Development Education			173,452	U
1804N 430 3B4K Training Support	168,025	5,400 75,361	173,425	U
Total Basic Skills And Advanced Training	945,310	75,361	1,020,671	
Recruiting And Other Training & Education				
1804N 440 3C1L Recruiting And Advertising	254,860		254,860	TT
1804N 450 3C3L Off-Duty And Voluntary Education			140,279	
1804N 460 3C4L Civilian Education And Training	107,561		107,561	
1804N 470 3C5L Junior ROTC	52,689		52,689	
Total Recruiting And Other Training & Education			555,389	
Total, BA 03: Training and Recruiting	1,810,041	75,361	1,885,402	
Budget Activity 04: Admin & Srvwd Activities				
Servicewide Support				
1804N 480 4A1M Administration	754,483	2,348	756,831	TT
1804N 490 4A2M External Relations	14,275	•	14,275	
1804N 500 4A3M Civilian Manpower And Personnel			112,616	
Management	112,010		112,010	O
1804N 510 4A4M Military Manpower And Personnel	216.483	6,142	222.625	IJ
Management	210,100	0,112	222,323	0
1804N 520 4A5M Other Personnel Support	282,295	5,849	288,144	IJ
1804N 530 4A6M Servicewide Communications	534.873	28,511	563,384	IJ
	551,575	20,011	303,301	_

O-1P: FY 2012 President's Budget (With FY 2011 CR Adjustments), as of January 31, 2011 at 13:51:14

Page 5A

Department of Defense FY 2012 President's Budget Exhibit O-1 FY 2012 President's Budget Total Obligational Authority

al Obligational Authority 31 Jan 2011 (Dollars in Thousands)

1804N (Operation & Maintenance, Navy	FY 2010 (Base & OCO)	FY 2011 Base Request with CR Adj*	FY 2011 OCO Request with CR Adj*	FY 2011 Total Request with CR Adj*	FY 2011 Annualized CR Base**	FY 2011 Annualized CR OCO**	FY 2011 Annualized CR Total**	
1804N	540 4A8M Medical Activities	21,548							U
	Total Servicewide Support	1,919,960	1,935,902	47,773	1,983,675	1,760,073	41,672	1,801,745	
Logist	ics Operations And Technical Support								
1804N	550 4B1N Servicewide Transportation	423,768	230,294	300,868	531,162	209,377	262,452	471,829	U
1804N	560 4B2E Environmental Programs	285,681							U
1804N	570 4B2N Planning, Engineering And Design	247,959	259,990		259,990	236,376		236,376	U
1804N	580 4B3N Acquisition And Program Management	783,833	868,069	6,091	874,160	789,226	5,313	794,539	U
1804N	590 4B5N Hull, Mechanical And Electrical Support	59,188	55,217		55,217	50,202		50,202	U
1804N	600 4B6N Combat/Weapons Systems	16,341	19,053		19,053	17,323		17,323	U
1804N	610 4B7N Space And Electronic Warfare Systems	70,103	77,702	2,153	79,855	70,645	1,878	72,523	U
	Total Logistics Operations And Technical Suppor	1,886,873	1,510,325	309,112	1,819,437	1,373,149	269,643	1,642,792	
Invest	igations And Security Programs								
1804N	620 4C1P Naval Investigative Service	559,411	549,484	78,464	627,948	499,577	68,445	568,022	U
	Total Investigations And Security Programs	559,411	549,484	78,464	627,948	499,577	68,445	568,022	
Support	t Of Other Nations								
1804N	680 4D1Q International Headquarters And Agencies	4,885	5,567		5,567	5,060		5,060	U
	Total Support Of Other Nations	4,885	5,567		5,567	5,060		5,060	
Cancel	led Accounts								
1804N	690 4EMM Cancelled Account Adjustments	3,553							U
1804N	700 4EPJ Judgement Fund	400							U
	Total Cancelled Accounts	3,953							
1804N	999 Classified Programs	632,020	614,275	22,581	636,856	558,484	19,700	578,184	U
Tot	tal, BA 04: Admin & Srvwd Activities	5,007,102	4,615,553	457,930	5,073,483	4,196,343	399,460	4,595,803	

O-1P: FY 2012 President's Budget (With FY 2011 CR Adjustments), as of January 31, 2011 at 13:51:14

^{*} Reflects the FY 2011 President's Budget with an undistributed adjustment to match the Annualized Continuing Resolution funding level by appropriation.

^{**} Adjusts each budget line included in the FY 2011 President's Budget request proportionally to match the Annualized Continuing Resolution funding level for each appropriation.

Department of Defense FY 2012 President's Budget Exhibit O-1 FY 2012 President's Budget Total Obligational Authority

(Dollars in Thousands)

1804N C	peration & Maintenance, Navy	FY 2012 Base	FY 2012 OCO	FY 2012 Total	S e c
1804N	540 4A8M Medical Activities				U
	Total Servicewide Support	1,915,025	42,850	1,957,875	
Logisti	cs Operations And Technical Support				
1804N 1804N	550 4B1N Servicewide Transportation 560 4B2E Environmental Programs	190,662	263,593	454,255	U U
1804N	570 4B2N Planning, Engineering And Design	,		303,636	
1804N	580 4B3N Acquisition And Program Management		17,414		
1804N	590 4B5N Hull, Mechanical And Electrical Support	54,880		54,880	Ū
1804N	600 4B6N Combat/Weapons Systems	20,687		20,687	
1804N	610 4B7N Space And Electronic Warfare Systems	68,374	1,075	69,449	U
	Total Logistics Operations And Technical Suppor	1,542,124	282,082	1,824,206	
Investi	gations And Security Programs				
1804N	620 4C1P Naval Investigative Service	572,928	6,564	579,492	U
	Total Investigations And Security Programs	572,928	6,564	579,492	
Support	Of Other Nations				
1804N	680 4D1Q International Headquarters And Agencies	5,516		5,516	U
	Total Support Of Other Nations	5,516		5,516	
Cancell	ed Accounts				
1804N	690 4EMM Cancelled Account Adjustments				U
1804N	700 4EPJ Judgement Fund				U
	Total Cancelled Accounts				
1804N	999 Classified Programs	552,715	16,658	569,373	U
Tot	al, BA 04: Admin & Srvwd Activities	4,588,308	348,154	4,936,462	

O-1P: FY 2012 President's Budget (With FY 2011 CR Adjustments), as of January 31, 2011 at 13:51:14

Page 6A

Department of Defense FY 2012 President's Budget Exhibit O-1 FY 2012 President's Budget Total Obligational Authority (Dollars in Thousands)

1804N Operation & Maintenance, Navy	FY 2010 (Base & OCO)	FY 2011 Base Request with CR Adj*	FY 2011 OCO Request with CR Adj*	_	FY 2011 Annualized CR Base**	FY 2011 Annualized CR OCO**	FY 2011 Annualized CR Total**	е
Budget Activity 20: Undistributed								
Undistributed 1804N 710 CR11 Adj to Match Continuing Resolution Total Undistributed		-3,463,571 -3,463,571	-1,142,356 -1,142,356	-4,605,927 -4,605,927				U
Total, BA 20: Undistributed		-3,463,571	-1,142,356	-4,605,927				
Total Operation & Maintenance, Navy	43,129,553	34,670,737	7,804,278	42,475,015	34,670,737	7,804,278	42,475,015	

O-1P: FY 2012 President's Budget (With FY 2011 CR Adjustments), as of January 31, 2011 at 13:51:14

^{*} Reflects the FY 2011 President's Budget with an undistributed adjustment to match the Annualized Continuing Resolution funding level by appropriation.

^{**} Adjusts each budget line included in the FY 2011 President's Budget request proportionally to match the Annualized Continuing Resolution funding level for each appropriation.

Department of Defense FY 2012 President's Budget Exhibit O-1 FY 2012 President's Budget Total Obligational Authority

al Obligational Authority 31 Jan 2011 (Dollars in Thousands)

1804N Operation & Maintenance, Navy	FY 2012 Base	FY 2012 OCO	S FY 2012 e Total c
Budget Activity 20: Undistributed			
Undistributed 1804N 710 CR11 Adj to Match Continuing Resolution Total Undistributed			U
Total, BA 20: Undistributed			
Total Operation & Maintenance, Navy	39,364,688	7,006,567	46,371,255

O-1P: FY 2012 President's Budget (With FY 2011 CR Adjustments), as of January 31, 2011 at 13:51:14

Page 7A

Department of Defense FY 2012 President's Budget Exhibit O-1 FY 2012 President's Budget Total Obligational Authority (Dollars in Thousands)

Obligational Authority 31 Jan 2011

1106N Op	peration & Maintenance, Marine Corps	FY 2010 (Base & OCO)	FY 2011 Base Request with CR Adj*	FY 2011 OCO Request with CR Adj*	FY 2011 Total Request with CR Adj*	FY 2011 Annualized CR Base**	FY 2011 Annualized CR OCO**	FY 2011 Annualized CR Total**	
TOTAL, E	BA 01: Operating Forces BA 03: Training and Recruiting BA 04: Admin & Srvwd Activities BA 20: Undistributed	8,330,231 1,020,396 976,707	4,356,570 774,974 458,796 -58,189	3,549,679 223,071 363,772 23,634	7,906,249 998,045 822,568 -34,555	4,311,224 766,908 454,019	3,569,961 224,346 365,849	7,881,185 991,254 819,868	
	Total Operation & Maintenance, Marine Corps	10,327,334	5,532,151	4,160,156	9,692,307	5,532,151	4,160,156	9,692,307	
Details	:								
Budget A	Activity 01: Operating Forces								
Expedit: 1106N 1106N 1106N	ionary Forces 010 1A1A Operational Forces 020 1A2A Field Logistics 030 1A3A Depot Maintenance Total Expeditionary Forces	2,737,312 1,752,177 499,991 4,989,480	745,678 658,616 78,891 1,483,185	2,448,572 514,748 523,250 3,486,570	3,194,250 1,173,364 602,141 4,969,755	737,916 651,761 78,070 1,467,747	2,462,562 517,689 526,240 3,506,491	3,200,478 1,169,450 604,310 4,974,238	U U
	epositioning 040 1B1B Maritime Prepositioning	71,124	72,344	7,808	80,152	71,591	7,853	79,444	TT
	050 1B2B Norway Prepositioning Total USMC Prepositioning	5,551 76,675	72,344	7,808	80,152	71,591	7,853	79,444	U
Base Sur	-	,	,	.,	23,232	/ - / -	.,,,,,	.,,	
	060 BSM1 Sustainment, Restoration, & Modernization	728,248	594,904		594,904	588,712		588,712	U
1106N	070 BSS1 Base Operating Support Total Base Support	2,535,828 3,264,076	2,206,137 2,801,041	55,301 55,301	2,261,438 2,856,342	2,183,174 2,771,886	55,617 55,617	2,238,791 2,827,503	
Tota	al, BA 01: Operating Forces	8,330,231	4,356,570	3,549,679	7,906,249	4,311,224	3,569,961	7,881,185	
Budget A	Activity 03: Training and Recruiting								
1106N	on Training 080 3A1C Recruit Training 090 3A2C Officer Acquisition Total Accession Training	16,921 536 17,457	16,096 420 16,516		16,096 420 16,516	15,928 416 16,344		15,928 416 16,344	U
1106N	kills And Advanced Training 100 3B1D Specialized Skill Training 110 3B2D Flight Training	86,815 368	91,197		91,197	90,248		90,248	U U

O-1P: FY 2012 President's Budget (With FY 2011 CR Adjustments), as of January 31, 2011 at 13:51:14

^{*} Reflects the FY 2011 President's Budget with an undistributed adjustment to match the Annualized Continuing Resolution funding level by appropriation.

^{**} Adjusts each budget line included in the FY 2011 President's Budget request proportionally to match the Annualized Continuing Resolution funding level for each appropriation.

Department of Defense FY 2012 President's Budget Exhibit O-1 FY 2012 President's Budget Total Obligational Authority

(Dollars in Thousands)

1106N Operation & Maintenance, Marine Corps	FY 2012 Base	FY 2012 OCO	FY 2012 Total	S e c
TOTAL, BA 01: Operating Forces TOTAL, BA 03: Training and Recruiting TOTAL, BA 04: Admin & Srvwd Activities TOTAL, BA 20: Undistributed	4,717,320 710,512 532,605	2,978,942 209,784 382,484	920,296	
Total Operation & Maintenance, Marine Corps	5,960,437	3,571,210	9,531,647	
Details:				
Budget Activity 01: Operating Forces				
Expeditionary Forces				
1106N 010 1A1A Operational Forces	715,196	2,069,485	2,784,681	
1106N 020 1A2A Field Logistics	677,608	575,843 251,100 2,896,428	1,253,451	
1106N 030 1A3A Depot Maintenance	190,713	251,100	441,813	
Total Expeditionary Forces	1,583,517	2,896,428	4,479,945	
USMC Prepositioning				
1106N 040 1B1B Maritime Prepositioning	101,464		101,464	U
1106N 050 1B2B Norway Prepositioning	,		,	IJ
Total USMC Prepositioning	101,464		101,464	-
David Garage				
Base Support	002 200		002 200	
1106N 060 BSM1 Sustainment, Restoration, &	823,390		823,390	U
Modernization 1106N 070 BSS1 Base Operating Support	2,208,949	00 E14	2 201 462	TT
Total Base Support	3,032,339	82,514 82,514		U
Total Base Support	3,032,339	02,514	3,114,033	
Total, BA 01: Operating Forces	4,717,320	2,978,942	7,696,262	
Budget Activity 03: Training and Recruiting				
Accession Training				
1106N 080 3A1C Recruit Training	18,280		18,280	U
1106N 090 3A2C Officer Acquisition	820		820	U
Total Accession Training	19,100		19,100	
Basic Skills And Advanced Training				
1106N 100 3B1D Specialized Skill Training	85,816		85,816	
1106N 110 3B2D Flight Training				U

O-1P: FY 2012 President's Budget (With FY 2011 CR Adjustments), as of January 31, 2011 at 13:51:14

Page 8A

Department of Defense FY 2012 President's Budget Exhibit O-1 FY 2012 President's Budget Total Obligational Authority (Dollars in Thousands)

igational Authority 31 Jan 2011

1106N (Operation & Maintenance, Marine Corps	FY 2010 (Base & OCO)	FY 2011 Base Request with CR Adj*	FY 2011 OCO Request with CR Adj*	FY 2011 Total Request with CR Adj*	FY 2011 Annualized CR Base**	FY 2011 Annualized CR OCO**	FY 2011 Annualized CR Total**	
1106N	120 3B3D Professional Development Education	28,678	32,379		32,379	32,042		32,042	U
1106N	130 3B4D Training Support Total Basic Skills And Advanced Training	574,356 690,217	319,742 443,318	223,071 223,071	542,813 666,389	316,414 438,704	224,346 224,346	540,760 663,050	U
Recruit	ting And Other Training & Education								
1106N	140 3C1F Recruiting And Advertising	240,319	233,663		233,663	231,231		231,231	U
1106N	150 3C2F Off-Duty And Voluntary Education	53,162	61,980		61,980	61,335		61,335	U
1106N	160 3C3F Junior ROTC	19,241	19,497		19,497	19,294		19,294	U
	Total Recruiting And Other Training & Education	312,722	315,140		315,140	311,860		311,860	
Tot	tal, BA 03: Training and Recruiting	1,020,396	774,974	223,071	998,045	766,908	224,346	991,254	
Budget	Activity 04: Admin & Srvwd Activities								
Service	ewide Support								
1106N	170 4A2G Special Support	343,190							U
1106N	180 4A3G Servicewide Transportation	549,611	29,569	360,000	389,569	29,261	362,057	391,318	U
1106N	190 4A4G Administration	83,906	341,657	3,772	345,429	338,101	3,792	341,893	U
1106N	200 4B3N Acquisition & Program Management		87,570		87,570	86,657		86,657	U
	Total Servicewide Support	976,707	458,796	363,772	822,568	454,019	365,849	819,868	
Tot	tal, BA 04: Admin & Srvwd Activities	976,707	458,796	363,772	822,568	454,019	365,849	819,868	
Budget	Activity 20: Undistributed								
Undist	ributed								
1106N	210 CR11 Adj to Match Continuing Resolution		-58,189	23,634	-34,555				U
	Total Undistributed		-58,189	23,634	-34,555				-
Tot	tal, BA 20: Undistributed		-58,189	23,634	-34,555				
Total (Operation & Maintenance, Marine Corps	10,327,334	5,532,151	4,160,156	9,692,307	5,532,151	4,160,156	9,692,307	

O-1P: FY 2012 President's Budget (With FY 2011 CR Adjustments), as of January 31, 2011 at 13:51:14

^{*} Reflects the FY 2011 President's Budget with an undistributed adjustment to match the Annualized Continuing Resolution funding level by appropriation.

^{**} Adjusts each budget line included in the FY 2011 President's Budget request proportionally to match the Annualized Continuing Resolution funding level for each appropriation.

Department of Defense FY 2012 President's Budget Exhibit O-1 FY 2012 President's Budget Total Obligational Authority

(Dollars in Thousands)

1106N Operation & Maintenance, Marine Corps		FY 2012 Base	FY 2012 OCO	FY 2012 Total	S e c
	120 3B3D Professional Development Education 130 3B4D Training Support Total Basic Skills And Advanced Training	33,142 324,643 443,601	209,784 209,784		
1106N 1106N	ting And Other Training & Education 140 3C1F Recruiting And Advertising 150 3C2F Off-Duty And Voluntary Education 160 3C3F Junior ROTC Total Recruiting And Other Training & Education	184,432 43,708 19,671 247,811		184,432 43,708 19,671 247,811	U U
	tal, BA 03: Training and Recruiting Activity 04: Admin & Srvwd Activities	710,512	209,784	920,296	
1106N 1106N 1106N	ewide Support 170 4A2G Special Support 180 4A3G Servicewide Transportation 190 4A4G Administration 200 4B3N Acquisition & Program Management Total Servicewide Support	405,431 91,153	376,495 5,989 382,484	411,420 91,153	U
То	tal, BA 04: Admin & Srvwd Activities	532,605	382,484	915,089	
Budget	Activity 20: Undistributed				
	ributed 210 CR11 Adj to Match Continuing Resolution Total Undistributed				Ū
То	tal, BA 20: Undistributed				
Total	Operation & Maintenance, Marine Corps	5,960,437	3,571,210	9,531,647	

O-1P: FY 2012 President's Budget (With FY 2011 CR Adjustments), as of January 31, 2011 at 13:51:14

Page 9A

Department of Defense FY 2012 President's Budget Exhibit O-1 FY 2012 President's Budget Total Obligational Authority

(Dollars in Thousands)

1806N (Operation & Maintenance, Navy Res	FY 2010 (Base & OCO)	FY 2011 Base Request with CR Adj*	FY 2011 OCO Request with CR Adj*	FY 2011 Total Request with CR Adj*	FY 2011 Annualized CR Base**	FY 2011 Annualized CR OCO**	FY 2011 Annualized CR Total**	
TOTAL,	BA 01: Operating Forces BA 04: Admin & Srvwd Activities BA 20: Undistributed	1,388,896 23,212	1,344,611 23,153 -95,665	92,495 1,064 43,848	1,437,106 24,217 -51,817	1,250,564 21,535	135,844 1,563	1,386,408 23,098	
	Total Operation & Maintenance, Navy Res	1,412,108	1,272,099	137,407	1,409,506	1,272,099	137,407	1,409,506	
Detail	5:								
Budget	Activity 01: Operating Forces								
Air Ope 1806N 1806N 1806N	erations 010 1A1A Mission And Other Flight Operations 020 1A3A Intermediate Maintenance 030 1A4A Air Operations And Safety Support	609,104 16,715 2,304	599,649 13,209 2,668	49,089 400	648,738 13,609 2,668	557,708 12,285 2,481	72,095 587	629,803 12,872 2,481	U
1806N 1806N 1806N	040 1A4A Air Operations And Safety Support 040 1A5A Aircraft Depot Maintenance 050 1A6A Aircraft Depot Operations Support Total Air Operations	156,315 305 784,743	140,377 309 756,212	17,760 67,249	158,137 309 823,461	130,559 287 703,320	26,084 98,766	156,643 287 802,086	U
Ship O ₁ 1806N 1806N 1806N	perations 060 1B1B Mission And Other Ship Operations 070 1B2B Ship Operations Support & Training 080 1B4B Ship Depot Maintenance Total Ship Operations	78,431 588 59,442 138,461	65,757 587 91,054 157,398	9,395 497 9,892	75,152 587 91,551 167,290	61,158 546 84,685 146,389	13,798 730 14,528	74,956 546 85,415 160,917	U
Combat 1806N 1806N	Operations/Support 090 1C1C Combat Communications 100 1C6C Combat Support Forces Total Combat Operations/Support	18,365 157,013 175,378	15,882 140,186 156,068	3,185 12,169 15,354	19,067 152,355 171,422	14,771 130,381 145,152	4,678 17,872 22,550	19,449 148,253 167,702	
Weapon: 1806N	s Support 110 1D4D Weapons Maintenance Total Weapons Support	5,487 5,487	5,492 5,492		5,492 5,492	5,108 5,108		5,108 5,108	U
Base Si 1806N 1806N	upport 120 BSIT Enterprise Information 130 BSMR Sustainment, Restoration And	75,892 93,424	56,046 81,407		56,046 81,407	52,126 75,713		52,126 75,713	

Modernization

Page 10

O-1P: FY 2012 President's Budget (With FY 2011 CR Adjustments), as of January 31, 2011 at 13:51:14

^{*} Reflects the FY 2011 President's Budget with an undistributed adjustment to match the Annualized Continuing Resolution funding level by appropriation.

^{**} Adjusts each budget line included in the FY 2011 President's Budget request proportionally to match the Annualized Continuing Resolution funding level for each appropriation.

Department of Defense FY 2012 President's Budget Exhibit O-1 FY 2012 President's Budget Total Obligational Authority

(Dollars in Thousands)

1806N Operation & Maintenance, Navy Res	FY 2012 Base	FY 2012 OCO	FY 2012 Total	s e c
TOTAL, BA 01: Operating Forces TOTAL, BA 04: Admin & Srvwd Activities TOTAL, BA 20: Undistributed	1,301,473 21,661	74,148	1,375,621 21,661	
Total Operation & Maintenance, Navy Res	1,323,134	74,148	1,397,282	
Details:				
Budget Activity 01: Operating Forces				
Air Operations 1806N 010 1A1A Mission And Other Flight Operations 1806N 020 1A3A Intermediate Maintenance 1806N 030 1A4A Air Operations And Safety Support 1806N 040 1A5A Aircraft Depot Maintenance 1806N 050 1A6A Aircraft Depot Operations Support Total Air Operations	622,868 16,041 1,511 123,547 379 764,346	400 11,330	661,270 16,441 1,511 134,877 379 814,478	U U U
Ship Operations 1806N 060 1B1B Mission And Other Ship Operations 1806N 070 1B2B Ship Operations Support & Training 1806N 080 1B4B Ship Depot Maintenance Total Ship Operations	593 53,916	10,137	593 53,916	U
Combat Operations/Support 1806N 090 1C1C Combat Communications 1806N 100 1C6C Combat Support Forces Total Combat Operations/Support	15,445 153,942 169,387	13,827 13,827	15,445 167,769 183,214	U
Weapons Support 1806N 110 1D4D Weapons Maintenance Total Weapons Support	7,292 7,292		7,292 7,292	U
Base Support 1806N 120 BSIT Enterprise Information 1806N 130 BSMR Sustainment, Restoration And Modernization	75,131 72,083		75,131 72,083	

O-1P: FY 2012 President's Budget (With FY 2011 CR Adjustments), as of January 31, 2011 at 13:51:14

Page 10A

Department of Defense FY 2012 President's Budget Exhibit O-1 FY 2012 President's Budget Total Obligational Authority

al Obligational Authority 31 Jan 2011 (Dollars in Thousands)

1806N (Operation & Maintenance, Navy Res	FY 2010 (Base & OCO)	FY 2011 Base Request with CR Adj*	FY 2011 OCO Request with CR Adj*	_	FY 2011 Annualized CR Base**	FY 2011 Annualized CR OCO**	FY 2011 Annualized CR Total**	
1806N	140 BSSR Base Operating Support Total Base Support	115,511 284,827	131,988 269,441		131,988 269,441	122,756 250,595		122,756 250,595	U
Tot	tal, BA 01: Operating Forces	1,388,896	1,344,611	92,495	1,437,106	1,250,564	135,844	1,386,408	
Budget	Activity 04: Admin & Srvwd Activities								
	ewide Support								
1806N	150 4A1M Administration	2,205	3,276		3,276	3,047		3,047	U
1806N	160 4A4M Military Manpower And Personnel Management	15,422	13,698	1,064	14,762	12,740	1,563	14,303	U
1806N	170 4A6M Servicewide Communications	1,955	2,628		2,628	2,444		2,444	U
	Total Servicewide Support	19,582	19,602	1,064	20,666	18,231	1,563	19,794	
Logist:	ics Operations And Technical Support								
1806N	180 4B3N Acquisition And Program Management	3,578	3,551		3,551	3,304		3,304	U
	Total Logistics Operations And Technical Suppor	3,578	3,551		3,551	3,304		3,304	
	led Accounts								
1806N	190 4EMM Cancelled Account Adjustments	27							U
1806N	200 4EPJ Judgment Fund	25							U
	Total Cancelled Accounts	52							
Tot	tal, BA 04: Admin & Srvwd Activities	23,212	23,153	1,064	24,217	21,535	1,563	23,098	
Budget	Activity 20: Undistributed								
Undist	ributed								
1806N	210 CR11 Adj to Match Continuing Resolution		-95,665	43,848	-51,817				U
	Total Undistributed		-95,665	43,848	-51,817				
Tot	tal, BA 20: Undistributed		-95,665	43,848	-51,817				
Total (Operation & Maintenance, Navy Res	1,412,108	1,272,099	137,407	1,409,506	1,272,099	137,407	1,409,506	

O-1P: FY 2012 President's Budget (With FY 2011 CR Adjustments), as of January 31, 2011 at 13:51:14

^{*} Reflects the FY 2011 President's Budget with an undistributed adjustment to match the Annualized Continuing Resolution funding level by appropriation.

^{**} Adjusts each budget line included in the FY 2011 President's Budget request proportionally to match the Annualized Continuing Resolution funding level for each appropriation.

Department of Defense FY 2012 President's Budget Exhibit O-1 FY 2012 President's Budget Total Obligational Authority

(Dollars in Thousands)

1806N Operation & Maintenance, Navy Res	FY 2012 Base	FY 2012 OCO	FY 2012 Total	S e c					
1806N 140 BSSR Base Operating Support Total Base Support	109,024 256,238	52 52	109,076 256,290	U					
Total, BA 01: Operating Forces	1,301,473	74,148	1,375,621						
Budget Activity 04: Admin & Srvwd Activities									
Servicewide Support									
1806N 150 4A1M Administration	1,857		1,857						
1806N 160 4A4M Military Manpower And Personnel	14,438		14,438	U					
Management 1806N 170 4A6M Servicewide Communications	2,394		2,394	TT					
Total Servicewide Support	18,689		18,689	U					
Logistics Operations And Technical Support	.,		,						
1806N 180 4B3N Acquisition And Program Management	2,972		2,972	U					
Total Logistics Operations And Technical Suppor	2,972		2,972						
Cancelled Accounts 1806N 190 4EMM Cancelled Account Adjustments 1806N 200 4EPJ Judgment Fund Total Cancelled Accounts				U					
Total, BA 04: Admin & Srvwd Activities	21,661		21,661						
Budget Activity 20: Undistributed									
Undistributed 1806N 210 CR11 Adj to Match Continuing Resolution Total Undistributed				Ū					
Total, BA 20: Undistributed									
Total Operation & Maintenance, Navy Res	1,323,134	74,148	1,397,282						

O-1P: FY 2012 President's Budget (With FY 2011 CR Adjustments), as of January 31, 2011 at 13:51:14

Page 11A

Department of Defense FY 2012 President's Budget Exhibit O-1 FY 2012 President's Budget Total Obligational Authority

(Dollars in Thousands)

4557N National Defense Sealift Fund	FY 2010 (Base & OCO)	FY 2011 Base Request with CR Adj*	FY 2011 FY 2011 OCO Request Total Request with CR Adj* with CR Adj*	FY 2011 Annualized CR Base**	FY 2011 Annualized CR OCO**	FY 2011 Annualized CR Total**	
TOTAL, BA 01: Strategic Sealift Acquisition TOTAL, BA 02: DoD Mobilization Assets TOTAL, BA 03: Strategic Sealift Support TOTAL, BA 04: Research and Development TOTAL, BA 05: Ready Reserve Force TOTAL, BA 20: Undistributed	1,103,689 199,021 4,780 72,773 304,605	411,202 158,647 4,875 28,012 332,130 733,079	411,202 158,647 4,875 28,012 332,130 733,079	733,648 283,051 8,698 49,978 592,570		733,648 283,051 8,698 49,978 592,570	
Total National Defense Sealift Fund	1,684,868	1,667,945	1,667,945	1,667,945		1,667,945	
Details:							
Budget Activity 01: Strategic Sealift Acquisition							
Strategic Sealift Acquisition 4557N 010 0120 T-AKE 4557N 020 0401 MPF MLP	954,333 119,702	380,000	380,000	677,979		677,979	U
4557N 030 5000 Post Delivery and Outfitting Total Strategic Sealift Acquisition	29,654 1,103,689	31,202 411,202	31,202 411,202	55,669 733,648		55,669 733,648	
Total, BA 01: Strategic Sealift Acquisition	1,103,689	411,202	411,202	733,648		733,648	
Budget Activity 02: DoD Mobilization Assets							
Mobilization Preparedness 4557N 040 0200 National Def Sealift Vessel 4557N 050 0220 LG Med Spd Ro/Ro Maintenance	1,434 96,086	1,463 106,898	1,463 106,898	2,610 190,723		2,610 190,723	
4557N 060 0230 DoD Mobilization Alterations 4557N 070 0250 TAH Maintenance Total Mobilization Preparedness	63,982 37,519 199,021	25,902 24,384 158,647	25,902 24,384 158,647	46,213 43,505 283,051		46,213 43,505 283,051	
Total, BA 02: DoD Mobilization Assets	199,021	158,647	158,647	283,051		283,051	
Budget Activity 03: Strategic Sealift Support							
Strategic Sealift Support							
4557N 080 0300 Strategic Sealift Support Total Strategic Sealift Support	4,780 4,780	4,875 4,875	4,875 4,875	8,698 8,698		8,698 8,698	U
Total, BA 03: Strategic Sealift Support	4,780	4,875	4,875	8,698		8,698	

O-1P: FY 2012 President's Budget (With FY 2011 CR Adjustments), as of January 31, 2011 at 13:51:14

Page 12

^{*} Reflects the FY 2011 President's Budget with an undistributed adjustment to match the Annualized Continuing Resolution funding level by appropriation.

^{**} Adjusts each budget line included in the FY 2011 President's Budget request proportionally to match the Annualized Continuing Resolution funding level for each appropriation.

Department of Defense FY 2012 President's Budget Exhibit O-1 FY 2012 President's Budget Total Obligational Authority

(Dollars in Thousands)

FY 2012 Base	FY 2012 OCO	FY 2012 Total	s e c
450,026 318,645		450,026 318,645	
48,443 309,270		48,443 309,270	
1,126,384		1,126,384	
105.065		405.065	U
•		,	
450,026		450,026	U
450,026		450,026	
1,138		1,138	U
92,567		,	
•		•	U
318,645		318,645	
318,645		318,645	
			U
	Base 	Base OCO 450,026 318,645 48,443 309,270 1,126,384 425,865 24,161 450,026 450,026 1,138 92,567 184,109 40,831 318,645	### Base OCO Total ####################################

Total, BA 03: Strategic Sealift Support

O-1P: FY 2012 President's Budget (With FY 2011 CR Adjustments), as of January 31, 2011 at 13:51:14

Page 12A

Department of Defense FY 2012 President's Budget Exhibit O-1 FY 2012 President's Budget Total Obligational Authority

al Obligational Authority
(Dollars in Thousands)

4557N 1	Jational Defense Sealift Fund	FY 2010 (Base & OCO)	FY 2011 Base Request with CR Adj*	FY 2011 OCO Request with CR Adj*	FY 2011 Total Request with CR Adj*	FY 2011 Annualized CR Base**	FY 2011 Annualized CR OCO**	FY 2011 Annualized CR Total**	
Budget	Activity 04: Research and Development								
Researd	ch And Development								
4557N	090 0900 Research And Development	72,773	28,012		28,012	49,978		49,978	U
	Total Research And Development	72,773	28,012		28,012	49,978		49,978	
Tot	al, BA 04: Research and Development	72,773	28,012		28,012	49,978		49,978	
Budget	Activity 05: Ready Reserve Force								
Ready F	Reserve And Prepositioning Force								
4557N	100 0500 Ready Reserve Force	274,691	332,130		332,130	592,570		592,570	U
4557N	110 0510 MARAD Ship Financing Guarantee Program	29,914							U
	Total Ready Reserve And Prepositioning Force	304,605	332,130		332,130	592,570		592,570	
Tot	cal, BA 05: Ready Reserve Force	304,605	332,130		332,130	592,570		592,570	
Budget	Activity 20: Undistributed								
Undist	ributed								
4557N	120 CR11 Adj to Match Continuing Resolution		733,079		733,079				U
	Total Undistributed		733,079		733,079				
Tot	al, BA 20: Undistributed		733,079		733,079				
Total N	National Defense Sealift Fund	1,684,868	1,667,945		1,667,945	1,667,945		1,667,945	

O-1P: FY 2012 President's Budget (With FY 2011 CR Adjustments), as of January 31, 2011 at 13:51:14

^{*} Reflects the FY 2011 President's Budget with an undistributed adjustment to match the Annualized Continuing Resolution funding level by appropriation.

^{**} Adjusts each budget line included in the FY 2011 President's Budget request proportionally to match the Annualized Continuing Resolution funding level for each appropriation.

Department of Defense FY 2012 President's Budget Exhibit O-1 FY 2012 President's Budget Total Obligational Authority

(Dollars in Thousands)

4557N National Defense Sealift Fund	FY 2012 Base	FY 2012 OCO	FY 2012 Total	S e c
Budget Activity 04: Research and Development				
Research And Development 4557N 090 0900 Research And Development Total Research And Development	48,443 48,443		48,443 48,443	Ū
Total, BA 04: Research and Development	48,443		48,443	
Budget Activity 05: Ready Reserve Force				
Ready Reserve And Prepositioning Force 4557N 100 0500 Ready Reserve Force 4557N 110 0510 MARAD Ship Financing Guarantee Program Total Ready Reserve And Prepositioning Force	309,270 309,270		309,270 309,270	U U
Total, BA 05: Ready Reserve Force	309,270		309,270	
Budget Activity 20: Undistributed				
Undistributed 4557N 120 CR11 Adj to Match Continuing Resolution Total Undistributed				U
Total, BA 20: Undistributed				
Total National Defense Sealift Fund	1,126,384		1,126,384	

O-1P: FY 2012 President's Budget (With FY 2011 CR Adjustments), as of January 31, 2011 at 13:51:14

Page 13A

Department of Defense FY 2012 President's Budget Exhibit O-1 FY 2012 President's Budget Total Obligational Authority

al Obligational Authority 31 Jan 2011 (Dollars in Thousands)

		FY 2011	FY 2011	FY 2011	FY 2011	FY 2011	FY 2011	S
1107N Operation & Maintenance, MC Reserve	FY 2010 (Base & OCO)	Base Request with CR Adi*	OCO Request with CR Adj*	Total Request with CR Adi*	Annualized CR Base**	Annualized CR OCO**	Annualized CR Total**	
								-
TOTAL, BA 01: Operating Forces	290,270	259,644	29,685	289,329	202,896	87,450	290,346	
TOTAL, BA 04: Admin & Srvwd Activities	19,307	25,590		25,590	19,998		19,998	
TOTAL, BA 20: Undistributed		-62,340	57,765	-4,575				
Total Operation & Maintenance, MC Reserve	309,577	222,894	87,450	310,344	222,894	87,450	310,344	
Details:								
Budget Activity 01: Operating Forces								
Expeditionary Forces								
1107N 010 1A1A Operating Forces	122,399	104,566	23,571	128,137	81,712	69,439	151,151	U
1107N 020 1A3A Depot Maintenance	13,286	16,392	•	16,392	12,809	•	12,809	
1107N 030 1A5A Training Support	23,452	, ,		,	,		,	Ū
Total Expeditionary Forces	159,137	120,958	23,571	144,529	94,521	69,439	163,960	
Base Support								
1107N 040 BSM1 Sustainment, Restoration And	25,426	38,762		38,762	30,290		30,290	U
Modernization								
1107N 050 BSS1 Base Operating Support	105,707	99,924	6,114	106,038	78,085	18,011	96,096	U
Total Base Support	131,133	138,686	6,114	144,800	108,375	18,011	126,386	
Total, BA 01: Operating Forces	290,270	259,644	29,685	289,329	202,896	87,450	290,346	
Budget Activity 04: Admin & Srvwd Activities								
Servicewide Support								
1107N 060 4A2G Special Support	848							U
1107N 070 4A3G Servicewide Transportation	142	835		835	653		653	U
1107N 080 4A4G Administration	9,575	15,871		15,871	12,402		12,402	U
1107N 090 4A6G Recruiting And Advertising	8,742	8,884		8,884	6,943		6,943	
Total Servicewide Support	19,307	25,590		25,590	19,998		19,998	
Total, BA 04: Admin & Srvwd Activities	19,307	25,590		25,590	19,998		19,998	

O-1P: FY 2012 President's Budget (With FY 2011 CR Adjustments), as of January 31, 2011 at 13:51:14

^{*} Reflects the FY 2011 President's Budget with an undistributed adjustment to match the Annualized Continuing Resolution funding level by appropriation.

^{**} Adjusts each budget line included in the FY 2011 President's Budget request proportionally to match the Annualized Continuing Resolution funding level for each appropriation.

Department of Defense FY 2012 President's Budget Exhibit O-1 FY 2012 President's Budget Total Obligational Authority

(Dollars in Thousands)

1107N Operation & Maintenance, MC Reserve	FY 2012 Base	FY 2012 OCO	FY 2012 Total	
TOTAL, BA 01: Operating Forces TOTAL, BA 04: Admin & Srvwd Activities TOTAL, BA 20: Undistributed		36,084		
Total Operation & Maintenance, MC Reserve	271,443	36,084	307,527	
Details:				
Budget Activity 01: Operating Forces				
Expeditionary Forces 1107N 010 1A1A Operating Forces 1107N 020 1A3A Depot Maintenance 1107N 030 1A5A Training Support Total Expeditionary Forces	16,382	31,284	16,382	
Base Support				
1107N 040 BSM1 Sustainment, Restoration And Modernization	31,520		31,520	U
1107N 050 BSS1 Base Operating Support Total Base Support	105,809 137,329	4,800 4,800		U
Total, BA 01: Operating Forces	248,315	36,084	284,399	
Budget Activity 04: Admin & Srvwd Activities				
Servicewide Support 1107N 060 4A2G Special Support 1107N 070 4A3G Servicewide Transportation 1107N 080 4A4G Administration 1107N 090 4A6G Recruiting And Advertising	852 13,257 9,019		852 13,257 9,019	U
Total Servicewide Support	23,128		23,128	J
Total, BA 04: Admin & Srvwd Activities	23,128		23,128	

O-1P: FY 2012 President's Budget (With FY 2011 CR Adjustments), as of January 31, 2011 at 13:51:14

Page 14A

Department of Defense FY 2012 President's Budget Exhibit O-1 FY 2012 President's Budget Total Obligational Authority (Dollars in Thousands)

1107N Operation & Maintenance, MC Reserve	FY 2010 (Base & OCO)	FY 2011 Base Request with CR Adj*	FY 2011 OCO Request with CR Adj*	FY 2011 Total Request with CR Adj*	FY 2011 Annualized CR Base**	FY 2011 Annualized CR OCO**	FY 2011 Annualized CR Total**	
Budget Activity 20: Undistributed								
Undistributed 1107N 100 CR11 Adj to Match Continuing Resolution Total Undistributed		-62,340 -62,340	57,765 57,765	-4,575 -4,575				U
Total, BA 20: Undistributed		-62,340	57,765	-4,575				
Total Operation & Maintenance, MC Reserve	309,577	222,894	87,450	310,344	222,894	87,450	310,344	

O-1P: FY 2012 President's Budget (With FY 2011 CR Adjustments), as of January 31, 2011 at 13:51:14

^{*} Reflects the FY 2011 President's Budget with an undistributed adjustment to match the Annualized Continuing Resolution funding level by appropriation.

^{**} Adjusts each budget line included in the FY 2011 President's Budget request proportionally to match the Annualized Continuing Resolution funding level for each appropriation.

Department of Defense FY 2012 President's Budget Exhibit O-1 FY 2012 President's Budget Total Obligational Authority (Dollars in Thousands)

igational Authority 31 Jan 2011

1107N Operation & Maintenance, MC Reserve	FY 2012 Base	FY 2012 OCO	FY 2012 Total	S e c
Budget Activity 20: Undistributed				
Undistributed 1107N 100 CR11 Adj to Match Continuing Resolution Total Undistributed				U
Total, BA 20: Undistributed				
Total Operation & Maintenance, MC Reserve	271,443	36,084	307,527	

O-1P: FY 2012 President's Budget (With FY 2011 CR Adjustments), as of January 31, 2011 at 13:51:14

Page 15A

Department of Defense FY 2012 President's Budget Exhibit O-1 FY 2012 President's Budget Total Obligational Authority

al Obligational Authority 31 Jan 2011 (Dollars in Thousands)

493002N Working Capital Fund, Navy	FY 2010 (Base & OCO)	FY 2011 Base Request with CR Adj*	FY 2011 OCO Request with CR Adj*	FY 2011 Total Request with CR Adj*	FY 2011 Annualized CR Base**	FY 2011 Annualized CR OCO**	FY 2011 Annualized CR Total**	
TOTAL, BA 20: Undistributed	203,544							
Total Working Capital Fund, Navy	203,544							
Details:								
Budget Activity 20: Undistributed								
Working Capital Fund 493002N 010 ES17 Fuel Costs Total Working Capital Fund	203,544 203,544							Ū
Total, BA 20: Undistributed	203,544							
Total Working Capital Fund, Navy	203,544							

O-1P: FY 2012 President's Budget (With FY 2011 CR Adjustments), as of January 31, 2011 at 13:51:14

^{*} Reflects the FY 2011 President's Budget with an undistributed adjustment to match the Annualized Continuing Resolution funding level by appropriation.

^{**} Adjusts each budget line included in the FY 2011 President's Budget request proportionally to match the Annualized Continuing Resolution funding level for each appropriation.

Department of Defense
FY 2012 President's Budget
Exhibit O-1 FY 2012 President's Budget
Total Obligational Authority
(Dollars in Thousands)

U

31 Jan 2011

				S
	FY 2012	FY 2012	FY 2012	е
493002N Working Capital Fund, Navy	Base	OCO	Total	C
				_

TOTAL, BA 20: Undistributed

Total Working Capital Fund, Navy

Details:

Budget Activity 20: Undistributed

Working Capital Fund 493002N 010 ES17 Fuel Costs Total Working Capital Fund

Total, BA 20: Undistributed

Total Working Capital Fund, Navy

O-1P: FY 2012 President's Budget (With FY 2011 CR Adjustments), as of January 31, 2011 at 13:51:14

Page 16A

Department of Defense FY 2012 President's Budget Exhibit O-1 FY 2012 President's Budget Total Obligational Authority

(Dollars in Thousands)

	FY 2010 (Base & OCO)	FY 2011 Base Request with CR Adj*	FY 2011 OCO Request with CR Adj*	FY 2011 Total Request with CR Adj*	FY 2011 Annualized CR Base**	FY 2011 Annualized CR OCO**	FY 2011 Annualized CR Total**	
Transfer Accounts 0810N 050 Environmental Restoration, Navy 0810N 060 Adj to Match Continuing Resolution		304,867 -19,358		304,867 -19,358	285,509		285,509	U
Total Transfer Accounts		285,509		285,509	285,509		285,509	
Miscellaneous Accounts 1236N 150 Payment To Kaho'Olawe Island Fund	4							Ū
Total Miscellaneous Accounts	4							
Indefinite Accounts								
5188D Disposal Of DoD Real Property 5189D Lease Of DoD Real Property		539 1,000		539 1,000	4,771 10,131		4,771 10,131	
Total Indefinite Accounts		1,539		1,539	14,902		14,902	

O-1P: FY 2012 President's Budget (With FY 2011 CR Adjustments), as of January 31, 2011 at 13:51:14

^{*} Reflects the FY 2011 President's Budget with an undistributed adjustment to match the Annualized Continuing Resolution funding level by appropriation.

^{**} Adjusts each budget line included in the FY 2011 President's Budget request proportionally to match the Annualized Continuing Resolution funding level for each appropriation.

Department of Defense FY 2012 President's Budget Exhibit O-1 FY 2012 President's Budget Total Obligational Authority


(Dollars in Thousands)

		FY 2012 Base	FY 2012 OCO	FY 2012 Total	s e c
Transfer Account 0810N 050 0810N 060	ts Environmental Restoration, Navy Adj to Match Continuing Resolution	308,668		308,668	Ū IJ
Total Transfer		308,668		308,668	
Miscellaneous Ad 1236N 150	ccounts Payment To Kaho'Olawe Island Fund				U
Total Miscelland	eous Accounts				
Indefinite Accor 5188D 5189D	unts Disposal Of DoD Real Property Lease Of DoD Real Property	539 1,000		539 1,000	U U
Total Indefinite	e Accounts	1,539		1,539	

O-1P: FY 2012 President's Budget (With FY 2011 CR Adjustments), as of January 31, 2011 at 13:51:14

Page 17A

PROCUREMENT PROGRAMS (P-1)



Department of the Navy FY 2012 President's Budget Exhibit P-1 FY 2012 President's Budget Total Obligational Authority (Dollars in Thousands)

31 Jan 2011

Appropriation	FY 2010 (Base & OCO)	FY 2011 Base Request with CR Adj*	FY 2011 OCO Request with CR Adj*	FY 2011 Total Request with CR Adj*
Aircraft Procurement, Navy	19,790,882	18,585,718	1,123,824	19,709,542
Weapons Procurement, Navy	3,377,761	3,347,216	50,700	3,397,916
Procurement of Ammo, Navy & MC	1,489,283	798,181	675,957	1,474,138
Shipbuilding & Conversion, Navy	13,842,903	13,838,716		13,838,716
Other Procurement, Navy	5,926,881	5,339,607	269,877	5,609,484
Procurement, Marine Corps	3,792,726	1,516,812	1,042,103	2,558,915
Total Department of the Navy	48,220,436	43,426,250	3,162,461	46,588,711

P-1P: FY 2012 President's Budget (With FY 2011 CR Adjustments), as of January 31, 2011 at 13:53:38

Page N-1

^{*} Reflects the FY 2011 President's Budget with an undistributed adjustment to match the Annualized Continuing Resolution funding level by appropriation.

Department of the Navy FY 2012 President's Budget Exhibit P-1 FY 2012 President's Budget Total Obligational Authority (Dollars in Thousands)

31 Jan 2011

Appropriation	FY 2011 Annualized CR Base**	FY 2011 Annualized CR OCO**	FY 2011 Annualized CR Total**
Aircraft Procurement, Navy	18,585,718	1,123,824	19,709,542
Weapons Procurement, Navy	3,347,216	50,700	3,397,916
Procurement of Ammo, Navy & MC	798,181	675,957	1,474,138
Shipbuilding & Conversion, Navy	13,838,716		13,838,716
Other Procurement, Navy	5,339,607	269,877	5,609,484
Procurement, Marine Corps	1,516,812	1,042,103	2,558,915
Total Department of the Navy	43,426,250	3,162,461	46,588,711

P-1P: FY 2012 President's Budget (With FY 2011 CR Adjustments), as of January 31, 2011 at 13:53:38

Page N-1A

^{**} Adjusts each budget line included in the FY 2011 President's Budget request proportionally to match the Annualized Continuing Resolution funding level for each appropriation. Quantities - TBD

Department of the Navy FY 2012 President's Budget Exhibit P-1 FY 2012 President's Budget Total Obligational Authority (Dollars in Thousands)

31 Jan 2011

Appropriation	FY 2012 Base	FY 2012 OCO	FY 2012 Total
	40.505.000		
Aircraft Procurement, Navy	18,587,033	730,960	19,317,993
Weapons Procurement, Navy	3,408,478	41,070	3,449,548
Procurement of Ammo, Navy & MC	719,952	317,100	1,037,052
Shipbuilding & Conversion, Navy	14,928,921		14,928,921
Other Procurement, Navy	6,285,451	281,975	6,567,426
Procurement, Marine Corps	1,391,602	1,260,996	2,652,598
Total Department of the Navy	45,321,437	2,632,101	47,953,538

P-1P: FY 2012 President's Budget (With FY 2011 CR Adjustments), as of January 31, 2011 at 13:53:38

Department of the Navy FY 2012 President's Budget Exhibit P-1 FY 2012 President's Budget Total Obligational Authority

Total Obligational Authority 31 Jan 2011
(Dollars in Thousands)

Appropriation: Aircraft Procurement, Navy

Budget Activity	FY 2010 (Base & OCO)	FY 2011 Base Request with CR Adj*	FY 2011 OCO Request with CR Adj*	FY 2011 Total Request with CR Adj*
01. Combat Aircraft	14,601,304	14,882,184	88,500	14,970,684
02. Airlift Aircraft	73,716			
03. Trainer Aircraft	255,443	266,065		266,065
04. Other Aircraft	416,219	71,396		71,396
05. Modification of Aircraft	2,682,811	1,623,739	328,358	1,952,097
06. Aircraft Spares and Repair Parts	1,268,061	1,244,673	3,500	1,248,173
07. Aircraft Support Equip & Facilities	493,328	420,556		420,556
20. Undistributed		77,105	703,466	780,571
Total Aircraft Procurement, Navy	19,790,882	18,585,718	1,123,824	19,709,542

Page N-2

P-1P: FY 2012 President's Budget (With FY 2011 CR Adjustments), as of January 31, 2011 at 13:53:38

^{*} Reflects the FY 2011 President's Budget with an undistributed adjustment to match the Annualized Continuing Resolution funding level by appropriation.

Department of the Navy FY 2012 President's Budget Exhibit P-1 FY 2012 President's Budget Total Obligational Authority (Dollars in Thousands)

31 Jan 2011

Appropriation: Aircraft Procurement, Navy

Budget Activity	FY 2011 Annualized CR Base**	FY 2011 Annualized CR OCO**	FY 2011 Annualized CR Total**
01. Combat Aircraft	14,944,182	236,604	15,180,786
02. Airlift Aircraft			
03. Trainer Aircraft	267,173		267,173
04. Other Aircraft	71,694		71,694
05. Modification of Aircraft	1,630,503	877,864	2,508,367
06. Aircraft Spares and Repair Parts	1,249,858	9,356	1,259,214
07. Aircraft Support Equip & Facilities	422,308		422,308
20. Undistributed			
Total Aircraft Procurement, Navy	18,585,718	1,123,824	19,709,542

P-1P: FY 2012 President's Budget (With FY 2011 CR Adjustments), as of January 31, 2011 at 13:53:38

^{**} Adjusts each budget line included in the FY 2011 President's Budget request proportionally to match the Annualized Continuing Resolution funding level for each appropriation. Quantities - TBD

Department of the Navy FY 2012 President's Budget Exhibit P-1 FY 2012 President's Budget Total Obligational Authority (Dollars in Thousands)

31 Jan 2011

Appropriation: Aircraft Procurement, Navy

Budget Activity	FY 2012 Base	FY 2012 OCO	FY 2012 Total
01. Combat Aircraft	14,428,258	193,500	14,621,758
02. Airlift Aircraft			
03. Trainer Aircraft	266,906		266,906
04. Other Aircraft	292,046	21,882	313,928
05. Modification of Aircraft	1,830,281	461,618	2,291,899
06. Aircraft Spares and Repair Parts	1,331,961	39,060	1,371,021
07. Aircraft Support Equip & Facilities	437,581	14,900	452,481
20. Undistributed			
Total Aircraft Procurement, Navy	18,587,033	730,960	19,317,993

Department of the Navy FY 2012 President's Budget Exhibit P-1 FY 2012 President's Budget Total Obligational Authority

Total Obligational Authority 31 Jan 2011 (Dollars in Thousands)

Appropriation: 1506N Aircraft Procurement, Navy

Line No Item Nomenclature	Ident Code	Quantity Co	(Base & OCO) with CR Adj* with CR Adj' Quantity Cost Quantity Cost Quantity Cost		uest	Total	CR Adj* (S e c	
Budget Activity 01: Combat Aircraft									
Combat Aircraft									
1 EA-18G Less: Advance Procurement (PY)	В	22 (1,653,5 (-46,6	93) (-2	20,496)				1,049,297) 1 (-20,496) 1	
		1,606,8		28,801				1,028,801	
2 EA-18G Advance Procurement (CY)		20,4	96 5	55,081				55,081	U
3 F/A-18E/F (Fighter) Hornet Less: Advance Procurement (PY)	A	18 (1,545,3 (-45,4	62) (-5	88,058) 63,164)				1,838,058) 1 (-53,164) 1	
		1,499,8		34,894				1,784,894	
4 F/A-18E/F (Fighter) Hornet Advance Procurement (CY)		51,2	71	2,295				2,295	U
5 Joint Strike Fighter CV Less: Advance Procurement (PY)	A	20 (4,227,9 (-258,1	43) (-47	46,611) 79,518)				2,146,611) 1 (-479,518) 1	
		3,969,8		57,093				1,667,093	
6 Joint Strike Fighter CV Advance Procurement (CY)		479,5	06 21	.9,895				219,895	U
7 JSF STOVL Less: Advance Procurement (PY)			13 (2,28	39,816)				2,289,816) I	U U
				89,816				2,289,816	
8 JSF STOVL Advance Procurement (CY)			28	36,326				286,326	U

P-1P: FY 2012 President's Budget (With FY 2011 CR Adjustments), as of January 31, 2011 at 13:53:38

^{*} Reflects the FY 2011 President's Budget with an undistributed adjustment to match the Annualized Continuing Resolution funding level by appropriation.

Department of the Navy FY 2012 President's Budget Exhibit P-1 FY 2012 President's Budget Total Obligational Authority

Total Obligational Authority 31 Jan 2011
(Dollars in Thousands)

Appropriation: 1506N Aircraft Procurement, Navy

Line No Item Nomenclature	Ident Code 	FY 2011 Annualized CR Base** Quantity Cost	FY 2011 Annualized CR OCO** Quantity Cost	FY 2011 Annualized S CR Total** e Quantity Cost c
Budget Activity 01: Combat Aircraft				
Combat Aircraft				
1 EA-18G Less: Advance Procurement (PY)	В	(1,053,812) (-20,496)		(1,053,812) U (-20,496) U
		1,033,316		1,033,316
2 EA-18G Advance Procurement (CY)		55,081		55,081 U
3 F/A-18E/F (Fighter) Hornet Less: Advance Procurement (PY)	A	(1,845,503) (-53,164)		(1,845,503) U (-53,164) U
		1,792,339		1,792,339
4 F/A-18E/F (Fighter) Hornet Advance Procurement (CY)		2,295		2,295 U
5 Joint Strike Fighter CV Less: Advance Procurement (PY)	A	(2,154,472) (-479,518)		(2,154,472) U (-479,518) U
		1,674,954		1,674,954
6 Joint Strike Fighter CV Advance Procurement (CY)		219,895		219,895 U
7 JSF STOVL Less: Advance Procurement (PY)		(2,300,548)		(2,300,548) U U
		2,300,548		2,300,548
8 JSF STOVL Advance Procurement (CY)		286,326		286,326 U
Advance Procurement (CY)		280,326		280,326 U

Page N-3A

P-1P: FY 2012 President's Budget (With FY 2011 CR Adjustments), as of January 31, 2011 at 13:53:38

^{**} Adjusts each budget line included in the FY 2011 President's Budget request proportionally to match the Annualized Continuing Resolution funding level for each appropriation. Quantities - TBD

Department of the Navy FY 2012 President's Budget Exhibit P-1 FY 2012 President's Budget Total Obligational Authority

Total Obligational Authority 31 Jan 2011 (Dollars in Thousands)

Appropriation: 1506N Aircraft Procurement, Navy

Line	Ident	F	TY 2012 Base	FY 20 OCC			FY 2012 Total	S e
No Item Nomenclature	Code 	Quanti	-	Quantity	Cost	Quant	ity Cost	. c
Budget Activity 01: Combat Aircraft								
Combat Aircraft								
1 EA-18G Less: Advance Procurement (PY)	В	12	(1,134,445) (-55,081)			12	(1,134,445 (-55,081	.) U
			1,079,364				1,079,364	
2 EA-18G Advance Procurement (CY)			28,119				28,119	U
3 F/A-18E/F (Fighter) Hornet Less: Advance Procurement (PY)	А	28	(2,369,047) (-2,295)			28	(2,369,047) U
			2,366,752				2,366,752	
4 F/A-18E/F (Fighter) Hornet Advance Procurement (CY)			64,962				64,962	. u
5 Joint Strike Fighter CV Less: Advance Procurement (PY)	А	7	(1,722,991) (-219,895)			7	(1,722,991 (-219,895	5) U
			1,503,096				1,503,096	
6 Joint Strike Fighter CV Advance Procurement (CY)			217,666				217,666	; υ
7 JSF STOVL Less: Advance Procurement (PY)		6	(1,428,259) (-286,326)			6	(1,428,259 (-286,326	5) U
			1,141,933				1,141,933	
8 JSF STOVL								
Advance Procurement (CY)			117,229				117,229	U

P-1P: FY 2012 President's Budget (With FY 2011 CR Adjustments), as of January 31, 2011 at 13:53:38

Page N-3B

Department of the Navy FY 2012 President's Budget Exhibit P-1 FY 2012 President's Budget Total Obligational Authority

Total Obligational Authority 31 Jan 2011 (Dollars in Thousands)

Appropriation: 1506N Aircraft Procurement, Navy

Line No Item Nomenclature	Ident Code 		-	Ва	-	OCO R		Tota	th CR Adj* ity Cost	S e c
9 V-22 (Medium Lift) Less: Advance Procurement (PY)		30	(2,344,025) (-143,205)	30	(2,267,628) (-146,592)			30	(2,267,628) (-146,592)	U
			2,200,820		2,121,036	_			2,121,036	
10 V-22 (Medium Lift) Advance Procurement (CY)			84,082		81,875				81,875	U
11 Uh-1Y/AH-1Z Less: Advance Procurement (PY)	A	25	(695,589)	28	(789,103) (-50,394)	3	(88,500)	31	(877,603) (-50,394)	
			695,589		738,709	_	88,500		827,209	
12 Uh-1Y/AH-1Z Advance Procurement (CY)			50,394		69,360				69,360	U
13 MH-60S (MYP) Less: Advance Procurement (PY)	A	18	(477,404) (-84,483)	18	(564,755) (-86,164)	_		18	(564,755) (-86,164)	U
			392,921		478,591				478,591	
14 MH-60S (MYP) Advance Procurement (CY)			78,587		70,080				70,080	U
15 MH-60R Less: Advance Procurement (PY)	A	24	(970,516) (-157,133)	24	(1,031,797) (-133,864)	_		24	(1,031,797) (-133,864)	U
			813,383		897,933				897,933	
16 MH-60R Advance Procurement (CY)			118,303		162,006				162,006	U
17 P-8A Poseidon Less: Advance Procurement (PY)	А	6	(1,761,684) (-102,327)	7	(1,970,336) (-145,899)			7	(1,970,336) (-145,899)	
			1,659,357		1,824,437	_			1,824,437	
18 P-8A Poseidon Advance Procurement (CY)			137,995		166,153				166,153	U

P-1P: FY 2012 President's Budget (With FY 2011 CR Adjustments), as of January 31, 2011 at 13:53:38

^{*} Reflects the FY 2011 President's Budget with an undistributed adjustment to match the Annualized Continuing Resolution funding level by appropriation.

Department of the Navy FY 2012 President's Budget Exhibit P-1 FY 2012 President's Budget Total Obligational Authority

Total Obligational Authority 31 Jan 2011 (Dollars in Thousands)

Appropriation: 1506N Aircraft Procurement, Navy

Line	Ident	FY 2011 Annualized CR Base**	FY 2011 Annualized CR OCO**	FY 2011 Annualized S CR Total** e
No Item Nomenclature	Code	Quantity Cost	Quantity Cost	Quantity Cost c
9 V-22 (Medium Lift) Less: Advance Procurement (PY)		(2,276,805) (-146,592)		(2,276,805) U (-146,592) U
		2,130,213		2,130,213
10 V-22 (Medium Lift) Advance Procurement (CY)		81,875		81,875 U
11 Uh-1Y/AH-1Z Less: Advance Procurement (PY)	А	(792,469) (-50,394)	(236,604)	(1,029,073) U (-50,394) U
		742,075	236,604	978,679
12 Uh-1Y/AH-1Z Advance Procurement (CY)		69,360		69,360 U
13 MH-60S (MYP) Less: Advance Procurement (PY)	A	(567,041) (-86,164)		(567,041) U (-86,164) U
		480,877		480,877
14 MH-60S (MYP) Advance Procurement (CY)		70,080		70,080 U
15 MH-60R Less: Advance Procurement (PY)	А	(1,036,213) (-133,864)		(1,036,213) U (-133,864) U
		902,349		902,349
16 MH-60R Advance Procurement (CY)		162,006		162,006 U
17 P-8A Poseidon Less: Advance Procurement (PY)	А	(1,978,629) (-145,899)		(1,978,629) U (-145,899) U
		1,832,730		1,832,730
18 P-8A Poseidon				
Advance Procurement (CY)		166,153		166,153 U

P-1P: FY 2012 President's Budget (With FY 2011 CR Adjustments), as of January 31, 2011 at 13:53:38

Page N-4A

^{**} Adjusts each budget line included in the FY 2011 President's Budget request proportionally to match the Annualized Continuing Resolution funding level for each appropriation. Quantities - TBD

Department of the Navy FY 2012 President's Budget Exhibit P-1 FY 2012 President's Budget Total Obligational Authority (Dollars in Thousands)

31 Jan 2011

Appropriation: 1506N Aircraft Procurement, Navy

Line No Item Nomenclature		Quant	-		2012 CO Cost	Quant	FY 2012 Total ity Cost	S e c
9 V-22 (Medium Lift) Less: Advance Procurement (PY)			(2,365,561) (-140,744)			30	(2,365,561) (-140,744)) U
			2,224,817	-			2,224,817	
10 V-22 (Medium Lift) Advance Procurement (CY)			84,008				84,008	Ū
11 Uh-1Y/AH-1Z Less: Advance Procurement (PY)	А	25	(769,666) (-69,360)	1	(30,000)	26	(799,666) (-69,360)) U
			700,306	_	30,000		730,306	-
12 Uh-1Y/AH-1Z Advance Procurement (CY)			68,310				68,310	U
13 MH-60S (MYP) Less: Advance Procurement (PY)	А	18	(479,001) (-70,080)			18	(479,001) (-70,080)) U
			408,921				408,921	
14 MH-60S (MYP) Advance Procurement (CY)			74,040				74,040	Ū
15 MH-60R Less: Advance Procurement (PY)	А	24	(953,031) (-162,006)			24	(953,031) (-162,006)) U
			791,025	_			791,025	-
16 MH-60R Advance Procurement (CY)			209,431				209,431	Ū
17 P-8A Poseidon Less: Advance Procurement (PY)	А	11	(2,185,004) (-166,153)			11	(2,185,004) (-166,153)) U
			2,018,851	-			2,018,851	-
18 P-8A Poseidon Advance Procurement (CY)			256,594				256,594	Ū

Department of the Navy FY 2012 President's Budget Exhibit P-1 FY 2012 President's Budget Total Obligational Authority

Total Obligational Authority 31 Jan 2011 (Dollars in Thousands)

Appropriation: 1506N Aircraft Procurement, Navy

Line No Item Nomenclature	Ident Code		-	Bas	-	FY 2011 OCO Request with CR Adj* Quantity Cost	Tota	-	C
19 E-2D Adv Hawkeye Less: Advance Procurement (PY)	А	3	(702,080) (-54,648)	4	(913,816) (-94,632)		4	(913,816) (-94,632)	U
			647,432		819,184			819,184	
20 E-2D Adv Hawkeye Advance Procurement (CY)			94,629		118,619			118,619	
Total Combat Aircraft			14,601,304		14,882,184	88,500		14,970,684	
Budget Activity 02: Airlift Aircraft									
Airlift Aircraft									
21 C-40A	А	1	73,716						U
Total Airlift Aircraft			73,716						
Budget Activity 03: Trainer Aircraft									
Trainer Aircraft									
22 JPATS	А	37	255,443	38	266,065		38	266,065	U
Total Trainer Aircraft			255,443		266,065			266,065	
Budget Activity 04: Other Aircraft									
Other Aircraft									
23 НС-130Ј		2	167,400						U
24 KC-130J Less: Advance Procurement (PY)	A				(33,832) (-33,832)			(33,832)	U

P-1P: FY 2012 President's Budget (With FY 2011 CR Adjustments), as of January 31, 2011 at 13:53:38

^{*} Reflects the FY 2011 President's Budget with an undistributed adjustment to match the Annualized Continuing Resolution funding level by appropriation.

Department of the Navy FY 2012 President's Budget Exhibit P-1 FY 2012 President's Budget Total Obligational Authority

Total Obligational Authority 31 Jan 2011
(Dollars in Thousands)

Appropriation: 1506N Aircraft Procurement, Navy

Line No Item Nomenclature	Ident Code 	FY 2011 Annualized CR Base** Quantity Cost	FY 2011 Annualized CR OCO** Quantity Cost	FY 2011 Annualized CR Total** Quantity Cost	
19 E-2D Adv Hawkeye Less: Advance Procurement (PY)	A	(917,723) (-94,632)		(917,723) (-94,632)	
		823,091		823,091	
20 E-2D Adv Hawkeye Advance Procurement (CY)		118,619		118,619	U
Total Combat Aircraft		14,944,182	236,604	15,180,786	
Budget Activity 02: Airlift Aircraft					
Airlift Aircraft					
21 C-40A	А				U
Total Airlift Aircraft					
Budget Activity 03: Trainer Aircraft					
Trainer Aircraft					
22 JPATS	A	267,173		267,173	U
Total Trainer Aircraft		267,173		267,173	
Budget Activity 04: Other Aircraft					
Other Aircraft					
23 НС-130Ј					U
24 KC-130J Less: Advance Procurement (PY)	A	(33,832) (-33,832)	(-33,832)		U

P-1P: FY 2012 President's Budget (With FY 2011 CR Adjustments), as of January 31, 2011 at 13:53:38

Page N-5A

^{**} Adjusts each budget line included in the FY 2011 President's Budget request proportionally to match the Annualized Continuing Resolution funding level for each appropriation. Quantities - TBD

Department of the Navy FY 2012 President's Budget Exhibit P-1 FY 2012 President's Budget Total Obligational Authority (Dollars in Thousands)

31 Jan 2011

Appropriation: 1506N Aircraft Procurement, Navy

Line No Item Nomenclature	Ident Code	Quant	-	Quanti	-	Quant	FY 2012 Total city Cost	S e c
19 E-2D Adv Hawkeye Less: Advance Procurement (PY)	А		(1,033,511) (-118,619)	1	(163,500)	6	(1,197,011) (-118,619)) U
			914,892		163,500		1,078,392	-
20 E-2D Adv Hawkeye Advance Procurement (CY)			157,942				157,942	
Total Combat Aircraft			14,428,258		193,500		14,621,758	
Budget Activity 02: Airlift Aircraft								
Airlift Aircraft								
21 C-40A	А							U
Total Airlift Aircraft								•
Budget Activity 03: Trainer Aircraft								
Trainer Aircraft								
22 JPATS	A	36	266,906			36	266,906	
Total Trainer Aircraft			266,906				266,906	•
Budget Activity 04: Other Aircraft								
Other Aircraft								
23 HC-130J								U
24 KC-130J Less: Advance Procurement (PY)	А	1	(87,288)			1	(87,288)	U
			87,288				87,288	•

Department of the Navy FY 2012 President's Budget Exhibit P-1 FY 2012 President's Budget Total Obligational Authority

Total Obligational Authority 31 Jan 2011 (Dollars in Thousands)

Appropriation: 1506N Aircraft Procurement, Navy

		FY 2010		FY 2011 Base Request		FY 2011 OCO Request		FY 2011 Total Request		S
Line No Item Nomenclature	Ident Code	(Base Quantity	e & OCO) / Cost	with (Quantity	CR Adj* Cost	with CR Quantity	Adj* Cost	with C Quantity	R Adj* Cost	e
										-
25 RQ-7 UAV		4	109,988							U
26 MQ-8 UAV	В	5	136,877	3	47,484			3	47,484	U
27 STUASLO UAV				18	23,912			18	23,912	U
28 Other Support Aircraft		_	1,954							U
Total Other Aircraft			416,219		71,396				71,396	
Budget Activity 05: Modification of Aircraft										
Modification Of Aircraft										
29 EA-6 Series	А		84,691		14,891		15,000		29,891	U
30 AEA Systems					33,772				33,772	U
31 AV-8 Series	А		48,044		19,386		72,100		91,486	U
32 F-18 Series	A		536,631		492,821		43,250		536,071	U
33 H-46 Series	A		58,763		17,685				17,685	U
34 AH-1W Series	A		32,886		11,011		35,510		46,521	U
35 H-53 Series	А		237,812		25,871		36,248		62,119	U
36 SH-60 Series	A		91,058		67,779		6,430		74,209	U
37 H-1 Series	A		31,114		3,060				3,060	U
38 EP-3 Series	А		92,245		90,323				90,323	U
39 P-3 Series	A		455,003		221,982		6,000		227,982	U
40 E-2 Series	A		50,284		47,046				47,046	U

P-1P: FY 2012 President's Budget (With FY 2011 CR Adjustments), as of January 31, 2011 at 13:53:38

^{*} Reflects the FY 2011 President's Budget with an undistributed adjustment to match the Annualized Continuing Resolution funding level by appropriation.

Department of the Navy FY 2012 President's Budget Exhibit P-1 FY 2012 President's Budget Total Obligational Authority

Total Obligational Authority 31 Jan 2011
(Dollars in Thousands)

Appropriation: 1506N Aircraft Procurement, Navy

Line No Item Nomenclature	Ident Code	Quantity Cost Quantity Cost		FY 2011 Annualized S CR Total** e Quantity Cost c	9
25 RQ-7 UAV				U	J
26 MQ-8 UAV	В	47,682		47,682 U	J
27 STUASLO UAV		24,012		24,012 U	J
28 Other Support Aircraft				U 	J
Total Other Aircraft		71,694		71,694	
Budget Activity 05: Modification of Aircraft					
Modification Of Aircraft					
29 EA-6 Series	A	14,953	40,102	55,055 U	J
30 AEA Systems		33,913		33,913 U	J
31 AV-8 Series	A	19,467	192,759	212,226 U	J
32 F-18 Series	А	494,874	115,629	610,503 U	J
33 H-46 Series	А	17,759		17,759 U	J
34 AH-1W Series	А	11,057	94,936	105,993 U	J
35 H-53 Series	А	25,979	96,909	122,888 U	J
36 SH-60 Series	А	68,061	17,191	85,252 U	J
37 H-1 Series	А	3,073		3,073 U	J
38 EP-3 Series	A	90,699		90,699 U	J
39 P-3 Series	А	222,907	16,041	238,948 U	J
40 E-2 Series	А	47,242		47,242 U	J

P-1P: FY 2012 President's Budget (With FY 2011 CR Adjustments), as of January 31, 2011 at 13:53:38

Page N-6A

^{**} Adjusts each budget line included in the FY 2011 President's Budget request proportionally to match the Annualized Continuing Resolution funding level for each appropriation. Quantities - TBD

Department of the Navy FY 2012 President's Budget Exhibit P-1 FY 2012 President's Budget Total Obligational Authority (Dollars in Thousands)

31 Jan 2011

Appropriation: 1506N Aircraft Procurement, Navy

Line	Ident		2012 Base	FY 200 OCO		Т	2012 Otal	S e
No Item Nomenclature	Code 	Quantit	-	Quantity 	Cost	Quantit	y Cost	- -
25 RQ-7 UAV								U
26 MQ-8 UAV	В	12	191,986			12	191,986	U
27 STUASLO UAV		8	12,772			8	12,772	U
28 Other Support Aircraft					21,882		21,882	
Total Other Aircraft			292,046		21,882		313,928	-
Budget Activity 05: Modification of Aircraft								
Modification Of Aircraft								
29 EA-6 Series	А		27,734				27,734	U
30 AEA Systems			34,065	!	53,100		87,165	U
31 AV-8 Series	А		30,762	!	53,485		84,247	U
32 F-18 Series	А		499,597	•	46,992		546,589	U
33 H-46 Series	А		27,112				27,112	U
34 AH-1W Series	А		15,828	:	39,418		55,246	U
35 H-53 Series	А		62,820		70,747		133,567	U
36 SH-60 Series	А		83,394				83,394	U
37 H-1 Series	А		11,012		6,420		17,432	U
38 EP-3 Series	А		83,181	:	20,800		103,981	U
39 P-3 Series	А		171,466				171,466	U
40 E-2 Series	A		29,215				29,215	U

Department of the Navy FY 2012 President's Budget Exhibit P-1 FY 2012 President's Budget Total Obligational Authority (Dellaration Thousands)

Total Obligational Authority 31 Jan 2011 (Dollars in Thousands)

Appropriation: 1506N Aircraft Procurement, Navy

Line No Item Nomenclature	Ident Code	FY 2010 (Base & OCO) Quantity Cost	FY 2011 Base Request with CR Adj* Quantity Cost	FY 2011 OCO Request with CR Adj* Quantity Cost	FY 2011 Total Request with CR Adj* Quantity Cost	S e c
41 Trainer A/C Series	А	20,554	23,999		23,999	U
42 C-2A	A	27,870	16,020		16,020	U
43 C-130 Series	A	75,142	17,839		17,839	U
44 FEWSG	A	9,351	21,928		21,928	U
45 Cargo/Transport A/C Series	А	19,369	16,092		16,092	U
46 E-6 Series	A	102,309	149,164		149,164	U
47 Executive Helicopters Series	A	42,325	43,443		43,443	U
48 Special Project Aircraft	A	12,331	14,679	6,100	20,779	U
49 T-45 Series	A	52,615	61,515		61,515	U
50 Power Plant Changes	A	27,865	19,948		19,948	U
51 JPATS Series	A	3,013	1,831		1,831	U
52 Aviation Life Support Mods	A	5,577	8,084		8,084	U
53 Common ECM Equipment	A	296,417	21,947	38,700	60,647	U
54 Common Avionics Changes	A	145,768	101,120	14,100	115,220	U
55 Common Defensive Weapon System	A	5,500		10,500	10,500	U
56 ID Systems	A	24,051	20,397		20,397	U
57 P-8 Series						U
58 MAGTF EW for Aviation	А					U
59 RQ-7 Series			18,121	8,000	26,121	U

P-1P: FY 2012 President's Budget (With FY 2011 CR Adjustments), as of January 31, 2011 at 13:53:38

^{*} Reflects the FY 2011 President's Budget with an undistributed adjustment to match the Annualized Continuing Resolution funding level by appropriation.

Department of the Navy FY 2012 President's Budget Exhibit P-1 FY 2012 President's Budget Total Obligational Authority (Dollars in Thousands)

31 Jan 2011

Appropriation: 1506N Aircraft Procurement, Navy

		FY 2011 Annualized	FY 2011 Annualized	FY 2011 Annualized	S
Line No Item Nomenclature	Ident Code 	CR Base** Quantity Cost	CR OCO** Quantity Cost	CR Total** Quantity Cost	e c -
41 Trainer A/C Series	А	24,099		24,099	U
42 C-2A	А	16,087		16,087	U
43 C-130 Series	А	17,913		17,913	U
44 FEWSG	А	22,019		22,019	U
45 Cargo/Transport A/C Series	A	16,159		16,159	U
46 E-6 Series	А	149,785		149,785	U
47 Executive Helicopters Series	А	43,624		43,624	U
48 Special Project Aircraft	А	14,740	16,308	31,048	U
49 T-45 Series	А	61,771		61,771	U
50 Power Plant Changes	А	20,031		20,031	U
51 JPATS Series	А	1,839		1,839	U
52 Aviation Life Support Mods	А	8,118		8,118	U
53 Common ECM Equipment	А	22,038	103,464	125,502	U
54 Common Avionics Changes	A	101,541	37,696	139,237	U
55 Common Defensive Weapon System	А		28,072	28,072	U
56 ID Systems	А	20,482		20,482	U
57 P-8 Series					U
58 MAGTF EW for Aviation	А				U
59 RQ-7 Series		18,196	21,388	39,584	U

P-1P: FY 2012 President's Budget (With FY 2011 CR Adjustments), as of January 31, 2011 at 13:53:38

Page N-7A

^{**} Adjusts each budget line included in the FY 2011 President's Budget request proportionally to match the Annualized Continuing Resolution funding level for each appropriation. Quantities - TBD

Department of the Navy FY 2012 President's Budget Exhibit P-1 FY 2012 President's Budget Total Obligational Authority (Dollars in Thousands)

31 Jan 2011

Appropriation: 1506N Aircraft Procurement, Navy

Line No Item Nomenclature	Ident Code	FY 2012 Base Quantity Cost	FY 2012 OCO Quantity Cost	FY 2012 Total Quantity Cost	S e c
41 Trainer A/C Series	A	22,090		22,090	U
42 C-2A	А	16,302		16,302	U
43 C-130 Series	А	27,139	59,625	86,764	U
44 FEWSG	А	2,773		2,773	U
45 Cargo/Transport A/C Series	А	16,463	25,880	42,343	U
46 E-6 Series	А	165,253		165,253	U
47 Executive Helicopters Series	А	58,011		58,011	U
48 Special Project Aircraft	А	12,248	11,184	23,432	U
49 T-45 Series	А	57,779		57,779	U
50 Power Plant Changes	А	21,847		21,847	U
51 JPATS Series	А	1,524		1,524	U
52 Aviation Life Support Mods	А	1,069		1,069	U
53 Common ECM Equipment	А	92,072	27,200	119,272	U
54 Common Avionics Changes	А	147,093	13,467	160,560	U
55 Common Defensive Weapon System	А		3,300	3,300	U
56 ID Systems	А	37,330		37,330	U
57 P-8 Series		2,930		2,930	U
58 MAGTF EW for Aviation	А	489		489	U
59 RQ-7 Series		11,419		11,419	U

P-1P: FY 2012 President's Budget (With FY 2011 CR Adjustments), as of January 31, 2011 at 13:53:38

Page N-7B

Department of the Navy FY 2012 President's Budget Exhibit P-1 FY 2012 President's Budget Total Obligational Authority

Total Obligational Authority 31 Jan 2011 (Dollars in Thousands)

Appropriation: 1506N Aircraft Procurement, Navy

Line No Item Nomenclature	Ident Code	FY 2010 (Base & OCO) Quantity Cost	FY 2011 Base Request with CR Adj* Quantity Cost	_	FY 2011 Total Request with CR Adj* Quantity Cost	е
60 V-22 (Tilt/Rotor ACFT) Osprey	В	94,223	21,985	36,420	58,405	
Total Modification of Aircraft			1,623,739	328,358	1,952,097	
Budget Activity 06: Aircraft Spares and Repair Parts						
Aircraft Spares And Repair Parts						
61 Spares And Repair Parts	А		1,244,673	3,500	1,248,173	
Total Aircraft Spares and Repair Parts		1,268,061	1,244,673	3,500	1,248,173	
Budget Activity 07: Aircraft Support Equip & Facilit	ies					
Aircraft Support Equip & Facilities						
62 Common Ground Equipment	А	359,172	322,063		322,063	U
63 Aircraft Industrial Facilities	А	11,041	17,998		17,998	U
64 War Consumables	А	55,235	25,248		25,248	U
65 Other Production Charges	А	23,787	7,579		7,579	U
66 Special Support Equipment	А	42,017	45,916		45,916	U
67 First Destination Transportation	А	2,074	1,752		1,752	U
68 Cancelled Account Adjustments	А	2				U
Total Aircraft Support Equip & Facilities		493,328	420,556		420,556	

P-1P: FY 2012 President's Budget (With FY 2011 CR Adjustments), as of January 31, 2011 at 13:53:38

^{*} Reflects the FY 2011 President's Budget with an undistributed adjustment to match the Annualized Continuing Resolution funding level by appropriation.

Department of the Navy FY 2012 President's Budget Exhibit P-1 FY 2012 President's Budget Total Obligational Authority

Total Obligational Authority 31 Jan 2011 (Dollars in Thousands)

Appropriation: 1506N Aircraft Procurement, Navy

Line No Item Nomenclature	Ident Code	FY 2011 Annualized CR Base** Quantity Cost		CR Total**	S e c
60 V-22 (Tilt/Rotor ACFT) Osprey	В	22,077	•		U
Total Modification of Aircraft		1,630,503	877,864	2,508,367	
Budget Activity 06: Aircraft Spares and Repair	Parts				
Aircraft Spares And Repair Parts					
61 Spares And Repair Parts	А	1,249,858	9,356	1,259,214	U
Total Aircraft Spares and Repair Parts		1,249,858	9,356	1,259,214	
Budget Activity 07: Aircraft Support Equip & Fa	acilities				
Aircraft Support Equip & Facilities					
62 Common Ground Equipment	А	323,405		323,405	U
63 Aircraft Industrial Facilities	А	18,073		18,073	U
64 War Consumables	А	25,353		25,353	U
65 Other Production Charges	А	7,611		7,611	U
66 Special Support Equipment	А	46,107		46,107	U
67 First Destination Transportation	A	1,759		1,759	U
68 Cancelled Account Adjustments	A				U
Total Aircraft Support Equip & Facilities		422,308		422,308	

Page N-8A

P-1P: FY 2012 President's Budget (With FY 2011 CR Adjustments), as of January 31, 2011 at 13:53:38

^{**} Adjusts each budget line included in the FY 2011 President's Budget request proportionally to match the Annualized Continuing Resolution funding level for each appropriation. Quantities - TBD

Department of the Navy FY 2012 President's Budget Exhibit P-1 FY 2012 President's Budget Total Obligational Authority (Dollars in Thousands)

31 Jan 2011

Appropriation: 1506N Aircraft Procurement, Navy

Line	Ident	FY 2012 Base	FY 2012 OCO	FY 2012 Total	
No Item Nomenclature	Code			Quantity Cost	e c -
60 V-22 (Tilt/Rotor ACFT) Osprey	В	60,264	•	90,264	
Total Modification of Aircraft		1,830,281			-
Budget Activity 06: Aircraft Spares and Repair Parts					
Aircraft Spares And Repair Parts					
61 Spares And Repair Parts	A	1,331,961		1,371,021	
Total Aircraft Spares and Repair Parts		1,331,961	39,060		-
Budget Activity 07: Aircraft Support Equip & Facilit	ies				
Aircraft Support Equip & Facilities					
62 Common Ground Equipment	A	351,685	10,800	362,485	U
63 Aircraft Industrial Facilities	А	22,358		22,358	U
64 War Consumables	А	27,300		27,300	U
65 Other Production Charges	А	10,124	4,100	14,224	U
66 Special Support Equipment	A	24,395		24,395	U
67 First Destination Transportation	А	1,719		1,719	U
68 Cancelled Account Adjustments	A				U
Total Aircraft Support Equip & Facilities		437,581	14,900	452,481	-

Department of the Navy FY 2012 President's Budget Exhibit P-1 FY 2012 President's Budget Total Obligational Authority (Dollars in Thousands)

31 Jan 2011

Appropriation: 1506N Aircraft Procurement, Navy

Line No Item Nomenclature Budget Activity 20: Undistributed	Ident Code 	FY 2010 (Base & OCO) Quantity Cost	FY 2011 Base Request with CR Adj* Quantity Cost	FY 2011 OCO Request with CR Adj* Quantity Cost	FY 2011 Total Request S with CR Adj* e Quantity Cost c
Undistributed					
69 Adj to Match Continuing Resolution	A		77,105	703,466	780,571 U
Total Undistributed			77,105 	703,466	780,571
Total Aircraft Procurement, Navy		19,790,882	18,585,718	1,123,824	19,709,542

P-1P: FY 2012 President's Budget (With FY 2011 CR Adjustments), as of January 31, 2011 at 13:53:38

^{*} Reflects the FY 2011 President's Budget with an undistributed adjustment to match the Annualized Continuing Resolution funding level by appropriation.

Department of the Navy FY 2012 President's Budget Exhibit P-1 FY 2012 President's Budget Total Obligational Authority (Dollars in Thousands)

igational Authority 31 Jan 2011

Appropriation: 1506N Aircraft Procurement, Navy

		FY 2011 Annualized		FY 2011		FY 2011			
				Annual	Annualized		ized	S	
Line	Ident	CR Base	e**	CR OC	0**	CR Total**		е	
No Item Nomenclature	Code	Quantity	Cost	Quantity	Cost	Quantity	Cost	C	
								-	
Budget Activity 20: Undistributed									
Undistributed									
69 Adj to Match Continuing Resolution	А							U	
Total Undistributed									
Total Aircraft Procurement, Navy		18,5	85,718	1,1	23,824	19,7	09,542		

P-1P: FY 2012 President's Budget (With FY 2011 CR Adjustments), as of January 31, 2011 at 13:53:38

Page N-9A

^{**} Adjusts each budget line included in the FY 2011 President's Budget request proportionally to match the Annualized Continuing Resolution funding level for each appropriation. Quantities - TBD

Department of the Navy FY 2012 President's Budget Exhibit P-1 FY 2012 President's Budget Total Obligational Authority (Dollars in Thousands)

FY 2012

FY 2012

FY 2012

S

31 Jan 2011

Appropriation: 1506N Aircraft Procurement, Navy

		11 20	12	11 20	12	11 20	12	\sim	
Line	Ident	Base		oco		Total		е	
No Item Nomenclature	Code	Quantity	Cost	Quantity	Cost	Quantity	Cost	C	
								-	
Budget Activity 20: Undistributed									
Undistributed									
69 Adj to Match Continuing Resolution	A							U	
Total Undistributed									
Total Aircraft Procurement, Navy		18,5	87,033	7	30,960	19,3	17,993		

P-1P: FY 2012 President's Budget (With FY 2011 CR Adjustments), as of January 31, 2011 at 13:53:38

Page N-9B

Department of the Navy FY 2012 President's Budget Exhibit P-1 FY 2012 President's Budget Total Obligational Authority

Total Obligational Authority 31 Jan 2011
(Dollars in Thousands)

Appropriation: Weapons Procurement, Navy

Budget Activity	FY 2010 (Base & OCO)	FY 2011 Base Request with CR Adj*	FY 2011 OCO Request with CR Adj*	FY 2011 Total Request with CR Adj*
01. Ballistic Missiles	1,050,171	1,110,357		1,110,357
02. Other Missiles	1,777,244	1,826,285	88,427	1,914,712
03. Torpedoes and Related Equipment	208,700	158,733		158,733
04. Other Weapons	280,157	205,613	4,998	210,611
06. Spares and Repair Parts	61,489	58,806		58,806
20. Undistributed		-12,578	-42,725	-55,303
Total Weapons Procurement, Navy	3,377,761	3,347,216	50,700	3,397,916

P-1P: FY 2012 President's Budget (With FY 2011 CR Adjustments), as of January 31, 2011 at 13:53:38

^{*} Reflects the FY 2011 President's Budget with an undistributed adjustment to match the Annualized Continuing Resolution funding level by appropriation.

Department of the Navy FY 2012 President's Budget Exhibit P-1 FY 2012 President's Budget Total Obligational Authority (Dollars in Thousands)

31 Jan 2011

Appropriation: Weapons Procurement, Navy

Budget Activity	FY 2011 Annualized CR Base**	FY 2011 Annualized CR OCO**	FY 2011 Annualized CR Total**
01. Ballistic Missiles	1,106,200		1,106,200
02. Other Missiles	1,819,448	47,987	1,867,435
03. Torpedoes and Related Equipment	158,138		158,138
04. Other Weapons	204,843	2,713	207,556
06. Spares and Repair Parts	58,587		58,587
20. Undistributed			
Total Weapons Procurement, Navy	3,347,216	50,700	3,397,916

^{**} Adjusts each budget line included in the FY 2011 President's Budget request proportionally to match the Annualized Continuing Resolution funding level for each appropriation. Quantities - TBD

Department of the Navy FY 2012 President's Budget Exhibit P-1 FY 2012 President's Budget Total Obligational Authority (Dollars in Thousands)

31 Jan 2011

Appropriation: Weapons Procurement, Navy

Budget Activity	FY 2012 Base	FY 2012 OCO	FY 2012 Total
01. Ballistic Missiles	1,312,594		1,312,594
02. Other Missiles	1,649,760	34,000	1,683,760
03. Torpedoes and Related Equipment	213,886		213,886
04. Other Weapons	176,285	7,070	183,355
06. Spares and Repair Parts	55,953		55,953
20. Undistributed			
Total Weapons Procurement, Navy	3,408,478	41,070	3,449,548

Department of the Navy FY 2012 President's Budget Exhibit P-1 FY 2012 President's Budget Total Obligational Authority

Total Obligational Authority 31 Jan 2011 (Dollars in Thousands)

Appropriation: 1507N Weapons Procurement, Navy

Line No Item Nomenclature	Ident Code		FY 2010 ase & OCO) ity Cost	Вая	FY 2011 se Request th CR Adj* ity Cost	FY 2 OCO Re with O Quantity		Tota	h CR Adj*	
NO Item Nomenciature		Quant.	-	Quant.	_	Quantity		Quanti	-	
Budget Activity 01: Ballistic Missiles										
Modification Of Missiles										
1 Trident II Mods		24	1,046,735	24	1,106,911			24	1,106,911	U
Support Equipment & Facilities										
2 Missile Industrial Facilities	А		3,436		3,446				3,446	U
Total Ballistic Missiles			1,050,171		1,110,357				1,110,357	-
Budget Activity 02: Other Missiles										
Strategic Missiles										
3 Tomahawk	А	196	276,499	196	300,178			196	300,178	U
Tactical Missiles										
4 AMRAAM	А	71	138,079	101	155,553			101	155,553	U
5 Sidewinder	А	161	53,679	146	52,293	9	2,923	155	55,216	U
6 JSOW	В	313	141,997	333	131,141			333	131,141	U
7 Standard Missile	А	45	188,549	67	295,922			67	295,922	U
8 Ram	А	90	69,728	90	74,976			90	74,976	U
9 Hellfire	А	1344	108,728	575	43,495	794	85,504	1369	128,999	U
10 Stand Off Precision Guided Munitions (SOPGM)	А									U
11 Aerial Targets	А		47,549		43,988				43,988	U
12 Other Missile Support	А		3,916		3,981				3,981	U

P-1P: FY 2012 President's Budget (With FY 2011 CR Adjustments), as of January 31, 2011 at 13:53:38

^{*} Reflects the FY 2011 President's Budget with an undistributed adjustment to match the Annualized Continuing Resolution funding level by appropriation.

Department of the Navy FY 2012 President's Budget Exhibit P-1 FY 2012 President's Budget Total Obligational Authority

Total Obligational Authority 31 Jan 2011 (Dollars in Thousands)

Appropriation: 1507N Weapons Procurement, Navy

Line	Ident	FY 2011 Annualized CR Base**	FY 2011 Annualized CR OCO**	FY 2011 Annualized CR Total**	S e
No Item Nomenclature	Code	Quantity Cost	Quantity Cost	Quantity Cost	
Budget Activity 01: Ballistic Missiles					
Modification Of Missiles					
1 Trident II Mods		1,102,767		1,102,767	U
Support Equipment & Facilities					
2 Missile Industrial Facilities	A	3,433		3,433	
Total Ballistic Missiles		1,106,200		1,106,200	-
Budget Activity 02: Other Missiles					
Strategic Missiles					
3 Tomahawk	A	299,054		299,054	U
Tactical Missiles					
4 AMRAAM	А	154,971		154,971	U
5 Sidewinder	A	52,097	1,586	53,683	U
6 JSOW	В	130,650		130,650	U
7 Standard Missile	A	294,814		294,814	U
8 Ram	A	74,695		74,695	U
9 Hellfire	A	43,332	46,401	89,733	U
10 Stand Off Precision Guided Munitions (SOPGM)	А				U
11 Aerial Targets	А	43,823		43,823	U
12 Other Missile Support	А	3,966		3,966	U

P-1P: FY 2012 President's Budget (With FY 2011 CR Adjustments), as of January 31, 2011 at 13:53:38

Page N-11A

^{**} Adjusts each budget line included in the FY 2011 President's Budget request proportionally to match the Annualized Continuing Resolution funding level for each appropriation. Quantities - TBD

Department of the Navy FY 2012 President's Budget Exhibit P-1 FY 2012 President's Budget Total Obligational Authority

Total Obligational Authority 31 Jan 2011
(Dollars in Thousands)

Appropriation: 1507N Weapons Procurement, Navy

Line			FY 2012 Base	FY 2012 OCO			Y 2012 Total	S e
No Item Nomenclature	Code	Quant:	ity Cost	Quantity	Cost	Quanti	ty Cost	
Budget Activity 01: Ballistic Missiles								
Modification Of Missiles								
1 Trident II Mods		24	1,309,102			24	1,309,102	U
Support Equipment & Facilities								
2 Missile Industrial Facilities	А		3,492	_			3,492	
Total Ballistic Missiles			1,312,594				1,312,594	
Budget Activity 02: Other Missiles								
Strategic Missiles								
3 Tomahawk	А	196	303,306			196	303,306	U
Tactical Missiles								
4 AMRAAM	А	161	188,494			161	188,494	U
5 Sidewinder	А	132	47,098			132	47,098	U
6 JSOW	В	266	137,722			266	137,722	U
7 Standard Missile	А	89	420,324			89	420,324	U
8 Ram	А	61	66,197			61	66,197	U
9 Hellfire	А	281	22,703	140	14,000	421	36,703	U
10 Stand Off Precision Guided Munitions (SOPGM)	А			150	20,000	150	20,000	U
11 Aerial Targets	А		46,359				46,359	U
12 Other Missile Support	А		3,561				3,561	U

P-1P: FY 2012 President's Budget (With FY 2011 CR Adjustments), as of January 31, 2011 at 13:53:38

Page N-11B

Department of the Navy FY 2012 President's Budget Exhibit P-1 FY 2012 President's Budget Total Obligational Authority

Total Obligational Authority 31 Jan 2011 (Dollars in Thousands)

Appropriation: 1507N Weapons Procurement, Navy

Line	Ident		2010 e & OCO)	Base	2011 Request CR Adj*	FY 20 OCO Rec with CF	quest	Total	2011 Request CR Adj*	S e
No Item Nomenclature	Code	Quantit	-	Quantity	-	Quantity	Cost	Quantity		C -
Modification Of Missiles										
13 ESSM	А	43	51,229	33	48,152			33	48,152	U
14 Harm Mods	А	33	47,825		53,543				53,543	U
15 Standard Missiles Mods	А	108	81,200		61,896				61,896	U
Support Equipment & Facilities										
16 Weapons Industrial Facilities	А		12,672		3,281				3,281	U
17 Fleet Satellite Comm Follow-On Less: Advance Procurement (PY)	A	1	(508,791) (-27,776)		(534,492) (-28,758)				(534,492) (-28,758)	U
			481,015	•	505,734			-	505,734	-
18 Fleet Satellite Comm Follow-On Advance Procurement (CY)			28,847							U
Ordnance Support Equipment										
19 Ordnance Support Equipment	А		45,732		52,152				52,152	
Total Other Missiles			1,777,244		1,826,285		88,427		.,914,712	-
Budget Activity 03: Torpedoes and Related Equipment										
Torpedoes And Related Equip										
20 ASW Targets	А		9,259		10,123				10,123	U
Mod Of Torpedoes And Related Equip										
21 MK-54 Torpedo Mods	А	120	89,985		42,144				42,144	U
22 MK-48 Torpedo ADCAP Mods	А	85	56,134		43,559				43,559	U

P-1P: FY 2012 President's Budget (With FY 2011 CR Adjustments), as of January 31, 2011 at 13:53:38

^{*} Reflects the FY 2011 President's Budget with an undistributed adjustment to match the Annualized Continuing Resolution funding level by appropriation.

Department of the Navy FY 2012 President's Budget Exhibit P-1 FY 2012 President's Budget Total Obligational Authority

Total Obligational Authority 31 Jan 2011 (Dollars in Thousands)

Appropriation: 1507N Weapons Procurement, Navy

Line No Item Nomenclature	Ident Code	FY 2011 Annualized CR Base** Quantity Cost	FY 2011 Annualized CR OCO** Quantity Cost	FY 2011 Annualized S CR Total** e Quantity Cost c
Modification Of Missiles				
13 ESSM	А	47,972		47,972 U
14 Harm Mods	А	53,343		53,343 U
15 Standard Missiles Mods	А	61,664		61,664 U
Support Equipment & Facilities				
16 Weapons Industrial Facilities	А	3,269		3,269 U
17 Fleet Satellite Comm Follow-On Less: Advance Procurement (PY)	А	(532,599) (-28,758)		(532,599) U (-28,758) U
		503,841		503,841
18 Fleet Satellite Comm Follow-On Advance Procurement (CY)				υ
Ordnance Support Equipment				
19 Ordnance Support Equipment	А	51,957		51,957 U
Total Other Missiles		1,819,448	47,987	1,867,435
Budget Activity 03: Torpedoes and Related Equipment				
Torpedoes And Related Equip				
20 ASW Targets	А	10,085		10,085 U
Mod Of Torpedoes And Related Equip				
21 MK-54 Torpedo Mods	А	41,986		41,986 U
22 MK-48 Torpedo ADCAP Mods	А	43,396		43,396 U

P-1P: FY 2012 President's Budget (With FY 2011 CR Adjustments), as of January 31, 2011 at 13:53:38

Page N-12A

^{**} Adjusts each budget line included in the FY 2011 President's Budget request proportionally to match the Annualized Continuing Resolution funding level for each appropriation. Quantities - TBD

Department of the Navy FY 2012 President's Budget Exhibit P-1 FY 2012 President's Budget Total Obligational Authority (Dollars in Thousands)

31 Jan 2011

Appropriation: 1507N Weapons Procurement, Navy

Line	Ident	FY 2 Ba		FY 2012 OCO		FY 2012 Total		S e
No Item Nomenclature	Code	Quantity	Cost	Quantity	Cost	Quantity	Cost	
Modification Of Missiles								
13 ESSM	А	35	48,486			35	48,486	U
14 Harm Mods	А	72	73,061			72	73,061	U
15 Standard Missiles Mods	А							U
Support Equipment & Facilities								
16 Weapons Industrial Facilities	А		1,979				1,979	U
17 Fleet Satellite Comm Follow-On Less: Advance Procurement (PY)	А		238,215)				238,215)	U
			238,215				238,215	-
18 Fleet Satellite Comm Follow-On Advance Procurement (CY)								U
Ordnance Support Equipment								
19 Ordnance Support Equipment	A		52,255				52,255	
Total Other Missiles			649,760		34,000		683,760	
Budget Activity 03: Torpedoes and Related Equipment								
Torpedoes And Related Equip								
20 ASW Targets	A		31,803				31,803	U
Mod Of Torpedoes And Related Equip								
21 MK-54 Torpedo Mods	А	45	78,045			45	78,045	U
22 MK-48 Torpedo ADCAP Mods	А	48	42,493			48	42,493	U

Department of the Navy FY 2012 President's Budget Exhibit P-1 FY 2012 President's Budget Total Obligational Authority

Total Obligational Authority 31 Jan 2011 (Dollars in Thousands)

Appropriation: 1507N Weapons Procurement, Navy

Line No Item Nomenclature	Ident Code	FY 2010 (Base & OCO) Quantity Cost		FY 2011 Base Request with CR Adj* Quantity Cost	FY 201 OCO Requ with CR Quantity	iest	FY 2011 Total Request with CR Adj* Quantity Cos	e t c
23 Quickstrike Mine	В	4	4,666	6,090			6,09	0 U
Support Equipment								
24 Torpedo Support Equipment	A	35	5,220	43,766			43,76	6 U
25 ASW Range Support	А	10	0,013	9,557			9,55	7 U
Destination Transportation								
26 First Destination Transportation	А		3,423	3,494			3,49	4 U
Total Torpedoes and Related Equipment			8,700	158,733			158,73	3
Budget Activity 04: Other Weapons								
Guns And Gun Mounts								
27 Small Arms And Weapons	A	12	2,703	14,316		4,998	19,31	4 U
Modification Of Guns And Gun Mounts								
28 CIWS Mods	А	20 158	8,406	41,408			41,40	8 U
29 Coast Guard Weapons	А	23	1,092	20,657			20,65	7 U
30 Gun Mount Mods	А	24	4,316	43,991			43,99	1 U
31 LCS Module Weapons	В			9,808			9,80	8 U
32 Cruiser Modernization Weapons	A	51	1,069	52,426			52,42	6 U
33 Airborne Mine Neutralization Systems	А	12	2,271	23,007			23,00	7 U

P-1P: FY 2012 President's Budget (With FY 2011 CR Adjustments), as of January 31, 2011 at 13:53:38

^{*} Reflects the FY 2011 President's Budget with an undistributed adjustment to match the Annualized Continuing Resolution funding level by appropriation.

Department of the Navy FY 2012 President's Budget Exhibit P-1 FY 2012 President's Budget Total Obligational Authority

Total Obligational Authority 31 Jan 2011 (Dollars in Thousands)

Appropriation: 1507N Weapons Procurement, Navy

Line No Item Nomenclature	Ident Code	FY 2011 Annualized CR Base** Quantity Cost	FY 2011 Annualized CR OCO** Quantity Cost	FY 2011 Annualized S CR Total** e Quantity Cost c	
NO Item Nomenciature			cost		
23 Quickstrike Mine	В	6,067		6,067 U	
Support Equipment					
24 Torpedo Support Equipment	А	43,602		43,602 U	
25 ASW Range Support	А	9,521		9,521 U	
Destination Transportation					
26 First Destination Transportation	А	3,481		3,481 U	
Total Torpedoes and Related Equipment		158,138		158,138	
Budget Activity 04: Other Weapons					
Guns And Gun Mounts					
27 Small Arms And Weapons	А	14,262	2,713	16,975 U	
Modification Of Guns And Gun Mounts					
28 CIWS Mods	А	41,253		41,253 U	
29 Coast Guard Weapons	А	20,580		20,580 U	
30 Gun Mount Mods	А	43,826		43,826 U	
31 LCS Module Weapons	В	9,771		9,771 U	
32 Cruiser Modernization Weapons	А	52,230		52,230 U	
33 Airborne Mine Neutralization Systems	А	22,921		22,921 U	

Page N-13A

P-1P: FY 2012 President's Budget (With FY 2011 CR Adjustments), as of January 31, 2011 at 13:53:38

^{**} Adjusts each budget line included in the FY 2011 President's Budget request proportionally to match the Annualized Continuing Resolution funding level for each appropriation. Quantities - TBD

Department of the Navy FY 2012 President's Budget Exhibit P-1 FY 2012 President's Budget Total Obligational Authority (Dollars in Thousands)

31 Jan 2011

Appropriation: 1507N Weapons Procurement, Navy

Line	Ident	FY 2012 Base	FY 2012 OCO	FY 2012 Total	s e
No Item Nomenclature	Code	Quantity Cost	Quantity Cost	Quantity Cost	
23 Quickstrike Mine	В	5,770		5,770	U
Support Equipment					
24 Torpedo Support Equipment	A	43,003		43,003	U
25 ASW Range Support	A	9,219		9,219	U
Destination Transportation					
26 First Destination Transportation	А	3,553		3,553	U
Total Torpedoes and Related Equipment		213,886		213,886	-
Budget Activity 04: Other Weapons					
Guns And Gun Mounts					
27 Small Arms And Weapons	A	15,037	7,070	22,107	U
Modification Of Guns And Gun Mounts					
28 CIWS Mods	A	37,550		37,550	U
29 Coast Guard Weapons	A	17,525		17,525	U
30 Gun Mount Mods	A	43,957		43,957	U
31 LCS Module Weapons	В				U
32 Cruiser Modernization Weapons	А	50,013		50,013	U
33 Airborne Mine Neutralization Systems	A	12,203		12,203	U

P-1P: FY 2012 President's Budget (With FY 2011 CR Adjustments), as of January 31, 2011 at 13:53:38

Page N-13B

Department of the Navy FY 2012 President's Budget Exhibit P-1 FY 2012 President's Budget Total Obligational Authority

Total Obligational Authority 31 Jan 2011 (Dollars in Thousands)

Appropriation: 1507N Weapons Procurement, Navy

Line	FY 2010 Ident (Base & OCO)		FY 2011 Base Request with CR Adj*	FY 2011 OCO Request with CR Adj*	FY 2011 Total Request with CR Adj*	
No Item Nomenclature	Code	Quantity Cost	Quantity Cost	Quantity Cost	Quantity Cost	
						-
Other						
34 Cancelled Account Adjustments	А	300				U
Total Other Weapons		280,157	205,613	4,998	210,611	
Budget Activity 06: Spares and Repair Parts						
Spares And Repair Parts						
35 Spares And Repair Parts	А	61,489	58,806		58,806	U
Total Spares and Repair Parts		61,489	58,806		58,806	
Budget Activity 20: Undistributed						
Undistributed						
36 Adj to Match Continuing Resolution	А		-12,578	-42,725	-55,303 	U
Total Undistributed			-12,578	-42,725 	-55,303 	
Total Weapons Procurement, Navy		3,377,761	3,347,216	50,700	3,397,916	

P-1P: FY 2012 President's Budget (With FY 2011 CR Adjustments), as of January 31, 2011 at 13:53:38

^{*} Reflects the FY 2011 President's Budget with an undistributed adjustment to match the Annualized Continuing Resolution funding level by appropriation.

Department of the Navy FY 2012 President's Budget Exhibit P-1 FY 2012 President's Budget Total Obligational Authority (Dollars in Thousands)

31 Jan 2011

Appropriation: 1507N Weapons Procurement, Navy

Line	Ident	FY 2011 Annualized	FY 2011 Annualized CR OCO**	FY 2011 Annualized S	S e	
No Item Nomenclature	Code	Quantity Cost		Quantity Cost c		
Other						
34 Cancelled Account Adjustments	A			υ		
Total Other Weapons		204,843				
Budget Activity 06: Spares and Repair Parts						
Spares And Repair Parts						
35 Spares And Repair Parts	А	58,587		58,587 U		
Total Spares and Repair Parts		58,587		58,587		
Budget Activity 20: Undistributed						
Undistributed						
36 Adj to Match Continuing Resolution	А			U		
Total Undistributed						
Total Weapons Procurement, Navy		3,347,216	50,700	3,397,916		

Page N-14A

P-1P: FY 2012 President's Budget (With FY 2011 CR Adjustments), as of January 31, 2011 at 13:53:38

^{**} Adjusts each budget line included in the FY 2011 President's Budget request proportionally to match the Annualized Continuing Resolution funding level for each appropriation. Quantities - TBD

Department of the Navy FY 2012 President's Budget Exhibit P-1 FY 2012 President's Budget Total Obligational Authority (Dollars in Thousands)

31 Jan 2011

Appropriation: 1507N Weapons Procurement, Navy

Line No Item Nomenclature	Ident Code	FY 2012 Base Quantity Cost	Base OCO		S e c
Other					
34 Cancelled Account Adjustments	A				U
Total Other Weapons		176,285	7,070	183,355	
Budget Activity 06: Spares and Repair Parts					
Spares And Repair Parts					
35 Spares And Repair Parts	A	55,953		55,953	U
Total Spares and Repair Parts		55,953		55,953	
Budget Activity 20: Undistributed					
Undistributed					
36 Adj to Match Continuing Resolution	A				U
Total Undistributed					
Total Weapons Procurement, Navy		3,408,478	41,070	3,449,548	

P-1P: FY 2012 President's Budget (With FY 2011 CR Adjustments), as of January 31, 2011 at 13:53:38

Page N-14B

Department of the Navy FY 2012 President's Budget Exhibit P-1 FY 2012 President's Budget Total Obligational Authority

Total Obligational Authority 31 Jan 2011
(Dollars in Thousands)

Appropriation: Procurement of Ammo, Navy & MC

Budget Activity	FY 2010 (Base & OCO)	FY 2011 Base Request with CR Adj*	FY 2011 OCO Request with CR Adj*	FY 2011 Total Request with CR Adj*
01. Proc Ammo, Navy	604,182	459,188	194,816	654,004
02. Proc Ammo, MC	885,101	358,803	370,268	729,071
20. Undistributed		-19,810	110,873	91,063
Total Procurement of Ammo, Navy & MC	1,489,283	798,181	675,957	1,474,138

P-1P: FY 2012 President's Budget (With FY 2011 CR Adjustments), as of January 31, 2011 at 13:53:38

^{*} Reflects the FY 2011 President's Budget with an undistributed adjustment to match the Annualized Continuing Resolution funding level by appropriation.

Department of the Navy FY 2012 President's Budget Exhibit P-1 FY 2012 President's Budget Total Obligational Authority (Dollars in Thousands)

31 Jan 2011

Appropriation: Procurement of Ammo, Navy & MC

Budget Activity	FY 2011 Annualized CR Base**	FY 2011 Annualized CR OCO**	FY 2011 Annualized CR Total**
01. Proc Ammo, Navy	448,067	233,040	681,107
02. Proc Ammo, MC	350,114	442,917	793,031
20. Undistributed			
Total Procurement of Ammo, Navy & MC	798,181	675,957	1,474,138

P-1P: FY 2012 President's Budget (With FY 2011 CR Adjustments), as of January 31, 2011 at 13:53:38

^{**} Adjusts each budget line included in the FY 2011 President's Budget request proportionally to match the Annualized Continuing Resolution funding level for each appropriation. Quantities - TBD

Department of the Navy FY 2012 President's Budget Exhibit P-1 FY 2012 President's Budget Total Obligational Authority (Dollars in Thousands)

31 Jan 2011

Appropriation: Procurement of Ammo, Navy & MC

Budget Activity	FY 2012 Base	FY 2012 OCO	FY 2012 Total
01. Proc Ammo, Navy	395,355	134,983	530,338
02. Proc Ammo, MC	324,597	182,117	506,714
20. Undistributed			
Total Procurement of Ammo, Navy & MC	719,952	317,100	1,037,052

P-1P: FY 2012 President's Budget (With FY 2011 CR Adjustments), as of January 31, 2011 at 13:53:38

Page N-15B

Department of the Navy FY 2012 President's Budget Exhibit P-1 FY 2012 President's Budget Total Obligational Authority

Total Obligational Authority 31 Jan 2011 (Dollars in Thousands)

Appropriation: 1508N Procurement of Ammo, Navy & MC

Line No Item Nomenclature	Ident Code	FY 2010 (Base & OCO) Quantity Cost	FY 2011 Base Request with CR Adj* Quantity Cost	FY 2011 OCO Request with CR Adj* Quantity Cost	FY 2011 Total Request S with CR Adj* e Quantity Cost c
Budget Activity 01: Proc Ammo, Navy					
Navy Ammunition					
1 General Purpose Bombs	А	113,501	80,028	6,060	86,088 U
2 JDAM	В	1,962			U
3 Airborne Rockets, All Types	А	75,034	38,721	76,043	114,764 U
4 Machine Gun Ammunition	А	92,402	21,003	69,660	90,663 U
5 Practice Bombs	А	28,016	33,666		33,666 U
6 Cartridges & Cart Actuated Devices	А	47,852	53,667		53,667 U
7 Air Expendable Countermeasures	А	84,413	59,626	33,632	93,258 U
8 JATOS	А	3,220	2,869		2,869 U
9 5 Inch/54 Gun Ammunition	А	23,364	34,492		34,492 U
10 Intermediate Caliber Gun Ammunition	А	25,894	37,234		37,234 U
11 Other Ship Gun Ammunition	А	38,658	36,275	455	36,730 U
12 Small Arms & Landing Party Ammo	А	54,630	46,192	7,757	53,949 U
13 Pyrotechnic And Demolition	А	12,032	11,310	1,209	12,519 U
14 Ammunition Less Than \$5 Million	А	3,204	4,105		4,105 U
Total Proc Ammo, Navy		604,182	459,188	194,816	654,004

P-1P: FY 2012 President's Budget (With FY 2011 CR Adjustments), as of January 31, 2011 at 13:53:38

^{*} Reflects the FY 2011 President's Budget with an undistributed adjustment to match the Annualized Continuing Resolution funding level by appropriation.

Department of the Navy FY 2012 President's Budget Exhibit P-1 FY 2012 President's Budget Total Obligational Authority

Total Obligational Authority 31 Jan 2011
(Dollars in Thousands)

Appropriation: 1508N Procurement of Ammo, Navy & MC

Line No Item Nomenclature	200 1 1		Annualized Annualized CR Base** CR OCO** Quantity Cost Quantity Cost Qu		Annualized Annualized Ident CR Base** CR OCO** Code Quantity Cost Quantity Cost	
Budget Activity 01: Proc Ammo, Navy						
Navy Ammunition						
1 General Purpose Bombs	А	78,090	7,249	85,339 U		
2 JDAM	В			U		
3 Airborne Rockets, All Types	А	37,783	90,963	128,746 U		
4 Machine Gun Ammunition	А	20,494	83,328	103,822 U		
5 Practice Bombs	A	32,851		32,851 U		
6 Cartridges & Cart Actuated Devices	A	52,367		52,367 U		
7 Air Expendable Countermeasures	A	58,182	40,231	98,413 U		
8 JATOS	A	2,800		2,800 U		
9 5 Inch/54 Gun Ammunition	А	33,657		33,657 U		
10 Intermediate Caliber Gun Ammunition	А	36,332		36,332 U		
11 Other Ship Gun Ammunition	A	35,396	544	35,940 U		
12 Small Arms & Landing Party Ammo	А	45,073	9,279	54,352 U		
13 Pyrotechnic And Demolition	А	11,036	1,446	12,482 U		
14 Ammunition Less Than \$5 Million	А	4,006		4,006 U		
Total Proc Ammo, Navy		448,067	233,040	681,107		

Page N-16A

P-1P: FY 2012 President's Budget (With FY 2011 CR Adjustments), as of January 31, 2011 at 13:53:38

^{**} Adjusts each budget line included in the FY 2011 President's Budget request proportionally to match the Annualized Continuing Resolution funding level for each appropriation. Quantities - TBD

Department of the Navy FY 2012 President's Budget Exhibit P-1 FY 2012 President's Budget Total Obligational Authority (Dollars in Thousands)

31 Jan 2011

Appropriation: 1508N Procurement of Ammo, Navy & MC

Line	FY 2012 Ident Base		FY 2012 OCO	FY 2012 Total	S e	
No Item Nomenclature	Code 	Quantity Cost	Quantity Cost	Quantity Cost	C -	
Budget Activity 01: Proc Ammo, Navy						
Navy Ammunition						
1 General Purpose Bombs	А	64,766		64,766	U	
2 JDAM	В				U	
3 Airborne Rockets, All Types	А	38,264	80,200	118,464	U	
4 Machine Gun Ammunition	А	17,788	22,400	40,188	U	
5 Practice Bombs	А	35,289		35,289	U	
6 Cartridges & Cart Actuated Devices	А	49,416		49,416	U	
7 Air Expendable Countermeasures	А	60,677	20,000	80,677	U	
8 JATOS	А	2,766		2,766	U	
9 5 Inch/54 Gun Ammunition	А	19,006		19,006	U	
10 Intermediate Caliber Gun Ammunition	А	19,320		19,320	U	
11 Other Ship Gun Ammunition	А	21,938	182	22,120	U	
12 Small Arms & Landing Party Ammo	А	51,819	4,545	56,364	U	
13 Pyrotechnic And Demolition	А	10,199	1,656	11,855	U	
14 Ammunition Less Than \$5 Million	А	4,107	6,000	10,107	U	
Total Proc Ammo, Navy		395,355	134,983	530,338		

P-1P: FY 2012 President's Budget (With FY 2011 CR Adjustments), as of January 31, 2011 at 13:53:38

Page N-16B UNCLASSIFIED

Department of the Navy FY 2012 President's Budget Exhibit P-1 FY 2012 President's Budget Total Obligational Authority

Total Obligational Authority 31 Jan 2011 (Dollars in Thousands)

Appropriation: 1508N Procurement of Ammo, Navy & MC

Line No Item Nomenclature	Ident Code	FY 2010 (Base & OCO) Quantity Cost	FY 2011 Base Request with CR Adj* Quantity Cost	FY 2011 OCO Request with CR Adj* Quantity Cost	FY 2011 Total Request S with CR Adj* e Quantity Cost c
Budget Activity 02: Proc Ammo, MC					
Marine Corps Ammunition					
15 Small Arms Ammunition		104,440	64,839	19,498	84,337 U
16 Linear Charges, All Types	A	29,390	15,329	4,677	20,006 U
17 40 Mm, All Types	A	161,938	62,835	11,307	74,142 U
18 60mm, All Types	A	65,592	17,877	17,150	35,027 U
19 81mm, All Types	А	158,347	41,053	27,738	68,791 U
20 120mm, All Types	А	91,753	6,458	96,895	103,353 U
21 Ctg 25mm, All Types	A	2,815	2,937	990	3,927 U
22 Grenades, All Types	А	16,735	9,298	6,137	15,435 U
23 Rockets, All Types	A	21,204	13,995	13,543	27,538 U
24 Artillery, All Types	A	139,744	70,423	137,118	207,541 U
25 Demolition Munitions, All Types	A	24,081	19,464	9,296	28,760 U
26 Fuze, All Types	А	51,644	18,032	25,888	43,920 U
27 Non Lethals	В	3,025	3,009	31	3,040 U
28 Ammo Modernization	A	8,859	8,985		8,985 U
29 Items Less Than \$5 Million	A	5,534	4,269		4,269 U
Total Proc Ammo, MC		885,101	358,803	370,268	729,071

P-1P: FY 2012 President's Budget (With FY 2011 CR Adjustments), as of January 31, 2011 at 13:53:38

^{*} Reflects the FY 2011 President's Budget with an undistributed adjustment to match the Annualized Continuing Resolution funding level by appropriation.

Department of the Navy FY 2012 President's Budget Exhibit P-1 FY 2012 President's Budget Total Obligational Authority

Total Obligational Authority 31 Jan 2011 (Dollars in Thousands)

Appropriation: 1508N Procurement of Ammo, Navy & MC

Line No Item Nomenclature	Item Nomenclature Code Quantity Cost		nnualized Annualized Annu R Base** CR OCO** CR T	
Budget Activity 02: Proc Ammo, MC				
Marine Corps Ammunition				
15 Small Arms Ammunition		63,269	23,324	86,593 U
16 Linear Charges, All Types	А	14,958	5,595	20,553 U
17 40 Mm, All Types	А	61,313	13,526	74,839 U
18 60mm, All Types	А	17,444	20,515	37,959 U
19 81mm, All Types	А	40,059	33,180	73,239 U
20 120mm, All Types	А	6,302	115,906	122,208 U
21 Ctg 25mm, All Types	А	2,866	1,184	4,050 U
22 Grenades, All Types	А	9,073	7,341	16,414 U
23 Rockets, All Types	А	13,656	16,200	29,856 U
24 Artillery, All Types	А	68,718	164,021	232,739 U
25 Demolition Munitions, All Types	А	18,993	11,120	30,113 U
26 Fuze, All Types	А	17,595	30,967	48,562 U
27 Non Lethals	В	2,936	38	2,974 U
28 Ammo Modernization	А	8,767		8,767 U
29 Items Less Than \$5 Million	А	4,165		4,165 U
Total Proc Ammo, MC		350,114	442,917	793,031

Page N-17A

P-1P: FY 2012 President's Budget (With FY 2011 CR Adjustments), as of January 31, 2011 at 13:53:38

^{**} Adjusts each budget line included in the FY 2011 President's Budget request proportionally to match the Annualized Continuing Resolution funding level for each appropriation. Quantities - TBD

Department of the Navy FY 2012 President's Budget Exhibit P-1 FY 2012 President's Budget Total Obligational Authority (Dollars in Thousands)

31 Jan 2011

Appropriation: 1508N Procurement of Ammo, Navy & MC

Line	Ident	FY 2012 FY 2012 dent Base OCO		FY 2012 Total	S e
No Item Nomenclature	Code	Quantity Cost	Quantity Cost	Quantity Cost	C -
Budget Activity 02: Proc Ammo, MC					
Marine Corps Ammunition					
15 Small Arms Ammunition		58,812	19,575	78,387	U
16 Linear Charges, All Types	А	21,434	6,691	28,125	U
17 40 Mm, All Types	А	84,864	12,184	97,048	U
18 60mm, All Types	А	937	10,988	11,925	U
19 81mm, All Types	А	26,324	24,515	50,839	U
20 120mm, All Types	А	9,387	11,227	20,614	U
21 Ctg 25mm, All Types	А	3,889	802	4,691	U
22 Grenades, All Types	А	13,452	5,911	19,363	U
23 Rockets, All Types	А	15,556	18,871	34,427	U
24 Artillery, All Types	А	42,526	57,003	99,529	U
25 Demolition Munitions, All Types	А	22,786	7,831	30,617	U
26 Fuze, All Types	А	9,266	5,177	14,443	U
27 Non Lethals	В	2,927	712	3,639	U
28 Ammo Modernization	А	8,557		8,557	U
29 Items Less Than \$5 Million	А	3,880	630	4,510	U
Total Proc Ammo, MC		324,597	182,117	506,714	

P-1P: FY 2012 President's Budget (With FY 2011 CR Adjustments), as of January 31, 2011 at 13:53:38

Page N-17B

Department of the Navy FY 2012 President's Budget Exhibit P-1 FY 2012 President's Budget Total Obligational Authority

(Dollars in Thousands)

Appropriation: 1508N Procurement of Ammo, Navy & MC

Line No Item Nomenclature	Ident Code 	FY 2010 (Base & OCO) Quantity Cost	FY 2011 Base Request with CR Adj* Quantity Cost	FY 2011 OCO Request with CR Adj* Quantity Cost	FY 2011 Total Request with CR Adj* Quantity Cost	е
Budget Activity 20: Undistributed						
Undistributed						
30 Adj to Match Continuing Resolution	A		-19,810	110,873	91,063	U
Total Undistributed			-19,810	110,873	91,063	
Total Procurement of Ammo, Navy & MC		1,489,283	798,181	675,957	1,474,138	

Page N-18

31 Jan 2011

P-1P: FY 2012 President's Budget (With FY 2011 CR Adjustments), as of January 31, 2011 at 13:53:38

^{*} Reflects the FY 2011 President's Budget with an undistributed adjustment to match the Annualized Continuing Resolution funding level by appropriation.

Department of the Navy FY 2012 President's Budget Exhibit P-1 FY 2012 President's Budget Total Obligational Authority (Dollars in Thousands)

31 Jan 2011

Appropriation: 1508N Procurement of Ammo, Navy & MC

Line	Ident	FY 2011 Annualized CR Base**		FY 2011 Annualized CR OCO**		FY 2011 Annualized CR Total**		S e	
No Item Nomenclature	Code	Quantity	Cost	Quantity	Cost	Quantity	Cost	C	
								-	
Budget Activity 20: Undistributed									
Undistributed									
30 Adj to Match Continuing Resolution	А							U	
Total Undistributed									
Total Procurement of Ammo, Navy & MC		79	98,181	6	75,957	1,4	74,138		

P-1P: FY 2012 President's Budget (With FY 2011 CR Adjustments), as of January 31, 2011 at 13:53:38

Page N-18A

^{**} Adjusts each budget line included in the FY 2011 President's Budget request proportionally to match the Annualized Continuing Resolution funding level for each appropriation. Quantities - TBD

Department of the Navy FY 2012 President's Budget Exhibit P-1 FY 2012 President's Budget Total Obligational Authority (Dollars in Thousands)

FY 2012

FY 2012

FY 2012

S

31 Jan 2011

Appropriation: 1508N Procurement of Ammo, Navy & MC

		11 20	12	11 20	12	1120	_	
Line	Ident	Bas	е	OCC)	Tota	al	е
No Item Nomenclature	Code	Quantity	Cost	Quantity	Cost	Quantity	Cost	С
								-
Budget Activity 20: Undistributed								
Undistributed								

30 Adj to Match Continuing Resolution	А							U
Total Undistributed						=		
Total onalstibated								
Total Procurement of Ammo, Navy & MC		7	19,952	3	17,100	1,0	37,052	

P-1P: FY 2012 President's Budget (With FY 2011 CR Adjustments), as of January 31, 2011 at 13:53:38

Page N-18B

Department of the Navy FY 2012 President's Budget Exhibit P-1 FY 2012 President's Budget Total Obligational Authority

(Dollars in Thousands)

Appropriation: Shipbuilding & Conversion, Navy

Budget Activity	FY 2010 (Base & OCO)	FY 2011 Base Request with CR Adj*	FY 2011 OCO Request with CR Adj*	FY 2011 Total Request with CR Adj*
02. Other Warships	11,886,058	14,101,914		14,101,914
03. Amphibious Ships	1,499,605	1,130,600		1,130,600
05. Auxiliaries, Craft, and Prior-Year Program Costs	457,240	492,006		492,006
20. Undistributed		-1,885,804		-1,885,804
Total Shipbuilding & Conversion, Navy	13,842,903	13,838,716		13,838,716

P-1P: FY 2012 President's Budget (With FY 2011 CR Adjustments), as of January 31, 2011 at 13:53:38

Page N-19

31 Jan 2011

^{*} Reflects the FY 2011 President's Budget with an undistributed adjustment to match the Annualized Continuing Resolution funding level by appropriation.

Department of the Navy FY 2012 President's Budget Exhibit P-1 FY 2012 President's Budget Total Obligational Authority (Dollars in Thousands)

31 Jan 2011

Appropriation: Shipbuilding & Conversion, Navy

Budget Activity	FY 2011 Annualized CR Base**	FY 2011 Annualized CR OCO**	FY 2011 Annualized CR Total**
02. Other Warships	12,411,216		12,411,216
03. Amphibious Ships	994,481		994,481
05. Auxiliaries, Craft, and Prior-Year Program Costs	433,019		433,019
20. Undistributed			
Total Shipbuilding & Conversion, Navy	13,838,716		13,838,716

P-1P: FY 2012 President's Budget (With FY 2011 CR Adjustments), as of January 31, 2011 at 13:53:38

^{**} Adjusts each budget line included in the FY 2011 President's Budget request proportionally to match the Annualized Continuing Resolution funding level for each appropriation. Quantities - TBD

Department of the Navy FY 2012 President's Budget Exhibit P-1 FY 2012 President's Budget Total Obligational Authority (Dollars in Thousands)

31 Jan 2011

Appropriation: Shipbuilding & Conversion, Navy

Budget Activity 02. Other Warships 03. Amphibious Ships 05. Auxiliaries, Craft, and Prior-Year Program Costs 20. Undistributed	FY 2012 Base	FY 2012 OCO	FY 2012 Total
02. Other Warships	10,178,678		10,178,678
03. Amphibious Ships	4,051,241		4,051,241
05. Auxiliaries, Craft, and Prior-Year Program Costs	699,002		699,002
20. Undistributed			
Total Shipbuilding & Conversion, Navy	14,928,921		14,928,921

P-1P: FY 2012 President's Budget (With FY 2011 CR Adjustments), as of January 31, 2011 at 13:53:38

Page N-19B

Department of the Navy FY 2012 President's Budget Exhibit P-1 FY 2012 President's Budget Total Obligational Authority

Total Obligational Authority 31 Jan 2011 (Dollars in Thousands)

Appropriation: 1611N Shipbuilding & Conversion, Navy

Line No Item Nomenclature	Ident Code 	FY 2010 (Base & OCO) Quantity Cost	FY 2011 Base Request with CR Adj* Quantity Cost	FY 2011 OCO Request with CR Adj* Quantity Cost	FY 2011 Total Request S with CR Adj* e Quantity Cost c
Budget Activity 02: Other Warships					
Other Warships					
1 Carrier Replacement Program	А				U
Subsequent Full Funding (CY)		736,989	1,731,256		1,731,256 U
2 Carrier Replacement Program Advance Procurement (CY)		482,938	908,313		908,313 U
3 Virginia Class Submarine Less: Advance Procurement (PY)	В	1 (2,750,500) (-792,382)	2 (5,344,446) (-1,902,994)		2 (5,344,446) U (-1,902,994) U
		1,958,118	3,441,452		3,441,452
Completion of Prior Year Shipbuilding (CY)		45,608			U
4 Virginia Class Submarine Advance Procurement (CY)		1,953,680	1,691,236		1,691,236 U
5 CVN Refueling Overhauls	A				U
Subsequent Full Funding (CY)		1,558,779	1,255,799		1,255,799 U
6 CVN Refueling Overhauls Advance Procurement (CY)		211,167	408,037		408,037 U
7 SSBN Ero Less: Advance Procurement (PY)		(39,742) (-39,742)	(5,221) (-5,221)		(5,221) U (-5,221) U
8 DDG 1000	A	309,636	186,312		186,312 U
Subsequent Full Funding (CY)		1,068,896			U

P-1P: FY 2012 President's Budget (With FY 2011 CR Adjustments), as of January 31, 2011 at 13:53:38

^{*} Reflects the FY 2011 President's Budget with an undistributed adjustment to match the Annualized Continuing Resolution funding level by appropriation.

Department of the Navy FY 2012 President's Budget Exhibit P-1 FY 2012 President's Budget Total Obligational Authority

Total Obligational Authority 31 Jan 2011
(Dollars in Thousands)

Appropriation: 1611N Shipbuilding & Conversion, Navy

Line No Item Nomenclature	Ident Code	FY 2011 Annualized CR Base** Quantity Cost	FY 2011 Annualized CR OCO** Quantity Cost	FY 2011 Annualized S CR Total** e Quantity Cost c
Budget Activity 02: Other Warships				
Other Warships				
1 Carrier Replacement Program	А	-316,462		-316,462 U
Subsequent Full Funding (CY)		1,731,256		1,731,256 U
2 Carrier Replacement Program Advance Procurement (CY)		908,313		908,313 U
3 Virginia Class Submarine Less: Advance Procurement (PY)	В	(4,729,081) (-1,902,994)		(4,729,081) U (-1,902,994) U
		2,826,087		2,826,087
Completion of Prior Year Shipbuilding (CY)				U
4 Virginia Class Submarine Advance Procurement (CY)		1,691,236		1,691,236 U
5 CVN Refueling Overhauls	А	-199,480		-199,480 U
Subsequent Full Funding (CY)		1,255,799		1,255,799 U
6 CVN Refueling Overhauls Advance Procurement (CY)		408,037		408,037 U
7 SSBN Ero Less: Advance Procurement (PY)		(5,221) (-5,221)		(5,221) U (-5,221) U
8 DDG 1000	A	163,975		163,975 U
Subsequent Full Funding (CY)				U

P-1P: FY 2012 President's Budget (With FY 2011 CR Adjustments), as of January 31, 2011 at 13:53:38

Page N-20A

^{**} Adjusts each budget line included in the FY 2011 President's Budget request proportionally to match the Annualized Continuing Resolution funding level for each appropriation. Quantities - TBD

Department of the Navy FY 2012 President's Budget Exhibit P-1 FY 2012 President's Budget Total Obligational Authority

Total Obligational Authority 31 Jan 2011
(Dollars in Thousands)

Appropriation: 1611N Shipbuilding & Conversion, Navy

Line No Item Nomenclature	Ident Code	FY 2012 Base Quantity Cost	FY 2012 OCO Quantity Cost	FY 2012 S Total e Quantity Cost c
Budget Activity 02: Other Warships				
Other Warships				
1 Carrier Replacement Program	А			Ū
Subsequent Full Funding (CY)				Ū
2 Carrier Replacement Program Advance Procurement (CY)		554,798		554,798 Ū
3 Virginia Class Submarine Less: Advance Procurement (PY)	В	2 (5,142,765) (-1,910,550)		2 (5,142,765) U (-1,910,550) U
		3,232,215		3,232,215
Completion of Prior Year Shipbuilding (CY)				Ū
4 Virginia Class Submarine Advance Procurement (CY)		1,524,761		1,524,761 U
5 CVN Refueling Overhauls	А			U
Subsequent Full Funding (CY)				Ū
6 CVN Refueling Overhauls Advance Procurement (CY)		529,652		529,652 U
7 SSBN Ero Less: Advance Procurement (PY)				ט ט
8 DDG 1000	А	453,727		453,727 U
Subsequent Full Funding (CY)				Ū

P-1P: FY 2012 President's Budget (With FY 2011 CR Adjustments), as of January 31, 2011 at 13:53:38

Department of the Navy FY 2012 President's Budget Exhibit P-1 FY 2012 President's Budget Total Obligational Authority

Total Obligational Authority 31 Jan 2011 (Dollars in Thousands)

Appropriation: 1611N Shipbuilding & Conversion, Navy

Line No Item Nomenclature	Ident Code	FY 2010 (Base & OCO) Quantity Cost	FY 2011 Base Request with CR Adj* Quantity Cost	FY 2011 OCO Request with CR Adj* Quantity Cost	FY 2011 Total Request S with CR Adj* e Quantity Cost c
9 DDG-51 Less: Advance Procurement (PY)	А	1 (2,234,368) (-328,000)	2 (3,499,400) (-577,210)		2 (3,499,400) U (-577,210) U
		1,906,368	2,922,190		2,922,190
10 DDG-51 Advance Procurement (CY)		577,210	47,984		47,984 U
11 Littoral Combat Ship Less: Advance Procurement (PY)	А	2 (1,076,669)	2 (1,230,984)		2 (1,230,984) U
		1,076,669	1,230,984		1,230,984
12 Littoral Combat Ship Advance Procurement (CY)			278,351		278,351 U
Total Other Warships		11,886,058	14,101,914		14,101,914
Budget Activity 03: Amphibious Ships					
Amphibious Ships					
13 LPD-17 Less: Advance Procurement (PY)	А				ט ט
Subsequent Full Funding (CY)		869,394			U
Completion of Prior Year Shipbuilding (CY)		99,342			U
14 LPD-17 Advance Procurement (CY)		183,986			U

P-1P: FY 2012 President's Budget (With FY 2011 CR Adjustments), as of January 31, 2011 at 13:53:38

^{*} Reflects the FY 2011 President's Budget with an undistributed adjustment to match the Annualized Continuing Resolution funding level by appropriation.

Department of the Navy FY 2012 President's Budget Exhibit P-1 FY 2012 President's Budget Total Obligational Authority

Total Obligational Authority 31 Jan 2011 (Dollars in Thousands)

Appropriation: 1611N Shipbuilding & Conversion, Navy

Line No Item Nomenclature	Ident Code	FY 2011 Annualized CR Base** Quantity Cost	FY 2011 Annualized CR OCO** Quantity Cost	FY 2011 Annualized S CR Total** e Quantity Cost c
9 DDG-51 Less: Advance Procurement (PY)	А	(3,143,302) (-577,210)		(3,143,302) U (-577,210) U
		2,566,092		2,566,092
10 DDG-51 Advance Procurement (CY)		47,984		47,984 U
11 Littoral Combat Ship Less: Advance Procurement (PY)	A	(1,050,028)		(1,050,028) U U
		1,050,028		1,050,028
12 Littoral Combat Ship Advance Procurement (CY)		278,351		278,351 U
Total Other Warships		12,411,216		12,411,216
Budget Activity 03: Amphibious Ships				
Amphibious Ships				
13 LPD-17 Less: Advance Procurement (PY)	A			ບ ບ
Subsequent Full Funding (CY)				U
Completion of Prior Year Shipbuilding (CY)				Ū
14 LPD-17 Advance Procurement (CY)				υ

P-1P: FY 2012 President's Budget (With FY 2011 CR Adjustments), as of January 31, 2011 at 13:53:38

Page N-21A

^{**} Adjusts each budget line included in the FY 2011 President's Budget request proportionally to match the Annualized Continuing Resolution funding level for each appropriation. Quantities - TBD

Department of the Navy FY 2012 President's Budget Exhibit P-1 FY 2012 President's Budget Total Obligational Authority (Dollars in Thousands)

31 Jan 2011

Appropriation: 1611N Shipbuilding & Conversion, Navy

Line	Ident	FY 2012 Base	FY 2012 OCO	OCO Total e ty Cost Quantity Cost c
No Item Nomenclature	Code	Quantity Cost	~ .	~ -
9 DDG-51 Less: Advance Procurement (PY)	A	1 (2,028,693) (-47,984)		1 (2,028,693) U (-47,984) U
		1,980,709		1,980,709
10 DDG-51 Advance Procurement (CY)		100,723		100,723 U
11 Littoral Combat Ship Less: Advance Procurement (PY)	А	4 (1,921,386) (-119,293)		4 (1,921,386) U (-119,293) U
		1,802,093		1,802,093
12 Littoral Combat Ship Advance Procurement (CY)				υ
Total Other Warships		10,178,678		10,178,678
Budget Activity 03: Amphibious Ships				
Amphibious Ships				
13 LPD-17 Less: Advance Procurement (PY)	А	1 (2,031,430) (-183,986)		1 (2,031,430) U (-183,986) U
		1,847,444		1,847,444
Subsequent Full Funding (CY)				U
Completion of Prior Year Shipbuilding (CY)				U
14 LPD-17 Advance Procurement (CY)				Ū

P-1P: FY 2012 President's Budget (With FY 2011 CR Adjustments), as of January 31, 2011 at 13:53:38

Page N-21B

Department of the Navy FY 2012 President's Budget Exhibit P-1 FY 2012 President's Budget Total Obligational Authority

Total Obligational Authority 31 Jan 2011 (Dollars in Thousands)

Appropriation: 1611N Shipbuilding & Conversion, Navy

Line No Item Nomenclature	Ident Code 		-	Base	-	FY 20 OCO Rec with CF Quantity	quest	Total		
15 LHA Replacement Less: Advance Procurement (PY) Less: Subsequent Full Funding (FY)	А				(3,315,831) (-347,243) -2,018,691)			(-2	,315,831) -347,243) ,018,691)) U) U
					949,897			_	949,897	
Subsequent Full Funding (CY)										U
16 LHA Replacement Advance Procurement (CY)			169,476							U
17 Joint High Speed Vessel	A	1	177,407	1	180,703			1	180,703	
Total Amphibious Ships			1,499,605		1,130,600				,130,600	
Budget Activity 05: Auxiliaries, Craft, and Prior	-Year Progra	am Costs								
18 Oceanographic Ships	А			1	88,561			1	88,561	U
19 Moored Training Ship Advance Procurement (CY)										U
20 Outfitting	А		385,710		306,640				306,640	U
21 Service Craft	A		7,870		13,770				13,770	U
22 LCAC SLEP	A	3	63,660	4	83,035			4	83,035	U
23 Completion Of PY Shipbuilding Programs	В									U
LPD 17 (MEMO NON ADD)										U
Total Auxiliaries, Craft, and Prior-Year Program Co	osts		457,240		492,006			_	492,006	

P-1P: FY 2012 President's Budget (With FY 2011 CR Adjustments), as of January 31, 2011 at 13:53:38

^{*} Reflects the FY 2011 President's Budget with an undistributed adjustment to match the Annualized Continuing Resolution funding level by appropriation.

Department of the Navy FY 2012 President's Budget Exhibit P-1 FY 2012 President's Budget Total Obligational Authority

Total Obligational Authority 31 Jan 2011
(Dollars in Thousands)

Appropriation: 1611N Shipbuilding & Conversion, Navy

Line No Item Nomenclature	Ident Code	FY 20: Annual: CR Base Quantity	ized	FY 20 Annual CR 00 Quantity	lized CO**	FY 20 Annual CR Tot Quantity	ized	
								-
15 LHA Replacement Less: Advance Procurement (PY)	A		01,377) 47,243)				01,377) 47,243)	
Less: Subsequent Full Funding (FY)			18,691)				18,691) 	
			35,443				35,443	
Subsequent Full Funding (CY)								U
16 LHA Replacement Advance Procurement (CY)								U
17 Joint High Speed Vessel	А		59,038				59,038	
Total Amphibious Ships			94,481				 94,481	
Auxiliaries, Craft And Prior Yr Program Cost 18 Oceanographic Ships	A		77,943				77,943	U
19 Moored Training Ship Advance Procurement (CY)								U
20 Outfitting	А	20	69,877			2	69,877	U
21 Service Craft	А	:	12,119				12,119	U
22 LCAC SLEP	А		73,080				73,080	U
23 Completion Of PY Shipbuilding Programs	В							U
LPD 17 (MEMO NON ADD)								U
Total Auxiliaries, Craft, and Prior-Year Program	Costs	4:	33,019			4	 33,019	

Page N-22A

P-1P: FY 2012 President's Budget (With FY 2011 CR Adjustments), as of January 31, 2011 at 13:53:38

^{**} Adjusts each budget line included in the FY 2011 President's Budget request proportionally to match the Annualized Continuing Resolution funding level for each appropriation. Quantities - TBD

Department of the Navy FY 2012 President's Budget Exhibit P-1 FY 2012 President's Budget Total Obligational Authority (Dollars in Thousands)

31 Jan 2011

Appropriation: 1611N Shipbuilding & Conversion, Navy

Line No Item Nomenclature	Ident Code 	FY 2 Ba Quantity 	se	FY 20 OCO Quantity)		_	S e c
15 LHA Replacement Less: Advance Procurement (PY) Less: Subsequent Full Funding (FY)	А							U U
Subsequent Full Funding (CY)		2,	018,691				2,018,691	U
16 LHA Replacement Advance Procurement (CY)								U
17 Joint High Speed Vessel	А		185,106			1	185,106	
Total Amphibious Ships			051,241				4,051,241	-
Budget Activity 05: Auxiliaries, Craft, and Prior-Ye	ar Progra	m Costs						
Auxiliaries, Craft And Prior Yr Program Cost								
18 Oceanographic Ships	А	1	89,000			1	89,000	U
19 Moored Training Ship Advance Procurement (CY)			155,200				155,200	U
20 Outfitting	А		292,871				292,871	U
21 Service Craft	А		3,863				3,863	U
22 LCAC SLEP	А	4	84,076			4	84,076	U
23 Completion Of PY Shipbuilding Programs	В		73,992				73,992	U
LPD 17 (MEMO NON ADD)			(73,992)				(73,992)	U
Total Auxiliaries, Craft, and Prior-Year Program Cost	.s		699,002				699,002	-

P-1P: FY 2012 President's Budget (With FY 2011 CR Adjustments), as of January 31, 2011 at 13:53:38

Department of the Navy FY 2012 President's Budget Exhibit P-1 FY 2012 President's Budget Total Obligational Authority

(Dollars in Thousands)

Appropriation: 1611N Shipbuilding & Conversion, Navy

			FY 201	L1	FY 20)11	FY 20	11	
		FY 2010		quest	OCO Request		Total Request		S
Line	Ident	(Base & OCO)	(Base & OCO) with CR Adj*		with CR Adj*		with CR Adj*		е
No Item Nomenclature	Code	Quantity Cos	st Quantity	Cost	Quantity	Cost	Quantity	Cost	C
									-
Budget Activity 20: Undistributed									
Undistributed									
24 Adj to Match Continuing Resolution	A		-1,88	35,804			-1,8	85,804	U
Total Undistributed			-1,88	35,804			-1,8	85,804	
Total Shipbuilding & Conversion, Navy		13,842,90	13,83	38,716			13,8	38,716	

Page N-23

31 Jan 2011

P-1P: FY 2012 President's Budget (With FY 2011 CR Adjustments), as of January 31, 2011 at 13:53:38

^{*} Reflects the FY 2011 President's Budget with an undistributed adjustment to match the Annualized Continuing Resolution funding level by appropriation.

Department of the Navy FY 2012 President's Budget Exhibit P-1 FY 2012 President's Budget Total Obligational Authority (Dollars in Thousands)

31 Jan 2011

Appropriation: 1611N Shipbuilding & Conversion, Navy

Line No Item Nomenclature	Ident Code	FY 20 Annual CR Bas Quantity	ized	FY 20 Annual CR OC Quantity	ized	FY 20 Annual CR Tot Quantity	ized	S e c
								-
Budget Activity 20: Undistributed								
Undistributed								
24 Adj to Match Continuing Resolution	A							U
Total Undistributed								
Total Shipbuilding & Conversion, Navy		13,8	38,716			13,8	338,716	

P-1P: FY 2012 President's Budget (With FY 2011 CR Adjustments), as of January 31, 2011 at 13:53:38

^{**} Adjusts each budget line included in the FY 2011 President's Budget request proportionally to match the Annualized Continuing Resolution funding level for each appropriation. Quantities - TBD

Department of the Navy FY 2012 President's Budget Exhibit P-1 FY 2012 President's Budget Total Obligational Authority (Dollars in Thousands)

FY 2012

ational Authority 31 Jan 2011

FY 2012

S

FY 2012

Appropriation: 1611N Shipbuilding & Conversion, Navy

		11 2012		11 2012		11 2012			
Line	Ident	Bas	se	OCO		Total		е	
No Item Nomenclature	Code	Quantity	Cost	Quantity	Cost	Quantity	Cost	C	
								-	
Budget Activity 20: Undistributed									
Undistributed									
24 Adj to Match Continuing Resolution	A							U	
24 Adj to Match Continuing Resolution	A							U	
Total Undistributed									
Total Shipbuilding & Conversion, Navy		14,9	928,921			14,9	28,921		

P-1P: FY 2012 President's Budget (With FY 2011 CR Adjustments), as of January 31, 2011 at 13:53:38

Page N-23B

Department of the Navy FY 2012 President's Budget Exhibit P-1 FY 2012 President's Budget Total Obligational Authority (Dellaration Thousands)

Total Obligational Authority 31 Jan 2011
(Dollars in Thousands)

Appropriation: Other Procurement, Navy

Budget Activity	FY 2010 (Base & OCO)	FY 2011 Base Request with CR Adj*	FY 2011 OCO Request with CR Adj*	FY 2011 Total Request with CR Adj*
01. Ships Support Equipment	1,749,298	2,329,195	30,706	2,359,901
02. Communications & Electronics Equip	1,990,672	1,931,591	28,880	1,960,471
03. Aviation Support Equipment	422,245	345,411	26,024	371,435
04. Ordnance Support Equipment	709,031	776,123	132,386	908,509
05. Civil Engineering Support Equip	279,665	97,016	174,946	271,962
06. Supply Support Equipment	107,857	95,023	33,659	128,682
07. Personnel & Command Support Equip	432,268	659,943	49,192	709,135
08. Spares and Repair Parts	235,845	215,906	4,942	220,848
20. Undistributed		-1,110,601	-210,858	-1,321,459
Total Other Procurement, Navy	5,926,881	5,339,607	269,877	5,609,484

P-1P: FY 2012 President's Budget (With FY 2011 CR Adjustments), as of January 31, 2011 at 13:53:38

^{*} Reflects the FY 2011 President's Budget with an undistributed adjustment to match the Annualized Continuing Resolution funding level by appropriation.

Department of the Navy FY 2012 President's Budget Exhibit P-1 FY 2012 President's Budget Total Obligational Authority (Dollars in Thousands)

31 Jan 2011

Appropriation: Other Procurement, Navy

Dudget Astivity	FY 2011 Annualized CR Base**	FY 2011 Annualized CR OCO**	FY 2011 Annualized
Budget Activity	CK Base**		CR Total**
01. Ships Support Equipment	1,928,151	17,238	1,945,389
02. Communications & Electronics Equip	1,599,008	16,212	1,615,220
03. Aviation Support Equipment	285,937	14,609	300,546
04. Ordnance Support Equipment	642,488	74,319	716,807
05. Civil Engineering Support Equip	80,313	98,212	178,525
06. Supply Support Equipment	78,663	18,896	97,559
07. Personnel & Command Support Equip	546,315	27,616	573,931
08. Spares and Repair Parts	178,732	2,775	181,507
20. Undistributed			
Total Other Procurement, Navy	5,339,607	269,877	5,609,484

Page N-24A

P-1P: FY 2012 President's Budget (With FY 2011 CR Adjustments), as of January 31, 2011 at 13:53:38

^{**} Adjusts each budget line included in the FY 2011 President's Budget request proportionally to match the Annualized Continuing Resolution funding level for each appropriation. Quantities - TBD

Department of the Navy FY 2012 President's Budget Exhibit P-1 FY 2012 President's Budget Total Obligational Authority (Dollars in Thousands)

31 Jan 2011

Appropriation: Other Procurement, Navy

Budget Activity	FY 2012 Base	FY 2012 OCO	FY 2012 Total
01. Ships Support Equipment	2,408,295	13,729	2,422,024
02. Communications & Electronics Equip	2,062,911	11,232	2,074,143
03. Aviation Support Equipment	352,486	90,026	442,512
04. Ordnance Support Equipment	668,577	23,200	691,777
05. Civil Engineering Support Equip	82,419	20,592	103,011
06. Supply Support Equipment	77,735	3,644	81,379
07. Personnel & Command Support Equip	424,644	119,079	543,723
08. Spares and Repair Parts	208,384	473	208,857
20. Undistributed			
Total Other Procurement, Navy	6,285,451	281,975	6,567,426

P-1P: FY 2012 President's Budget (With FY 2011 CR Adjustments), as of January 31, 2011 at 13:53:38

Department of the Navy FY 2012 President's Budget Exhibit P-1 FY 2012 President's Budget Total Obligational Authority

Total Obligational Authority 31 Jan 2011 (Dollars in Thousands)

Appropriation: 1810N Other Procurement, Navy

Line No Item Nomenclature	Ident (Base & OCO) with CR Adj re Code Quantity Cost Quantity Co		Base Request with CR Adj*	FY 2011 OCO Request with CR Adj* Quantity Cost	FY 2011 Total Request with CR Adj* Quantity Cost	S e c
Budget Activity 01: Ships Support Equipment						
Ship Propulsion Equipment						
1 LM-2500 Gas Turbine	А	7,989	12,137		12,137	U
2 Allison 501k Gas Turbine	А	9,134	14,923		14,923	U
Navigation Equipment						
3 Other Navigation Equipment	А	38,580	23,167		23,167	U
Periscopes						
4 Sub Periscopes & Imaging Equip	А	78,973	85,619		85,619	U
Other Shipboard Equipment						
5 DDG Mod	А	159,296	296,691		296,691	U
6 Firefighting Equipment	А	11,388	11,974		11,974	U
7 Command And Control Switchboard	А	4,369	3,962		3,962	U
8 Pollution Control Equipment	В	24,758	25,614		25,614	U
9 Submarine Support Equipment	А	16,815	7,730		7,730	U
10 Virginia Class Support Equipment	А	99,984	132,039		132,039	U
11 Submarine Batteries	А	44,943	44,057		44,057	U
12 Strategic Platform Support Equip	А	18,934	22,811		22,811	U
13 DSSP Equipment	А	9,791	3,869		3,869	U
14 CG Modernization	А	316,711	356,958		356,958	U

P-1P: FY 2012 President's Budget (With FY 2011 CR Adjustments), as of January 31, 2011 at 13:53:38

^{*} Reflects the FY 2011 President's Budget with an undistributed adjustment to match the Annualized Continuing Resolution funding level by appropriation.

Department of the Navy FY 2012 President's Budget Exhibit P-1 FY 2012 President's Budget Total Obligational Authority

Total Obligational Authority 31 Jan 2011
(Dollars in Thousands)

Appropriation: 1810N Other Procurement, Navy

Line No Item Nomenclature	Ident Code	FY 2011 Annualized CR Base** Quantity Cost	FY 2011 Annualized CR OCO** Quantity Cost	FY 2011 Annualized CR Total** Quantity Cost	S e c
Budget Activity 01: Ships Support Equipment					-
Ship Propulsion Equipment					
1 LM-2500 Gas Turbine	А	10,047		10,047	U
2 Allison 501k Gas Turbine	А	12,354		12,354	U
Navigation Equipment					
3 Other Navigation Equipment	А	19,178		19,178	U
Periscopes					
4 Sub Periscopes & Imaging Equip	А	70,877		70,877	U
Other Shipboard Equipment					
5 DDG Mod	А	245,607		245,607	U
6 Firefighting Equipment	А	9,912		9,912	U
7 Command And Control Switchboard	А	3,280		3,280	U
8 Pollution Control Equipment	В	21,204		21,204	U
9 Submarine Support Equipment	А	6,399		6,399	U
10 Virginia Class Support Equipment	А	109,304		109,304	U
11 Submarine Batteries	А	36,471		36,471	U
12 Strategic Platform Support Equip	А	18,883		18,883	U
13 DSSP Equipment	A	3,203		3,203	U
14 CG Modernization	А	295,497		295,497	U

P-1P: FY 2012 President's Budget (With FY 2011 CR Adjustments), as of January 31, 2011 at 13:53:38

Page N-25A

^{**} Adjusts each budget line included in the FY 2011 President's Budget request proportionally to match the Annualized Continuing Resolution funding level for each appropriation. Quantities - TBD

Department of the Navy FY 2012 President's Budget Exhibit P-1 FY 2012 President's Budget Total Obligational Authority (Dollars in Thousands)

31 Jan 2011

Appropriation: 1810N Other Procurement, Navy

Line	Ident	FY 2012 Base	FY 2012 OCO	FY 2012 Total	S e
No Item Nomenclature	Code	Quantity Cost	Quantity Cost	Quantity Cost	C -
Budget Activity 01: Ships Support Equipment					
Ship Propulsion Equipment					
1 LM-2500 Gas Turbine	А	13,794		13,794	U
2 Allison 501k Gas Turbine	А	8,643		8,643	U
Navigation Equipment					
3 Other Navigation Equipment	А	22,982		22,982	U
Periscopes					
4 Sub Periscopes & Imaging Equip	А	60,860		60,860	U
Other Shipboard Equipment					
5 DDG Mod	А	119,522		119,522	U
6 Firefighting Equipment	А	17,637		17,637	U
7 Command And Control Switchboard	А	3,049		3,049	U
8 Pollution Control Equipment	В	22,266		22,266	U
9 Submarine Support Equipment	А	15,892		15,892	U
10 Virginia Class Support Equipment	А	100,693		100,693	U
11 Submarine Batteries	А	42,296		42,296	U
12 Strategic Platform Support Equip	А	25,228		25,228	U
13 DSSP Equipment	А	2,600		2,600	U
14 CG Modernization	А	590,349		590,349	U

P-1P: FY 2012 President's Budget (With FY 2011 CR Adjustments), as of January 31, 2011 at 13:53:38

Department of the Navy FY 2012 President's Budget Exhibit P-1 FY 2012 President's Budget Total Obligational Authority

Total Obligational Authority 31 Jan 2011 (Dollars in Thousands)

Appropriation: 1810N Other Procurement, Navy

Line No Item Nomenclature	Ident Code 	FY 2010 (Base & OCO) Quantity Cost	FY 2011 Base Request with CR Adj* Quantity Cost	FY 2011 OCO Request with CR Adj* Quantity Cost	FY 2011 Total Request with CR Adj* Quantity Cost	S e c
15 LCAC	А	4,900	9,142		9,142	U
16 Underwater Eod Programs		31,213	15,908		15,908	U
17 Items Less Than \$5 Million	А	123,635	126,842		126,842	U
18 Chemical Warfare Detectors	А	8,872	7,470		7,470	U
19 Submarine Life Support System	А	14,676	13,016		13,016	U
Reactor Plant Equipment						
20 Reactor Power Units	А		438,503		438,503	U
21 Reactor Components	A	261,545	266,469		266,469	U
Ocean Engineering						
22 Diving And Salvage Equipment	А	4,908	10,227		10,227	U
Small Boats						
23 Standard Boats	А	58,821	27,725	30,706	58,431	U
Training Equipment						
24 Other Ships Training Equipment	A	13,465	16,094		16,094	U
Production Facilities Equipment						
25 Operating Forces Ipe	A	51,214	49,856		49,856	U
Other Ship Support						
26 Nuclear Alterations	А	136,261	116,829		116,829	U
27 LCS Modules	А	80,387	82,951		82,951	U

P-1P: FY 2012 President's Budget (With FY 2011 CR Adjustments), as of January 31, 2011 at 13:53:38

^{*} Reflects the FY 2011 President's Budget with an undistributed adjustment to match the Annualized Continuing Resolution funding level by appropriation.

Department of the Navy FY 2012 President's Budget Exhibit P-1 FY 2012 President's Budget Total Obligational Authority (Dollars in Thousands)

31 Jan 2011

Appropriation: 1810N Other Procurement, Navy

Line No Item Nomenclature	Ident Code	FY 2011 Annualized CR Base** Quantity Cost	FY 2011 Annualized CR OCO** Quantity Cost	FY 2011 Annualized CR Total** Quantity Cost	S e c
15 LCAC	А	7,568		7,568	U
16 Underwater Eod Programs		13,169		13,169	U
17 Items Less Than \$5 Million	A	105,002		105,002	U
18 Chemical Warfare Detectors	A	6,184		6,184	U
19 Submarine Life Support System	A	10,775		10,775	U
Reactor Plant Equipment					
20 Reactor Power Units	A	363,001		363,001	U
21 Reactor Components	A	220,588		220,588	U
Ocean Engineering					
22 Diving And Salvage Equipment	A	8,466		8,466	U
Small Boats					
23 Standard Boats	A	22,951	17,238	40,189	U
Training Equipment					
24 Other Ships Training Equipment	A	13,323		13,323	U
Production Facilities Equipment					
25 Operating Forces Ipe	A	41,272		41,272	U
Other Ship Support					
26 Nuclear Alterations	A	96,713		96,713	U
27 LCS Modules	A	68,668		68,668	U

P-1P: FY 2012 President's Budget (With FY 2011 CR Adjustments), as of January 31, 2011 at 13:53:38

Page N-26A

^{**} Adjusts each budget line included in the FY 2011 President's Budget request proportionally to match the Annualized Continuing Resolution funding level for each appropriation. Quantities - TBD

Department of the Navy FY 2012 President's Budget Exhibit P-1 FY 2012 President's Budget Total Obligational Authority (Dollars in Thousands)

31 Jan 2011

Appropriation: 1810N Other Procurement, Navy

Line No Item Nomenclature	Ident Code	FY 2012 Base Quantity Cost	FY 2012 OCO Quantity Cost	FY 2012 Total Quantity Cost	S e c
15 LCAC	A				U
16 Underwater Eod Programs		18,499		18,499	U
17 Items Less Than \$5 Million	А	113,809		113,809	U
18 Chemical Warfare Detectors	А	5,508		5,508	U
19 Submarine Life Support System	А	13,397		13,397	U
Reactor Plant Equipment					
20 Reactor Power Units	A	436,838		436,838	U
21 Reactor Components	A	271,600		271,600	U
Ocean Engineering					
22 Diving And Salvage Equipment	A	11,244		11,244	U
Small Boats					
23 Standard Boats	A	39,793	13,729	53,522	U
Training Equipment					
24 Other Ships Training Equipment	A	29,913		29,913	U
Production Facilities Equipment					
25 Operating Forces Ipe	A	54,642		54,642	U
Other Ship Support					
26 Nuclear Alterations	A	144,175		144,175	U
27 LCS Modules	А	79,583		79,583	U

P-1P: FY 2012 President's Budget (With FY 2011 CR Adjustments), as of January 31, 2011 at 13:53:38

Page N-26B

Department of the Navy FY 2012 President's Budget Exhibit P-1 FY 2012 President's Budget Total Obligational Authority

Total Obligational Authority 31 Jan 2011 (Dollars in Thousands)

Appropriation: 1810N Other Procurement, Navy

Line No Item Nomenclature	Ident Code 	FY 2010 (Base & OCO) Quantity Cost	FY 2011 Base Request with CR Adj* Quantity Cost	FY 2011 OCO Request with CR Adj* Quantity Cost	FY 2011 Total Request with CR Adj* Quantity Cost	C
Logistic Support						
28 LSD Midlife		117,736	106,612		106,612	
Total Ships Support Equipment		1,749,298	2,329,195	30,706	2,359,901	
Budget Activity 02: Communications & Electronic	s Equip					
Ship Radars						
29 Radar Support	А	13,127	12,030		12,030	U
Ship Sonars						
30 SPQ-9B Radar	А	13,434	8,887		8,887	U
31 AN/SQQ-89 Surf ASW Combat System	А	72,123	87,219		87,219	U
32 SSN Acoustics	A	278,554	237,015		237,015	U
33 Undersea Warfare Support Equipment	A	30,454	29,641		29,641	U
34 Sonar Switches And Transducers	A	11,857	14,056		14,056	U
35 Electronic Warfare MILDEC	A					U
Asw Electronic Equipment						
36 Submarine Acoustic Warfare System	A	14,256	20,739		20,739	U
37 SSTD	A	10,153	2,206		2,206	U
38 Fixed Surveillance System	A	62,823	57,481		57,481	U
39 Surtass	А	24,034	8,468		8,468	U
40 Maritime Patrol and Reconnaisance Force	A	22,395	18,586		18,586	U

P-1P: FY 2012 President's Budget (With FY 2011 CR Adjustments), as of January 31, 2011 at 13:53:38

^{*} Reflects the FY 2011 President's Budget with an undistributed adjustment to match the Annualized Continuing Resolution funding level by appropriation.

Department of the Navy FY 2012 President's Budget Exhibit P-1 FY 2012 President's Budget Total Obligational Authority

Total Obligational Authority 31 Jan 2011 (Dollars in Thousands)

Appropriation: 1810N Other Procurement, Navy

Line No Item Nomenclature	Ident Code 	FY 2011 Annualized CR Base** Quantity Cost	FY 2011 Annualized CR OCO** Quantity Cost	FY 2011 Annualized CR Total** Quantity Cost	S e c
Logistic Support					
28 LSD Midlife		88,255		88,255	
Total Ships Support Equipment		1,928,151	17,238	1,945,389	
Budget Activity 02: Communications & Electronics E	quip				
Ship Radars					
29 Radar Support	А	9,959		9,959	U
Ship Sonars					
30 SPQ-9B Radar	А	7,357		7,357	U
31 AN/SQQ-89 Surf ASW Combat System	A	72,202		72,202	U
32 SSN Acoustics	А	196,206		196,206	U
33 Undersea Warfare Support Equipment	А	24,537		24,537	U
34 Sonar Switches And Transducers	А	11,636		11,636	U
35 Electronic Warfare MILDEC	А				U
Asw Electronic Equipment					
36 Submarine Acoustic Warfare System	А	17,168		17,168	U
37 SSTD	A	1,826		1,826	U
38 Fixed Surveillance System	A	47,584		47,584	U
39 Surtass	A	7,010		7,010	U
40 Maritime Patrol and Reconnaisance Force	A	15,386		15,386	U

P-1P: FY 2012 President's Budget (With FY 2011 CR Adjustments), as of January 31, 2011 at 13:53:38

Page N-27A

^{**} Adjusts each budget line included in the FY 2011 President's Budget request proportionally to match the Annualized Continuing Resolution funding level for each appropriation. Quantities - TBD

Department of the Navy FY 2012 President's Budget Exhibit P-1 FY 2012 President's Budget Total Obligational Authority

Total Obligational Authority 31 Jan 2011 (Dollars in Thousands)

Appropriation: 1810N Other Procurement, Navy

Line No Item Nomenclature	Ident Code	FY 2012 Base Quantity Cost	FY 2012 OCO Quantity Cost	FY 2012 Total Quantity Cost	S e c
					-
Logistic Support					
28 LSD Midlife		143,483		143,483	
Total Ships Support Equipment		2,408,295	13,729	2,422,024	
Budget Activity 02: Communications & Electronics Eq	quip				
Ship Radars					
29 Radar Support	А	18,818		18,818	U
Ship Sonars					
30 SPQ-9B Radar	А	24,613		24,613	U
31 AN/SQQ-89 Surf ASW Combat System	А	73,829		73,829	U
32 SSN Acoustics	А	212,913		212,913	U
33 Undersea Warfare Support Equipment	А	29,686		29,686	U
34 Sonar Switches And Transducers	А	13,537		13,537	U
35 Electronic Warfare MILDEC	А	18,141		18,141	U
Asw Electronic Equipment					
36 Submarine Acoustic Warfare System	А	20,554		20,554	U
37 SSTD	А	2,257		2,257	U
38 Fixed Surveillance System	А	60,141		60,141	U
39 Surtass	А	29,247		29,247	U
40 Maritime Patrol and Reconnaisance Force	А	13,453		13,453	U

Department of the Navy FY 2012 President's Budget Exhibit P-1 FY 2012 President's Budget Total Obligational Authority

Total Obligational Authority 31 Jan 2011 (Dollars in Thousands)

Appropriation: 1810N Other Procurement, Navy

Line No Item Nomenclature	Ident Code	FY 2010 (Base & OCO) Quantity Cost	FY 2011 Base Request with CR Adj* Quantity Cost	FY 2011 OCO Request with CR Adj* Quantity Cost	FY 2011 Total Request with CR Adj* Quantity Cost	S e c
Electronic Warfare Equipment						
41 AN/SLQ-32	A	31,171	49,677		49,677	U
Reconnaissance Equipment						
42 Shipboard IW Exploit	A	89,406	105,624		105,624	U
43 Automated Identification System (AIS)			1,299		1,299	U
Submarine Surveillance Equipment						
44 Submarine Support Equipment Prog	А	72,572	71,558		71,558	U
Other Ship Electronic Equipment						
45 Cooperative Engagement Capability	В	28,833	31,091		31,091	U
46 Trusted Information System (TIS)		13,552	338		338	U
47 Naval Tactical Command Support System (NTCSS)	А	35,742	33,358		33,358	U
48 ATDLS	А	4,301	2,273		2,273	U
49 Navy Command and Control System (NCCS)			8,920		8,920	U
50 Minesweeping System Replacement	А	71,562	81,441		81,441	U
51 Shallow Water MCM	В	7,811	9,236		9,236	U
52 Navstar GPS Receivers (SPACE)	А	7,940	9,319		9,319	U
53 American Forces Radio and TV Service	А	3,323	3,328		3,328	U
54 Strategic Platform Support Equip	А	3,636	4,248		4,248	U
Training Equipment						
55 Other Training Equipment	A	35,544	29,061		29,061	U

P-1P: FY 2012 President's Budget (With FY 2011 CR Adjustments), as of January 31, 2011 at 13:53:38

^{*} Reflects the FY 2011 President's Budget with an undistributed adjustment to match the Annualized Continuing Resolution funding level by appropriation.

Department of the Navy FY 2012 President's Budget Exhibit P-1 FY 2012 President's Budget Total Obligational Authority

Total Obligational Authority 31 Jan 2011
(Dollars in Thousands)

Appropriation: 1810N Other Procurement, Navy

Line No	Item Nomenclature	Ident Code	FY 20 Annual CR Bas Quantity	lized	FY 20 Annual CR OC Ouantity	ized	FY 20 Annual CR Tot Ouantity	lized	S e
									-
Electi	conic Warfare Equipment								
41 AN/	SLQ-32	А		41,124				41,124	U
Reconn	naissance Equipment								
42 Shi	pboard IW Exploit	А		87,438				87,438	U
43 Aut	comated Identification System (AIS)			1,075				1,075	U
Submar	rine Surveillance Equipment								
44 Suk	omarine Support Equipment Prog	А		59,237				59,237	U
Other	Ship Electronic Equipment								
45 Coo	pperative Engagement Capability	В		25,738				25,738	U
46 Tru	asted Information System (TIS)			280				280	U
47 Nav	val Tactical Command Support System (NTCSS)	А		27,614				27,614	U
48 ATI	DLS	А		1,882				1,882	U
49 Nav	ry Command and Control System (NCCS)			7,384				7,384	U
50 Mir	nesweeping System Replacement	А		67,418				67,418	U
51 Sha	allow Water MCM	В		7,646				7,646	U
52 Nav	vstar GPS Receivers (SPACE)	А		7,714				7,714	U
53 Ame	erican Forces Radio and TV Service	А		2,755				2,755	U
54 Sti	rategic Platform Support Equip	А		3,517				3,517	U
Traini	ng Equipment								
55 Oth	ner Training Equipment	А		24,057				24,057	U

P-1P: FY 2012 President's Budget (With FY 2011 CR Adjustments), as of January 31, 2011 at 13:53:38

Page N-28A

^{**} Adjusts each budget line included in the FY 2011 President's Budget request proportionally to match the Annualized Continuing Resolution funding level for each appropriation. Quantities - TBD

Department of the Navy FY 2012 President's Budget Exhibit P-1 FY 2012 President's Budget Total Obligational Authority (Dollars in Thousands)

31 Jan 2011

Appropriation: 1810N Other Procurement, Navy

Line No Item Nomenclature	Ident Code	FY 2012 Base Quantity Cost	FY 2012 OCO Quantity Cost	FY 2012 Total Quantity Cost	S e c
Electronic Warfare Equipment					-
41 AN/SLQ-32	А	43,096		43,096	U
Reconnaissance Equipment					
42 Shipboard IW Exploit	A	103,645		103,645	U
43 Automated Identification System (AIS)		1,364		1,364	U
Submarine Surveillance Equipment					
44 Submarine Support Equipment Prog	А	100,793		100,793	U
Other Ship Electronic Equipment					
45 Cooperative Engagement Capability	В	23,332		23,332	U
46 Trusted Information System (TIS)		426		426	U
47 Naval Tactical Command Support System (NTCSS)	А	33,017		33,017	U
48 ATDLS	А	942		942	U
49 Navy Command and Control System (NCCS)		7,896		7,896	U
50 Minesweeping System Replacement	А	27,868		27,868	U
51 Shallow Water MCM	В	1,048		1,048	U
52 Navstar GPS Receivers (SPACE)	А	9,926		9,926	U
53 American Forces Radio and TV Service	А	4,370		4,370	U
54 Strategic Platform Support Equip	А	4,143		4,143	U
Training Equipment					
55 Other Training Equipment	А	45,989		45,989	U

Department of the Navy FY 2012 President's Budget Exhibit P-1 FY 2012 President's Budget Total Obligational Authority

Total Obligational Authority 31 Jan 2011 (Dollars in Thousands)

Appropriation: 1810N Other Procurement, Navy

Line No Item Nomenclature	Ident Code 	FY 2010 (Base & OCO) Quantity Cost	FY 2011 Base Request with CR Adj* Quantity Cost	FY 2011 OCO Request with CR Adj* Quantity Cost	FY 2011 Total Request S with CR Adj* e Quantity Cost c	9
Aviation Electronic Equipment						
56 Matcals	A	15,122	16,747	27,080	43,827 U	J
57 Shipboard Air Traffic Control	В	7,945	7,658		7,658 U	J
58 Automatic Carrier Landing System	A	18,823	15,169		15,169 U	J
59 National Air Space System	В	28,899	17,531		17,531 U	J
60 Fleet Air Traffic Control Systems	A	7,798	6,851		6,851 U	J
61 Landing Systems	A	10,494	8,551		8,551 U	J
62 ID Systems	A	37,563	29,572		29,572 U	J
63 Naval Mission Planning Systems	A	9,074	9,098		9,098 U	J
Other Shore Electronic Equipment						
64 Deployable Joint Command And Cont	A	11,165	8,542		8,542 U	J
65 Maritime Intergrated Broadcast System	A	791	6,909		6,909 U	J
66 Tactical/Mobile C4I Systems	A	11,784	9,832		9,832 U	J
67 DCGS-N	A	23,847	16,634		16,634 U	J
68 CANES		1,177	34,398		34,398 U	J
69 Radiac	A	3,496	6,104		6,104 U	J
70 CANES-Intell			10,432		10,432 U	J
71 Gpete	A	3,725	5,861		5,861 U	J
72 Integ Combat System Test Facility	A	4,409	4,445		4,445 U	J
73 EMI Control Instrumentation	A	4,763	4,737	1,800	6,537 U	J

P-1P: FY 2012 President's Budget (With FY 2011 CR Adjustments), as of January 31, 2011 at 13:53:38

^{*} Reflects the FY 2011 President's Budget with an undistributed adjustment to match the Annualized Continuing Resolution funding level by appropriation.

Department of the Navy FY 2012 President's Budget Exhibit P-1 FY 2012 President's Budget Total Obligational Authority (Dollars in Thousands)

31 Jan 2011

Appropriation: 1810N Other Procurement, Navy

Line No Item Nomenclature	Ident Code 	FY 2011 Annualized CR Base** Quantity Cost	FY 2011 Annualized CR OCO** Quantity Cost	FY 2011 Annualized CR Total** Quantity Cost	S e c
Aviation Electronic Equipment					
56 Matcals	А	13,863	15,202	29,065	U
57 Shipboard Air Traffic Control	В	6,339		6,339	U
58 Automatic Carrier Landing System	А	12,557		12,557	U
59 National Air Space System	В	14,513		14,513	U
60 Fleet Air Traffic Control Systems	А	5,671		5,671	U
61 Landing Systems	А	7,079		7,079	U
62 ID Systems	А	24,480		24,480	U
63 Naval Mission Planning Systems	А	7,532		7,532	U
Other Shore Electronic Equipment					
64 Deployable Joint Command And Cont	А	7,071		7,071	U
65 Maritime Intergrated Broadcast System	А	5,719		5,719	U
66 Tactical/Mobile C4I Systems	А	8,139		8,139	U
67 DCGS-N	А	13,770		13,770	U
68 CANES		28,475		28,475	U
69 Radiac	А	5,053		5,053	U
70 CANES-Intell		8,636		8,636	U
71 Gpete	А	4,852		4,852	U
72 Integ Combat System Test Facility	А	3,680		3,680	U
73 EMI Control Instrumentation	А	3,921	1,010	4,931	U

P-1P: FY 2012 President's Budget (With FY 2011 CR Adjustments), as of January 31, 2011 at 13:53:38

Page N-29A

^{**} Adjusts each budget line included in the FY 2011 President's Budget request proportionally to match the Annualized Continuing Resolution funding level for each appropriation. Quantities - TBD

Department of the Navy FY 2012 President's Budget Exhibit P-1 FY 2012 President's Budget Total Obligational Authority (Dollars in Thousands)

ational Authority 31 Jan 2011

Appropriation: 1810N Other Procurement, Navy

Line		Ident	FY 2012 Base		FY 2012 OCO		FY 2012 Total		S e
	No Item Nomenclature	Code	Quantity	Cost	Quantity	Cost	Quantity	Cost	C -
	Aviation Electronic Equipment								
	56 Matcals	A		8,136		7,232		15,368	U
	57 Shipboard Air Traffic Control	В		7,394				7,394	U
	58 Automatic Carrier Landing System	А	1	18,518				18,518	U
	59 National Air Space System	В	2	26,054				26,054	U
	60 Fleet Air Traffic Control Systems	А		7,213				7,213	U
	61 Landing Systems	A		7,138				7,138	U
	62 ID Systems	A	3	33,170				33,170	U
	63 Naval Mission Planning Systems	A		8,941				8,941	U
	Other Shore Electronic Equipment								
	64 Deployable Joint Command And Cont	A		8,994				8,994	U
	65 Maritime Intergrated Broadcast System	A	1	13,529				13,529	U
	66 Tactical/Mobile C4I Systems	A	1	12,776		4,000		16,776	U
	67 DCGS-N	A	1	11,201				11,201	U
	68 CANES		19	95,141			1	195,141	U
	69 Radiac	А		6,201				6,201	U
	70 CANES-Intell		7	75,084				75,084	U
	71 Gpete	А		6,010				6,010	U
	72 Integ Combat System Test Facility	А		4,441				4,441	U
	73 EMI Control Instrumentation	А		4,741				4,741	U

Department of the Navy FY 2012 President's Budget Exhibit P-1 FY 2012 President's Budget Total Obligational Authority

Total Obligational Authority 31 Jan 2011 (Dollars in Thousands)

Appropriation: 1810N Other Procurement, Navy

Ident Code	FY 2010 (Base & OCO) Quantity Cost	FY 2011 Base Request with CR Adj* Quantity Cost	FY 2011 OCO Request with CR Adj* Quantity Cost	FY 2011 Total Request with CR Adj* Quantity Cost	S e c
A	71,521	51,048		51,048	U
А					U
А	280,250	260,551		260,551	U
А	4,898	9,250		9,250	U
А	21,546	39,846		39,846	U
A	105				U
А	48,579	59,013		59,013	U
А	47,402	28,665		28,665	U
	61,613	161,021		161,021	U
А	2,315	2,256		2,256	U
А	1,289	1,309		1,309	U
А	2,534	3,422		3,422	U
А	108,209	120,529		120,529	U
A	16,481	18,322		18,322	U
	Code A A A A A A A A A A A A A A A A	Ident (Base & OCO) Code Quantity Cost A 71,521 A 280,250 A 4,898 A 21,546 A 105 A 48,579 A 47,402 61,613 A 2,315 A 1,289 A 2,534 A 108,209	FY 2010 Base Request with CR Adj* Quantity Cost Code Quantity Cost Quantity Cost A 71,521 51,048 A 280,250 260,551 A 4,898 9,250 A 21,546 39,846 A 105 39,846 A 48,579 59,013 A 47,402 28,665 61,613 161,021 A 2,315 2,256 A 1,289 1,309 A 2,534 3,422	FY 2010 Base Request With CR Adj* With CR Adj* Quantity Cost Quantity Qua	Total Request With CR Adj* Cost Quantity Quantity Cost Quantity Quantity

P-1P: FY 2012 President's Budget (With FY 2011 CR Adjustments), as of January 31, 2011 at 13:53:38

^{*} Reflects the FY 2011 President's Budget with an undistributed adjustment to match the Annualized Continuing Resolution funding level by appropriation.

Department of the Navy FY 2012 President's Budget Exhibit P-1 FY 2012 President's Budget Total Obligational Authority

Total Obligational Authority 31 Jan 2011 (Dollars in Thousands)

Appropriation: 1810N Other Procurement, Navy

Line	Ident	FY 2011 Annualized CR Base**	FY 2011 Annualized CR OCO**	FY 2011 Annualized CR Total**	S e	
No Item Nomenclature	Code 	Quantity Cost	Quantity Cost	Quantity Cost	C -	
74 Items Less Than \$5 Million	A	42,259		42,259	U	
Shipboard Communications						
75 Shipboard Tactical Communications	А				U	
76 Ship Communications Automation	А	215,689		215,689	U	
77 Maritime Domain Awareness (MDA)	А	7,657		7,657	U	
78 Communications Items Under \$5M	А	32,985		32,985	U	
Submarine Communications						
79 Submarine Broadcast Support	А				U	
80 Submarine Communication Equipment	А	48,852		48,852	U	
Satellite Communications						
81 Satellite Communications Systems	А	23,729		23,729	U	
82 Navy Multiband Terminal (NMT)		133,296		133,296	U	
Shore Communications						
83 JCS Communications Equipment	А	1,868		1,868	U	
84 Electrical Power Systems	А	1,084		1,084	U	
85 Naval Shore Communications	А	2,833		2,833	U	
Cryptographic Equipment						
86 Info Systems Security Program (ISSP)	A	99,776		99,776	U	
Cryptologic Equipment						
87 Cryptologic Communications Equip	А	15,167		15,167	U	

P-1P: FY 2012 President's Budget (With FY 2011 CR Adjustments), as of January 31, 2011 at 13:53:38

Page N-30A

^{**} Adjusts each budget line included in the FY 2011 President's Budget request proportionally to match the Annualized Continuing Resolution funding level for each appropriation. Quantities - TBD

Department of the Navy FY 2012 President's Budget Exhibit P-1 FY 2012 President's Budget Total Obligational Authority (Dollars in Thousands)

31 Jan 2011

Appropriation: 1810N Other Procurement, Navy

Line No Item Nomenclature	Ident Code	FY 2012 Base Quantity Cost	FY 2012 OCO Quantity Cost	FY 2012 Total Quantity Cost	S e c
74 Items Less Than \$5 Million	А	51,716		51,716	Ū
Shipboard Communications					
75 Shipboard Tactical Communications	A	26,197		26,197	U
76 Ship Communications Automation	А	177,510		177,510	U
77 Maritime Domain Awareness (MDA)	А	24,022		24,022	U
78 Communications Items Under \$5M	А	33,644		33,644	U
Submarine Communications					
79 Submarine Broadcast Support	А	10,357		10,357	U
80 Submarine Communication Equipment	А	75,447		75,447	U
Satellite Communications					
81 Satellite Communications Systems	А	25,522		25,522	U
82 Navy Multiband Terminal (NMT)		109,022		109,022	U
Shore Communications					
83 JCS Communications Equipment	А	2,186		2,186	U
84 Electrical Power Systems	А	1,329		1,329	U
85 Naval Shore Communications	А	2,418		2,418	U
Cryptographic Equipment					
86 Info Systems Security Program (ISSP)	А	119,857		119,857	U
Cryptologic Equipment					
87 Cryptologic Communications Equip	А	14,820		14,820	U

Department of the Navy FY 2012 President's Budget Exhibit P-1 FY 2012 President's Budget Total Obligational Authority

Total Obligational Authority 31 Jan 2011 (Dollars in Thousands)

Appropriation: 1810N Other Procurement, Navy

Line No Item Nomenclature	Ident Code	FY 2010 (Base & OCO) Quantity Cost	FY 2011 Base Request with CR Adj* Quantity Cost	FY 2011 OCO Request with CR Adj* Quantity Cost	FY 2011 Total Request S with CR Adj* e Quantity Cost c
Other Electronic Support					
88 Coast Guard Equipment	A	17,034	20,189		20,189 U
Drug Interdiction Support					
89 Other Drug Interdiction Support	A	147,418			U
Total Communications & Electronics Equip		1,990,672	1,931,591	28,880	1,960,471
Budget Activity 03: Aviation Support Equipment					
Sonobuoys					
90 Sonobuoys - All Types	A	89,698	87,846		87,846 U
Aircraft Support Equipment					
91 Weapons Range Support Equipment	A	77,155	51,742		51,742 U
92 Expeditionary Airfields	А	45,662	8,429		8,429 U
93 Aircraft Rearming Equipment	А	12,578	11,134		11,134 U
94 Aircraft Launch & Recovery Equipment	А	39,683	37,063		37,063 U
95 Meteorological Equipment	А	14,513	25,581		25,581 U
96 DCRS/DPL	A	1,577	1,573		1,573 U
97 Aviation Life Support	A	48,115	40,696	26,024	66,720 U
98 Airborne Mine Countermeasures	А	51,249	35,855		35,855 U
99 Lamps MK III Shipboard Equipment	A	23,621	20,662		20,662 U
100 Portable Electronic Maintenance Aids		4,895	12,812		12,812 U

P-1P: FY 2012 President's Budget (With FY 2011 CR Adjustments), as of January 31, 2011 at 13:53:38

^{*} Reflects the FY 2011 President's Budget with an undistributed adjustment to match the Annualized Continuing Resolution funding level by appropriation.

Department of the Navy FY 2012 President's Budget Exhibit P-1 FY 2012 President's Budget Total Obligational Authority

Total Obligational Authority 31 Jan 2011
(Dollars in Thousands)

Appropriation: 1810N Other Procurement, Navy

Line No Item Nomenclature	Ident Code 	FY 2011 Annualized CR Base** Quantity Cost	FY 2011 Annualized CR OCO** Quantity Cost	FY 2011 Annualized CR Total** Quantity Cost	S e c
Other Electronic Support					
88 Coast Guard Equipment	А	16,713		16,713	U
Drug Interdiction Support					
89 Other Drug Interdiction Support	A				U
Total Communications & Electronics Equip		1,599,008	16,212	1,615,220	
Budget Activity 03: Aviation Support Equipment					
Sonobuoys					
90 Sonobuoys - All Types	А	72,721		72,721	U
Aircraft Support Equipment					
91 Weapons Range Support Equipment	А	42,833		42,833	U
92 Expeditionary Airfields	А	6,978		6,978	U
93 Aircraft Rearming Equipment	A	9,217		9,217	U
94 Aircraft Launch & Recovery Equipment	A	30,681		30,681	U
95 Meteorological Equipment	A	21,176		21,176	U
96 DCRS/DPL	A	1,302		1,302	U
97 Aviation Life Support	A	33,689	14,609	48,298	U
98 Airborne Mine Countermeasures	A	29,681		29,681	U
99 Lamps MK III Shipboard Equipment	A	17,104		17,104	U
100 Portable Electronic Maintenance Aids		10,606		10,606	U

P-1P: FY 2012 President's Budget (With FY 2011 CR Adjustments), as of January 31, 2011 at 13:53:38

Page N-31A

^{**} Adjusts each budget line included in the FY 2011 President's Budget request proportionally to match the Annualized Continuing Resolution funding level for each appropriation. Quantities - TBD

Department of the Navy FY 2012 President's Budget Exhibit P-1 FY 2012 President's Budget Total Obligational Authority (Dollars in Thousands)

31 Jan 2011

Appropriation: 1810N Other Procurement, Navy

Line No Item Nomenclature	Ident Code	FY 2012 Base Quantity Cost	FY 2012 OCO Quantity Cost	FY 2012 Total Quantity Cost	S e c
Other Electronic Support					_
88 Coast Guard Equipment	А	6,848		6,848	U
Drug Interdiction Support					
89 Other Drug Interdiction Support	А	2,290		2,290	
Total Communications & Electronics Equip		2,062,911	11,232	2,074,143	
Budget Activity 03: Aviation Support Equipment					
Sonobuoys					
90 Sonobuoys - All Types	А	96,314		96,314	U
Aircraft Support Equipment					
91 Weapons Range Support Equipment	А	40,697		40,697	U
92 Expeditionary Airfields	А	8,561	47,000	55,561	U
93 Aircraft Rearming Equipment	А	8,941		8,941	U
94 Aircraft Launch & Recovery Equipment	А	19,777		19,777	U
95 Meteorological Equipment	А	22,003	10,800	32,803	U
96 DCRS/DPL	А	1,595		1,595	U
97 Aviation Life Support	А	66,031	14,000	80,031	U
98 Airborne Mine Countermeasures	А	49,668		49,668	U
99 Lamps MK III Shipboard Equipment	А	18,471		18,471	U
100 Portable Electronic Maintenance Aids		7,875		7,875	U

Department of the Navy FY 2012 President's Budget Exhibit P-1 FY 2012 President's Budget Total Obligational Authority

Total Obligational Authority 31 Jan 2011 (Dollars in Thousands)

Appropriation: 1810N Other Procurement, Navy

Line No Item Nomenclature	Ident Code 	FY 2010 (Base & OCO) Quantity Cost	FY 2011 Base Request with CR Adj* Quantity Cost	FY 2011 OCO Request with CR Adj* Quantity Cost	FY 2011 Total Request with CR Adj* Quantity Cost	C
101 Other Aviation Support Equipment	A	13,499	12,018		12,018	
Total Aviation Support Equipment		422,245	345,411	26,024	371,435	
Budget Activity 04: Ordnance Support Equipment						
Ship Gun System Equipment						
102 Naval Fires Control System	А	1,387	1,086		1,086	U
103 Gun Fire Control Equipment	А	7,867	8,076		8,076	U
Ship Missile Systems Equipment						
104 NATO Seasparrow	А	13,514	11,121		11,121	U
105 RAM GMLS	А	7,535	11,805		11,805	U
106 Ship Self Defense System	В	33,974	54,290		54,290	U
107 AEGIS Support Equipment	А	99,119	162,307		162,307	U
108 Tomahawk Support Equipment	А	87,277	88,698		88,698	U
109 Vertical Launch Systems	А	3,396	5,698		5,698	U
110 Maritime Integrated Planning System-MIPS	А					U
Fbm Support Equipment						
111 Strategic Missile Systems Equip	А	154,823	184,034		184,034	U
Asw Support Equipment						
112 SSN Combat Control Systems	А	113,551	88,004		88,004	U
113 Submarine ASW Support Equipment	А	5,184	5,282		5,282	U

P-1P: FY 2012 President's Budget (With FY 2011 CR Adjustments), as of January 31, 2011 at 13:53:38

^{*} Reflects the FY 2011 President's Budget with an undistributed adjustment to match the Annualized Continuing Resolution funding level by appropriation.

Department of the Navy FY 2012 President's Budget Exhibit P-1 FY 2012 President's Budget Total Obligational Authority

Total Obligational Authority 31 Jan 2011 (Dollars in Thousands)

Appropriation: 1810N Other Procurement, Navy

Line	Ident	FY 20 Annual CR Bas		FY 2011 FY 201 Annualized Annuali CR OCO** CR Tota		lized	S e	
No Item Nomenclature	Code	Quantity	Cost	Quantity		Quantity	Cost	C -
101 Other Aviation Support Equipment	A		9,949				9,949	
Total Aviation Support Equipment		2	85,937		14,609		300,546	
Budget Activity 04: Ordnance Support Equipment								
Ship Gun System Equipment								
102 Naval Fires Control System	А		899				899	U
103 Gun Fire Control Equipment	А		6,685				6,685	U
Ship Missile Systems Equipment								
104 NATO Seasparrow	А		9,206				9,206	U
105 RAM GMLS	А		9,772				9,772	U
106 Ship Self Defense System	В		44,942				44,942	U
107 AEGIS Support Equipment	А	1	.34,361				134,361	U
108 Tomahawk Support Equipment	А		73,426				73,426	U
109 Vertical Launch Systems	А		4,717				4,717	U
110 Maritime Integrated Planning System-MIPS	А							U
Fbm Support Equipment								
111 Strategic Missile Systems Equip	А	1	.52,347				152,347	U
Asw Support Equipment								
112 SSN Combat Control Systems	А		72,851				72,851	U
113 Submarine ASW Support Equipment	А		4,373				4,373	U

P-1P: FY 2012 President's Budget (With FY 2011 CR Adjustments), as of January 31, 2011 at 13:53:38

Page N-32A

^{**} Adjusts each budget line included in the FY 2011 President's Budget request proportionally to match the Annualized Continuing Resolution funding level for each appropriation. Quantities - TBD

Department of the Navy FY 2012 President's Budget Exhibit P-1 FY 2012 President's Budget Total Obligational Authority (Dollars in Thousands)

31 Jan 2011

Appropriation: 1810N Other Procurement, Navy

Line	Ident	FY 2012 Base	FY 2012 OCO	FY 2012 Total	S e
No Item Nomenclature	Code 	Quantity Cost	Quantity Cost	Quantity Cost	C -
101 Other Aviation Support Equipment	A	12,553	18,226	30,779	U
Total Aviation Support Equipment		352,486	90,026	442,512	-
Budget Activity 04: Ordnance Support Equipment					
Ship Gun System Equipment					
102 Naval Fires Control System	A	2,049		2,049	U
103 Gun Fire Control Equipment	A	4,488		4,488	U
Ship Missile Systems Equipment					
104 NATO Seasparrow	A	8,926		8,926	U
105 RAM GMLS	A	4,321		4,321	U
106 Ship Self Defense System	В	60,700		60,700	U
107 AEGIS Support Equipment	A	43,148		43,148	U
108 Tomahawk Support Equipment	A	72,861		72,861	U
109 Vertical Launch Systems	A	732		732	U
110 Maritime Integrated Planning System-MIPS	А	4,823		4,823	U
Fbm Support Equipment					
111 Strategic Missile Systems Equip	A	187,807		187,807	U
Asw Support Equipment					
112 SSN Combat Control Systems	A	81,596	7,500	89,096	U
113 Submarine ASW Support Equipment	А	5,241		5,241	U

Department of the Navy FY 2012 President's Budget Exhibit P-1 FY 2012 President's Budget Total Obligational Authority

Total Obligational Authority 31 Jan 2011 (Dollars in Thousands)

Appropriation: 1810N Other Procurement, Navy

Line No Item Nomenclature	Ident Code 	FY 2010 (Base & OCO) Quantity Cost	FY 2011 Base Request with CR Adj* Quantity Cost	FY 2011 OCO Request with CR Adj* Quantity Cost	FY 2011 Total Request with CR Adj* Quantity Cost	
114 Surface ASW Support Equipment	A	13,604	8,323		8,323	U
115 ASW Range Support Equipment	А	7,234	7,121		7,121	U
Other Ordnance Support Equipment						
116 Explosive Ordnance Disposal Equip	В	90,975	58,288	132,386	190,674	U
117 Items Less Than \$5 Million	А	3,467	3,546		3,546	U
Other Expendable Ordnance						
118 Anti-Ship Missile Decoy System	A	33,524	36,588		36,588	U
119 Surface Training Device Mods	A	7,407	7,337		7,337	U
120 Submarine Training Device Mods	A	25,193	34,519		34,519	Ū
Total Ordnance Support Equipment		709,031	776,123	132,386	908,509	
Budget Activity 05: Civil Engineering Support Equi	ō					
Civil Engineering Support Equipment						
121 Passenger Carrying Vehicles	A	4,859	3,719	1,234	4,953	U
122 General Purpose Trucks	A	2,182	584	420	1,004	U
123 Construction & Maintenance Equip	А	28,853	13,935	55,474	69,409	U
124 Fire Fighting Equipment	А	12,936	12,853		12,853	U
125 Tactical Vehicles	В	192,493	31,741	91,802	123,543	U
126 Amphibious Equipment	A	2,941	3,132		3,132	U
127 Pollution Control Equipment	A	5,081	5,154		5,154	U

P-1P: FY 2012 President's Budget (With FY 2011 CR Adjustments), as of January 31, 2011 at 13:53:38

^{*} Reflects the FY 2011 President's Budget with an undistributed adjustment to match the Annualized Continuing Resolution funding level by appropriation.

Department of the Navy FY 2012 President's Budget Exhibit P-1 FY 2012 President's Budget Total Obligational Authority

Total Obligational Authority 31 Jan 2011 (Dollars in Thousands)

Appropriation: 1810N Other Procurement, Navy

		FY 2011 Annualized	FY 2011 Annualized	FY 2011 Annualized	S
Line No Item Nomenclature	Ident Code	CR Base** Quantity Cost	CR OCO** Quantity Cost	CR Total** Quantity Cost	e c
					-
114 Surface ASW Support Equipment	A	6,890		6,890	U
115 ASW Range Support Equipment	A	5,895		5,895	U
Other Ordnance Support Equipment					
116 Explosive Ordnance Disposal Equip	В	48,252	74,319	122,571	U
117 Items Less Than \$5 Million	А	2,935		2,935	U
Other Expendable Ordnance					
118 Anti-Ship Missile Decoy System	А	30,288		30,288	U
119 Surface Training Device Mods	А	6,074		6,074	U
120 Submarine Training Device Mods	А	28,575		28,575	
Total Ordnance Support Equipment		642,488	74,319	716,807	
Budget Activity 05: Civil Engineering Support Equip					
Civil Engineering Support Equipment					
121 Passenger Carrying Vehicles	А	3,079	693	3,772	U
122 General Purpose Trucks	А	483	236	719	U
123 Construction & Maintenance Equip	А	11,536	31,142	42,678	U
124 Fire Fighting Equipment	А	10,640		10,640	U
125 Tactical Vehicles	В	26,276	51,536	77,812	U
126 Amphibious Equipment	А	2,593		2,593	U
127 Pollution Control Equipment	А	4,267		4,267	U

P-1P: FY 2012 President's Budget (With FY 2011 CR Adjustments), as of January 31, 2011 at 13:53:38

Page N-33A

^{**} Adjusts each budget line included in the FY 2011 President's Budget request proportionally to match the Annualized Continuing Resolution funding level for each appropriation. Quantities - TBD

Department of the Navy FY 2012 President's Budget Exhibit P-1 FY 2012 President's Budget Total Obligational Authority (Dollars in Thousands)

31 Jan 2011

Appropriation: 1810N Other Procurement, Navy

Line No Item Nomenclature	Ident Code	FY 2012 Base Quantity Cost	FY 2012 OCO Quantity Cost	FY 2012 Total Quantity Cost	s e c
114 Surface ASW Support Equipment	А	5,816		5,816	U
115 ASW Range Support Equipment	A	7,842		7,842	U
Other Ordnance Support Equipment					
116 Explosive Ordnance Disposal Equip	В	98,847	15,700	114,547	U
117 Items Less Than \$5 Million	A	4,073		4,073	U
Other Expendable Ordnance					
118 Anti-Ship Missile Decoy System	А	32,716		32,716	U
119 Surface Training Device Mods	А	5,814		5,814	U
120 Submarine Training Device Mods	А	36,777		36,777	U
Total Ordnance Support Equipment		668,577	23,200	691,777	•
Budget Activity 05: Civil Engineering Support Equip					
Civil Engineering Support Equipment					
121 Passenger Carrying Vehicles	А	6,271	2,628	8,899	U
122 General Purpose Trucks	А	3,202		3,202	U
123 Construction & Maintenance Equip	А	9,850	13,290	23,140	U
124 Fire Fighting Equipment	А	14,315	3,672	17,987	U
125 Tactical Vehicles	В	16,502		16,502	U
126 Amphibious Equipment	A	3,235		3,235	U
127 Pollution Control Equipment	А	7,175		7,175	U

Department of the Navy FY 2012 President's Budget Exhibit P-1 FY 2012 President's Budget Total Obligational Authority

Total Obligational Authority 31 Jan 2011 (Dollars in Thousands)

Appropriation: 1810N Other Procurement, Navy

Line No Item Nomenclature	Ident Code	FY 2010 (Base & OCO) Quantity Cost	FY 2011 Base Request with CR Adj* Quantity Cost	FY 2011 OCO Request with CR Adj* Quantity Cost	FY 2011 Total Request with CR Adj* Quantity Cost	C
128 Items Under \$5 Million	А	28,078	24,770	26,016	50,786	U
129 Physical Security Vehicles	A	2,242	1,128		1,128	U
Total Civil Engineering Support Equip		279,665	97,016	174,946	271,962	
Budget Activity 06: Supply Support Equipment						
Supply Support Equipment						
130 Materials Handling Equipment	А	20,462	15,504	33,659	49,163	U
131 Other Supply Support Equipment	A	9,538	6,655		6,655	U
132 First Destination Transportation	A	6,198	6,315		6,315	U
133 Special Purpose Supply Systems	А	71,659	66,549		66,549	
Total Supply Support Equipment		107,857	95,023	33,659	128,682	•
Budget Activity 07: Personnel & Command Support	Equip					
Training Devices						
134 Training Support Equipment	A	11,692	11,429		11,429	U
Command Support Equipment						
135 Command Support Equipment	А	57,132	47,306	2,775	50,081	U
136 Education Support Equipment	A	2,078	2,067		2,067	U
137 Medical Support Equipment	A	5,860	7,679		7,679	U
138 Naval MIP Support Equipment	A	1,838	1,433		1,433	U
140 Operating Forces Support Equipment	A	26,855	12,754		12,754	U

P-1P: FY 2012 President's Budget (With FY 2011 CR Adjustments), as of January 31, 2011 at 13:53:38

^{*} Reflects the FY 2011 President's Budget with an undistributed adjustment to match the Annualized Continuing Resolution funding level by appropriation.

Department of the Navy FY 2012 President's Budget Exhibit P-1 FY 2012 President's Budget Total Obligational Authority

Total Obligational Authority 31 Jan 2011 (Dollars in Thousands)

Appropriation: 1810N Other Procurement, Navy

Line No Item Nomenclature	Ident Code	FY 2011 Annualized CR Base** Quantity Cost	FY 2011 Annualized CR OCO** Quantity Cost	FY 2011 Annualized CR Total** Quantity Cost	
128 Items Under \$5 Million	A	20,505	14,605	35,110	U
129 Physical Security Vehicles	А	934		934	-
Total Civil Engineering Support Equip		80,313	98,212	178,525	•
Budget Activity 06: Supply Support Equipment					
Supply Support Equipment					
130 Materials Handling Equipment	А	12,835	18,896	31,731	U
131 Other Supply Support Equipment	А	5,509		5,509	U
132 First Destination Transportation	А	5,228		5,228	U
133 Special Purpose Supply Systems	А	55,091		55,091	
Total Supply Support Equipment		78,663	18,896	97,559	-
Budget Activity 07: Personnel & Command Support I	Equip				
Training Devices					
134 Training Support Equipment	А	9,461		9,461	U
Command Support Equipment					
135 Command Support Equipment	А	39,161	1,558	40,719	U
136 Education Support Equipment	A	1,711		1,711	U
137 Medical Support Equipment	А	6,357		6,357	U
138 Naval MIP Support Equipment	A	1,186		1,186	U
140 Operating Forces Support Equipment	A	10,558		10,558	U

P-1P: FY 2012 President's Budget (With FY 2011 CR Adjustments), as of January 31, 2011 at 13:53:38

Page N-34A

^{**} Adjusts each budget line included in the FY 2011 President's Budget request proportionally to match the Annualized Continuing Resolution funding level for each appropriation. Quantities - TBD

Department of the Navy FY 2012 President's Budget Exhibit P-1 FY 2012 President's Budget Total Obligational Authority (Dollars in Thousands)

31 Jan 2011

Appropriation: 1810N Other Procurement, Navy

Line No Item Nomenclature	Ident Code	FY 2012 Base Quantity Cost	FY 2012 OCO Quantity Cost	FY 2012 Total Quantity Cost	S e c
				<u> </u>	-
128 Items Under \$5 Million	A	20,727	1,002	21,729	U
129 Physical Security Vehicles	A	1,142		1,142	
Total Civil Engineering Support Equip		82,419		103,011	
Budget Activity 06: Supply Support Equipment					
Supply Support Equipment					
130 Materials Handling Equipment	A	14,972	3,644	18,616	U
131 Other Supply Support Equipment	A	4,453		4,453	U
132 First Destination Transportation	A	6,416		6,416	U
133 Special Purpose Supply Systems	A	51,894		51,894	U
Total Supply Support Equipment		77,735	3,644	81,379	
Budget Activity 07: Personnel & Command Support Equ	ip				
Training Devices					
134 Training Support Equipment	A	16,353	5,789	22,142	U
Command Support Equipment					
135 Command Support Equipment	A	28,693	3,310	32,003	U
136 Education Support Equipment	A	2,197		2,197	U
137 Medical Support Equipment	A	7,175		7,175	U
138 Naval MIP Support Equipment	A	1,457		1,457	U
140 Operating Forces Support Equipment	А	15,330	6,977	22,307	U

Department of the Navy FY 2012 President's Budget Exhibit P-1 FY 2012 President's Budget Total Obligational Authority

Total Obligational Authority 31 Jan 2011 (Dollars in Thousands)

Appropriation: 1810N Other Procurement, Navy

Line No Item Nomenclature	Ident Code 	FY 2010 (Base & OCO) Quantity Cost	FY 2011 Base Request with CR Adj* Quantity Cost	FY 2011 OCO Request with CR Adj* Quantity Cost	FY 2011 Total Request with CR Adj* Quantity Cost	C
141 C4ISR Equipment	А	46,993	5,317		5,317	U
142 Environmental Support Equipment	А	16,437	20,033		20,033	U
143 Physical Security Equipment	А	171,886	154,805	46,417	201,222	U
144 Enterprise Information Technology	А	80,529	377,353		377,353	U
Productivity Programs						
147 Judgment Fund Reimbursement	А	3				U
Other						
148 Cancelled Account Adjustments	А	441				U
999 Classified Programs		10,524	19,767		19,767 	
Total Personnel & Command Support Equip		432,268	659,943	49,192	709,135	
Budget Activity 08: Spares and Repair Parts						
Spares And Repair Parts						
149 Spares And Repair Parts	A	235,845	215,906	4,942	220,848	U
Total Spares and Repair Parts		235,845	215,906	4,942	220,848	
Budget Activity 20: Undistributed						
Undistributed						
150 Adj to Match Continuing Resolution	А		-1,110,601	-210,858	-1,321,459	
Total Undistributed			-1,110,601	-210,858	-1,321,459	
Total Other Procurement, Navy		5,926,881	5,339,607	269,877	5,609,484	

P-1P: FY 2012 President's Budget (With FY 2011 CR Adjustments), as of January 31, 2011 at 13:53:38

^{*} Reflects the FY 2011 President's Budget with an undistributed adjustment to match the Annualized Continuing Resolution funding level by appropriation.

Department of the Navy FY 2012 President's Budget Exhibit P-1 FY 2012 President's Budget Total Obligational Authority

Total Obligational Authority 31 Jan 2011
(Dollars in Thousands)

Appropriation: 1810N Other Procurement, Navy

Line No Item Nomenclature	Ident Code	FY 2011 Annualized CR Base** Quantity Cost	FY 2011 Annualized CR OCO** Quantity Cost	FY 2011 Annualized CR Total** Quantity Cost	S e c
141 C4ISR Equipment	A	4,402		4,402	U
142 Environmental Support Equipment	А	16,584		16,584	U
143 Physical Security Equipment	А	128,151	26,058	154,209	U
144 Enterprise Information Technology	А	312,380		312,380	U
Productivity Programs					
147 Judgment Fund Reimbursement	А				U
Other					
148 Cancelled Account Adjustments	А				U
999 Classified Programs		16,364		16,364	U
Total Personnel & Command Support Equip		546,315	27,616	573,931	
Budget Activity 08: Spares and Repair Parts					
Spares And Repair Parts					
149 Spares And Repair Parts	А	178,732	•	181,507	
Total Spares and Repair Parts		178,732	2,775	181,507	
Budget Activity 20: Undistributed					
Undistributed					
150 Adj to Match Continuing Resolution	А				U
Total Undistributed					
Total Other Procurement, Navy		5,339,607	269,877	5,609,484	

P-1P: FY 2012 President's Budget (With FY 2011 CR Adjustments), as of January 31, 2011 at 13:53:38

Page N-35A

^{**} Adjusts each budget line included in the FY 2011 President's Budget request proportionally to match the Annualized Continuing Resolution funding level for each appropriation. Quantities - TBD

Department of the Navy FY 2012 President's Budget Exhibit P-1 FY 2012 President's Budget Total Obligational Authority (Dollars in Thousands)

31 Jan 2011

Appropriation: 1810N Other Procurement, Navy

Line No Item Nomenclature	Ident Code	FY 2012 Base Quantity Cost	FY 2012 OCO Quantity Cost	FY 2012 Total Quantity Cost	S e c
					-
141 C4ISR Equipment	А	136	24,762	24,898	U
142 Environmental Support Equipment	А	18,639		18,639	U
143 Physical Security Equipment	А	177,240	78,241	255,481	U
144 Enterprise Information Technology	А	143,022		143,022	U
Productivity Programs					
147 Judgment Fund Reimbursement	А				U
Other					
148 Cancelled Account Adjustments	А				U
999 Classified Programs		14,402		14,402	
Total Personnel & Command Support Equip		424,644		543,723	
Budget Activity 08: Spares and Repair Parts					
Spares And Repair Parts					
149 Spares And Repair Parts	A	208,384		208,857	
Total Spares and Repair Parts		208,384		208,857	
Budget Activity 20: Undistributed					
Undistributed					
150 Adj to Match Continuing Resolution	А				U
Total Undistributed					
Total Other Procurement, Navy		6,285,451		6,567,426	

Department of the Navy FY 2012 President's Budget Exhibit P-1 FY 2012 President's Budget Total Obligational Authority (Dollars in Thousands)

31 Jan 2011

Appropriation: Procurement, Marine Corps

Budget Activity	FY 2010 (Base & OCO)	FY 2011 Base Request with CR Adj*	FY 2011 OCO Request with CR Adj*	FY 2011 Total Request with CR Adj*
02. Weapons and combat vehicles	391,349	171,457	439,366	610,823
03. Guided missiles and equipment	87,812	50,858		50,858
04. Communications & electronics equipment	678,195	654,553	598,893	1,253,446
05. Support Vehicles	523,774	202,750	224,783	427,533
06. Engineer and Other Equipment	2,077,001	250,902	515,201	766,103
07. Spares and Repair Parts	34,595	13,524		13,524
20. Undistributed		172,768	-736,140	-563,372
Total Procurement, Marine Corps	3,792,726	1,516,812	1,042,103	2,558,915

^{*} Reflects the FY 2011 President's Budget with an undistributed adjustment to match the Annualized Continuing Resolution funding level by appropriation.

Department of the Navy FY 2012 President's Budget Exhibit P-1 FY 2012 President's Budget Total Obligational Authority (Dollars in Thousands)

31 Jan 2011

Appropriation: Procurement, Marine Corps

Budget Activity	FY 2011 Annualized CR Base**	FY 2011 Annualized CR OCO**	FY 2011 Annualized CR Total**
02. Weapons and combat vehicles	193,497	257,482	450,979
03. Guided missiles and equipment	57,395		57,395
04. Communications & electronics equipment	738,691	350,968	1,089,659
05. Support Vehicles	228,812	131,730	360,542
06. Engineer and Other Equipment	283,153	301,923	585,076
07. Spares and Repair Parts	15,264		15,264
20. Undistributed			
Total Procurement, Marine Corps	1,516,812	1,042,103	2,558,915

^{**} Adjusts each budget line included in the FY 2011 President's Budget request proportionally to match the Annualized Continuing Resolution funding level for each appropriation. Quantities - TBD

Department of the Navy FY 2012 President's Budget Exhibit P-1 FY 2012 President's Budget Total Obligational Authority (Dollars in Thousands)

31 Jan 2011

Appropriation: Procurement, Marine Corps

Budget Activity	FY 2012 Base	FY 2012 OCO	FY 2012 Total
02. Weapons and combat vehicles	271,748	77,823	349,571
03. Guided missiles and equipment	82,596	62,257	144,853
04. Communications & electronics equipment	708,439	306,744	1,015,183
05. Support Vehicles	56,670	551,399	608,069
06. Engineer and Other Equipment	272,059	262,773	534,832
07. Spares and Repair Parts	90		90
20. Undistributed			
Total Procurement, Marine Corps	1,391,602	1,260,996	2,652,598

Department of the Navy FY 2012 President's Budget Exhibit P-1 FY 2012 President's Budget Total Obligational Authority

Total Obligational Authority 31 Jan 2011 (Dollars in Thousands)

Appropriation: 1109N Procurement, Marine Corps

Line	Ident		2010 e & OCO)	Base	2011 Request CR Adj*	OCO	2011 Request CR Adj*	Total	2011 Request CR Adj*	S e
No Item Nomenclature	Code	Quantity		Quantity		Quantit	-	Quantity	_	
Budget Activity 02: Weapons and combat vehicles										
Tracked Combat Vehicles										
1 AAV7A1 PIP	А		5,245		7,749				7,749	U
2 LAV PIP	А		73,471		41,277		152,333		193,610	U
Artillery And Other Weapons										
3 Expeditionary Fire Support System	А	15	19,531	5	9,723			5	9,723	U
4 155mm Lightweight Towed Howitzer	В	18	60,371	2	10,356	20	103,600	22	113,956	U
5 High Mobility Artillery Rocket System	А		66,984		22,230		145,533		167,763	U
6 Weapons And Combat Vehicles Under \$5 Million	А		19,315		26,091		7,329		33,420	U
Other Support										
7 Modification Kits	А		108,086		40,916		12,000		52,916	U
8 Weapons Enhancement Program	А		38,346		13,115		18,571		31,686	
Total Weapons and combat vehicles		-	391,349	-	171,457		439,366	•	610,823	•
Budget Activity 03: Guided missiles and equipment										
Guided Missiles										
9 Ground Based Air Defense	А		2,352		5,175				5,175	U
10 Javelin	А									U
11 Follow On To SMAW	А				21,570				21,570	U
12 Anti-Armor Weapons System-Heavy (AAWS-H)			75,705		20,315				20,315	U

P-1P: FY 2012 President's Budget (With FY 2011 CR Adjustments), as of January 31, 2011 at 13:53:38

^{*} Reflects the FY 2011 President's Budget with an undistributed adjustment to match the Annualized Continuing Resolution funding level by appropriation.

Department of the Navy FY 2012 President's Budget Exhibit P-1 FY 2012 President's Budget Total Obligational Authority

Total Obligational Authority 31 Jan 2011 (Dollars in Thousands)

Appropriation: 1109N Procurement, Marine Corps

		FY 2011 Annualized	FY 2011 Annualized	FY 2011 Annualized	S
Line	Ident	CR Base**	CR OCO**	CR Total**	e
No Item Nomenclature	Code 	Quantity Cost	Quantity Cost	Quantity Cost	- -
Budget Activity 02: Weapons and combat vehicles					
Tracked Combat Vehicles					
1 AAV7A1 PIP	А	8,745		8,745	U
2 LAV PIP	А	46,583	89,272	135,855	U
Artillery And Other Weapons					
3 Expeditionary Fire Support System	А	10,973		10,973	U
4 155mm Lightweight Towed Howitzer	В	11,687	60,713	72,400	U
5 High Mobility Artillery Rocket System	А	25,088	85,287	110,375	U
6 Weapons And Combat Vehicles Under \$5 Million	А	29,445	4,295	33,740	U
Other Support					
7 Modification Kits	А	46,175	7,032	53,207	U
8 Weapons Enhancement Program	А	14,801	10,883	25,684	
Total Weapons and combat vehicles		193,497		450,979	
Budget Activity 03: Guided missiles and equipment					
Guided Missiles					
9 Ground Based Air Defense	А	5,840		5,840	U
10 Javelin	А				U
11 Follow On To SMAW	А	24,343		24,343	U
12 Anti-Armor Weapons System-Heavy (AAWS-H)		22,926		22,926	U

P-1P: FY 2012 President's Budget (With FY 2011 CR Adjustments), as of January 31, 2011 at 13:53:38

Page N-37A

^{**} Adjusts each budget line included in the FY 2011 President's Budget request proportionally to match the Annualized Continuing Resolution funding level for each appropriation. Quantities - TBD

Department of the Navy FY 2012 President's Budget Exhibit P-1 FY 2012 President's Budget Total Obligational Authority

Total Obligational Authority 31 Jan 2011
(Dollars in Thousands)

Appropriation: 1109N Procurement, Marine Corps

Line	Ident	FY 2012 Base	FY 2012 OCO		s e	
No Item Nomenclature	Code	Quantity Cos	t Quantity Cost	Quantity Cost c		
Budget Activity 02: Weapons and combat vehicles						
Tracked Combat Vehicles						
1 AAV7A1 PIP	A	9,89	4	9,894 U	J	
2 LAV PIP	A	147,05	23,962	171,013 U	J	
Artillery And Other Weapons						
3 Expeditionary Fire Support System	A	7 11,96	1	7 11,961 U	J	
4 155mm Lightweight Towed Howitzer	В	5,55	16,000	21,552 U	J	
5 High Mobility Artillery Rocket System	A	14,69	5 10,488	25,183 U	J	
6 Weapons And Combat Vehicles Under \$5 Million	A	14,86	27,373	42,241 U	J	
Other Support						
7 Modification Kits	A	53,93	2	53,932 U	J	
8 Weapons Enhancement Program	A	13,79		13,795 U	J	
Total Weapons and combat vehicles		271,74				
Budget Activity 03: Guided missiles and equipment						
Guided Missiles						
9 Ground Based Air Defense	A	12,28	37	12,287 U	J	
10 Javelin	A		2,527	2,527 U	J	
11 Follow On To SMAW	A	46,56	53	46,563 U	J	
12 Anti-Armor Weapons System-Heavy (AAWS-H)		19,60	16	19,606 U	J	

P-1P: FY 2012 President's Budget (With FY 2011 CR Adjustments), as of January 31, 2011 at 13:53:38

Page N-37B

Department of the Navy FY 2012 President's Budget Exhibit P-1 FY 2012 President's Budget Total Obligational Authority

Total Obligational Authority 31 Jan 2011 (Dollars in Thousands)

Appropriation: 1109N Procurement, Marine Corps

Line No Item Nomenclature	Ident Code	FY 2010 (Base & OCO) Quantity Cost	FY 2011 Base Request with CR Adj* Quantity Cost	FY 2011 OCO Request with CR Adj* Quantity Cost	FY 2011 Total Request S with CR Adj* e Quantity Cost o	е
Other Support						
13 Modification Kits	А	9,755	3,798		3,798 U	J
Total Guided missiles and equipment		87,812	50,858		50,858	
Budget Activity 04: Communications & electronic	s equipment					
Command And Control Systems						
14 Unit Operations Center	А	19,028	10,776	112,424	123,200 U	J
Repair And Test Equipment						
15 Repair And Test Equipment	A	43,201	25,636	15,962	41,598 U	J
Other Support (Tel)						
16 Combat Support System	А	12,604	32,877		32,877 U	J
17 Modification Kits	A			18,545	18,545 U	J
Command And Control System (Non-Tel)						
18 Items Under \$5 Million (Comm & Elec)	A	6,920	3,405	11,549	14,954 U	J
19 Air Operations C2 Systems	A	47,107	67,568	41,031	108,599 U	J
Radar + Equipment (Non-Tel)						
20 Radar Systems	A	11,277	860	5,493	6,353 U	J
<pre>Intell/Comm Equipment (Non-Tel)</pre>						
21 Fire Support System	A	2,816	3,906	4,710	8,616 U	J
22 Intelligence Support Equipment	В	83,114	92,377	82,897	175,274 U	J

P-1P: FY 2012 President's Budget (With FY 2011 CR Adjustments), as of January 31, 2011 at 13:53:38

^{*} Reflects the FY 2011 President's Budget with an undistributed adjustment to match the Annualized Continuing Resolution funding level by appropriation.

Department of the Navy FY 2012 President's Budget Exhibit P-1 FY 2012 President's Budget Total Obligational Authority

Total Obligational Authority 31 Jan 2011 (Dollars in Thousands)

Appropriation: 1109N Procurement, Marine Corps

Line	Ident	FY 2011 Annualized CR Base**	FY 2011 Annualized CR OCO**	FY 2011 Annualized CR Total**	S e	
No Item Nomenclature	Code	Quantity Cost	Quantity Cost	Quantity Cost		
Other Support						
13 Modification Kits	A	4,286		4,286		
Total Guided missiles and equipment		 57,395		57,395	-	
Budget Activity 04: Communications & electronics eq	uipment					
Command And Control Systems						
14 Unit Operations Center	A	12,161	65,884	78,045	TT	
Repair And Test Equipment	A	12,101	03,001	70,013	O	
15 Repair And Test Equipment	A	28,931	9,354	38,285	ΤŢ	
Other Support (Tel)			2,002			
16 Combat Support System	A	37,103		37,103	U	
17 Modification Kits	A	, , ,	10,868	10,868		
Command And Control System (Non-Tel)			.,,,,,	.,		
18 Items Under \$5 Million (Comm & Elec)	A	3,843	6,768	10,611	U	
19 Air Operations C2 Systems	A	76,253	24,045	100,298		
Radar + Equipment (Non-Tel)						
20 Radar Systems	A	971	3,219	4,190	U	
Intell/Comm Equipment (Non-Tel)						
21 Fire Support System	A	4,408	2,760	7,168	U	
22 Intelligence Support Equipment	В	104,251	48,580	152,831	U	

P-1P: FY 2012 President's Budget (With FY 2011 CR Adjustments), as of January 31, 2011 at 13:53:38

Page N-38A

^{**} Adjusts each budget line included in the FY 2011 President's Budget request proportionally to match the Annualized Continuing Resolution funding level for each appropriation. Quantities - TBD

Department of the Navy FY 2012 President's Budget Exhibit P-1 FY 2012 President's Budget Total Obligational Authority (Dollars in Thousands)

onal Authority 31 Jan 2011

Appropriation: 1109N Procurement, Marine Corps

Line	Ident	FY 2012 Base		FY 2012 OCO		FY 2012 Total		s e
No Item Nomenclature	Code	Quantity	Cost	Quantity	Cost		Cost	
Other Support								
13 Modification Kits	A		4,140		59,730		8,870	
Total Guided missiles and equipment			82,596		62,257	144	 1,853	
Budget Activity 04: Communications & electronics	equipment							
Command And Control Systems								
14 Unit Operations Center	A		16,755			16	755	U
Repair And Test Equipment								
15 Repair And Test Equipment	A		24,071	:	19,040	43	3,111	U
Other Support (Tel)								
16 Combat Support System	A		25,461			25	5,461	U
17 Modification Kits	A				2,331	2	2,331	U
Command And Control System (Non-Tel)								
18 Items Under \$5 Million (Comm & Elec)	A		5,926		3,090	9	,016	U
19 Air Operations C2 Systems	A		44,152		5,236	49	,388	U
Radar + Equipment (Non-Tel)								
20 Radar Systems	A		40,352		26,506	66	,858	U
<pre>Intell/Comm Equipment (Non-Tel)</pre>								
21 Fire Support System	A		8,793		35	8	8,828	U
22 Intelligence Support Equipment	В		64,276		47,132	111	,408	U

Department of the Navy FY 2012 President's Budget Exhibit P-1 FY 2012 President's Budget Total Obligational Authority

Total Obligational Authority 31 Jan 2011 (Dollars in Thousands)

Appropriation: 1109N Procurement, Marine Corps

Line No Item Nomenclature	Ident Code 	-	Cost (FY 2011 Base Request with CR Adj* Quantity Cost		Base Request OCO Rewith CR Adj* with C		Base Request OCO Request Total Revith CR Adj* with CR Adj* with CR Adj* with CR COST Quantity		Request CR Adj* Cost	C
24 RQ-11 UAV		135 41	,492	16	32,490			16	32,490	U	
25 DCGS-MC	А				4,582		21,789		26,371	U	
Other Comm/Elec Equipment (Non-Tel)											
28 Night Vision Equipment	А	10	,328							U	
Other Support (Non-Tel)											
29 Common Computer Resources	А	141	,725	2	258,947		29,412		288,359	U	
30 Command Post Systems	А	52	,578		33,021		36,256		69,277	U	
31 Radio Systems	А	81	,669		40,551		155,545		196,096	U	
32 Comm Switching & Control Systems	А	108	,514		32,279		63,280		95,559	U	
33 Comm & Elec Infrastructure Support	А	15	,822		15,278				15,278	U	
999 Classified Programs										U	
Total Communications & electronics equipment		678	,195		554,553		598,893		,253,446		
Budget Activity 05: Support Vehicles											
Administrative Vehicles											
34 Commercial Passenger Vehicles	А	1	,261		1,157				1,157	U	
35 Commercial Cargo Vehicles	А	13	,568		12,696				12,696	U	
Tactical Vehicles											
36 5/4T Truck HMMWV (MYP)	А	213 36	,523	17	4,849	77	12,994	94	17,843	U	
37 Motor Transport Modifications	А	2	,936		5,253				5,253	U	

P-1P: FY 2012 President's Budget (With FY 2011 CR Adjustments), as of January 31, 2011 at 13:53:38

^{*} Reflects the FY 2011 President's Budget with an undistributed adjustment to match the Annualized Continuing Resolution funding level by appropriation.

Department of the Navy FY 2012 President's Budget Exhibit P-1 FY 2012 President's Budget Total Obligational Authority

Total Obligational Authority 31 Jan 2011 (Dollars in Thousands)

Appropriation: 1109N Procurement, Marine Corps

		FY 2011 Annualized	FY 2011 Annualized	FY 2011 Annualized	S	
Line No Item Nomenclature	Ident Code	CR Base** Quantity Cost	CR OCO** Quantity Cost	CR Total** Quantity Cost	e	
NO Item Nomenciature				Qualitity Cost	-	
24 RQ-11 UAV		36,666		36,666	U	
25 DCGS-MC	A	5,171	12,769	17,940	U	
Other Comm/Elec Equipment (Non-Tel)						
28 Night Vision Equipment	А				U	
Other Support (Non-Tel)						
29 Common Computer Resources	A	292,233	17,236	309,469	U	
30 Command Post Systems	A	37,266	21,247	58,513	U	
31 Radio Systems	A	45,764	91,154	136,918	U	
32 Comm Switching & Control Systems	A	36,428	37,084	73,512	U	
33 Comm & Elec Infrastructure Support	A	17,242		17,242	U	
999 Classified Programs					U	
Total Communications & electronics equipment		738,691	350,968	1,089,659		
Budget Activity 05: Support Vehicles						
Administrative Vehicles						
34 Commercial Passenger Vehicles	A	1,306		1,306	U	
35 Commercial Cargo Vehicles	A	14,328		14,328	U	
Tactical Vehicles						
36 5/4T Truck HMMWV (MYP)	A	5,472	7,615	13,087	U	
37 Motor Transport Modifications	А	5,928		5,928	U	

P-1P: FY 2012 President's Budget (With FY 2011 CR Adjustments), as of January 31, 2011 at 13:53:38

Page N-39A

^{**} Adjusts each budget line included in the FY 2011 President's Budget request proportionally to match the Annualized Continuing Resolution funding level for each appropriation. Quantities - TBD

Department of the Navy FY 2012 President's Budget Exhibit P-1 FY 2012 President's Budget Total Obligational Authority (Dollars in Thousands)

31 Jan 2011

Appropriation: 1109N Procurement, Marine Corps

Line	Ident	FY 2012 Base		FY 2012 OCO		FY 2012 Total		S e
No Item Nomenclature	Code	Quantity (Cost	Quantity	Cost	Quantity	Cost	C -
24 RQ-11 UAV		2,	,104				2,104	U
25 DCGS-MC	A	10,	,789				10,789	U
Other Comm/Elec Equipment (Non-Tel)								
28 Night Vision Equipment	А	6,	,847		9,850		16,697	U
Other Support (Non-Tel)								
29 Common Computer Resources	A	218,	,869	:	18,629	2	37,498	U
30 Command Post Systems	A	84,	,856	;	31,491	1	16,347	U
31 Radio Systems	A	89,	,479	:	87,027	1	76,506	U
32 Comm Switching & Control Systems	A	16,	,598	!	54,177		70,775	U
33 Comm & Elec Infrastructure Support	A	47,	,505		2,200		49,705	U
999 Classified Programs		1,	,606				1,606	
Total Communications & electronics equipment			, 439		06,744		15,183	
Budget Activity 05: Support Vehicles								
Administrative Vehicles								
34 Commercial Passenger Vehicles	А		894				894	U
35 Commercial Cargo Vehicles	A	14,	,231				14,231	U
Tactical Vehicles								
36 5/4T Truck HMMWV (MYP)	A							U
37 Motor Transport Modifications	A	8,	, 389	!	95,800	1	04,189	U

Department of the Navy FY 2012 President's Budget Exhibit P-1 FY 2012 President's Budget Total Obligational Authority

Total Obligational Authority 31 Jan 2011 (Dollars in Thousands)

Appropriation: 1109N Procurement, Marine Corps

Line No Item Nomenclature	Ident Code	FY 2010 (Base & OCO) Quantity Cost			FY 2010 Base Request OCO Request ase & OCO) with CR Adj* with CR Adj* ity Cost Quantity Cost Quantity Cost Q		FY 2011 Total Request with CR Adj* Quantity Cost	S e c
38 Medium Tactical Vehicle Replacement	А	73 139,313	18 11,721	80,559	18 92,280	U		
39 Logistics Vehicle System Rep	А	271,639	550 133,827	230 109,100	780 242,927	U		
40 Family Of Tactical Trailers	А	34,538	19,156	22,130	41,286	U		
41 Trailers	А	18,066	8,075		8,075	U		
Other Support								
42 Items Less Than \$5 Million	А	5,930	6,016		6,016	U		
Total Support Vehicles		523,774	202,750	224,783	427,533			
Budget Activity 06: Engineer and Other Equipment								
Engineer And Other Equipment								
43 Environmental Control Equip Assort	А	10,184	5,110	17,799	22,909	U		
44 Bulk Liquid Equipment	А	20,564	10,743	1,628	12,371	U		
45 Tactical Fuel Systems	А	66,372	29,330	83,698	113,028	U		
46 Power Equipment Assorted	А	54,328	19,419	41,536	60,955	U		
47 Amphibious Support Equipment	А	23,750	11,718		11,718	U		
48 EOD Systems	А	1,379,241	64,093	213,985	278,078	U		
Materials Handling Equipment								
49 Physical Security Equipment	А	123,731	16,419	5,200	21,619	U		
50 Garrison Mobile Engineer Equipment (GMEE)	А	12,463	10,976		10,976	U		
51 Material Handling Equip	A	105,849	24,376	58,264	82,640	U		

P-1P: FY 2012 President's Budget (With FY 2011 CR Adjustments), as of January 31, 2011 at 13:53:38

^{*} Reflects the FY 2011 President's Budget with an undistributed adjustment to match the Annualized Continuing Resolution funding level by appropriation.

Department of the Navy FY 2012 President's Budget Exhibit P-1 FY 2012 President's Budget Total Obligational Authority

Total Obligational Authority 31 Jan 2011 (Dollars in Thousands)

Appropriation: 1109N Procurement, Marine Corps

Line	Ident	FY 2011 Annualized CR Base**	FY 2011 Annualized CR OCO**	FY 2011 Annualized CR Total**	S
No Item Nomenclature	Code	Quantity Cost	Quantity Cost	Quantity Cost	e c
38 Medium Tactical Vehicle Replacement	А	13,228	47,210	60,438	U
39 Logistics Vehicle System Rep	A	151,030	63,936	214,966	U
40 Family Of Tactical Trailers	A 21,618		12,969	34,587	U
41 Trailers	A	9,113		9,113	U
Other Support					
42 Items Less Than \$5 Million	A	6,789		6,789	U
Total Support Vehicles		228,812	131,730	360,542	
Budget Activity 06: Engineer and Other Equipment					
Engineer And Other Equipment					
43 Environmental Control Equip Assort	A	5,767	10,431	16,198	U
44 Bulk Liquid Equipment	A	12,124	954	13,078	U
45 Tactical Fuel Systems	A	33,100	49,050	82,150	U
46 Power Equipment Assorted	A	21,915	24,341	46,256	U
47 Amphibious Support Equipment	A	13,224		13,224	U
48 EOD Systems	A	72,332	125,402	197,734	U
Materials Handling Equipment					
49 Physical Security Equipment	A	18,530	3,047	21,577	U
50 Garrison Mobile Engineer Equipment (GMEE)	A	12,387		12,387	U
51 Material Handling Equip	A	27,509	34,144	61,653	U

P-1P: FY 2012 President's Budget (With FY 2011 CR Adjustments), as of January 31, 2011 at 13:53:38

Page N-40A

^{**} Adjusts each budget line included in the FY 2011 President's Budget request proportionally to match the Annualized Continuing Resolution funding level for each appropriation. Quantities - TBD

Department of the Navy FY 2012 President's Budget Exhibit P-1 FY 2012 President's Budget Total Obligational Authority (Dollars in Thousands)

31 Jan 2011

Appropriation: 1109N Procurement, Marine Corps

Line	Ident	FY 2012 Base		FY 2012 OCO		FY 2012 Total		S e
No Item Nomenclature	Code	Quantity	Cost	Quantity	Cost	Quantity		
38 Medium Tactical Vehicle Replacement	А	12	5,833	783	392,391	795	398,224	U
39 Logistics Vehicle System Rep	А		972	66	38,382	66	39,354	U
40 Family Of Tactical Trailers	А		21,848		24,826		46,674	U
41 Trailers	А							U
Other Support								
42 Items Less Than \$5 Million	А		4,503				4,503	U
Total Support Vehicles			56,670		551,399		608,069	•
Budget Activity 06: Engineer and Other Equipment								
Engineer And Other Equipment								
43 Environmental Control Equip Assort	А		2,599		18,775		21,374	U
44 Bulk Liquid Equipment	А		16,255		7,361		23,616	U
45 Tactical Fuel Systems	А		26,853				26,853	U
46 Power Equipment Assorted	А		27,247		51,895		79,142	U
47 Amphibious Support Equipment	А		5,533				5,533	U
48 EOD Systems	А		61,753		57,237		118,990	U
Materials Handling Equipment								
49 Physical Security Equipment	А		16,627		42,900		59,527	U
50 Garrison Mobile Engineer Equipment (GMEE)	А		10,827				10,827	U
51 Material Handling Equip	А		37,055		42,553		79,608	U

Department of the Navy FY 2012 President's Budget Exhibit P-1 FY 2012 President's Budget Total Obligational Authority

Total Obligational Authority 31 Jan 2011
(Dollars in Thousands)

Appropriation: 1109N Procurement, Marine Corps

Line No Item Nomenclature			Base Request with CR Adj*	FY 2011 OCO Request with CR Adj* Quantity Cost	FY 2011 Total Request S with CR Adj* e Quantity Cost c
52 First Destination Transportation	A	5,285	2,748		2,748 U
General Property					
53 Field Medical Equipment	A	24,790	6,722		6,722 U
54 Training Devices	В	117,473	5,668	55,864	61,532 U
55 Container Family	А	3,758	897	8,826	9,723 U
56 Family Of Construction Equipment	А	61,099	18,261		18,261 U
57 Family Of Internally Transportable Veh (ITV)	А	40 10,329		73 28,401	73 28,401 U
58 Bridge Boats	A		12,567		12,567 U
59 Rapid Deployable Kitchen	А	2,207	4,283		4,283 U
Other Support					
60 Items Less Than \$5 Million	A	55,578	7,572		7,572 U
Total Engineer and Other Equipment		2,077,001	250,902	515,201	766,103
Budget Activity 07: Spares and Repair Parts					
Spares And Repair Parts					
61 Spares And Repair Parts	A	34,595	13,524		13,524 U
Total Spares and Repair Parts		34,595	13,524		13,524

P-1P: FY 2012 President's Budget (With FY 2011 CR Adjustments), as of January 31, 2011 at 13:53:38

^{*} Reflects the FY 2011 President's Budget with an undistributed adjustment to match the Annualized Continuing Resolution funding level by appropriation.

Department of the Navy FY 2012 President's Budget Exhibit P-1 FY 2012 President's Budget Total Obligational Authority (Dollars in Thousands)

31 Jan 2011

Appropriation: 1109N Procurement, Marine Corps

Line	Ident	FY 2011 Annualized CR Base**		FY 2011 Annualized CR OCO**		FY 2011 Annualized CR Total**		S e	
No Item Nomenclature	Code	Quantity	Cost	Quantity	Cost	Quantity	Cost	C -	
52 First Destination Transportation	A		3,101				3,101	U	
General Property									
53 Field Medical Equipment	A		7,586				7,586	U	
54 Training Devices	В		6,397		32,738		39,135	U	
55 Container Family	А		1,012		5,172		6,184	U	
56 Family Of Construction Equipment	А	:	20,608				20,608	U	
57 Family Of Internally Transportable Veh (ITV)	А				16,644		16,644	U	
58 Bridge Boats	А	:	14,182				14,182	U	
59 Rapid Deployable Kitchen	А		4,834				4,834	U	
Other Support									
60 Items Less Than \$5 Million	А		8,545				8,545		
Total Engineer and Other Equipment			83,153		301,923		585,076	-	
Budget Activity 07: Spares and Repair Parts									
Spares And Repair Parts									
61 Spares And Repair Parts	А		15,264			15,264		U	
Total Spares and Repair Parts			15,264				15,264	-	

Page N-41A

P-1P: FY 2012 President's Budget (With FY 2011 CR Adjustments), as of January 31, 2011 at 13:53:38

^{**} Adjusts each budget line included in the FY 2011 President's Budget request proportionally to match the Annualized Continuing Resolution funding level for each appropriation. Quantities - TBD

Department of the Navy FY 2012 President's Budget Exhibit P-1 FY 2012 President's Budget Total Obligational Authority (Dollars in Thousands)

31 Jan 2011

Appropriation: 1109N Procurement, Marine Corps

Line	Ident	FY 2012 Base	FY 2012 OCO	FY 2012 Total	S e
No Item Nomenclature	Code	Quantity Cost	Quantity Cost	Quantity Cost	
52 First Destination Transportation	А	1,462		1,462	U
General Property					
53 Field Medical Equipment	А	24,079	8,307	32,386	U
54 Training Devices	В	10,277	5,200	15,477	U
55 Container Family	А	3,123	12	3,135	U
56 Family Of Construction Equipment	А	18,137	28,533	46,670	U
57 Family Of Internally Transportable Veh (ITV)	А				U
58 Bridge Boats	А				U
59 Rapid Deployable Kitchen	А	5,026		5,026	U
Other Support					
60 Items Less Than \$5 Million	А	5,206		5,206	U
Total Engineer and Other Equipment		272,059	262,773	534,832	-
Budget Activity 07: Spares and Repair Parts					
Spares And Repair Parts					
61 Spares And Repair Parts	A	90		90	U
Total Spares and Repair Parts		90		90	-

Department of the Navy FY 2012 President's Budget Exhibit P-1 FY 2012 President's Budget Total Obligational Authority

al Obligational Authority 31 Jan 2011 (Dollars in Thousands)

Appropriation: 1109N Procurement, Marine Corps

			FY 2011	FY 2011	FY 2011
	FY 2010		Base Request	OCO Request	Total Request S
Line	Ident	(Base & OCO) with CR Adj*		with CR Adj*	with CR Adj* e
No Item Nomenclature	Code	Quantity Cost	Quantity Cost	Quantity Cost	Quantity Cost c
Budget Activity 20: Undistributed					
Undistributed					
62 Adj to Match Continuing Resolution	A		172,768	-736,140	-563,372 U
Total Undistributed			172,768	-736,140	-563,372
Total Procurement, Marine Corps		3,792,726	1,516,812	1,042,103	2,558,915

P-1P: FY 2012 President's Budget (With FY 2011 CR Adjustments), as of January 31, 2011 at 13:53:38

^{*} Reflects the FY 2011 President's Budget with an undistributed adjustment to match the Annualized Continuing Resolution funding level by appropriation.

Department of the Navy FY 2012 President's Budget Exhibit P-1 FY 2012 President's Budget Total Obligational Authority

al Obligational Authority 31 Jan 2011 (Dollars in Thousands)

Appropriation: 1109N Procurement, Marine Corps

Line	Ident	FY 2011 Annualized CR Base**		FY 2011 Annualized CR OCO**		FY 2011 Annualized CR Total**		S e
No Item Nomenclature	Code	Quantity	Cost	Quantity	Cost	Quantity	Cost	C _
Budget Activity 20: Undistributed Undistributed								
62 Adj to Match Continuing Resolution Total Undistributed	А							U
Total Procurement, Marine Corps		 1,5	 16,812	1,0	42,103	 2,5	558,915	

P-1P: FY 2012 President's Budget (With FY 2011 CR Adjustments), as of January 31, 2011 at 13:53:38

Page N-42A

^{**} Adjusts each budget line included in the FY 2011 President's Budget request proportionally to match the Annualized Continuing Resolution funding level for each appropriation. Quantities - TBD

Department of the Navy FY 2012 President's Budget Exhibit P-1 FY 2012 President's Budget Total Obligational Authority (Dollars in Thousands)

FY 2012

FY 2012

FY 2012

S

31 Jan 2011


Appropriation: 1109N Procurement, Marine Corps

								_
Line	Ident	Bas	е	OCC)	Tota	al	е
No Item Nomenclature	Code	Quantity	Cost	Quantity	Cost	Quantity	Cost	C
								-
Budget Activity 20: Undistributed								
Undistributed								
62 Adj to Match Continuing Resolution	A							U
02 Adj to Match Continuing Resolution	A							U
Total Undistributed								
Total Procurement, Marine Corps		1,3	91,602	1,2	60,996	2,6	52,598	

P-1P: FY 2012 President's Budget (With FY 2011 CR Adjustments), as of January 31, 2011 at 13:53:38

Page N-42B

RESEARCH & DEVELOPMENT, TEST & EVALUATION PROGRAMS (R-1)



Department of the Navy FY 2012 President's Budget Exhibit R-1 FY 2012 President's Budget Total Obligational Authority (Dollars in Thousands)

31 Jan 2011

Summary Recap of Budget Activities	FY 2010 (Base & OCO)			FY 2011 Total Request with CR Adj*	FY 2011 Annualized CR Base**	FY 2011 Annualized CR OCO**	FY 2011 Annualized CR Total**
Basic Research	543,850	556,425		556,425	626,082		626,082
Applied Research	728,374	678,680		678,680	763,641		763,641
Advanced Technology Development	841,149	725,599	14,100	739,699	816,435	23,259	839,694
Advanced Component Development & Prototypes	4,280,053	3,914,371	1,000	3,915,371	4,404,400	1,650	4,406,050
System Development & Demonstration	7,866,009	6,852,468	300	6,852,768	7,710,304	495	7,710,799
RDT&E Management Support	1,372,741	849,242	5,200	854,442	955,555	8,578	964,133
Operational Systems Development	4,316,194	4,116,711	39,801	4,156,512	4,632,069	65,655	4,697,724
Undistributed		2,214,990	39,236	2,254,226			
Total Research, Development, Test & Evaluation	19,948,370	19,908,486	99,637	20,008,123	19,908,486	99,637	20,008,123
Summary Recap of FYDP Programs							
Strategic Forces	152,643	133,327		133,327	150,017		150,017
General Purpose Forces	1,698,022	1,614,961		1,614,961	1,817,132		1,817,132
Intelligence and Communications	1,329,455	1,327,011	6,900	1,333,911	1,493,135	11,382	1,504,517
Research and Development	15,371,885	13,260,964	20,600	13,281,564	14,921,059	33,982	14,955,041
Central Supply and Maintenance	92,984	68,072		68,072	76,597		76,597
Training Medical and Other	4,049	4,260		4,260	4,793		4,793
Administration and Associated Activities	610	2,214,990	39,236	2,254,226			
Classified Programs	1,298,722	1,284,901	32,901	1,317,802	1,445,753	54,273	1,500,026
Total Research, Development, Test & Evaluation	19,948,370	19,908,486	99,637	20,008,123	19,908,486	99,637	20,008,123

R-1P: FY 2012 President's Budget (With FY 2011 CR Adjustments), as of January 31, 2011 at 13:54:38

^{*} Reflects the FY 2011 President's Budget with an undistributed adjustment to match the Annualized Continuing Resolution funding level by appropriation.

^{**} Adjusts each budget line included in the FY 2011 President's Budget request proportionally to match the Annualized Continuing Resolution funding level for each appropriation.

Department of the Navy
FY 2012 President's Budget
Exhibit R-1 FY 2012 President's Budget
Total Obligational Authority
(Dollars in Thousands)

31 Jan 2011

Summary Recap of Budget Activities	Base	FY 2012 OCO	Total
Basic Research	577,372		577,372
Applied Research	783,794		783,794
Advanced Technology Development	648,217		648,217
Advanced Component Development & Prototypes	4,481,053	1,500	4,482,553
System Development & Demonstration	6,475,528	11,050	6,486,578
RDT&E Management Support	859,423		859,423
Operational Systems Development	4,131,044	41,334	4,172,378
Undistributed			
Total Research, Development, Test & Evaluation	17,956,431	53,884	18,010,315
Summary Recap of FYDP Programs			
Strategic Forces	151,994		151,994
General Purpose Forces	1,506,254	7,550	1,513,804
Intelligence and Communications	1,181,990		1,181,990
Research and Development	13,726,945	12,550	13,739,495
Central Supply and Maintenance	80,640		80,640
Training Medical and Other			
Administration and Associated Activities			
Classified Programs	1,308,608	33,784	1,342,392
Total Research, Development, Test & Evaluation	17,956,431	53,884	18,010,315

Department of the Navy FY 2012 President's Budget Exhibit R-1 FY 2012 President's Budget Total Obligational Authority (Dellars in Thousands)

Total Obligational Authority 31 Jan 2011
(Dollars in Thousands)

Appropriation: 1319N Research, Development, Test & Eval, Navy

Program Line Element No Number	Item	Act	FY 2010 (Base & OCO)	FY 2011 Base Request with CR Adj*	FY 2011 OCO Request with CR Adj*	FY 2011 Total Request with CR Adj*	FY 2011 Annualized CR Base**	FY 2011 Annualized CR OCO**	FY 2011 Annualized CR Total**	
1 0601103N	University Research Initiatives	01	99,098	108,679		108,679	122,284		122,284	U
2 0601152N	In-House Laboratory Independent Research	01	21,129	17,979		17,979	20,230		20,230	Ū
3 0601153N	Defense Research Sciences	01	423,623	429,767		429,767	483,568		483,568	U
Basio	c Research		543,850	556,425		556,425	626,082		626,082	
4 0602114N	Power Projection Applied Research	02	79,762	98,150		98,150	110,437		110,437	U
5 0602123N	Force Protection Applied Research	02	154,170	107,448		107,448	120,899		120,899	U
6 0602131M	Marine Corps Landing Force Technology	02	44,452	43,776		43,776	49,256		49,256	U
7 0602234N	Materials, Electronics and Computer Technology	02	2,788							U
8 0602235N	Common Picture Applied Research	02	88,467	70,168		70,168	78,952		78,952	U
9 0602236N	Warfighter Sustainment Applied Research	02	121,588	113,724		113,724	127,961		127,961	Ū
10 0602271N	Electromagnetic Systems Applied Research	02	72,192	83,902		83,902	94,405		94,405	U
11 0602435N	Ocean Warfighting Environment Applied Research	02	52,363	49,491		49,491	55,687		55,687	U
12 0602651M	Joint Non-Lethal Weapons Applied Research	02	5,836	6,002		6,002	6,753		6,753	U
13 0602747N	Undersea Warfare Applied Research	02	64,000	69,186		69,186	77,847		77,847	U

R-1P: FY 2012 President's Budget (With FY 2011 CR Adjustments), as of January 31, 2011 at 13:54:38

^{*} Reflects the FY 2011 President's Budget with an undistributed adjustment to match the Annualized Continuing Resolution funding level by appropriation.

^{**} Adjusts each budget line included in the FY 2011 President's Budget request proportionally to match the Annualized Continuing Resolution funding level for each appropriation.

Department of the Navy FY 2012 President's Budget Exhibit R-1 FY 2012 President's Budget Total Obligational Authority (Dollars in Thousands)

31 Jan 2011

Appropriation: 1319N Research, Development, Test & Eval, Navy

	Program Element Number	Item	Act	FY 2012 Base	FY 2012 OCO	FY 2012 Total	S e c
1	0601103N	University Research Initiatives	01	113,157		113,157	U
2	0601152N	In-House Laboratory Independent Research	01	18,092		18,092	U
3	0601153N	Defense Research Sciences	01	446,123		446,123	U
	Basic	Research		577,372		577,372	
4	0602114N	Power Projection Applied Research	02	104,804		104,804	U
5	0602123N	Force Protection Applied Research	02	156,901		156,901	U
6	0602131M	Marine Corps Landing Force Technology	02	44,845		44,845	Ū
7	0602234N	Materials, Electronics and Computer Technology	02				U
8	0602235N	Common Picture Applied Research	02	65,448		65,448	U
9	0602236N	Warfighter Sustainment Applied Research	02	101,205		101,205	Ū
10	0602271N	Electromagnetic Systems Applied Research	02	108,329		108,329	U
11	0602435N	Ocean Warfighting Environment Applied Research	02	50,076		50,076	U
12	0602651M	Joint Non-Lethal Weapons Applied Research	02	5,937		5,937	U
13	0602747N	Undersea Warfare Applied Research	02	108,666		108,666	U

Department of the Navy FY 2012 President's Budget Exhibit R-1 FY 2012 President's Budget Total Obligational Authority (Dellars in Thousands)

Total Obligational Authority 31 Jan 2011 (Dollars in Thousands)

Appropriation: 1319N Research, Development, Test & Eval, Navy

	Program Element			FY 2010	FY 2011 Base Request	_	FY 2011 Total Request	FY 2011 Annualized	FY 2011 Annualized	FY 2011 Annualized	
No 	Number	Item 	Act 	(Base & OCO)	with CR Adj*	with CR Adj*	with CR Adj*	CR Base**	CR OCO**	CR Total**	C -
14	0602782N	Mine and Expeditionary Warfare Applied Research	02	42,756	36,833		36,833	41,444		41,444	
	Appli	ed Research		728,374	678,680		678,680	763,641		763,641	
15	0603114N	Power Projection Advanced Technology	03	114,524	117,908		117,908	132,669		132,669	U
16	0603123N	Force Protection Advanced Technology	03	94,569	61,877		61,877	69,623		69,623	U
17	0603235N	Common Picture Advanced Technology	03	105,124	96,720		96,720	108,828		108,828	U
18	0603236N	Warfighter Sustainment Advanced Technology	03	92,138	98,261		98,261	110,562		110,562	Ū
19	0603271N	Electromagnetic Systems Advanced Technology	03	77,612	82,143	14,100	96,243	92,426	23,259	115,685	Ū
20	0603640M	USMC Advanced Technology Demonstration (ATD)	03	138,913	115,089		115,089	129,497		129,497	U
21	0603651M	Joint Non-Lethal Weapons Technology Development	03	10,688	11,131		11,131	12,524		12,524	U
22	0603729N	Warfighter Protection Advanced Technology	03	51,062	18,076		18,076	20,339		20,339	U
23	0603747N	Undersea Warfare Advanced Technology	03	74,178	49,276		49,276	55,445		55,445	U
24	0603758N	Navy Warfighting Experiments and Demonstrations	03	50,537	53,177		53,177	59,834		59,834	U
25	0603782N	Mine and Expeditionary Warfare Advanced Technology	03	31,804	21,941		21,941	24,688		24,688	U
	Advar	nced Technology Development		841,149	725,599	14,100	739,699	816,435	23,259	839,694	
26	0603207N	Air/Ocean Tactical Applications	04	112,516	123,331		123,331	138,770		138,770	U

R-1P: FY 2012 President's Budget (With FY 2011 CR Adjustments), as of January 31, 2011 at 13:54:38

^{*} Reflects the FY 2011 President's Budget with an undistributed adjustment to match the Annualized Continuing Resolution funding level by appropriation.

^{**} Adjusts each budget line included in the FY 2011 President's Budget request proportionally to match the Annualized Continuing Resolution funding level for each appropriation.

Department of the Navy FY 2012 President's Budget Exhibit R-1 FY 2012 President's Budget Total Obligational Authority (Dollars in Thousands)

31 Jan 2011

Appropriation: 1319N Research, Development, Test & Eval, Navy

No	Program Element Number		Act 	FY 2012 Base	FY 2012 OCO	FY 2012 Total	С
14	0602782N	Mine and Expeditionary Warfare Applied Research	02	37,583		37,583	
	Appli	ed Research		783,794		783,794	
15	0603114N	Power Projection Advanced Technology	03	114,270		114,270	U
16	0603123N	Force Protection Advanced Technology	03	64,057		64,057	U
17	0603235N	Common Picture Advanced Technology	03	49,068		49,068	U
18	0603236N	Warfighter Sustainment Advanced Technology	03	71,232		71,232	U
19	0603271N	Electromagnetic Systems Advanced Technology	03	102,535		102,535	U
20	0603640M	USMC Advanced Technology Demonstration (ATD)	03	124,324		124,324	U
21	0603651M	Joint Non-Lethal Weapons Technology Development	03	11,286		11,286	U
22	0603729N	Warfighter Protection Advanced Technology	03	18,119		18,119	Ū
23	0603747N	Undersea Warfare Advanced Technology	03	37,121		37,121	U
24	0603758N	Navy Warfighting Experiments and Demonstrations	03	50,157		50,157	U
25	0603782N	Mine and Expeditionary Warfare Advanced Technology	03	6,048		6,048	Ū
	Advan	ced Technology Development		648,217		648,217	
26	0603207N	Air/Ocean Tactical Applications	04	94,972		94,972	U

Department of the Navy FY 2012 President's Budget Exhibit R-1 FY 2012 President's Budget Total Obligational Authority (Dellars in Thousands)

Total Obligational Authority 31 Jan 2011 (Dollars in Thousands)

Appropriation: 1319N Research, Development, Test & Eval, Navy

Line No	Program Element Number	Item	Act	FY 2010 (Base & OCO)	FY 2011 Base Request with CR Adj*	FY 2011 OCO Request with CR Adj*	FY 2011 Total Request with CR Adj*	FY 2011 Annualized CR Base**	FY 2011 Annualized CR OCO**	FY 2011 Annualized CR Total**	
27	0603216N	Aviation Survivability	04	29,575	9,480		9,480	10,667		10,667	U
28	0603237N	Deployable Joint Command and Control	04	8,644	4,275		4,275	4,810		4,810	U
29	0603251N	Aircraft Systems	04								U
30	0603254N	ASW Systems Development	04	25,144	8,249		8,249	9,282		9,282	U
31	0603261N	Tactical Airborne Reconnaissance	04	9,605	6,452		6,452	7,260		7,260	U
32	0603382N	Advanced Combat Systems Technology	04	3,605	1,658		1,658	1,866		1,866	U
33	0603502N	Surface and Shallow Water Mine Countermeasures	04	93,750	81,347		81,347	91,531		91,531	U
34	0603506N	Surface Ship Torpedo Defense	04	57,922	57,796		57,796	65,031		65,031	U
35	0603512N	Carrier Systems Development	04	171,441	93,830		93,830	105,576		105,576	U
36	0603513N	Shipboard System Component Development	04	32,008	51		51	57		57	Ū
37	0603525N	PILOT FISH	04	85,100	81,784		81,784	92,022		92,022	U
38	0603527N	RETRACT LARCH	04	121,715	142,858		142,858	160,742		160,742	U
39	0603536N	RETRACT JUNIPER	04	112,864	134,497		134,497	151,334		151,334	U
40	0603542N	Radiological Control	04	1,325	1,358		1,358	1,528		1,528	U
41	0603553N	Surface ASW	04	21,420	21,673		21,673	24,386		24,386	U
42	0603561N	Advanced Submarine System Development	04	523,132	608,566		608,566	684,750		684,750	U
43	0603562N	Submarine Tactical Warfare Systems	04	10,869	5,590		5,590	6,290		6,290	U

R-1P: FY 2012 President's Budget (With FY 2011 CR Adjustments), as of January 31, 2011 at 13:54:38

^{*} Reflects the FY 2011 President's Budget with an undistributed adjustment to match the Annualized Continuing Resolution funding level by appropriation.

^{**} Adjusts each budget line included in the FY 2011 President's Budget request proportionally to match the Annualized Continuing Resolution funding level for each appropriation.

Department of the Navy FY 2012 President's Budget Exhibit R-1 FY 2012 President's Budget Total Obligational Authority (Dollars in Thousands)

31 Jan 2011

Appropriation: 1319N Research, Development, Test & Eval, Navy

Line No 	Program Element Number	Item 	Act	FY 2012 Base	FY 2012 OCO	FY 2012 Total	S e c
27	0603216N	Aviation Survivability	04	10,893		10,893	U
28	0603237N	Deployable Joint Command and Control	04	3,702		3,702	U
29	0603251N	Aircraft Systems	04	10,497		10,497	U
30	0603254N	ASW Systems Development	04	7,915		7,915	U
31	0603261N	Tactical Airborne Reconnaissance	04	5,978		5,978	U
32	0603382N	Advanced Combat Systems Technology	04	1,418		1,418	U
33	0603502N	Surface and Shallow Water Mine Countermeasures	04	142,657		142,657	Ū
34	0603506N	Surface Ship Torpedo Defense	04	118,764		118,764	U
35	0603512N	Carrier Systems Development	04	54,072		54,072	U
36	0603513N	Shipboard System Component Development	04				U
37	0603525N	PILOT FISH	04	96,012		96,012	U
38	0603527N	RETRACT LARCH	04	73,421		73,421	U
39	0603536N	RETRACT JUNIPER	04	130,267		130,267	U
40	0603542N	Radiological Control	04	1,338		1,338	U
41	0603553N	Surface ASW	04	29,797		29,797	U
42	0603561N	Advanced Submarine System Development	04	856,326		856,326	U
43	0603562N	Submarine Tactical Warfare Systems	04	9,253		9,253	U

Department of the Navy FY 2012 President's Budget Exhibit R-1 FY 2012 President's Budget Total Obligational Authority (Dellars in Thousands)

Total Obligational Authority 31 Jan 2011 (Dollars in Thousands)

Appropriation: 1319N Research, Development, Test & Eval, Navy

Line	Program Element			FY 2010	FY 2011 Base Request	FY 2011 OCO Request	FY 2011 Total Request	FY 2011 Annualized	FY 2011 Annualized	FY 2011 Annualized	S e
No	Number	Item	Act	(Base & OCO)	with CR Adj*	with CR Adj*		CR Base**	CR OCO**	CR Total**	C
											-
44	0603563N	Ship Concept Advanced Design	04	23,166	17,883		17,883	20,122		20,122	U
45	0603564N	Ship Preliminary Design & Feasibility Studies	04	30,928	1,796		1,796	2,021		2,021	U
46	0603570N	Advanced Nuclear Power Systems	04	258,803	366,509		366,509	412,391		412,391	U
47	0603573N	Advanced Surface Machinery Systems	04	17,319	5,459		5,459	6,142		6,142	U
48	0603576N	CHALK EAGLE	04	392,224	447,804		447,804	503,863		503,863	U
49	0603581N	Littoral Combat Ship (LCS)	04	421,994	226,288		226,288	254,616		254,616	U
50	0603582N	Combat System Integration	04	20,822	24,344		24,344	27,392		27,392	U
51	0603609N	Conventional Munitions	04	4,087	5,388		5,388	6,063		6,063	U
52	0603611M	Marine Corps Assault Vehicles	04	302,099	242,765		242,765	273,156		273,156	U
53	0603635M	Marine Corps Ground Combat/Support System	04	72,411	40,505		40,505	45,576		45,576	U
54	0603654N	Joint Service Explosive Ordnance Development	04	20,253	25,873	1,000	26,873	29,112	1,650	30,762	U
55	0603658N	Cooperative Engagement	04	58,278	52,282		52,282	58,827		58,827	U
56	0603713N	Ocean Engineering Technology Development	04	16,652	13,560		13,560	15,258		15,258	U
57	0603721N	Environmental Protection	04	20,707	20,207		20,207	22,737		22,737	U
58	0603724N	Navy Energy Program	04	18,643	30,403		30,403	34,209		34,209	U
59	0603725N	Facilities Improvement	04	9,715	3,746		3,746	4,215		4,215	U
60	0603734N	CHALK CORAL	04	71,855	71,920		71,920	80,923		80,923	U

R-1P: FY 2012 President's Budget (With FY 2011 CR Adjustments), as of January 31, 2011 at 13:54:38

^{*} Reflects the FY 2011 President's Budget with an undistributed adjustment to match the Annualized Continuing Resolution funding level by appropriation.

^{**} Adjusts each budget line included in the FY 2011 President's Budget request proportionally to match the Annualized Continuing Resolution funding level for each appropriation.

Department of the Navy FY 2012 President's Budget Exhibit R-1 FY 2012 President's Budget Total Obligational Authority (Dollars in Thousands)

31 Jan 2011

Appropriation: 1319N Research, Development, Test & Eval, Navy

	Program Element Number	Item	Act	FY 2012 Base	FY 2012 OCO	FY 2012 Total	S e c
44	0603563N	Ship Concept Advanced Design	04	14,308		14,308	U
45	0603564N	Ship Preliminary Design & Feasibility Studies	04	22,213		22,213	U
46	0603570N	Advanced Nuclear Power Systems	04	463,683		463,683	U
47	0603573N	Advanced Surface Machinery Systems	04	18,249		18,249	U
48	0603576N	CHALK EAGLE	04	584,159		584,159	U
49	0603581N	Littoral Combat Ship (LCS)	04	286,784		286,784	U
50	0603582N	Combat System Integration	04	34,157		34,157	U
51	0603609N	Conventional Munitions	04	4,753		4,753	U
52	0603611M	Marine Corps Assault Vehicles	04	12,000		12,000	U
53	0603635M	Marine Corps Ground Combat/Support System	04	79,858		79,858	U
54	0603654N	Joint Service Explosive Ordnance Development	04	33,654	1,500	35,154	U
55	0603658N	Cooperative Engagement	04	54,783		54,783	U
56	0603713N	Ocean Engineering Technology Development	04	9,996		9,996	U
57	0603721N	Environmental Protection	04	21,714		21,714	U
58	0603724N	Navy Energy Program	04	70,538		70,538	U
59	0603725N	Facilities Improvement	04	3,754		3,754	U
60	0603734N	CHALK CORAL	04	79,415		79,415	U

Department of the Navy FY 2012 President's Budget Exhibit R-1 FY 2012 President's Budget Total Obligational Authority (Dollars in Thousands)

Total Obligational Authority 31 Jan 2011

Appropriation: 1319N Research, Development, Test & Eval, Navy

Program Line Element No Number	Item	Act	FY 2010 (Base & OCO)	FY 2011 Base Request with CR Adj*	FY 2011 OCO Request with CR Adj*	FY 2011 Total Request with CR Adj*	FY 2011 Annualized CR Base**	FY 2011 Annualized CR OCO**	FY 2011 Annualized CR Total**	
61 0603739N	Navy Logistic Productivity	04	13,400	4,139		4,139	4,657		4,657	U
62 0603746N	RETRACT MAPLE	04	213,100	219,463		219,463	246,937		246,937	U
63 0603748N	LINK PLUMERIA	04	62,009	58,030		58,030	65,295		65,295	U
64 0603751N	RETRACT ELM	04	148,795	183,187		183,187	206,120		206,120	U
65 0603755N	Ship Self Defense	04	6,644	4,385		4,385	4,934		4,934	U
66 0603764N	LINK EVERGREEN	04	84,160	41,433		41,433	46,620		46,620	U
67 0603787N	Special Processes	04	82,987	36,457		36,457	41,021		41,021	U
68 0603790N	NATO Research and Development	04	9,804	9,196		9,196	10,347		10,347	U
69 0603795N	Land Attack Technology	04	9,733	905		905	1,018		1,018	U
70 0603851M	Nonlethal Weapons	04	50,945	43,272		43,272	48,689		48,689	U
71 0603860N	Joint Precision Approach and Landing Systems	04	143,546	159,151		159,151	179,075		179,075	Ū
72 0603879N	Single Integrated Air Picture (SIAP) System Engineer (SE)	04	46,087							U
73 0603889N	Counterdrug RDT&E Projects	04	14,522							U
74 0603925N	Directed Energy and Electric Weapon Systems	04	18,989							U
75 0604272N	Tactical Air Directional Infrared Countermeasures (TADIRCM)	04	49,067	51,693		51,693	58,164		58,164	Ū
76 0604279N	ASE Self-Protection Optimization	04	4,000							U
77 0604653N	Joint Counter Radio Controlled IED Electronic Warfare (JCREW)	04	63,485	56,542		56,542	63,620		63,620	U

R-1P: FY 2012 President's Budget (With FY 2011 CR Adjustments), as of January 31, 2011 at 13:54:38

^{*} Reflects the FY 2011 President's Budget with an undistributed adjustment to match the Annualized Continuing Resolution funding level by appropriation.

^{**} Adjusts each budget line included in the FY 2011 President's Budget request proportionally to match the Annualized Continuing Resolution funding level for each appropriation.

Department of the Navy FY 2012 President's Budget Exhibit R-1 FY 2012 President's Budget Total Obligational Authority (Dollars in Thousands)

31 Jan 2011

Appropriation: 1319N Research, Development, Test & Eval, Navy

	Program Element Number	Item	Act	FY 2012 Base	FY 2012 OCO	FY 2012 Total	S e c
61	0603739N	Navy Logistic Productivity	04	4,137		4,137	U
62	0603746N	RETRACT MAPLE	04	276,383		276,383	U
63	0603748N	LINK PLUMERIA	04	52,721		52,721	U
64	0603751N	RETRACT ELM	04	160,964		160,964	U
65	0603755N	Ship Self Defense	04				U
66	0603764N	LINK EVERGREEN	04	144,985		144,985	U
67	0603787N	Special Processes	04	43,704		43,704	U
68	0603790N	NATO Research and Development	04	9,140		9,140	U
69	0603795N	Land Attack Technology	04	421		421	U
70	0603851M	Nonlethal Weapons	04	40,992		40,992	U
71	0603860N	Joint Precision Approach and Landing Systems	04	121,455		121,455	U
72	0603879N	Single Integrated Air Picture (SIAP) System Engineer (SE)	04				U
73	0603889N	Counterdrug RDT&E Projects	04				U
74	0603925N	Directed Energy and Electric Weapon Systems	04				U
75	0604272N	Tactical Air Directional Infrared Countermeasures (TADIRCM)	04	64,107		64,107	U
76	0604279N	ASE Self-Protection Optimization	04	711		711	U
77	0604653N	Joint Counter Radio Controlled IED Electronic Warfare (JCREW)	04	62,044		62,044	U

Department of the Navy FY 2012 President's Budget Exhibit R-1 FY 2012 President's Budget Total Obligational Authority (Dellars in Thousands)

Total Obligational Authority 31 Jan 2011
(Dollars in Thousands)

Appropriation: 1319N Research, Development, Test & Eval, Navy

Line No 	Program Element Number	Item	Act	FY 2010 (Base & OCO)	FY 2011 Base Request with CR Adj*	FY 2011 OCO Request with CR Adj*	FY 2011 Total Request with CR Adj*	FY 2011 Annualized CR Base**	FY 2011 Annualized CR OCO**	FY 2011 Annualized CR Total**	
78	0604659N	Precision Strike Weapons Development Program	04	39,478	25,121		25,121	28,266		28,266	Ū
79	0604707N	Space and Electronic Warfare (SEW) Architecture/Engineering Support	04	38,711	34,793		34,793	39,149		39,149	U
80	0303354N	ASW Systems Development - MIP	04		2,161		2,161	2,432		2,432	U
81	0303562N	Submarine Tactical Warfare Systems - MIP	04		4,253		4,253	4,785		4,785	U
82	0304270N	Electronic Warfare Development - MI	P 04		663		663	746		746	U
	Advan	ced Component Development & Prototype	es	4,280,053	3,914,371	1,000	3,915,371	4,404,400	1,650	4,406,050	
83	0604212N	Other Helo Development	05	56,409	44,329		44,329	49,878		49,878	U
84	0604214N	AV-8B Aircraft - Eng Dev	05	24,134	22,867		22,867	25,730		25,730	U
85	0604215N	Standards Development	05	62,081	45,667		45,667	51,384		51,384	U
86	0604216N	Multi-Mission Helicopter Upgrade Development	05	134,436	55,792		55,792	62,776		62,776	Ū
87	0604218N	Air/Ocean Equipment Engineering	05	7,780	5,735		5,735	6,453		6,453	U
88	0604221N	P-3 Modernization Program	05	3,508	3,574		3,574	4,021		4,021	U
89	0604230N	Warfare Support System	05	6,796	3,733		3,733	4,200		4,200	U
90	0604231N	Tactical Command System	05	91,448	89,955		89,955	101,216		101,216	U
91	0604234N	Advanced Hawkeye	05	346,194	171,132		171,132	192,555		192,555	U
92	0604245N	H-1 Upgrades	05	31,332	60,498		60,498	68,072		68,072	U
93	0604261N	Acoustic Search Sensors	05	53,913	64,834		64,834	72,950		72,950	U

R-1P: FY 2012 President's Budget (With FY 2011 CR Adjustments), as of January 31, 2011 at 13:54:38

^{*} Reflects the FY 2011 President's Budget with an undistributed adjustment to match the Annualized Continuing Resolution funding level by appropriation.

^{**} Adjusts each budget line included in the FY 2011 President's Budget request proportionally to match the Annualized Continuing Resolution funding level for each appropriation.

Department of the Navy FY 2012 President's Budget Exhibit R-1 FY 2012 President's Budget Total Obligational Authority (Dollars in Thousands)

31 Jan 2011

Appropriation: 1319N Research, Development, Test & Eval, Navy

Line No	Program Element Number	Item	Act	FY 2012 Base	FY 2012 OCO	FY 2012 Total	S e c
78	0604659N	Precision Strike Weapons Development Program	04	22,665		22,665	U
79	0604707N	Space and Electronic Warfare (SEW) Architecture/Engineering Support	04	33,621		33,621	Ū
80	0303354N	ASW Systems Development - MIP	04	1,078		1,078	U
81	0303562N	Submarine Tactical Warfare Systems - MIP	04				U
82	0304270N	Electronic Warfare Development - MI	P 04	625		625	U
	Advan	ced Component Development & Prototyp	es	4,481,053	1,500	4,482,553	
83	0604212N	Other Helo Development	05	35,651		35,651	U
84	0604214N	AV-8B Aircraft - Eng Dev	05	30,676		30,676	U
85	0604215N	Standards Development	05	51,191		51,191	U
86	0604216N	Multi-Mission Helicopter Upgrade Development	05	17,673		17,673	U
87	0604218N	Air/Ocean Equipment Engineering	05	5,922		5,922	U
88	0604221N	P-3 Modernization Program	05	3,417		3,417	U
89	0604230N	Warfare Support System	05	9,944		9,944	U
90	0604231N	Tactical Command System	05	81,257		81,257	U
91	0604234N	Advanced Hawkeye	05	110,994		110,994	U
92	0604245N	H-1 Upgrades	05	72,569		72,569	U
93	0604261N	Acoustic Search Sensors	05	56,509		56,509	U

Department of the Navy FY 2012 President's Budget Exhibit R-1 FY 2012 President's Budget Total Obligational Authority (Dellars in Thousands)

Total Obligational Authority 31 Jan 2011
(Dollars in Thousands)

Appropriation: 1319N Research, Development, Test & Eval, Navy

Program Line Element No Number	Item	Act	FY 2010 (Base & OCO)	FY 2011 Base Request with CR Adj*	FY 2011 OCO Request with CR Adj*	FY 2011 Total Request with CR Adj*	FY 2011 Annualized CR Base**	FY 2011 Annualized CR OCO**	FY 2011 Annualized CR Total**	
94 0604262N	V-22A	05	78,866	46,070		46,070	51,837		51,837	U
95 0604264N	Air Crew Systems Development	05	12,154	8,689		8,689	9,777		9,777	U
96 0604269N	EA-18	05	55,532	22,042		22,042	24,801		24,801	U
97 0604270N	Electronic Warfare Development	05	107,394	80,819		80,819	90,936		90,936	U
98 0604273N	VH-71A Executive Helo Development	05	31,905	159,785		159,785	179,788		179,788	U
99 0604274N	Next Generation Jammer (NGJ)	05	111,777	120,602		120,602	135,700		135,700	U
100 0604280N	Joint Tactical Radio System - Navy (JTRS-Navy)	05	858,831	687,723		687,723	773,817		773,817	U
101 0604307N	Surface Combatant Combat System Engineering	05	177,109	193,933		193,933	218,211		218,211	Ū
102 0604311N	LPD-17 Class Systems Integration	05	5,085	1,373		1,373	1,545		1,545	U
103 0604329N	Small Diameter Bomb (SDB)	05	17,494	44,091		44,091	49,611		49,611	U
104 0604366N	Standard Missile Improvements	05	150,076	96,186		96,186	108,227		108,227	U
105 0604373N	Airborne MCM	05	43,769	45,885		45,885	51,629		51,629	U
106 0604378N	Naval Integrated Fire Control - Counter Air Systems Engineering	05	10,574	21,517		21,517	24,211		24,211	Ū
107 0604404N	Future Unmanned Carrier-based Strike System	05								U
108 0604501N	Advanced Above Water Sensors	05	246,258	274,371		274,371	308,719		308,719	U
109 0604503N	SSN-688 and Trident Modernization	05	119,629	118,897		118,897	133,781		133,781	U
110 0604504N	Air Control	05	6,373	5,665		5,665	6,374		6,374	U

R-1P: FY 2012 President's Budget (With FY 2011 CR Adjustments), as of January 31, 2011 at 13:54:38

^{*} Reflects the FY 2011 President's Budget with an undistributed adjustment to match the Annualized Continuing Resolution funding level by appropriation.

^{**} Adjusts each budget line included in the FY 2011 President's Budget request proportionally to match the Annualized Continuing Resolution funding level for each appropriation.

Department of the Navy FY 2012 President's Budget Exhibit R-1 FY 2012 President's Budget Total Obligational Authority (Dollars in Thousands)

31 Jan 2011

Appropriation: 1319N Research, Development, Test & Eval, Navy

	Program Element Number	Item 	Act	FY 2012 Base	FY 2012 OCO	FY 2012 Total	S e c
94	0604262N	V-22A	05	84,477		84,477	U
95	0604264N	Air Crew Systems Development	05	3,249		3,249	U
96	0604269N	EA-18	05	17,100		17,100	U
97	0604270N	Electronic Warfare Development	05	89,418	5,600	95,018	U
98	0604273N	VH-71A Executive Helo Development	05	180,070		180,070	U
99	0604274N	Next Generation Jammer (NGJ)	05	189,919		189,919	U
100	0604280N	Joint Tactical Radio System - Navy (JTRS-Navy)	05	688,146		688,146	Ū
101	0604307N	Surface Combatant Combat System Engineering	05	223,283		223,283	U
102	0604311N	LPD-17 Class Systems Integration	05	884		884	U
103	0604329N	Small Diameter Bomb (SDB)	05	47,635		47,635	U
104	0604366N	Standard Missile Improvements	05	46,705		46,705	U
105	0604373N	Airborne MCM	05	41,142		41,142	U
106	0604378N	Naval Integrated Fire Control - Counter Air Systems Engineering	05	24,898		24,898	U
107	0604404N	Future Unmanned Carrier-based Strike System	05	121,150		121,150	U
108	0604501N	Advanced Above Water Sensors	05	227,358		227,358	U
109	0604503N	SSN-688 and Trident Modernization	05	100,591		100,591	U
110	0604504N	Air Control	05	5,521		5,521	U

Department of the Navy FY 2012 President's Budget Exhibit R-1 FY 2012 President's Budget Total Obligational Authority (Dellars in Thousands)

Total Obligational Authority 31 Jan 2011
(Dollars in Thousands)

Appropriation: 1319N Research, Development, Test & Eval, Navy

Program Line Element No Number		Act	FY 2010 (Base & OCO)	FY 2011 Base Request with CR Adj*	FY 2011 OCO Request with CR Adj*	FY 2011 Total Request with CR Adj*	FY 2011 Annualized CR Base**	FY 2011 Annualized CR OCO**	FY 2011 Annualized CR Total**	
111 0604512N	Shipboard Aviation Systems	05	76,148	70,117		70,117	78,895		78,895	U
112 0604518N	Combat Information Center Conversion	05	12,757	5,044		5,044	5,675		5,675	U
113 0604558N	New Design SSN	05	177,030	155,489		155,489	174,954		174,954	U
114 0604562N	Submarine Tactical Warfare System	05	69,723	50,537		50,537	56,864		56,864	U
115 0604567N	Ship Contract Design/ Live Fire T&E	05	91,771	153,686		153,686	172,925		172,925	U
116 0604574N	Navy Tactical Computer Resources	05	4,441	4,443		4,443	4,999		4,999	U
117 0604601N	Mine Development	05	2,131	5,455		5,455	6,138		6,138	U
118 0604610N	Lightweight Torpedo Development	05	18,962	25,282		25,282	28,447		28,447	U
119 0604654N	Joint Service Explosive Ordnance Development	05	9,729	10,489		10,489	11,802		11,802	U
120 0604703N	Personnel, Training, Simulation, and Human Factors	05	6,424	10,759		10,759	12,106		12,106	U
121 0604727N	Joint Standoff Weapon Systems	05	9,673	12,567		12,567	14,140		14,140	U
122 0604755N	Ship Self Defense (Detect & Control)	05	45,307	45,930		45,930	51,680		51,680	U
123 0604756N	Ship Self Defense (Engage: Hard Kill)	05	50,778	5,860		5,860	6,594		6,594	U
124 0604757N	Ship Self Defense (Engage: Soft Kill/EW)	05	75,600	84,525		84,525	95,106		95,106	Ū
125 0604761N	Intelligence Engineering	05	15,258	6,820		6,820	7,674		7,674	U
126 0604771N	Medical Development	05	54,932	12,337	300	12,637	13,881	495	14,376	U
127 0604777N	Navigation/ID System	05	60,516	66,636		66,636	74,978		74,978	U

R-1P: FY 2012 President's Budget (With FY 2011 CR Adjustments), as of January 31, 2011 at 13:54:38

^{*} Reflects the FY 2011 President's Budget with an undistributed adjustment to match the Annualized Continuing Resolution funding level by appropriation.

^{**} Adjusts each budget line included in the FY 2011 President's Budget request proportionally to match the Annualized Continuing Resolution funding level for each appropriation.

Department of the Navy FY 2012 President's Budget Exhibit R-1 FY 2012 President's Budget Total Obligational Authority (Dollars in Thousands)

31 Jan 2011

Appropriation: 1319N Research, Development, Test & Eval, Navy

	Program Element Number	Item	Act 	FY 2012 Base	FY 2012 OCO	FY 2012 Total	S e c
111	0604512N	Shipboard Aviation Systems	05	45,445		45,445	U
112	0604518N	Combat Information Center Conversion	05	3,400		3,400	U
113	0604558N	New Design SSN	05	97,235		97,235	U
114	0604562N	Submarine Tactical Warfare System	05	48,466		48,466	U
115	0604567N	Ship Contract Design/ Live Fire T&E	05	161,099		161,099	U
116	0604574N	Navy Tactical Computer Resources	05	3,848		3,848	U
117	0604601N	Mine Development	05	3,933		3,933	U
118	0604610N	Lightweight Torpedo Development	05	32,592		32,592	U
119	0604654N	Joint Service Explosive Ordnance Development	05	9,960	3,500	13,460	Ū
120	0604703N	Personnel, Training, Simulation, and Human Factors	05	12,992		12,992	U
121	0604727N	Joint Standoff Weapon Systems	05	7,506		7,506	U
122	0604755N	Ship Self Defense (Detect & Control)	05	71,222		71,222	U
123	0604756N	Ship Self Defense (Engage: Hard Kill)	05	6,631		6,631	U
124	0604757N	Ship Self Defense (Engage: Soft Kill/EW)	05	184,095		184,095	U
125	0604761N	Intelligence Engineering	05	2,217		2,217	U
126	0604771N	Medical Development	05	12,984	1,950	14,934	U
127	0604777N	Navigation/ID System	05	50,178		50,178	U

Department of the Navy FY 2012 President's Budget Exhibit R-1 FY 2012 President's Budget Total Obligational Authority (Dellars in Thousands)

Total Obligational Authority 31 Jan 2011 (Dollars in Thousands)

Appropriation: 1319N Research, Development, Test & Eval, Navy

		FY 2010	FY 2011 Base Request	FY 2011 OCO Request	FY 2011 Total Request	FY 2011 Annualized	FY 2011 Annualized	FY 2011 Annualized	S e
Item	Act	(Base & OCO)	with CR Adj*	with CR Adj*	with CR Adj*	CR Base**	CR OCO**	CR Total**	С
									_
Joint Strike Fighter (JSF) - EMD	05		667,916		667,916	751,530		751,530	U
Joint Strike Fighter (JSF)	05	1,886,175	707,791		707,791	796,397		796,397	U
Information Technology Development	05	9,978	22,783		22,783	25,635		25,635	U
Information Technology Development	05	83,264	28,280		28,280	31,820		31,820	U
Navy Integrated Military Human Resources System (N-IMHRS)	05		27,444		27,444	30,880		30,880	U
CH-53K RDTE	05	503,927	577,435		577,435	649,722		649,722	U
C/KC-130 Avionics Modernization Program (AMP)	05	1,268							U
Joint Air-to-Ground Missile (JAGM)	05	61,762	100,846		100,846	113,471		113,471	U
Multi-mission Maritime Aircraft (MMA)	05	1,138,682	929,240		929,240	1,045,568		1,045,568	U
CG(X)	05	21,439							U
DDG-1000	05	507,742	549,241		549,241	617,999		617,999	U
Tactical Command System - MIP	05		1,318		1,318	1,483		1,483	U
SSN-688 and Trident Modernization - MIP	05		1,415		1,415	1,592		1,592	U
Tactical Cryptologic Systems	05	19,735	17,019		17,019	19,150		19,150	U
em Development & Demonstration		7,866,009	6,852,468	300	6,852,768	7,710,304	495	7,710,799	
Threat Simulator Development	06	26,363	18,755		18,755	21,103		21,103	U
Target Systems Development	06	72,110	66,066		66,066	74,337		74,337	U
	Joint Strike Fighter (JSF) - EMD Joint Strike Fighter (JSF) Information Technology Development Information Technology Development Navy Integrated Military Human Resources System (N-IMHRS) CH-53K RDTE C/KC-130 Avionics Modernization Program (AMP) Joint Air-to-Ground Missile (JAGM) Multi-mission Maritime Aircraft (MMA) CG(X) DDG-1000 Tactical Command System - MIP SSN-688 and Trident Modernization - MIP Tactical Cryptologic Systems em Development & Demonstration Threat Simulator Development	Joint Strike Fighter (JSF) - EMD 05 Joint Strike Fighter (JSF) 05 Information Technology Development 05 Information Technology Development 05 Navy Integrated Military Human Resources System (N-IMHRS) 05 CH-53K RDTE 05 C/KC-130 Avionics Modernization Program (AMP) Joint Air-to-Ground Missile (JAGM) 05 Multi-mission Maritime Aircraft (MMA) 05 CG(X) 05 DDG-1000 05 Tactical Command System - MIP 05 SSN-688 and Trident Modernization - 05 MIP 05 Tactical Cryptologic Systems 05 em Development & Demonstration 06	Item Act (Base & OCO) Joint Strike Fighter (JSF) 05 1,886,175 Joint Strike Fighter (JSF) 05 1,886,175 Information Technology Development 05 9,978 Information Technology Development 05 83,264 Navy Integrated Military Human Resources System (N-IMHRS) 05 503,927 C/KC-130 Avionics Modernization Program (AMP) 05 1,268 Joint Air-to-Ground Missile (JAGM) 05 61,762 Multi-mission Maritime Aircraft (MMA) 05 1,138,682 CMMA) 05 21,439 DDG-1000 05 507,742 Tactical Command System - MIP 05 SSN-688 and Trident Modernization - 05 MIP 05 Tactical Cryptologic Systems 05 19,735	Ttem	Tem	Titem	Titem	The math strike Fighter (JSF) - EMD 05 1,886,175 707,791 707,791 796,397	Time

R-1P: FY 2012 President's Budget (With FY 2011 CR Adjustments), as of January 31, 2011 at 13:54:38

^{*} Reflects the FY 2011 President's Budget with an undistributed adjustment to match the Annualized Continuing Resolution funding level by appropriation.

^{**} Adjusts each budget line included in the FY 2011 President's Budget request proportionally to match the Annualized Continuing Resolution funding level for each appropriation.

Department of the Navy FY 2012 President's Budget Exhibit R-1 FY 2012 President's Budget Total Obligational Authority (Dollars in Thousands)

31 Jan 2011

Appropriation: 1319N Research, Development, Test & Eval, Navy

	Program Element Number	Item 	Act	FY 2012 Base	FY 2012 OCO	FY 2012 Total	S e c
128	0604800M	Joint Strike Fighter (JSF) - EMD	05	670,723		670,723	U
129	0604800N	Joint Strike Fighter (JSF)	05	677,486		677,486	U
130	0605013M	Information Technology Development	05	27,461		27,461	U
131	0605013N	Information Technology Development	05	58,764		58,764	U
132	0605018N	Navy Integrated Military Human Resources System (N-IMHRS)	05	55,050		55,050	U
133	0605212N	CH-53K RDTE	05	629,461		629,461	U
134	0605430N	C/KC-130 Avionics Modernization Program (AMP)	05				U
135	0605450N	Joint Air-to-Ground Missile (JAGM)	05	118,395		118,395	U
136	0605500N	Multi-mission Maritime Aircraft (MMA)	05	622,713		622,713	U
137	0204201N	CG(X)	05				U
138	0204202N	DDG-1000	05	261,604		261,604	U
139	0304231N	Tactical Command System - MIP	05	979		979	U
140	0304503N	SSN-688 and Trident Modernization - MIP	05				U
141	0304785N	Tactical Cryptologic Systems	05	31,740		31,740	U
	Syste	m Development & Demonstration		6,475,528	11,050	6,486,578	-
142	0604256N	Threat Simulator Development	06	28,318		28,318	U
143	0604258N	Target Systems Development	06	44,700		44,700	U

Department of the Navy FY 2012 President's Budget Exhibit R-1 FY 2012 President's Budget Total Obligational Authority (Dellars in Thousands)

Total Obligational Authority 31 Jan 2011 (Dollars in Thousands)

Appropriation: 1319N Research, Development, Test & Eval, Navy

Line El	rogram Lement umber		Act	FY 2010 (Base & OCO)	FY 2011 Base Request with CR Adj*	FY 2011 OCO Request with CR Adj*	_	FY 2011 Annualized CR Base**	FY 2011 Annualized CR OCO**	FY 2011 Annualized CR Total**	
											-
144 06	504759N	Major T&E Investment	06	51,628	37,522		37,522	42,219		42,219	U
145 06	505126N	Joint Theater Air and Missile Defense Organization	06								U
146 06	505152N	Studies and Analysis Support - Navy	06	11,879	8,149		8,149	9,169		9,169	U
147 06	505154N	Center for Naval Analyses	06	45,712	49,165		49,165	55,320		55,320	U
148 06	505502N	Small Business Innovative Research	06	414,266							U
149 06	505804N	Technical Information Services	06	21,173	662		662	745		745	U
150 06	505853N	Management, Technical & International Support	06	57,012	58,329		58,329	65,631		65,631	Ū
151 06	05856N	Strategic Technical Support	06	3,570	3,451		3,451	3,883		3,883	U
152 06	505861N	RDT&E Science and Technology Management	06	70,950	72,094		72,094	81,119		81,119	U
153 06	505863N	RDT&E Ship and Aircraft Support	06	168,428	95,332		95,332	107,266		107,266	U
154 06	505864N	Test and Evaluation Support	06	368,819	376,418		376,418	423,541		423,541	U
155 06	505865N	Operational Test and Evaluation Capability	06	12,997	15,746		15,746	17,717		17,717	Ū
156 06	505866N	Navy Space and Electronic Warfare (SEW) Support	06	2,506	4,013	5,200	9,213	4,515	8,578	13,093	U
157 06	05867N	SEW Surveillance/Reconnaissance Support	06	19,338	19,700		19,700	22,166		22,166	U
158 06	05873M	Marine Corps Program Wide Support	06	18,877	17,721		17,721	19,939		19,939	U
159 03	305885N	Tactical Cryptologic Activities	06	2,454	1,859		1,859	2,092		2,092	U

R-1P: FY 2012 President's Budget (With FY 2011 CR Adjustments), as of January 31, 2011 at 13:54:38

^{*} Reflects the FY 2011 President's Budget with an undistributed adjustment to match the Annualized Continuing Resolution funding level by appropriation.

^{**} Adjusts each budget line included in the FY 2011 President's Budget request proportionally to match the Annualized Continuing Resolution funding level for each appropriation.

Department of the Navy FY 2012 President's Budget Exhibit R-1 FY 2012 President's Budget Total Obligational Authority (Dollars in Thousands)

31 Jan 2011

Appropriation: 1319N Research, Development, Test & Eval, Navy

	Program Element Number	Item 	Act	FY 2012 Base	FY 2012 OCO	FY 2012 Total	s e c
144	0604759N	Major T&E Investment	06	37,957		37,957	U
145	0605126N	Joint Theater Air and Missile Defense Organization	06	2,970		2,970	U
146	0605152N	Studies and Analysis Support - Navy	06	23,454		23,454	U
147	0605154N	Center for Naval Analyses	06	47,127		47,127	U
148	0605502N	Small Business Innovative Research	06	10		10	U
149	0605804N	Technical Information Services	06	571		571	U
150	0605853N	Management, Technical & International Support	06	68,301		68,301	U
151	0605856N	Strategic Technical Support	06	3,277		3,277	U
152	0605861N	RDT&E Science and Technology Management	06	73,917		73,917	U
153	0605863N	RDT&E Ship and Aircraft Support	06	136,531		136,531	U
154	0605864N	Test and Evaluation Support	06	335,367		335,367	U
155	0605865N	Operational Test and Evaluation Capability	06	16,634		16,634	U
156	0605866N	Navy Space and Electronic Warfare (SEW) Support	06	4,228		4,228	U
157	0605867N	SEW Surveillance/Reconnaissance Support	06	7,642		7,642	U
158	0605873M	Marine Corps Program Wide Support	06	25,655		25,655	U
159	0305885N	Tactical Cryptologic Activities	06	2,764		2,764	U

R-1P: FY 2012 President's Budget (With FY 2011 CR Adjustments), as of January 31, 2011 at 13:54:38

Department of the Navy FY 2012 President's Budget Exhibit R-1 FY 2012 President's Budget Total Obligational Authority (Dollars in Thousands)

31 Jan 2011

Appropriation: 1319N Research, Development, Test & Eval, Navy

	Program Element Number	Item 	Act	FY 2010 (Base & OCO)	FY 2011 Base Request with CR Adj*	FY 2011 OCO Request with CR Adj*	FY 2011 Total Request with CR Adj*	FY 2011 Annualized CR Base**	FY 2011 Annualized CR OCO**	FY 2011 Annualized CR Total**	
160	0804758N	Service Support to JFCOM, JNTC	06	4,049	4,260		4,260	4,793		4,793	U
161	0909980N	Judgment Fund Reimbursement	06	76							U
162	0909999N	Financing for Cancelled Account Adjustments	06	534							U
	RDT&E	Management Support		1,372,741	849,242	5,200	854,442	955,555	8,578	964,133	
164	0604402N	Unmanned Combat Air Vehicle (UCAV) Advanced Component and Prototype Development	07	295,738	266,368		266,368	299,714		299,714	U
165	0604717M	Marine Corps Combat Services Support	07								U
166	0604766M	Marine Corps Data Systems	07								U
167	0101221N	Strategic Sub & Weapons System Support	07	67,980	81,184		81,184	91,347		91,347	Ū
168	0101224N	SSBN Security Technology Program	07	33,131	34,997		34,997	39,378		39,378	U
169	0101226N	Submarine Acoustic Warfare Development	07	6,704	6,815		6,815	7,668		7,668	Ū
170	0101402N	Navy Strategic Communications	07	44,828	10,331		10,331	11,624		11,624	U
171	0203761N	Rapid Technology Transition (RTT)	07	55,535	35,120		35,120	39,517		39,517	U
172	0204136N	F/A-18 Squadrons	07	114,132	148,438		148,438	167,020		167,020	U
173	0204152N	E-2 Squadrons	07	59,304	19,011		19,011	21,391		21,391	U
174	0204163N	Fleet Telecommunications (Tactical)	07	33,750	26,894		26,894	30,261		30,261	U
175	0204228N	Surface Support	07								U

R-1P: FY 2012 President's Budget (With FY 2011 CR Adjustments), as of January 31, 2011 at 13:54:38

^{*} Reflects the FY 2011 President's Budget with an undistributed adjustment to match the Annualized Continuing Resolution funding level by appropriation.

^{**} Adjusts each budget line included in the FY 2011 President's Budget request proportionally to match the Annualized Continuing Resolution funding level for each appropriation.

Department of the Navy FY 2012 President's Budget Exhibit R-1 FY 2012 President's Budget Total Obligational Authority (Dollars in Thousands)

31 Jan 2011

Appropriation: 1319N Research, Development, Test & Eval, Navy

Line No	Program Element Number	Item	Act	FY 2012 Base	FY 2012 OCO	FY 2012 Total	s e c
160	0804758N	Service Support to JFCOM, JNTC	06				U
161	0909980N	Judgment Fund Reimbursement	06				U
162	0909999N	Financing for Cancelled Account Adjustments	06				U
	RDT&E	Management Support		859,423		859,423	-
164	0604402N	Unmanned Combat Air Vehicle (UCAV) Advanced Component and Prototype Development	07	198,298		198,298	Ū
165	0604717M	Marine Corps Combat Services Support	07	400		400	U
166	0604766M	Marine Corps Data Systems	07	1,650		1,650	U
167	0101221N	Strategic Sub & Weapons System Support	07	88,873		88,873	U
168	0101224N	SSBN Security Technology Program	07	33,553		33,553	U
169	0101226N	Submarine Acoustic Warfare Development	07	6,360		6,360	U
170	0101402N	Navy Strategic Communications	07	23,208		23,208	U
171	0203761N	Rapid Technology Transition (RTT)	07	30,021		30,021	U
172	0204136N	F/A-18 Squadrons	07	151,030	2,000	153,030	U
173	0204152N	E-2 Squadrons	07	6,696		6,696	U
174	0204163N	Fleet Telecommunications (Tactical)	07	1,739		1,739	U
175	0204228N	Surface Support	07	3,377		3,377	U

R-1P: FY 2012 President's Budget (With FY 2011 CR Adjustments), as of January 31, 2011 at 13:54:38

Department of the Navy FY 2012 President's Budget Exhibit R-1 FY 2012 President's Budget Total Obligational Authority (Dellars in Thousands)

Total Obligational Authority 31 Jan 2011 (Dollars in Thousands)

Appropriation: 1319N Research, Development, Test & Eval, Navy

Line El No Nu	rogram Lement umber		Act	FY 2010 (Base & OCO)	FY 2011 Base Request with CR Adj*	FY 2011 OCO Request with CR Adj*	FY 2011 Total Request with CR Adj*	FY 2011 Annualized CR Base**	FY 2011 Annualized CR OCO**	FY 2011 Annualized CR Total**	
176 02	204229N	Tomahawk and Tomahawk Mission Planning Center (TMPC)	07	16,705	10,587		10,587	11,912		11,912	Ū
177 02	204311N	Integrated Surveillance System	07	26,123	23,464		23,464	26,401		26,401	U
178 02	204413N	Amphibious Tactical Support Units (Displacement Craft)	07	1,142	4,357		4,357	4,902		4,902	U
179 02	204571N	Consolidated Training Systems Development	07	35,912	50,750		50,750	57,103		57,103	Ū
180 02	204574N	Cryptologic Direct Support	07	1,602	1,519		1,519	1,709		1,709	U
181 02	204575N	Electronic Warfare (EW) Readiness Support	07	34,267	39,398		39,398	44,330		44,330	Ū
182 02	205601N	HARM Improvement	07	35,030	14,207		14,207	15,986		15,986	U
183 02	205604N	Tactical Data Links	07	14,525	28,854		28,854	32,466		32,466	U
184 02	205620N	Surface ASW Combat System Integration	07	38,175	32,877		32,877	36,993		36,993	Ū
185 02	205632N	MK-48 ADCAP	07	33,621	26,234		26,234	29,518		29,518	U
186 02	205633N	Aviation Improvements	07	121,986	133,611		133,611	150,337		150,337	U
187 02	205658N	Navy Science Assistance Program	07	3,639	3,535		3,535	3,978		3,978	U
188 02	205675N	Operational Nuclear Power Systems	07	71,730	74,229		74,229	83,521		83,521	U
189 02	206313М	Marine Corps Communications Systems	07	268,815	245,298		245,298	276,006		276,006	U
190 02	206623M	Marine Corps Ground Combat/ Supporting Arms Systems	07	99,157	100,424		100,424	112,996		112,996	Ū
191 02	206624M	Marine Corps Combat Services Support	07	64,856	19,466		19,466	21,903		21,903	U

R-1P: FY 2012 President's Budget (With FY 2011 CR Adjustments), as of January 31, 2011 at 13:54:38

Page N-13

^{*} Reflects the FY 2011 President's Budget with an undistributed adjustment to match the Annualized Continuing Resolution funding level by appropriation.

^{**} Adjusts each budget line included in the FY 2011 President's Budget request proportionally to match the Annualized Continuing Resolution funding level for each appropriation.

Department of the Navy FY 2012 President's Budget Exhibit R-1 FY 2012 President's Budget Total Obligational Authority (Dollars in Thousands)

31 Jan 2011

Appropriation: 1319N Research, Development, Test & Eval, Navy

	Program Element Number	Item	Act 	FY 2012 Base	FY 2012 OCO	FY 2012 Total	S e c
176	0204229N	Tomahawk and Tomahawk Mission Planning Center (TMPC)	07	8,819		8,819	U
177	0204311N	Integrated Surveillance System	07	21,259		21,259	U
178	0204413N	Amphibious Tactical Support Units (Displacement Craft)	07	5,214		5,214	U
179	0204571N	Consolidated Training Systems Development	07	42,244		42,244	Ū
180	0204574N	Cryptologic Direct Support	07	1,447		1,447	U
181	0204575N	Electronic Warfare (EW) Readiness Support	07	18,142		18,142	Ū
182	0205601N	HARM Improvement	07	11,147		11,147	U
183	0205604N	Tactical Data Links	07	69,224		69,224	U
184	0205620N	Surface ASW Combat System Integration	07	22,010		22,010	U
185	0205632N	MK-48 ADCAP	07	39,288		39,288	U
186	0205633N	Aviation Improvements	07	123,012		123,012	U
187	0205658N	Navy Science Assistance Program	07	1,957		1,957	U
188	0205675N	Operational Nuclear Power Systems	07	82,705		82,705	U
189	0206313M	Marine Corps Communications Systems	07	320,864	1,500	322,364	U
190	0206623M	Marine Corps Ground Combat/ Supporting Arms Systems	07	209,396		209,396	U
191	0206624M	Marine Corps Combat Services Support	. 07	45,172		45,172	U

R-1P: FY 2012 President's Budget (With FY 2011 CR Adjustments), as of January 31, 2011 at 13:54:38

Department of the Navy FY 2012 President's Budget Exhibit R-1 FY 2012 President's Budget Total Obligational Authority (Dollars in Thousands)

Total Obligational Authority 31 Jan 2011

Appropriation: 1319N Research, Development, Test & Eval, Navy

Program Line Element No Number	Item	Act	FY 2010 (Base & OCO)	FY 2011 Base Request with CR Adj*	FY 2011 OCO Request with CR Adj*	FY 2011 Total Request with CR Adj*	FY 2011 Annualized CR Base**	FY 2011 Annualized CR OCO**	FY 2011 Annualized CR Total**	
192 0206625M	USMC Intelligence/Electronic Warfare Systems (MIP)	07	24,775	20,316		20,316	22,859		22,859	Ū
193 0207161N	Tactical AIM Missiles	07	2,232	912		912	1,026		1,026	U
194 0207163N	Advanced Medium Range Air-to-Air Missile (AMRAAM)	07	3,622	2,633		2,633	2,963		2,963	U
195 0208058N	Joint High Speed Vessel (JHSV)	07	8,206	3,586		3,586	4,035		4,035	U
200 0303109N	Satellite Communications (SPACE)	07	481,831	422,268		422,268	475,130		475,130	U
201 0303138N	Consolidated Afloat Network Enterprise Services (CANES)	07	46,823	63,563		63,563	71,520		71,520	Ū
202 0303140N	Information Systems Security Program	07	31,422	25,934		25,934	29,181		29,181	U
203 0303150M	WWMCCS/Global Command and Control System	07								Ū
204 0303238N	Consolidated Afloat Network Enterprise Services (CANES) - MIP	07		8,375		8,375	9,423		9,423	U
206 0305149N	COBRA JUDY	07	61,802	36,527		36,527	41,100		41,100	U
207 0305160N	Navy Meteorological and Ocean Sensors-Space (METOC)	07	27,687	63,878		63,878	71,875		71,875	U
208 0305192N	Military Intelligence Program (MIP) Activities	07	6,213	4,435		4,435	4,990		4,990	U
209 0305204N	Tactical Unmanned Aerial Vehicles	07	35,295	35,212		35,212	39,620		39,620	U
210 0305206N	Airborne Reconnaissance Systems	07	55,082							U
211 0305207N	Manned Reconnaissance Systems	07	36,716	19,263		19,263	21,674		21,674	U

R-1P: FY 2012 President's Budget (With FY 2011 CR Adjustments), as of January 31, 2011 at 13:54:38

Page N-14

^{*} Reflects the FY 2011 President's Budget with an undistributed adjustment to match the Annualized Continuing Resolution funding level by appropriation.

^{**} Adjusts each budget line included in the FY 2011 President's Budget request proportionally to match the Annualized Continuing Resolution funding level for each appropriation.

Department of the Navy FY 2012 President's Budget Exhibit R-1 FY 2012 President's Budget Total Obligational Authority (Dollars in Thousands)

31 Jan 2011

Appropriation: 1319N Research, Development, Test & Eval, Navy

	Program Element Number	Item	Act	FY 2012 Base	FY 2012 OCO	FY 2012 Total	S e c
							-
192	0206625M	USMC Intelligence/Electronic Warfare Systems (MIP)	07	14,101	4,050	18,151	Ū
193	0207161N	Tactical AIM Missiles	07	8,765		8,765	U
194	0207163N	Advanced Medium Range Air-to-Air Missile (AMRAAM)	07	2,913		2,913	U
195	0208058N	Joint High Speed Vessel (JHSV)	07	4,108		4,108	U
200	0303109N	Satellite Communications (SPACE)	07	263,712		263,712	U
201	0303138N	Consolidated Afloat Network Enterprise Services (CANES)	07	12,906		12,906	U
202	0303140N	Information Systems Security Program	u 07	25,229		25,229	U
203	0303150M	WWMCCS/Global Command and Control System	07	1,250		1,250	Ū
204	0303238N	Consolidated Afloat Network Enterprise Services (CANES) - MIP	07	6,602		6,602	U
206	0305149N	COBRA JUDY	07	40,605		40,605	U
207	0305160N	Navy Meteorological and Ocean Sensors-Space (METOC)	07	904		904	Ū
208	0305192N	Military Intelligence Program (MIP) Activities	07	4,099		4,099	Ū
209	0305204N	Tactical Unmanned Aerial Vehicles	07	9,353		9,353	U
210	0305206N	Airborne Reconnaissance Systems	07				U
211	0305207N	Manned Reconnaissance Systems	07				U

R-1P: FY 2012 President's Budget (With FY 2011 CR Adjustments), as of January 31, 2011 at 13:54:38

Department of the Navy FY 2012 President's Budget Exhibit R-1 FY 2012 President's Budget Total Obligational Authority (Dellars in Thousands)

Total Obligational Authority 31 Jan 2011
(Dollars in Thousands)

Appropriation: 1319N Research, Development, Test & Eval, Navy

Program Line Element No Number	Item	Act	FY 2010 (Base & OCO)	FY 2011 Base Request with CR Adj*	FY 2011 OCO Request with CR Adj*	FY 2011 Total Request with CR Adj*	FY 2011 Annualized CR Base**	FY 2011 Annualized CR OCO**	FY 2011 Annualized CR Total**	
212 0305208M	Distributed Common Ground/Surface Systems	07		8,377		8,377	9,426		9,426	U
213 0305208N	Distributed Common Ground/Surface Systems	07	11,979	16,665		16,665	18,751		18,751	U
214 0305220N	RQ-4 UAV	07	438,199	529,250		529,250	595,505		595,505	U
215 0305231N	MQ-8 UAV	07	25,497	10,665		10,665	12,000		12,000	U
216 0305232M	RQ-11 UAV	07	551	512		512	576		576	U
217 0305233N	RQ-7 UAV	07	3,132	934	6,900	7,834	1,051	11,382	12,433	U
218 0305234M	Small (Level 0) Tactical UAS (STUASLO)	07	18,685	26,209		26,209	29,490		29,490	Ū
219 0305234N	Small (Level 0) Tactical UAS (STUASLO)	07	18,445	18,098		18,098	20,364		20,364	Ū
220 0305237N	Medium Range Maritime UAS	07								U
221 0305239M	RQ-21A	07								U
222 0307217N	EP-3E Replacement (EPX)	07	198							U
223 0308601N	Modeling and Simulation Support	07	7,709	8,158		8,158	9,179		9,179	U
224 0702207N	Depot Maintenance (Non-IF)	07	14,186	18,649		18,649	20,984		20,984	U
225 0702239N	Avionics Component Improvement Program	07	3,438	3,250		3,250	3,657		3,657	U
226 0708011N	Industrial Preparedness	07	71,277	46,173		46,173	51,956		51,956	U
227 0708730N	Maritime Technology (MARITECH)	07	4,083							U
9999 999999999	9 Classified Programs		1,298,722	1,284,901	32,901	1,317,802	1,445,753	54,273	1,500,026	U

R-1P: FY 2012 President's Budget (With FY 2011 CR Adjustments), as of January 31, 2011 at 13:54:38

Page N-15

^{*} Reflects the FY 2011 President's Budget with an undistributed adjustment to match the Annualized Continuing Resolution funding level by appropriation.

^{**} Adjusts each budget line included in the FY 2011 President's Budget request proportionally to match the Annualized Continuing Resolution funding level for each appropriation.

Department of the Navy FY 2012 President's Budget Exhibit R-1 FY 2012 President's Budget Total Obligational Authority (Dollars in Thousands)

31 Jan 2011

Appropriation: 1319N Research, Development, Test & Eval, Navy

	Program Element Number	Item	Act	FY 2012 Base	FY 2012 OCO	FY 2012 Total	S e c
	0305208M	Distributed Common Ground/Surface Systems	07	23,785		23,785	
213	0305208N	Distributed Common Ground/Surface Systems	07	25,487		25,487	U
214	0305220N	RQ-4 UAV	07	548,482		548,482	U
215	0305231N	MQ-8 UAV	07	108,248		108,248	U
216	0305232M	RQ-11 UAV	07	979		979	U
217	0305233N	RQ-7 UAV	07	872		872	U
218	0305234M	Small (Level 0) Tactical UAS (STUASL0)	07				U
219	0305234N	Small (Level 0) Tactical UAS (STUASL0)	07	22,698		22,698	U
220	0305237N	Medium Range Maritime UAS	07	15,000		15,000	U
221	0305239M	RQ-21A	07	26,301		26,301	U
222	0307217N	EP-3E Replacement (EPX)	07				U
223	0308601N	Modeling and Simulation Support	07	8,292		8,292	U
224	0702207N	Depot Maintenance (Non-IF)	07	21,609		21,609	U
225	0702239N	Avionics Component Improvement Program	07				U
226	0708011N	Industrial Preparedness	07	54,031		54,031	U
227	0708730N	Maritime Technology (MARITECH)	07	5,000		5,000	U
9999	999999999	Classified Programs		1,308,608	33,784	1,342,392	U

R-1P: FY 2012 President's Budget (With FY 2011 CR Adjustments), as of January 31, 2011 at 13:54:38

Department of the Navy FY 2012 President's Budget Exhibit R-1 FY 2012 President's Budget Total Obligational Authority (Dollars in Thousands)

31 Jan 2011

Appropriation: 1319N Research, Development, Test & Eval, Navy

Program				FY 2011	FY 2011	FY 2011	FY 2011	FY 2011	FY 2011	S
Line Element			FY 2010	Base Request	OCO Request	Total Request	Annualized	Annualized	Annualized	е
No Number	Item	Act	(Base & OCO)	with CR Adj*	with CR Adj*	with CR Adj*	CR Base**	CR OCO**	CR Total**	C
										-
Oper	ational Systems Development		4,316,194	4,116,711	39,801	4,156,512	4,632,069	65,655	4,697,724	
228 0901560N	Continuing Resolution Programs	20		2,214,990	39,236	2,254,226				U
Undi	stributed			2,214,990	39,236	2,254,226				
			10.040.250	10.000.406			10.000.406			
Total Research	, Development, Test & Eval, Navy		19,948,370	19,908,486	99,637	20,008,123	19,908,486	99,637	20,008,123	

R-1P: FY 2012 President's Budget (With FY 2011 CR Adjustments), as of January 31, 2011 at 13:54:38

^{*} Reflects the FY 2011 President's Budget with an undistributed adjustment to match the Annualized Continuing Resolution funding level by appropriation.

^{**} Adjusts each budget line included in the FY 2011 President's Budget request proportionally to match the Annualized Continuing Resolution funding level for each appropriation.

Department of the Navy FY 2012 President's Budget Exhibit R-1 FY 2012 President's Budget Total Obligational Authority (Dollars in Thousands)

31 Jan 2011

Appropriation: 1319N Research, Development, Test & Eval, Navy

Line No 	Program Element Number	Item	Act 	FY 2012 Base	FY 2012 OCO	FY 2012 Total	S e c
	Operational	. Systems Development		4,131,044	41,334	4,172,378	
228	0901560N Conti	nuing Resolution Programs	20				U
	Undistribut	ed					
Tota	l Research, Devel	opment, Test & Eval, Navy		17,956,431	53,884	18,010,315	

R-1P: FY 2012 President's Budget (With FY 2011 CR Adjustments), as of January 31, 2011 at 13:54:38

Page N-16A

Department of the Navy FY 2012 President's Budget Exhibit R-1 FY 2012 President's Budget Non RDT&E Title

Non RDT&E Title 31 Jan 2011 (Dollars in Thousands)

Summary Recap of Budget Activities	FY 2010 (Base & OCO)	FY 2011 Base Request with CR Adj*	-	FY 2011 Total Request with CR Adj*	FY 2011 Annualized CR Base**	FY 2011 Annualized CR OCO**	FY 2011 Annualized CR Total**
Research and Development	72,773	28,012		28,012	49,978		49,978
Total Research, Development, Test & Evaluation	72,773	28,012		28,012	49,978		49,978
Summary Recap of Non-RDT&E Title FYDP Programs							
Mobility Forces	72,773	28,012		28,012	28,012		28,012
Administration and Associated Activities					21,966		21,966
Total Research, Development, Test & Evaluation	72,773	28,012		28,012	49,978		49,978

R-1P: FY 2012 President's Budget (With FY 2011 CR Adjustments), as of January 31, 2011 at 13:54:38

^{*} Reflects the FY 2011 President's Budget with an undistributed adjustment to match the Annualized Continuing Resolution funding level by appropriation.

^{**} Adjusts each budget line included in the FY 2011 President's Budget request proportionally to match the Annualized Continuing Resolution funding level for each appropriation.

Department of the Navy FY 2012 President's Budget Exhibit R-1 FY 2012 President's Budget Non RDT&E Title

(Dollars in Thousands)

Summary Recap of Budget Activities	FY 2012 Base	FY 2012 OCO	FY 2012 Total
Research and Development	48,443		48,443
Total Research, Development, Test & Evaluation	48,443		48,443
Summary Recap of Non-RDT&E Title FYDP Programs			
Mobility Forces	48,443		48,443
Administration and Associated Activities			
Total Research, Development, Test & Evaluation	48,443		48,443

R-1P: FY 2012 President's Budget (With FY 2011 CR Adjustments), as of January 31, 2011 at 13:54:38

Page D-17A

31 Jan 2011

Department of the Navy FY 2012 President's Budget Exhibit R-1 FY 2012 President's Budget Non RDT&E Title

(Dollars in Thousands)

Appropriation: 4557N National Defense Sealift Fund

Program Line Element No Number	Item	Act 	FY 2010 (Base & OCO)	FY 2011 Base Request with CR Adj*	FY 2011 OCO Request with CR Adj*	FY 2011 Total Request with CR Adj*	FY 2011 Annualized CR Base**	FY 2011 Annualized CR OCO**	FY 2011 Annualized CR Total**	
1 0408042N	National Defense Sealift Fund	04	72,773	28,012		28,012	28,012		28,012	U
2 0901560N	Continuing Resolution Programs	04					21,966		21,966	U
Resea	arch and Development		72,773	28,012		28,012	49,978		49,978	
Total National	Defense Sealift Fund		72,773	28,012		28,012	49,978		49,978	

Page D-18

31 Jan 2011

 $[\]hbox{R-1P: FY 2012 President's Budget (With FY 2011 CR Adjustments), as of January 31, 2011 at 13:54:38 } \\$

^{*} Reflects the FY 2011 President's Budget with an undistributed adjustment to match the Annualized Continuing Resolution funding level by appropriation.

^{**} Adjusts each budget line included in the FY 2011 President's Budget request proportionally to match the Annualized Continuing Resolution funding level for each appropriation.

Department of the Navy FY 2012 President's Budget Exhibit R-1 FY 2012 President's Budget Non RDT&E Title

(Dollars in Thousands)

Appropriation: 4557N National Defense Sealift Fund


Line No	Program Element Number	Item 	Act 	FY 2012 Base	FY 2012 OCO	FY 2012 Total	s e c
1	0408042N	National Defense Sealift Fund	04	48,443		48,443	U
2	0901560N	Continuing Resolution Programs	04				U
	Resea	rch and Development		48,443		48,443	
Tota	l National	Defense Sealift Fund		48,443		48,443	

R-1P: FY 2012 President's Budget (With FY 2011 CR Adjustments), as of January 31, 2011 at 13:54:38

Page D-18A

31 Jan 2011

CONSTRUCTION PROGRAMS (C-1)



$\qquad \qquad \text{Summary for 2010} \\ \text{Military Construction, Family Housing, and Homeowners Assistance}$

(\$ Thousands)

Appropriation	Auth Amount	Auth for Appn Amount	Appn Amount	TOA Amount
Military Construction, Navy				
Major Construction	3,797,267	3,341,868	3,341,868	3,341,868
Minor Construction		12,483	12,483	12,483
Planning & Design		179,652	179,652	179,652
Varlocs-Historic			10,476	10,476
Total Military Construction, Navy	3,797,267	3,534,003	3,544,479	3,544,479
Military Construction, Defense-Wide				
Major Construction	44,180	44,180	44,180	44,180
Total Military Construction, Defense-Wide	44,180	44,180	44,180	44,180
Mil. Con., Naval Reserve				
Major Construction	122,923	122,923	122,923	122,923
Planning & Design		2,951	2,951	2,951
Total Mil. Con., Naval Reserve	122,923	125,874	125,874	125,874
Base Realignment & Closure, Navy				
Base Closure Round Iv	234,506	234,506	234,506	234,506
Total Base Realignment & Closure, Navy	234,506	234,506	234,506	234,506
FY 2005 BRAC - Navy				
Fy 2005 Brac	591,572	591,572	591,572	591,572
Total FY 2005 BRAC - Navy	591,572	591,572	591,572	591,572
Fam Housing Construction, Navy & Marine Corps				
New Construction	27,759	27,759	27,759	27,759
Construction Improvements		120,855	120,855	120,855
Planning & Design		2,771	2,771	2,771
Total Fam Housing Construction, Navy & Marine Corps	27,759	151,385	151,385	151,385
Fam Housing Ops & Debt, Navy & Marine Corps				
Utilities		59,392	59,392	59,392
Operating Expenses		83,997	83,997	83,997
Leasing		103,172	103,172	103,172
Maintenance Of Real Property		98,822	98,822	98,822
Housing Privatization Support		28,163	28,163	28,163
Total Fam Housing Ops & Debt, Navy & Marine Corps		373,546	373,546	373,546
Grand Total	4,818,207	5,055,066	5,065,542	5,065,542

Grand Total

(\$ Thousands)

Data as of 31 Jan 2011

Summary	Auth Amount	Auth for Appn Amount	Appn Amount	TOA Amount
By Location:				
Inside the United States	3,235,535	3,023,064	3,023,064	3,023,064
Outside the United States	709,761	466,833	466,833	466,833
Unspecified Locations	872,911	1,565,169	1,575,645	1,575,645
*** Total By Location ***	4,818,207	5,055,066	5,065,542	5,065,542
By Purpose:				
Major Construction	3,967,023	3,511,624	3,511,624	3,511,624
Unspecified Minor Construction		12,483	12,483	12,483
Planning and Design		182,603	182,603	182,603
Historic Facilities			10,476	10,476
New Construction	25,106	25,106	25,106	25,106
Construction Improvements		120,855	120,855	120,855
Planning & Design		2,771	2,771	2,771
Operating Expenses		171,552	171,552	171,552
Leasing		103,172	103,172	103,172
Maintenance		98,822	98,822	98,822
Base Realignment and Closure	826,078	826,078	826,078	826,078
*** Total By Purpose ***	4,818,207	5,055,066	5,065,542	5,065,542

Summary - 2

Summary for 2010 Military Construction Total Obligational Authority

Navy (\$ Thousands)

Data as of 31 Jan 2011

TOA Auth Auth for Appn Summary Amount Appn Amount Amount Amount By Location: Inside the United States 3,235,535 3,023,064 3,023,064 3,023,064 Outside the United States 709,761 466,833 466,833 466,833 Unspecified Locations 1,575,645 872,911 1,565,169 1,575,645 *** Total By Location *** 4,818,207 5,055,066 5,065,542 5,065,542 By Purpose: Major Construction 3,967,023 3,511,624 3,511,624 3,511,624 Unspecified Minor Construction 12,483 12,483 12,483 Planning and Design 182,603 182,603 182,603 Historic Facilities 10,476 10,476 New Construction 25,106 25,106 25,106 25,106 Construction Improvements 120,855 120,855 120,855 Planning & Design 2,771 2,771 2.771 Operating Expenses 171,552 171,552 171,552 Leasing 103,172 103,172 103,172 Maintenance 98,822 98,822 98,822 Base Realignment and Closure 826,078 826,078 826,078 826,078 *** Total By Purpose *** 4,818,207 5,055,066 5,065,542 5,065,542

Summary - 3

Active Forces

(\$ Thousands)

Data as of 31 Jan 2011

Summary	Auth Amount	Auth for Appn Amount	Appn Amount	TOA Amount
By Location:				
Inside the United States	3,112,612	2,900,141	2,900,141	2,900,141
Outside the United States	709,761	466,833	466,833	466,833
Unspecified Locations	594,225	1,283,532	1,294,008	1,294,008
*** Total By Location ***	4,416,598	4,650,506	4,660,982	4,660,982
By Purpose:				
Major Construction	3,799,920	3,344,521	3,344,521	3,344,521
Unspecified Minor Construction		12,483	12,483	12,483
Planning and Design		179,652	179,652	179,652
Historic Facilities			10,476	10,476
New Construction	25,106	25,106	25,106	25,106
Construction Improvements		120,855	120,855	120,855
Planning & Design		2,771	2,771	2,771
Operating Expenses		171,552	171,552	171,552
Leasing		103,172	103,172	103,172
Maintenance		98,822	98,822	98,822
Base Realignment and Closure	591,572	591,572	591,572	591,572
*** Total By Purpose ***	4,416,598	4,650,506	4,660,982	4,660,982

Summary - 4

Summary for 2010

Military Construction Total Obligational Authority National Guard and Reserve Forces

(\$ Thousands)

Data as of 31 Jan 2011

Summary	Auth Amount	Auth for Appn Amount	Appn Amount	TOA Amount
By Location:				
Inside the United States	122,923	122,923	122,923	122,923
Unspecified Locations		2,951	2,951	2,951
*** Total By Location ***	122,923	125,874	125,874	125,874
By Purpose:				
Major Construction	122,923	122,923	122,923	122,923
Planning and Design		2,951	2,951	2,951
*** Total By Purpose ***	122,923	125,874	125,874	125,874

Summary - 5

Military Construction

(\$ Thousands)

Data as of 31 Jan 2011

Summary	Auth Amount	Auth for Appn Amount	Appn Amount	TOA Amount
By Location:				
Inside the United States	3,235,535	3,023,064	3,023,064	3,023,064
Outside the United States	684,655	441,727	441,727	441,727
Unspecified Locations	870,258	1,065,344	1,075,820	1,075,820
*** Total By Location ***	4,790,448	4,530,135	4,540,611	4,540,611
By Purpose:				
Major Construction	3,964,370	3,508,971	3,508,971	3,508,971
Unspecified Minor Construction		12,483	12,483	12,483
Planning and Design		182,603	182,603	182,603
Historic Facilities			10,476	10,476
Base Realignment and Closure	826,078	826,078	826,078	826,078
*** Total By Purpose ***	4,790,448	4,530,135	4,540,611	4,540,611

Summary - 6

Summary for 2010

Military Construction Total Obligational Authority

Base Realignment and Closing

(\$ Thousands)

Summary	Auth Amount	Auth for Appn Amount	Appn Amount	TOA Amount
By Location:				
Unspecified Locations	826,078	826,078	826,078	826,078
*** Total By Location ***	826,078	826,078	826,078	826,078
By Purpose:				
Base Realignment and Closure	826,078	826,078	826,078	826,078
*** Total By Purpose ***	826,078	826,078	826,078	826,078

Family Housing

(\$ Thousands)

Data as of 31 Jan 2011

Summary	Auth Amount	Auth for Appn Amount	Appn Amount	TOA Amount
By Location:				
Outside the United States	25,106	25,106	25,106	25,106
Unspecified Locations	2,653	499,825	499,825	499,825
*** Total By Location ***	27,759	524,931	524,931	524,931
By Purpose:				
Major Construction	2,653	2,653	2,653	2,653
New Construction	25,106	25,106	25,106	25,106
Construction Improvements		120,855	120,855	120,855
Planning & Design		2,771	2,771	2,771
Operating Expenses		171,552	171,552	171,552
Leasing		103,172	103,172	103,172
Maintenance		98,822	98,822	98,822
*** Total By Purpose ***	27,759	524,931	524,931	524,931

Summary - 8

Summary for 2010 Military Construction and Family Housing Summary by State and Country

(\$ Thousands)

Data as of 31 Jan 2011

State-Country	Auth Amount	Auth for Appn Amount	Appn Amount	TOA Amount
ARIZONA	39,756	37,599	37,599	37,599
CALIFORNIA	1,383,669	1,254,145	1,254,145	1,254,145
CONNECTICUT	6,570	6,077	6,077	6,077
FLORIDA	175,010	162,367	162,367	162,367
GEORGIA	4,870	4,505	4,505	4,505
HAWAII	65,632	69,356	69,356	69,356
ILLINOIS	7,957	7,957	7,957	7,957
INDIANA	13,710	12,682	12,682	12,682
MAINE	7,090	6,558	6,558	6,558
MARYLAND	17,563	16,246	16,246	16,246
MICHIGAN	10,210	10,210	10,210	10,210
NEVADA	10,670	9,870	9,870	9,870
NEW JERSEY	8,000	8,000	8,000	8,000
NORTH CAROLINA	803,620	743,366	743,366	743,366
PENNSYLVANIA	3,370	3,370	3,370	3,370
RHODE ISLAND	64,883	60,018	60,018	60,018
SOUTH CAROLINA	12,492	11,873	11,873	11,873
TEXAS	39,214	37,397	37,397	37,397
VIRGINIA	411,673	300,104	300,104	300,104
WASHINGTON	138,586	251,198	251,198	251,198
WEST VIRGINIA	10,990	10,166	10,166	10,166
BAHRAIN ISLAND	41,526	41,526	41,526	41,526
KOREA	4,376	4,376	4,376	4,376
MARIANA ISLANDS	595,736	354,778	354,778	354,778

Summary - 9

Summary for 2010 Military Construction and Family Housing

Summary by State and Country

(\$ Thousands)

State-Country	Auth Amount	Auth for Appn Amount	Appn Amount	TOA Amount
SPAIN	26,278	24,308	24,308	24,308
WORLDWIDE UNSPECIFIED	872,911	1,565,169	1,575,645	1,575,645
DJIBOUTI	41,845	41,845	41,845	41,845
*** Total Construction ***	4,818,207	5,055,066	5,065,542	5,065,542

Summary for 2010 Military Construction and Family Housing Navy *** Summary by State and Country

(\$ Thousands)

Data as of 31 Jan 2011

State-Country	Auth Amount	Auth for Appn Amount	Appn Amount	TOA Amount
ARIZONA	39,756	37,599	37,599	37,599
CALIFORNIA	1,383,669	1,254,145	1,254,145	1,254,145
CONNECTICUT	6,570	6,077	6,077	6,077
FLORIDA	175,010	162,367	162,367	162,367
GEORGIA	4,870	4,505	4,505	4,505
HAWAII	65,632	69,356	69,356	69,356
ILLINOIS	7,957	7,957	7,957	7,957
INDIANA	13,710	12,682	12,682	12,682
MAINE	7,090	6,558	6,558	6,558
MARYLAND	17,563	16,246	16,246	16,246
MICHIGAN	10,210	10,210	10,210	10,210
NEVADA	10,670	9,870	9,870	9,870
NEW JERSEY	8,000	8,000	8,000	8,000
NORTH CAROLINA	803,620	743,366	743,366	743,366
PENNSYLVANIA	3,370	3,370	3,370	3,370
RHODE ISLAND	64,883	60,018	60,018	60,018
SOUTH CAROLINA	12,492	11,873	11,873	11,873
TEXAS	39,214	37,397	37,397	37,397
VIRGINIA	411,673	300,104	300,104	300,104
WASHINGTON	138,586	251,198	251,198	251,198
WEST VIRGINIA	10,990	10,166	10,166	10,166
BAHRAIN ISLAND	41,526	41,526	41,526	41,526
KOREA	4,376	4,376	4,376	4,376
MARIANA ISLANDS	595,736	354,778	354,778	354,778

Summary - 11

Navy *** Summary by State and Country

(\$ Thousands)

State-Country	Auth Amount	Auth for Appn Amount	Appn Amount	TOA Amount
SPAIN	26,278	24,308	24,308	24,308
WORLDWIDE UNSPECIFIED	872,911	1,565,169	1,575,645	1,575,645
DJIBOUTI	41,845	41,845	41,845	41,845
*** Total Construction ***	4,818,207	5,055,066	5,065,542	5,065,542

Summary for 2011

Military Construction, Family Housing, and Homeowners Assistance

(\$ Thousands)

Data as of 31 Jan 2011

	Auth	Auth for	Appn Base Request with	TOA Base Request with	Appn Annualized	TOA Annualized
Appropriation	Amount	Appn Amount	CR Adj	CR Adj	CR Base	CR Base
Military Construction, Navy						
Major Construction	3,186,220	3,375,246	3,738,177	3,738,177	3,356,020	3,356,020
Minor Construction		20,877	20,877	20,877	18,743	18,743
Planning & Design		120,050	120,050	120,050	107,772	107,772
Undistributed			-396,569	-396,569		
Total Military Construction, Navy	3,186,220	3,516,173	3,482,535	3,482,535	3,482,535	3,482,535
Mil. Con., Naval Reserve						
Major Construction	57,462	57,462	57,462	57,462	117,501	117,501
Minor Construction		2,238	2,238	2,238	4,576	4,576
Planning & Design		1,857	1,857	1,857	3,797	3,797
Undistributed			64,317	64,317		
Total Mil. Con., Naval Reserve	57,462	61,557	125,874	125,874	125,874	125,874
Base Realignment & Closure, Navy						
Base Closure Round Iv	162,000	162,000	162,000	162,000	228,000	228,000
Undistributed			66,000	66,000		
Total Base Realignment & Closure, Navy	162,000	162,000	228,000	228,000	228,000	228,000
FY 2005 BRAC - Navy						
Fy 2005 Brac	342,146	342,146	342,146	342,146	342,146	342,146
Total FY 2005 BRAC - Navy	342,146	342,146	342,146	342,146	342,146	342,146
Fam Housing Construction, Navy & Marine Corps						
New Construction	37,169	37,169	37,169	37,169	29,220	29,220
Construction Improvements		146,020	146,020	146,020	114,791	114,791
Planning & Design		3,255	3,255	3,255	2,558	2,558
Undistributed			-39,875	-39,875		
Total Fam Housing Construction, Navy & Marine Corps	37,169	186,444	146,569	146,569	146,569	146,569
Fam Housing Ops & Debt, Navy & Marine Corps						
Utilities		59,919	59,919	59,919	60,278	60,278
Operating Expenses		95,283	95,283	95,283	95,855	95,855
Leasing		97,484	97,484	97,484	98,068	98,068
Maintenance Of Real Property		87,134	87,134	87,134	87,656	87,656
Housing Privatization Support		26,526	26,526	26,526	26,683	26,683
Undistributed			2,194	2,194		
Total Fam Housing Ops & Debt, Navy & Marine Corps		366,346	368,540	368,540	368,540	368,540
Grand Total	3,784,997	4,634,666	4,693,664	4,693,664	4,693,664	4,693,664

^{*} Reflects the FY 2011 President's Budget Request with an Undistributed Adjustment to match the Annualized Continuing Resolution funding level by appropriation.

^{**} Adjusts each budget line included in the FY 2011 President's Budget request proportionally to match the Annualized Continuing Resolution funding level for each appropriation.

Summary for 2011 Military Construction Total Obligational Authority Grand Total

(\$ Thousands)

Data as of 31 Jan 2011

Summary	Auth Amount	Auth for Appn Amount	Appn Base Request with CR Adj	TOA Base Request with CR Adj	Appn Annualized CR Base	TOA Annualized CR Base
By Location:						
Inside the United States	2,922,553	3,071,579	3,073,879	3,073,879	2,825,548	2,825,548
Outside the United States	358,298	398,298	758,929	758,929	677,193	677,193
Unspecified Locations	504,146	1,164,789	1,164,789	1,164,789	1,190,923	1,190,923
Unknown			-303,933	-303,933		
*** Total By Location ***	3,784,997	4,634,666	4,693,664	4,693,664	4,693,664	4,693,664
By Purpose:						
Major Construction	3,243,682	3,432,708	3,795,639	3,795,639	3,473,521	3,473,521
Unspecified Minor Construction		23,115	23,115	23,115	23,319	23,319
Planning and Design		121,907	121,907	121,907	111,569	111,569
New Construction	37,169	37,169	37,169	37,169	29,220	29,220
Construction Improvements		146,020	146,020	146,020	114,791	114,791
Planning & Design		3,255	3,255	3,255	2,558	2,558
Operating Expenses		181,728	181,728	181,728	182,816	182,816
Leasing		97,484	97,484	97,484	98,068	98,068
Maintenance		87,134	87,134	87,134	87,656	87,656
Base Realignment and Closure	504,146	504,146	504,146	504,146	570,146	570,146
Unknown			-303,933	-303,933		
*** Total By Purpose ***	3,784,997	4,634,666	4,693,664	4,693,664	4,693,664	4,693,664

^{*} Reflects the FY 2011 President's Budget Request with an Undistributed Adjustment to match the Annualized Continuing Resolution funding level by appropriation.

^{**} Adjusts each budget line included in the FY 2011 President's Budget request proportionally to match the Annualized Continuing Resolution funding level for each appropriation.

$\begin{array}{c} \text{Summary for 2011} \\ \text{Military Construction Total Obligational Authority} \\ \text{Navy} \end{array}$

(\$ Thousands) Data as of 31 Jan 2011 TOA Base Appn TOA Appn Base Auth Auth for Request with Request with Annualized Annualized Amount Appn Amount CR Adj CR Adj CR Base CR Base Summary _____ _____ _____

By Location:						
Inside the United States	2,922,553	3,071,579	3,073,879	3,073,879	2,825,548	2,825,548
Outside the United States	358,298	398,298	758,929	758,929	677,193	677,193
Unspecified Locations	504,146	1,164,789	1,164,789	1,164,789	1,190,923	1,190,923
Unknown			-303,933	-303,933		
*** Total By Location ***	3,784,997	4,634,666	4,693,664	4,693,664	4,693,664	4,693,664
By Purpose:						
Major Construction	3,243,682	3,432,708	3,795,639	3,795,639	3,473,521	3,473,521
Unspecified Minor Construction		23,115	23,115	23,115	23,319	23,319
Planning and Design		121,907	121,907	121,907	111,569	111,569
New Construction	37,169	37,169	37,169	37,169	29,220	29,220
Construction Improvements		146,020	146,020	146,020	114,791	114,791
Planning & Design		3,255	3,255	3,255	2,558	2,558
Operating Expenses		181,728	181,728	181,728	182,816	182,816
Leasing		97,484	97,484	97,484	98,068	98,068
Maintenance		87,134	87,134	87,134	87,656	87,656
Base Realignment and Closure	504,146	504,146	504,146	504,146	570,146	570,146
Unknown			-303,933	-303,933		
*** Total By Purpose ***	3,784,997	4,634,666	4,693,664	4,693,664	4,693,664	4,693,664

^{*} Reflects the FY 2011 President's Budget Request with an Undistributed Adjustment to match the Annualized Continuing Resolution funding level by appropriation.

^{**} Adjusts each budget line included in the FY 2011 President's Budget request proportionally to match the Annualized Continuing Resolution funding level for each appropriation.

Summary for 2011 Military Construction Total Obligational Authority Active Forces

(\$ Thousands)

Data as of 31 Jan 2011

Summary	Auth Amount	Auth for Appn Amount	Appn Base Request with CR Adj	TOA Base Request with CR Adj	Appn Annualized CR Base	TOA Annualized CR Base
By Location:						
Inside the United States	2,865,091	3,014,117	3,016,417	3,016,417	2,708,047	2,708,047
Outside the United States	358,298	398,298	758,929	758,929	677,193	677,193
Unspecified Locations	342,146	998,694	998,694	998,694	954,550	954,550
Unknown			-434,250	-434,250		
*** Total By Location ***	3,565,535	4,411,109	4,339,790	4,339,790	4,339,790	4,339,790
By Purpose:						
Major Construction	3,186,220	3,375,246	3,738,177	3,738,177	3,356,020	3,356,020
Unspecified Minor Construction		20,877	20,877	20,877	18,743	18,743
Planning and Design		120,050	120,050	120,050	107,772	107,772
New Construction	37,169	37,169	37,169	37,169	29,220	29,220
Construction Improvements		146,020	146,020	146,020	114,791	114,791
Planning & Design		3,255	3,255	3,255	2,558	2,558
Operating Expenses		181,728	181,728	181,728	182,816	182,816
Leasing		97,484	97,484	97,484	98,068	98,068
Maintenance		87,134	87,134	87,134	87,656	87,656
Base Realignment and Closure	342,146	342,146	342,146	342,146	342,146	342,146
Unknown			-434,250	-434,250		
*** Total By Purpose ***	3,565,535	4,411,109	4,339,790	4,339,790	4,339,790	4,339,790

^{*} Reflects the FY 2011 President's Budget Request with an Undistributed Adjustment to match the Annualized Continuing Resolution funding level by appropriation.

^{**} Adjusts each budget line included in the FY 2011 President's Budget request proportionally to match the Annualized Continuing Resolution funding level for each appropriation.

Summary for 2011 Military Construction Total Obligational Authority National Guard and Reserve Forces

(\$ Thousands)

Summary	Auth Amount	Auth for Appn Amount	Appn Base Request with CR Adj	TOA Base Request with CR Adj	Appn Annualized CR Base	TOA Annualized CR Base
By Location:						
Inside the United States	57,462	57,462	57,462	57,462	117,501	117,501
Unspecified Locations		4,095	4,095	4,095	8,373	8,373
Unknown			64,317	64,317		
*** Total By Location ***	57,462	61,557	125,874	125,874	125,874	125,874
By Purpose:						
Major Construction	57,462	57,462	57,462	57,462	117,501	117,501
Unspecified Minor Construction		2,238	2,238	2,238	4,576	4,576
Planning and Design		1,857	1,857	1,857	3,797	3,797
Unknown			64,317	64,317		
*** Total By Purpose ***	57,462	61,557	125,874	125,874	125,874	125,874

^{*} Reflects the FY 2011 President's Budget Request with an Undistributed Adjustment to match the Annualized Continuing Resolution funding level by appropriation.

^{**} Adjusts each budget line included in the FY 2011 President's Budget request proportionally to match the Annualized Continuing Resolution funding level for each appropriation.

Summary for 2011 Military Construction Total Obligational Authority Military Construction

(\$ Thousands)

Summary	Auth Amount	Auth for Appn Amount	Appn Base Request with CR Adj	TOA Base Request with CR Adj	Appn Annualized CR Base	TOA Annualized CR Base
By Location:						
Inside the United States	2,922,553	3,071,579	3,073,879	3,073,879	2,825,548	2,825,548
Outside the United States	321,129	361,129	721,760	721,760	647,973	647,973
Unspecified Locations	504,146	649,168	649,168	649,168	705,034	705,034
Unknown			-266,252	-266,252		
*** Total By Location ***	3,747,828	4,081,876	4,178,555	4,178,555	4,178,555	4,178,555
By Purpose:						
Major Construction	3,243,682	3,432,708	3,795,639	3,795,639	3,473,521	3,473,521
Unspecified Minor Construction		23,115	23,115	23,115	23,319	23,319
Planning and Design		121,907	121,907	121,907	111,569	111,569
Base Realignment and Closure	504,146	504,146	504,146	504,146	570,146	570,146
Unknown			-266,252	-266,252		
*** Total By Purpose ***	3,747,828	4,081,876	4,178,555	4,178,555	4,178,555	4,178,555

^{*} Reflects the FY 2011 President's Budget Request with an Undistributed Adjustment to match the Annualized Continuing Resolution funding level by appropriation.

^{**} Adjusts each budget line included in the FY 2011 President's Budget request proportionally to match the Annualized Continuing Resolution funding level for each appropriation.

Summary for 2011 Military Construction Total Obligational Authority Base Realignment and Closing

(\$ Thousands)

Summary	Auth Amount	Auth for Appn Amount	Appn Base Request with CR Adj	TOA Base Request with CR Adj	Appn Annualized CR Base	TOA Annualized CR Base
By Location:						
Unspecified Locations	504,146	504,146	504,146	504,146	570,146	570,146
*** Total By Location ***	504,146	504,146	504,146	504,146	570,146	570,146
By Purpose:						
Base Realignment and Closure	504,146	504,146	504,146	504,146	570,146	570,146
*** Total By Purpose ***	504,146	504,146	504,146	504,146	570,146	570,146

^{*} Reflects the FY 2011 President's Budget Request with an Undistributed Adjustment to match the Annualized Continuing Resolution funding level by appropriation.

^{**} Adjusts each budget line included in the FY 2011 President's Budget request proportionally to match the Annualized Continuing Resolution funding level for each appropriation.

Summary for 2011 Military Construction Total Obligational Authority Family Housing

(\$ Thousands)

Data as of 31 Jan 2011

Summary	Auth Amount	Auth for Appn Amount	Appn Base Request with CR Adj	TOA Base Request with CR Adj	Appn Annualized CR Base	TOA Annualized CR Base
By Location:						
Outside the United States	37,169	37,169	37,169	37,169	29,220	29,220
Unspecified Locations		515,621	515,621	515,621	485,889	485,889
Unknown			-37,681	-37,681		
*** Total By Location ***	37,169	552,790	515,109	515,109	515,109	515,109
By Purpose:						
New Construction	37,169	37,169	37,169	37,169	29,220	29,220
Construction Improvements		146,020	146,020	146,020	114,791	114,791
Planning & Design		3,255	3,255	3,255	2,558	2,558
Operating Expenses		181,728	181,728	181,728	182,816	182,816
Leasing		97,484	97,484	97,484	98,068	98,068
Maintenance		87,134	87,134	87,134	87,656	87,656
Unknown			-37,681	-37,681		
*** Total By Purpose ***	37,169	552,790	515,109	515,109	515,109	515,109

Summary - 20

^{*} Reflects the FY 2011 President's Budget Request with an Undistributed Adjustment to match the Annualized Continuing Resolution funding level by appropriation.

^{**} Adjusts each budget line included in the FY 2011 President's Budget request proportionally to match the Annualized Continuing Resolution funding level for each appropriation.

Summary for 2011 Military Construction and Family Housing Summary by State and Country

(\$ Thousands)

Data as of 31 Jan 2011

State-Country	Auth Amount	Auth for Appn Amount	Appn Base Request with CR Adj	TOA Base Request with CR Adj	Appn Annualized CR Base	TOA Annualized CR Base
ALABAMA	29,082	29,082	29,082	29,082	26,109	26,109
ARIZONA	285,060	285,060	285,060	285,060	255,918	
ARIZUNA	285,000	265,000	265,000	205,000	255,916	255,918
CALIFORNIA	872,749	902,749	902,749	902,749	817,333	817,333
FLORIDA	74,620	74,620	76,920	76,920	69,056	69,056
GEORGIA	60,664	60,664	60,664	60,664	54,462	54,462
HAWAII	248,088	248,088	248,088	248,088	222,725	222,725
LOUISIANA	16,281	16,281	16,281	16,281	33,292	33,292
MARYLAND	76,539	76,449	76,449	76,449	68,634	68,634
NORTH CAROLINA	854,903	854,903	854,903	854,903	767,506	767,506
RHODE ISLAND	27,007	27,007	27,007	27,007	24,246	24,246
SOUTH CAROLINA	129,410	129,410	129,410	129,410	116,181	116,181
VIRGINIA	177,413	277,413	277,413	277,413	273,538	273,538
WASHINGTON	70,737	89,853	89,853	89,853	96,548	96,548
BAHRAIN ISLAND	213,153	213,153	213,153	213,153	191,362	191,362
GUAM			79,350	79,350	71,238	71,238
GUANTANAMO BAY, CUBA	37,169	37,169	37,169	37,169	29,220	29,220
JAPAN	6,908	6,908	6,908	6,908	6,202	6,202
MARIANA ISLANDS	66,730	106,730	347,528	347,528	311,999	311,999
SPAIN	23,190	23,190	23,190	23,190	20,819	20,819
WORLDWIDE UNSPECIFIED	504,146	1,164,789	860,856	860,856	1,190,923	1,190,923
DJIBOUTI	11,148	11,148	51,631	51,631	46,353	46,353

^{*} Reflects the FY 2011 President's Budget Request with an Undistributed Adjustment to match the Annualized Continuing Resolution funding level by appropriation.

Summary - 21

^{**} Adjusts each budget line included in the FY 2011 President's Budget request proportionally to match the Annualized Continuing Resolution funding level for each appropriation.

Summary for 2011 Military Construction and Family Housing Summary by State and Country (\$ Thousands)

			Appn Base	TOA Base	Appn	TOA
	Auth	Auth for	Request with	Request with	Annualized	Annualized
State-Country	Amount	Appn Amount	CR Adj	CR Adj	CR Base	CR Base
*** Total Construction ***	3,784,997	4,634,666	4,693,664	4,693,664	4,693,664	4,693,664

^{*} Reflects the FY 2011 President's Budget Request with an Undistributed Adjustment to match the Annualized Continuing Resolution funding level by appropriation.

^{**} Adjusts each budget line included in the FY 2011 President's Budget request proportionally to match the Annualized Continuing Resolution funding level for each appropriation.

Summary for 2011 Military Construction and Family Housing Navy *** Summary by State and Country

(\$ Thousands)

Data as of 31 Jan 2011

State-Country	Auth Amount	Auth for Appn Amount	Appn Base Request with CR Adj	TOA Base Request with CR Adj	Appn Annualized CR Base	TOA Annualized CR Base
ALABAMA	29,082	29,082	29,082	29,082	26,109	26,109
ARIZONA	285,060	285,060	285,060	285,060	255,918	
ARIZUNA	285,000	265,000	265,000	205,000	255,916	255,918
CALIFORNIA	872,749	902,749	902,749	902,749	817,333	817,333
FLORIDA	74,620	74,620	76,920	76,920	69,056	69,056
GEORGIA	60,664	60,664	60,664	60,664	54,462	54,462
HAWAII	248,088	248,088	248,088	248,088	222,725	222,725
LOUISIANA	16,281	16,281	16,281	16,281	33,292	33,292
MARYLAND	76,539	76,449	76,449	76,449	68,634	68,634
NORTH CAROLINA	854,903	854,903	854,903	854,903	767,506	767,506
RHODE ISLAND	27,007	27,007	27,007	27,007	24,246	24,246
SOUTH CAROLINA	129,410	129,410	129,410	129,410	116,181	116,181
VIRGINIA	177,413	277,413	277,413	277,413	273,538	273,538
WASHINGTON	70,737	89,853	89,853	89,853	96,548	96,548
BAHRAIN ISLAND	213,153	213,153	213,153	213,153	191,362	191,362
GUAM			79,350	79,350	71,238	71,238
GUANTANAMO BAY, CUBA	37,169	37,169	37,169	37,169	29,220	29,220
JAPAN	6,908	6,908	6,908	6,908	6,202	6,202
MARIANA ISLANDS	66,730	106,730	347,528	347,528	311,999	311,999
SPAIN	23,190	23,190	23,190	23,190	20,819	20,819
WORLDWIDE UNSPECIFIED	504,146	1,164,789	860,856	860,856	1,190,923	1,190,923
DJIBOUTI	11,148	11,148	51,631	51,631	46,353	46,353

^{*} Reflects the FY 2011 President's Budget Request with an Undistributed Adjustment to match the Annualized Continuing Resolution funding level by appropriation.

Summary - 23

^{**} Adjusts each budget line included in the FY 2011 President's Budget request proportionally to match the Annualized Continuing Resolution funding level for each appropriation.

Summary for 2011 Military Construction and Family Housing Navy *** Summary by State and Country (\$ Thousands)

			Appn Base	TOA Base	Appn	TOA
	Auth	Auth for	Request with	Request with	Annualized	Annualized
State-Country	Amount	Appn Amount	CR Adj	CR Adj	CR Base	CR Base
*** Total Construction ***	3,784,997	4,634,666	4,693,664	4,693,664	4,693,664	4,693,664

^{*} Reflects the FY 2011 President's Budget Request with an Undistributed Adjustment to match the Annualized Continuing Resolution funding level by appropriation.

^{**} Adjusts each budget line included in the FY 2011 President's Budget request proportionally to match the Annualized Continuing Resolution funding level for each appropriation.

$\qquad \qquad \text{Summary for 2012} \\ \text{Military Construction, Family Housing, and Homeowners Assistance}$

(\$ Thousands)

Appropriation	Auth Amount	Auth for Appn Amount	Appn Amount	TOA Amount
Military Construction, Navy				
Major Construction	2,914,034	2,355,690	2,355,690	2,355,690
Minor Construction		21,495	21,495	21,495
Planning & Design		84,362 2,461,547	84,362	84,362
Total Military Construction, Navy	2,914,034	2,461,547	2,461,547	2,461,547
Mil. Con., Naval Reserve				
Major Construction	21,708	21,708	21,708	21,708
Minor Construction		2,000		
Planning & Design		2,591	2,591	2,591
Total Mil. Con., Naval Reserve	21,708	26,299	26,299	26,299
Base Realignment & Closure, Navy				
Base Closure Round Iv	129,351	129,351	129,351	129,351
Total Base Realignment & Closure, Navy	129,351	129,351	129,351	129,351
FY 2005 BRAC - Navy				
Fy 2005 Brac	25,829	25,829	25,829	25,829
Total FY 2005 BRAC - Navy	25,829	25,829	25,829	25,829
Fam Housing Construction, Navy & Marine Corps				
Construction Improvements		97,773	97,773	97,773
Planning & Design		3,199	3,199	3,199
Total Fam Housing Construction, Navy & Marine Corps		100,972	100,972	100,972
Fam Housing Ops & Debt, Navy & Marine Corps				
Utilities		70,197	70,197	70,197
Operating Expenses		92,055	92,055	92,055
Leasing		79,798	79,798	79,798
Maintenance Of Real Property		97,231	97,231	97,231
Housing Privatization Support		28,582	28,582	28,582
Total Fam Housing Ops & Debt, Navy & Marine Corps		367,863	367,863	367,863
Grand Total	3,090,922	3,111,861	3,111,861	3,111,861

Grand Total

(\$ Thousands)

Data as of 31 Jan 2011

Summary	Auth Amount	Auth for Appn Amount		TOA Amount
By Location:				
Inside the United States	2,633,328	1,996,330	1,996,330	1,996,330
Outside the United States	302,414	381,068	381,068	381,068
Unspecified Locations	155,180	734,463	734,463	734,463
*** Total By Location ***	3,090,922	3,111,861	3,111,861	3,111,861
By Purpose:				
Major Construction	2,935,742	2,377,398	2,377,398	2,377,398
Unspecified Minor Construction		23,495	23,495	23,495
Planning and Design		86,953	86,953	86,953
Construction Improvements		97,773	97,773	97,773
Planning & Design		3,199	3,199	3,199
Operating Expenses		190,834	190,834	190,834
Leasing		79,798	79,798	79,798
Maintenance		97,231	97,231	97,231
Base Realignment and Closure	155,180	155,180	155,180	155,180
*** Total By Purpose ***	3,090,922	3,111,861	3,111,861	3,111,861

Summary - 26

Navy

(\$ Thousands)

Data as of 31 Jan 2011

Summary	Auth Amount	Auth for Appn Amount	Appn Amount	TOA Amount
By Location:				
Inside the United States	2,633,328	1,996,330	1,996,330	1,996,330
Outside the United States	302,414	381,068	381,068	381,068
Unspecified Locations	155,180	734,463	734,463	734,463
*** Total By Location ***	3,090,922	3,111,861	3,111,861	3,111,861
By Purpose:				
Major Construction	2,935,742	2,377,398	2,377,398	2,377,398
Unspecified Minor Construction		23,495	23,495	23,495
Planning and Design		86,953	86,953	86,953
Construction Improvements		97,773	97,773	97,773
Planning & Design		3,199	3,199	3,199
Operating Expenses		190,834	190,834	190,834
Leasing		79,798	79,798	79,798
Maintenance		97,231	97,231	97,231
Base Realignment and Closure	155,180	155,180	155,180	155,180
*** Total By Purpose ***	3,090,922	3,111,861	3,111,861	3,111,861

Summary - 27

Active Forces

(\$ Thousands)

Data as of 31 Jan 2011

Summary		Auth for Appn Amount	Appn Amount	TOA Amount
By Location:				
Inside the United States	2,611,620	1,974,622	1,974,622	1,974,622
Outside the United States	302,414	381,068	381,068	381,068
Unspecified Locations	25,829	600,521	600,521	600,521
*** Total By Location ***	2,939,863	2,956,211	2,956,211	2,956,211
By Purpose:				
Major Construction	2,914,034	2,355,690	2,355,690	2,355,690
Unspecified Minor Construction		21,495	21,495	21,495
Planning and Design		84,362	84,362	84,362
Construction Improvements		97,773	97,773	97,773
Planning & Design		3,199	3,199	3,199
Operating Expenses		190,834	190,834	190,834
Leasing		79,798	79,798	79,798
Maintenance		97,231	97,231	97,231
Base Realignment and Closure	25,829	25,829	25,829	25,829
*** Total By Purpose ***	2,939,863	2,956,211	2,956,211	2,956,211

Summary - 28

Summary for 2012

Military Construction Total Obligational Authority National Guard and Reserve Forces

(\$ Thousands)

Data as of 31 Jan 2011

Summary	Auth Amount	Auth for Appn Amount	Appn Amount	TOA Amount
By Location:				
Inside the United States	21,708	21,708	21,708	21,708
Unspecified Locations		4,591	4,591	4,591
*** Total By Location ***	21,708	26,299	26,299	26,299
By Purpose:				
Major Construction	21,708	21,708	21,708	21,708
Unspecified Minor Construction		2,000	2,000	2,000
Planning and Design		2,591	2,591	2,591
*** Total By Purpose ***	21,708	26,299	26,299	26,299

Summary - 29

Military Construction

(\$ Thousands)

Summary	Auth Amount	Auth for Appn Amount	Appn Amount	TOA Amount
By Location:				
Inside the United States	2,633,328	1,996,330	1,996,330	1,996,330
Outside the United States	302,414	381,068	381,068	381,068
Unspecified Locations	155,180	265,628	265,628	265,628
*** Total By Location ***	3,090,922	2,643,026	2,643,026	2,643,026
By Purpose:				
Major Construction	2,935,742	2,377,398	2,377,398	2,377,398
Unspecified Minor Construction		23,495	23,495	23,495
Planning and Design		86,953	86,953	86,953
Base Realignment and Closure	155,180	155,180	155,180	155,180
*** Total By Purpose ***	3,090,922	2,643,026	2,643,026	2,643,026

Summary for 2012

Military Construction Total Obligational Authority

Base Realignment and Closing

(\$ Thousands)

Summary	Auth Amount	Auth for Appn Amount	Appn Amount	TOA Amount
By Location:				
Unspecified Locations	155,180	155,180	155,180	155,180
*** Total By Location ***	155,180	155,180	155,180	155,180
By Purpose:				
Base Realignment and Closure	155,180	155,180	155,180	155,180
*** Total By Purpose ***	155,180	155,180	155,180	155,180

Family Housing

(\$ Thousands)

Summary	Auth Amount	Auth for Appn Amount	Appn Amount	TOA Amount
By Location:				
Unspecified Locations		468,835	468,835	468,835
*** Total By Location ***		468,835	468,835	468,835
By Purpose:				
Construction Improvements		97,773	97,773	97,773
Planning & Design		3,199	3,199	3,199
Operating Expenses		190,834	190,834	190,834
Leasing		79,798	79,798	79,798
Maintenance		97,231	97,231	97,231
*** Total By Purpose ***		468,835	468,835	468,835

Summary for 2012 Military Construction and Family Housing Summary by State and Country

(\$ Thousands)

Data as of 31 Jan 2011

State-Country	Auth Amount	Auth for Appn Amount	Appn Amount	TOA Amount
ARIZONA	162,785	162,785	162,785	162,785
CALIFORNIA	553,829	553,829	553,829	553,829
FLORIDA	72,170	72,170	72,170	72,170
GEORGIA	86,063	86,063	86,063	86,063
HAWAII	74,875	74,875	74,875	74,875
ILLINOIS	91,042	91,042	91,042	91,042
MARYLAND	113,623	113,623	113,623	113,623
NORTH CAROLINA	297,172	297,172	297,172	297,172
PENNSYLVANIA	13,759	13,759	13,759	13,759
SOUTH CAROLINA	21,096	21,096	21,096	21,096
TENNESSEE	7,949	7,949	7,949	7,949
VIRGINIA	366,782	366,782	366,782	366,782
WASHINGTON	772,183	135,185	135,185	135,185
BAHRAIN ISLAND	100,204	100,204	100,204	100,204
DIEGO GARCIA	35,444	35,444	35,444	35,444
GUAM	77,267	155,921	155,921	155,921
WORLDWIDE UNSPECIFIED	155,180	734,463	734,463	734,463
DJIBOUTI	89,499	89,499	89,499	89,499
*** Total Construction ***	3,090,922	3,111,861	3,111,861	3,111,861

Summary - 33

Summary for 2012 Military Construction and Family Housing Navy *** Summary by State and Country

(\$ Thousands)

Data as of 31 Jan 2011

State-Country	Auth Amount	Auth for Appn Amount	Appn Amount	TOA Amount
ARIZONA	162,785	162,785	162,785	162,785
CALIFORNIA	553,829	553,829	553,829	553,829
FLORIDA	72,170	72,170	72,170	72,170
GEORGIA	86,063	86,063	86,063	86,063
HAWAII	74,875	74,875	74,875	74,875
ILLINOIS	91,042	91,042	91,042	91,042
MARYLAND	113,623	113,623	113,623	113,623
NORTH CAROLINA	297,172	297,172	297,172	297,172
PENNSYLVANIA	13,759	13,759	13,759	13,759
SOUTH CAROLINA	21,096	21,096	21,096	21,096
TENNESSEE	7,949	7,949	7,949	7,949
VIRGINIA	366,782	366,782	366,782	366,782
WASHINGTON	772,183	135,185	135,185	135,185
BAHRAIN ISLAND	100,204	100,204	100,204	100,204
DIEGO GARCIA	35,444	35,444	35,444	35,444
GUAM	77,267	155,921	155,921	155,921
WORLDWIDE UNSPECIFIED	155,180	734,463	734,463	734,463
DJIBOUTI	89,499	89,499	89,499	89,499
*** Total Construction ***	3,090,922	3,111,861	3,111,861	3,111,861

Summary - 34