Office of Research and Evaluation

Calvin C. Johnson, Ph.D. Director

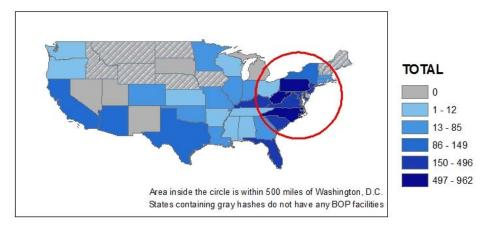
FACT SHEET

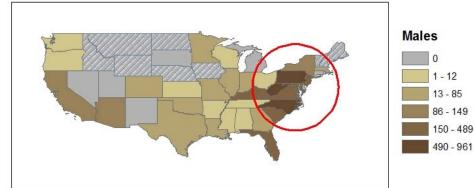
Prepared By: Marianne Staroscik Social Science Analyst

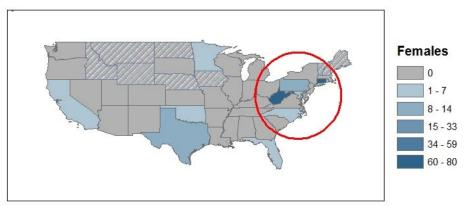
- States with the highest population of DC offenders were North Carolina (962), West Virginia (769) and Pennsylvania (706).
- Ninety-six percent (5,186) were males. The leading three states housing male inmates were North Carolina (961), Pennsylvania (698) and West Virginia (689).
- Four percent (221) were females. The leading three states housing female inmates were West Virginia (80), Connecticut (76) and the District of Columbia (29).

COURT SERVICES AND OFFENDER SUPERVISION AGENCY FOR THE DISTRICT OF COLUMBIA

Distribution of District of Columbia Inmates Adjudicated in D.C. Superior Court and Housed in BOP Facilities, by State and Gender $(n=5,407)^*$







* Excludes 335 inmates in-transit to or from a BOP facility



Data as of December 31, 2012

JANUARY 2013