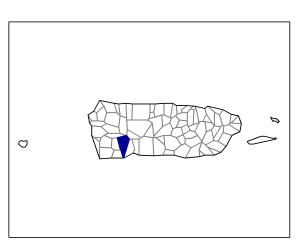


2002 Census of Agriculture Municipio Profile

Yauco, Puerto Rico



Number of farms

582 farms in 2002, 477 farms in 1998, up 22 percent.

Land in farms

15,568 cuerdas in 2002, 17,703 cuerdas in 1998, down 12 percent.

Average size of farm

27 cuerdas in 2002, 37 cuerdas in 1998, down 27 percent.

Market Value of Production

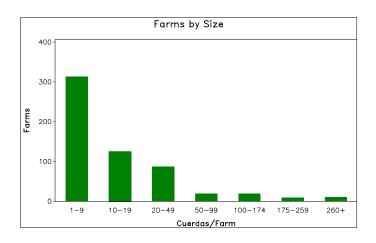
\$6,740,122 in 2002, \$9,141,104 in 1998, down 26 percent. Crop sales accounted for \$5,833,482 of the total value in 2002. Livestock sales accounted for \$906,640 of the total value in 2002.

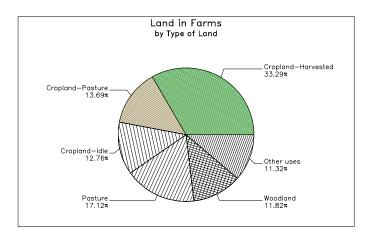
Market Value of Production, average per farm

\$11,581 in 2002, \$19,164 in 1998, down 40 percent.

Government Payments

\$1,238,265 in 2002, \$1,063,144 in 1998, up 16 percent.





Yauco, Puerto Rico

Ranked items among the 78 Puerto Rico municipios

| Item | Quantity | Rank | Universe ¹ |
|---|---|---|--|
| MARKET VALUE OF AGRICULTURAL PRODUCTS SOLD (\$) | | | |
| Total value of agricultural products sold Value of crops including nursery and greenhouse Value of livestock, poultry, and their products | 6,740,122 5,833,482 906,640 | 29 14 49 | 76 76 76 |
| VALUE OF SALES BY COMMODITY GROUP (\$) | | | |
| Horticulture specialities Plantains Coffee Vegetables or melons Fruit Bananas Root crops or tubers Grains Grasses and other crops Poultry and eggs Cattle and calves Milk products Hogs and pigs Sheep and goats Other livestock and other livestock products | 231,500 1,071,127 2,902,136 134,280 (D) 1,114,335 40,015 50,650 8,400 (D) (D) (D) 31,445 (D) 30,400 | 41 16 6 29 (D) 5 31 11 55 (D) (D) (D) 52 (D) 27 | 64 74 63 71 71 71 70 62 66 66 66 75 38 73 61 66 |
| · | 39,409 | 27 | 66 |
| TOP LIVESTOCK INVENTORY ITEMS (number) | | | |
| Poultry Cattle and calves Hogs and pigs Hives of bees Horses | (D) 1,954 557 (D) 203 | 20 38 43 3 16 | 72 75 73 28 75 |
| TOP CROP ITEMS (cuerdas) | | | |
| Coffee Bananas Plantains Oranges Grasses or other crops | 3,807 801 582 224 97 | 6 4 17 8 63 | 64 72 74 68 74 |

Other Municipio Highlights

| Economic Characteristics | Quantity | Operator Characteristics | Quantity |
|---------------------------------|-----------|--|----------|
| Farms by value of sales | | Principal operators by primary occupation: | |
| \$60,000 or more | 16 | Farming | 337 |
| \$40,000 to \$59,999 | 11 | Other | 217 |
| \$20,000 to \$39,999 | 40 | | |
| \$10,000 to \$19,999 | 49 | Principal operators by sex: | |
| \$7,500 to \$9,999 | 28 | Male | 529 |
| \$5,000 to \$7,499 | 34 | Female | 53 |
| \$2,500 to \$4,999 | 101 | | |
| \$1,000 to \$2,499 | 191 | All operators by highest level of school attended: | |
| Less than \$1,000 | 112 | None | 18 |
| | | Elementary | 212 |
| Farm production expenses (\$) | | Secondary | 269 |
| Wages and salaries | 2,661,218 | College | 26 |
| Contract labor | 26,523 | Graduate | 33 |

(D) Cannot be disclosed. (Z) Less than half of the unit shown. See "Census of Agriculture, Volume 1, Geographic Area Series" for complete footnotes. ¹ Universe is number of municipios in Puerto Rico with item.