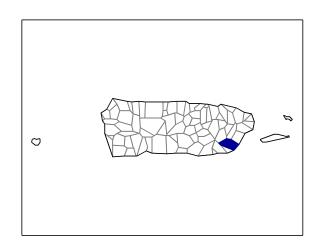


2002 Census of Agriculture Municipio Profile

Yabucoa, Puerto Rico



Number of farms

230 farms in 2002, 304 farms in 1998, down 24 percent.

Land in farms

11,351 cuerdas in 2002, 17,386 cuerdas in 1998, down 35 percent.

Average size of farm

49 cuerdas in 2002, 57 cuerdas in 1998, down 14 percent.

Market Value of Production

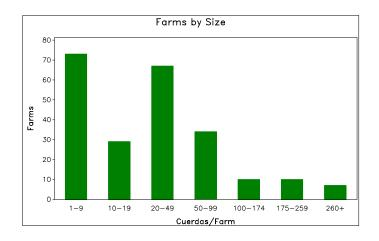
\$5,659,700 in 2002, \$7,132,413 in 1998, down 21 percent. Crop sales accounted for \$5,235,793 of the total value in 2002. Livestock sales accounted for \$423,907 of the total value in 2002.

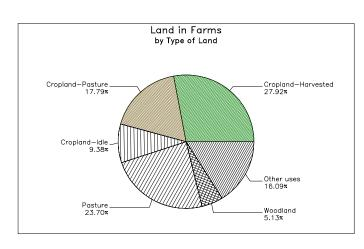
Market Value of Production, average per farm

\$24,607 in 2002, \$23,462 in 1998, up 5 percent.

Government Payments

\$484,306 in 2002, \$407,890 in 1998, up 19 percent.





Yabucoa, Puerto Rico

Ranked items among the 78 Puerto Rico municipios

Item	Quantity	Rank	Universe 1
MARKET VALUE OF AGRICULTURAL PRODUCTS SOLD (\$)			
Total value of agricultural products sold	5,659,700	35	76
Value of crops including nursery and greenhouse	5,235,793	19	76
Value of livestock, poultry, and their products	423,907	62	76
VALUE OF SALES BY COMMODITY GROUP (\$)			
Horticulture specialities	496,000	31	64
Plantains	4,126,525	1	74
Coffee	-	-	63
Vegetables or melons	45,565	41	71
Fruit	20,571	52	71
Bananas	(D)	(D)	71
Root crops or tubers	521,219	5	70
Grains	523	59	62
Grasses and other crops	(D)	(D)	66
Poultry and eggs	(D)	(D)	66
Cattle and calves	398,165	29	75
Milk products	-	-	38
Hogs and pigs	23,330	55	73
Sheep and goats	(D)	(D)	61
Other livestock and other livestock products	(D)	(D)	66
TOP LIVESTOCK INVENTORY ITEMS (number)			
Cattle and calves	2,709	26	75
Poultry	629	56	72
Horses	306	5	75
Hogs and pigs	284	59	73
Goats	37	46	61
TOP CROP ITEMS (cuerdas)			
Plantains	1,379	3	74
Sugarcane	826	2	17
Grasses or other crops	655	40	74
Dasheens	178	3	54
Yams	106	4	60

Other Municipio Highlights

Economic Characteristics	Quantity	Operator Characteristics	Quantity
Farms by value of sales		Principal operators by primary occupation:	
\$60,000 or more	24	Farming	105
\$40,000 to \$59,999	4	Other	83
\$20,000 to \$39,999	18		
\$10,000 to \$19,999	26	Principal operators by sex:	
\$7,500 to \$9,999	22	Male	219
\$5,000 to \$7,499	16	Female	11
\$2,500 to \$4,999	78		
\$1,000 to \$2,499	13	All operators by highest level of school attended:	
Less than \$1,000	29	None	1
		Elementary	50
Farm production expenses (\$)		Secondary	118
Wages and salaries	1,325,494	College	13
Contract labor	11,625	Graduate	6

⁽D) Cannot be disclosed. (Z) Less than half of the unit shown. See "Census of Agriculture, Volume 1, Geographic Area Series" for complete footnotes.

¹ Universe is number of municipios in Puerto Rico with item.